COMMONWEALTH OF KENTUCKY

BEFORE THE PUBLIC SERVICE COMMISSION

In the Matter of:

ELECTRONIC JOINT APPLICATION OF)KENTUCKY UTILITIES COMPANY AND)LOUISVILLE GAS AND ELECTRIC COMPANY)FOR CERTIFICATES OF PUBLIC)CONVENIENCE AND NECESSITY AND SITE)COMPATIBILITY CERTIFICATES AND)APPROVAL OF A DEMAND SIDE MANAGEMENT)PLAN AND APPROVAL OF FOSSIL FUEL-FIRED)GENERATING UNIT RETIREMENTS)

CASE NO. 2022-00402

NOTICE OF FILING

Notice is given to all parties that the following materials have been filed

into the record of this proceeding:

- The digital video recording of the evidentiary hearing conducted on August 28, 2023 in this proceeding;

- Certification of the accuracy and correctness of the digital video recording;

- All exhibits introduced at the evidentiary hearing conducted on August 28, 2023 in this proceeding;

- A written log listing, inter alia, the date and time of where each witness' testimony begins and ends on the digital video recording of the evidentiary hearing conducted on August 28, 2023.

A copy of this Notice, the certification of the digital video record, and hearing log have been served upon all persons listed at the end of this Notice. Parties desiring to view the digital video recording of the hearing may do so at https://youtu.be/yVHeQ6fVMn4.

Parties wishing an annotated digital video recording may submit a written request by electronic mail to <u>pscfilings@ky.gov</u>. A minimal fee will be assessed for a copy of this recording.

Done at Frankfort, Kentucky, this 16th day of November 2023.

. Budwell

Linda C. Bridwell Executive Director Public Service Commission of Kentucky

COMMONWEALTH OF KENTUCKY

BEFORE THE PUBLIC SERVICE COMMISSION

In the Matter of:

ELECTRONIC JOINT APPLICATION OF KENTUCKY UTILITIES COMPANY AND LOUISVILLE GAS AND ELECTRIC COMPANY FOR CERTIFICATES OF PUBLIC CONVENIENCE AND NECESSITY AND SITE COMPATIBILITY CERTIFICATES AND APPROVAL OF A DEMAND SIDE MANAGEMENT PLAN AND APPROVAL OF FOSSIL FUEL-FIRED GENERATING UNIT RETIREMENTS

CASE NO. 2022-00402

CERTIFICATION

I, Candace H. Sacre, hereby certify that:

1. The attached flash drive contains a digital recording of the Formal Hearing

conducted in the above-styled proceeding on August 28, 2023. The Formal Hearing Log,

Exhibits, and Exhibit List are included with the recording on August 28, 2023;

2. I am responsible for the preparation of the digital recording;

3. The digital recording accurately and correctly depicts the Formal Hearing of

August 28, 2023; and

4. The Formal Hearing Log attached to this Certificate accurately and correctly states the events that occurred at the Formal Hearing of August 28, 2023, and the time at which each occurred.

Signed this 16th day of November, 2023.

Candace H. Sacre Administrative Specialist III

Stephanie Schweighardt Kentucky State at Large ID# KYNP 64180 Commission Expires: January 14, 2027

/ Session Report - Detail

JUSTICE STOLUTIONS

2022-00402 28Aug2023

Kentucky Utilities Company and Louisville Gas and Electric Company (KU/LG&E)

Date:	Туре:	Location:	Department:
8/28/2023	Public Hearing\Public Comments	Hearing Room 1	Hearing Room 1 (HR 1)
	Bevington; Robert Conroy; Lana Is andler; Angie Hatton; Mary Pat Re H Sacre		
Event Time	Log Event		
9:09:22 AM	Session Started		
9:09:34 AM	Chairman Chandler		
	Note: Sacre, Candace	Back on the record.	
9:09:41 AM	Chairman Chandler		
	Note: Sacre, Candace	Redirect?	
9:10:16 AM	Atty Riggs KU/LG&E - witness	Imber	
	Note: Sacre, Candace		ecall questions concerning modeling of of proposed NGCCs?
9:10:36 AM	Atty Riggs KU/LG&E - witness		
	Note: Sacre, Candace		ers environmental issues?
9:11:05 AM	Atty Riggs KU/LG&E - witness		
	Note: Sacre, Candace	Reflect input on environ	mental advice?
9:11:16 AM	Atty Riggs KU/LG&E - witness	•	
	Note: Sacre, Candace	Modeling necessary asse	ess issue?
9:11:59 AM	Chairman Chandler	5,	
	Note: Sacre, Candace	Next witness?	
9:12:01 AM	Atty Riggs KU/LG&E		
	Note: Sacre, Candace	David Sinclair.	
9:12:15 AM	Chairman Chandler		
	Note: Sacre, Candace	Witness is sworn.	
9:12:23 AM	Chairman Chandler - witness S		
	Note: Sacre, Candace	Examination. Name and	address?
9:12:39 AM	Atty Riggs KU/LG&E - witness		
	Note: Sacre, Candace	Direct Examination. Title	e?
9:12:46 AM	Atty Riggs KU/LG&E - witness		-
	Note: Sacre, Candace	Explain responsibilities?	
9:14:07 AM	Atty Riggs KU/LG&E - witness		
5111107 741	Note: Sacre, Candace	Cause be prepared and f	filed direct and rebuttal?
9:14:18 AM	Atty Riggs KU/LG&E - witness		
511 1120 / 4 1	Note: Sacre, Candace	Ask same questions, ans	wers be same?
9:14:25 AM	Atty Riggs KU/LG&E - witness	•	
	Note: Sacre, Candace	Adopt as testimony this	mornina?
9:14:33 AM	Chairman Chandler	, aope ao coornony tho	
	Note: Sacre, Candace	Mr. Cook?	
9:14:40 AM	Asst Atty General Cook - witne		
	Note: Sacre, Candace		stion Wilson regarding available
9:15:00 AM	Asst Atty General Cook - witne		
	Note: Sacre, Candace		concept of transmission capacity?

9:15:14 AM	Asst Atty General Cook - witness S	Sinclair
	Note: Sacre, Candace	Familiar with that?
9:15:20 AM	Asst Atty General Cook - witness S	Sinclair
	Note: Sacre, Candace	Discusses how 42 percent of time not able take transmission load
		in?
9:15:37 AM	Asst Atty General Cook - witness S	Sinclair
	Note: Sacre, Candace	Discuss what are types of constraints?
9:17:07 AM	Asst Atty General Cook - witness S	
5.17.07 / 11	Note: Sacre, Candace	Something to address very expensive, major or minor?
9:18:15 AM	Chairman Chandler	
9.10.13 AM	Note: Sacre, Candace	Short recess.
9:18:52 AM	Session Paused	Short recess.
9:20:20 AM	Session Resumed	
9:20:27 AM	Session Paused	
9:20:37 AM	Session Resumed	
9:20:48 AM	Chairman Chandler	
	Note: Sacre, Candace	Back on the record.
9:20:52 AM	Chairman Chandler	
	Note: Sacre, Candace	Mr. Malone?
9:21:01 AM	Atty Malone KCA - witness Sinclair	
	Note: Sacre, Candace	Cross Examination. Agree with load forecast provided in this case?
9:21:29 AM	Atty Malone KCA - witness Sinclair	r
	Note: Sacre, Candace	Aware of EIA electric demand projection?
9:21:53 AM	Atty Malone KCA - witness Sinclair	r
	Note: Sacre, Candace	EIA projects 15 percent by 2040 and 30 percent by 2050?
9:22:12 AM	Atty Malone KCA - witness Sinclair	r
	Note: Sacre, Candace	Companies projection 2030 to 2050 stagnant?
9:23:50 AM	Atty Malone KCA - witness Sinclair	r
	Note: Sacre, Candace	Conclude service territory anomaly EIA projections?
9:24:39 AM	Atty Malone KCA - witness Sinclair	ſ
	Note: Sacre, Candace	Way companies viewing no expansion, no growth, and limited
		electrification issues?
9:26:32 AM	Atty Malone KCA - witness Sinclair	r
	Note: Sacre, Candace	If companies demand grows at same rate and get what asking for
		here, how serve demand?
9:28:00 AM	Atty Malone KCA - witness Sinclair	r
	Note: Sacre, Candace	Imprudent, what referring to?
9:28:40 AM	Atty Malone KCA - witness Sinclair	r
	Note: Sacre, Candace	Would build new generation?
9:28:55 AM	Atty Malone KCA - witness Sinclair	r
	Note: Sacre, Candace	If built, ratepayers pay for both closed plants and new generation?
9:29:25 AM	Atty Malone KCA - witness Sinclair	
	Note: Sacre, Candace	50 percent load growth by 2030?
9:31:03 AM	Atty Malone KCA - witness Sinclair	
	Note: Sacre, Candace	Why companies not forecast varying load?
9:32:26 AM	Atty Malone KCA - witness Sinclair	
	Note: Sacre, Candace	Low base and high base, why is difference?
9:33:52 AM	Atty Malone KCA - witness Sinclair	
	Note: Sacre, Candace	Kentucky Econ Dev Cabinet courting companies to come to
		Kentucky, reason not be entity come and create need for demand?
9:35:09 AM	Atty Malone KCA - witness Sinclair	
	Note: Sacre, Candace	Reasonable keep generation sources for capacity provide?

9:36:22 AM	Atty Malone KCA - witness Sinclai	r
	Note: Sacre, Candace	Agree by putting SCRs Ghent 2 and Mill Creek creates window ratepayers paying less than cost of new gas plants?
9:36:59 AM	Atty Malone KCA - witness Sinclai	
	Note: Sacre, Candace	Cost to rate payers less by instead building gas plants and shuttering coal plants?
9:37:20 AM	Atty Malone KCA - witness Sinclai	r
	Note: Sacre, Candace	Ratepayers pay less ten years if gas plants not put in place and kept coal plants with SCRs?
9:38:55 AM	Atty Malone KCA - witness Sinclai	r
	Note: Sacre, Candace	Explain why assuming carbon capture IRP and not resource assessment?
9:39:15 AM	Atty Malone KCA - witness Sinclai	
	Note: Sacre, Candace	2021 IRP?
9:39:23 AM	Atty Malone KCA - witness Sinclai	
	Note: Sacre, Candace	Carbon capture analysis in 2021 IRP?
9:40:49 AM	Atty Malone KCA - witness Sinclai	
	Note: Sacre, Candace	Why go away in 2022 resource assessment?
9:41:44 AM	Atty Malone KCA - witness Sinclai	
	Note: Sacre, Candace	Why no coal carbon capture analysis in IRP?
9:42:47 AM	Atty Malone KCA - witness Sinclai	
	Note: Sacre, Candace	Familiar with IRA?
9:42:55 AM	Atty Malone KCA - witness Sinclai	
	Note: Sacre, Candace	And 45Q tax credits?
9:43:43 AM	Atty Malone KCA - witness Sinclai	
0 45 56 444	Note: Sacre, Candace	Done any analysis on carbon capture for this case?
9:45:56 AM	Chairman Chandler - witness Sinc	
0.46.22 414	Note: Sacre, Candace	Examination. If model ran PTCs for resources, PTCs also expire?
9:46:23 AM	Chairman Chandler - witness Sinc	
0.47.05 AM	Note: Sacre, Candace	For PBRR, expire for Treasury guidance?
9:47:05 AM	Chairman Chandler - witness Sinc	
9:47:30 AM	Note: Sacre, Candace Chairman Chandler - witness Sinc	Not model hydrogen, just renewables?
9:47:50 AM		
0.40.56.444	Note: Sacre, Candace	If reasonable assume 45Q goes away \$85 ton sequestration, PTCs and ITCs go away sunsetted in law?
9:48:56 AM	Chairman Chandler	Mr. Malawa 2
0.40.50 AM	Note: Sacre, Candace	Mr. Malone?
9:48:58 AM	Atty Malone KCA - witness Sinclai	
	Note: Sacre, Candace	Cross Examination (cont'd). Carbon capture, reach out major players about that?
9:50:54 AM	Atty Malone KCA - witness Sinclai	
	Note: Sacre, Candace	Testimony no SMR bids received, think generation source be considered by companies?
9:54:43 AM	Atty Malone KCA - witness Sinclai	
	Note: Sacre, Candace	Think delaying construction natural gas plants allow SMR technology develop value to ratepayers?
9:56:14 AM	Atty Malone KCA - witness Sinclai	r
	Note: Sacre, Candace	Winter Storm Elliott, total MWs coal generation companies have?
9:56:32 AM	Atty Malone KCA - witness Sinclai	
	Note: Sacre, Candace	Load shedding event, total capacity factor at Mill Creek was?
9:56:53 AM	Atty Malone KCA - witness Sinclai	
	Note: Sacre, Candace	During event how effective coal fleet that was running?

9:57:31 AM	Atty Malone KCA - witness Sinclair Note: Sacre, Candace	4600 MWs, 90 percent on line during shedding event, close to what
		guess?
9:57:59 AM	Atty Malone KCA - witness Sinclair	
	Note: Sacre, Candace	Means operating coal units at 100 capacity factor?
9:58:52 AM	Atty Malone KCA - witness Sinclair	
	Note: Sacre, Candace	Way companies managed coal units, control fuel supply impressive?
9:59:34 AM	Atty Malone KCA - witness Sinclair	
	Note: Sacre, Candace	Explain what impacts been 1500 MWs coal unavailable?
9:59:59 AM	Atty Malone KCA - witness Sinclair	
	Note: Sacre, Candace	And gas issue?
10:00:54 AM	Atty Malone KCA - witness Sinclair	
	Note: Sacre, Candace	Fuel supply, how sensitive fuel price assumptions?
10:02:20 AM	Atty Malone KCA - witness Sinclair	
	Note: Sacre, Candace	Coal to gas, how companies develop price forecast?
10:02:59 AM	Atty Malone KCA - witness Sinclair	
	Note: Sacre, Candace	Familiar are several firms provide gas and coal forecasts on forward- looking basis, where concept come for gas and coal methodology?
10:06:22 AM	Atty Malone KCA - witness Sinclair	
	Note: Sacre, Candace	What saying because coal and gas pattern for 20 years 20 years from not going forward stay the same?
10:07:32 AM	Atty Malone KCA - witness Sinclair	
	Note: Sacre, Candace	Coal to gas ratio new methodology?
10:08:23 AM	Atty Malone KCA - witness Sinclair	
	Note: Sacre, Candace	Used to forecast coal and gas prices previously?
10:09:29 AM	Atty Malone KCA - witness Sinclair	
	Note: Sacre, Candace	Aware other utilities used this method?
10:09:43 AM	Atty Malone KCA - witness Sinclair	
	Note: Sacre, Candace	Who developed?
10:10:39 AM	Atty Malone KCA - witness Sinclair	
	Note: Sacre, Candace	Companies obtain coal and gas forecasts from any of firms to test methodology?
10:12:20 AM	Atty Malone KCA - witness Sinclair	
	Note: Sacre, Candace	Think demand for gas go up?
10:12:49 AM	Atty Malone KCA - witness Sinclair	
	Note: Sacre, Candace	Referring to L&G?
10:12:58 AM	Atty Malone KCA - witness Sinclair	
	Note: Sacre, Candace	What do to gas price over time?
10:14:43 AM	Atty Malone KCA - witness Sinclair	
	Note: Sacre, Candace	Extent L&G and everything else going on, demand is there?
10:15:02 AM	Atty Malone KCA - witness Sinclair	
	Note: Sacre, Candace	Increase price?
10:16:23 AM	Atty Malone KCA - witness Sinclair	
10.10.10.11	Note: Sacre, Candace	Coal plants shut down over last ten years?
10:16:40 AM	Atty Malone KCA - witness Sinclair	
	Note: Sacre, Candace	What demand for coal do over time?
10:17:49 AM	Atty Malone KCA - witness Sinclair	
10.10.00 414	Note: Sacre, Candace	What means for coal price?
10:19:06 AM	Atty Malone KCA - witness Sinclair	
10,10,22 444	Note: Sacre, Candace	How many natural gas suppliers have?
10:19:23 AM	Atty Malone KCA - witness Sinclair	
10:20:42 AM	Note: Sacre, Candace Atty Malone KCA - witness Sinclair	With respect to supply natural gas plants, firm transportation?
10.20.72 AI'I	Note: Sacre, Candace	As of now, companies have 14 contracts with coal providers?
		The off how, comparises have in contracts with coal providers!

10:21:04 AM	Atty Malone KCA - witness Sinclai	r
	Note: Sacre, Candace	Fair say seven different suppliers?
10:21:21 AM	Atty Malone KCA - witness Sinclai	r
	Note: Sacre, Candace	Sourced from 13 mines?
10:22:30 AM	Atty Malone KCA - witness Sinclai	r
	Note: Sacre, Candace	Agree dynamics in market different have been prior ten years?
10:23:16 AM	Atty Malone KCA - witness Sinclai	
	Note: Sacre, Candace	Think prudent run scenarios coal going down and gas going up?
10:23:55 AM	Atty Malone KCA - witness Sinclai	
	Note: Sacre, Candace	Receive third-party forecasts?
10:24:23 AM	Atty Malone KCA - witness Sinclai	
1012 1120 / 11	Note: Sacre, Candace	How companies purchase natural gas?
10:26:25 AM	Atty Malone KCA - witness Sinclai	
10120120741	Note: Sacre, Candace	Fifty percent hedge natural gas and everything else spot market?
10:27:05 AM	Atty Malone KCA - witness Sinclai	
10.27.05 AM	Note: Sacre, Candace	Explain difference how procure coal?
10:30:14 AM	Atty Malone KCA - witness Sinclai	
10.30.14 AM	Note: Sacre, Candace	Provide thoughts volatility price gas versus coal?
10:31:20 AM	Atty Malone KCA - witness Sinclai	
10.51.20 AM	Note: Sacre, Candace	Concerned about volatility natural gas impact ratepayers with fuel
	Note: Sacre, Candace	adjustment clause>
10:33:57 AM	Atty Malone KCA - witness Sinclai	-
10100107 741	Note: Sacre, Candace	Coal procurement reduce volatility coal price?
10:34:39 AM	Atty Malone KCA - witness Sinclai	
1010 1100 / 11	Note: Sacre, Candace	Companies two RFPs relative to coal procurement, dichotomy
		between gas volatility and coal volatility?
10:36:42 AM	Chairman Chandler	
	Note: Sacre, Candace	Recess until 10:50.
10:36:57 AM	Session Paused	
10:52:05 AM	Session Resumed	
10:52:14 AM	Chairman Chandler	
	Note: Sacre, Candace	Back on record.
10:52:17 AM	Chairman Chandler	
	Note: Sacre, Candace	Mr. Malone?
10:52:25 AM	Atty Malone KCA - witness Sinclai	
10102120 /	Note: Sacre, Candace	Cross Examination (cont'd). How many firm transportation delivery
		providers are you anticipating with NGCCs?
10:53:23 AM	Atty Malone KCA - witness Sinclai	
	Note: Sacre, Candace	Have information about what costs be?
10:54:21 AM	Atty Malone KCA - witness Sinclai	
	Note: Sacre, Candace	Assuming only one gas plant and build at Brown, agree getting gas
		from Tennessee Gas provides companies a little more reliability?
10:55:36 AM	Atty Malone KCA - witness Sinclai	
	Note: Sacre, Candace	Diversity, catastrophic failure, Tennessee Gas incident last few days?
10:56:05 AM	Atty Malone KCA - witness Sinclai	
	Note: Sacre, Candace	In 2022, spot price for coal increased?
10:56:15 AM	Atty Malone KCA - witness Sinclai	
	, Note: Sacre, Candace	How impact average price of coal in 2022?
10:58:27 AM	Atty Malone KCA - witness Sinclai	
	Note: Sacre, Candace	Coal procurement process, ability control price and volatility spot
	·	market deal with on natural gas versus coal?
10:59:43 AM	Atty Malone KCA - witness Sinclai	r
	Note: Sacre, Candace	How increase natural gas prices impact gas in 2022?

11:00:28 AM	Atty Malone KCA - witness Sinclair	
	Note: Sacre, Candace	Customers bear brunt increased cost of gas?
11:01:41 AM	Atty Malone KCA - witness Sinclair	-
	Note: Sacre, Candace	Explain view expressed by Wilson that coal and gas are economic
		substitutes?
11:03:03 AM	Atty Malone KCA - witness Sinclair	
	Note: Sacre, Candace	Believe coal places cap on price of gas?
11:04:03 AM	Atty Malone KCA - witness Sinclair	
	Note: Sacre, Candace	Aware MISO and PJM and TVA have need for capacity?
11:04:45 AM	Atty Malone KCA - witness Sinclair	
	Note: Sacre, Candace	Review Table 11 stay-open costs SB 4?
11:05:16 AM	Atty Malone KCA - witness Sinclair	
	Note: Sacre, Candace	Reason ask life extension costs included with table, aware EPA
		power plant enforcement provision?
11:05:45 AM	Atty Malone KCA - witness Sinclair	
	Note: Sacre, Candace	Brown, articular what happened with EPA stepping in, consent
		decree?
11:06:30 AM	Atty Malone KCA - witness Sinclair	
	Note: Sacre, Candace	Knowledge by inclusion life extension cost trigger resource review by
		EPA?
11:07:05 AM	Atty Malone KCA - witness Sinclair	
	Note: Sacre, Candace	Who be?
11:08:01 AM	Chairman Chandler	
	Note: Sacre, Candace	Mr. Osterloh?
11:08:17 AM	Atty Osterloh LFUCG/Louisville Me	
	Note: Sacre, Candace	Cross Examination. Fewer coal suppliers?
11:08:38 AM	Atty Osterloh LFUCG/Louisville Me	
	Note: Sacre, Candace	Concern few suppliers able exercise pricing power?
11:08:57 AM	Atty Osterloh LFUCG/Louisville Me	
	Note: Sacre, Candace	Able exercise that, have higher prices run coal units?
11:09:16 AM	Atty Osterloh LFUCG/Louisville Me	
	Note: Sacre, Candace	Studied in detail what might look like going forward?
11:10:20 AM	Atty Osterloh LFUCG/Louisville Me	
	Note: Sacre, Candace	Written report or study?
11:11:31 AM	Atty Osterloh LFUCG/Louisville Me	
	Note: Sacre, Candace	Factor concern over fewer coal suppliers into request this case for
		coal suppliers?
11:12:45 AM	Atty Osterloh LFUCG/Louisville Me	
	Note: Sacre, Candace	Beyond three or four years, have any sort of timing or wait and see?
11:13:24 AM	Chairman Chandler	
11 12 12 114	•	Ms. Huddleston?
11:13:42 AM	Atty Huddleston Sierra Club - with	
11.12.50 414	-	Cross Examination. Discussing RTO membership with Bellar?
11:13:58 AM	Atty Huddleston Sierra Club - with	
11.14.17 AM	Note: Sacre, Candace	Invoking name?
11:14:13 AM	Atty Huddleston Sierra Club - with	
11.14.77 AM	Note: Sacre, Candace	Membership analysis?
11:14:37 AM	Atty Huddleston Sierra Club - with	
11.15.02 444	-	Refer Response LFUCG 1-51?
11:15:03 AM	Atty Huddleston Sierra Club - with	
11.10.00	-	Were sponsoring witness?
11:15:09 AM	Atty Huddleston Sierra Club - with	
	Note: Sacre, Candace	Link to membership analysis?

Note: Sacre, Candace Move enter SC-10. 11:16:07 AM Chairman Chandler Note: Sacre, Candace Objection? 11:16:21 AM Chairman Chandler Note: Sacre, Candace Briefing. (Click on link for further comments.) 11:18:27 AM Chairman Chandler Note: Sacre, Candace Mark as SC-10. (Click on link for further comments.) 11:18:39 AM SIERRA CLUB HEARING EXHIBIT 10 Note: Sacre, Candace ATTY HUDDLESTON SIERRA CLUB - WITNESS SINCLAIR Note: Sacre, Candace Cross Examination (cont'd). Discovery response, stated, reading, (click on link for further comments), correct? 11:20:14 AM Atty Huddleston Sierra Club - witness Sinclair Note: Sacre, Candace Wre rate cases 2018-00294 and 2018-00295 cases? 11:20:14 AM Atty Huddleston Sierra Club - witness Sinclair Note: Sacre, Candace Why Commissioner Order RTO analysis in those cases? 11:20:47 AM Atty Huddleston Sierra Club - witness Sinclair Note: Sacre, Candace Stating companies also continue joining RTO? 11:21:26 AM Atty Huddleston Sierra Club - witness Sinclair Note: Sacre, Candace Q 2-24(a) sked, reading, (click on link for further comments), correct? 11:22:208 AM Atty Huddleston Sierra Club - witness Sinclair Note: Sacre, Candace Q 2-	11:15:57 AM	Atty Huddleston Sierra Club - with	ness Sinclair
Note: Sacre, Candace Objection? 11:16:21 AM Chairman Chandler Note: Sacre, Candace Briefing. (Click on link for further comments.) 11:18:27 AM Chairman Chandler Note: Sacre, Candace Mark as SC-10. (Click on link for further comments.) 11:18:39 AM SIERRA CLUB HEARING EXHIBIT 10 Note: Sacre, Candace 2022 RTO MEMBERSHIP ANALYSIS LG&E KU PPL COMPANIES NOVEMBER 2022 11:19:43 AM Atty Huddleston Sierra Club - witness Sinclair NOVEMER 2022 11:20:24 AM Atty Huddleston Sierra Club - witness Sinclair Note: Sacre, Candace Were rate cases 2018-00294 and 2018-00295 cases? 11:20:32 AM Atty Huddleston Sierra Club - witness Sinclair Note: Sacre, Candace Were rate cases 2018-00294 and 2018-00295 cases? 11:20:32 AM Atty Huddleston Sierra Club - witness Sinclair Note: Sacre, Candace Stating companies also continue joining RTO? 11:21:41 AM Atty Huddleston Sierra Club - witness Sinclair Note: Sacre, Candace Q 2-24(a) asked, reading, (click on link for further comments), correct? 11:22:08 AM Atty Huddleston Sierra Club - witness Sinclair Note: Sacre, Candace Q 2-24(a) asked, reading, (click on link for further comments), correct? 11:22:08 AM Atty Huddleston Sierra Club - wit		Note: Sacre, Candace	Move enter SC-10.
 11:16:21 AM Chairman Chandler Note: Sacre, Candace Briefing. (Click on link for further comments.) 11:18:27 AM Chairman Chandler Nate: Sacre, Candace Mark as SC-10. (Click on link for further comments.) 11:18:39 AM SIERRA CLUB HEARING EXHIBIT 10 Note: Sacre, Candace ATTY HUDDLESTON SIERRA CLUB - WITNESS SINCLAIR Note: Sacre, Candace 2022 RTO MEMBERSHIP ANALYSIS LG&E KU PPL COMPANIES NOVEMBER 2022 11:19:43 AM Atty Huddleston Sierra Club - witness Sinclair Note: Sacre, Candace Were rate cases 2018-00294 and 2018-00295 cases? 11:20:32 AM Atty Huddleston Sierra Club - witness Sinclair Note: Sacre, Candace Why Commissione Order RTO analysis in those cases? 11:20:32 AM Atty Huddleston Sierra Club - witness Sinclair Note: Sacre, Candace Why Commissione Order RTO analysis in those cases? 11:20:47 AM Atty Huddleston Sierra Club - witness Sinclair Note: Sacre, Candace Stating companies also continue joining RTO? 11:21:26 AM Atty Huddleston Sierra Club - witness Sinclair Note: Sacre, Candace Q 2-24(a) asked, reading, (click on link for further comments), correct? 11:21:26 AM Atty Huddleston Sierra Club - witness Sinclair Note: Sacre, Candace Q 2-24(a) asked, reading, (click on link for further comments), correct? 11:22:30 AM Atty Huddleston Sierra Club - witness Sinclair Note: Sacre, Candace Q 2-24(a) asked, reading, (click on link for further comments), correct? 11:22:31 AM Atty Huddleston Sierra Club - witness Sinclair Note: Sacre, Candace Q 2-24(b) witness? 11:22:31 AM Atty Huddleston Sierra Club - witness Sinclair Note: Sacre, Candace Discrepancy in worksheet? 11:22:31 AM Atty Huddleston Sierra Club - witness Sinclair Note: Sacre, Candace Discrepancy in worksheet? 11:23:33 AM Atty Huddleston Sierra Club - witness Sinclair Note: Sacre, Candace Discrepancy in worksheet? 11:24:24 AM Atty Huddleston Sierra Club - witness Sinclair	11:16:07 AM	Chairman Chandler	
 11:16:21 AM Chairman Chandler Note: Sacre, Candace Briefing. (Click on link for further comments.) 11:18:27 AM Chairman Chandler Nate: Sacre, Candace Mark as SC-10. (Click on link for further comments.) 11:18:39 AM SIERRA CLUB HEARING EXHIBIT 10 Note: Sacre, Candace ATTY HUDDLESTON SIERRA CLUB - WITNESS SINCLAIR Note: Sacre, Candace 2022 RTO MEMBERSHIP ANALYSIS LG&E KU PPL COMPANIES NOVEMBER 2022 11:19:43 AM Atty Huddleston Sierra Club - witness Sinclair Note: Sacre, Candace Were rate cases 2018-00294 and 2018-00295 cases? 11:20:32 AM Atty Huddleston Sierra Club - witness Sinclair Note: Sacre, Candace Why Commissione Order RTO analysis in those cases? 11:20:32 AM Atty Huddleston Sierra Club - witness Sinclair Note: Sacre, Candace Why Commissione Order RTO analysis in those cases? 11:20:47 AM Atty Huddleston Sierra Club - witness Sinclair Note: Sacre, Candace Stating companies also continue joining RTO? 11:21:26 AM Atty Huddleston Sierra Club - witness Sinclair Note: Sacre, Candace Q 2-24(a) asked, reading, (click on link for further comments), correct? 11:21:26 AM Atty Huddleston Sierra Club - witness Sinclair Note: Sacre, Candace Q 2-24(a) asked, reading, (click on link for further comments), correct? 11:22:30 AM Atty Huddleston Sierra Club - witness Sinclair Note: Sacre, Candace Q 2-24(a) asked, reading, (click on link for further comments), correct? 11:22:31 AM Atty Huddleston Sierra Club - witness Sinclair Note: Sacre, Candace Q 2-24(b) witness? 11:22:31 AM Atty Huddleston Sierra Club - witness Sinclair Note: Sacre, Candace Discrepancy in worksheet? 11:22:31 AM Atty Huddleston Sierra Club - witness Sinclair Note: Sacre, Candace Discrepancy in worksheet? 11:23:33 AM Atty Huddleston Sierra Club - witness Sinclair Note: Sacre, Candace Discrepancy in worksheet? 11:24:24 AM Atty Huddleston Sierra Club - witness Sinclair		Note: Sacre, Candace	Objection?
Note: Sacre, Candace Briefing. (Click on link for further comments.) 11:18:27 AM Chairman Chandler Note:: Sacre, Candace Mark as SC-10. (Click on link for further comments.) 11:18:39 AM SIERA CLUB HEARING EXHIBIT 10 Note:: Sacre, Candace ATTY HUDDLESTON SIERRA CLUB - WITNESS SINCLAIR Note:: Sacre, Candace 2022 RTO MEMBER2022 NOWEMBER 2022 11:19:43 AM Atty Huddleston Sierra Club - witness Sinclair Note:: Sacre, Candace Cross Examination (cont'd). Discovery response, stated, reading, (click on link for further comments), correct? 11:20:14 AM Atty Huddleston Sierra Club - witness Sinclair Note:: Sacre, Candace Why Commissioner Order RTO analysis in those cases? 11:20:47 AM Atty Huddleston Sierra Club - witness Sinclair Note:: Sacre, Candace Stating companies also continue joining RTO? 11:21:26 AM Atty Huddleston Sierra Club - witness Sinclair Note:: Sacre, Candace Q 2-24(a) asked, reading, (click on link for further comments), correct? 11:21:26 AM Atty Huddleston Sierra Club - witness Sinclair Note:: Sacre, Candace Q 2-24(a) asked, reading, (click on link for further comments), correct? 11:22:08 AM Atty Huddleston Sierra Club - witness Sinclair Note:: Sacre, Candace Consultant hired by companies? <	11:16:21 AM	-	- 3
 11:18:27 AM Chairman Chandler Note: Sacre, Candace Mark as SC-10. (Click on link for further comments.) SIERRA CLUB HEARING EXHIBIT 10 Note: Sacre, Candace ATTY HUDDLESTON SIERRA CLUB - WITNESS SINCLAIR Note: Sacre, Candace Cross Examination (cont'd). Discovery response, stated, reading, (click on link for further comments), correct? 11:20:14 AM Atty Huddleston Sierra Club - witness Sinclair Note: Sacre, Candace Wer rate cases 2018-00294 and 2018-00295 cases? 11:20:32 AM Atty Huddleston Sierra Club - witness Sinclair Note: Sacre, Candace Witness Sinclair Note: Sacre, Candace Witness Sinclair Note: Sacre, Candace Witness Sinclair Note: Sacre, Candace Stare, Candace <			Briefing (Click on link for further comments)
Note: Sacre, Candace Mark as SC-10. (Click on link for further comments.) SIERA CLUB HEARING EXHIBIT 10 Note: Sacre, Candace ATTY HUDDLESTON SIERRA CLUB - WITNESS SINCLAIR Note: Sacre, Candace 2022 RTO MEMBERSHIP ANALYSIS LG&E KU PPL COMPANIES NOVEMBER 2022 11:19:43 AM Atty Huddleston Sierra Club - witness Sinclair Note: Sacre, Candace Cross Examination (cont'd). Discovery response, stated, reading, (Click on link for further comments), correct? 11:20:14 AM Atty Huddleston Sierra Club - witness Sinclair Note: Sacre, Candace Were rate cases 2018-00294 and 2018-00295 cases? 11:20:32 AM Atty Huddleston Sierra Club - witness Sinclair Note: Sacre, Candace SC Response Order RTO analysis in those cases? 11:20:47 AM Atty Huddleston Sierra Club - witness Sinclair Note: Sacre, Candace SC Response 2-24, witness? 11:21:41 AM Atty Huddleston Sierra Club - witness Sinclair Note: Sacre, Candace SC Response 2-24, witness? 11:22:047 AM Atty Huddleston Sierra Club - witness Sinclair Note: Sacre, Candace C Response 2-24, witness? 11:21:41 AM Atty Huddleston Sierra Club - witness Sinclair Note: Sacre, Candace C Q 2-24(a) asked, reading, (click on link for further comments), orrect? 11:22:05 AM Atty Huddleston Sierra Club - witness Sinclair Note: Sacre, Candace Responded, reading, (click on link for further comments)? 11:22:37 AM Atty Huddleston Sierra Club - witness Sinclair Note: Sacre, Candace C Stated Note: Sacre, Candace Discrepancy in worksheet? 11:22:30 AM Atty Huddleston Sierra Club - witness Sinclair Note: Sacre, Candace Nov 2022 version of analysis found net cost consumers? 11:24:24 AM Atty Huddleston Sierra Club - witness Sinclair Note: Sacre, Candace Nov 2022 version of analysis found net cost consumers? 11:24:25 AM	11·18·27 AM		
 11:18:39 AM SIERRA CLUB HEARING EXHIBIT 10 Note: Sacre, Candace ATTY HUDDLESTON SIERRA CLUB - WITNESS SINCLAIR Note: Sacre, Candace 2022 RTO MEMBERSHIP ANALYSIS LG&E KU PPL COMPANIES NOVEMBER 2022 11:19:43 AM Atty Huddleston Sierra Club - witness Sinclair Note: Sacre, Candace Cross Examination (con'd'). Discovery response, stated, reading, (click on link for further comments), correct? 11:20:14 AM Atty Huddleston Sierra Club - witness Sinclair Note: Sacre, Candace Were rate cases 2018-00294 and 2018-00295 cases? 11:20:32 AM Atty Huddleston Sierra Club - witness Sinclair Note: Sacre, Candace Why Commissioner Order RTO analysis in those cases? 11:20:47 AM Atty Huddleston Sierra Club - witness Sinclair Note: Sacre, Candace Stating companies also continue joining RTO? 11:21:26 AM Atty Huddleston Sierra Club - witness Sinclair Note: Sacre, Candace S C Response 2-24, witness? 11:21:41 AM Atty Huddleston Sierra Club - witness Sinclair Note: Sacre, Candace Q 2-24(a) asked, reading, (click on link for further comments), correct? 11:22:08 AM Atty Huddleston Sierra Club - witness Sinclair Note: Sacre, Candace Consultant hired by companies? 11:22:05 AM Atty Huddleston Sierra Club - witness Sinclair Note: Sacre, Candace Q 2-24(b) witness? 11:23:12 AM Atty Huddleston Sierra Club - witness Sinclair Note: Sacre, Candace Q 2-26(b) witness? 11:23:32 AM Atty Huddleston Sierra Club - witness Sinclair Note: Sacre, Candace Q 2-26(b) witness? 11:23:33 AM Atty Huddleston Sierra Club - witness Sinclair Note: Sacre, Candace Nov 2022 version of analysis found net cost consumers? 11:24:34 Atty Huddleston Sierra Club - witness Sinclair Note: Sacre, Candace Nov 2022 version of analysis found net cost consumers? 11:24:35 AM Atty Huddleston Sierra Club - witness Sinclair Note: Sacre, Candace Nov 2022 wersion of analysis found net cost consumers? 11:24	11.10.27 AM		Mark as SC_{-10} (Click on link for further comments)
Note: Sacre, Candace ATTY HUDDLESTON SIERRA CLUB - WITNESS SINCLAIR Note: Sacre, Candace 2022 RTO MEMBERSHIP ANALYSIS LG&E KU PPL COMPANIES NUCHMER 2021 Note: Sacre, Candace Note: Sacre, Candace Note: Sacre, Candace Cross Examination (cont'd). Discovery response, stated, reading, (click on link for further comments), correct? 11:20:14 AM Atty Huddleston Siera Club - witness Sinclair Note: Sacre, Candace Note: Sacre, Candace Wher rate cases 2018-00294 and 2018-00295 cases? 11:20:47 AM Atty Huddleston Siera Club - witness Sinclair Note: Sacre, Candace Why Commissioner Order RTO analysis in those cases? 11:20:47 AM Atty Huddleston Siera Club - witness Sinclair Note: Sacre, Candace Sc Response 2-24, witness? 11:21:41 AM Atty Huddleston Siera Club - witness Sinclair Note: Sacre, Candace Q 2-24(a) asked, reading, (click on link for further comments), correct? 11:22:30 AM Atty Huddleston Siera Club - witness Sinclair Note: Sacre, Candace Q 2-24(a) asked, reading, (click on link for further comments)? 11:22:37 AM Atty Huddleston Siera Club - witness Sinclair Note: Sacre, Candace Q 2-24(b) witness? 11:22:37 AM Atty Huddleston Siera Club - witness Sinclair Note: Sacre, Candace Discrepancy in worksheet? 11:22:30 AM Atty Huddleston Siera Club -	11.18.30 AM	-	· · · · · · · · · · · · · · · · · · ·
Note: Sacre, Candace 2022 RTO MEMBER 2022 11:19:43 AM Atty Huddleston Sierra Club - witness Sinclair Note: Sacre, Candace Cross Examination (cont'd). Discovery response, stated, reading, (click on link for further comments), correct? 11:20:14 AM Atty Huddleston Sierra Club - witness Sinclair Note: Sacre, Candace Were rate cases 2018-00294 and 2018-00295 cases? 11:20:32 AM Atty Huddleston Sierra Club - witness Sinclair Note: Sacre, Candace Why Commissioner Order RTO analysis in those cases? 11:20:47 AM Atty Huddleston Sierra Club - witness Sinclair Note: Sacre, Candace Stating companies also continue joining RTO? 11:21:41 AM Atty Huddleston Sierra Club - witness Sinclair Note: Sacre, Candace Stating companies also continue joining RTO? 11:22:41 AM Atty Huddleston Sierra Club - witness Sinclair Note: Sacre, Candace Q 2-24(a) asked, reading, (click on link for further comments), correct? 11:22:08 AM Atty Huddleston Sierra Club - witness Sinclair Note: Sacre, Candace Q 2-24(b) witness? 11:22:250 AM Atty Huddleston Sierra Club - witness Sinclair Note: Sacre, Candace Q 2-24(b) witness? 11:22:33 AM Atty Huddleston Sierra Club - witness Sinclair Note: Sacre, Candace D 2-26(b) witness?	11.10.39 AM		
NOVEMBER 2022 11:19:43 AM Atty Huddleston Sierra Club - witness Sinclair Note: Sacre, Candace Cross Examination (cont'd). Discovery response, stated, reading, (click on link for further comments), correct? 11:20:12 AM Atty Huddleston Sierra Club - witness Sinclair Note: Sacre, Candace Were rate cases 2018-00294 and 2018-00295 cases? 11:20:32 AM Atty Huddleston Sierra Club - witness Sinclair Note: Sacre, Candace Why Commissioner Order RTO analysis in those cases? 11:20:47 AM Atty Huddleston Sierra Club - witness Sinclair Note: Sacre, Candace Stating companies also continue joining RTO? 11:21:41 AM Atty Huddleston Sierra Club - witness Sinclair Note: Sacre, Candace SC Response 2-24, witness? 11:22:047 AM Atty Huddleston Sierra Club - witness Sinclair Note: Sacre, Candace C 2-24(a) asked, reading, (click on link for further comments), correct? 11:22:047 AM Atty Huddleston Sierra Club - witness Sinclair Note: Sacre, Candace C 2-26(b) witness? 11:22:37 AM Atty Huddleston Sierra Club - witness Sinclair Note: Sacre, Candace Q 2-26(b) witness? 11:22:23 AM Atty Huddleston Sierra Club - witness Sinclair Note: Sacre, Candace D Screpancy in worksheet? 11:22:33 AM Atty Huddleston Sierra Club - witness Sinclair Note: Sacre, Candace Nove Screpance? 11:22:33 AM Atty		-	
 11:19:43 AM Atty Huddleston Sierra Club - witness Sinclair Note: Sacre, Candace Cross Examination (cont'd). Discovery response, stated, reading, (click on link for further comments), correct? 11:20:14 AM Atty Huddleston Sierra Club - witness Sinclair Note: Sacre, Candace Were rate cases 2018-00294 and 2018-00295 cases? 11:20:32 AM Atty Huddleston Sierra Club - witness Sinclair Note: Sacre, Candace Why Commissioner Order RTO analysis in those cases? 11:20:14 AM Atty Huddleston Sierra Club - witness Sinclair Note: Sacre, Candace Stating companies also continue joining RTO? 11:21:26 AM Atty Huddleston Sierra Club - witness Sinclair Note: Sacre, Candace SC Response 2-24, witness? 11:21:26 AM Atty Huddleston Sierra Club - witness Sinclair Note: Sacre, Candace Q 2-24(a) asked, reading, (click on link for further comments), correct? 11:22:30 AA Atty Huddleston Sierra Club - witness Sinclair Note: Sacre, Candace Q 2-24(a) asked, reading, (click on link for further comments), correct? 11:22:30 AM Atty Huddleston Sierra Club - witness Sinclair Note: Sacre, Candace Q 2-26(b) witness? 11:22:30 AM Atty Huddleston Sierra Club - witness Sinclair Note: Sacre, Candace Q 2-26(b) witness? 11:22:31 AM Atty Huddleston Sierra Club - witness Sinclair Note: Sacre, Candace Q 2-26(b) witness? 11:23:31 AM Atty Huddleston Sierra Club - witness Sinclair Note: Sacre, Candace Q 2-26(b) witness? 11:24:33 AM Atty Huddleston Sierra Club - witness Sinclair Note: Sacre, Candace Nov 2022 version of analysis found net cost consumers? 11:24:23 AM Atty Huddleston Sierra Club - witness Sinclair Note: Sacre, Candace Nov 2022 version of analysis found net cost consumers? 11:24:23 AM Atty Huddleston Sierra Club - witness Sinclair Note: Sacre, Candace Nov 2022 version of analysis found net cost consumers? 11:24:23 AM Atty Huddleston Sierra Club - witness Sinclair		Note: Sacre, Candace	
Note: Sacre, Candace Cross Examination (cont'd). Discovery response, stated, reading, (click on link for further comments), correct? 11:20:14 AM Atty Huddleston Sierra Club - witness Sinclair Were rate cases 2018-00294 and 2018-00295 cases? 11:20:23 AM Atty Huddleston Sierra Club - witness Sinclair Were rate cases 2018-00294 and 2018-00295 cases? 11:20:47 AM Atty Huddleston Sierra Club - witness Sinclair Note: Sacre, Candace Why Commissioner Order RTO analysis in those cases? 11:21:26 AM Atty Huddleston Sierra Club - witness Sinclair Note: Sacre, Candace Sc Response 2-24, witness? 11:21:26 AM Atty Huddleston Sierra Club - witness Sinclair Note: Sacre, Candace SC Response 2-24, witness? 11:22:08 AM Atty Huddleston Sierra Club - witness Sinclair Note: Sacre, Candace Responded, reading, (click on link for further comments), correct? 11:22:08 AM Atty Huddleston Sierra Club - witness Sinclair Note: Sacre, Candace Consultant hired by companies? 11:22:37 AM Atty Huddleston Sierra Club - witness Sinclair Note: Sacre, Candace Q 2-24(b) witness? 11:22:12 AM Atty Huddleston Sierra Club - witness Sinclair Note: Sacre, Candace Consultant hired by companies? 11:22:12 AM Atty Huddles	11.10.42 AM	Atta Huddlastan Ciawa Club with	
 (click on link for further comments), correct? 11:20:14 AM Atty Huddleston Sierra Club - witness Sinclair Note: Sacre, Candace Were rate cases 2018-00294 and 2018-00295 cases? 11:20:32 AM Atty Huddleston Sierra Club - witness Sinclair Note: Sacre, Candace Stating companies also continue joining RTO? 11:21:26 AM Atty Huddleston Sierra Club - witness Sinclair Note: Sacre, Candace Stating companies also continue joining RTO? 11:21:26 AM Atty Huddleston Sierra Club - witness Sinclair Note: Sacre, Candace Sc Response 2-24, witness? 11:21:41 AM Atty Huddleston Sierra Club - witness Sinclair Note: Sacre, Candace Q 2-24(a) asked, reading, (click on link for further comments), correct? 11:22:08 AM Atty Huddleston Sierra Club - witness Sinclair Note: Sacre, Candace Responded, reading, (click on link for further comments)? 11:22:37 AM Atty Huddleston Sierra Club - witness Sinclair Note: Sacre, Candace Q 2-26(b) witness? 11:22:50 AM Atty Huddleston Sierra Club - witness Sinclair Note: Sacre, Candace Q 2-26(b) witness? 11:23:12 AM Atty Huddleston Sierra Club - witness Sinclair Note: Sacre, Candace Discrepancy in worksheet? 11:24:33 AM Atty Huddleston Sierra Club - witness Sinclair Note: Sacre, Candace Note: Sacre, Candace	11:19:43 AM	•	
 11:20:14 AM Atty Huddleston Sierra Club - witness Sinclair Note: Sacre, Candace Were rate cases 2018-00294 and 2018-00295 cases? 11:20:32 AM Atty Huddleston Sierra Club - witness Sinclair Note: Sacre, Candace Why Commissioner Order RTO analysis in those cases? 11:20:47 AM Atty Huddleston Sierra Club - witness Sinclair Note: Sacre, Candace SC Response 2-24, witness? 11:21:26 AM Atty Huddleston Sierra Club - witness Sinclair Note: Sacre, Candace SC Response 2-24, witness? 11:21:41 AM Atty Huddleston Sierra Club - witness Sinclair Note: Sacre, Candace Response 2-24, and the stating companies also continue joining RTO? 11:22:08 AM Atty Huddleston Sierra Club - witness Sinclair Note: Sacre, Candace Responded, reading, (click on link for further comments), correct? 11:22:37 AM Atty Huddleston Sierra Club - witness Sinclair Note: Sacre, Candace Q 2-24(a) asked, reading, (click on link for further comments)? 11:22:37 AM Atty Huddleston Sierra Club - witness Sinclair Note: Sacre, Candace Q 2-26(b) witness? 11:22:37 AM Atty Huddleston Sierra Club - witness Sinclair Note: Sacre, Candace Q 2-26(b) witness? 11:22:37 AM Atty Huddleston Sierra Club - witness Sinclair Note: Sacre, Candace Q 2-26(b) witness? 11:22:33 AM Atty Huddleston Sierra Club - witness Sinclair Note: Sacre, Candace Nov 2022 version of analysis found net cost consumers? 11:24:04 AM Atty Huddleston Sierra Club - witness Sinclair Note: Sacre, Candace Nov 2022 version of analysis found net cost consumers? 11:24:35 AM Atty Huddleston Sierra Club - witness Sinclair Note: Sacre, Candace Xietad, reading, (click on link for further comments), correct? 11:24:35 AM Atty Huddleston Sierra Club - witness Sinclair Note: Sacre, Candace Nov 2022 version of analysis found net cost consumers? 11:24:35 AM Atty Huddleston Sierra Club - witness Sinclair Note: Sacre, Candace Attachment, Table 2, case 1, \$620 million? 11:24:35 AM Atty Hu		Note: Sacre, Candace	
Note: Sacre, CandaceWere rate cases 2018-00294 and 2018-00295 cases?11:20:32 AMAtty Huddleston Sierra Club - witness SinclairNote: Sacre, CandaceWhy Commissioner Order RTO analysis in those cases?11:20:47 AMAtty Huddleston Sierra Club - witness SinclairNote: Sacre, CandaceStating companies also continue joining RTO?11:21:26 AMAtty Huddleston Sierra Club - witness SinclairNote: Sacre, CandaceSC Response 2-24, witness?11:21:41 AMAtty Huddleston Sierra Club - witness SinclairNote: Sacre, CandaceQ 2-24(a) asked, reading, (click on link for further comments), correct?11:22:08 AMAtty Huddleston Sierra Club - witness SinclairNote: Sacre, CandaceResponded, reading, (click on link for further comments)?11:22:37 AMAtty Huddleston Sierra Club - witness Sinclair Note: Sacre, CandaceNote: Sacre, CandaceConsultant hired by companies?11:22:37 AMAtty Huddleston Sierra Club - witness Sinclair Note: Sacre, CandaceNote: Sacre, CandaceQ 2-26(b) witness?11:22:33 AMAtty Huddleston Sierra Club - witness Sinclair Note: Sacre, CandaceNote: Sacre, CandaceDiscrepancy in worksheet?11:24:24 AMAtty Huddleston Sierra Club - witness Sinclair Note: Sacre, CandaceNote: Sacre, CandaceNov 2022 version of analysis found net cost consumers?11:24:24 AMAtty Huddleston Sierra Club - witness Sinclair Note: Sacre, CandaceNote: Sacre, Candace\$220 million cost?11:24:25 AMAtty Huddleston Sierra Club - witness Sinclair Note: Sacre, Candace			
11:20:32 AM Atty Huddleston Sierra Club - witness Sinclair Note: Sacre, Candace Why Commissioner Order RTO analysis in those cases? 11:20:47 AM Atty Huddleston Sierra Club - witness Sinclair Note: Sacre, Candace Stating companies also continue joining RTO? 11:21:26 AM Atty Huddleston Sierra Club - witness Sinclair Note: Sacre, Candace SC Response 2-24, witness? 11:21:41 AM Atty Huddleston Sierra Club - witness Sinclair Note: Sacre, Candace Q 2-24(a) asked, reading, (click on link for further comments), correct? 11:22:08 AM Atty Huddleston Sierra Club - witness Sinclair Note: Sacre, Candace Responded, reading, (click on link for further comments)? 11:22:08 AM Atty Huddleston Sierra Club - witness Sinclair Note: Sacre, Candace Q 2-26(b) witness? 11:22:07 AM Atty Huddleston Sierra Club - witness Sinclair Note: Sacre, Candace Q 2-26(b) witness? 11:22:37 AM Atty Huddleston Sierra Club - witness Sinclair Note: Sacre, Candace Discrepancy in worksheet? 11:23:13 AM Atty Huddleston Sierra Club - witness Sinclair Note: Sacre, Candace Nov 2022 version of analysis found net cost consumers? 11:24:24 AM Atty Huddles	11:20:14 AM		
Note:Sacre, CandaceWhy Commissioner Order RTO analysis in those cases?11:20:47 AMAtty Huddleston Sierra Club - witness SinclairNote:Sacre, CandaceStating companies also continue joining RTO?11:21:26 AMAtty Huddleston Sierra Club - witness SinclairNote:Note: Sacre, CandaceSC Response 2-24, witness?11:21:41 AMAtty Huddleston Sierra Club - witness SinclairNote:Sacre, CandaceQ 2-24(a) asked, reading, (click on link for further comments), correct?11:22:08 AMAtty Huddleston Sierra Club - witness SinclairNote: Sacre, CandaceNote:Sacre, CandaceConsultant hired by companies?11:22:50 AMAtty Huddleston Sierra Club - witness SinclairNote: Sacre, CandaceNote:Sacre, CandaceQ 2-26(b) witness?11:22:50 AMAtty Huddleston Sierra Club - witness SinclairNote: Sacre, CandaceNote:Sacre, CandaceQ 2-26(b) witness?11:22:31 AMAtty Huddleston Sierra Club - witness SinclairNote: Sacre, CandaceNote:Sacre, CandaceDiscrepancy in worksheet?11:23:33 AMAtty Huddleston Sierra Club - witness SinclairNote: Sacre, CandaceNote:Sacre, CandaceNov 2022 version of analysis found net cost consumers?11:24:04 AMAtty Huddleston Sierra Club - witness SinclairNote: Sacre, CandaceNote:Sacre, CandaceYou 222 version of analysis found net cost consumers?11:24:24 AMAtty Huddleston Sierra Club - witness SinclairNote: Sacre, CandaceNote:Sacre, CandaceYuu		-	
 11:20:47 AM Atty Huddleston Sierra Club - witness Sinclair Note: Sacre, Candace Stating companies also continue joining RTO? 11:21:26 AM Atty Huddleston Sierra Club - witness Sinclair Note: Sacre, Candace Sc Response 2-24, witness? 11:21:41 AM Atty Huddleston Sierra Club - witness Sinclair Note: Sacre, Candace Q 2-24(a) asked, reading, (click on link for further comments), correct? 11:22:08 AM Atty Huddleston Sierra Club - witness Sinclair Note: Sacre, Candace Responded, reading, (click on link for further comments)? 11:22:37 AM Atty Huddleston Sierra Club - witness Sinclair Note: Sacre, Candace Consultant hired by companies? 11:22:50 AM Atty Huddleston Sierra Club - witness Sinclair Note: Sacre, Candace Q 2-26(b) witness? 11:23:12 AM Atty Huddleston Sierra Club - witness Sinclair Note: Sacre, Candace Q 2-26(b) witness? 11:23:12 AM Atty Huddleston Sierra Club - witness Sinclair Note: Sacre, Candace Discrepancy in worksheet? 11:23:33 AM Atty Huddleston Sierra Club - witness Sinclair Note: Sacre, Candace Stated, reading, (click on link for further comments), correct? 11:24:04 AM Atty Huddleston Sierra Club - witness Sinclair Note: Sacre, Candace Nov 2022 version of analysis found net cost consumers? 11:24:22 AM Atty Huddleston Sierra Club - witness Sinclair Note: Sacre, Candace Turn to page 6, Table 2, Case 1, \$620 million? 11:24:35 AM Atty Huddleston Sierra Club - witness Sinclair Note: Sacre, Candace Turn to page 6, Table 2, Case 1, \$620 million? 11:26:05 AM Atty Huddleston Sierra Club - witness Sinclair Note: Sacre, Candace \$421 million? 11:26:05 AM Atty Huddleston Sierra Club - witness Sinclair Note: Sacre, Candace \$421 million? 11:26:05 AM Atty Huddleston Sierra Club - witness Sinclair Note: Sacre, Candace \$421 million? 11:26:15 AM Atty Huddleston Sierra Club - witness Sinclair Note: Sacre, Candace \$421 million? 11:26:23 AM Atty Huddleston Sierra Club - witn	11:20:32 AM	•	
Note:Sacre, CandaceStating companies also continue joining RTO?11:21:26 AMAtty Huddleston Sierra Club - witness Sinclair Note:Note:11:21:41 AMAtty Huddleston Sierra Club - witness Sinclair Note:Scc Response 2-24, witness?11:21:41 AMAtty Huddleston Sierra Club - witness Sinclair Note:Q 2-24(a) asked, reading, (click on link for further comments), correct?11:22:08 AMAtty Huddleston Sierra Club - witness Sinclair Note:Sacre, CandaceResponded, reading, (click on link for further comments)?11:22:37 AMAtty Huddleston Sierra Club - witness Sinclair Note:Note: Sacre, CandaceConsultant hired by companies?11:22:50 AMAtty Huddleston Sierra Club - witness Sinclair Note:Note: Sacre, CandaceQ 2-26(b) witness?11:23:12 AMAtty Huddleston Sierra Club - witness Sinclair Note: Sacre, CandaceDiscrepancy in worksheet?11:23:33 AMAtty Huddleston Sierra Club - witness Sinclair Note: Sacre, CandaceDiscrepancy in worksheet?11:24:04 AMAtty Huddleston Sierra Club - witness Sinclair Note: Sacre, CandaceNote 2022 version of analysis found net cost consumers?11:24:25 AMAtty Huddleston Sierra Club - witness Sinclair Note: Sacre, CandaceNote 2022 version of analysis found net cost consumers?11:24:35 AMAtty Huddleston Sierra Club - witness Sinclair Note: Sacre, CandaceTurn to page 6, Table 2, Case 1, \$620 million?11:24:35 AMAtty Huddleston Sierra Club - witness Sinclair Note: Sacre, CandaceTurn to page 6, Table 2, Case 1, \$620 million?11:25:05 AMAtty Huddleston Sierra Club - witness S		Note: Sacre, Candace	Why Commissioner Order RTO analysis in those cases?
 11:21:26 AM Atty Huddleston Sierra Club - witness Sinclair Note: Sacre, Candace SC Response 2-24, witness? 11:21:41 AM Atty Huddleston Sierra Club - witness Sinclair Note: Sacre, Candace Q 2-24(a) asked, reading, (click on link for further comments), correct? 11:22:08 AM Atty Huddleston Sierra Club - witness Sinclair Note: Sacre, Candace Responded, reading, (click on link for further comments)? 11:22:37 AM Atty Huddleston Sierra Club - witness Sinclair Note: Sacre, Candace Consultant hired by companies? 11:22:50 AM Atty Huddleston Sierra Club - witness Sinclair Note: Sacre, Candace Q 2-26(b) witness? 11:23:12 AM Atty Huddleston Sierra Club - witness Sinclair Note: Sacre, Candace Discrepancy in worksheet? 11:23:33 AM Atty Huddleston Sierra Club - witness Sinclair Note: Sacre, Candace Note: Sacre, Candace Discrepancy in worksheet? 11:24:04 AM Atty Huddleston Sierra Club - witness Sinclair Note: Sacre, Candace Nov 2022 version of analysis found net cost consumers? 11:24:22 AM Atty Huddleston Sierra Club - witness Sinclair Note: Sacre, Candace Nov 2022 version of analysis found net cost consumers? 11:24:35 AM Atty Huddleston Sierra Club - witness Sinclair Note: Sacre, Candace \$220 million cost? 11:24:35 AM Atty Huddleston Sierra Club - witness Sinclair Note: Sacre, Candace Turn to page 6, Table 2, Case 1, \$620 million? 11:25:05 AM Atty Huddleston Sierra Club - witness Sinclair Note: Sacre, Candace \$421 million? 11:26:05 AM Atty Huddleston Sierra Club - witness Sinclair Note: Sacre, Candace \$421 million? 11:26:15 AM Atty Huddleston Sierra Club - witness Sinclair Note: Sacre, Candace \$421 million? 11:26:23 AM Atty Huddleston Sierra Club - witness Sinclair Note: Sacre, Candace Revision of \$200 million? 11:26:23 AM Atty Huddleston Sierra Club - witness Sinclair Note: Sacre, Candace Nover-estimated cost of joining by 50 percent? 11:27:02 AM Atty Huddleston Sierra Club -	11:20:47 AM	Atty Huddleston Sierra Club - with	ness Sinclair
Note:Sacre, CandaceSC Response 2-24, witness?11:21:41 AMAtty Huddleston Sierra Club - witness Sinclair Note: Sacre, CandaceQ 2-24(a) asked, reading, (click on link for further comments), correct?11:22:08 AMAtty Huddleston Sierra Club - witness Sinclair Note: Sacre, CandaceQ 2-24(a) asked, reading, (click on link for further comments)?11:22:37 AMAtty Huddleston Sierra Club - witness Sinclair Note: Sacre, CandaceResponded, reading, (click on link for further comments)?11:22:50 AMAtty Huddleston Sierra Club - witness Sinclair Note: Sacre, CandaceQ 2-26(b) witness?11:23:12 AMAtty Huddleston Sierra Club - witness Sinclair Note: Sacre, CandaceD 2-26(b) witness?11:23:33 AMAtty Huddleston Sierra Club - witness Sinclair Note: Sacre, CandaceD Screpancy in worksheet?11:24:04 AMAtty Huddleston Sierra Club - witness Sinclair Note: Sacre, CandaceNov 2022 version of analysis found net cost consumers?11:24:22 AMAtty Huddleston Sierra Club - witness Sinclair Note: Sacre, CandaceNov 2022 version of analysis found net cost consumers?11:24:23 AMAtty Huddleston Sierra Club - witness Sinclair Note: Sacre, CandaceTurn to page 6, Table 2, Case 1, \$620 million?11:25:05 AMAtty Huddleston Sierra Club - witness Sinclair Note: Sacre, CandaceAttachment, Table 2, see highlighted in blue?11:26:15 AMAtty Huddleston Sierra Club - witness Sinclair Note: Sacre, CandaceAttachment, Table 2, see highlighted in blue?11:26:23 AMAtty Huddleston Sierra Club - witness Sinclair Note: Sacre, CandaceCure setsinater Note: Sacre, Candace		Note: Sacre, Candace	Stating companies also continue joining RTO?
 11:21:41 AM Atty Huddleston Sierra Club - witness Sinclair Note: Sacre, Candace Q 2-24(a) asked, reading, (click on link for further comments), correct? 11:22:08 AM Atty Huddleston Sierra Club - witness Sinclair Note: Sacre, Candace Responded, reading, (click on link for further comments)? 11:22:37 AM Atty Huddleston Sierra Club - witness Sinclair Note: Sacre, Candace Consultant hired by companies? 11:22:50 AM Atty Huddleston Sierra Club - witness Sinclair Note: Sacre, Candace Q 2-26(b) witness? 11:23:12 AM Atty Huddleston Sierra Club - witness Sinclair Note: Sacre, Candace Discrepancy in worksheet? 11:23:33 AM Atty Huddleston Sierra Club - witness Sinclair Note: Sacre, Candace Discrepancy in worksheet? 11:24:24 AM Atty Huddleston Sierra Club - witness Sinclair Note: Sacre, Candace Nov 2022 version of analysis found net cost consumers? 11:24:22 AM Atty Huddleston Sierra Club - witness Sinclair Note: Sacre, Candace Nov 2022 version of analysis found net cost consumers? 11:24:24 AM Atty Huddleston Sierra Club - witness Sinclair Note: Sacre, Candace \$220 million cost? 11:24:35 AM Atty Huddleston Sierra Club - witness Sinclair Note: Sacre, Candace Turn to page 6, Table 2, Case 1, \$620 million? 11:25:05 AM Atty Huddleston Sierra Club - witness Sinclair Note: Sacre, Candace Attachment, Table 2, see highlighted in blue? 11:26:15 AM Atty Huddleston Sierra Club - witness Sinclair Note: Sacre, Candace Revision of \$200 million? 11:26:15 AM Atty Huddleston Sierra Club - witness Sinclair Note: Sacre, Candace Revision of \$200 million? 11:26:23 AM Atty Huddleston Sierra Club - witness Sinclair Note: Sacre, Candace Revision of \$200 million? 11:26:23 AM Atty Huddleston Sierra Club - witness Sinclair Note: Sacre, Candace Over-estimated cost of joining by 50 percent? 11:27:02 AM Atty Huddleston Sierra Club - witness Sinclair Note: Sacre, Candace Detween Nov and May, estimate of cost revis	11:21:26 AM	Atty Huddleston Sierra Club - witr	ness Sinclair
 11:21:41 AM Atty Huddleston Sierra Club - witness Sinclair Note: Sacre, Candace Q 2-24(a) asked, reading, (click on link for further comments), correct? 11:22:08 AM Atty Huddleston Sierra Club - witness Sinclair Note: Sacre, Candace Responded, reading, (click on link for further comments)? 11:22:37 AM Atty Huddleston Sierra Club - witness Sinclair Note: Sacre, Candace Consultant hired by companies? 11:22:50 AM Atty Huddleston Sierra Club - witness Sinclair Note: Sacre, Candace Q 2-26(b) witness? 11:23:12 AM Atty Huddleston Sierra Club - witness Sinclair Note: Sacre, Candace Discrepancy in worksheet? 11:23:33 AM Atty Huddleston Sierra Club - witness Sinclair Note: Sacre, Candace Discrepancy in worksheet? 11:24:24 AM Atty Huddleston Sierra Club - witness Sinclair Note: Sacre, Candace Nov 2022 version of analysis found net cost consumers? 11:24:22 AM Atty Huddleston Sierra Club - witness Sinclair Note: Sacre, Candace Nov 2022 version of analysis found net cost consumers? 11:24:24 AM Atty Huddleston Sierra Club - witness Sinclair Note: Sacre, Candace \$220 million cost? 11:24:35 AM Atty Huddleston Sierra Club - witness Sinclair Note: Sacre, Candace Turn to page 6, Table 2, Case 1, \$620 million? 11:25:05 AM Atty Huddleston Sierra Club - witness Sinclair Note: Sacre, Candace Attachment, Table 2, see highlighted in blue? 11:26:15 AM Atty Huddleston Sierra Club - witness Sinclair Note: Sacre, Candace Revision of \$200 million? 11:26:15 AM Atty Huddleston Sierra Club - witness Sinclair Note: Sacre, Candace Revision of \$200 million? 11:26:23 AM Atty Huddleston Sierra Club - witness Sinclair Note: Sacre, Candace Revision of \$200 million? 11:26:23 AM Atty Huddleston Sierra Club - witness Sinclair Note: Sacre, Candace Over-estimated cost of joining by 50 percent? 11:27:02 AM Atty Huddleston Sierra Club - witness Sinclair Note: Sacre, Candace Detween Nov and May, estimate of cost revis		Note: Sacre, Candace	SC Response 2-24, witness?
Note: Sacre, CandaceQ 2-24(a) asked, reading, (click on link for further comments), correct?11:22:08 AMAtty Huddleston Sierra Club - witness Sinclair Note: Sacre, CandaceResponded, reading, (click on link for further comments)?11:22:37 AMAtty Huddleston Sierra Club - witness Sinclair Note: Sacre, CandaceConsultant hired by companies?11:22:50 AMAtty Huddleston Sierra Club - witness Sinclair Note: Sacre, CandaceQ 2-26(b) witness?11:23:12 AMAtty Huddleston Sierra Club - witness Sinclair Note: Sacre, CandaceQ 2-26(b) witness?11:23:33 AMAtty Huddleston Sierra Club - witness Sinclair Note: Sacre, CandaceDiscrepancy in worksheet?11:24:04 AMAtty Huddleston Sierra Club - witness Sinclair Note: Sacre, CandaceNote 222 version of analysis found net cost consumers?11:24:255 AMAtty Huddleston Sierra Club - witness Sinclair Note: Sacre, CandaceNote 222 version of analysis found net cost consumers?11:24:04 AMAtty Huddleston Sierra Club - witness Sinclair Note: Sacre, CandaceNote 222 version of analysis found net cost consumers?11:24:25 AMAtty Huddleston Sierra Club - witness Sinclair Note: Sacre, CandaceTurn to page 6, Table 2, Case 1, \$620 million?11:25:05 AMAtty Huddleston Sierra Club - witness Sinclair Note: Sacre, CandaceTurn to page 6, Table 2, case 1, \$620 million?11:26:05 AMAtty Huddleston Sierra Club - witness Sinclair Note: Sacre, CandaceTurn to page 6, Table 2, case 1, \$620 million?11:26:05 AMAtty Huddleston Sierra Club - witness Sinclair Note: Sacre, CandaceWitness Sinclair Note: Sacre, Candace1	11:21:41 AM	Atty Huddleston Sierra Club - witr	ness Sinclair
correct?11:22:08 AMAtty Huddleston Sierra Club - witness Sinclair Note: Sacre, CandaceResponded, reading, (click on link for further comments)?11:22:37 AMAtty Huddleston Sierra Club - witness Sinclair Note: Sacre, CandaceConsultant hired by companies?11:22:50 AMAtty Huddleston Sierra Club - witness Sinclair Note: Sacre, CandaceQ 2-26(b) witness?11:23:12 AMAtty Huddleston Sierra Club - witness Sinclair Note: Sacre, CandaceDiscrepancy in worksheet?11:23:33 AMAtty Huddleston Sierra Club - witness Sinclair Note: Sacre, CandaceDiscrepancy in worksheet?11:23:33 AMAtty Huddleston Sierra Club - witness Sinclair Note: Sacre, CandaceStated, reading, (click on link for further comments), correct?11:24:04 AMAtty Huddleston Sierra Club - witness Sinclair Note: Sacre, CandaceNov 2022 version of analysis found net cost consumers?11:24:22 AMAtty Huddleston Sierra Club - witness Sinclair Note: Sacre, CandaceNov 2022 version of analysis found net cost consumers?11:24:35 AMAtty Huddleston Sierra Club - witness Sinclair Note: Sacre, CandaceTurn to page 6, Table 2, Case 1, \$620 million?11:25:05 AMAtty Huddleston Sierra Club - witness Sinclair Note: Sacre, CandaceAttachment, Table 2, see highlighted in blue?11:26:15 AMAtty Huddleston Sierra Club - witness Sinclair Note: Sacre, CandaceAttachment, Table 2, see highlighted in blue?11:26:23 AMAtty Huddleston Sierra Club - witness Sinclair Note: Sacre, CandaceRevision of \$200 million?11:26:23 AMAtty Huddleston Sierra Club - witness Sinclair Note: Sacre, Canda			
Note: Sacre, CandaceResponded, reading, (click on link for further comments)?11:22:37 AMAtty Huddleston Sierra Club - witness Sinclair Note: Sacre, CandaceConsultant hired by companies?11:22:50 AMAtty Huddleston Sierra Club - witness Sinclair Note: Sacre, CandaceQ 2-26(b) witness?11:23:12 AMAtty Huddleston Sierra Club - witness Sinclair Note: Sacre, CandaceDiscrepancy in worksheet?11:23:33 AMAtty Huddleston Sierra Club - witness Sinclair Note: Sacre, CandaceDiscrepancy in worksheet?11:24:24 AMAtty Huddleston Sierra Club - witness Sinclair Note: Sacre, CandaceStated, reading, (click on link for further comments), correct?11:24:24 AMAtty Huddleston Sierra Club - witness Sinclair Note: Sacre, CandaceNov 2022 version of analysis found net cost consumers?11:24:22 AMAtty Huddleston Sierra Club - witness Sinclair Note: Sacre, CandaceVov 2022 version of analysis found net cost consumers?11:24:25 AMAtty Huddleston Sierra Club - witness Sinclair Note: Sacre, CandaceTurn to page 6, Table 2, Case 1, \$620 million?11:25:05 AMAtty Huddleston Sierra Club - witness Sinclair Note: Sacre, CandaceAttachment, Table 2, see highlighted in blue?11:26:05 AMAtty Huddleston Sierra Club - witness Sinclair Note: Sacre, Candace\$421 million?11:26:15 AMAtty Huddleston Sierra Club - witness Sinclair Note: Sacre, CandaceRevision of \$200 million?11:26:23 AMAtty Huddleston Sierra Club - witness Sinclair Note: Sacre, CandaceRevision of \$200 million?11:26:23 AMAtty Huddleston Sierra Club - witness Sinclair Note: Sacre, Can			
Note: Sacre, CandaceResponded, reading, (click on link for further comments)?11:22:37 AMAtty Huddleston Sierra Club - witness Sinclair Note: Sacre, CandaceConsultant hired by companies?11:22:50 AMAtty Huddleston Sierra Club - witness Sinclair Note: Sacre, CandaceQ 2-26(b) witness?11:23:12 AMAtty Huddleston Sierra Club - witness Sinclair Note: Sacre, CandaceDiscrepancy in worksheet?11:23:33 AMAtty Huddleston Sierra Club - witness Sinclair Note: Sacre, CandaceDiscrepancy in worksheet?11:24:24 AMAtty Huddleston Sierra Club - witness Sinclair Note: Sacre, CandaceStated, reading, (click on link for further comments), correct?11:24:24 AMAtty Huddleston Sierra Club - witness Sinclair Note: Sacre, CandaceNov 2022 version of analysis found net cost consumers?11:24:22 AMAtty Huddleston Sierra Club - witness Sinclair Note: Sacre, CandaceVov 2022 version of analysis found net cost consumers?11:24:25 AMAtty Huddleston Sierra Club - witness Sinclair Note: Sacre, CandaceTurn to page 6, Table 2, Case 1, \$620 million?11:25:05 AMAtty Huddleston Sierra Club - witness Sinclair Note: Sacre, CandaceAttachment, Table 2, see highlighted in blue?11:26:05 AMAtty Huddleston Sierra Club - witness Sinclair Note: Sacre, Candace\$421 million?11:26:15 AMAtty Huddleston Sierra Club - witness Sinclair Note: Sacre, CandaceRevision of \$200 million?11:26:23 AMAtty Huddleston Sierra Club - witness Sinclair Note: Sacre, CandaceRevision of \$200 million?11:26:23 AMAtty Huddleston Sierra Club - witness Sinclair Note: Sacre, Can	11:22:08 AM	Atty Huddleston Sierra Club - witr	ness Sinclair
 11:22:37 AM Atty Huddleston Sierra Club - witness Sinclair Note: Sacre, Candace Consultant hired by companies? 11:22:50 AM Atty Huddleston Sierra Club - witness Sinclair Note: Sacre, Candace Q 2-26(b) witness? 11:23:12 AM Atty Huddleston Sierra Club - witness Sinclair Note: Sacre, Candace Discrepancy in worksheet? 11:23:33 AM Atty Huddleston Sierra Club - witness Sinclair Note: Sacre, Candace Stated, reading, (click on link for further comments), correct? 11:24:04 AM Atty Huddleston Sierra Club - witness Sinclair Note: Sacre, Candace Nov 2022 version of analysis found net cost consumers? 11:24:22 AM Atty Huddleston Sierra Club - witness Sinclair Note: Sacre, Candace \$200 million cost? 11:24:35 AM Atty Huddleston Sierra Club - witness Sinclair Note: Sacre, Candace \$200 million cost? 11:24:35 AM Atty Huddleston Sierra Club - witness Sinclair Note: Sacre, Candace Turn to page 6, Table 2, Case 1, \$620 million? 11:25:05 AM Atty Huddleston Sierra Club - witness Sinclair Note: Sacre, Candace Attachment, Table 2, see highlighted in blue? 11:26:15 AM Atty Huddleston Sierra Club - witness Sinclair Note: Sacre, Candace \$421 million? 11:26:15 AM Atty Huddleston Sierra Club - witness Sinclair Note: Sacre, Candace \$421 million? 11:26:23 AM Atty Huddleston Sierra Club - witness Sinclair Note: Sacre, Candace Revision of \$200 million? 11:26:23 AM Atty Huddleston Sierra Club - witness Sinclair Note: Sacre, Candace Revision of \$200 million? 11:26:23 AM Atty Huddleston Sierra Club - witness Sinclair Note: Sacre, Candace Over-estimated cost of joining by 50 percent? 11:27:02 AM Atty Huddleston Sierra Club - witness Sinclair Note: Sacre, Candace Between Nov and May, estimate of cost revised by about 50 		•	
Note:Sacre, CandaceConsultant hired by companies?11:22:50 AMAtty Huddleston Sierra Club - witness Sinclair Note:Q 2-26(b) witness?11:23:12 AMAtty Huddleston Sierra Club - witness Sinclair Note: Sacre, CandaceDiscrepancy in worksheet?11:23:33 AMAtty Huddleston Sierra Club - witness Sinclair Note: Sacre, CandaceDiscrepancy in worksheet?11:23:33 AMAtty Huddleston Sierra Club - witness Sinclair Note: Sacre, CandaceStated, reading, (click on link for further comments), correct?11:24:04 AMAtty Huddleston Sierra Club - witness Sinclair Note: Sacre, CandaceNov 2022 version of analysis found net cost consumers?11:24:22 AMAtty Huddleston Sierra Club - witness Sinclair Note: Sacre, CandaceNov 2022 version of analysis found net cost consumers?11:24:35 AMAtty Huddleston Sierra Club - witness Sinclair Note: Sacre, CandaceTurn to page 6, Table 2, Case 1, \$620 million?11:25:05 AMAtty Huddleston Sierra Club - witness Sinclair Note: Sacre, CandaceAttachment, Table 2, see highlighted in blue?11:26:05 AMAtty Huddleston Sierra Club - witness Sinclair Note: Sacre, CandaceAttachment, Table 2, see highlighted in blue?11:26:15 AMAtty Huddleston Sierra Club - witness Sinclair Note: Sacre, CandaceRevision of \$200 million?11:26:23 AMAtty Huddleston Sierra Club - witness Sinclair Note: Sacre, CandaceOver-estimated cost of joining by 50 percent?11:27:02 AMAtty Huddleston Sierra Club - witness Sinclair Note: Sacre, CandaceOver-estimated cost of joining by 50 percent?11:27:02 AMAtty Huddleston Sierra Club - witn	11:22:37 AM	-	
 11:22:50 AM Atty Huddleston Sierra Club - witness Sinclair Note: Sacre, Candace Q 2-26(b) witness? 11:23:12 AM Atty Huddleston Sierra Club - witness Sinclair Note: Sacre, Candace Discrepancy in worksheet? 11:23:33 AM Atty Huddleston Sierra Club - witness Sinclair Note: Sacre, Candace Stated, reading, (click on link for further comments), correct? 11:24:04 AM Atty Huddleston Sierra Club - witness Sinclair Note: Sacre, Candace Nov 2022 version of analysis found net cost consumers? 11:24:22 AM Atty Huddleston Sierra Club - witness Sinclair Note: Sacre, Candace \$220 million cost? 11:24:35 AM Atty Huddleston Sierra Club - witness Sinclair Note: Sacre, Candace \$220 million cost? 11:24:35 AM Atty Huddleston Sierra Club - witness Sinclair Note: Sacre, Candace Turn to page 6, Table 2, Case 1, \$620 million? 11:25:05 AM Atty Huddleston Sierra Club - witness Sinclair Note: Sacre, Candace Attachment, Table 2, see highlighted in blue? 11:26:05 AM Atty Huddleston Sierra Club - witness Sinclair Note: Sacre, Candace \$421 million? 11:26:15 AM Atty Huddleston Sierra Club - witness Sinclair Note: Sacre, Candace \$421 million? 11:26:23 AM Atty Huddleston Sierra Club - witness Sinclair Note: Sacre, Candace Revision of \$200 million? 11:26:23 AM Atty Huddleston Sierra Club - witness Sinclair Note: Sacre, Candace Revision of \$200 million? 11:26:23 AM Atty Huddleston Sierra Club - witness Sinclair Note: Sacre, Candace Over-estimated cost of joining by 50 percent? 11:27:02 AM Atty Huddleston Sierra Club - witness Sinclair Note: Sacre, Candace Over-estimated cost of joining by 50 percent? 11:27:02 AM Atty Huddleston Sierra Club - witness Sinclair Note: Sacre, Candace Between Nov and May, estimate of cost revised by about 50 	11122107 741	•	
Note: Sacre, CandaceQ 2-26(b) witness?11:23:12 AMAtty Huddleston Sierra Club - witness Sinclair Note: Sacre, CandaceDiscrepancy in worksheet?11:23:33 AMAtty Huddleston Sierra Club - witness Sinclair Note: Sacre, CandaceDiscrepancy in worksheet?11:23:33 AMAtty Huddleston Sierra Club - witness Sinclair Note: Sacre, CandaceStated, reading, (click on link for further comments), correct?11:24:04 AMAtty Huddleston Sierra Club - witness Sinclair Note: Sacre, CandaceNov 2022 version of analysis found net cost consumers?11:24:22 AMAtty Huddleston Sierra Club - witness Sinclair Note: Sacre, CandaceNov 2022 version of analysis found net cost consumers?11:24:35 AMAtty Huddleston Sierra Club - witness Sinclair Note: Sacre, CandaceTurn to page 6, Table 2, Case 1, \$620 million?11:25:05 AMAtty Huddleston Sierra Club - witness Sinclair Note: Sacre, CandaceTurn to page 6, Table 2, case 1, \$620 million?11:26:05 AMAtty Huddleston Sierra Club - witness Sinclair Note: Sacre, CandaceAttachment, Table 2, see highlighted in blue?11:26:15 AMAtty Huddleston Sierra Club - witness Sinclair Note: Sacre, CandaceRevision of \$200 million?11:26:23 AMAtty Huddleston Sierra Club - witness Sinclair Note: Sacre, CandaceRevision of \$200 million?11:27:02 AMAtty Huddleston Sierra Club - witness Sinclair Note: Sacre, CandaceOver-estimated cost of joining by 50 percent?11:27:02 AMAtty Huddleston Sierra Club - witness Sinclair Note: Sacre, CandaceBetween Nov and May, estimate of cost revised by about 50	11·22·50 AM	-	
 11:23:12 AM Atty Huddleston Sierra Club - witness Sinclair Note: Sacre, Candace Discrepancy in worksheet? 11:23:33 AM Atty Huddleston Sierra Club - witness Sinclair Note: Sacre, Candace Stated, reading, (click on link for further comments), correct? 11:24:04 AM Atty Huddleston Sierra Club - witness Sinclair Note: Sacre, Candace Nov 2022 version of analysis found net cost consumers? 11:24:22 AM Atty Huddleston Sierra Club - witness Sinclair Note: Sacre, Candace \$220 million cost? 11:24:35 AM Atty Huddleston Sierra Club - witness Sinclair Note: Sacre, Candace \$220 million cost? 11:24:35 AM Atty Huddleston Sierra Club - witness Sinclair Note: Sacre, Candace Turn to page 6, Table 2, Case 1, \$620 million? 11:25:05 AM Atty Huddleston Sierra Club - witness Sinclair Note: Sacre, Candace Attachment, Table 2, see highlighted in blue? 11:26:05 AM Atty Huddleston Sierra Club - witness Sinclair Note: Sacre, Candace \$421 million? 11:26:15 AM Atty Huddleston Sierra Club - witness Sinclair Note: Sacre, Candace Revision of \$200 million? 11:26:23 AM Atty Huddleston Sierra Club - witness Sinclair Note: Sacre, Candace Revision of \$200 million? 11:26:23 AM Atty Huddleston Sierra Club - witness Sinclair Note: Sacre, Candace Revision of \$200 million? 11:26:23 AM Atty Huddleston Sierra Club - witness Sinclair Note: Sacre, Candace Over-estimated cost of joining by 50 percent? 11:27:02 AM Atty Huddleston Sierra Club - witness Sinclair Note: Sacre, Candace Between Nov and May, estimate of cost revised by about 50 	11.22.30 AM	•	
Note:Sacre, CandaceDiscrepancy in worksheet?11:23:33 AMAtty Huddleston Sierra Club - witness Sinclair Note:Stated, reading, (click on link for further comments), correct?11:24:04 AMAtty Huddleston Sierra Club - witness Sinclair Note:Nov 2022 version of analysis found net cost consumers?11:24:22 AMAtty Huddleston Sierra Club - witness Sinclair Note:Nov 2022 version of analysis found net cost consumers?11:24:35 AMAtty Huddleston Sierra Club - witness Sinclair Note:Sacre, Candace\$220 million cost?11:24:35 AMAtty Huddleston Sierra Club - witness Sinclair Note: Sacre, CandaceTurn to page 6, Table 2, Case 1, \$620 million?11:25:05 AMAtty Huddleston Sierra Club - witness Sinclair Note: Sacre, CandaceAttachment, Table 2, see highlighted in blue?11:26:05 AMAtty Huddleston Sierra Club - witness Sinclair Note: Sacre, CandaceAttachment, Table 2, see highlighted in blue?11:26:15 AMAtty Huddleston Sierra Club - witness Sinclair Note: Sacre, Candace\$421 million?11:26:23 AMAtty Huddleston Sierra Club - witness Sinclair Note: Sacre, CandaceRevision of \$200 million?11:26:23 AMAtty Huddleston Sierra Club - witness Sinclair Note: Sacre, CandaceOver-estimated cost of joining by 50 percent?11:27:02 AMAtty Huddleston Sierra Club - witness Sinclair Note: Sacre, CandaceOver-estimated cost of joining by 50 percent?11:27:02 AMAtty Huddleston Sierra Club - witness Sinclair Note: Sacre, CandaceBetween Nov and May, estimate of cost revised by about 50	11.72.17 AM	-	,
 11:23:33 AM Atty Huddleston Sierra Club - witness Sinclair Note: Sacre, Candace Stated, reading, (click on link for further comments), correct? 11:24:04 AM Atty Huddleston Sierra Club - witness Sinclair Note: Sacre, Candace Nov 2022 version of analysis found net cost consumers? 11:24:22 AM Atty Huddleston Sierra Club - witness Sinclair Note: Sacre, Candace \$220 million cost? 11:24:35 AM Atty Huddleston Sierra Club - witness Sinclair Note: Sacre, Candace Turn to page 6, Table 2, Case 1, \$620 million? 11:25:05 AM Atty Huddleston Sierra Club - witness Sinclair Note: Sacre, Candace Attachment, Table 2, see highlighted in blue? 11:26:05 AM Atty Huddleston Sierra Club - witness Sinclair Note: Sacre, Candace \$421 million? 11:26:15 AM Atty Huddleston Sierra Club - witness Sinclair Note: Sacre, Candace \$421 million? 11:26:23 AM Atty Huddleston Sierra Club - witness Sinclair Note: Sacre, Candace Revision of \$200 million? 11:26:23 AM Atty Huddleston Sierra Club - witness Sinclair Note: Sacre, Candace Over-estimated cost of joining by 50 percent? 11:27:02 AM Atty Huddleston Sierra Club - witness Sinclair Note: Sacre, Candace Dver-estimated cost of joining by 50 percent? 11:27:02 AM Atty Huddleston Sierra Club - witness Sinclair Note: Sacre, Candace Dver-estimated cost of joining by 50 percent? 	11.2 3. 12 AM	-	
Note:Sacre, CandaceStated, reading, (click on link for further comments), correct?11:24:04 AMAtty Huddleston Sierra Club - witness Sinclair Note:Note: Sacre, CandaceNov 2022 version of analysis found net cost consumers?11:24:22 AMAtty Huddleston Sierra Club - witness Sinclair Note:Note: Sacre, Candace\$220 million cost?11:24:35 AMAtty Huddleston Sierra Club - witness Sinclair Note:Sacre, CandaceTurn to page 6, Table 2, Case 1, \$620 million?11:25:05 AMAtty Huddleston Sierra Club - witness Sinclair Note:Note: Sacre, CandaceAttachment, Table 2, see highlighted in blue?11:26:05 AMAtty Huddleston Sierra Club - witness Sinclair Note:Note: Sacre, Candace\$421 million?11:26:15 AMAtty Huddleston Sierra Club - witness Sinclair Note: Sacre, CandaceNote: Sinclair Note: Sacre, CandaceNote: Sinclair Note: Sacre, Candace11:26:23 AMAtty Huddleston Sierra Club - witness Sinclair Note: Sacre, CandaceOver-estimated cost of joining by 50 percent?11:27:02 AMAtty Huddleston Sierra Club - witness Sinclair Note: Sacre, CandaceOver-estimated cost of joining by 50 percent?11:27:02 AMAtty Huddleston Sierra Club - witness Sinclair Note: Sacre, CandaceDetween Nov and May, estimate of cost revised by about 50	11.72.22 AM	-	
 11:24:04 AM Atty Huddleston Sierra Club - witness Sinclair Note: Sacre, Candace Nov 2022 version of analysis found net cost consumers? 11:24:22 AM Atty Huddleston Sierra Club - witness Sinclair Note: Sacre, Candace \$220 million cost? 11:24:35 AM Atty Huddleston Sierra Club - witness Sinclair Note: Sacre, Candace Turn to page 6, Table 2, Case 1, \$620 million? 11:25:05 AM Atty Huddleston Sierra Club - witness Sinclair Note: Sacre, Candace Attachment, Table 2, see highlighted in blue? 11:26:05 AM Atty Huddleston Sierra Club - witness Sinclair Note: Sacre, Candace \$421 million? 11:26:15 AM Atty Huddleston Sierra Club - witness Sinclair Note: Sacre, Candace \$421 million? 11:26:15 AM Atty Huddleston Sierra Club - witness Sinclair Note: Sacre, Candace \$421 million? 11:26:23 AM Atty Huddleston Sierra Club - witness Sinclair Note: Sacre, Candace Over-estimated cost of joining by 50 percent? 11:27:02 AM Atty Huddleston Sierra Club - witness Sinclair Note: Sacre, Candace Over-estimated cost of joining by 50 percent? 11:27:02 AM Atty Huddleston Sierra Club - witness Sinclair Note: Sacre, Candace Detween Nov and May, estimate of cost revised by about 50 	11:25:55 AM	-	
Note: Sacre, CandaceNov 2022 version of analysis found net cost consumers?11:24:22 AMAtty Huddleston Sierra Club - witness Sinclair Note: Sacre, Candace\$220 million cost?11:24:35 AMAtty Huddleston Sierra Club - witness Sinclair Note: Sacre, CandaceTurn to page 6, Table 2, Case 1, \$620 million?11:25:05 AMAtty Huddleston Sierra Club - witness Sinclair Note: Sacre, CandaceTurn to page 6, Table 2, Case 1, \$620 million?11:26:05 AMAtty Huddleston Sierra Club - witness Sinclair Note: Sacre, CandaceAttachment, Table 2, see highlighted in blue?11:26:15 AMAtty Huddleston Sierra Club - witness Sinclair Note: Sacre, Candace\$421 million?11:26:15 AMAtty Huddleston Sierra Club - witness Sinclair Note: Sacre, CandaceRevision of \$200 million?11:26:23 AMAtty Huddleston Sierra Club - witness Sinclair Note: Sacre, CandaceOver-estimated cost of joining by 50 percent?11:27:02 AMAtty Huddleston Sierra Club - witness Sinclair Note: Sacre, CandaceDver-estimated cost of joining by 50 percent?11:27:02 AMAtty Huddleston Sierra Club - witness Sinclair Note: Sacre, CandaceDver-estimated cost of joining by 50 percent?	11 24 04 444	-	
 11:24:22 AM Atty Huddleston Sierra Club - witness Sinclair Note: Sacre, Candace \$220 million cost? 11:24:35 AM Atty Huddleston Sierra Club - witness Sinclair Note: Sacre, Candace Turn to page 6, Table 2, Case 1, \$620 million? 11:25:05 AM Atty Huddleston Sierra Club - witness Sinclair Note: Sacre, Candace Attachment, Table 2, see highlighted in blue? 11:26:05 AM Atty Huddleston Sierra Club - witness Sinclair Note: Sacre, Candace \$421 million? 11:26:15 AM Atty Huddleston Sierra Club - witness Sinclair Note: Sacre, Candace \$421 million? 11:26:23 AM Atty Huddleston Sierra Club - witness Sinclair Note: Sacre, Candace Revision of \$200 million? 11:26:23 AM Atty Huddleston Sierra Club - witness Sinclair Note: Sacre, Candace Over-estimated cost of joining by 50 percent? 11:27:02 AM Atty Huddleston Sierra Club - witness Sinclair Note: Sacre, Candace Devented cost of joining by 50 percent? 11:27:02 AM Atty Huddleston Sierra Club - witness Sinclair Note: Sacre, Candace Between Nov and May, estimate of cost revised by about 50 	11:24:04 AM	•	
Note: Sacre, Candace\$220 million cost?11:24:35 AMAtty Huddleston Sierra Club - witness Sinclair Note: Sacre, CandaceTurn to page 6, Table 2, Case 1, \$620 million?11:25:05 AMAtty Huddleston Sierra Club - witness Sinclair Note: Sacre, CandaceAttachment, Table 2, see highlighted in blue?11:26:05 AMAtty Huddleston Sierra Club - witness Sinclair Note: Sacre, CandaceAttachment, Table 2, see highlighted in blue?11:26:15 AMAtty Huddleston Sierra Club - witness Sinclair Note: Sacre, Candace\$421 million?11:26:15 AMAtty Huddleston Sierra Club - witness Sinclair Note: Sacre, CandaceRevision of \$200 million?11:26:23 AMAtty Huddleston Sierra Club - witness Sinclair Note: Sacre, CandaceOver-estimated cost of joining by 50 percent?11:27:02 AMAtty Huddleston Sierra Club - witness Sinclair Note: Sacre, CandaceBetween Nov and May, estimate of cost revised by about 50		-	
 11:24:35 AM Atty Huddleston Sierra Club - witness Sinclair Note: Sacre, Candace Turn to page 6, Table 2, Case 1, \$620 million? 11:25:05 AM Atty Huddleston Sierra Club - witness Sinclair Note: Sacre, Candace Attachment, Table 2, see highlighted in blue? 11:26:05 AM Atty Huddleston Sierra Club - witness Sinclair Note: Sacre, Candace \$421 million? 11:26:15 AM Atty Huddleston Sierra Club - witness Sinclair Note: Sacre, Candace Revision of \$200 million? 11:26:23 AM Atty Huddleston Sierra Club - witness Sinclair Note: Sacre, Candace Revision of \$200 million? 11:26:23 AM Atty Huddleston Sierra Club - witness Sinclair Note: Sacre, Candace Revision of \$200 million? 11:26:23 AM Atty Huddleston Sierra Club - witness Sinclair Note: Sacre, Candace Over-estimated cost of joining by 50 percent? 11:27:02 AM Atty Huddleston Sierra Club - witness Sinclair Note: Sacre, Candace Between Nov and May, estimate of cost revised by about 50 	11:24:22 AM	-	
Note: Sacre, CandaceTurn to page 6, Table 2, Case 1, \$620 million?11:25:05 AMAtty Huddleston Sierra Club - witness Sinclair Note: Sacre, CandaceAttachment, Table 2, see highlighted in blue?11:26:05 AMAtty Huddleston Sierra Club - witness Sinclair Note: Sacre, Candace\$421 million?11:26:15 AMAtty Huddleston Sierra Club - witness Sinclair Note: Sacre, Candace\$421 million?11:26:23 AMAtty Huddleston Sierra Club - witness Sinclair Note: Sacre, CandaceRevision of \$200 million?11:26:23 AMAtty Huddleston Sierra Club - witness Sinclair Note: Sacre, CandaceOver-estimated cost of joining by 50 percent?11:27:02 AMAtty Huddleston Sierra Club - witness Sinclair Note: Sacre, CandaceBetween Nov and May, estimate of cost revised by about 50		-	•
 11:25:05 AM Atty Huddleston Sierra Club - witness Sinclair Note: Sacre, Candace Attachment, Table 2, see highlighted in blue? 11:26:05 AM Atty Huddleston Sierra Club - witness Sinclair Note: Sacre, Candace \$421 million? 11:26:15 AM Atty Huddleston Sierra Club - witness Sinclair Note: Sacre, Candace Revision of \$200 million? 11:26:23 AM Atty Huddleston Sierra Club - witness Sinclair Note: Sacre, Candace Over-estimated cost of joining by 50 percent? 11:27:02 AM Atty Huddleston Sierra Club - witness Sinclair Note: Sacre, Candace Detrestimated cost of joining by 50 percent? 11:27:02 AM Atty Huddleston Sierra Club - witness Sinclair Note: Sacre, Candace Detrestimated cost of joining by 50 percent? 	11:24:35 AM	•	
Note: Sacre, CandaceAttachment, Table 2, see highlighted in blue?11:26:05 AMAtty Huddleston Sierra Club - witness Sinclair Note: Sacre, Candace\$421 million?11:26:15 AMAtty Huddleston Sierra Club - witness Sinclair Note: Sacre, CandaceRevision of \$200 million?11:26:23 AMAtty Huddleston Sierra Club - witness Sinclair Note: Sacre, CandaceOver-estimated cost of joining by 50 percent?11:27:02 AMAtty Huddleston Sierra Club - witness Sinclair Note: Sacre, CandaceDver-estimated cost of joining by 50 percent?11:27:02 AMAtty Huddleston Sierra Club - witness Sinclair Note: Sacre, CandaceDver-estimated cost of joining by 50 percent?		Note: Sacre, Candace	Turn to page 6, Table 2, Case 1, \$620 million?
 11:26:05 AM Atty Huddleston Sierra Club - witness Sinclair Note: Sacre, Candace \$421 million? 11:26:15 AM Atty Huddleston Sierra Club - witness Sinclair Note: Sacre, Candace Revision of \$200 million? 11:26:23 AM Atty Huddleston Sierra Club - witness Sinclair Note: Sacre, Candace Over-estimated cost of joining by 50 percent? 11:27:02 AM Atty Huddleston Sierra Club - witness Sinclair Note: Sacre, Candace Determined cost of joining by 50 percent? 11:27:02 AM Atty Huddleston Sierra Club - witness Sinclair Note: Sacre, Candace Between Nov and May, estimate of cost revised by about 50 	11:25:05 AM	Atty Huddleston Sierra Club - with	ness Sinclair
Note: Sacre, Candace\$421 million?11:26:15 AMAtty Huddleston Sierra Club - witness Sinclair Note: Sacre, CandaceRevision of \$200 million?11:26:23 AMAtty Huddleston Sierra Club - witness Sinclair Note: Sacre, CandaceOver-estimated cost of joining by 50 percent?11:27:02 AMAtty Huddleston Sierra Club - witness Sinclair Note: Sacre, CandaceOver-estimated cost of joining by 50 percent?11:27:02 AMAtty Huddleston Sierra Club - witness Sinclair Note: Sacre, CandaceBetween Nov and May, estimate of cost revised by about 50		Note: Sacre, Candace	Attachment, Table 2, see highlighted in blue?
 11:26:15 AM Atty Huddleston Sierra Club - witness Sinclair Note: Sacre, Candace Revision of \$200 million? 11:26:23 AM Atty Huddleston Sierra Club - witness Sinclair Note: Sacre, Candace Over-estimated cost of joining by 50 percent? 11:27:02 AM Atty Huddleston Sierra Club - witness Sinclair Note: Sacre, Candace Between Nov and May, estimate of cost revised by about 50 	11:26:05 AM	Atty Huddleston Sierra Club - witr	ness Sinclair
Note: Sacre, CandaceRevision of \$200 million?11:26:23 AMAtty Huddleston Sierra Club - witness Sinclair Note: Sacre, CandaceOver-estimated cost of joining by 50 percent?11:27:02 AMAtty Huddleston Sierra Club - witness Sinclair Note: Sacre, CandaceBetween Nov and May, estimate of cost revised by about 50		Note: Sacre, Candace	\$421 million?
Note: Sacre, CandaceRevision of \$200 million?11:26:23 AMAtty Huddleston Sierra Club - witness Sinclair Note: Sacre, CandaceOver-estimated cost of joining by 50 percent?11:27:02 AMAtty Huddleston Sierra Club - witness Sinclair Note: Sacre, CandaceBetween Nov and May, estimate of cost revised by about 50	11:26:15 AM	Atty Huddleston Sierra Club - witr	ness Sinclair
11:26:23 AMAtty Huddleston Sierra Club - witness Sinclair Note: Sacre, CandaceOver-estimated cost of joining by 50 percent?11:27:02 AMAtty Huddleston Sierra Club - witness Sinclair Note: Sacre, CandaceBetween Nov and May, estimate of cost revised by about 50		•	
Note: Sacre, CandaceOver-estimated cost of joining by 50 percent?11:27:02 AMAtty Huddleston Sierra Club - witness Sinclair Note: Sacre, CandaceBetween Nov and May, estimate of cost revised by about 50	11:26:23 AM	-	
11:27:02 AMAtty Huddleston Sierra Club - witness Sinclair Note: Sacre, CandaceBetween Nov and May, estimate of cost revised by about 50		-	
Note: Sacre, Candace Between Nov and May, estimate of cost revised by about 50	11:27:02 AM	-	
		•	

11:27:57 AM	Atty Huddleston Sierra Club - witness Sinclair
11 20 10 444	Note: Sacre, Candace \$200 million be an additional 50 percent?
11:28:18 AM	Atty Huddleston Sierra Club - witness Sinclair Note: Sacre, Candace Discovered error LFUCG, Louisville Metro, Sierra Club raising
	questions?
11:28:48 AM	Atty Huddleston Sierra Club - witness Sinclair
	Note: Sacre, Candace Registered quality of study?
11:29:19 AM	Atty Huddleston Sierra Club - witness Sinclair
	Note: Sacre, Candace Not here testifying on behalf of Lovett?
11:29:38 AM	Atty Huddleston Sierra Club - witness Sinclair
	Note: Sacre, Candace What assurances future analysts not make errors?
11:32:19 AM	Atty Huddleston Sierra Club - witness Sinclair
	Note: Sacre, Candace Hope do better job next time?
11:33:10 AM	Atty Huddleston Sierra Club - witness Sinclair
	Note: Sacre, Candace May 2023 updated study, consider joining RTO, where discuss access reserve margin?
11:34:55 AM	Atty Huddleston Sierra Club - witness Sinclair
	Note: Sacre, Candace Page 22, statement, RTO concludes, reading, (click on link for further comments), correct?
11:35:35 AM	Atty Huddleston Sierra Club - witness Sinclair
	Note: Sacre, Candace Page 85, Guidehouse analysis, states, reading, (click on link for further comments), correct?
11:36:50 AM	Atty Huddleston Sierra Club - witness Sinclair
	Note: Sacre, Candace What basis of RTO analysis?
11:37:37 AM	Atty Huddleston Sierra Club - witness Sinclair
	Note: Sacre, Candace Two ways in which utility join RTO?
11:37:57 AM	Atty Huddleston Sierra Club - witness Sinclair
	Note: Sacre, Candace PJM rules?
11:38:06 AM	Atty Huddleston Sierra Club - witness Sinclair
	Note: Sacre, Candace Guidehouse discussing fixed resource requirement?
11:38:19 AM	Atty Huddleston Sierra Club - witness Sinclair
	Note: Sacre, Candace Describe?
11:39:05 AM	Atty Huddleston Sierra Club - witness Sinclair
	Note: Sacre, Candace Vertically integrated utilities more likely choose fixed resource requirement?
11:39:45 AM	Atty Huddleston Sierra Club - witness Sinclair
	Note: Sacre, Candace Buying capacity, PJM capacity market ensure resource adequacy?
11:40:21 AM	Atty Huddleston Sierra Club - witness Sinclair
	Note: Sacre, Candace PJM target reserve margin one event ten years?
11:40:34 AM	Atty Huddleston Sierra Club - witness Sinclair
	Note: Sacre, Candace Companies plans for more than three events in ten years?
11:41:05 AM	Atty Huddleston Sierra Club - witness Sinclair
	Note: Sacre, Candace Companies plan multiple reserve margins?
11:41:36 AM	Atty Huddleston Sierra Club - witness Sinclair
	Note: Sacre, Candace Recall 3.57 figure?
11:41:56 AM	Atty Huddleston Sierra Club - witness Sinclair
	Note: Sacre, Candace Not as reliability metric, more than three events in ten years?
11:42:11 AM	Atty Huddleston Sierra Club - witness Sinclair
	Note: Sacre, Candace One of ten loss of load more than three?
11:42:41 AM	Atty Huddleston Sierra Club - witness Sinclair
	Note: Sacre, Candace PJM target reserve margin one in ten greater reliability than more than three in ten?
11:43:42 AM	Atty Huddleston Sierra Club - witness Sinclair
	Note: Sacre, Candace Planning 3.57 LOLE valuing economics for customers?

11:44:12 AM	Atty Huddleston Sierra Club - witness Sinclair
	Note: Sacre, Candace Compare one in ten to more than three in ten, less reliable?
11:44:35 AM	Atty Huddleston Sierra Club - witness Sinclair
	Note: Sacre, Candace PJM zero loss of load events in last ten years?
11:45:01 AM	Atty Huddleston Sierra Club - witness Sinclair
	Note: Sacre, Candace Don't know?
11:45:08 AM	Atty Huddleston Sierra Club - witness Sinclair
11110100741	Note: Sacre, Candace Had loss of load event during Elliott?
11:45:20 AM	Atty Huddleston Sierra Club - witness Sinclair
11110120741	Note: Sacre, Candace Page 66, study notes, reading, (click on link for further comments), correct?
11:46:02 AM	Atty Huddleston Sierra Club - witness Sinclair
	Note: Sacre, Candace States, reading, (click on link for further comments), correct?
11:46:19 AM	Atty Huddleston Sierra Club - witness Sinclair
	Note: Sacre, Candace Further, reading, (click on link for further comments), correct?
11:46:34 AM	Atty Huddleston Sierra Club - witness Sinclair
111101017.01	Note: Sacre, Candace Planning for one in ten metric and lower reserve margin?
11:46:49 AM	Atty Huddleston Sierra Club - witness Sinclair
	Note: Sacre, Candace Consultants way overbuilt with excess capacity?
11:47:22 AM	Atty Huddleston Sierra Club - witness Sinclair
11.77.22 AN	Note: Sacre, Candace Look at rebuttal, DSS-3, presentation PJM gave to joint committee?
11:47:46 AM	Atty Huddleston Sierra Club - witness Sinclair
11.47.40 AM	•
11:48:20 AM	Note: Sacre, Candace Slide 6, value PJM rates members?
11.40.20 AM	Atty Huddleston Sierra Club - witness Sinclair Note: Sacre, Candace Annual terms?
11:48:27 AM	,
11:40:27 AM	Atty Huddleston Sierra Club - witness Sinclair
11.40.22 AM	Note: Sacre, Candace Values of benefits each year?
11:48:33 AM	Atty Huddleston Sierra Club - witness Sinclair
11.40.41 AM	Note: Sacre, Candace Generation investment?
11:48:41 AM	Atty Huddleston Sierra Club - witness Sinclair
11.40.00 AM	Note: Sacre, Candace Includes planning for lower reserve margin?
11:49:08 AM	Atty Huddleston Sierra Club - witness Sinclair
11 40 20 414	Note: Sacre, Candace Agree RTO delivers benefit planning for lower reserve margin?
11:49:20 AM	Atty Huddleston Sierra Club - witness Sinclair
	Note: Sacre, Candace Energy production costs?
11:49:25 AM	Atty Huddleston Sierra Club - witness Sinclair
	Note: Sacre, Candace RTO membership includes, reading, (click on link for further comments), correct?
11:49:42 AM	Atty Huddleston Sierra Club - witness Sinclair
11.50.11 AM	Note: Sacre, Candace Across broader footprint?
11:50:11 AM	Atty Huddleston Sierra Club - witness Sinclair
11 50 36 414	Note: Sacre, Candace Slide 11, 40 gigawatts by 2030?
11:50:26 AM	Atty Huddleston Sierra Club - witness Sinclair
	Note: Sacre, Candace Less than 30 announced?
11:51:03 AM	Atty Huddleston Sierra Club - witness Sinclair
	Note: Sacre, Candace Sum of black and pink less than 15 gigawatts?
11:51:17 AM	Atty Huddleston Sierra Club - witness Sinclair
	Note: Sacre, Candace Slide 8, interconnection queue, 20 gigawatts of gas?
11:51:33 AM	Atty Huddleston Sierra Club - witness Sinclair
	Note: Sacre, Candace 40 retirements with less than 15 confirmed?
11:51:41 AM	Atty Huddleston Sierra Club - witness Sinclair
	Note: Sacre, Candace 24 gigawatts gas less than 40 gigawatts?
11:52:38 AM	Atty Huddleston Sierra Club - witness Sinclair
	Note: Sacre, Candace 34 gigawatts battery storage?

11:52:51 AM	Atty Huddleston Sierra Club - wit	ness Sinclair
	Note: Sacre, Candace	Dispatched much more quickly?
11:53:00 AM	Atty Huddleston Sierra Club - wit	ness Sinclair
	Note: Sacre, Candace	115 gigawatts solar?
11:53:11 AM	Atty Huddleston Sierra Club - wit	ness Sinclair
	Note: Sacre, Candace	40 gigawatts nameplate wind?
11:53:22 AM	Atty Huddleston Sierra Club - wit	ness Sinclair
	Note: Sacre, Candace	Not every get built but much more capacity PJM?
11:54:10 AM	Atty Huddleston Sierra Club - wit	ness Sinclair
	Note: Sacre, Candace	Undertaking reforms make interconnection process move more quickly?
11:54:22 AM	Atty Huddleston Sierra Club - wit	ness Sinclair
	Note: Sacre, Candace	Watched Hawks testimony?
11:54:31 AM	Atty Huddleston Sierra Club - wit	ness Sinclair
	Note: Sacre, Candace	Importance to PJM?
11:55:30 AM	Chairman Chandler	
	Note: Sacre, Candace	Recess until 12:45.
11:55:41 AM	Session Paused	
12:51:32 PM	Session Resumed	
12:51:42 PM	Chairman Chandler	
	Note: Sacre, Candace	Back on the record.
12:51:48 PM	Chairman Chandler	
	Note: Sacre, Candace	Ms. Huddleston?
12:51:50 PM	Atty Huddleston Sierra Club	
	Note: Sacre, Candace	Admitting into evidence Hawks testimony. (Click on link for further
12:52:44 PM	Chairman Chandler	comments.)
12.52.44 PM	Note: Sacre, Candace	Objection?
12:52:54 PM	Chairman Chandler	Objection
12.32.34 FM	Note: Sacre, Candace	Marked and entered as SC-11.
12:52:55 PM	SIERRA CLUB HEARING EXHIBIT	
12.52.55111	Note: Sacre, Candace	ATTY HUDDLESTON SIERRA CLUB - WITNESS SINCLAIR
	Note: Sacre, Candace	TESTIMONY OF ASIM HAQUE BEFORE INTERIM JOINT COMMITTEE
		ON NATURAL RESOURCES AND ENERGY AUGUST 3 2023
12:53:29 PM	Atty Huddleston Sierra Club - wit	ness Sinclair
	Note: Sacre, Candace	Cross Examination (cont'd). EPA regulations impact on LG&E/KU plants?
12:53:57 PM	Atty Huddleston Sierra Club - wit	•
	Note: Sacre, Candace	CSAPR requirements?
12:54:04 PM	Atty Huddleston Sierra Club - wit	ness Sinclair
	Note: Sacre, Candace	Greenhouse gas rules?
12:54:11 PM	Atty Huddleston Sierra Club - wit	ness Sinclair
	Note: Sacre, Candace	Lowest penetration renewable energy in the US?
12:54:30 PM	Atty Huddleston Sierra Club - wit	ness Sinclair
	Note: Sacre, Candace	Pool resources with other companies take advantage of already built renewable storage?
12:54:53 PM	Atty Huddleston Sierra Club - wit	-
	Note: Sacre, Candace	Have storage plugged into broader pool of resources?
12:55:58 PM	Atty Huddleston Sierra Club - wit	
	Note: Sacre, Candace	Renewable energy sitting in stack low price often?
12:56:50 PM	Atty Huddleston Sierra Club - wit	
	Note: Sacre, Candace	PJM have more renewables already built than other RTOs?
12:57:14 PM	Atty Huddleston Sierra Club - wit	ness Sinclair
	Note: Sacre, Candace	Rebuttal, Exhibit DSS-2, page 8, portfolio ST-JI?

12:57:41 PM	Atty Huddleston Sierra Club - witness Sinclair
	Note: Sacre, Candace Characterize put forward by Sierra Club?
12:57:54 PM	Atty Huddleston Sierra Club - witness Sinclair
	Note: Sacre, Candace Started with proposed portfolio?
12:58:00 PM	Atty Huddleston Sierra Club - witness Sinclair
	Note: Sacre, Candace Subtracted Mill Creek and Brown?
12:58:07 PM	Atty Huddleston Sierra Club - witness Sinclair
	Note: Sacre, Candace Additional change to CPCN portfolio reduced availability 25 percent
	to 10 percent, correct?
12:59:01 PM	Atty Huddleston Sierra Club - witness Sinclair
	Note: Sacre, Candace PJM generation more efficient serving needs simple cycle not
1.00.0E DM	needed as much?
1:00:05 PM	Atty Huddleston Sierra Club - witness Sinclair Note: Sacre, Candace Neither Sierra Club witnesses rejected that claim?
1:00:32 PM	Atty Huddleston Sierra Club - witness Sinclair
1.00.32 FM	Note: Sacre, Candace Not make any other adjustments?
1:00:41 PM	Atty Huddleston Sierra Club - witness Sinclair
1.001.11.111	Note: Sacre, Candace Page 3 of attachment, discusses KCA Medine portfolio?
1:01:00 PM	Atty Huddleston Sierra Club - witness Sinclair
	Note: Sacre, Candace What you termed it?
1:01:03 PM	Atty Huddleston Sierra Club - witness Sinclair
	Note: Sacre, Candace Relaxed combustion turbine operating limits from 25 percent to
	complying air permit limits?
1:01:26 PM	Atty Huddleston Sierra Club - witness Sinclair
	Note: Sacre, Candace Understand was 25 percent?
1:02:15 PM	Atty Huddleston Sierra Club - witness Sinclair
	Note: Sacre, CandaceTable 11, page 9, shows energy not served in 2028, CTs restricted
1-02-44 DM	to ten percent?
1:02:44 PM	Atty Huddleston Sierra Club - witness Sinclair
1:03:08 PM	Note: Sacre, Candace Unserved energy 5.2 percent energy requirements that year? Atty Huddleston Sierra Club - witness Sinclair
1.03.00 PM	Note: Sacre, Candace Month highest amount unserved energy April?
1:03:13 PM	Atty Huddleston Sierra Club - witness Sinclair
1.05.15114	Note: Sacre, Candace Amount unserved energy April?
1:03:24 PM	Atty Huddleston Sierra Club - witness Sinclair
1.0012	Note: Sacre, Candace Shoulder month?
1:03:31 PM	Atty Huddleston Sierra Club - witness Sinclair
	Note: Sacre, Candace What is shoulder month?
1:03:44 PM	Atty Huddleston Sierra Club - witness Sinclair
	Note: Sacre, Candace Cheap to purchase in shoulder months?
1:04:19 PM	Atty Huddleston Sierra Club - witness Sinclair
	Note: Sacre, Candace Under model, left with 1700 MW unserved energy, purchase on
	market?
1:05:03 PM	Atty Huddleston Sierra Club - witness Sinclair
1 05 40 514	Note: Sacre, Candace Purchasing energy straight forward?
1:05:40 PM	Atty Huddleston Sierra Club - witness Sinclair
1.06.10 DM	Note: Sacre, Candace Also get energy operating existing CTs at higher capacity factor?
1:06:19 PM	Atty Huddleston Sierra Club - witness Sinclair Note: Sacre, Candace Not in RTO make up energy by operating existing CTs at higher
	capacity factor?
1:07:18 PM	Atty Huddleston Sierra Club - witness Sinclair
	Note: Sacre, Candace If not have them choose between purchases and running CTs
	depending which is cheaper?

1:07:46 PM	Atty Huddleston Sierra Club - witness Sinclair
	Note: Sacre, Candace Table 8, page 6, CPCN portfolio, CTs generate 8.5 million MWh?
1:08:18 PM	Atty Huddleston Sierra Club - witness Sinclair
	Note: Sacre, Candace Same as saying 8500 gigawatt hours?
1:08:25 PM	Atty Huddleston Sierra Club - witness Sinclair
	Note: Sacre, Candace And half is 4250?
1:08:32 PM	Atty Huddleston Sierra Club - witness Sinclair
1100102 111	Note: Sacre, Candace 2028 one NGCC produces 4250 gigawatt hours?
1:08:52 PM	Atty Huddleston Sierra Club - witness Sinclair
	Note: Sacre, Candace 1700 GWh under modeling?
1:08:58 PM	Atty Huddleston Sierra Club - witness Sinclair
1.00.00 111	Note: Sacre, Candace Premised on all coal retirements requested?
1:09:06 PM	Atty Huddleston Sierra Club - witness Sinclair
1.09.00114	Note: Sacre, Candace Cover shortfall with NGCC energy, if only had one 4250 GWh cover
	170 gigawatt hour shortfall?
1:10:46 PM	Atty Huddleston Sierra Club - witness Sinclair
1.10.40 PM	Note: Sacre, Candace 8500 GWh from two NGCCs is five times shortfall?
1.11.1E DM	,
1:11:15 PM	Atty Huddleston Sierra Club - witness Sinclair
1.12.05 DM	Note: Sacre, Candace Table 2, Rebuttal, page 2, exhibit pg 1, models portfolios KIUC?
1:12:05 PM	Atty Huddleston Sierra Club - witness Sinclair
1 12 24 54	Note: Sacre, Candace Operates Ghent 2 nonozone 2025 - 2028?
1:12:24 PM	Atty Huddleston Sierra Club - witness Sinclair
	Note: Sacre, Candace Page 12, lines 4-7, Rebuttal, state, reading, (click on link for further
	comments), correct?
1:13:07 PM	Atty Huddleston Sierra Club - witness Sinclair
	Note: Sacre, Candace Retiring Ghent 2 save customers money?
1:13:23 PM	Atty Huddleston Sierra Club - witness Sinclair
	Note: Sacre, Candace Present on Friday?
1:13:33 PM	Atty Huddleston Sierra Club - witness Sinclair
	Note: Sacre, Candace Litany of issues with operating Ghent 2?
1:13:42 PM	Atty Huddleston Sierra Club - witness Sinclair
	Note: Sacre, Candace Imber stating regional haze program could require lower NOx
	emissions limits?
1:13:56 PM	Atty Huddleston Sierra Club - witness Sinclair
	Note: Sacre, Candace Table 2 nonozone model any costs associated NOx emissions?
1:14:25 PM	Atty Huddleston Sierra Club - witness Sinclair
	Note: Sacre, Candace Not factor in lower NOx emissions?
1:14:46 PM	Atty Huddleston Sierra Club - witness Sinclair
	Note: Sacre, Candace Recall Imber discussing ERG requirements?
1:14:59 PM	Atty Huddleston Sierra Club - witness Sinclair
	Note: Sacre, Candace Any costs associated in modeling?
1:15:19 PM	Atty Huddleston Sierra Club - witness Sinclair
	Note: Sacre, Candace Recall 111(d) rule?
1:15:28 PM	Atty Huddleston Sierra Club - witness Sinclair
	Note: Sacre, Candace Need accept 20 percent capacity factor limit operate Ghent beyond
	Dec 31 2024?
1:16:20 PM	Atty Huddleston Sierra Club - witness Sinclair
	Note: Sacre, Candace Not model any aspect of rule?
1:16:44 PM	Atty Huddleston Sierra Club - witness Sinclair
	Note: Sacre, Candace Done new source review analysis turbine overhaul?
1:17:18 PM	Atty Huddleston Sierra Club - witness Sinclair
111/110/111	Note: Sacre, Candace Need install SCR regardless of season?
1:17:51 PM	Atty Huddleston Sierra Club - witness Sinclair
1.1/.31 11.1	Note: Sacre, Candace Not included in modeling for Ghent 2 open?

1:18:04 PI	I Atty Huddleston Sierra Club - witness Sinclair
	Note: Sacre, Candace Any other environmental costs Ghent 2 not modeled?
1:18:52 PI	
	Note: Sacre, Candace Costs points saving customers money retiring Ghent 2?
1:20:00 PI	
	Note: Sacre, CandaceTable 9, portfolios, DSS-2, titled Forecasted Incremental Capital Investment to Extend Life of Proposed Coal Retirements to 2030?
1:20:38 PI	Atty Huddleston Sierra Club - witness Sinclair
	Note: Sacre, Candace Any costs included in this table?
1:21:11 P	Atty Huddleston Sierra Club - witness Sinclair
	Note: Sacre, Candace CTS, continue operate Ghent 2 beyond 2040, install CCS by 2030?
1:21:37 PI	Atty Huddleston Sierra Club - witness Sinclair
	Note: Sacre, Candace Include cost in scenario on DSS-2?
1:22:00 PI	Atty Huddleston Sierra Club - witness Sinclair
	Note: Sacre, Candace Possible installing CTS by 2030 by Ghent 2 not feasible?
1:22:49 PI	Atty Huddleston Sierra Club - witness Sinclair
	Note: Sacre, Candace Determined no nearby storage?
1:23:33 PI	Atty Huddleston Sierra Club - witness Sinclair
	Note: Sacre, Candace Uncertain whether CTS pipeline available by 2030?
1:24:28 PI	Atty Huddleston Sierra Club - witness Sinclair
	Note: Sacre, Candace Seek CPCN add SCR Ghent 2?
1:24:38 PI	Atty Huddleston Sierra Club - witness Sinclair
	Note: Sacre, Candace Need to meet compliance requirements?
1:24:52 PI	
	Note: Sacre, Candace Not include cost of compliance?
1:25:26 PI	•
	Note: Sacre, Candace Compliance become more stringent on coal plants?
1:25:40 PI	
	Note: Sacre, Candace Hope is not a strategy?
1:25:51 PI	Atty Huddleston Sierra Club - witness Sinclair
	Note: Sacre, Candace Price not go down?
1:26:08 PI	
	Note: Sacre, Candace Retiring four coal units benefit air quality?
1:26:12 PI	
	Note: Sacre, Candace Retiring MC 1 and 2 contribute to ozone attainment?
1:26:19 PI	
	Note: Sacre, Candace Better air quality has public health benefits?
1:26:25 PI	Atty Huddleston Sierra Club - witness Sinclair
	Note: Sacre, Candace Also economic benefits?
1:26:40 PI	
	Note: Sacre, Candace Better air quality decreases asthma?
1:26:57 PI	
	Note: Sacre, Candace Not attempt quantify public health benefits?
1:27:36 PI	
	Note: Sacre, Candace Not quantify public health benefits?
1:27:55 PI	
	Note: Sacre, Candace Told me not attempt public health, not attempt quantify economic benefits?
1:28:30 PI	
	Note: Sacre, Candace Health benefits retiring health benefits?
1:28:42 PI	
	Note: Sacre, Candace Objection, asked and answered. (Click on link for further

1:28:45 PM	Atty Huddleston Sierra Club - witness S	Sinclair
	Note: Sacre, Candace Rec	eived CPCN SCR Ghent 2 but cancelled?
1:28:52 PM	Atty Huddleston Sierra Club - witness S	Sinclair
	Note: Sacre, Candace Con	npanies obligation consider prudence CPCN even after issued?
1:29:24 PM	Atty Huddleston Sierra Club - witness S	Sinclair
	Note: Sacre, Candace Pag	e 80, graph daily megawatt hours lost out of total how many?
1:30:11 PM	Atty Huddleston Sierra Club - witness S	Sinclair
	Note: Sacre, Candace What	at mean megawatts lost?
1:30:26 PM	Atty Huddleston Sierra Club - witness S	Sinclair
		ntenance outage include planned outages?
1:31:44 PM	Atty Huddleston Sierra Club - witness S	
	-	t-hearing data request maintenance outages and forced outages?
1:31:45 PM	POST-HEARING DATA REQUEST	
		Y HUDDLESTON SIERRA CLUB - WITNESS SINCLAIR
	•	INTENANCE OUTAGES AND FORCED OUTAGES BROKEN DOWN
1:32:55 PM	Atty Huddleston Sierra Club - witness S	
	-	ott events, Trimble Co 1 off-line reasons unrelated cold?
1:33:28 PM	Atty Huddleston Sierra Club - witness S	
		wn 3 65 MW derate unrelated to cold?
1:33:34 PM	Atty Huddleston Sierra Club - witness	
		nble Co 2 269 MW derate due to cold?
1:33:41 PM	Atty Huddleston Sierra Club - witness	
	•	Creek 4 derate due to cold weather?
1:34:20 PM	Atty Huddleston Sierra Club - witness	
1.24.20 DM		MW?
1:34:30 PM	Atty Huddleston Sierra Club - witness S	
1.24.40 DM	Note: Sacre, Candace 460	-
1:34:40 PM	Atty Huddleston Sierra Club - witness	
1:34:46 PM	Note: Sacre, Candace 17 t Atty Huddleston Sierra Club - witness S	to 18 percent off-line?
1.54.40 PM	•	ether typical for winter day or greater than normal?
1:36:09 PM	Atty Huddleston Sierra Club - witness	
1.50.05114		Dec 23 when selling power and when stop selling power?
1:37:03 PM	Atty Huddleston Sierra Club - witness S	
113/103 111	•	tement Bellar and Schram 9 AM Dec 23 curtailable service rider,
		selling power?
1:38:08 PM	Chairman Chandler - witness Sinclair	
	Note: Sacre, Candace Exa	mination. Still have up page 80 that has chart?
1:38:26 PM	Chairman Chandler - witness Sinclair	
	Note: Sacre, Candace Eigh	nt-year period from '14 to '22?
1:38:33 PM	Chairman Chandler - witness Sinclair	
	Note: Sacre, Candace Hap	ppenstance or reflective of eight-year overhaul cycle?
1:39:07 PM	Chairman Chandler - witness Sinclair	
	Note: Sacre, Candace Ann	ual data points blue line relationship to eight-year cycle?
1:41:58 PM	Chairman Chandler - witness Sinclair	
		nk blue line reflection of forced or maintenance outages?
1:43:39 PM	Chairman Chandler - witness Sinclair	
		nk also reflection last five years had more breathing room not
		ing on units as often, flexibility, reduction in derates?
1:45:17 PM	Chairman Chandler - witness Sinclair	
1.40.12 DM	,	t run most newest?
1:46:13 PM	Chairman Chandler	Carray
	Note: Sacre, Candace Mr.	Cmar?

1:46:19 PM	Atty Cmar Joint Intervenors - witness Sinclair
	Note: Sacre, Candace Cross Examination. Exhibit DSS-2, battery dispatch potential, five cycles per week?
1:47:11 PM	Atty Cmar Joint Intervenors - witness Sinclair
	Note: Sacre, Candace Basis for making assumption?
1:47:39 PM	Atty Cmar Joint Intervenors - witness Sinclair
	Note: Sacre, Candace Expectation for average operating performance battery operating system?
1:48:57 PM	Atty Cmar Joint Intervenors - witness Sinclair
	Note: Sacre, Candace Not have opinion as to performance of battery system?
1:49:47 PM	Atty Cmar Joint Intervenors - witness Sinclair
	Note: Sacre, Candace Five cycles per week, four hours per day?
1:50:04 PM	Atty Cmar Joint Intervenors - witness Sinclair
	Note: Sacre, Candace 12 percent capacity factor?
1:50:19 PM	Atty Cmar Joint Intervenors - witness Sinclair
	Note: Sacre, Candace Agree four hours per day, five days a week, for 52 weeks, 80 percent?
1:50:35 PM	Atty Cmar Joint Intervenors - witness Sinclair
	Note: Sacre, Candace Companies combustion turbines?
1:50:49 PM	Atty Cmar Joint Intervenors - witness Sinclair
	Note: Sacre, Candace Which be?
1:51:28 PM	Atty Cmar Joint Intervenors - witness Sinclair
	Note: Sacre, Candace Focusing on Trimble, how often starts each year?
1:52:21 PM	Atty Cmar Joint Intervenors - witness Sinclair
	Note: Sacre, Candace EPA clean air markets?
1:52:38 PM	Atty Cmar Joint Intervenors - witness Sinclair
	Note: Sacre, Candace Based off emissions monitoring reports to EPA?
1:53:09 PM	Atty Cmar Joint Intervenors - witness Sinclair
	Note: Sacre, Candace Wilson testimony, validation of modeling, ProSim and PLEXOS?
1:53:39 PM	Atty Cmar Joint Intervenors - witness Sinclair
	Note: Sacre, Candace Need to calibrate models to real world?
1:53:54 PM	Atty Cmar Joint Intervenors - witness Sinclair
	Note: Sacre, Candace ProSim DSS-2 reflects modeling?
1:54:18 PM	Atty Cmar Joint Intervenors - witness Sinclair
	Note: Sacre, Candace What steps take validate that modeling?
1:55:54 PM	Atty Cmar Joint Intervenors - witness Sinclair
	Note: Sacre, Candace This case, process with ProSim, as change go in and validate?
1:57:37 PM	Atty Cmar Joint Intervenors - witness Sinclair
	Note: Sacre, Candace Version ProSim include transmission restraints?
1:58:09 PM	Atty Cmar Joint Intervenors - witness Sinclair
	Note: Sacre, Candace Agree ProSim as costing model dispatch generators?
1:58:35 PM	Atty Cmar Joint Intervenors - witness Sinclair
	Note: Sacre, CandaceDSS-2, page 3, Table 6, reflecting company gross-in runs evaluating companies plan and capture KCA recommended actions?
1:59:35 PM	Atty Cmar Joint Intervenors - witness Sinclair
	Note: Sacre, Candace KCA-00 one of companies plans?
1:59:55 PM	Atty Cmar Joint Intervenors - witness Sinclair
	Note: Sacre, Candace Analysis in this exhibit ProSim results for 2028?
2:00:10 PM	Atty Cmar Joint Intervenors
	Note: Sacre, Candace Procedural discussion. (Click on link for further comments.)
2:00:35 PM	Private Mode Activated
2:00:35 PM	Private Recording Activated
2:03:23 PM	Chairman Chandler
	Note: Sacre, Candace Recess until 2:15.

2:03:49 PM	Session Paused	
2:33:56 PM	Session Resumed	
2:34:07 PM	Normal Mode Activated	
2:34:07 PM	Public Recording Activated	
2:34:20 PM	Chairman Chandler	
	Note: Sacre, Candace	Back on public record.
2:34:28 PM	Chairman Chandler	•
	Note: Sacre, Candace	Mr. Cmar, additional questions? (Click on link for further comments.)
2:34:52 PM	Chairman Chandler	
	Note: Sacre, Candace	Ms. Grundmann?
2:35:01 PM	Atty Grundmann Walmart - witnes	ss Sinclair
	Note: Sacre, Candace	Cross Examination. Methods for transportation of gas, recall?
2:35:21 PM	Atty Grundmann Walmart - witnes	ss Sinclair
	Note: Sacre, Candace	Two mechanisms by which to transport coal?
2:35:47 PM	Atty Grundmann Walmart - witnes	
	Note: Sacre, Candace	Primary methods barge and rail?
2:35:52 PM	Atty Grundmann Walmart - witnes	
	Note: Sacre, Candace	All existing coal plants transport by both barge and rail?
2:36:00 PM	Atty Grundmann Walmart - witnes	
	Note: Sacre, Candace	Identify plants facilitate both rail and barge transport?
2:36:38 PM	Atty Grundmann Walmart - witnes	
	Note: Sacre, Candace	Other locations subject one primary form of transport?
2:36:56 PM	Atty Grundmann Walmart - witnes	
	Note: Sacre, Candace	Something company only undertake emergency situation?
2:37:05 PM	Atty Grundmann Walmart - witnes	
	, Note: Sacre, Candace	Due to cost involved?
2:37:21 PM	Atty Grundmann Walmart - witnes	
	Note: Sacre, Candace	Believe transporting via truck long-term solution?
2:37:37 PM	Chairman Chandler	
	Note: Sacre, Candace	Mr. Kurtz?
2:37:55 PM	Atty Kurtz KIUC - witness Sinclair	
	Note: Sacre, Candace	Cross Examination. DSS-2, page 1 of 10, incremental cost Ghent 2 open through 2035?
2:38:19 PM	Atty Kurtz KIUC - witness Sinclair	
	Note: Sacre, Candace	How many years, seven or eight?
2:38:38 PM	Atty Kurtz KIUC - witness Sinclair	
	Note: Sacre, Candace	Seven years?
2:38:40 PM	Atty Kurtz KIUC - witness Sinclair	
	Note: Sacre, Candace	Shows if Commission approve portfolio, ran Ghent 2 through 2035, incremental cost \$57 million one scenario?
2:39:40 PM	Atty Kurtz KIUC - witness Sinclair	
	Note: Sacre, Candace	Seven-year period, \$6.5 million average per year to keep Ghent 2 open?
2:40:13 PM	Atty Kurtz KIUC - witness Sinclair	
	Note: Sacre, Candace	Electric revenues \$3.1 million?
2:40:42 PM	Atty Kurtz KIUC - witness Sinclair	
	Note: Sacre, Candace	0.2 percent company revenues?
2:40:52 PM	Atty Kurtz KIUC - witness Sinclair	
	Note: Sacre, Candace	No one in business keep Ghent open, ratepayers get something?
2:41:35 PM	Atty Kurtz KIUC - witness Sinclair	
	Note: Sacre, Candace	Determine close Ghent 2 before 2035?
2:42:00 PM	Atty Kurtz KIUC - witness Sinclair	
	Note: Sacre, Candace	Option to spend \$126 million put SCR on Ghent 2?

2:42:46 PM	Atty Kurtz KIUC - witness Sinclair Note: Sacre, Candace	If Commission approve application but keep Ghent open, filing
	·	status of unit?
2:43:10 PM	Atty Kurtz KIUC - witness Sinclair	
	Note: Sacre, Candace	What ratepayers get, reliable?
2:45:01 PM	Atty Kurtz KIUC - witness Sinclair	
	Note: Sacre, Candace	Construction delays, could have legal challenges?
2:45:23 PM	Atty Kurtz KIUC - witness Sinclair	
	Note: Sacre, Candace	Ghent 2 insurance policy against that?
2:45:37 PM	Atty Kurtz KIUC - witness Sinclair	
	Note: Sacre, Candace	Ghent produced 2.2 million MWh?
2:46:17 PM	Atty Kurtz KIUC - witness Sinclair	
	Note: Sacre, Candace	Sounds about right?
2:46:54 PM	Atty Kurtz KIUC - witness Sinclair	
	Note: Sacre, Candace	\$6.5 million payment keep Ghent open 2035, revenue off-system sales?
2:47:33 PM	Atty Kurtz KIUC - witness Sinclair	
	Note: Sacre, Candace	Possibility additional off-system sales reduce annual cost?
2:47:56 PM	Atty Kurtz KIUC - witness Sinclair	
	Note: Sacre, Candace	No permit issue for Ghent 2?
2:48:30 PM	Atty Kurtz KIUC - witness Sinclair	
	Note: Sacre, Candace	File rebuttal to Levitt analysis same consumers money every year?
2:48:58 PM	Atty Kurtz KIUC - witness Sinclair	
	Note: Sacre, Candace	Only looked at benefit, not any costs?
2:49:24 PM	Atty Kurtz KIUC - witness Sinclair	
	Note: Sacre, Candace	Considerable costs May 2023 RTO membership analysis, have document?
2:49:47 PM	Atty Kurtz KIUC - witness Sinclair	
	Note: Sacre, Candace	Page 16, administrative fees \$19.2 million to \$19.4 million per year?
2:50:20 PM	Atty Kurtz KIUC - witness Sinclair	
	Note: Sacre, Candace	Not inconsiderable?
2:50:39 PM	Atty Kurtz KIUC - witness Sinclair	
	Note: Sacre, Candace	RTEP, \$17.8 million a year?
2:51:01 PM	Atty Kurtz KIUC - witness Sinclair	
	Note: Sacre, Candace	Know what encompasses?
2:51:23 PM	Atty Kurtz KIUC - witness Sinclair	
	Note: Sacre, Candace	Consumers in Kentucky pay due to RTEP calculation?
2:52:17 PM	Atty Kurtz KIUC - witness Sinclair	
	Note: Sacre, Candace	Know if 3500-7000 offshore wind NJ building underwater cables, those costs passed through to ratepayers?
2:52:52 PM	Atty Kurtz KIUC - witness Sinclair	
	Note: Sacre, Candace	Same answer hookup wind to PJM, Kentucky ratepayers pay for some of them?
2:53:16 PM	Atty Kurtz KIUC - witness Sinclair	
	Note: Sacre, Candace	Not pay any but would be cost join PJM?
2:54:02 PM	Atty Kurtz KIUC - witness Sinclair	
	Note: Sacre, Candace	Joining PJM lower reserve margin?
2:54:42 PM	Atty Kurtz KIUC - witness Sinclair	
	Note: Sacre, Candace	Levitt testimony big savings buy capacity from PJM and not build and be cheaper?
2:55:38 PM	Atty Kurtz KIUC - witness Sinclair	
	Note: Sacre, Candace	Assuming FRR election?

2:56:11 PM	Atty Kurtz KIUC - witness Sinclair	
	Note: Sacre, Candace	Levitt take into account FRR entity not meet obligations through FRR
		purchases, have contract?
2:56:45 PM	Atty Kurtz KIUC - witness Sinclair	
	Note: Sacre, Candace	If study assumed FRR reached obligation, not able be done?
2:57:20 PM	Atty Kurtz KIUC - witness Sinclair	
	Note: Sacre, Candace	Table 4, page 31, able buy 407 MW capacity in 2050 for \$11 million per year, sound right?
2:58:16 PM	Atty Kurtz KIUC - witness Sinclair	
	Note: Sacre, Candace	\$2.19 kW month for power plant, pretty inexpensive?
2:58:47 PM	Atty Kurtz KIUC - witness Sinclair	
	Note: Sacre, Candace	Obvious PJM capacity for free be fantastic but not seem realistic?
2:59:19 PM	Atty Kurtz KIUC - witness Sinclair	·····
	Note: Sacre, Candace	Brown 3 v Ghent 2, Ghent 2 be one to keep, better unit than Brown 3 in terms of cost?
3:00:08 PM	Atty Kurtz KIUC - witness Sinclair	
	Note: Sacre, Candace	Ghent 2 495 MW Brown 3 416 MW Brown lower heat rate?
3:00:46 PM	Atty Kurtz KIUC - witness Sinclair	
	Note: Sacre, Candace	Limited fuel transportation rail only to Brown all Indiana coal and no
2 01 12 014		Kentucky coal?
3:01:13 PM	Atty Kurtz KIUC - witness Sinclair	Action for CDCNL for both and alcute window of consult with
	Note: Sacre, Candace	Asking for CPCNs for both gas plants, window of opportunity construction costs likely increase, agree?
3:02:03 PM	Atty Kurtz KIUC - witness Sinclair	
	Note: Sacre, Candace	Limitation on firm pipeline transmission capacity, early get it than if wait?
3:03:15 PM	Atty Kurtz KIUC - witness Sinclair	
	Note: Sacre, Candace	Also two CPCNs and two air permits, have two options in case of litigation in case of one?
3:03:52 PM	Atty Kurtz KIUC - witness Sinclair	-
	Note: Sacre, Candace	Sierra Club want to stop all gas plants and retire all coal plants?
3:04:19 PM	Chairman Chandler	
	Note: Sacre, Candace	Mr. Howard participating remote, no questions.
3:04:27 PM	Chairman Chandler	
	Note: Sacre, Candace	Ms. Vinsel, Mr. Bellamy?
3:04:48 PM	Asst Gen Counsel Bellamy PSC - v	vitness Sinclair
	Note: Sacre, Candace	Cross Examination. Mill Creek 1 set retirement date?
3:05:07 PM	Asst Gen Counsel Bellamy PSC - v	vitness Sinclair
	Note: Sacre, Candace	Statements Brown stay open until assets in place?
3:07:22 PM	Asst Gen Counsel Bellamy PSC - v	vitness Sinclair
	Note: Sacre, Candace	Mill Creek testing Feb 2026?
3:07:50 PM	Asst Gen Counsel Bellamy PSC - v	vitness Sinclair
	Note: Sacre, Candace	Mill Creek 2 offline when bring Mill Creek 5 online, same thing with Brown 3 when bring Brown 12 online in Feb 2028?
3:08:56 PM	Asst Gen Counsel Bellamy PSC - v	-
5.00.50114	Note: Sacre, Candace	If retirement of Ghent 2 approved, issue with Brown 12 or Mill Creek
		5, still move forward retiring Ghent 2?
3:10:13 PM	Asst Gen Counsel Bellamy PSC - v	
	Note: Sacre, Candace	DSS-2, Table 7, unserved energy beginning 2027, this says 2028, difference in amount in 2027 v 2028?
3:12:19 PM	Asst Gen Counsel Bellamy PSC - v	
_ •	Note: Sacre, Candace	Testimony from Bellar backstop begins 2030 prevent operating units without allowance, be valid just in 2028-2029, beginning in 2030 backstop, not be able serve energy?

3:13:52 PM	Asst Gen Counsel Bellamy PSC - witness Sinclair	
	Note: Sacre, Candace Unserved energy opportunity get	y represent size of problem, in 2030 backstop not allowances?
3:14:38 PM	Asst Gen Counsel Bellamy PSC - witness Sinclair	
		ject engineering group?
3:15:16 PM	Asst Gen Counsel Bellamy PSC - witness Sinclair	
	Note: Sacre, Candace Who report to not	ow?
3:15:40 PM	•	
	Note: Sacre, Candace In direct talked a	about other generation options, nuclear and pumped in that decision options to offer through RFP?
3:18:34 PM		
	Note: Sacre, Candace Come up with o	ptions best to consider and give costs or RFPs cover ss came up with that?
3:20:28 PM		
		chine, not submitted in response to RFP, could not eek or Brown?
3:22:16 PM	Asst Gen Counsel Bellamy PSC - witness Sinclair	
	Note: Sacre, Candace Asked about pre	sent value revenue requirement over ten years, over eration planning?
3:22:47 PM	Asst Gen Counsel Bellamy PSC - witness Sinclair	
	Note: Sacre, Candace Why 30 years?	
3:23:31 PM		
	Note: Sacre, Candace Anything to do v	vith life of units proposing?
3:23:56 PM		2
	Note: Sacre, Candace Page 57, line 16 costs included in	, rebuttal, discuss maintaining coal supply on site, cost for Mill Creek 2 Ghent 2 and Brown 3 when LEXOS or ProSim?
3:25:25 PM	Asst Gen Counsel Bellamy PSC - witness Sinclair	
	Note: Sacre, Candace Ballpark for thos	e three units?
3:25:34 PM		
	Note: Sacre, Candace Ask as post-hear	ring data request?
3:25:35 PM	POST-HEARING DATA REQUEST	
	Note: Sacre, Candace ASST GEN COUN	ISEL BELLAMY PSC - WITNESS SINCLAIR
	Note: Sacre, Candace COSTS TO MAIN	ITAIN COAL SUPPLY ON SITE INCLUDED IN COST < 2, GHENT 2, AND BROWN 3
3:26:27 PM	Asst Gen Counsel Bellamy PSC - witness Sinclair	
	Note: Sacre, Candace Beginning of yea burned in that y	ar, look at what expect prices to be, amounts expect ear?
3:27:55 PM	Asst Gen Counsel Bellamy PSC - witness Sinclair	
	Note: Sacre, Candace If order more th happens with ex	an needing, starts piling up, if do with gas what tra gas?
3:30:46 PM	Asst Gen Counsel Bellamy PSC - witness Sinclair	
	Note: Sacre, Candace If is imbalance in	n pipeline, gas storage in pipeline?
3:31:49 PM	Asst Gen Counsel Bellamy PSC - witness Sinclair	
	Note: Sacre, Candace Some level imba store on pipeline	lance, get imbalance higher paying for privilege to ??
3:32:22 PM	Asst Gen Counsel Bellamy PSC - witness Sinclair	
	Note: Sacre, Candace At some point, p	aying for gas storage on pipeline?
3:33:10 PM		
	Note: Sacre, Candace Page 62, Rebutt	al, line 13, balancing referring to balance authority?
3:33:44 PM	Asst Gen Counsel Bellamy PSC - witness Sinclair	
	Note: Sacre, Candace Talking about PF and ability curta	PAs and curtail load, explain difference, curtail PPAs il own solar?

3:36:50 PM Chairman Chandler - witness Sinclair		nclair
	Note: Sacre, Candace	Examination. Level of penetration before curtailability, based off own expectation or studies?
3:37:53 PM	Chairman Chandler - witness Si	nclair
	Note: Sacre, Candace	E-carbonization analysis, one of items thinking of?
3:38:47 PM	Chairman Chandler - witness Si	nclair
	Note: Sacre, Candace	Study about what point get to before curtail, study before level of penetration of PV before voltage or transmission issues, different than what referring to in response?
3:41:07 PM	Asst Gen Counsel Bellamy PSC	- witness Sinclair
	Note: Sacre, Candace	Cross Examination (cont'd). Any difference in way counterparties to PPAs curtail load in way companies curtail load of own solar?
3:42:41 PM	Asst Gen Counsel Bellamy PSC	- witness Sinclair
	Note: Sacre, Candace	Expect that be case for PPAs and utility-owned solar?
3:43:24 PM	Asst Gen Counsel Bellamy PSC	- witness Sinclair
	Note: Sacre, Candace	Physically done in same way?
3:44:10 PM	Chairman Chandler	
	Note: Sacre, Candace	Short recess until 4 o'clock.
3:44:34 PM	Session Paused	
4:07:36 PM	Session Resumed	
4:07:48 PM	Chairman Chandler	
	Note: Sacre, Candace	Mr. Bellamy?
4:08:00 PM	Asst Gen Counsel Bellamy PSC	- witness Sinclair
	Note: Sacre, Candace	Cross Examination (cont'd). Difference between newer and older solar?
4:08:49 PM	Asst Gen Counsel Bellamy PSC	- witness Sinclair
	Note: Sacre, Candace	Something with older solar not as common?
4:09:06 PM	Asst Gen Counsel Bellamy PSC	- witness Sinclair
	Note: Sacre, Candace	Page 18, Rebuttal, line 7, said, reading, (click on link for further comments), discussion of PPAs energy only contracts, if have contract for generator and right to every bit of energy, have capacity for that unit?
4:12:03 PM	Asst Gen Counsel Bellamy PSC	- witness Sinclair
	Note: Sacre, Candace	If have all energy, have all capacity, look at Response, Staff First, Item 27, part a., reading, (click on link for further comments), requirement produce energy at times when sun is out?
4:14:59 PM	Asst Gen Counsel Bellamy PSC	- witness Sinclair
	Note: Sacre, Candace	Statement if buyout provision solar PPAs never financed never built, explain that?
4:17:14 PM	Asst Gen Counsel Bellamy PSC	- witness Sinclair
	Note: Sacre, Candace	Thinking buyout more than original cost of facility versus buy facility and pay outstanding debt, purchase option, something different?
4:17:58 PM	Asst Gen Counsel Bellamy PSC	
	Note: Sacre, Candace	Mentioned EPA analysis referring to construction of natural gas combined cycle, balancing area?
4:19:03 PM	Chairman Chandler	
	Note: Sacre, Candace	Vice Chair?
4:19:05 PM	Chairman Chandler	
	Note: Sacre, Candace	Commissioner?
4:19:10 PM	Chairman Chandler - witness Si	
	Note: Sacre, Candace	Examination. Big Rivers leave SERC Central?
4:19:45 PM	Chairman Chandler - witness Si	
4 40 50 514	Note: Sacre, Candace	LOLE PJM target reserve margin?
4:19:58 PM	Chairman Chandler - witness Si	
	Note: Sacre, Candace	At or above target reserve margin?

4:20:17 PM	Chairman Chandler - witness Sind	clair
	Note: Sacre, Candace	Not clear at less?
4:20:25 PM	Chairman Chandler - witness Sind	clair
	Note: Sacre, Candace	In excess of one in ten loss of load expectation?
4:20:50 PM	Chairman Chandler - witness Sind	clair
	Note: Sacre, Candace	2023-2024 delivery year for option?
4:21:04 PM	Chairman Chandler - witness Sind	clair
	Note: Sacre, Candace	Surprise you find out '23-'24 delivery year 13.8 percent cleared at 20.3 percent?
4:22:12 PM	Chairman Chandler - witness Sind	clair
	Note: Sacre, Candace	One even in every 149 years?
4:22:58 PM	Chairman Chandler - witness Sind	clair
	Note: Sacre, Candace	Make sense why Astrape report be necessary, accreditation not as reliable as people focus on?
4:23:33 PM	Chairman Chandler - witness Sind	
	Note: Sacre, Candace	Assuming PJM clearing at 40.3 percent, where does that fall?
4:24:14 PM	Chairman Chandler - witness Sind	
	Note: Sacre, Candace	Duopoly concern rebuttal, economist?
4:24:36 PM	Chairman Chandler - witness Sind	
	Note: Sacre, Candace	Heard term market concentration?
4:24:45 PM	Chairman Chandler - witness Sind	
	Note: Sacre, Candace	Market concentration of suppliers?
4:25:03 PM	Chairman Chandler - witness Sind	
	Note: Sacre, Candace	Other than what have in rebuttal, studies been done look at market concentration for suppliers?
4:25:50 PM	Chairman Chandler - witness Sind	clair
	Note: Sacre, Candace	Greater concern concentration commodity suppliers or concentration of delivery options?
4:27:00 PM	Chairman Chandler - witness Sind	clair
	Note: Sacre, Candace	Forced outages, risk and correlation of outages, assuming some issue to Astrape reports, just thrown forced outages out there to see if have correlated forced outage issue?
4:30:30 PM	Chairman Chandler - witness Sind	clair
	Note: Sacre, Candace	Lot of maintenance are operating expenses?
4:30:51 PM	Chairman Chandler - witness Sind	clair
	Note: Sacre, Candace	Companies incur maintenance expense incentive to defer it?
4:31:31 PM	Chairman Chandler - witness Sind	clair
	Note: Sacre, Candace	Not make sense insofar as market participants not show up penalty structure?
4:31:53 PM	Chairman Chandler - witness Sind	clair
	Note: Sacre, Candace	Not run determine correlation coefficient of forced outages?
4:32:35 PM	Chairman Chandler - witness Sind	clair
	Note: Sacre, Candace	Have you run study?
4:32:44 PM	Chairman Chandler - witness Sind	
	Note: Sacre, Candace	Other units, correlation between certain units if correlated as forced outages?
4:33:12 PM	Chairman Chandler - witness Sind	clair
	Note: Sacre, Candace	Aware SB-4 study?
4:33:22 PM	Chairman Chandler - witness Sind	clair
	Note: Sacre, Candace	Asked to look at whether reduced coal demand as result MC 1 and 2 Ghent 2 and Brown 3 have feedback effect raise fuel price other units?
4:33:57 PM	Chairman Chandler - witness Sind	
	Note: Sacre, Candace	Change in demand not taken into account fuel inputs for remaining units?

4:34:46 PM	Chairman Chandler - witness Sinclair		
	Note: Sacre, Candace	Expectation retirement represent serve increase or decrease duopoly?	
4:35:38 PM	Chairman Chandler - witness Si		
	Note: Sacre, Candace	Ask about increased volatility gas relative to coal, programming put in post-Cane Run 7, anything to add anticipate put into affect reduce exposure to volatility and spot prices?	
4:38:06 PM	Chairman Chandler - witness Si	nclair	
	Note: Sacre, Candace	Assume not lose pressure gas on Dec 23, running Cane Run 7 above seven capacity factor, buying on spot market, procure more gas off- system sales, what is input cost - average or just marginal amount gas to make MWh and sell MWh?	
4:40:03 PM	Chairman Chandler - witness Si	nclair	
	Note: Sacre, Candace	Incremental cost of gas have to procure?	
4:40:33 PM	Chairman Chandler - witness Si	nclair	
	Note: Sacre, Candace	Coal different gas, looking for replacement cost, off-system sale cost of coal a year ago or cost of replacing ton of coal burn for off- system sales?	
4:42:02 PM	Chairman Chandler - witness Si	nclair	
	Note: Sacre, Candace	Way do that with coal expectation going forward change gas procurement natural gas cost buying additional?	
4:42:41 PM	Chairman Chandler - witness Si	nclair	
	Note: Sacre, Candace	Load forecast going to be wrong, not exact?	
4:43:08 PM	Chairman Chandler - witness Si	nclair	
	Note: Sacre, Candace	Try but not going to get there?	
4:43:31 PM	Chairman Chandler - witness Si		
	Note: Sacre, Candace	Get point assumptions reasonable, going to be wrong on load forecast either purposely or just in back of mind prefer load forecast be high or low relative to observation?	
4:44:38 PM	Chairman Chandler - witness Si	nclair	
	Note: Sacre, Candace	Looking at 30-year study period, err on our part better be high or low?	
4:46:58 PM	Chairman Chandler - witness Si	nclair	
	Note: Sacre, Candace	Even on value loss load?	
4:47:35 PM	Chairman Chandler - witness Si		
	Note: Sacre, Candace	Other consideration in that companies staying vigilant where are relative to plans?	
4:48:41 PM	Chairman Chandler - witness Si		
	Note: Sacre, Candace	Remember testimony in IRP, asked about storage and you discussed pumped hydro and Rocky Mountain?	
4:49:26 PM	Chairman Chandler - witness Si		
	Note: Sacre, Candace	Took twice as long to fill as to discharge?	
4:49:34 PM	Chairman Chandler - witness Si		
4 40 50 514	Note: Sacre, Candace	Physics problem?	
4:49:50 PM	Chairman Chandler - witness Si		
4.FO.40 DM	Note: Sacre, Candace	Know what charge to discharge period is proposed battery?	
4:50:40 PM	Chairman Chandler - witness Si		
	Note: Sacre, Candace	Not think pumped hydro two to one nowadays?	
4:50:56 PM	Chairman Chandler - witness Sin Note: Sacre, Candace	25 percent longer, lithium ion between one and 1.25?	
4:51:17 PM	Chairman Chandler - witness Si		
	Note: Sacre, Candace	Not much made billion-dollar battery, 500 MWh?	
4:51:41 PM	Chairman Chandler - witness Si		
	Note: Sacre, Candace	What hoping to gain from battery?	

4:55:10 PM	Chairman Chandler - witness S	inclair
	Note: Sacre, Candace	Think about batteries in context of EUE, or merely replaces CT?
4:56:21 PM	Chairman Chandler - witness S	inclair
	Note: Sacre, Candace	Duke had same pumped hydro issues?
4:56:34 PM	Chairman Chandler - witness S	inclair
	Note: Sacre, Candace	Note concerns around four solar PPAs, none of other have been built?
4:57:13 PM	Chairman Chandler - witness S	inclair
	Note: Sacre, Candace	State concerns around getting to operation some of PPAs, have same concerns for battery as do with PPAs to bring on?
4:58:30 PM	Chairman Chandler - witness S	inclair
	Note: Sacre, Candace	Have same concern for to be owned as do for four PPA?
4:59:45 PM	Chairman Chandler - witness S	inclair
	Note: Sacre, Candace	Concerns with PPAs more on project financing?
5:00:28 PM	Chairman Chandler - witness S	inclair
	Note: Sacre, Candace	Buy once built differently financed if developer sign PPA, different financing?
5:01:16 PM	Chairman Chandler - witness S	inclair
	Note: Sacre, Candace	NERC compliance, your project at that point?
5:01:35 PM	Chairman Chandler	
E.02.10 DM	Note: Sacre, Candace	Recess until 5:45.
5:02:18 PM	Session Paused	
5:55:09 PM	Session Resumed	
5:55:22 PM	Session Paused	
5:55:34 PM	Session Resumed	
5:55:49 PM	Session Paused	
5:56:04 PM	Session Resumed	
5:56:24 PM	Chairman Chandler	Dealy on the versaul
	Note: Sacre, Candace	Back on the record.
5:56:25 PM	Chairman Chandler	Dreadural discussion (Click on link for further commonte)
	Note: Sacre, Candace Chairman Chandler	Procedural discussion. (Click on link for further comments.)
5:57:02 PM		Dediverta
5:57:12 PM	Note: Sacre, Candace Chairman Chandler	Redirect?
5:57:12 PM		Notice of Filing (Click on link for further comments)
5:58:08 PM	Note: Sacre, Candace Chairman Chandler	Notice of Filing. (Click on link for further comments.)
5.50.00 PM		Next witness?
5:58:11 PM	Note: Sacre, Candace	Next withess?
5.50.11 PM	Atty Wimberly KU/LG&E Note: Sacre, Candace	John Povington
5:58:18 PM	Chairman Chandler	John Bevington.
5.50.10 PM	Note: Sacre, Candace	Witness is sworn.
5:58:26 PM	Chairman Chandler - witness B	
J.J0.20 FM	Note: Sacre, Candace	Examination. Name and address?
5:58:37 PM	Atty Wimberly KU/LG&E - with	
5.50.57 PM	Note: Sacre, Candace	-
5:58:51 PM	Atty Wimberly KU/LG&E - with	Direct Examination. Employer and title?
2.30.31 FM	Note: Sacre, Candace	Cause to be prepared and filed direct?
5:59:05 PM	Atty Wimberly KU/LG&E - withe	
2.22.02 611	Note: Sacre, Candace	Corrections or updates?
5:59:13 PM	Atty Wimberly KU/LG&E - with	•
J.JJ.1J [1]	Note: Sacre, Candace	Adopt as testimony today?
5:59:21 PM	Chairman Chandler	Adopt do testimony today:
5155121111	Note: Sacre, Candace	Mr. Cook?

5:59:22 PM	Chairman Chandler	
	Note: Sacre, Candace	Mr. Malone?
5:59:31 PM	Atty Malone KCA - witness Bev	rington
	Note: Sacre, Candace	Cross Examination. What do from Aug 2009 to Oct of 2018?
5:59:44 PM	Atty Malone KCA - witness Bev	rington
	Note: Sacre, Candace	When ended that role, what did you do?
6:00:01 PM	Atty Malone KCA - witness Bev	rington
	Note: Sacre, Candace	Load forecast, agree Sinclair and Wilson, stagnant load growth until 2050?
6:00:32 PM	Atty Malone KCA - witness Bev	rington
	Note: Sacre, Candace	Web site, what do if Blue Oval II?
6:01:49 PM	Atty Malone KCA - witness Bev	rington
	Note: Sacre, Candace	Talking to prospects, what are you going to sell them, if not have capacity, what sell prospects?
6:03:07 PM	Atty Malone KCA - witness Bev	ington
	Note: Sacre, Candace	When at Econ Dev, how often seeing large prospects come into state?
6:03:26 PM	Atty Malone KCA - witness Bev	rington
	Note: Sacre, Candace	Not want additional development in territory?
6:04:01 PM	Chairman Chandler	
	Note: Sacre, Candace	Short break.
6:05:18 PM	Session Paused	
6:05:42 PM	Session Resumed	
6:06:01 PM	Chairman Chandler	
	Note: Sacre, Candace	Mr. Osterloh?
6:06:06 PM	Chairman Chandler	
	Note: Sacre, Candace	Ms. Huddleston?
6:06:08 PM	Chairman Chandler	
	Note: Sacre, Candace	Mr. Fitzgerald?
6:06:12 PM	Atty Fitzgerald Joint Interveno	rs
	Note: Sacre, Candace	Joint Intervenors 1, Joint Intervenors 2, Joint Intervenors 3, Joint Intervenors 4, Joint Intervenors 5.
6:09:09 PM	Chairman Chandler	
	Note: Sacre, Candace	Admitted Joint Intervenors 1 through 5.
6:09:28 PM	JOINT INTERVENORS HEARIN	G EXHIBIT 1
	Note: Sacre, Candace	ATTY FITZGERALD JOINT INTERVENORS - WITNESS BEVINGTON
	Note: Sacre, Candace	2021-00393 LG&E/KU RESPONSE TO JOINT INTERVENORS POST- HEARING REQUEST NO. 2
6:09:29 PM	JOINT INTERVENORS HEARIN	G EXHIBIT 2
	Note: Sacre, Candace	ATTY FITZGERALD JOINT INTERVENORS - WITNESS BEVINGTON
	Note: Sacre, Candace	2021-00393 LG&E/KU RESPONSE TO JOINT INTERVENORS POST- HEARING REQUEST NO. 6
6:09:30 PM	JOINT INTERVENORS HEARIN	G EXHIBIT 3
	Note: Sacre, Candace	ATTY FITZGERALD JOINT INTERVENORS - WITNESS BEVINGTON
	Note: Sacre, Candace	2021-00393 LG&E/KU JOINT RESPONSE TO PSC REQUEST NO. 4
6:09:31 PM	JOINT INTERVENORS HEARIN	G EXHIBIT 4
	Note: Sacre, Candace	ATTY FITZGERALD JOINT INTERVENORS - WITNESS BEVINGTON
	Note: Sacre, Candace	2021-00393 LG&E/KU RESPONSE TO JOINT INTERVENORS REQUEST NO. 37(e)
6:09:33 PM	JOINT INTERVENORS HEARIN	,
	Note: Sacre, Candace	ATTY FITZGERALD JOINT INTERVENORS - WITNESS BEVINGTON
	Note: Sacre, Candace	2021-00393 LG&E/KU RESPONSE TO JOINT INTERVENORS SUPPLEMENTAL REQUEST 73

6:09:41 PM	Atty Fitzgerald Joint Intervenors -	witness Bevington
	Note: Sacre, Candace	Cross Examination. You and Isaacson both address DSM and Energy Efficiency plan?
6:10:20 PM	Atty Fitzgerald Joint Intervenors -	witness Bevington
	Note: Sacre, Candace	Provided direct testimony but not rebuttal?
6:10:24 PM	Atty Fitzgerald Joint Intervenors -	witness Bevington
	Note: Sacre, Candace	Direct testimony describing history of DSM/EE, process for development 2024-2030 plan, and Isaacson addressing analysis behind that plan?
6:10:51 PM	Atty Fitzgerald Joint Intervenors - Note: Sacre, Candace	witness Bevington When asking about CADMUS study, ask Isaacson those questions?
6:11:02 PM	Atty Fitzgerald Joint Intervenors - Note: Sacre, Candace	witness Bevington That support 2024-2030 plan?
6:11:44 PM	Atty Fitzgerald Joint Intervenors -	
	Note: Sacre, Candace	Fair to describe DMS/EE programs change behavior patterns of customers?
6:12:24 PM	Atty Fitzgerald Joint Intervenors -	witness Bevington
	Note: Sacre, Candace	Decisions regarding energy usage and time of usage?
6:12:36 PM	Atty Fitzgerald Joint Intervenors -	witness Bevington
	Note: Sacre, Candace	Purpose reduce or defer capital investment generating?
6:12:55 PM	Atty Fitzgerald Joint Intervenors -	witness Bevington
	Note: Sacre, Candace	Expect to see changes tomorrow?
6:13:07 PM	Atty Fitzgerald Joint Intervenors -	witness Bevington
	Note: Sacre, Candace	Take a while for a DSM program to reach level of saturation?
6:13:26 PM	Atty Fitzgerald Joint Intervenors -	-
	Note: Sacre, Candace	Predict when think reach that point?
6:14:35 PM	Atty Fitzgerald Joint Intervenors -	-
	Note: Sacre, Candace	Look at other PPL programs within system?
6:14:54 PM	Atty Fitzgerald Joint Intervenors -	-
	Note: Sacre, Candace	Would have looked at Rhode Island?
6:15:06 PM	Atty Fitzgerald Joint Intervenors -	-
C.1C.10 DM	Note: Sacre, Candace	Pennsylvania?
6:15:10 PM	Atty Fitzgerald Joint Intervenors -	-
6:15:18 PM	Note: Sacre, Candace	Virginia?
0.13.10 PM	Atty Fitzgerald Joint Intervenors - Note: Sacre, Candace	Direct, page 10, use California manual tests?
6:15:52 PM	Atty Fitzgerald Joint Intervenors -	
0.15.52114	Note: Sacre, Candace	Use all four?
6:15:58 PM	Atty Fitzgerald Joint Intervenors -	
0120100111	Note: Sacre, Candace	Run societal cost test?
6:16:08 PM	Atty Fitzgerald Joint Intervenors -	
	Note: Sacre, Candace	Include expanded externalities in update of California standard practice model cost test?
6:16:36 PM	Atty Fitzgerald Joint Intervenors -	witness Bevington
	Note: Sacre, Candace	Assigned no value to greenhouse gas emissions?
6:16:51 PM	Atty Fitzgerald Joint Intervenors -	
	Note: Sacre, Candace	Consider benefit of adopting one or more measures reducing mortality?
6:17:09 PM	Atty Fitzgerald Joint Intervenors -	•
	Note: Sacre, Candace	Societal cost?
6:17:19 PM	Atty Fitzgerald Joint Intervenors -	witness Bevington
	Note: Sacre, Candace	Assigned value to control of pollutants NOx, particulate matter, greenhouse gases?

6:17:40 PM	Atty Fitzgerald Joint Intervenors -	witness Bevington
	Note: Sacre, Candace	Decision not use based on belief can't do that or not have legitimate
C 10 15 DM		place in analysis?
6:18:45 PM	Atty Fitzgerald Joint Intervenors -	-
	Note: Sacre, Candace	Proposed DSM/EE programs in past not passed cost benefits test
6:19:05 PM	Atty Fitzgerald Joint Intervenors	companies believe reasonable?
0.19.05 PM	Note: Sacre, Candace	Three letters sent to Bevington in capacity with DSM Advisory
	Note: Sacre, Canadee	Group.
6:21:27 PM	Chairman Chandler	
	Note: Sacre, Candace	Sept 15 letter, Nov 10 letter, and Dec 13 letter, identify?
6:21:38 PM	Atty Fitzgerald Joint Intervenors -	
	Note: Sacre, Candace	Cross Examination (cont'd). Recognize these three letters?
6:22:03 PM	Atty Fitzgerald Joint Intervenors -	witness Bevington
	Note: Sacre, Candace	Testified in direct on page 6, reading, (click on link for further
		comments), relate to DSM Advisory Group?
6:22:40 PM	Atty Fitzgerald Joint Intervenors -	-
	Note: Sacre, Candace	Sept 15 2022, signatories, if those members DSM Advisory Group?
6:23:05 PM	Atty Fitzgerald Joint Intervenors	
	Note: Sacre, Candace	From public members of DSM Advisory Group regarding process, if
6 00 00 DM		no objection, move admission.
6:23:33 PM	Chairman Chandler	laist Istanson (, 0, shis ting)
C. 22. 42 DM	Note: Sacre, Candace	Joint Intervenors 6 - 8, objection?
6:23:43 PM	Asst Atty General Cook	Attorney Constal member no signature (Click on link for further
	Note: Sacre, Candace	Attorney General member, no signature. (Click on link for further comments.)
6:24:04 PM	Atty Wimberly KU/LG&E	connents.y
	Note: Sacre, Candace	Clarification many members. (Click on link for further comments.)
6:24:16 PM	Chairman Chandler	
	Note: Sacre, Candace	Joint Intervenors Hearing Exhibits 6, 7, and 8.
6:24:17 PM	JOINT INTERVENORS HEARING E	-
	Note: Sacre, Candace	ATTY FITZGERALD JOINT INTERVENORS - WITNESS BEVINGTON
	Note: Sacre, Candace	SEPTEMBER 15 2022 LETTER
6:24:18 PM	JOINT INTERVENORS HEARING E	XHIBIT 7
	Note: Sacre, Candace	ATTY FITZGERALD JOINT INTERVENORS - WITNESS BEVINGTON
	Note: Sacre, Candace	NOVEMBER 10 2022 LETTER TO LG&E/KU DSM TEAM MEMBERS
		REQUESTING DELAY OF DSM FILING
6:24:19 PM	JOINT INTERVENORS HEARING E	
	Note: Sacre, Candace	ATTY FITZGERALD JOINT INTERVENORS - WITNESS BEVINGTON
6:24:20 PM	Note: Sacre, Candace	DECEMBER 13 2022 LETTER TO JOHN BEVINGTON
0:24:20 PM	Atty Fitzgerald Joint Intervenors -	
	Note: Sacre, Candace	What percentage of investment represent relative supply side investment proposed here?
6:25:20 PM	Atty Fitzgerald Joint Intervenors -	
0.25.20111	Note: Sacre, Candace	What percentage of reduction achieved through implementation of
		DSM/EE measures?
6:25:48 PM	Atty Fitzgerald Joint Intervenors -	•
	Note: Sacre, Candace	Isn't reduction total energy sales goal of EE measures?
6:26:28 PM	Atty Fitzgerald Joint Intervenors -	witness Bevington
	Note: Sacre, Candace	How measure whether aggressive in terms of savings or increasing
		efficiency?
6:27:17 PM	Atty Fitzgerald Joint Intervenors -	
	Note: Sacre, Candace	Identify target savings seeking to achieve?
6:28:06 PM	Atty Fitzgerald Joint Intervenors -	-
	Note: Sacre, Candace	Perform any study or analysis usefulness within customer class?

6:29:47 PM	Atty Fitzgerald Joint Intervenors - witness Bevington
	Note: Sacre, Candace Also expanding program?
6:29:54 PM	Atty Fitzgerald Joint Intervenors - witness Bevington Note: Sacre, Candace Collected data how many fixed or low income rent opposed own
	homes?
6:30:02 PM	Atty Fitzgerald Joint Intervenors - witness Bevington
	Note: Sacre, Candace How many rent to own appliances?
6:30:11 PM	Atty Fitzgerald Joint Intervenors - witness Bevington
	Note: Sacre, Candace Know how many that rent own HVAC systems?
6:30:18 PM	Atty Fitzgerald Joint Intervenors - witness Bevington
	Note: Sacre, Candace How many drive opposed to public transportation?
6:30:23 PM	Atty Fitzgerald Joint Intervenors - witness Bevington
	Note: Sacre, Candace How many own new cars or used cars?
6:30:25 PM	Atty Fitzgerald Joint Intervenors - witness Bevington
	Note: Sacre, Candace Any analysis on degree programs offered align with needs of customers use of energy most inefficient?
6:30:55 PM	Atty Fitzgerald Joint Intervenors - witness Bevington
	Note: Sacre, Candace Aware of within low income population energy cost as percentage of income much higher?
6:31:34 PM	Atty Fitzgerald Joint Intervenors - witness Bevington
	Note: Sacre, Candace Not collected data on that?
6:31:42 PM	Atty Fitzgerald Joint Intervenors - witness Bevington
	Note: Sacre, Candace On percentage disposable income low income spend on energy?
6:32:09 PM	Atty Fitzgerald Joint Intervenors - witness Bevington
	Note: Sacre, Candace Not looked at national numbers?
6:32:46 PM	Atty Fitzgerald Joint Intervenors - witness Bevington
	Note: Sacre, Candace Application indicated affordability goal of companies, robust plan?
6:34:09 PM	Atty Fitzgerald Joint Intervenors - witness Bevington
	Note: Sacre, Candace Twelve offerings?
6:34:22 PM	Atty Fitzgerald Joint Intervenors - witness Bevington
C-24-44 DM	Note: Sacre, Candace Only value to low income WeCare program?
6:34:44 PM	Atty Fitzgerald Joint Intervenors - witness Bevington
	Note: Sacre, CandaceWeCare Program 200-300 percent poverty, propose tract customers served by that, not diluting services to those most in need?
6:36:00 PM	Atty Fitzgerald Joint Intervenors - witness Bevington
	Note: Sacre, Candace Part of job description, review comment letters in record spoke to DSM issues?
6:36:25 PM	Atty Fitzgerald Joint Intervenors - witness Bevington
	Note: Sacre, Candace Association of Community Industries?
6:36:42 PM	Atty Fitzgerald Joint Intervenors - witness Bevington
	Note: Sacre, Candace Reading, (click on link for further comments), what think of that recommendation that tracting be of benefit?
6:38:21 PM	Atty Fitzgerald Joint Intervenors - witness Bevington
	Note: Sacre, Candace Same letter?
6:39:31 PM	Atty Fitzgerald Joint Intervenors
	Note: Sacre, Candace Move admission.
6:39:38 PM	Chairman Chandler
6 30 44 DM	Note: Sacre, Candace Joint Intervenors 9?
6:39:44 PM	Chairman Chandler
	Note: Sacre, Candace Objection?
6:40:48 PM	Chairman Chandler Note: Sacre, Candace So entered.
6:40:54 PM	Note: Sacre, Candace So entered. JOINT INTERVENORS HEARING EXHIBIT 9
ויוז דניטדיט	Note: Sacre, Candace ATTY FITZGERALD JOINT INTERVENORS - WITNESS BEVINGTON
	NOTE: SUCIE, CANAGE ATTITIZED ALD JOINT INTERVENORS - WITNESS DEVINGTON

	Note: Sacre, Candace	AUGUST 17 2023 LETTER TO KENTUCKY PUBLIC SERVICE COMMISSION FROM ASSOCIATION OF COMMUNITY MINISTRIES
6:41:06 PM	Chairman Chandler	
	Note: Sacre, Candace	Ms. Grundmann?
6:41:12 PM	Atty Grundmann Walmart - witne	ess Bevington
	Note: Sacre, Candace	Cross Examination. Fourteen years econ dev?
6:41:29 PM	Atty Grundmann Walmart - witne	ess Bevington
	Note: Sacre, Candace	Five years with companies?
6:41:36 PM	Atty Grundmann Walmart - witne	ess Bevington
	Note: Sacre, Candace	Seen lots of opportunities?
6:41:48 PM	Atty Grundmann Walmart - witne	ess Bevington
	Note: Sacre, Candace	Seen trends companies are seeking?
6:42:22 PM	Atty Grundmann Walmart - witne	ess Bevington
	Note: Sacre, Candace	Next X or Y or Z from you?
6:42:48 PM	Atty Grundmann Walmart - witne	ess Bevington
	Note: Sacre, Candace	Energy mix?
6:43:06 PM	Atty Grundmann Walmart - witne	ess Bevington
	Note: Sacre, Candace	Exhibit JB-2, page 1 of 4, Nov 10 2022 Advisory Board meeting, last
		meeting before filing?
6:44:25 PM	Atty Grundmann Walmart - witne	ess Bevington
	Note: Sacre, Candace	Agree documents similar to one Dec 10 prior meetings?
6:44:41 PM	Atty Grundmann Walmart - witne	ess Bevington
	Note: Sacre, Candace	Exemplar, 20 stakeholders?
6:44:49 PM	Atty Grundmann Walmart - witne	-
	Note: Sacre, Candace	Example active?
6:45:05 PM	Atty Grundmann Walmart - witne	-
	Note: Sacre, Candace	Represent commercial and industrial interests?
6:45:39 PM	Atty Grundmann Walmart - witne	-
	Note: Sacre, Candace	Which identify predominantly representing commercial and industrial
6:46:37 PM	Atty Crundmann Walmart, with	interests?
0.40.37 PM	Atty Grundmann Walmart - withe	-
	Note: Sacre, Candace	Take steps to gain better participation or issues moving forward, willing commit to?
6:47:30 PM	Atty Grundmann Walmart - witne	5
0.17.50114	•	Expect decision from this Commission latter part of this year?
6:47:35 PM	Atty Grundmann Walmart - withe	,
0.17.55111	Note: Sacre, Candace	When envision DSM/EE programs fully up and running?
6:47:48 PM	Atty Grundmann Walmart - withe	
	Note: Sacre, Candace	What point expect to say are operating, full speed, got education
		out opposed to ramp up?
6:48:23 PM	Atty Grundmann Walmart - witne	
	Note: Sacre, Candace	Twelve to 18 months?
6:48:47 PM	Atty Grundmann Walmart - witne	
	Note: Sacre, Candace	Proposing DSM in effect 2030?
6:48:58 PM	Atty Grundmann Walmart - witne	
	Note: Sacre, Candace	Late 2028, early 2029 next tranche?
6:49:41 PM	Atty Grundmann Walmart - witne	
	Note: Sacre, Candace	Agree lot of flux?
6:49:50 PM	Atty Grundmann Walmart - witne	-
	Note: Sacre, Candace	Two ways address energy needs, build more serve them or reduce
		energy they use?
6:50:19 PM	Atty Grundmann Walmart - witne	-
	Note: Sacre, Candace	Familiar those ways?

6:50:25 PM	Atty Grundmann Walmart - witne	ess Bevington
	Note: Sacre, Candace	Programs leading into filing not pass cost effective test?
6:50:40 PM	Atty Grundmann Walmart - witne	ess Bevington
	Note: Sacre, Candace	Continuing assess program before building new generation?
6:50:57 PM	Atty Grundmann Walmart - witne	ess Bevington
	Note: Sacre, Candace	How identify new programs?
6:51:28 PM	Atty Grundmann Walmart - witne	ess Bevington
	Note: Sacre, Candace	Program proposed identified by customer outside advisory group?
6:51:54 PM	Atty Grundmann Walmart - witne	
	Note: Sacre, Candace	Who have oversight account managers?
6:51:57 PM	Atty Grundmann Walmart - witne	-
	Note: Sacre, Candace	Aware proposal flowed through key account managers then put forward into DSM Advisory Group?
6:52:33 PM	Atty Grundmann Walmart - witne	ess Bevington
	Note: Sacre, Candace	Not have particular way to connect potential recommendations from customer to key account rep?
6:53:30 PM	Atty Grundmann Walmart - witne	ess Bevington
	Note: Sacre, Candace	Benefit getting business accounts in room thoughts come out better process?
6:53:47 PM	Chairman Chandler	
	Note: Sacre, Candace	Mr. Kurtz?
6:53:53 PM	Chairman Chandler	
	Note: Sacre, Candace	Ms. Vinsel?
6:54:04 PM	Gen Counsel Vinsel PSC - witness	•
	Note: Sacre, Candace	Cross Examination. Post-hearing data request, Supplemental Response, Staff Second, Question 38, underlying work papers that calculated costs?
6:54:05 PM	POST-HEARING DATA REQUEST	
	Note: Sacre, Candace	GEN COUNSEL VINSEL PSC - WITNESS BEVINGTON
	Note: Sacre, Candace	UNDERLYING WORKPAPERS THAT SHOW CALCULATION OF COSTS
6:55:51 PM	Gen Counsel Vinsel PSC - witness	s Bevington
	Note: Sacre, Candace	Dec 13 letter Joint Intervenors filed as Exhibit 8, reference to Advisory Group lack of participation, reference to MDA, material provided in response to letter, be filed?
6:55:52 PM	POST-HEARING DATA REQUEST	
	Note: Sacre, Candace	GEN COUNSEL VINSEL PSC - WITNESS BEVINGTON
	Note: Sacre, Candace	MATERIAL PROVIDED IN RESPONSE TO DECEMBER 13 2022 LETTER
6:56:49 PM	Chairman Chandler	
	Note: Sacre, Candace	Vice Chair?
6:56:50 PM	Chairman Chandler	
	Note: Sacre, Candace	Commissioner?
6:57:00 PM	Chairman Chandler - witness Bev	5
	Note: Sacre, Candace	Examination. Page 6, Direct, asked question, line 1?
6:58:00 PM	Chairman Chandler - witness Bev	-
	Note: Sacre, Candace	Late 2020, companies increased pace of plan due to anticipated capacity needs, see that?
6:58:30 PM	Chairman Chandler - witness Bev	-
	Note: Sacre, Candace	Filed rate case in 2020?
6:58:42 PM	Chairman Chandler - witness Bev	-
	Note: Sacre, Candace	Where in companies discussions late 2021 cost of capacity in excess of zero dollars?
6:59:50 PM	Chairman Chandler - witness Bev	-
	Note: Sacre, Candace	Folks participate in rate case aware of that?

7:00:01 PM	Chairman Chandler - witness Bevi	ngton
	Note: Sacre, Candace	Employees of LG&E/KU participated in rate case?
7:00:15 PM	Chairman Chandler - witness Bevi	ngton
	Note: Sacre, Candace	Organic conversations, know whether people participated as witnesses participated in conversations aware avoided capacity cost less than zero?
7:00:59 PM	Chairman Chandler - witness Bevi	ngton
	Note: Sacre, Candace	Surprised as of Aug 2021 avoided capacity cost should be zero dollars?
7:02:02 PM	Chairman Chandler - witness Bevi	ngton
	Note: Sacre, Candace	Perspective of companies not need additional capacity until 2028 not need it until 2034 consistent with conversations?
7:02:53 PM	Chairman Chandler - witness Bevi	-
	Note: Sacre, Candace	Last 2022, organic conversation, started talking, first quarter of 2021?
7:03:15 PM	Chairman Chandler - witness Bevi	ngton
	Note: Sacre, Candace	Specific with DSM?
7:03:26 PM	Chairman Chandler - witness Bevi	-
	Note: Sacre, Candace	Surveyed Advisory Group in 2021?
7:03:36 PM	Chairman Chandler - witness Bevi	-
	Note: Sacre, Candace	Whether result of survey included in this case?
7:03:37 PM	POST-HEARING DATA REQUEST	
	Note: Sacre, Candace	CHAIRMAN CHANDLER - WITNESS BEVINGTON
	Note: Sacre, Candace	RESULT OF 2020 SURVEY OF DSM ADVISORY GROUP
7:03:50 PM	Chairman Chandler - witness Bevi	ngton
	Note: Sacre, Candace	Met twice, minutes 2021 included in case?
7:03:51 PM	POST-HEARING DATA REQUEST	
	Note: Sacre, Candace	CHAIRMAN CHANDLER - WITNESS BEVINGTON
	Note: Sacre, Candace	MINUTES OF 2021 MEETINGS OF DSM ADVISORY GROUP
7:04:45 PM	Chairman Chandler - witness Bevi	-
	Note: Sacre, Candace	Specific members of advisory group providing company feedback, what purpose of 2021 meetings not have communications on, why reaching to DSM/EE Advisory Group in this regard?
7:06:17 PM	Chairman Chandler - witness Bevi	
	Note: Sacre, Candace	What memory of feedback like in 2021, interest from members of
		group consensus look at plans?
7:06:35 PM	Chairman Chandler - witness Bevi	
	Note: Sacre, Candace	Was response go back and create a plan or done separate?
7:07:06 PM	Chairman Chandler - witness Bevi	
	Note: Sacre, Candace	Aware of Chapter 278.285, Demand Side Management statute?
7:07:34 PM	Chairman Chandler - witness Bevi	
	Note: Sacre, Candace	Factors to be considered, reading, (click on link for further comments), know whether members of advisory group support this
		plan?
7:08:54 PM	Chairman Chandler - witness Bevi	ngton
	Note: Sacre, Candace	To what extent members of advisory group involved in program design?
7:09:47 PM	Chairman Chandler - witness Bevi	ngton
	Note: Sacre, Candace	Met twice in 2021?
7:09:57 PM	Chairman Chandler - witness Bevi	ngton
	Note: Sacre, Candace	Good Neighbor Plan take out, reading, (click on link for further comments)?
7:10:22 PM	Chairman Chandler - witness Bevi	ngton
	Note: Sacre, Candace	Met five times in 2022?

7:10:29 PM	Chairman Chandler - witness Bevington
	Note: Sacre, Candace Not again until Aug 31 2022?
7:10:45 PM	Chairman Chandler - witness Bevington
	Note: Sacre, Candace Fast and furious those three months?
7:10:55 PM	Chairman Chandler - witness Bevington
	Note: Sacre, Candace Have plan when showed up on Aug 31 2022?
7:12:11 PM	Chairman Chandler - witness Bevington
	Note: Sacre, Candace Leaving any money on table?
7:12:33 PM	Chairman Chandler - witness Bevington
	Note: Sacre, Candace Not a single additional dollar back?
7:13:02 PM	Chairman Chandler - witness Bevington
	Note: Sacre, Candace If could counsel make sure has page 128 through 170, slide starts
	off DSM Evaluation Process, page 9, Scoring Process?
7:13:51 PM	Chairman Chandler - witness Bevington
	Note: Sacre, Candace Who developed Scoring Rubric?
7:14:04 PM	Chairman Chandler - witness Bevington
	Note: Sacre, Candace What is Objective Priority?
7:15:05 PM	Chairman Chandler - witness Bevington
	Note: Sacre, Candace When objective is uses criteria/priority, goal not that antonym
	subjective?
7:15:39 PM	Chairman Chandler - witness Bevington
	Note: Sacre, Candace Next page subjective?
7:15:44 PM	Chairman Chandler - witness Bevington
	Note: Sacre, Candace Ranked those?
7:15:55 PM	Chairman Chandler - witness Bevington
	Note: Sacre, Candace Evidence offers demand reduction during winter peak periods?
7:16:21 PM	Chairman Chandler - witness Bevington
	Note: Sacre, Candace What time frame provided Aug Jul 2022 before that?
7:17:03 PM	Chairman Chandler - witness Bevington
	Note: Sacre, Candace Sounds like seeking solve a winter problem?
7:17:19 PM	Chairman Chandler - witness Bevington
	Note: Sacre, Candace Direction from who?
7:17:25 PM	Chairman Chandler - witness Bevington
	Note: Sacre, Candace Wilson or Sinclair group?
7:17:32 PM	Chairman Chandler - witness Bevington
	Note: Sacre, Candace Evidence of, had not been implemented any place else evidence of
	cost effectiveness?
7:18:04 PM	Chairman Chandler - witness Bevington
	Note: Sacre, Candace Perspective of company or individual participating?
7:18:29 PM	Chairman Chandler - witness Bevington
	Note: Sacre, Candace How many participated in scoring?
7:18:43 PM	Chairman Chandler - witness Bevington
	Note: Sacre, Candace All understood?
7:18:52 PM	Chairman Chandler - witness Bevington
	Note: Sacre, Candace Started without, what does that mean?
7:19:29 PM	Chairman Chandler - witness Bevington
	Note: Sacre, Candace Scored these, recycling, page 12, actual results or indicative results?
7:19:55 PM	Chairman Chandler - witness Bevington
	Note: Sacre, Candace Outcomes, appliance recycling?
7:20:06 PM	Chairman Chandler - witness Bevington
	Note: Sacre, Candace Pay them take old one away?
7:20:16 PM	Chairman Chandler - witness Bevington
	Note: Sacre, Candace Not keep and use old appliance?

7:20:29 PM	Chairman Chandler - witness Bevington
7.20.47 DM	Note: Sacre, Candace Manage EV charging for school buses?
7:20:47 PM	Chairman Chandler - witness Bevington Note: Sacre, Candace Aware companies implementation EV fleets?
7:21:12 PM	Chairman Chandler - witness Bevington
	Note: Sacre, Candace Have discussions with people involved?
7:21:56 PM	Chairman Chandler - witness Bevington
	Note: Sacre, Candace Not know school interested or city bus links?
7:22:14 PM	Chairman Chandler - witness Bevington
	Note: Sacre, Candace Effectively missed the bus next seven years?
7:22:57 PM	Chairman Chandler - witness Bevington
	Note: Sacre, Candace Seem like low-hanging fruit, made that decision?
7:23:21 PM	Chairman Chandler - witness Bevington
	Note: Sacre, Candace Business?
7:23:26 PM	Chairman Chandler - witness Bevington
	Note: Sacre, Candace Battery, heard responses?
7:23:48 PM	Chairman Chandler - witness Bevington
	Note: Sacre, Candace Net benefit more difficult programs?
7:24:13 PM	Chairman Chandler - witness Bevington
-	Note: Sacre, Candace Initial barrier when looking at as opposed to best payoff at end?
7:25:07 PM	Chairman Chandler - witness Bevington
	Note: Sacre, Candace Of four high priority items evidence worked somewhere else?
7:25:45 PM	Chairman Chandler - witness Bevington
	Note: Sacre, Candace Any low scored programs moved on to cost-effectiveness plans?
7:27:04 PM	Chairman Chandler - witness Bevington
, 12, 10 1 1 1	Note: Sacre, Candace Red, none of them?
7:27:15 PM	Chairman Chandler - witness Bevington
/.2/.13 111	Note: Sacre, Candace Any programs not tell group that did not move on?
7:27:29 PM	Chairman Chandler - witness Bevington
7.27.23111	Note: Sacre, Candace Not tell you any of nonbolded programs?
7:27:48 PM	Chairman Chandler - witness Bevington
7.27.40114	Note: Sacre, Candace Heard of EPRG?
7:28:01 PM	Chairman Chandler - witness Bevington
7.20.01 FM	Note: Sacre, Candace Fleet vehicles?
7:28:08 PM	Chairman Chandler - witness Bevington
7.20.00 FM	Note: Sacre, Candace EV2Scale 2030, looking at trying to let you all know people trying to
	convert fleets from internal combustion to electric vehicles, not mean not about to be?
7:29:13 PM	Chairman Chandler - witness Bevington
	Note: Sacre, Candace Had discussions with customer fleet decarbonization?
7:29:43 PM	Chairman Chandler - witness Bevington
	Note: Sacre, Candace Newtown Pike?
7:29:51 PM	Chairman Chandler - witness Bevington
	Note: Sacre, Candace Being behind the curve?
7:30:35 PM	Chairman Chandler - witness Bevington
	Note: Sacre, Candace Switch to electric, load increase 10-15 MW, another say 10s,15s, three fleets across state, what put into place get ahead of curve?
7:32:24 PM	Chairman Chandler - witness Bevington
	Note: Sacre, Candace What have in place now mitigating system impact those type of demands?
7:32:41 PM	Chairman Chandler - witness Bevington
	Note: Sacre, Candace Not looking at managed charging, rate design not harm resource adequacy?

PM	Chairman Chandler - witness Bevin	ngton
	Note: Sacre, Candace	Useful time of day primary customer?
PM	Chairman Chandler - witness Bevin	ngton
	Note: Sacre, Candace	Remember Nat'l Govs Assn customer expectations how want to be
		served, how meet customers?
PM	Chairman Chandler - witness Bevin	ngton
	Note: Sacre, Candace	We met there, Office of Energy Policy, lot of green tariffs filed at
		Commission, in addition special contracts always in Kentucky?
PM	Chairman Chandler - witness Bevin	-
	Note: Sacre, Candace	Expectation customers effectively seek unique offerings, their initiate
		come to you, or potential customers want offerings on file in a tariff, know going forward, special contracts hindrance?
' DM	Chairman Chandler	Know going forward, special contracts finite ance:
F PI		Short recess until 7:50.
DM	-	Short recess until 7.50.
ГП		Back on record.
DM	-	Back off record.
- FII		Redirect?
DM	-	
FII		Redirect Examination. JI 6, 7, and 8?
DM		
PM		-
	Note. Sacre, Candace	Page 16 and 17, Direct, address communications from advisory group in direct testimony?
DM	Atty Wimberly KU/LG&F - witness	
1 1.1		Reference companies?
PM	-	
111		Responses included in letters introduced?
PM	-	•
		Filing premature?
PM	-	
		Final letter Dec 13 2022 two days before filing application?
PM	-	, – , ,
•••		Rubric process?
PM		•
		Certain program not score highly still advanced based on interest?
' PM		
		Asked questions about managed EV charging buses, scored in red,
		specific interest, considered advancing?
PM	Atty Wimberly KU/LG&E - witness	• •
	• • •	Not just buses?
PM	-	-
		Solicit input at stakeholder meetings?
PM	-	
	• • •	Development process, stakeholders opportunity participate?
PM	-	
		Public comments ACM, remember that?
PM	-	
		Refer to comments JI-9, read second paragraph?
PM	-	
		Ms. Wimberly?
PM	-	/
		Lana Isaacson.
	PM PM	Note: Sacre, CandacePMChairman Chandler - witness Bevi Note: Sacre, CandacePMChairman Chandler - witness Bevi Note: Sacre, CandacePMChairman Chandler - witness Bevi Note: Sacre, CandacePMChairman Chandler Note: Sacre, CandacePMSession PausedPMSession ResumedPMChairman Chandler Note: Sacre, CandacePMSession ResumedPMChairman Chandler Note: Sacre, CandacePMChairman Chandler Note: Sacre, CandacePMChairman Chandler Note: Sacre, CandacePMAtty Wimberly KU/LG&E - witness Note: Sacre

7:58:08 PM	Chairman Chandler	
	Note: Sacre, Candace	Witness is sworn.
7:58:15 PM	Chairman Chandler - witness Isaac	cson
	Note: Sacre, Candace	Examination. Name and address?
7:58:26 PM	Atty Wimberly KU/LG&E - witness	Isaacson
	Note: Sacre, Candace	Direct Examination. Employer and job title?
7:58:36 PM	Atty Wimberly KU/LG&E - witness	Isaacson
		Cause to be prepared and filed direct as well as rebuttal?
7:58:50 PM	Atty Wimberly KU/LG&E - witness	
		Also sponsor of certain data responses?
7:58:56 PM	Atty Wimberly KU/LG&E - witness	Isaacson
		Corrections or updates?
7:59:02 PM	Atty Wimberly KU/LG&E - witness	•
		Adopt as testimony today?
7:59:10 PM	Chairman Chandler	· , , ,
	Note: Sacre, Candace	Mr. Cook?
7:59:15 PM	Asst Atty General Cook - witness I	
	-	Cross Examination. Cadmus report specific finding, low hanging
		fruit disappearing for DSM and energy efficiency programs, your
		recollection?
8:00:04 PM	Asst Atty General Cook - witness I	saacson
	Note: Sacre, Candace	In final Cadmus report?
8:00:14 PM	Asst Atty General Cook - witness I	saacson
	Note: Sacre, Candace	2022 memo?
8:00:18 PM	Asst Atty General Cook - witness I	saacson
	Note: Sacre, Candace	In the record?
8:00:24 PM	Asst Atty General Cook - witness I	saacson
	Note: Sacre, Candace	Attached to your testimony?
8:00:41 PM	Asst Atty General Cook - witness I	saacson
	Note: Sacre, Candace	Agree with that?
8:01:11 PM	Chairman Chandler	
	Note: Sacre, Candace	Questions?
8:01:19 PM	Chairman Chandler	
	Note: Sacre, Candace	Mr. Fitzgerald?
8:01:28 PM	Atty Fitzgerald Joint Intervenors -	witness Isaacson
	Note: Sacre, Candace	Cross Examination. Bottom first page direct, line 22 and 24, have
		direct in front of you?
8:01:48 PM	Atty Fitzgerald Joint Intervenors -	
	Note: Sacre, Candace	Mentioned assisted preparing responses requests for information
		and reports Kentucky PSC and Virginia State Corporation
		Commission rate cases and IRPs?
8:02:04 PM	Atty Fitzgerald Joint Intervenors -	
	-	Describe what sort of cases were involved in Virginia?
8:02:09 PM	Atty Fitzgerald Joint Intervenors -	
	-	What cases involved in in Virginia?
8:02:27 PM	Atty Fitzgerald Joint Intervenors -	
	-	Statute regulated adopt DSM program?
8:03:02 PM	Atty Fitzgerald Joint Intervenors -	
0.00.07.01	-	Set target?
8:03:07 PM	Atty Fitzgerald Joint Intervenors -	
0.00.07 014		Lines 17 and 18, proposed DSM/EE allow programs reach potential?
8:03:27 PM	Atty Fitzgerald Joint Intervenors -	
	Note: Sacre, Candace	Source of estimation reached potential?

8:04:08 PM	Atty Fitzgerald Joint Intervenors - witness Isaacson
	Note: Sacre, Candace Cabinet study, DSM study?
8:04:17 PM	Atty Fitzgerald Joint Intervenors - witness Isaacson
0-04-46 DM	Note: Sacre, Candace Received by you all, Nov 2022?
8:04:46 PM	Atty Fitzgerald Joint Intervenors - witness Isaacson Note: Sacre, Candace Five-year update?
8:05:00 PM	
0.05.00 PM	Atty Fitzgerald Joint Intervenors - witness Isaacson Note: Sacre, Candace Rebuttal responded to Intervenor witness Grevatt?
8:05:05 PM	Atty Fitzgerald Joint Intervenors - witness Isaacson
	Note: Sacre, Candace Not appropriate compare savings potential or effectiveness in service territory what other states achieving?
0.0F.22 DM	
8:05:32 PM	Atty Fitzgerald Joint Intervenors - witness Isaacson Note: Sacre, Candace Also participate with Bevington and DSM Advisory Group process?
8:05:41 PM	Atty Fitzgerald Joint Intervenors - witness Isaacson
0.05.41114	Note: Sacre, Candace Winnowing 39 measures down to 12?
8:05:55 PM	Atty Fitzgerald Joint Intervenors - witness Isaacson
0100100111	Note: Sacre, Candace Discuss with other managers of programs in other states?
8:06:06 PM	Atty Fitzgerald Joint Intervenors - witness Isaacson
	Note: Sacre, Candace Produce reports?
8:06:18 PM	Atty Fitzgerald Joint Intervenors - witness Isaacson
0.00110111	Note: Sacre, Candace Occasion to talk to Rhode Island Energy?
8:06:43 PM	Atty Fitzgerald Joint Intervenors - witness Isaacson
0.00.15114	Note: Sacre, Candace Know what RI Electric proposed?
8:07:07 PM	Atty Fitzgerald Joint Intervenors - witness Isaacson
	Note: Sacre, Candace Population served exceed?
8:07:17 PM	Atty Fitzgerald Joint Intervenors - witness Isaacson
	Note: Sacre, Candace Net savings projected about a quarter of one percent?
8:07:35 PM	Atty Fitzgerald Joint Intervenors - witness Isaacson
	Note: Sacre, Candace Gross to net?
8:08:09 PM	Atty Fitzgerald Joint Intervenors - witness Isaacson
	Note: Sacre, Candace Have a target trying to achieve?
8:08:57 PM	Atty Fitzgerald Joint Intervenors - witness Isaacson
	Note: Sacre, Candace Determination not include societal cost test?
8:09:10 PM	Atty Fitzgerald Joint Intervenors - witness Isaacson
0.00.00.004	Note: Sacre, Candace Run screen?
8:09:20 PM	Atty Fitzgerald Joint Intervenors - witness Isaacson
	Note: Sacre, CandaceRegarding qualified resource solutions, 200 to 300 percent in terms of eligibility?
8:09:48 PM	Atty Fitzgerald Joint Intervenors - witness Isaacson
	Note: Sacre, Candace Expand amount of money?
8:10:20 PM	Atty Fitzgerald Joint Intervenors - witness Isaacson
	Note: Sacre, Candace Know what percentage eligible population served?
8:10:32 PM	Atty Fitzgerald Joint Intervenors - witness Isaacson
	Note: Sacre, Candace Waiting list?
8:10:39 PM	Atty Fitzgerald Joint Intervenors - witness Isaacson
0 40 46 DM	Note: Sacre, Candace 4,000?
8:10:46 PM	Atty Fitzgerald Joint Intervenors - witness Isaacson
	Note: Sacre, Candace Know number of household 4,000 ratepayers need that classification?
8:11:13 PM	Atty Fitzgerald Joint Intervenors - witness Isaacson
	Note: Sacre, Candace Adding by a third number of incomes eligible, how decided what adequate budget?
8:12:12 PM	Atty Fitzgerald Joint Intervenors - witness Isaacson
	Note: Sacre, Candace What be adequate funding level?

8:12:23 PM	Atty Fitzgerald Joint Intervenors - witness Isaacson Note: Sacre, Candace Any study say reach X much more?
8:13:40 PM	Atty Fitzgerald Joint Intervenors - witness Isaacson
0.13.40 PM	Note: Sacre, Candace How many additional households able to serve?
8:13:52 PM	Atty Fitzgerald Joint Intervenors - witness Isaacson
0.13.32114	Note: Sacre, Candace Expecting 590 additional?
8:14:04 PM	Atty Fitzgerald Joint Intervenors - witness Isaacson
0.14.04 PM	Note: Sacre, Candace Basis for that number?
8:14:25 PM	Atty Fitzgerald Joint Intervenors - witness Isaacson
0.14.25114	Note: Sacre, Candace Agree access to capital and upfront costs most significant barrier for upgrades average homeowner?
8:15:31 PM	Atty Fitzgerald Joint Intervenors - witness Isaacson
	Note: Sacre, Candace What perceive as greatest barriers to energy efficient upgrade to homes?
8:16:18 PM	Atty Fitzgerald Joint Intervenors - witness Isaacson
	Note: Sacre, Candace As part of DSM/EE offerings, proposed program energy efficiency for houses for accessible or affordable?
8:16:51 PM	Atty Fitzgerald Joint Intervenors - witness Isaacson
	Note: Sacre, Candace Discard less efficient refrigerators, cost upgrading AC, help defray upfront costs?
8:17:43 PM	Atty Fitzgerald Joint Intervenors - witness Isaacson
	Note: Sacre, Candace Rebates available from LG&E or from federal or state programs?
8:18:00 PM	Atty Fitzgerald Joint Intervenors - witness Isaacson
	Note: Sacre, Candace Rebate to purchases buy or install?
8:18:12 PM	Atty Fitzgerald Joint Intervenors - witness Isaacson
	Note: Sacre, Candace How much and what does it cover?
8:18:31 PM	Atty Fitzgerald Joint Intervenors - witness Isaacson
	Note: Sacre, Candace Rebates presume sufficient capital purchase?
8:18:49 PM	Atty Fitzgerald Joint Intervenors - witness Isaacson
	Note: Sacre, Candace Familiar PAYS Program?
8:19:15 PM	Atty Fitzgerald Joint Intervenors - witness Isaacson
	Note: Sacre, Candace Look to other states adopt PAYS programs?
8:19:27 PM	Atty Fitzgerald Joint Intervenors - witness Isaacson
	Note: Sacre, Candace Look at Ameren, Missouri, programs?
8:19:42 PM	Atty Fitzgerald Joint Intervenors - witness Isaacson
	Note: Sacre, Candace Share screen, look at this?
8:20:22 PM	Atty Fitzgerald Joint Intervenors - witness Isaacson
	Note: Sacre, Candace Describe analysis in rebuttal on first page as fulsome analysis,
0.21.45 DM	components of fulsome analysis?
8:21:45 PM	Atty Fitzgerald Joint Intervenors - witness Isaacson
0.22.00 DM	Note: Sacre, Candace Undertaken by your folks or Cadmus?
8:22:08 PM	Atty Fitzgerald Joint Intervenors - witness Isaacson
אם בריביס	Note: Sacre, Candace Look at actual programs?
8:22:22 PM	Atty Fitzgerald Joint Intervenors - witness Isaacson
8:22:29 PM	Note: Sacre, Candace Updated?
0.22.29 PM	Atty Fitzgerald Joint Intervenors - witness Isaacson Note: Sacre, Candace Pick up programs in place last couple of years?
8:22:53 PM	Atty Fitzgerald Joint Intervenors - witness Isaacson
0.22.33 FM	Note: Sacre, Candace Know whether Cadmus review report GDS Associates did?
8:23:16 PM	Atty Fitzgerald Joint Intervenors - witness Isaacson
0.20.10 111	Note: Sacre, Candace Why LG&E not go forward with PAYS program?
8:24:05 PM	Atty Fitzgerald Joint Intervenors - witness Isaacson
512 1105 111	Note: Sacre, Candace Consult anything like PAYS part of Inflation Reduction Act?
	Hoter backey canadice consult anything inter Arts part of initiation reduction Act:

8:24:49 PM	Atty Fitzgerald Joint Intervenors	- witness Isaacson
	Note: Sacre, Candace	Requested applications?
8:25:00 PM	Atty Fitzgerald Joint Intervenors	- witness Isaacson
	Note: Sacre, Candace	Time frame not provide for on-bill way finance upfront of EE measures for ratepayers?
8:25:31 PM	Atty Fitzgerald Joint Intervenors	- witness Isaacson
	Note: Sacre, Candace	No written documentation state asked stand down?
8:25:52 PM	Atty Fitzgerald Joint Intervenors	- witness Isaacson
	Note: Sacre, Candace	Seems to be less than analysis central to financing EE?
8:26:19 PM	Atty Fitzgerald Joint Intervenors	- witness Isaacson
	Note: Sacre, Candace	Looked at MSD way finance customers hook up to sewers?
8:26:39 PM	Atty Fitzgerald Joint Intervenors	- witness Isaacson
	Note: Sacre, Candace	Bill pay, allow finance hookups?
8:27:18 PM	Atty Fitzgerald Joint Intervenors	- witness Isaacson
	Note: Sacre, Candace	EE potential study cabinets did, familiar with presentation occurs during 2022 advisory group meetings, Sept 19 2022 meeting?
8:27:46 PM	Atty Fitzgerald Joint Intervenors	- witness Isaacson
	Note: Sacre, Candace	What drove selection of potential programs?
8:28:39 PM	Chairman Chandler	
	Note: Sacre, Candace	Ms. Grundmann?
8:28:44 PM	Atty Grundmann Walmart - witn	ess Isaacson
	Note: Sacre, Candace	Cross Examination. Recall Fitzgerald questions whether targeting percentage savings compared to load?
8:28:56 PM	Atty Grundmann Walmart - witn	ess Isaacson
	Note: Sacre, Candace	Indicated not aware of any metric?
8:29:04 PM	Atty Grundmann Walmart - witn	ess Isaacson
	Note: Sacre, Candace	Agree entire segment exempt from EE/DSM?
8:29:16 PM	Atty Grundmann Walmart - witn	ess Isaacson
	Note: Sacre, Candace	Agree metric not include load of customers exempt from programs?
8:29:49 PM	Chairman Chandler	
	Note: Sacre, Candace	Ms. Vinsel?
8:29:58 PM	Gen Counsel Vinsel PSC - witnes	ss Isaacson
	Note: Sacre, Candace	Cross Examination. Response, Staff Second, Item 30, companies not calculate, post-hearing calculate achievable potentials programs, not able explain why?
8:32:08 PM	Chairman Chandler	
	Note: Sacre, Candace	Ms. Wimberly?
8:32:16 PM	Atty Wimberly KU/LG&E - witnes	
	Note: Sacre, Candace	Redirect Examination. Recall Bevington certain programs not cost effective?
8:32:46 PM	Atty Wimberly KU/LG&E - witnes	ss Isaacson
	Note: Sacre, Candace	Home energy assistance generally available to income qualifying customers?
8:33:32 PM	Chairman Chandler	
	Note: Sacre, Candace	Recess until 8:40.
8:34:11 PM	Session Paused	
8:41:40 PM	Session Resumed	
8:42:07 PM	Chairman Chandler	
	Note: Sacre, Candace	Back on the record.
8:42:13 PM	Chairman Chandler	
	Note: Sacre, Candace	Scheduling? (Click on link for further comments.
8:43:58 PM	Chairman Chandler	
	Note: Sacre, Candace	Next witness?

8:44:00 PM	Atty Ingram KU/LG&E	
	Note: Sacre, Candace	Robert Conroy.
8:44:10 PM	Chairman Chandler	
	Note: Sacre, Candace	Witness is sworn.
8:44:17 PM	Atty Ingram KU/LG&E - witness Co	onroy
	Note: Sacre, Candace	Examination. Name and business address?
8:44:36 PM	Atty Ingram KU/LG&E - witness Co	
	Note: Sacre, Candace	Cross Examination. Employer and job title?
8:44:53 PM	Atty Ingram KU/LG&E - witness Co	
	Note: Sacre, Candace	File both direct and rebuttal?
8:45:00 PM	Atty Ingram KU/LG&E - witness Co	
	Note: Sacre, Candace	Also sponsoring witness on responses?
8:45:13 PM	Atty Ingram KU/LG&E - witness Co	
0.15.15 111	Note: Sacre, Candace	Adopt as testimony today?
8:45:17 PM	Atty Ingram KU/LG&E - witness Co	
0.43.17 114	Note: Sacre, Candace	Corrections?
8:45:23 PM	Chairman Chandler	Conections:
0.43.23 FM		Mr. Malana?
0.45.22 DM	Note: Sacre, Candace	Mr. Malone?
8:45:32 PM	Atty Malone KCA - witness Conroy	
	Note: Sacre, Candace	Cross Examination. Why think legislature passed SB 4?
8:45:57 PM	Atty Malone KCA - witness Conroy	
	Note: Sacre, Candace	Page 10, rebuttal, standard met for retire fossil fuel, not have view
0.47.10 DM		on why passed SB 4?
8:47:10 PM	Atty Ingram KU/LG&E	Objection (Click on link for further comments)
	Note: Sacre, Candace	Objection. (Click on link for further comments.)
8:47:45 PM	Atty Malone KCA - witness Conroy	
0.47.52 DM	Note: Sacre, Candace	Companies supportive of SB 4?
8:47:53 PM	Atty Malone KCA - witness Conroy	
	Note: Sacre, Candace	Why not?
8:48:05 PM	Atty Malone KCA - witness Conroy	
	Note: Sacre, Candace	Language about no need for residential rate analysis?
8:49:52 PM	Atty Malone KCA - witness Conroy	
	Note: Sacre, Candace	Taken position not explicit language, is that position?
8:50:48 PM	Atty Malone KCA - witness Conroy	
	Note: Sacre, Candace	Agree two cases merged here?
8:51:04 PM	Atty Malone KCA - witness Conroy	
	Note: Sacre, Candace	With SB 4 added involvements?
8:51:18 PM	Atty Malone KCA - witness Conroy	
	Note: Sacre, Candace	LOLE not anywhere in SB 4?
8:51:28 PM	Atty Malone KCA - witness Conroy	
	Note: Sacre, Candace	Way referring to?
8:51:40 PM	Atty Malone KCA - witness Conroy	,
	Note: Sacre, Candace	How many legislators know what LOLE is?
8:52:11 PM	Chairman Chandler	
	Note: Sacre, Candace	Mr. Fitzgerald?
8:52:30 PM	Atty Fitzgerald Joint Intervenors -	witness Conroy
	Note: Sacre, Candace	Cross Examination. In rebuttal, mention company not have one
		percent cap?
8:53:25 PM	Atty Fitzgerald Joint Intervenors -	witness Conroy
	Note: Sacre, Candace	Not close to one percent level, how close?
8:53:33 PM	Atty Fitzgerald Joint Intervenors -	witness Conroy
	Note: Sacre, Candace	Approach combining two companies or each one?
8:53:55 PM	Atty Fitzgerald Joint Intervenors -	witness Conroy
	Note: Sacre, Candace	Each one have single hour peak load?

8:54:06 PM	Atty Fitzgerald Joint Intervenors	- witness Conroy
	Note: Sacre, Candace	Statute relieves obligation once reach one percent but not preclude offering above one percent?
8:54:31 PM	Atty Fitzgerald Joint Intervenors	- witness Conroy
	Note: Sacre, Candace	Help PPL expand greenhouse gas goals?
8:54:56 PM	Atty Fitzgerald Joint Intervenors	- witness Conroy
	Note: Sacre, Candace	Not see that as lowering greenhouse gas emissions system wide?
8:55:19 PM	Atty Fitzgerald Joint Intervenors	- witness Conroy
	Note: Sacre, Candace	Depreciation, pages 4 and 5, rebuttal, noted companies in last base rate cases proposed align MC 1 MC 2 and Brown 2?
8:56:09 PM	Atty Fitzgerald Joint Intervenors	- witness Conroy
	Note: Sacre, Candace	Depreciation not adjusted?
8:56:27 PM	Atty Fitzgerald Joint Intervenors	- witness Conroy
	Note: Sacre, Candace	Agree generally objective depreciation allocate cost of asset over service life?
8:57:00 PM	Atty Fitzgerald Joint Intervenors	- witness Conroy
	Note: Sacre, Candace	Head to head comparison retiring continuing using fossil fuel capacity not fully accounted and pushing out ahead mask true cost of asset?
8:57:42 PM	Atty Fitzgerald Joint Intervenors	- witness Conroy
	Note: Sacre, Candace	Capturing that?
8:57:47 PM	Atty Fitzgerald Joint Intervenors	
	Note: Sacre, Candace	Even though pushed out to life of asset?
8:58:08 PM	Atty Fitzgerald Joint Intervenors	
	Note: Sacre, Candace	Why created recovery through fuel adjustment clause?
8:58:37 PM	Atty Fitzgerald Joint Intervenors	
	Note: Sacre, Candace	Fuel costs?
8:58:42 PM	Atty Fitzgerald Joint Intervenors	- witness Conroy
	Note: Sacre, Candace	Saw a lot of volatility in terms of gas cost?
8:59:08 PM	Atty Fitzgerald Joint Intervenors	- witness Conroy
	Note: Sacre, Candace	Witness Kollen suggested cost for solar PPAs recovered through rider, familiar?
8:59:27 PM	Atty Fitzgerald Joint Intervenors	- witness Conroy
	Note: Sacre, Candace	Recover through base rate case?
9:00:02 PM	Atty Fitzgerald Joint Intervenors	- witness Conroy
	Note: Sacre, Candace	Renewable energy credits?
9:00:13 PM	Atty Fitzgerald Joint Intervenors	- witness Conroy
	Note: Sacre, Candace	Under PPAs recipient of REQS?
9:00:34 PM	Chairman Chandler	
	Note: Sacre, Candace	Mr. Kurtz?
9:00:43 PM	Atty Kurtz KIUC - witness Conroy	
	Note: Sacre, Candace	Cross Examination. Four solar PPAs at issue?
9:00:54 PM	Atty Kurtz KIUC - witness Conroy	
	Note: Sacre, Candace	637 MW total?
9:01:02 PM	Atty Kurtz KIUC - witness Conroy	
	Note: Sacre, Candace	Purchase price could exceed billion dollars?
9:01:24 PM	Atty Kurtz KIUC - witness Conroy	•
	Note: Sacre, Candace	Earns no profit?
9:01:29 PM	Atty Kurtz KIUC - witness Conroy	•
	Note: Sacre, Candace	Not know happen?
9:01:37 PM	Atty Kurtz KIUC - witness Conroy	
	Note: Sacre, Candace	Not know when?
9:01:42 PM	Atty Kurtz KIUC - witness Conroy	
	Note: Sacre, Candace	Not know price?

9:02:07 PM	Atty Kurtz KIUC - witness Conroy	
	Note: Sacre, Candace	Requested fuel adjustment recovery?
9:02:40 PM	Atty Kurtz KIUC - witness Conroy	
	Note: Sacre, Candace	Includes no preapproval process for PPAs?
9:02:51 PM	Atty Kurtz KIUC - witness Conroy	
	Note: Sacre, Candace	Six months in two years?
9:02:59 PM	Atty Kurtz KIUC - witness Conroy	
	Note: Sacre, Candace	Purchase powers costs could be disallowed?
9:03:22 PM	Atty Kurtz KIUC - witness Conroy	
	Note: Sacre, Candace	Risk to company on purchase and no reward?
9:03:46 PM	Atty Kurtz KIUC - witness Conroy	
	Note: Sacre, Candace	Company own solar 220 MW?
9:03:58 PM	Atty Kurtz KIUC - witness Conroy	
	Note: Sacre, Candace	Fixed cost?
9:04:08 PM	Atty Kurtz KIUC - witness Conroy	
	Note: Sacre, Candace	No variable cost?
9:04:28 PM	Atty Kurtz KIUC - witness Conroy	
	Note: Sacre, Candace	PPA recovery of fixed costs of solar facility on MWh?
9:04:55 PM	Atty Kurtz KIUC - witness Conroy	
	Note: Sacre, Candace	Addressed proposal, reading, (click on link for further comments),
		why important for Commission have input before prudency review?
9:05:56 PM	Atty Kurtz KIUC - witness Conroy	
	Note: Sacre, Candace	Solar PPA rider also allow for cost allocation rate design reflects
		realities of PPAs fixed cost resource?
9:06:32 PM	Atty Kurtz KIUC - witness Conroy	
0.00 47 514	Note: Sacre, Candace	More like residential rates?
9:06:47 PM	Atty Kurtz KIUC - witness Conroy	
0 07 00 DM	Note: Sacre, Candace	With new solar PPA rider net REQs customers get benefit?
9:07:20 PM	Atty Kurtz KIUC - witness Conroy	
	Note: Sacre, Candace	If solar PPA rider approved and reduced risk, be more incentivized do more PPAs?
9:08:00 PM	Atty Kurtz KIUC - witness Conroy	do more PPAS?
9:00:00 PM		If have more risk, loss likely de?
9:08:22 PM	Note: Sacre, Candace Atty Kurtz KIUC - witness Conroy	If have more risk, less likely do?
9.00.22 FM	Note: Sacre, Candace	Not opposed to solar PPA rider?
9:08:38 PM	Chairman Chandler	
5.00.50114	Note: Sacre, Candace	Mr. Bellamy?
9:08:44 PM	Asst Gen Counsel Bellamy PSC - v	
5.00.11111	Note: Sacre, Candace	Cross Examination. Three parts establishing rates in rate case?
9:09:32 PM	Asst Gen Counsel Bellamy PSC - v	
5105152111	Note: Sacre, Candace	Revenue requirement, if ten percent increase revenue requirement
		for base rates, reflected on average as ten percent increase all
		customers?
9:10:24 PM	Asst Gen Counsel Bellamy PSC - v	vitness Conroy
	Note: Sacre, Candace	Depending on cost allocation and what was before some customers
		not see change, took all customers together, some get nine, some
		eleven, all customers get ten percent increase?
9:11:24 PM	Asst Gen Counsel Bellamy PSC - v	vitness Conroy
	Note: Sacre, Candace	Assuming perfect ratemaking?
9:11:31 PM	Chairman Chandler	
	Note: Sacre, Candace	Vice Chair?
9:11:33 PM	Chairman Chandler	
	Note: Sacre, Candace	Commissioner?

9:11:37 PM	Chairman Chandler - witness Conn	оу
	Note: Sacre, Candace	Examination. Hear questions asking Bevington?
9:11:49 PM	Chairman Chandler - witness Conr	оу
	1	In room?
9:12:01 PM	Chairman Chandler - witness Conr	оу
	Note: Sacre, Candace	2020 rate cases, need to move on DSM, remember?
9:12:28 PM	Chairman Chandler - witness Conr	оу
	Note: Sacre, Candace	Recognize references in Aug 2021?
9:12:56 PM	Chairman Chandler - witness Conr	оу
	Note: Sacre, Candace	Supplemental rebuttal testimony in that case, remember?
9:13:27 PM	Chairman Chandler - witness Conr	оу
	Note: Sacre, Candace	Reading, page 11, supplemental rebuttal, (click on link for further comments), answer, reading, (click on link for further comments), sound familiar?
9:14:13 PM	Chairman Chandler - witness Conr	ОУ
	Note: Sacre, Candace	Surprised heard Bevington testimony avoided capacity something
	,	more than zero?
9:15:11 PM	Chairman Chandler - witness Conr	оу
	Note: Sacre, Candace	Said knew need for generation in 2020, need in 2021 be in 2034?
9:15:39 PM	Chairman Chandler - witness Conr	оу
	Note: Sacre, Candace	Let me get this right, on screen, see that, page 11?
9:16:24 PM	Chairman Chandler - witness Conn	оу
	Note: Sacre, Candace	See this is Supplement Rebuttal Testimony of Robert Conroy, see that?
9:17:24 PM	Chairman Chandler - witness Conr	оу
	Note: Sacre, Candace	Let me ask big picture, see part about 2034, see that?
9:17:49 PM	Chairman Chandler - witness Conr	оу
	Note: Sacre, Candace	In 2020, knew only three years into capacity value north of zero dollars, after June 30 Order still claiming capacity value zero, year later asking for \$2 billion?
9:18:52 PM	Chairman Chandler - witness Conr	ОУ
	Note: Sacre, Candace	Asking today?
9:18:59 PM	Chairman Chandler - witness Conr	DY
	Note: Sacre, Candace	Asking DSM suite 2024?
9:19:17 PM	Chairman Chandler - witness Conr	
		ОУ
9:20:00 PM	Note: Sacre, Candace	oy Know in Aug 2021 thinking about new DSM suite?
9:20:00 PM		Know in Aug 2021 thinking about new DSM suite?
9:20:00 PM	Note: Sacre, Candace	Know in Aug 2021 thinking about new DSM suite?
9:20:00 PM 9:20:18 PM	Note: Sacre, Candace Chairman Chandler - witness Conr	Know in Aug 2021 thinking about new DSM suite? oy Feel like yoyo, 2017 case no need for 30 years?
	Note: Sacre, Candace Chairman Chandler - witness Conr Note: Sacre, Candace	Know in Aug 2021 thinking about new DSM suite? oy Feel like yoyo, 2017 case no need for 30 years?
	Note: Sacre, Candace Chairman Chandler - witness Conr Note: Sacre, Candace Chairman Chandler - witness Conr	Know in Aug 2021 thinking about new DSM suite? by Feel like yoyo, 2017 case no need for 30 years? by 2020 testimony avoided capacity cost zero, Bellar moved up a number of generators?
9:20:18 PM	Note: Sacre, Candace Chairman Chandler - witness Conr Note: Sacre, Candace Chairman Chandler - witness Conr Note: Sacre, Candace	Know in Aug 2021 thinking about new DSM suite? by Feel like yoyo, 2017 case no need for 30 years? by 2020 testimony avoided capacity cost zero, Bellar moved up a number of generators?
9:20:18 PM	Note: Sacre, Candace Chairman Chandler - witness Conr Note: Sacre, Candace Chairman Chandler - witness Conr Note: Sacre, Candace Chairman Chandler - witness Conr	Know in Aug 2021 thinking about new DSM suite? y Feel like yoyo, 2017 case no need for 30 years? y 2020 testimony avoided capacity cost zero, Bellar moved up a number of generators? y At same, DSM group planning not zero dollars?
9:20:18 PM 9:20:45 PM	Note: Sacre, Candace Chairman Chandler - witness Conre Note: Sacre, Candace Chairman Chandler - witness Conre Note: Sacre, Candace Chairman Chandler - witness Conre Note: Sacre, Candace	Know in Aug 2021 thinking about new DSM suite? y Feel like yoyo, 2017 case no need for 30 years? y 2020 testimony avoided capacity cost zero, Bellar moved up a number of generators? y At same, DSM group planning not zero dollars?
9:20:18 PM 9:20:45 PM	Note: Sacre, Candace Chairman Chandler - witness Conre Note: Sacre, Candace Chairman Chandler - witness Conre Note: Sacre, Candace Chairman Chandler - witness Conre Note: Sacre, Candace Chairman Chandler - witness Conre	Know in Aug 2021 thinking about new DSM suite?byFeel like yoyo, 2017 case no need for 30 years?by2020 testimony avoided capacity cost zero, Bellar moved up a number of generators?byAt same, DSM group planning not zero dollars?byHow gets conveyed from companies to Commission?
9:20:18 PM 9:20:45 PM 9:21:07 PM	Note: Sacre, Candace Chairman Chandler - witness Conre Note: Sacre, Candace	Know in Aug 2021 thinking about new DSM suite?byFeel like yoyo, 2017 case no need for 30 years?by2020 testimony avoided capacity cost zero, Bellar moved up a number of generators?byAt same, DSM group planning not zero dollars?byHow gets conveyed from companies to Commission?byAgree appears Commission finding out lagging indicator and not leading indicator?
9:20:18 PM 9:20:45 PM 9:21:07 PM	Note: Sacre, Candace Chairman Chandler - witness Conre Note: Sacre, Candace	Know in Aug 2021 thinking about new DSM suite?byFeel like yoyo, 2017 case no need for 30 years?by2020 testimony avoided capacity cost zero, Bellar moved up a number of generators?byAt same, DSM group planning not zero dollars?byHow gets conveyed from companies to Commission?byAgree appears Commission finding out lagging indicator and not leading indicator?by
9:20:18 PM 9:20:45 PM 9:21:07 PM 9:21:53 PM	Note: Sacre, Candace Chairman Chandler - witness Conre Note: Sacre, Candace	Know in Aug 2021 thinking about new DSM suite?oyFeel like yoyo, 2017 case no need for 30 years?oy2020 testimony avoided capacity cost zero, Bellar moved up a number of generators?oyAt same, DSM group planning not zero dollars?oyHow gets conveyed from companies to Commission?oyAgree appears Commission finding out lagging indicator and not leading indicator?oyYear before this, DSM group something more than zero dollars?
9:20:18 PM 9:20:45 PM 9:21:07 PM 9:21:53 PM	Note: Sacre, Candace Chairman Chandler - witness Conre Note: Sacre, Candace	Know in Aug 2021 thinking about new DSM suite?oyFeel like yoyo, 2017 case no need for 30 years?oy2020 testimony avoided capacity cost zero, Bellar moved up a number of generators?oyAt same, DSM group planning not zero dollars?oyHow gets conveyed from companies to Commission?oyAgree appears Commission finding out lagging indicator and not leading indicator?oyYear before this, DSM group something more than zero dollars?

9:23:28 PM	Chairman Chandler - witness C	onroy
	Note: Sacre, Candace	Screen, see on page 7 of 170, at page 6, see talks about in late 2020, reading, (click on link for further comments), indicate avoided cost of capacity increasing in late 2020?
9:24:49 PM	Chairman Chandler - witness C	onroy
	Note: Sacre, Candace	Here moving evolving avoided cost of capacity, next year in July cost of avoided capacity zero dollars?
9:25:37 PM	Chairman Chandler - witness C	onroy
	Note: Sacre, Candace	Your position avoided capacity cost zero dollars until new generation going into operation?
9:26:12 PM	Chairman Chandler - witness C	onroy
	Note: Sacre, Candace	2028 day by which anticipate having facilities in service?
9:26:26 PM	Chairman Chandler - witness C	onroy
	Note: Sacre, Candace	When first NGCC in service?
9:26:43 PM	Chairman Chandler - witness C	onroy
	Note: Sacre, Candace	Capacity need six months after generator goes into service?
9:27:04 PM	Chairman Chandler - witness C	onroy
	Note: Sacre, Candace	When avoided capacity cost not zero dollars?
9:27:27 PM	Chairman Chandler - witness C	onroy
	Note: Sacre, Candace	In charge filing that tells us all these things?
9:27:39 PM	Chairman Chandler - witness C	onroy
	Note: Sacre, Candace	Biannual QF filings?
9:27:52 PM	Chairman Chandler - witness C	onroy
	Note: Sacre, Candace	Avoided capacity costs 2027 or 2028?
9:28:07 PM	Chairman Chandler - witness C	onroy
	Note: Sacre, Candace	When start booking AFUDC related to NGCCs?
9:28:19 PM	Chairman Chandler - witness C	onroy
	Note: Sacre, Candace	Day order issued if tomorrow start booking AFUDC spending money toward operation CCs?
9:28:32 PM	Chairman Chandler - witness C	onroy
	Note: Sacre, Candace	No longer needed NGCCs, avoid daily bookings to AFUDC?
9:29:02 PM	Chairman Chandler	
	Note: Sacre, Candace	Redirect?
9:29:08 PM	Chairman Chandler	
	Note: Sacre, Candace	Procedural discussions. (Click on link for further comments.)
9:29:28 PM	Chairman Chandler	
	Note: Sacre, Candace	Additional witnesses?
9:29:35 PM	Chairman Chandler	
	Note: Sacre, Candace	Request excuse witnesses. (Click on link for further comments.)
9:31:45 PM	Chairman Chandler	
	Note: Sacre, Candace	Witness order. (Click on link for further comments.)
9:32:16 PM	Chairman Chandler	-
	Note: Sacre, Candace	Recess until 8:30 in the morning.
9:32:38 PM	Session Ended	

2022-00402 28Aug2023



Kentucky Utilities Company and Louisville Gas and Electric Company (KU/LG&E)

Name:	Description:
JOINT INTERVENORS HEARING EXHIBIT 1	2021-00393 LG&E/KU RESPONSE TO JOINT INTERVENORS POST-HEARING REQUEST NO. 2
JOINT INTERVENORS HEARING EXHIBIT 2	2021-00393 LG&E/KU RESPONSE TO JOINT INTERVENORS POST-HEARING REQUEST NO. 6
JOINT INTERVENORS HEARING EXHIBIT 3	2021-00393 LG&E/KU JOINT RESPONSE TO PSC REQUEST NO. 4
JOINT INTERVENORS HEARING EXHIBIT 4	2021-00393 LG&E/KU RESPONSE TO JOINT INTERVENORS REQUEST NO. 37(e)
JOINT INTERVENORS HEARING EXHIBIT 5	2021-00393 LG&E/KU RESPONSE TO JOINT INTEREVENORS SUPPLEMENTAL REQUEST 73
JOINT INTERVENORS HEARING EXHIBIT 6	SEPTEMBER 15 2022 LETTER
JOINT INTERVENORS HEARING EXHIBIT 7	NOVEMBER 10 2022 LETTER TO LG&E/KU DSM TEAM MEMBERS REQUESTING DELAY OF DSM FILING
JOINT INTERVENORS HEARING EXHIBIT 8	DECEMBER 13 2022 LETTER TO JOHN BEVINGTON
JOINT INTERVENORS HEARING EXHIBIT 9	AUGUST 17 2023 LETTER TO KENTUCKY PUBLIC SERVICE COMMISSION FROM ASSOCIATION OF COMMUNITY MINISTRIES
SC HEARING EXHIBIT 10	2022 RTO MEMBERSHIP ANALYSIS LG&E KU PPL COMPANIES NOVEMBER 2022
SC HEARING EXHIBIT 11	TESTIMONY OF ASIM HAQUE BEFORE INTERIM JOINT COMMITTEE ON NATURAL RESOURCES AND ENERGY AUGUST 3 2023

Response to Joint Intervenors' Post Hearing Request for Information Dated July 18, 2022

Case No. 2021-00393

Question No. 2

Responding Witness: John Bevington / Stuart A. Wilson

- Q-2. On page 47 of the Companies' response to comments, the Companies note that they "are well aware of these incentives and have traditionally had the most expansive and robust DSM-EE program portfolio in Kentucky."
 - a. As a percentage of annual total sales, how much savings overall and by rate class do the Companies achieve through their offered DSM programs?
 - b. As a percentage of annual total sales, how much savings overall and by rate class do the Companies achieve through their offered EE programs?
 - c. As a percentage of annual total sales, how much savings do the Companies estimate that ratepayers, by class, achieve through their own efforts (i.e., independent from the Companies DSM-EE programs)?
 - d. Please provide the evidence to support the claim that the Companies "have traditionally had the most expansive and robust DSM-EE program portfolio in Kentucky."

a. Based on 2021 actual annual sales and savings calculated based on actually

	LG&E/KU 2021	2021 DSM-EE	
	Annual Sales	Annual Savings	
Sector	(GWh)	(MWh)	%
Residential	10,517	5,077	0.05
Non-Residential Retail	18,912	86,085	0.5
Total Retail	29,429	91,162	0.3

A-2.

b. See the response to part (a).

deployed DSM-EE program measures:

- c. The Companies do not possess the information needed to estimate the impact of energy efficiency savings, specifically, by class. In addition to energy efficiency savings, changes to total sales over time are explained by changes in operations, production levels, and customer behavior. Compared to 2010, annual weather-normalized residential use-per-customer in 2021 was 9% lower in the LG&E service territory and 5.5% lower in the KU service territory. These decreases reflect the impacts of customer-initiated energy efficiency improvements as well as past and current DSM-EE programs.
- d. The statement is based on the total history of the Companies' programs—not just the current program portfolios—evaluated both in terms of numbers of programs and savings (demand and energy) those programs achieve, compared to other electric utilities in Kentucky. In making such comparisons, it is important to note that utilities group and label their programs differently. For example, compare the Companies' current and immediately prior DSM-EE Program Portfolios to those of Duke Energy Kentucky, Kentucky Power, and East Kentucky Power Cooperative, Inc. The Companies' DSM-EE Program Portfolio through 2018 was more expansive than those of other Kentucky utilities, and it is more expansive than, or is largely comparable to, those of other Kentucky utilities currently.

In terms of savings, the Companies' DSM-EE portfolio remains the most successful in Kentucky overall according to data from the U.S. Department of Energy's Energy Information Agency ("EIA"). The following data for calendar year 2020 is the most recent available from EIA on DSM and energy efficiency programs:

	Number of Customers Enrolled		Potential Peak Demand Savings (MW)		
Utility Name	Residential 🦕	Commercial 🖕	Residential 🖕	Commercial 🖕	
East Kentucky Power Coop, Inc	2,073	0	3.3	0.0	
Kentucky Utilities Co	68,455	797	73.4	11.3	
Louisville Gas & Electric Co	82,319	791	88.3	13.0	
Duke Energy Kentucky	12,076	17	12.8	15.4	
Kentucky Power Co	0	0	0.0	0.0	

DSM Programs: Customers Enrolled and Cumulative Demand Savings³

³ Industrial customer data excluded due to EKPC's and Duke Energy Kentucky's inclusion of the Companies' equivalent of their Curtailable Service Riders in their EIA-reported DSM data, which the Companies do not include.

Response to Question No. 2 Page 3 of 3 Bevington / Wilson

Utility Name	Energy Savings (MWh)		Peak Demand Savings (MW)		
	37	Residential 🖕	Commercial	Residential 🖕	Commercial -
East Kentucky Power Coop, Inc		5,595	0	1.9	0.0
Kentucky Utilities Co		1,515	36,592	No. of the Contract of the	7.4
Louisville Gas & Electric Co		3,203	41,347	0.0	7.8
Duke Energy Kentucky		7,149	10,464	1.1	1.6
Kentucky Power Co		144	0	0.0	0.0

EE Programs: Incremental Annual Energy and Demand Savings

Response to Joint Intervenors' Post Hearing Request for Information Dated July 18, 2022

Case No. 2021-00393

Question No. 6

Responding Witness: John Bevington / Stuart A. Wilson

- Q-6. The IRP assumes 6% savings based on DSM and customer energy efficiency measures.
 - a. Please explain the derivation of the 6% figure and provide all spreadsheets with all formulas and links intact used to derive it.
 - b. Is the 6% a constant or by a certain year?
 - c. Is it anticipated to grow or shrink as a percentage over time?
 - d. Does the 6% figure assume any utility-sponsored DSM or EE measures in place, or to be developed and implemented? Please explain in full.
 - e. Does the 6% figure assume only naturally occurring DSM or EE measures in place, or to be developed and implemented? Please explain in full.
 - f. Refer to tables 8-12 and 8-13 in Volume I of the IRP. Please confirm that these tables reflect how "[l]oad changes for the DSM programs are embedded in the load forecast for energy and demand presented throughout" the IRP, as stated on Vol. I page 8-20. If anything but confirmed, please explain your response in full.
 - g. Please provide the spreadsheet(s) with all formulas and links intact showing how the 6% savings were factored into the load forecast.
- A-6.
- a. See Volume I of the IRP beginning on page 5-26 and specifically the paragraph pertaining to Figure 5-12. Historically, the declining trends in residential and commercial use-per-customer reflect the impacts of both utility-sponsored DSM-EE programs and customer-initiated energy efficiency improvements (see the response to Question No. 2). These trends are consistent with electric end-use efficiencies, which have improved historically and are assumed to

continue to improve throughout the IRP planning period. The Companies' residential and commercial forecast models are specified, among other things, as a function of end-use efficiencies and capture the historical relationship between improving end-use efficiencies and the combined impact of DSM-EE programs and customer-initiated energy efficiency improvements. Because this relationship is assumed to remain unchanged over the forecast period, the forecast implicitly assumes the combined impact of DSM-EE programs and customer-initiated energy efficiency improvements grows over the forecast period as end-use efficiencies improve.

To estimate the impact on sales of improving end-use efficiency assumptions over the forecast period, the Companies forecasted residential and small commercial sales with no assumed end-use efficiency improvements (i.e., enduse efficiencies in these forecast models were held constant over the planning period). With this assumption, residential and small commercial sales are 6 percent higher by the end of the IRP planning period.⁵

- b. No. See Figure 5-12 in Volume I at page 5-26. The impact of DSM-EE programs and customer-initiated energy efficiency improvements increases over the forecast period.
- c. See the response to part (b).
- d. Yes. See the responses to part (a) and PSC 1-13.
- e. See the responses to part (a) and PSC 1-13.
- f. These tables summarize the impacts of the Companies' existing DSM-EE programs through 2025. The IRP does not speculate on the specific DSM-EE programs assumed to achieve the energy savings beyond 2025. The Companies' DSM-EE program development process includes advisory group meetings, potentials studies, cost effectiveness evaluation and more, and is more formally performed when a new portfolio of programs is to be presented before the commission.
- g. See the response to part (a).

⁵ See Companies' Response to JI 1-3, especially the attachments within the Load Forecast folder: 6_IRP \ Vol_I_Data \ Efficiency_Scenarios.

Response to Joint Intervenors' Post Hearing Request for Information Dated July 18, 2022

Case No. 2021-00393

Question No. 4

Responding Witness: Charles R. Schram / David S. Sinclair

Q-4. Regarding the Companies' 2021 RFP for power:

- a. Did the Companies receive proposals for renewable power from resources located in an RTO territory?
- b. Did any of the responding bids include all costs of getting the power to KU-LGE? Please explain in full.
- c. Would those costs have been any different if KU-LGE had been members of the RTO where the resources were located, and if so, how would they have been different? Please explain in full.
- d. Have the Companies performed analysis of the total costs of securing renewable power from resources located within RTO territories, and evaluated scenarios in which the Companies ARE and ARE NOT members of the RTO? Please explain.

A-4.

- a. Yes.
- b. No. The RFP specified that the Companies would apply to use the applicable tariff(s) for firm point-to-point transmission to account for costs related to delivering the energy to the Companies.
- c. See the response to Question No. 3.
- d. See the response to Question No. 3. The Companies did not analyze 2021 RFP responses as if the Companies were members of an RTO.

Response to Joint Intervenors' Initial Request for Information Dated January 21, 2022

Case No. 2021-00393

Question No. 1.37

Responding Witness: John Bevington

- Q-1.37. Refer to Vol. I, section 8.(2).(b), addressing "New Demand-Side Management Programs."
 - a. Please identify each DSM-EE program evaluated for implementation during the planning period and provide the data and analysis used to evaluate each such DSM-EE program.
 - b. Have the Companies studied or caused to be studied the demand response and energy efficiency potential among their (i) residential customers or (ii) commercial customers since the March 2017 Residential and Commercial Potential Study prepared by Cadmus and submitted as Exhibit GSL-3 in Case No. 2017-00441? If so, please provide each such study.
 - c. Please provide the Companies' most recent study of demand response and energy efficiency potential among their industrial customers.
 - d. Please provide the most recent three full years of reported DSM-EE data (including program planned budgets and savings, actual spending and savings, and planned and actual participation) by program, in executable Excel format with formulae intact. Please also provide any energy efficiency or demand response Annual Reports prepared during this period.
 - e. Refer to Vol. I, Figure 5-9. Have the Companies considered winter demand response as a resource to address the variability in winter peak load? Please explain your response in detail.
 - A-1.37.
 - a. See the response to PSC 1-4.
 - b. See the attached document on the Demand Response Potential Study completed in 2021 by Cadmus, Inc.

- c. See the response to part (b) for the Demand Response Potential Study.⁶
- d. For planned/filed budgets, participants, and savings, please see pages 24 (starting at Table E), through 51 of 182 in Exhibit GSL-1, from Case No. 2017-00441. Note, since the School Energy Managers Program (SEMP)was disallowed, ignore the figures from Section 2.4.⁷ For the requested actuals, see the attachment being provided in Excel format.
- e. Yes, the Companies have begun to consider year-round demand-response options and will do an evaluation in preparation for the next major DSM Program Plan filing, which is currently expected to be filed sometime before the current programs expire on December 31, 2025.

⁶ The last industrial potential study can be found here: https://psc.ky.gov/pscecf/2014-

 $^{00003/}rick.lovekamp@lge-ku.com/05262016071923/Closed/LGE_KU_Ind_DSM_Potential_Study_2014-00003_05-26-16.pdf$

⁷ Available at https://psc.ky.gov/pscecf/2017-00441/rick.lovekamp%40lge-

ku.com/12062017050458/LGE_KU_Testimony_and_Exhibits.pdf

Response to Joint Intervenors' Supplemental Request for Information Dated March 4, 2022

Case No. 2021-00393

Question No. 2.73

Responding Witness: John Bevington / Stuart A. Wilson

- Q-2.73. On p.94 (Volume I of IRP), the Companies state that their DSM programs have been a "tremendous success."
 - a. Why then does the IRP indicate all DSM programs ending after 2025 and providing no further incremental energy savings?
 - b. Why have the Companies not evaluated the use of demand side management, energy efficiency, and distributed energy resources as system resources on par with traditional supply resources?
- A-2.73.
- a. The current DSM Portfolio is currently only approved through the end of 2025, which is why there are no projections for incremental energy and demand impacts beyond this date.
- b. See the response to PSC 1-4.

September 15, 2022

To: LG&E-KU DSM team members

Re: Recommendations to the DSM Advisory Group

This letter is written on behalf of several organizations that have participated in LG&E-KU's DSM Advisory Committee. To begin, we want to express our appreciation for the opportunity to participate in the process of developing LG&E-KU's DSM programs. DSM, energy efficiency, and distributed energy resources (DER's) have great potential for improving the lives of utility customers, their communities, and the environment, while also benefiting the utilities. As LG&E-KU have documented in their recent IRP filings, their DSM programs have achieved many successes and we wish to play an active, constructive role expanding on those successes.

Our organizations represent and work within a diverse community – residential and commercial customers, low-income and disadvantaged communities, renters and homeowners, rural and urban residents – and have experience with many DSM strategies. We offer the following recommendations to strengthen the work of the DSM Advisory Group and LG&E-KU's DSM planning process.

1. Establish measurable objectives for the Companies' DSM programs:

a. Amount of capacity to be avoided annually and by specified dates.

b. Amount of carbon emission reductions attributable to DSM, by specified dates.

c. Target efficiency savings as a percent of total annual energy sales (we propose at least 2% annual savings, striving to join the most successful utility efficiency programs in the US).[1]

d. Participation of low-income customers in DSM programs.

2. Enable Advisory Group participants to be more engaged in the DSM planning process by sharing all data, inputs, and other assumptions used in DSM models and cost-testing. This would allow participants to engage with their own experts to analyze and understand in-depth the Companies' DSM modeling, and to dialogue more constructively with the Companies about these models and cost-tests.

3. Be proactive about inviting other stakeholders into the DSM Advisory Committee and ensuring that past participants are receiving invitations and communications.

4. Continue analysis of PAYS (Pay As You Save) inclusive financing programs, and allow members of this Advisory Group to fully participate in the process by sharing assumptions, inputs, models, and results with this group and their paid experts.

5. Prioritize Equity and Community Development. Energy bills are a major burden for many families and small businesses, especially in low-income and marginalized communities. By helping to reduce this burden through effective DSM programs, electric utilities can improve the quality of life in their communities. Designing DSM programs to reach these communities can bring down the barriers that prevent people from using DSM programs and energy efficiency. PAYS is a prime example of a comprehensive program designed to address those barriers.

6. Leverage the Inflation Reduction Act's numerous incentives to expand DSM programs and support low-income customers' ability to access these incentives. The IRA will make numerous financial incentives available for home improvements, but many families cannot afford the capital investments required to access these incentives and may not have the tax liability allowing them to benefit from tax credits. Furthermore, renters have limited access to many incentives and therefore the benefits of energy efficiency. DSM programs designed to overcome these barriers (like PAYS, which can also greatly benefit landlords) will make the IRA available to many more people in our communities.

7. Include the Societal Cost Test when evaluating DSM programs, alongside the other Cost Tests currently used. Electric utilities impact their customers' lives in multiple significant ways. The Societal Cost Test is important for gaining a broader view of the costs and benefits DSM programs can provide to customers and can support the development of programs that better serve customers and their communities.

8. Evaluate net metering and distributed energy resources (DERs) as resources on par with DSM programs and supply-side resources. The Companies' 2021 IRP noted that net metering had the potential to supply more than 500 MW of new capacity by 2030.[2] Net metering has many similarities to traditional DSM programs like home insulation and lighting retrofits – the resource is deployed at the customer-meter level, reduces the customer's energy requirements, provides direct benefits to the participating customer, and in the aggregate provides measurable energy and capacity savings for the utility. If treated as a resource on par with traditional DSM programs and supply-side resources, net metering may be found to be a very cost-effective resource option.

a. Statute enables utilities to stop offering net metering service after the installed capacity of net metering systems reaches 1% of a utilities' annual peak load. As LG&E-KU noted in their 2021 IRP, capping net metering growth at 1% would limit distributed solar capacity to under 100 MW through 2036. However, enabling net metering to grow beyond 1% would enable distributed solar to supply more than 500 MW of capacity by 2030. As LG&E-KU acknowledged during the recent IRP proceedings, the 1% figure is not a cap, but a threshold that the utilities have the discretion to exceed.

b. Evaluating net metering as a resource similar to other DSM programs and permitting it to grow beyond the 1% threshold would open up hundreds of MW of additional, low-cost capacity that would be built by customers, on their own properties, using their own funds, at the distribution level.

In closing, thank you again for the opportunity to engage with LG&E-KU in the development of their DSM programs. We look forward to continuing this collaboration.

Sincerely, Apogee - Climate & Energy Transitions Homeless and Housing Coalition of Kentucky Kentucky Conservation Committee Kentucky Interfaith Power & Light Kentucky Resources Council Kentucky Solar Energy Society Mountain Association

[1] 2020 Utility Energy Efficiency Scorecard, American Council for an Energy Efficient Economy, 2020, p. 26.

[2] Integrated Resource Plan, LG&E-KU, 2021, Volume I, p. 5-29.

To: LG&E-KU DSM team members

Re: Requesting delay of DSM filing

November 10, 2022

At the previous meeting of the LG&E-KU DSM Advisory Committee we were informed that the Companies intend to file their new DSM plan with the PSC by the end of December. We are writing to request that this filing be delayed, for the following reasons.

- 1. The plans which have been shared with the Advisory Group still lack substantial detail, leaving us very unclear about the specifics of the many programs that have been evaluated.
- 2. The inputs and assumptions underlying the DSM Cost Tests remain unknown to us, despite the fact that the advisory committee has requested this information, including in a written request submitted by multiple committee members on September 15, 2022. We have therefore been unable to independently review these Cost Tests and engage in a meaningful dialogue about how these tests were performed.
- 3. Regarding Energy Efficiency Financing programs, such as the Pay As You Save model, which the Commission directed LG&E-KU to evaluate in their most recent rate case, we have seen no analysis nor been engaged in any meaningful discussion.
- 4. The incentives now available through the Inflation Reduction Act have direct implications for many DSM programs, but were so recently passed into law that they could not have been fully accounted for in the DSM planning to-date. Additional time should be taken to incorporate the IRA incentives into the DSM plan, so these major incentives can be leveraged to the maximum benefit for your customers.
- LG&E-KU have recently announced their intention to file for permission to build two new NGCC gas plants. We believe that further analysis of DSM options is required to maximize the opportunities for avoiding these new investments in fossil fuel generation – investments which ratepayers will pay for and which entail the risk of becoming stranded assets.

As we stated in our previous letter, we wish to play an active and constructive role in expanding LG&E-KU's DSM programs, but that effort will be cut short if the Companies proceed with filing their DSM plan in December. Thank you for your attention to our concerns.

Sincerely,

Apogee-Climate & Energy Transitions

Cathy Hinko

Housing and Homeless Coalition of Kentucky

Kentucky Conservation Committee Kentuckians For The Commonwealth Kentucky Interfaith Power & Light Kentucky Resources Council Kentucky Solar Energy Society Louisville Metro Government Mountain Association Renewable Energy Alliance of Louisville December 13, 2022

Dear John,

Thank you for your December 2 response to our joint letter of Nov. 21.

While your email focuses on our concerns to review the data and assumptions underlying LG&E-KU's DSM planning, it fails to address a primary request of our letter, which is for the companies' DSM filing to be delayed. While we acknowledge that LG&E-KU took steps towards making data available in mid-November (conditional upon signing of NDA's), that did not allow reasonable time for stakeholders to review and provide meaningful feedback and input if the DSM plan were to be filed in December.

We maintain that filing the DSM plan in December is premature, for reasons shared in our previous letters. In our view, the DSM planning process lacks clear objectives on critical issues, including but not limited to targets for energy, capacity, and carbon savings adequate to eliminate the need for new natural gas plants. These targets should be at the foundation of the DSM plan and guide its development, yet the opposite appears to be true. We were told at the November 10 stakeholder meeting that the DSM plan is being developed in isolation from supply planning and discussion of LG&E-KU's plans to procure new natural gas generation are out of place for the DSM group. This is contrary to the direction given in the PSC Staff Report on LG&E-KU's 2021 IRP, which stated:

"Commission Staff is encouraged by LG&E/KU's statements indicating that they will evaluate new DSM/EE programs along with any requests for a CPCN. However, since all resources were not included in the IRP, **Commission Staff believe that it would be useful for LG&E/KU to provide a more holistic review in any CPCN and DSM/EE program cases.**" (p.66, emphasis added)

Regarding the events that followed the November 10 DSM Advisory Group meeting concerning data sharing, it was our understanding that the companies' attorney would contact attorney Cassandra McCrae of Earthjustice, to discuss the specific data and documents sought by stakeholders. We were told that anyone would be welcome to join that conversation and that those interested should inform the company. However, Ms. McCrae was not contacted to arrange a meeting. Instead, on November 11 we were informed that data was being made available, on the condition that we each sign an NDA.

We do have objections to the NDA's that were proposed. As we stated previously, the NDA improperly seeks to restrict Advisory Group participants' access to a broad scope of information that should be publicly available. If the DSM filing is postponed, that would provide time for discussion of an appropriate confidentiality agreement and which documents/data should be regarded as confidential and which should be publicly available. We are still open to this

discussion but the question of whether the DSM filing would be postponed has taken precedence.

Regarding our request for data in September, we take issue with the Companies' attempt to blame customer representatives for LG&E-KU's failure to openly provide the information essential for collaborative participation in DSM planning. This lack of openness extends back to the most recent IRP process, in which customers and intervenors engaged in good faith, while the Companies presented "scenarios" that had no relation to the plans they were actually developing. These "actual" plans - to build two new NGCC plants - were revealed during the IRP hearings but not within the IRP documents and not to the DSM Advisory Group, despite their direct relevance to DSM planning.

We understand that on November 18 the Companies notified the Commission of their intent to file an application for approval of a CPCN and DSM plan by December 15, 2022. Once again, we urge the Companies to postpone this application and engage with stakeholders in a truly collaborative DSM planning process.

KRS 278.285(1)(f) states, in part: "The commission may determine the reasonableness of demand-side management plans proposed by any utility under its jurisdiction. Factors to be considered in this determination include, but are not limited to, the following:...(f) The extent to which customer representatives and the Office of the Attorney General have been involved in developing the plan, including program design, cost recovery mechanisms, and financial incentives, and if involved, the amount of support for the plan by each participant..."

Should the Companies proceed with filing their DSM plan in December, they should expect our organizations to pursue a vigorous intervention, with a time-consuming discovery process before the Commission. We propose a more constructive process that will save all parties, including the Commission, valuable time and effort, which is to take a step back and re-engage with the DSM Advisory Group in a truly collaborative, participatory process. The DSM Advisory Group has not been involved in "developing the plan" or "program design." We have been told at a high level what the Companies were considering and how the Companies have evaluated potential programs, but we have not seen the underlying models, assumptions, and input data essential for evaluating program options. Nor have we participated in the scoring process - we were told how the Companies and their consultants conducted the scoring of program options, but were never invited to participate in that process.

A re-set of the DSM Advisory Group would enable a sharper focus on the goals of the process, now that we know the Companies foresee the need for additional natural gas generation - unless through DSM we can relieve that need.

We continue to support a collaborative DSM planning process and hope we can move forward together to develop successful DSM programs that benefit all customers.

Sincerely,

Apogee-Climate & Energy Transitions

Cathy Hinko

Homeless and Housing Coalition of Kentucky

John Boone

Kentucky Conservation Committee

Kentuckians For The Commonwealth

Kentucky Interfaith Power & Light

Kentucky Resources Council

Kentucky Solar Energy Society

Metropolitan Housing Coalition

Mountain Association

Renewable Energy Alliance of Louisville

RECEIVED

AUG 18 2023

PUBLIC SERVICE

August 17, 2023

Kentucky Public Service Commission P.O. Box 615 Frankfort, KY 40602-0615

RE: Case No. 2022-00402 Comments of Association of Community Ministries

Joint Application of KU and LG&E for Certificates of Public Convenience and Necessity and Site Compatibility Certificates and Approval of a Demand Side Management Plan and Approval of Fossil Fuel-Fired Generating Unit Retirements

Dear Chairman Chandler, Vice-Chair Hatton and Commissioner Regan:

The Association of Community Ministries ("ACM") submits these comments regarding the Income-Qualified Solutions component of LG&E and KU's proposed Demand-Side Management and Energy Efficiency Program Plan. The purpose of these comments is to state ACM's support for the Income-Qualified Solutions Program and to offer a suggestion regarding the proposed increase in eligibility to 300% of the federal poverty level for this program.

The Association of Community Ministries is a Kentucky nonprofit charitable corporation comprised of thirteen independent community ministries that administer and distribute emergency assistance funds to low-income LG&E customers who cannot afford their utility bills. Its principal office is located at 10617 Taylorsville Road, Louisville, Kentucky 40299. Each of ACM's member ministries directly assists LG&E ratepayers who have received disconnection notices by making payments to LG&E sufficient to maintain service for thirty days and also by helping to reconnect customers who have been disconnected.¹ Each year ACM distributes over one million dollars to help LG&E customers with their utility bills.

¹ Each community ministry is a 501(c)(3) nonprofit agency serving a separate portion of the entire Louisville Metro area and works in partnership with Louisville Metro government as well as member churches, faith-based groups and local businesses located in its service area. In addition to assistance with LG&E bills, the ministries help with Louisville Water Company bills, rent and prescription medications. Many provide additional services to those in need including food pantries and clothes closets.

As a network of agencies working with low-income utility customers, ACM recognizes the vital importance of energy efficiency programs that are accessible to lowincome customers. ACM agencies often see clients with high utility bills that the agencies do not have sufficient funds to cover. Our clients cannot afford to maintain service without assistance and do not have the funds to invest in energy efficiency measures to reduce usage. Energy efficiency programs that assist low-income customers to lower their bills can help stretch assistance dollars and reduce the threat of service disconnections for nonpayment.

As a longtime supporter of the Companies' existing Low-Income Weatherization (WeCare) Program, ACM supports the Companies' proposed continuation of WeCare and addition of a Whole-Building Multifamily subcomponent, both of which will be under the new name Income-Qualified Solutions. These programs offer efficiency improvements not available in any of the Companies' other programming at no cost to eligible customers. In ACM's view, the Whole-Building Multifamily subcomponent is an important part of the program, as a large percentage of ACM's clients live in multifamily housing. Further, ACM believes that the proposed increases in the budget and participation goals are warranted as there are many more low-income customers who could benefit from weatherization and increased energy efficiency than the current capacity of the existing WeCare program allows.

With respect to the proposed expansion of eligibility for Income-Qualified Solutions to serve customers who are at or below 300% of the federal poverty level, ACM suggests that the Companies be required to track the income levels of participants on an annual basis and report the aggregate numbers to the Commission, so as to ensure that Income-Qualified Solutions

2

continues to mainly serve customers at lower income levels.² Without such tracking, there will be no way for the Companies to know whether or to what extent the addition of higher income participants is starting to limit lower income customers from the opportunity to participate in Income-Qualified Solutions. There is a great difference in the ability of a LIHEAP-eligible customer (currently 150% of the federal poverty level), and a customer at 300% of the federal poverty level to afford energy efficiency measures. For example, the monthly income of a family of four at 150% is \$3,750; for a family of four at 300%, the monthly income is \$7,50.3 Because Income Qualified Solutions is the only program specifically targeted to low-income ratepayers, ACM would not want to see lower income clients lose the opportunity to participate in these programs. Most of ACM's clients have incomes below 200% of the federal poverty level and are in need of the services that Income-Qualified Solutions can provide. When an ACM agency sees through its LG&E assistance portal that a client is eligible for WeCare, the agency recommends that the client contact LG&E to sign up. A simple annual tracking report would allow the Companies to monitor any trends in participation indicating that lower income customers are being displaced by higher income customers and help them to address any issues in a timely fashion.

Finally, in the Commission's Order approving LG&E and KU's last DSM/EE Program, the Commission stated "LG&E KU shall continue encouraging participation in programs that

² Prior to the Commission's approval of the Companies' 2019-2025 DSM/EE Plan, eligibility for WeCare was the same as for the Federal Low-Income Home Energy Assistance Program (LIHEAP). See PSC Case No. 2017-00441, Commission Order entered October 5, 2018 at page 5. In that case, the Commission approved an expansion of eligibility for WeCare from 130% of the poverty level, (the LIHEAP eligibility limit at that time) to 200% of the poverty level (the eligibility limit for the Weatherization Assistance Program). Commission Order entered October 5, 2018 at page 30.

³ See <u>https://aspe.hhs.gov/topics.poverty-economic-mobility/poverty-guidelines</u> for information about the U.S. Federal Poverty Guidelines including a chart with percentages of the 2023 guidelines.

help low-income customers to reduce energy consumption, thereby reducing monthly energy bills.'⁴ ACM appreciates both the Commission's recognition of the importance of programs to assist low-income customers and LG&E/KU's efforts in that regard through the WeCare Program.

Thank you for the opportunity to comment on this important matter.

Respectfully,

Marlon Cummings

Marlon Cummings. Treasurer, Association of Community Ministries

⁴ PSC Case No. 2017-00441, Commission Order entered October 5, 2018 at page 35.

2022 RTO Membership Analysis



November 2022

SIERRA CLUB HEARING EXHIBIT 10

Contents

1	Executive Summary4
2	Background
	2.1 The Companies' History and Experience with RTOs
	2.2 The Companies' Previous RTO Membership Analyses
	2.3 Approach to RTO Membership Decision
	2.4 RTO versus standalone responsibilities10
	2.5 MISO Reliability Concerns and Study Focus on PJM12
3	Quantitative Analysis of Possible PJM Membership14
	3.1 Key Input Assumptions14
	Load Forecast14
	Unit Retirements14
	Capacity Expansion Costs15
	Fuel Prices
	Carbon Dioxide Emission Regulations15
	3.2 Cases Developed15
	3.3 Costs and Benefits Analyzed16
	RTO Administrative Fee ("PJM Admin Fee Cost")16
	RTO Energy Uplift Cost ("PJM Energy Uplift (BOR) Cost")16
	Transmission Expansion Cost ("PJM Transmission Expansion Cost")16
	Internal Cost of RTO Membership ("LG&E/KU Internal Implementation")17
	Lost Transmission Revenue ("LG&E/KU Lost Transmission Revenue")17
	Lost Settlement Revenue ("LG&E/KU Lost Joint Party Settlement Revenue")18
	RTO Energy Market Benefits or Costs ("PJM Energy Market Benefits/(Costs)")18
	Data alignment
	Benchmarking19
	Standalone Scenario
	RTO scenario
	Capacity Revenues ("PJM Capacity Market Benefits/(Costs)")

	Avoided Capacity Savings ("Avoided Capacity Savings")
	Avoided Standalone Fees ("Avoided Fees (FERC, TVA RC, ITO, TEE)")
	Elimination of De-pancaking Costs ("LKE Elimination of De-Pancaking")
	3.4 Quantitative Analysis Results24
	3.5 Key Conclusions of the Quantitative Analysis27
4	Qualitative Analysis of Possible PJM Membership29
	4.1 PJM Reliability Concerns and Increasing Renewable Generation
	4.2 The Companies' Generation Reliability Metrics Suggest RTO Membership Would Not Improve Reliability of Companies' Service
	4.3 PJM Market Rules Continue to Be in Flux and a Cause for Concern
	4.4 Quantitative Analysis Assumed Zero Hedging Cost, Favoring PJM Membership 33
	4.5 Transmission System and Service Considerations
	4.6 PJM Membership Is Not a "Now or Never" Opportunity
	4.7 Guidehouse's Standalone Capacity Expansion Plan Would Position the Companies Well for Future PJM Membership
5	Conclusion

Appendix 1:	Cost Analyses
rippendix I.	cost / maryses

- Appendix 2: Modeling Assumptions
- Exhibit 1: About Guidehouse
- Exhibit 2: Guidehouse Energy Markets Analysis Prepared for LG&E-KU

1 Executive Summary

Louisville Gas and Electric Company ("LG&E") and Kentucky Utilities Company ("KU") (collectively "Companies") performed this study to evaluate whether membership in a Regional Transmission Organization ("RTO") may provide potential net benefits to retail and wholesale requirements customers. Building on the work of the Companies' previous RTO membership studies, this study provides both quantitative and qualitative analyses to determine if seeking RTO membership at this time would likely be net beneficial for customers. Based on the analyses presented herein, the Companies conclude that seeking RTO membership at this time likely would not benefit customers.

Notable Change from Previous Studies: Focus on PJM Membership

Unlike the Companies' previous RTO membership studies, the 2022 RTO Membership Analysis exclusively studies the costs and benefits of PJM membership. This study focuses solely on PJM membership for two reasons: (1) MISO has significant reliability concerns; and (2) all of the Companies' past RTO membership studies have shown that MISO membership would not be beneficial for the Companies' customers.

More In-Depth Quantitative Analysis Shows PJM Membership Not Currently Beneficial

Focusing on possible PJM membership, the Companies performed a more in-depth quantitative analysis than in previous RTO studies. That began with identifying the primary categories of costs and benefits associated with RTO membership shown in Table 1, which are similar to those the Companies analyzed in previous RTO studies:

Costs	Benefits	Cost or Benefit
RTO Administrative Fee	Miscellaneous Avoided Fees	RTO Energy Market
Energy Uplift	 Potential Reduction or 	Impacts
Transmission Expansion	Elimination of Transmission	
Internal Staffing &	De-pancaking Costs	
Implementation	 Avoided Capacity Savings 	
• Lost Transmission Revenue	 RTO Capacity Market 	
• Lost Joint Party Settlement	Impacts	
Revenue		

For the 2022 RTO Membership Analysis, the Companies desired to perform more expansive energy and capacity market modeling than in the Companies' prior RTO studies. The Companies researched reputable third-party consultants and ultimately engaged Guidehouse, Inc. to assist the Companies in developing the energy and capacity market costs and benefits reported in the 2022 RTO Membership Analysis.¹

The 2022 RTO Membership Analysis also evaluates more future scenarios over a longer period than the Companies' previous RTO studies: two fuel-price cases (mid and high) and two CO₂ regulatory cases (none and 70% reductions from 2010 levels by 2040), all four of which the Companies studied over a 16-year period.

As shown Figure 1 below, the more in-depth quantitative analysis in this RTO membership study indicates that joining PJM at this time likely would not be beneficial for customers.

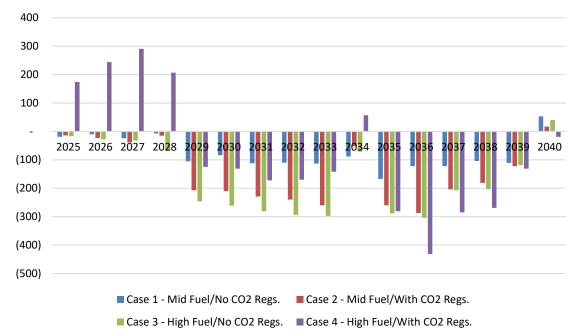


Figure 1 - Net Benefits/(Costs) of Joining PJM (Nominal \$M)

Figure 1 reflects that PJM membership offers the potential benefit of increased energy sales into PJM in the early years when the Companies are longer on capacity, especially in Case 4, which assumes high fuel prices and national CO₂ reduction regulations. But in Cases 1-3, PJM's fixed costs exceed these energy market benefits in the early years. Beginning in 2029, as more of the Companies' coal units retire, avoided capacity savings in PJM only partially offset fixed and energy costs, resulting in PJM membership being higher cost than

¹ Guidehouse has extensive experience serving as a market consultant in the North American power markets supporting M&A on greenfield and brownfield power projects, gas and transmission expansions, and regional planning studies. Guidehouse has also provided Independent Market Consultant Reports, including analyses of long-term electricity market price forecasts, transmission and congestion, import-export forecasts, and detailed market overviews and reports. For further information about Guidehouse, see Exhibit 1. For the complete Guidehouse analysis, see Exhibit 2.

standalone operation in all cases and in every year except 2034 and 2040.² The tables in Appendix 1 show the annual cost and benefit components of these figures.

Table 2 below shows the same results in nominal dollars and in 2022 present value ("PV") dollars discounted using a weighted average cost of capital for the Companies.³

	Case 1	Case 2	Case 3	Case 4
Nominal	(1,246)	(2,327)	(2,675)	(1,183)
2022 PV Dollars	(620)	(1,165)	(1,365)	(272)

Table 2 - Net Benefits/(Costs) of Joining PJM (\$M)

In sum, the Companies' quantitative analysis of PJM membership shows that in both nominal and present value terms, PJM membership likely would not be beneficial for the Companies' customers at this time.

Guidehouse Capacity Expansion Modeling Favors NGCC and Solar

As part of its energy and capacity pricing modeling, Guidehouse conducted its own capacity expansion plan modeling for the Companies both as standalone utilities and as PJM members. The capacity expansion plans created by Guidehouse's models added natural gas combined cycle ("NGCC") and solar capacity to the Companies' generation portfolio in the near and medium term as the Companies' coal units retire. Notably, by 2034 (i.e., by the time the model assumed Mill Creek Units 1 and 2, Brown Unit 3, and Ghent Units 1 and 2 would retire) both the standalone and PJM-membership capacity expansion plans included two NGCC units totaling almost 1,000 MW, 400 MW or more of simple-cycle combustion turbine ("CT") capacity, and 750 MW of utility solar capacity. This suggests that replacing retiring coal capacity with NGCC and solar capacity would not prejudice the Companies' customers if PJM membership became advantageous in the next 10-15 years.

Qualitative Analysis Shows Prudence of Wait-and-See Approach to PJM Membership

The Companies' quantitative analysis alone demonstrates that seeking PJM membership at this time is not prudent, and a number of qualitative considerations further bolster that conclusion:

• PJM's market rules, particularly those concerning capacity markets, remain in flux. PJM is experiencing the same capacity transformation most of the nation is

² The net benefits shown in 2034 and 2040 result primarily from differences in expansion plan timing.

³ The weighted average cost of capital used for this discounting is 6.43%.

undergoing, and it is working to optimize capacity markets to ensure reliability at reasonable costs. But that is a work in progress, making it difficult to forecast accurately what PJM's market rules—and their financial impacts on customers—might be in the near and medium term.

- Although not to the same extent as MISO, PJM has reliability concerns that raise doubt about the ability of new load-serving members to assume confidently that carrying less capacity in PJM—the primary basis for long-term RTO membership benefits—will result in reliable service for the customers they serve.
- The Companies' quantitative analysis assumes zero cost for hedging or otherwise managing price risk in an RTO, and it further assumes relatively modest transmission cost allocations for other members' transmission expansion projects. Those assumptions may prove to be reasonable, but the risk associated with them is primarily that they underestimate RTO costs, not that they overestimate them.
- It is reasonable to assume the Companies could obtain PJM (or other RTO) membership at any time.
- It is equally reasonable to assume—based in large part on the Companies' own experience exiting MISO—that exiting an RTO would be costly and time-consuming, if possible at all. Because of the difficulty and low likelihood of exiting an RTO, it is in customers' interest for projected benefits of RTO membership to be both durable and reasonably likely across broad range of future scenarios before seeking RTO membership.
- Based on the Guidehouse capacity expansion plan modeling, it appears that pursuing a capacity expansion plan for the Companies that included both NGCC and solar capacity in the near and medium term would result in a "no regrets" outcome if PJM membership became prudent in the next 10 to 15 years.

These qualitative factors show that, if anything, the Companies' and Guidehouse's analyses overestimated possible RTO benefits and underestimated RTO costs by assuming stable market rules, RTO resource adequacy and reliability, low transmission expansion costs, and zero cost associated with hedging RTO price risk. They further show that there is no particular advantage to seeking RTO membership now because the opportunity will remain open in the future. Finally, they show that capacity expansion plans that would ensure

reliable and economical service as standalone utilities should also be advantageous if the Companies later become RTO members.

In short, the Companies' quantitative and qualitative analyses are fully aligned: RTO membership is not in customers' best interest at this time. The Companies will perform another RTO Membership Study in 2023, reassessing any changes in the outlook for RTO reliability as indicated in NERC, RTO, and other reports, as well as updating the inputs to energy and capacity market models.

2 Background

The following background information provides helpful context for the Companies' quantitative and qualitative analyses in the 2022 RTO Membership Analysis.

2.1 The Companies' History and Experience with RTOs

The Companies were founding members of MISO, operating within MISO from 2002 until September 1, 2006, when the Companies terminated their MISO membership with Kentucky Public Service Commission ("Commission") approval.⁴ Although the Companies are no longer members of MISO, the Companies are market participants in, and regularly transact in, both MISO and PJM.

2.2 The Companies' Previous RTO Membership Analyses

Since exiting MISO, the Companies have periodically conducted high-level analyses to evaluate whether full membership in an RTO might be beneficial to their customers, and they currently have an obligation to file an annual RTO analysis.⁵ The Companies filed their 2021 RTO Membership Analysis with the Commission on October 19, 2021.⁶

The Companies based their 2022 study on the Companies' previous RTO Membership Analyses with the addition of third-party energy and capacity market modeling by Guidehouse to reflect the best available and current data.

2.3 Approach to RTO Membership Decision

The decision to join an RTO requires not only a broad evaluation of detailed assumptions and quantitative modeling, but also a fundamental business review of the desired operating environment considering the required changes to the Companies' overall operating practices and their potential impacts on customers. Fundamentally, joining an RTO is transferring functional control of generation and transmission operations to the RTO and participating in current and future RTO-administered wholesale markets, however those markets for generation and load may develop. Significant risk exists that operation under

⁴ In 2003, the Commission initiated on its own motion an investigation into the Companies' membership in MISO to determine if that membership provided net benefits to customers. *In the Matter of: Investigation of the Membership of Louisville Gas and Electric Company and Kentucky Utilities Company in the Midwest Independent Transmission System Operator, Inc.,* Case No. 2003-00266, Order (Ky. PSC July 17, 2003). The Commission determined in late May 2006 that ongoing MISO membership was not likely to provide ongoing net benefits to customers and authorized the Companies to terminate their MISO membership. Case No. 2003-00266, Order (Ky. PSC May 31, 2006).

⁵ Electronic Application of Kentucky Utilities Company for an Adjustment of Its Electric Rates, Case No. 2018-00294, Order at 29-30 (Ky. PSC Apr. 30, 2019); Electronic Application of Louisville Gas and Electric Company for an Adjustment of Its Electric and Gas Rates, Case No. 2018-00295, Order at 33 (Ky. PSC Apr. 30, 2019).

⁶ In accordance with the Commission's April 30, 2019 Orders in Case Nos. 2018-00294 and 2018-00295, the Companies filed their 2020 RTO Membership Analysis in the post-case correspondence of those proceedings.

the rules of the RTO will not be consistent with the Companies' obligations to reliably serve customers at the lowest reasonable cost. RTO policies, requirements, and operations are driven by the changing regulatory landscape, variable market conditions, and diverse stakeholder groups that represent varying interests across multiple states.⁷ RTO members, their stakeholders, and state regulators cede control over significant revenue streams, cost incurrence and allocation, and decisions impacting the transmission system and generation fleet – and ultimately cost of service to customers. It is unlikely that a decision to join an RTO will be reversible in the future, so it is critical that the Companies have adequate insight into the potential future structure and market rules of the RTO.

2.4 RTO versus standalone responsibilities

Responsibilities are fundamentally different for utilities that are part of an RTO versus standalone operation. Before considering potential financial costs and benefits that are highly dependent on market forecasts and RTO market rule developments, it is important to understand the functional responsibilities of RTO members and non-members across the spectrum of Balancing Authority, Generation, and Transmission activities as described in Table 3.

⁷ PJM operates in all or parts of 13 states and the District of Columbia to manage over 85,000 miles of high voltage transmission lines and 185,000 MW of generating resources.

Activity	Current / Stand Alone	RTO Member
Generation Commitment /	Self-managed to meet	
Dispatch	customers' load	RTO/market controlled
Generation Reliability	Self-managed	Market influenced; RTO rules
Reliability Metrics	Self-managed	Market influenced
Changing Market Design /		
Rules	N/A	RTO controlled
Fuel and Energy Costs for	Self-managed; regulatory	Subject to Locational Market
Customers	review / low volatility	Price ("LMP"); highly volatile
Renewable integration	Self-managed	Market influenced
Resource Adequacy	Self-managed	Market influenced
	Low cost reliable service	
Resource Planning	responsibility	Manage market risk
Stakeholder / Customer desires	More narrow / alike	Wide ranging / dissimilar
Transmission Cost Allocation	Self-managed	RTO controlled
Transmission Reliability	Self-managed	RTO influenced
Transmission Expansion		
Planning	Self-managed and ITO ⁸	RTO oversite and influence
Transmission Operations	Self-managed	RTO oversite and approval
ATC Calculations and OASIS		
Administration	Self-managed; RC ⁹ and ITO	RTO managed
Transmission Compliance	Self-managed	RTO managed (primarily)

As RTO members, the Companies would no longer commit units to serve native load customers based on the Companies' load forecast and unit economics as occurs in today's standalone operating environment. Instead, the RTO would dispatch the Companies' generating units, leaving the Companies' customers subject to market LMPs that reflect broader RTO load and system conditions, transmission congestion, and RTO market rules. In an RTO, the Companies' activities would focus on meeting RTO tariff requirements and attempting to hedge market risk through the use of Auction Revenue Rights ("ARRs") and Financial Transmission Rights ("FTRs"). PJM describes FTRs as a way to "allow market participants to offset potential losses (hedge) related to the price risk of delivering energy to the grid. FTRs are financial contracts entitling the FTR holder to a stream of revenues (or charges) based on the day-ahead hourly congestion price difference across an energy

⁸ As non-RTO members, the Companies have an Independent Transmission Operator ("ITO"), which helps ensure impartial transmission system administration. TranServ is the Companies' current ITO.

⁹ As non-RTO members, the Companies have third-party Reliability Coordinator ("RC"). TVA is the Companies' current RC.

path."¹⁰ ARRs "are entitlements allocated annually to firm transmission service customers that entitle the holder to receive an allocation of the revenues from the Annual FTR Auction. ARRs are another hedging mechanism available to PJM's transmission service customers."¹¹ In summary, the Companies' primary focus as RTO members would shift from supporting customers with reliability and economic unit dispatch to optimizing transactions to meet RTO market rules and reduce customers' exposure to financial risk.

2.5 MISO Reliability Concerns and Study Focus on PJM

The Companies' 2022 RTO Membership Analysis focuses solely on a PJM membership evaluation due to increasing uncertainty about MISO's reliability related to the lack of generation resources in the MISO footprint, as well as the Companies' consistent findings in all their previous RTO membership analyses that potential MISO membership was always less favorable than potential PJM membership. If MISO's reliability concerns resolve, the Companies will again include an evaluation of MISO membership in future RTO membership analyses.

Recent reports from NERC and MISO itself indicate a state of increasing reliability risk within MISO. NERC's 2022 Summer Assessment_asserts that MISO faces a capacity shortfall in the North and Central areas, resulting in high risk of energy emergencies during summer conditions. Four of eleven zones entered the annual Planning Resource Auction ("PRA") without enough capacity to cover their requirements.¹² MISO's PRA for planning year 2022/2023 indicated a 1.3 GW capacity shortfall in the North and Central regions, resulting in capacity prices clearing at the Cost of New Entry ("CONE") \$236.66 / MW-Day.¹³

MISO stated in its 2022/2023 Planning Resource Auction Results presentation, "Zones 1-7 have an increased risk of needing to implement temporary, controlled load sheds."¹⁴ In MISO's Summer 2022 Seasonal Assessment for Generation presentation (dated April 28, 2022), MISO indicated that "[u]nder typical demand and generation outages, MISO is projecting insufficient firm resources to cover summer peak forecasts."¹⁵ Furthermore,

Assessment",<u>https://www.nerc.com/pa/RAPA/ra/Reliability%20Assessments%20DL/NERC_SRA_2022.pdf</u>, North American Electric Reliability Corporation, May 2022, pg. 4-5

13"2022/2023PlanningResourceAuctionResults",https://cdn.misoenergy.org/2022%20PRA%20Results624053.pdf,MISO,April 14, 2022,slides 2, 4.14"2022/2023PlanningResourceAuctionResults",https://cdn.misoenergy.org/2022%20PRA%20Results624053.pdf,MISO,April 14, 2022,slide 9.15https://cdn.misoenergy.org/20220428%20Summer%20Readiness%20Workshop624245.pdf,MISO,April

¹⁰ "Financial Transmission Rights", PJM, <u>https://www.pjm.com/markets-and-operations/ftr</u>.

 ¹¹ Auction Revenue Rights FAQs, PJM, <u>PJM Learning Center - Auction Revenue Rights FAQs</u>.
 ¹² "2022 Summer Reliability

^{28, 2022,} page 28.

"Emergency resources and non-firm energy imports are projected to be needed to maintain system reliability."¹⁶

MISO's capacity market structure continues to evolve in an attempt to catch up to these looming reliability risks. On August 31, 2022, FERC issued an Order conditionally approving changes to MISO's tariff to move its capacity market from an annual construct to a seasonal construct with four seasonal resource adequacy requirements.¹⁷ In a concurring opinion to that Order, one FERC Commissioner expressed an "increasing[] concern[]" about "MISO's ever-decreasing excess reserve margins and MISO's apparent inability to retain sufficient dispatchable generation to ensure reliability and resource adequacy."¹⁸ The Commissioner further characterized the market's inability to procure sufficient dispatchable generation as "a flaw so fundamental that it calls the justness and reasonableness of a market's resulting rates into question."¹⁹

These significant reliability concerns alone would be adequate cause to exclude MISO from this year's RTO study. But that exclusion finds further support in all of the Companies' previous analyses, which have uniformly found that, though no RTO membership was favorable for the Companies' customers, potential MISO membership was consistently less favorable than potential PJM membership. For example, in the Companies' 2021 RTO Membership Analysis, potential MISO membership was detrimental to the Companies' customers across all five years and all three cases studied, whereas the potential PJM membership results were mixed across the three cases.²⁰ The same was true in the Companies' 2020 RTO Membership Analysis across all ten years and all three cases studied.²¹ It was therefore reasonable to exclude MISO from this year's study and perform a more in-depth quantitative analysis of possible PJM membership.

¹⁶ <u>https://cdn.misoenergy.org/20220428%20Summer%20Readiness%20Workshop624245.pdf</u>, MISO, April 28, 2022, page 28.

¹⁷ *Midcontinent Independent System Operator, Inc.,* FERC Docket Nos. ER22-495-001 and ER22-495-002, Order Accepting Proposed Tariff Revisions Subject to Condition (FERC Aug. 31, 2022).

¹⁸ *Id.*, Concurring Opinion of Commissioner Danly at 1-2.

¹⁹ *Id.* at 2 ("A market's failure to procure sufficient capacity with the needed characteristics is a flaw so fundamental that it calls the justness and reasonableness of a market's resulting rates into question. Perhaps, given this systemic failure, Vistra Corp. was correct in describing MISO's capacity market as 'irreparably dysfunctional.'").

²⁰ Case Nos. 2020-00349 and 2020-00350, 2021 RTO Membership Analysis at 6 (Oct. 19, 2021).

²¹ Case Nos. 2020-00349 and 2020-00350, 2020 RTO Membership Analysis at 21-22 (Mar. 31, 2020).

3 Quantitative Analysis of Possible PJM Membership

The quantitative analysis the Companies performed as part of the 2022 RTO Membership Analysis is the most rigorous, in-depth annual RTO analysis the Companies have performed to date. The analysis considered a longer time span than previous studies (16 years), involved more expansive energy and capacity modeling than previous studies with the assistance of a reputable third-party consultant, Guidehouse, and studied more future scenarios than previous RTO membership analyses.

This year's quantitative analysis is nonetheless fundamentally similar to previous years' studies: it uses high-quality assumptions about key inputs (e.g., load and fuel-price forecasts), develops possible future scenarios for study, identifies categories of costs and benefits likely to change between standalone versus RTO member operations, and then studies the effects of standalone versus RTO-member operations in the various scenarios.

As detailed and explained below, the conclusion of this year's quantitative analysis is the same as previous years' analyses: RTO membership is unlikely to benefit the Companies' customers at this time. But the quantitative analysis also shows that adding NGCC and solar capacity as the Companies' coal units retire is likely advantageous in both the standalone and PJM-member scenarios, indicating that adding such capacity would not prejudice the Companies' customers if RTO membership appeared to be beneficial in future analyses in the next 10-15 years.

In the following subsections, the Companies describe and explain their key input assumptions, the cases they developed for analysis, the various cost and benefit categories quantified, and the results of their and Guidehouse's analyses.

3.1 Key Input Assumptions

The Companies provided the following key inputs to Guidehouse to use in its energy and capacity modeling efforts and to use in developing different future scenarios (cases) to analyze.

Load Forecast

The Companies used their 2023 Business Plan load forecast for all years and cases studied in these analyses. As a simplifying assumption and to enhance comparability across cases studied, the Companies assumed load would not change between cases studied.

Unit Retirements

As a simplifying assumption, the Companies assumed the retirement schedule shown in Appendix 2 for their existing generating units across all cases studied. Notably, it includes

significant coal unit retirements by the end of 2034: Mill Creek Units 1 and 2, Ghent Units 1 and 2, and Brown Unit 3.

Capacity Expansion Costs

The capital and operating and maintenance costs shown in Appendix 2, taken from the National Renewable Energy Laboratory's 2022 Annual Technology Baseline, informed the capacity expansion cost assumptions used by Guidehouse as it developed capacity expansion plans for the Companies in standalone and PJM-member operations.

Fuel Prices

The Companies used their 2023 Business Plan mid and high fuel price forecasts in these analyses. These forecasts included the impacts of increased fuel prices experienced since the Companies' 2021 Integrated Resource Plan filing and are significantly higher than both comparable fuel price projections in the Companies' 2022 Business Plan.

Carbon Dioxide Emission Regulations

The Companies asked Guidehouse to study two CO₂ emission regulation scenarios: one in which no new CO₂ emission regulations apply and another with a CO₂ reduction pathway consistent with an illustrative pathway proposed by the Intergovernmental Panel on Climate Change's ("IPCC") to limit global warming to 1.5 degrees Celsius applies.²² Appendix 2 shows this assumed pathway of annual CO₂ reductions from 2010 levels. Guidehouse modeled the latter regulatory approach by applying a set of CO₂ shadow prices to achieve the necessary level of CO₂ reductions.

3.2 Cases Developed

The Companies determined that studying four total cases would provide a reasonable range of outputs to determine whether, on a quantitative basis, PJM membership might be beneficial for customers at this time. The four cases studied are:

- 1. Mid fuel prices and no CO₂ emission regulations
- 2. Mid fuel prices and CO₂ emission regulations
- 3. High fuel prices and no CO₂ emission regulations
- 4. High fuel prices and CO₂ emission regulations

²² IPCC describes its "P3" pathway as "A middle-of-the-road scenario in which societal as well as technological development follows historical patterns. Emissions reductions are mainly achieved by changing the way in which energy and products are produced, and to a lesser degree by reductions in demand." See p. 14 of IPCC's 2018: Summary for Policymakers in: *Global Warming of 1.5°C. An IPCC Special Report on the impacts of global warming of 1.5°C above pre-industrial levels in the context of strengthening response to climate change, sustainable development, and efforts to eradicate poverty at https://doi.org/10.1017/9781009157940.001*.

Of the four cases studied, the Companies believe Case 4 is the least likely; CO_2 emission regulations would tend to reduce the demand for fossil fuels, making persistent high fossil fuel prices less likely in that scenario (barring long-term supply constraints). The Companies' view is that the future is more likely to fall within the ranges of fuel prices and CO_2 restrictions modeled in Cases 1-3.

3.3 Costs and Benefits Analyzed

The Companies identified the following key categories of costs and benefits to consider regarding possible RTO membership. Note that the values of the costs and benefits for most of these categories do not change across the four fuel-price and CO₂-emissions cases because the value of the costs or benefits do not vary with fuel prices or CO₂ regulations.

Note also that the names shown in parentheses in the following headings reflect the names used for the cost and benefit categories shown in the cost-benefit tables for the four fuelprice and CO₂ cases in Appendix 1.

RTO Administrative Fee ("PJM Admin Fee Cost")

Every RTO has administrative costs it must recover from market participants. The Companies calculated the PJM administrative fee as a charge per MWh of load served. The RTO Administrative Fee does not change between cases because forecasted load does not vary across cases. The Companies calculated the administrative charge per MWh by escalating PJM's current charge by 2% per year to account for inflation, a conservative approach that tends to favor PJM membership by likely understating this cost given current inflation expectations. In nominal dollars, this cost increases from \$19.2 million to \$26.4 million per year.

RTO Energy Uplift Cost ("PJM Energy Uplift (BOR) Cost")

Every RTO must provide energy balancing operating reserves to ensure grid stability, and it must recover those costs (also called uplift costs) from market participants. The Companies calculated the PJM energy uplift cost as a charge per MWh of load served. Thus, the PJM Energy Uplift (BOR) Cost does not change between cases because forecasted load does not vary across cases. The Companies held the PJM energy uplift cost per MWh constant across the 16 years of the study at about \$5 million per year in nominal dollars.

Transmission Expansion Cost ("PJM Transmission Expansion Cost")

Transmission planning and the allocation of expansion costs are major activities for RTOs. Under current PJM policy, the cost of new high voltage transmission projects approved under its annual Regional Transmission Expansion Planning ("RTEP") process is allocated based on a combination of zonal load ratio share and flow-based calculation. The Companies estimated their allocation for projects documented in the RTEP within this analysis period using PJM's publicly posted RTEP project information. Consistent with the 2021 RTO Membership Analysis, in this analysis the Companies used PJM's most current RTEP project information (April 2022). Based on this information, the Companies' annual transmission expansion costs as PJM members are estimated to range from \$17.8 million to \$20.5 million, which values do not change between cases studied because the Companies' load (and therefore load share) does not change between cases.

Note that the Companies did not include in standalone operation possible transmission cost sharing in the Southeastern Regional Transmission Planning ("SERTP") region for FERC Order 1000 compliance because such future costs, if any, are unknown at this time. In addition, the Companies have not incurred any historical transmission project costs from the SERTP region. Such costs, if any, would offset the net costs shown for PJM Transmission Expansion Cost in this comparative analysis. The Companies do not anticipate that such SERTP-related costs would be comparable to the PJM Transmission Expansion Cost values included in this analysis.

Internal Cost of RTO Membership ("LG&E/KU Internal Implementation")

As RTO members, the Companies would incur a small amount of ongoing internal cost to enable them to participate in the RTO. The amounts the Companies have projected (all less than \$1 million per year in nominal dollars) account only for anticipated hardware and software costs, including generation metering and software licensing costs. They do not include any personnel costs, and they do not vary across cases.

Lost Transmission Revenue ("LG&E/KU Lost Transmission Revenue")

In PJM, the Companies would have a zonal transmission rate that would be calculated in a similar fashion to how their transmission rate is calculated currently with the Companies as stand-alone transmission providers. In an RTO, the zonal transmission rate would apply to any network or point-to-point transmission that sinks in the zone, and the rate would continue to be based on the Companies' transmission revenue requirements. The analysis reflects an expected decrease in the sale of point-to-point transmission service resulting from RTO membership as the Companies would be under the RTO tariff and would not offer point-to-point transmission service directly. The lost transmission revenue included in this analysis ranges from \$3 million to \$8.6 million per year and does not vary between cases.

The Companies would also potentially receive an allocation of revenues from PJM based on the revenues that PJM collects for point-to-point transmission service that does not sink within the RTO (i.e., drive-out and drive-through transmission service). PJM has a mechanism for this allocation based on combinations of transmission plant in service ratio and flow-based derivations. Due to the difficulties in projecting drive-through and driveout transmission use, as well as flows and ratios that would drive the Companies' allocation of revenues, the Companies did not attempt to determine the potential projected value of this allocation and therefore did not include it in this analysis. When the Companies were previously members of MISO, revenues for drive-through and drive-out transmission use were around \$1 million annually. Due to the passage of time and changes in transmission facilities and use since the Companies' exit, the Companies did not use this historical performance value as a proxy but do believe it indicates that revenue from this service is not likely to be significant.

Lost Settlement Revenue ("LG&E/KU Lost Joint Party Settlement Revenue")

The Companies are parties to a settlement agreement between MISO, SPP, and others to address issues that arose from MISO's southern expansion to include Entergy and operate as a single Balancing Authority Area. Under the settlement agreement, MISO compensates SPP and others, including the Companies, for the use of these parties' systems. Although it is uncertain, the Companies determined it was reasonable to assume that compensation to the Companies under the settlement agreement would stop if the Companies were to integrate into PJM. The lost revenue ranges from \$1.5 million to \$2 million per year in nominal dollars and does not vary between cases.

RTO Energy Market Benefits or Costs ("PJM Energy Market Benefits/(Costs)")

The Companies engaged Guidehouse to model the potential energy and capacity market costs and benefits of joining PJM. This engagement was designed to allow for a third-party view and a more expansive level of modeling detail that is beyond the scope of the Companies' existing tools. The Companies' previous studies represented market prices as the result of market interactions, whereas Guidehouse attempts to model the interactions of all market parties. The Companies evaluated 11 potential consultants, interviewed a short list of three, and chose Guidehouse based on their more robust model and in-house modeling experience.

Guidehouse evaluated the potential costs and benefits related to PJM's energy and capacity markets in the following steps.²³

Data alignment

The Companies provided detailed data for existing unit and system specifications, fuel price forecasts, and an assumed schedule for unit retirements.²⁴ Appendix 2 and Exhibit 2 detail these assumptions.

²³ Guidehouse's full report of this analysis is attached as Exhibit 2.

²⁴ The assumed coal unit retirement schedule is consistent with the Companies' 2021 IRP.

Benchmarking

Guidehouse updated their existing models with the Companies' data and benchmarked their forecasts of generation and production costs to approximate the results of the Companies' existing 2023 Business Plan forecasts. These models included developing forecasts for energy and capacity market prices.

Standalone Scenario

Guidehouse developed a status quo scenario representing the Companies remaining standalone (i.e., outside PJM's footprint), including a forecast for replacement generation required to meet the Companies' summer and winter reserve margin targets. This scenario's assumptions include mid fuel prices and no future CO₂ emissions regulations and is referenced as Case 1-Standalone. Guidehouse developed potential capacity expansion plans for the Companies and PJM and forecasts for the Companies' cost to serve load, energy market prices, and the Companies' energy market imports and exports while outside PJM. The modeled expansion plan for the Companies is summarized in Table 4 below.

	Combined Cycle Gas	Simple Cycle Gas	Battery Storage	Solar	Wind
2025					
2026					
2027				100	
2028	484			200	
2029	484			100	
2030					
2031					
2032					
2033				100	
2034		400		250	
2035	484			250	
2036	800		100	400	
2037		200	200	250	100
2038		200	200	250	
2039		200	200	250	
2040	968	200	200		

Table 4 - LG&E/KU Modeled Expansion Plan, Case 1-Standalone (Nameplate MW)

RTO scenario

Guidehouse developed a scenario representing the Companies joining PJM, including a forecast for replacement generation required to meet PJM's resource requirements. This

scenario's assumptions also include mid fuel prices and no future CO₂ emissions regulations and is referenced as Case 1-RTO.

Starting in 2028, to eliminate the uncertainty and risk exposure regarding PJM's future capacity market rules and prices, the Companies assumed they would follow PJM's existing fixed resource requirement ("FRR") provision. The FRR allows Companies to meet their resource adequacy requirements with their own resources outside of PJM's capacity market while still operating in PJM's energy markets.²⁵ Based on the Companies' assumed retirement schedule, Guidehouse developed an expansion plan to meet the FRR provision. Guidehouse also developed a capacity expansion plan for PJM and forecasts for the Companies' cost to serve load, energy market prices, and the Companies' energy market imports and exports as a PJM member. The modeled expansion plan for the Companies is summarized in Table 5 below.

²⁵ An FRR entity must annually demonstrate their ability to meet PJM's requirements and must commit specific resources to their capacity plan. FRR entities are subject to shortage and performance penalties if their resource plan is inadequate. See https://pim.com/-/media/committees-groups/committees/mic/2020/20200108/20200108-item-04c-frr-alternative-education.ashx and https://www.pjm.com/-/media/about-pjm/newsroom/fact-sheets/securing-resources-through-fixed-resource-requirement-fact-sheet.ashx.

	Combined Cycle Gas	Simple Cycle Gas	Battery Storage	Solar	Wind
2025			Ŭ		
2026					
2027					
2028	484			300	
2029				100	
2030					
2031					
2032					
2033				100	
2034	484	500		250	
2035			100	350	
2036	400			100	
2037		400	200	250	100
2038			200	250	
2039	484	400		250	
2040			200		

Table 5 - LG&E/KU Modeled Expansion Plan, Case 1-RTO (Nameplate MW)

Note that the standalone and RTO expansion plans Guidehouse's model generated for the Companies both add almost 1,000 MW of NGCC capacity, 400 MW or more of simple-cycle CT capacity, and 750 MW of solar capacity by 2034.

The PJM energy market benefits and costs resulting from the Guidehouse analysis vary significantly by case and range from a benefit of over \$300 million in a single year to a cost of almost \$500 million, all in nominal dollars.

Capacity Revenues ("PJM Capacity Market Benefits/(Costs)")

In the RTO scenario, the Companies assumed they would sell capacity above PJM's FRR capacity requirements to meet load until 2028, when the assumed retirement schedule resulted in a capacity need under PJM's resource adequacy requirements. For the planning years of 2025/2026 and 2026/2027, the Companies forecasted potential revenues from PJM's capacity market based on PJM's projected resource requirements and historical capacity auction prices, capacity clearing rates, and peak load coincidence with the Companies, specified as follows:

- PJM's forecasted pool requirement of 9.18% on an unforced capacity basis.
- Guidehouse's forecast of capacity prices for the following planning years (in nominal dollars):
 - o 2025/2026: \$53.12/MW-day

- o 2026/2027: \$69.35/MW-day
- The highest capacity auction clearing rates by resource type since PJM's 2016/2017 planning year:
 - Coal: 85.1%
 - o Gas: 95.3%
 - o Hydro: 97.5%
 - Solar: 87.8%
- The Companies annual peak loads have averaged 92% coincident with PJM's published annual peak loads since 2012.

The resulting capacity revenues are shown in Table 6 on a calendar year basis in nominal dollars and do not vary between cases.

	Capacity (Revenues)
2025	(0.1)
2026	(0.1)
2027	(0.03)
2028-2040	0

Table 6 – Capacity Revenues for Case 1-RTO (\$M nominal)

Avoided Capacity Savings ("Avoided Capacity Savings")

Comparing the expansion plan for the RTO scenario to the standalone scenario results in the potential for avoided capacity savings due to PJM's lower resource obligations. The Companies modeled these savings by forecasting the difference in annual revenue requirements for capital recovery and fixed operating costs between the RTO and standalone scenarios, as summarized in Table 7. Generally, joining PJM offers the opportunity for avoided capacity savings over time due to PJM's lower resource obligations for members compared to the reserve margins the Companies must maintain on a standalone basis. The values below do not vary between cases.

	Standalone	RTO	RTO Avoided Capacity Savings/ (Costs)
2025	0	0	0
2026	0	0	0
2027	16	0	16
2028	118	132	(14)
2029	205	149	56
2030	200	144	56
2031	195	139	55
2032	190	135	54
2033	200	152	48
2034	293	354	(61)
2035	409	437	(27)
2036	623	515	108
2037	742	669	73
2038	834	739	95
2039	925	926	(1)
2040	1,155	938	218

Table 7 - Revenue Requirements of New Capacity (Nominal \$M)

Avoided Standalone Fees ("Avoided Fees (FERC, TVA RC, ITO, TEE)")

Under FERC regulations, the annual FERC charge is assessed to all RTO energy for load, and not just "wholesale" load as the Companies are assessed outside of an RTO. For this analysis, the projected FERC assessment charges were included in RTO administrative charges. The amount that the Companies currently pay is included as a projected benefit to quantify properly the net change in cost.

RTO membership would also result in cost savings from the elimination of certain thirdparty services the Companies require in standalone operation. For the purposes of this analysis, the Companies assumed they would no longer need the current Independent Transmission Organization ("ITO") or Reliability Coordinator ("RC") services provided by TranServ and TVA, respectively. In addition, the analysis assumes the current reservesharing contract with TVA would no longer be needed.

The value of these avoided fees ranges from \$7 million to \$7.9 million annually in nominal dollars, which do not vary between cases.

Elimination of De-pancaking Costs ("LKE Elimination of De-Pancaking")

The Companies currently provide Merger Mitigation De-pancaking ("MMD") credits to certain entities importing from MISO.²⁶ For the purpose of this analysis, the Companies assumed all but MISO Schedule 26A would be eliminated if the Companies joined PJM.²⁷ The benefit amount from reducing MMD expense is based on such expenses included in the 2023 Business Plan. The value of de-pancaking elimination ranges from \$0.4 million to \$22.2 million annually in nominal dollars, and these values do not vary between cases.

3.4 Quantitative Analysis Results

The Companies' and Guidehouse's quantitative analyses show that in most years and most cases studied, PJM's energy markets are a net *negative* for customers due to having to purchase customers' energy requirements at LMP prices and not receiving sufficient offsetting energy market revenues. In most years and in most cases, the offsetting RTO-membership benefit of avoided capacity savings is insufficient to equal or exceed the net costs associated with PJM's energy markets. Adding to those results the persistent net negative impact of all other RTO-membership costs and benefits results in PJM membership being unfavorable on a nominal dollar basis across all four cases considered, as shown in Figure 2:

²⁶ The Companies had been crediting MISO transmission charges for imports from MISO for certain customers pursuant to a FERC filed agreement, LG&E/KU FERC First Revised Rate Schedule No. 402, relating to the Companies' 1998 merger and 2006 exit from MISO. *See, E.ON U.S., LLC, et al.*, Docket No. ER06-1279-000. The Companies received FERC approval to eliminate this obligation, subject to the implementation of a transition mechanism for certain power supply arrangements. *See*, FERC Docket Nos. EC98-2-001, ER18-2162-000, EC98-2-002, ER18-2162-001, ER19-2396-000, ER19-2397-000, ER19-2396-001, ER19- 2397-001, EC98-2-003, ER18-2162-002, EC98-2-004, ER18-2162-003, ER19-2396-002, ER19-2397-002 and D.C. Circuit Court of Appeals Docket Nos. 19-1236, 19-1237, 20-1282, 20-1326, 20-1452, 20-1459, 21-1013, 21-1025 (consolidated). The Commission decision eliminating MMD was remanded to FERC by a decision of the Court of Appeals on August 4, 2022. A transition mechanism remains in effect pending FERC action on remand.

²⁷ This assumption weighs the benefit to joining the RTO higher but is reasonable in lieu of a FERC order providing direction in this area, as it is based on the current approved approach to pancaked rates at the MISO-PJM seam. FERC has required that transmission across the MISO-PJM be depancaked through the use of license plate rates. An exception to this general depancaking rule was created for MISO Schedule 26A in 2016. *See, Midwest Independent Transmission System Operator, Inc.,* 156 FERC ¶61,034 (2016) (Order on Remand from the Seventh Circuit finding that, in light of current conditions, the limitation on export pricing to PJM is no longer justified for MISO Schedule 26A charges).

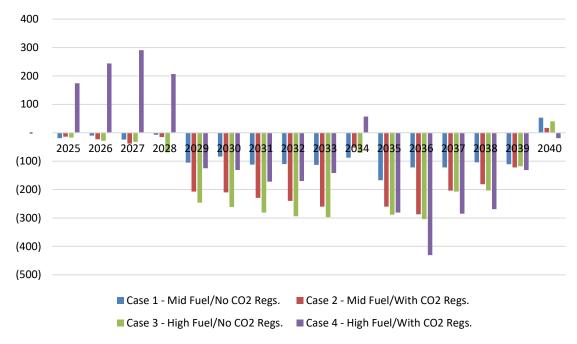


Figure 2 - Net Benefits/(Costs) of Joining PJM (Nominal \$M)

Comparing only the energy and capacity-related costs benefits of PJM membership (i.e., the sum of "PJM Energy Market Benefits/(Costs)," "PJM Capacity Market Benefits/(Costs)," and "Avoided Capacity Savings") produces similar results:

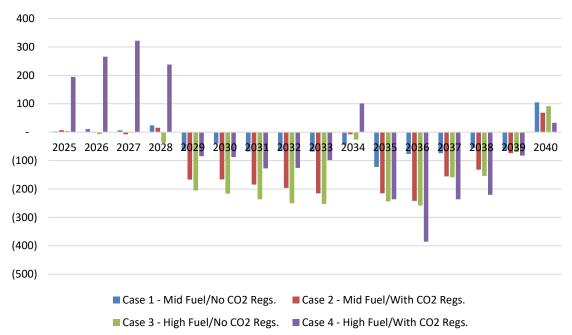


Figure 3 - Net Energy and Capacity Only Benefits/(Costs) of Joining PJM (Nominal \$M)

These figures (and the data underlying them in Appendix 1) indicate that there is some potential for savings in the RTO in the early years, when the Companies are longer on capacity and could sell energy into PJM. But starting in 2029, as assumed coal retirements impact the Companies' capacity position, higher RTO energy costs are only partially offset by avoided capacity savings in the RTO, resulting in PJM membership being higher cost in most years. Table 8 shows the same result in tabular form:

	Case 1	Case 2	Case 3	Case 4							
	Mid Fuel	Mid Fuel	High Fuel	High Fuel							
	No CO₂ Reg.	With CO ₂ Reg.	No CO ₂ Reg.	With CO ₂ Reg.							
2025	3	7	4	195							
2026	11	(2)	(7)	265							
2027	7	(7)	(2)	322							
2028	24	16	(38)	238							
2029	(65)	(167)	(205)	(85)							
2030	(40)	(166)	(217)	(87)							
2031	(67)	(185)	(236)	(128)							
2032	(66)	(196)	(250)	(125)							
2033	(69)	(215)	(252)	(98)							
2034	(43)	(7)	(26)	101							
2035	(123)	(215)	(243)	(236)							
2036	(77)	(242)	(258)	(385)							
2037	(74)	(156)	(159)	(236)							
2038	(56)	(132)	(154)	(220)							
2039	(63)	(74)	(69)	(82)							
2040	105	69	92	33							

Table 8 - Total Incremental Benefits/(Costs) by Case (Nominal \$M)

These nominal dollar results are similar, though not identical, to the results in present value dollar terms. The tables below show the total net costs or savings of PJM membership in nominal dollars and in 2022 present value dollars discounted using a weighted average cost of capital for the Companies.²⁸

²⁸ The weighted average cost of capital used for this discounting is 6.43%.

	Case 1	Case 2	Case 3	Case 4
Nominal	(1,246)	(2,327)	(2,675)	(1,183)
2022 PV Dollars	(620)	(1,165)	(1,365)	(272)

Table 9 - Net Benefits/(Costs) of Joining PJM (\$M)

Table 10 - Net Benefits/(Costs) of Joining PJM—Energy and Capacity Only (\$M)

	Case 1	Case 2	Case 3	Case 4
Nominal	(592)	(1,673)	(2,021)	(529)
2022 PV Dollars	(286)	(832)	(1,032)	61

Table 10 above is perhaps the most instructive of all. It suggests that even assuming all other PJM costs and benefits net to zero—including PJM administrative costs of \$19 million to \$26 million per year—the energy and capacity impacts of PJM membership would be net beneficial for customers only in Case 4, and only nominally so: on average, less than \$4 million of net present value benefit per year. In all other cases studied, PJM's energy and capacity impacts alone would result in net present value *costs* to customers ranging from \$286 million to over \$1 billion, far exceeding the net benefits of Case 4. Moreover, Case 4 is the *least* likely scenario studied because it assumes high fuel prices persist and significant CO₂ emission regulations are in place *every year* from 2025 through 2040 even though CO₂ emission regulations would tend to reduce the demand for fossil fuels, making persistent high fossil fuel prices less likely (barring long-term supply constraints). Thus, a scenario that falls between or is a combination of Cases 1, 2, and 3 appears more plausible, making PJM membership unlikely to benefit the Companies' customers at this time.

3.5 Key Conclusions of the Quantitative Analysis

The Companies' enhanced quantitative analysis of PJM membership resulted in five key conclusions:

- PJM's energy markets are largely a net negative compared to the Companies' standalone costs of production. This occurs in most years in which the cost of purchases to serve the Companies' load at PJM LMPs net of energy revenues from PJM exceeds the Companies' standalone cost of production.
- PJM's capacity markets are of little value to the Companies because, as PJM members, the Companies would rarely have capacity in excess of PJM requirements. Capacity-related savings of PJM membership therefore result from the Companies carrying less capacity as PJM members than they would as standalone utilities.

- 3. The net negative impacts of PJM's energy markets far exceed the avoided capacity cost of PJM membership in most years and in most cases studied. Even if all other PJM costs and benefits netted to zero, PJM membership would not be in customers' interest at this time.
- 4. PJM's costs and benefits that do not vary with energy or capacity are likely to be persistently net negative, further causing PJM membership not to be in customers' interest at this time.
- 5. Guidehouse's modeled generation capacity expansion plans in the PJM-member and standalone scenarios are quite similar in the near and medium term. Thus, pursuing NGCC and solar capacity as standalone utilities should be a no-regrets approach if subsequent studies show PJM membership to be in customers' interests in the next 10-15 years.

4 Qualitative Analysis of Possible PJM Membership

In addition to the fundamental change in operating philosophy and the shifts in regulatory authority entailed by joining an RTO (as described in Section 2, "Background"), there are a number of qualitative and unquantified considerations regarding possible PJM membership that must factor into any RTO membership decision. Taking these considerations together, it appears that RTO membership is not advisable for the Companies and their customers at this time.

4.1 PJM Reliability Concerns and Increasing Renewable Generation

Although MISO faces the potential for nearer-term reliability issues, PJM is also mentioned in concerns about future reliability. PJM Power Providers ("P3"), a trade alliance of wholesale generating entities with a combined 67,000 MW of generating assets in PJM that is led by Glen Thomas, the former chair of the Pennsylvania Utility Commission, noted that "there are storm clouds looming on the horizon as it relates to reliability in PJM...."²⁹ P3 is concerned that PJM's proposed changes to its capacity market will erode price signals and illogically assume that gas-fired plants will be added to fill capacity needs despite their apparent ban in several PJM states due to climate change policies. In a protest filed with FERC on October 21, 2022, P3 asserted that "PJM's capacity markets are in crisis, and approval of the PJM filing will only deepen that crisis and further challenge reliability issues in PJM."³⁰

Monitoring Analytics, the PJM Market Monitor, has also expressed concern about PJM's approach to calculating Effective Load Carrying Capability ("ELCC"): "But PJM's approach to calculating ELCC values by technology is badly flawed. Fixing the PJM approach to ELCC is a manageable task if there is a shared goal of letting markets reflect the actual, marginal contribution of all types of capacity (including thermal resources) to reliability without assumptions that arbitrarily favor some resource types. ELCC is also not a complete answer to defining a homogeneous product. Regardless of the ELCC value, solar energy will not be available at night and wind energy will not be available when the wind is not blowing. Reliability is not correctly defined as supplying energy during only a limited number of hours. The obligation of capacity resources is to offer energy in all 8,760 hours of the year."³¹

²⁹ "Reliability storm clouds loom for PJM amid transition – executive", S&P Capital IQ, August 2, 2022.

³⁰ *PJM Interconnection, L.L.C.*, FERC Docket No. ER22-2984-000, Protest of the PJM Power Providers Group at 3 (Oct. 21, 2022).

³¹ "2022 Quarterly State of the Market Report for PJM: January through June", Monitoring Analytics, August 11, 2022, pg. 4.

In December 2021, PJM outlined several significant challenges facing their operating structure and markets in a whitepaper entitled *Energy Transition in PJM: Frameworks for Analysis.*³² Traditional spinning resources provide essential reliability services (inertia, frequency response, ramping, regulation, black start capability, etc.) that will decline in PJM as renewable resource penetration increases, requiring market reforms. Transmission congestion impacts from an accelerated increase in renewable penetration could increase the number of congested hours by 50%. Although PJM did not simulate transmission expansion plans in their analysis, they note that transmission upgrades "are likely needed to integrate the future renewable generation."³³ A follow-up whitepaper published by PJM in May 2022, *Energy Transition in PJM: Energy Characteristics of a Decarbonizing Grid*,³⁴ further highlighted these challenges. PJM noted that "thermal resources performed a critical role in maintaining reliability" in scenarios with high renewable penetration as these resources will be needed to ramp drastically to meet the load as intermittent renewable resources production varies.³⁵

This lends uncertainty to longer-term PJM reliability and potential changes in PJM market rules, but based on the specific issues raised by NERC and MISO, the Companies assess that the near-term reliability concerns are clearly greater in MISO.

As discussed in the Companies' 2021 RTO Membership Analysis, RTOs could be an attractive option for supporting a clean energy transition. The recent passage of the Inflation Reduction Act ("IRA") further encourages additional renewable generation. The diverse geography, resources, and loads in an RTO allow for the integration of higher penetration of intermittent resources than what the Companies could likely achieve on a standalone basis and potentially at lower integration costs due to the likely larger intra-hour balancing capabilities of a larger footprint. Given the reliability concerns discussed above, it remains unclear whether RTOs are prepared to sustainably integrate increasing levels of renewables and replace dispatchable generation while reliabily meeting customers' energy needs at every moment. New renewables, especially wind resources, will likely require significant transmission investments to move renewable power to load centers. Depending on these

³² <u>https://pjm.com/-/media/committees-groups/committees/mrc/2021/20211215/20211215-item-09-energy-transition-in-pjm-whitepaper.ashx</u>, PJM, December 15, 2021.

³³ <u>https://pjm.com/-/media/committees-groups/committees/mrc/2021/20211215/20211215-item-09-energy-transition-in-pjm-whitepaper.ashx</u>, PJM, December 15, 2021, pg. 20.

³⁴ <u>https://www.pjm.com/-/media/committees-groups/committees/mc/2022/20220517-annual/item-06---</u> <u>energy-transition-in-pjm-emerging-characteristics-of-a-decarbonizing-grid.ashx</u>, PJM, May 17, 2022.

³⁵ <u>https://www.pjm.com/-/media/committees-groups/committees/mc/2022/20220517-annual/item-06----</u> <u>energy-transition-in-pjm-emerging-characteristics-of-a-decarbonizing-grid.ashx</u>, PJM, May 17, 2022, pg. 5 and 22.

and other variables, it could be more cost-effective for the Companies to be on their own transition path rather than that of the RTOs.

4.2 The Companies' Generation Reliability Metrics Suggest RTO Membership Would Not Improve Reliability of Companies' Service

Equivalent Forced Outage Rate ("EFOR") and Equivalent Unplanned Outage Rate ("EUOR") are standard industry metrics that provide a view of the reliability performance of a generation unit or a generation fleet. EFOR reflects times when generation is forced out of service while EUOR also encompasses short term unplanned maintenance outages; both metrics include derated portions of unit capacity. Figure 4 and Figure 5 contain a three-and-a-half-year history of LG&E and KU's EFOR and EUOR compared to the Reliability First Corporation's ("RFC") top quartile and average performance for similar sized baseload units. RFC's boundaries overlap both MISO and PJM; thus, it serves as a proxy for generation within PJM. The Companies' generating fleet continued its strong reliability performance in 2021 and 2022.

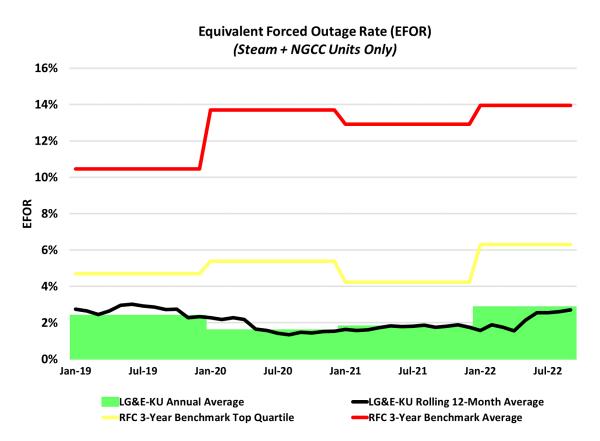
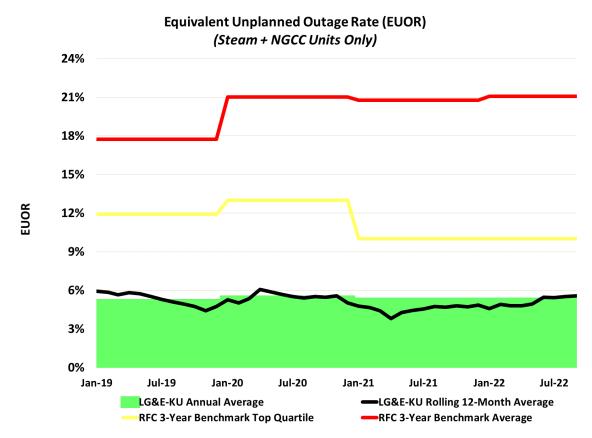


Figure 4 - Equivalent Forced Outage Rate





Higher than expected EFOR and EUOR increase the likelihood of multiple generation outages occurring concurrently, potentially leading to a capacity shortfall and subsequent energy deficiency.

During an Energy Emergency, a Load-Serving Entity or Balancing Authority has exhausted all other resource options and can no longer meet its expected load obligations.³⁶ An Energy Emergency Alert ("EEA") is initiated on that entity's behalf when such conditions are present. As such, EEAs can be an indicator of capacity issues within an RTO. Since exiting MISO in 2006, the Companies have never experienced a resource shortage impacting their load service requiring declaration of an EEA.

The Companies have a long history of reliably serving the energy needs of their customers, even during extreme weather events. The generation reliability performance metrics³⁷ quantitatively show the Companies' planning and execution continue to excel beyond

³⁶ Definition from NERC Glossary of Terms

³⁷ RTO transmission reliability metrics are not available.

neighboring utilities that participate in RTOs. Nothing in this data suggests that there is reason to believe that overall customer reliability would improve by joining an RTO.

4.3 PJM Market Rules Continue to Be in Flux and a Cause for Concern

PJM's market rules, particularly those concerning its capacity markets, continue to be in flux and, as characterized by PJM's Independent Market Monitor, "flawed." Notably, PJM Independent Market Monitor's "Analysis of the 2023/2024 RPM [Reliability Pricing Model] Base Residual Auction [("BRA")]" released on October 28, 2022, states, "The combined impact of the identified market design flaws was to reduce capacity market revenues by 24.3 percent in the 2023/2024 BRA. The identified market design flaws are: the shape of the VRR [Variable Resource Requirement] curve; the overstatement of intermittent MW offers; the inclusion of sell offers from DR; and capacity imports."³⁸ The Independent Market Monitor's analysis went on to state, "Capacity market prices in the 2023/2024 BRA were the result of both competitive forces and significantly flawed market design."³⁹ These were the Independent Market Monitor's comments on the improved 2023/2024 BRA; the analysis noted that the previous two capacity auctions were even more flawed and required rule changes: "The market power rules applied in the 2021/2022 BRA and the 2022/2023 BRA were significantly flawed The incorrect definition of the offer caps in the 2021/2022 BRA and the 2022/2023 BRA resulted in noncompetitive offers and noncompetitive outcomes in both auctions."⁴⁰

The purpose of raising these issues is not to disparage PJM; rather, it is to recognize a further reality also acknowledged by the Independent Market Monitor, namely, "Competitive outcomes require continued improvement of the rules and ongoing monitoring of market participant behavior and market performance."⁴¹ This ongoing process of rule changes may be necessary for the PJM capacity markets to achieve competitive outcomes as the markets remain in their infancy, but it is also a compelling reason to maintain a wait-and-see posture outside the PJM construct until its market rules stop changing, at least with such frequency and magnitude.

4.4 Quantitative Analysis Assumed Zero Hedging Cost, Favoring PJM Membership

A significant task associated with RTO membership is hedging price risk through market tools such as PJM's ARRs and FTRs. Over the long term, such hedging activities should not

³⁸ PJM Independent Market Monitor, "Analysis of the 2023/2024 RPM [Reliability Pricing Model] Base Residual Auction" at 1 (Oct. 28, 2022), available at

https://www.monitoringanalytics.com/reports/Reports/2022/IMM_Analysis_of_the_20232024_RPM_Base_ Residual Auction 20221028.pdf.

³⁹ *Id.* at 2 (emphasis added).

⁴⁰ Id.

⁴¹ *Id.* at 4.

result in persistent costs or benefits, but the cost of conducting the hedging activity, like any market participation, is greater than zero. That notwithstanding, the Companies assumed zero cost associated with PJM hedging activities, an assumption favorable to PJM membership scenarios.

Likewise, the Companies assumed a relatively modest allocation of transmission expense in PJM. As increasing amounts of renewable energy come online, increasing amounts of transmission expenditures will likely be necessary to interconnect those resources and bring the energy to market. Some portion of such costs will likely be socialized through PJM's RTEP process. The Companies did not attempt to account for such additional costs, again tending to favor PJM membership scenarios.

As a partial counterbalance, the Companies also did not include in the standalone scenario possible transmission cost sharing in the SERTP region for FERC Order 1000 compliance because such future costs, if any, are unknown at this time. The Companies do not anticipate they will be comparable to the PJM Transmission Expansion Cost values included in this analysis.

In sum, on the whole the Companies made assumptions in their quantitative analysis that tended to favor PJM membership.

But perhaps the most significant assumption the Companies made in their analysis that favored PJM—one that may not be entirely supportable given the reliability and market design concerns discussed above—is that PJM would be able to serve the energy needs of the Companies' customers when called upon to do so, and could do so even if the Companies carried less reserve capacity in accordance with PJM's market rules. Providing customers reliable and low-cost service is vital, and it is unclear that PJM membership would be consistent with either part of that goal, at least at this time.

4.5 Transmission System and Service Considerations

If the Companies joined PJM, functional control of the transmission system would transfer to PJM, including responsibility for system planning and real-time operations. The LG&E and KU transmission system reliably serves customers via existing planning and operations processes today; joining PJM would not immediately transform, improve, or decrease the physical capacity and capability of the transmission system. For this reason, the Companies assumed that transmission customers will continue to receive reliable service from the transmission system in the near term under standalone or RTO-member operations. It is unknown what, if any, changes in transmission service might occur under PJM in the long term.

4.6 PJM Membership Is Not a "Now or Never" Opportunity

It is in RTOs' interest to welcome new load-serving members, which supply additional markets for the energy and capacity RTOs' members desire to sell. Moreover, the Companies are unaware of any regulatory obstacle to future RTO membership if the Companies do not pursue it now. Therefore, it is reasonable to assume the Companies could obtain PJM (or other RTO) membership at any time.

It is equally reasonable to assume—based in large part on the Companies' own experience—that exiting an RTO would be costly and time-consuming, if possible at all. It took years of proceedings before the Commission and FERC for the Companies to exit MISO in the early 2000s; it is not at all clear the Companies could exit an RTO again.

Therefore, because of the difficulty and low likelihood of exiting an RTO, remaining outside an RTO until the net benefits of RTO membership appear to be both durable and reasonably likely across broad range of future scenarios is the most prudent strategy for the Companies and their customers.

4.7 Guidehouse's Standalone Capacity Expansion Plan Would Position the Companies Well for Future PJM Membership

One of the most interesting results of Guidehouse's assistance with the Companies' analysis is that the near and medium term capacity expansion plans Guidehouse's model created for the Companies are very similar. Using Power System Optimizer, a different capacity expansion modeling tool than the Companies have previously used, Guidehouse produced standalone and RTO-member capacity plans, both of which add two NGCC units with a total capacity of almost 1,000 MW, 400 MW or more of simple-cycle CT capacity, and 750 MW of solar capacity by 2034. This suggests that pursuing a capacity expansion plan for the Companies that included both NGCC and solar capacity in the near and medium term would result in a "no regrets" outcome if PJM membership appeared favorable in future analyses in the next 10 to 15 years. This result further supports taking a wait-and-see approach to RTO membership at this time.

5 Conclusion

In thoroughly reviewing numerous reports and assessments of RTO reliability from NERC and other sources, including the RTOs themselves, the Companies developed their current view that the uncertainties about the future state of RTOs are not mitigated by the potential energy or capacity market benefits demonstrated in the modeled scenarios. The more expansive modeling of all market parties provides additional data for PJM and illustrates the complexity and input sensitivity of such modeling. At this time, given the lack of clarity regarding future RTO market rules and reliability concerns, the Companies do not believe it is in the best interest of their customers to join an RTO. This could change in the future. The Companies will conduct another RTO Membership Analysis in 2023 and assess how any developments of CO₂ or other regulations and updated RTO market rules may affect reliability and provide more certainty about the potential customer benefits of RTO membership.

Appendix 1 Cost Analyses

The following table shows the cost and benefit components of the Companies being a PJM member for each case evaluated.

Costs	2025	2026	2027	2028	2029	2030	2031	2032	2033	2034	2035	2036	2037	2038	2039	2040
PJM Admin Fee Cost	-19.2	-19.6	-20.5	-21.0	-21.3	-21.6	-22.1	-22.5	-22.9	-23.3	-23.8	-24.4	-24.8	-25.3	-25.8	-26.4
PJM Energy Uplift (BOR) Cost	-5.0	-5.0	-5.1	-5.1	-5.1	-5.1	-5.1	-5.1	-5.1	-5.1	-5.1	-5.1	-5.1	-5.1	-5.1	-5.1
PJM Transmission Expansion Cost	-20.5	-20.0	-19.6	-19.1	-18.7	-18.2	-17.8	-17.8	-17.8	-17.8	-17.8	-17.8	-17.8	-17.8	-17.8	-17.8
LG&E/KU Internal Implementation	-0.8	-0.8	-0.8	-0.7	-0.7	-0.7	-0.7	-0.6	-0.6	-0.6	-0.6	-0.6	-0.6	-0.6	-0.5	-0.5
LG&E/KU Lost Transmission Revenue	-3.0	-3.9	-3.2	-3.7	-4.7	-4.7	-5.1	-4.4	-4.6	-4.3	-3.8	-4.1	-6.7	-6.4	-5.7	-8.6
LG&E/KU Lost Joint Party Settlement Revenue	-1.5	-1.5	-1.6	-1.6	-1.6	-1.7	-1.7	-1.7	-1.8	-1.8	-1.8	-1.9	-1.9	-1.9	-2.0	-2.0
	-49.9	-50.8	-50.7	-51.3	-52.1	-52.0	-52.3	-52.2	-52.7	-52.9	-52.9	-53.8	-56.8	-57.1	-56.9	-60.5
Benefits	2025	2026	2027	2028	2029	2030	2031	2032	2033	2034	2035	2036	2037	2038	2039	2040
PJM Energy Market Benefits/(Costs)	2.5	11.2	-8.8	37.6	-120.7	-96.7	-122.8	-119.9	-116.9	17.3	-95.4	-184.9	-146.6	-150.7	-61.6	-112.8
PJM Capacity Market Benefits/(Costs)	0.1	0.1	0.03	0.0	0.0	0.0	0.0	0.0	0.0	0.0	0.0	0.0	0.0	0.0	0.0	0.0
Avoided Capacity Savings	0.0	0.0	15.6	-13.7	55.5	56.4	55.3	54.2	48.3	-60.7	-27.1	108.2	72.7	95.1	-0.9	217.8
Avoided Fees (FERC, TVA RC, ITO, TEE)	7.0	7.1	7.2	7.3	7.4	7.6	7.7	7.7	7.7	7.8	7.8	7.8	7.8	7.9	7.9	7.9
LKE Elimination of De-Pancaking	21.6	22.2	12.7	13.1	4.6	0.4	0.4	0.4	0.4	0.4	0.4	0.4	0.4	0.4	0.4	0.4
	31.2	40.6	26.8	44.3	-53.1	-32.3	-59.3	-57.6	-60.4	-35.2	-114.3	-68.4	-65.6	-47.2	-54.1	113.4
Net Benefits/(Costs)	-18.6	-10.2	-24.0	-6.9	-105.2	-84.3	111 7	-109.8	-113.1	-88.1	-167.2	122.2	122.4	104.2	-111.1	52.9

PJM Membership Cost Analysis - Case 1: Mid Fuel; No CO2 Reductions Regulations (\$M)

PJM Membership Cost Analysis - Case 2: Mid Fuel; With CO2 Reductions Regulations (\$M)

Costs	2025	2026	2027	2028	2029	2030	2031	2032	2033	2034	2035	2036	2037	2038	2039	2040
PJM Admin Fee Cost	-19.2	-19.6	-20.5	-21.0	-21.3	-21.6	-22.1	-22.5	-22.9	-23.3	-23.8	-24.4	-24.8	-25.3	-25.8	-26.4
PJM Energy Uplift (BOR) Cost	-5.0	-5.0	-5.1	-5.1	-5.1	-5.1	-5.1	-5.1	-5.1	-5.1	-5.1	-5.1	-5.1	-5.1	-5.1	-5.1
PJM Transmission Expansion Cost	-20.5	-20.0	-19.6	-19.1	-18.7	-18.2	-17.8	-17.8	-17.8	-17.8	-17.8	-17.8	-17.8	-17.8	-17.8	-17.8
LG&E/KU Internal Implementation	-0.8	-0.8	-0.8	-0.7	-0.7	-0.7	-0.7	-0.6	-0.6	-0.6	-0.6	-0.6	-0.6	-0.6	-0.5	-0.5
LG&E/KU Lost Transmission Revenue	-3.0	-3.9	-3.2	-3.7	-4.7	-4.7	-5.1	-4.4	-4.6	-4.3	-3.8	-4.1	-6.7	-6.4	-5.7	-8.6
LG&E/KU Lost Joint Party Settlement Revenue	-1.5	-1.5	-1.6	-1.6	-1.6	-1.7	-1.7	-1.7	-1.8	-1.8	-1.8	-1.9	-1.9	-1.9	-2.0	-2.0
	-49.9	-50.8	-50.7	-51.3	-52.1	-52.0	-52.3	-52.2	-52.7	-52.9	-52.9	-53.8	-56.8	-57.1	-56.9	-60.5
Benefits	2025	2026	2027	2028	2029	2030	2031	2032	2033	2034	2035	2036	2037	2038	2039	2040
PJM Energy Market Benefits/(Costs)	6.8	-2.0	-22.9	29.3	-222.4	-222.5	-239.9	-250.3	-263.7	53.4	-188.3	-350.1	-228.4	-227.0	-72.9	-149.1
PJM Capacity Market Benefits/(Costs)	0.1	0.1	0.03	0.0	0.0	0.0	0.0	0.0	0.0	0.0	0.0	0.0	0.0	0.0	0.0	0.0
Avoided Capacity Savings	0.0	0.0	15.6	-13.7	55.5	56.4	55.3	54.2	48.3	-60.7	-27.1	108.2	72.7	95.1	-0.9	217.8
Avoided Fees (FERC, TVA RC, ITO, TEE)	7.0	7.1	7.2	7.3	7.4	7.6	7.7	7.7	7.7	7.8	7.8	7.8	7.8	7.9	7.9	7.9
LKE Elimination of De-Pancaking	21.6	22.2	12.7	13.1	4.6	0.4	0.4	0.4	0.4	0.4	0.4	0.4	0.4	0.4	0.4	0.4
	35.5	27.3	12.7	36.0	-154.9	-158.2	-176.5	-188.0	-207.1	0.9	-207.2	-233.5	-147.4	-123.6	-65.4	77.1

PJM Membership Cost Analysis - Case 3: High Fuel; No CO2 Reductions Regulations (\$M)

Sin Membership Cost Analysis - Case S. Thigh Tuel, No Coz Reductions Regulations (Sin)															
2025	2026	2027	2028	2029	2030	2031	2032	2033	2034	2035	2036	2037	2038	2039	2040
-19.2	-19.6	-20.5	-21.0	-21.3	-21.6	-22.1	-22.5	-22.9	-23.3	-23.8	-24.4	-24.8	-25.3	-25.8	-26.4
-5.0	-5.0	-5.1	-5.1	-5.1	-5.1	-5.1	-5.1	-5.1	-5.1	-5.1	-5.1	-5.1	-5.1	-5.1	-5.1
-20.5	-20.0	-19.6	-19.1	-18.7	-18.2	-17.8	-17.8	-17.8	-17.8	-17.8	-17.8	-17.8	-17.8	-17.8	-17.8
-0.8	-0.8	-0.8	-0.7	-0.7	-0.7	-0.7	-0.6	-0.6	-0.6	-0.6	-0.6	-0.6	-0.6	-0.5	-0.5
-3.0	-3.9	-3.2	-3.7	-4.7	-4.7	-5.1	-4.4	-4.6	-4.3	-3.8	-4.1	-6.7	-6.4	-5.7	-8.6
-1.5	-1.5	-1.6	-1.6	-1.6	-1.7	-1.7	-1.7	-1.8	-1.8	-1.8	-1.9	-1.9	-1.9	-2.0	-2.0
-49.9	-50.8	-50.7	-51.3	-52.1	-52.0	-52.3	-52.2	-52.7	-52.9	-52.9	-53.8	-56.8	-57.1	-56.9	-60.5
2025	2026	2027	2028	2029	2030	2031	2032	2033	2034	2035	2036	2037	2038	2039	2040
4.0	-6.8	-17.2	-24.0	-261.0	-272.9	-291.7	-304.6	-300.7	34.7	-216.3	-366.3	-231.7	-249.2	-68.4	-126.0
0.1	0.1	0.03	0.0	0.0	0.0	0.0	0.0	0.0	0.0	0.0	0.0	0.0	0.0	0.0	0.0
0.0	0.0	15.6	-13.7	55.5	56.4	55.3	54.2	48.3	-60.7	-27.1	108.2	72.7	95.1	-0.9	217.8
7.0	7.1	7.2	7.3	7.4	7.6	7.7	7.7	7.7	7.8	7.8	7.8	7.8	7.9	7.9	7.9
21.6	22.2	12.7	13.1	4.6	0.4	0.4	0.4	0.4	0.4	0.4	0.4	0.4	0.4	0.4	0.4
32.7	22.5	18.3	-17.3	-193.4	-208.5	-228.3	-242.3	-244.1	-17.8	-235.2	-249.8	-150.7	-145.8	-60.9	100.3
-17.2	-28.3	-32.4	-68.6	24E E	260 F	200 7	204 F	206.9	70.7	200 1	202.6	207 E	202.0	117.0	39.8
	2025 -19.2 -5.0 -20.5 -0.8 -3.0 -1.5 -49.9 2025 4.0 0.1 0.0 7.0 21.6 32.7	2025 2026 -19.2 -19.6 -5.0 -5.0 -20.5 -20.0 -0.8 -0.8 -3.0 -3.9 -1.5 -1.5 -49.9 -50.8 2025 2026 4.0 -6.8 0.1 0.1 0.0 7.0 7.0 7.1 21.6 22.2 32.7 22.5	2025 2026 2027 -19.2 -19.6 -20.5 -5.0 -5.0 -5.1 -20.5 -20.0 -19.6 -0.8 -0.8 -0.8 -3.0 -3.9 -3.2 -1.5 -1.5 -1.6 -49.9 -50.8 -50.7 2025 2026 2027 4.0 -6.8 -17.2 0.1 0.1 0.03 0.0 15.6 7.0 7.0 7.1 7.2 21.6 22.2 12.7 32.7 22.5 18.3	2025 2026 2027 2028 -19.2 -19.6 -20.5 -21.0 -5.0 -5.0 -5.1 -5.1 -20.5 -20.0 -19.6 -19.1 -0.8 -0.8 -0.8 -0.7 -3.0 -3.9 -3.2 -3.7 -1.5 -1.5 -1.6 -1.6 -49.9 -50.8 -50.7 -51.3 2025 2026 2027 2028 4.0 -6.8 -17.2 -24.0 0.1 0.1 0.03 0.0 0.0 15.6 -13.7 7.0 7.1 7.2 7.3 21.6 22.2 12.7 13.1 32.7 22.5 18.3 -17.3	2025 2026 2027 2028 2029 -19.2 -19.6 -20.5 -21.0 -21.3 -5.0 -5.0 -5.1 -5.1 -5.1 -20.5 -20.0 -19.6 -19.1 18.7 -0.8 -0.8 -0.8 -0.7 -0.7 -3.0 -3.9 -3.2 -3.7 4.7 -1.5 -1.5 -1.6 -1.6 -1.6 -49.9 -50.8 -50.7 -51.3 -52.1 2025 2026 2027 2028 2029 4.0 -6.8 -17.2 -24.0 -261.0 0.1 0.1 0.03 0.0 0.0 0.0 0.0 15.6 -13.7 55.5 7.0 7.1 7.2 7.3 7.4 21.6 22.2 12.7 13.1 4.6 32.7 22.5 18.3 -17.3 -193.4	2025 2026 2027 2028 2029 2030 -19.2 -19.6 -20.5 -21.0 -21.3 -21.6 -5.0 -5.0 -5.1 -5.1 -5.1 -5.1 -5.1 -20.5 -20.0 -19.6 -19.1 -18.7 -18.2 -0.8 -0.8 -0.7 -0.7 -0.7 -3.0 -3.9 -3.2 -3.7 -4.7 -1.5 -1.5 -1.6 -1.6 -1.6 -1.7 -49.9 -50.8 -50.7 -51.3 -52.0 2020 2030 4.0 -6.8 -17.2 -24.0 -261.0 -27.9 0.1 0.1 0.03 0.0 0.0 0.0 0.0 0.0 15.6 -13.7 55.5 56.4 7.0 7.1 7.2 7.3 7.4 7.6 21.6 22.2 12.7 13.1 4.6 0.4	2025 2026 2027 2028 2029 2030 2031 -19.2 -19.6 -20.5 -21.0 -21.3 -21.6 -22.1 -5.0 -5.0 -5.1 -5.1 -5.1 -5.1 -5.1 -20.5 -20.0 -19.6 -19.1 -18.7 -18.2 -17.8 -0.8 -0.8 -0.8 -0.7 -0.7 -0.7 -0.7 -3.0 -3.9 -3.2 -3.7 -4.7 -4.7 -5.1 -1.5 -1.5 -1.6 -1.6 -1.6 -1.7 -1.7 -479 -50.8 -50.7 -51.3 -52.0 -52.3 -2025 2026 2027 2028 2029 2030 2031 4.0 -6.8 -17.2 -24.0 -261.0 -27.9 -291.7 0.1 0.03 0.0 0.0 0.0 0.0 0.0 0.0 0.1 0.1 0.03 0.0 0.0	2025 2026 2027 2028 2029 2030 2031 2032 -19.2 -19.6 -20.5 -21.0 -21.3 -21.6 -22.1 -22.5 -5.0 -5.0 -5.1 -5.1 -5.1 -5.1 -5.1 -5.1 -20.5 -20.0 -19.6 -19.1 -18.7 -18.2 -17.8 -17.8 -0.8 -0.8 -0.7 -0.7 -0.7 -0.7 -0.6 -3.0 -3.9 -3.2 -3.7 -4.7 -4.7 -5.1 -4.4 -1.5 -1.5 -1.6 -1.6 -1.6 -1.7 -1.7 -1.7 -49.9 -50.8 -50.7 -51.3 -52.0 -52.3 -52.2 2025 2026 2027 2028 2029 2030 2031 2032 4.0 -6.8 -17.2 -24.0 -261.0 -27.9 -291.7 -304.6 0.1 0.1 0.03 0.0 0	2025 2026 2027 2028 2029 2030 2031 2032 2033 -19.2 -19.6 -20.5 -21.0 -21.3 -21.6 -22.1 -22.5 -22.9 -5.0 -5.0 -5.1	2025 2026 2027 2028 2029 2030 2031 2032 2033 2034 -19.2 -19.6 -20.5 -21.0 -21.3 -21.6 -22.1 -22.5 -22.9 -23.3 -5.0 -5.0 -5.1	2025 2026 2027 2028 2029 2030 2031 2032 2033 2034 2035 -19.2 -19.6 -20.5 -21.0 -21.3 -21.6 -22.1 -22.5 -22.9 -23.3 -23.8 -5.0 -5.0 -5.1	2025 2026 2027 2028 2029 2030 2031 2032 2033 2034 2035 2036 -19.2 -19.6 -20.5 -21.0 -21.3 -21.6 -22.1 -22.5 -22.9 -23.3 -23.8 -24.4 -5.0 -5.0 -5.1	2025 2026 2027 2028 2029 2030 2031 2032 2033 2034 2035 2036 2037 -19.2 -19.6 -20.5 -21.0 -21.3 -21.6 -22.1 -22.5 -22.9 -23.3 -23.8 -24.4 -24.8 -5.0 -5.0 -5.1	2025 2026 2027 2028 2029 2030 2031 2032 2033 2034 2035 2036 2037 2038 -19.2 -19.6 -20.5 -21.0 -21.3 -21.6 -22.1 -22.5 -22.9 -23.3 -23.8 -24.4 -24.8 -25.3 -5.0 -5.0 -5.1	2025 2026 2027 2028 2029 2030 2031 2032 2033 2034 2035 2036 2037 2038 2039 -19.2 -19.6 -20.5 -21.0 -21.3 -21.6 -22.1 -22.5 -22.9 -23.3 -23.8 -24.4 -24.8 -25.3 -25.8 -5.0 -5.0 -5.1

PJM Membership Cost Analysis - Case 4: High Fuel; With CO2 Reductions Regulations (\$M)

Costs	2025	2026	2027	2028	2029	2030	2031	2032	2033	2034	2035	2036	2037	2038	2039	2040
PJM Admin Fee Cost	-19.2	-19.6	-20.5	-21.0	-21.3	-21.6	-22.1	-22.5	-22.9	-23.3	-23.8	-24.4	-24.8	-25.3	-25.8	-26.4
PJM Energy Uplift (BOR) Cost	-5.0	-5.0	-5.1	-5.1	-5.1	-5.1	-5.1	-5.1	-5.1	-5.1	-5.1	-5.1	-5.1	-5.1	-5.1	-5.1
PJM Transmission Expansion Cost	-20.5	-20.0	-19.6	-19.1	-18.7	-18.2	-17.8	-17.8	-17.8	-17.8	-17.8	-17.8	-17.8	-17.8	-17.8	-17.8
LG&E/KU Internal Implementation	-0.8	-0.8	-0.8	-0.7	-0.7	-0.7	-0.7	-0.6	-0.6	-0.6	-0.6	-0.6	-0.6	-0.6	-0.5	-0.5
LG&E/KU Lost Transmission Revenue	-3.0	-3.9	-3.2	-3.7	-4.7	-4.7	-5.1	-4.4	-4.6	-4.3	-3.8	-4.1	-6.7	-6.4	-5.7	-8.6
LG&E/KU Lost Joint Party Settlement Revenue	-1.5	-1.5	-1.6	-1.6	-1.6	-1.7	-1.7	-1.7	-1.8	-1.8	-1.8	-1.9	-1.9	-1.9	-2.0	-2.0
	-49.9	-50.8	-50.7	-51.3	-52.1	-52.0	-52.3	-52.2	-52.7	-52.9	-52.9	-53.8	-56.8	-57.1	-56.9	-60.5

Benefits	2025	2026	2027	2028	2029	2030	2031	2032	2033	2034	2035	2036	2037	2038	2039	2040
PJM Energy Market Benefits/(Costs)	194.7	265.3	306.3	251.8	-140.1	-143.7	-182.9	-179.6	-146.2	162.0	-208.8	-493.6	-309.1	-315.2	-81.4	-184.9
PJM Capacity Market Benefits/(Costs)	0.1	0.1	0.03	0.0	0.0	0.0	0.0	0.0	0.0	0.0	0.0	0.0	0.0	0.0	0.0	0.0
Avoided Capacity Savings	0.0	0.0	15.6	-13.7	55.5	56.4	55.3	54.2	48.3	-60.7	-27.1	108.2	72.7	95.1	-0.9	217.8
Avoided Fees (FERC, TVA RC, ITO, TEE)	7.0	7.1	7.2	7.3	7.4	7.6	7.7	7.7	7.7	7.8	7.8	7.8	7.8	7.9	7.9	7.9
LKE Elimination of De-Pancaking	21.6	22.2	12.7	13.1	4.6	0.4	0.4	0.4	0.4	0.4	0.4	0.4	0.4	0.4	0.4	0.4
	223.4	294.7	341.8	258.5	-72.6	-79.3	-119.5	-117.3	-89.7	109.5	-227.7	-377.1	-228.1	-211.8	-73.9	41.3
Net Benefits/(Costs)	173.5	243.9	291.1	207.2	-124.7	-131.4	-171.8	-169.5	-142.4	56.6	-280.6	-430.9	-284.9	-268.9	-130.8	-19.2

Appendix 2 Modeling Assumptions

	Assumed Retirement Year	Net Summer Capacity (MW)	Cumulative Capacity Assumed to be Retired (MW)
Mill Creek 1	2024	300	300
Haefling 1	2025	12	312
Haefling 2	2025	12	324
Paddy's Run 12	2025	23	347
E W Brown 3	2028	412	759
Mill Creek 2	2028	297	1,056
E W Brown 9	2034	121	1,177
Ghent 1	2034	475	1,652
Ghent 2	2034	485	2,137
E W Brown 8	2035	121	2,258
E W Brown 10	2035	121	2,379
E W Brown 11	2036	121	2,500
Ghent 3	2037	481	2,981
Ghent 4	2037	478	3,459
E W Brown 6	2039	146	3,605
E W Brown 7	2039	146	3,751
Mill Creek 3	2039	391	4,142
Mill Creek 4	2039	477	4,619

Assumed LG&E/KU Unit Retirement Schedule through 2040

National CO₂ Emissions Reductions Regulations

To demonstrate the impact of potential CO₂ emissions reductions regulations, the Companies assumed in some cases a CO₂ reduction pathway that is consistent with an illustrative pathway proposed by the Intergovernmental Panel on Climate Change's ("IPCC") to limit global warming to 1.5 degrees Celsius.⁴² The following table approximates this assumed pathway of annual CO₂ reductions from 2010 levels.

-19%
-23%
-28%
-32%
-37%
-41%
-44%
-47%
-50%
-53%
-57%
-60%
-63%
-66%
-69%
-72%

Assumed CO₂ Reduction Pathway from 2010 Levels

⁴² IPCC describes its "P3" pathway as "A middle-of-the-road scenario in which societal as well as technological development follows historical patterns. Emissions reductions are mainly achieved by changing the way in which energy and products are produced, and to a lesser degree by reductions in demand." See p. 14 of IPCC's 2018: Summary for Policymakers in: *Global Warming of 1.5°C. An IPCC Special Report on the impacts of global warming of 1.5°C above pre-industrial levels in the context of strengthening response to climate change, sustainable development, and efforts to eradicate poverty at https://doi.org/10.1017/9781009157940.001*.

Expansion Unit Costs

Guidehouse based their assumptions for the capital and operating costs shown in the following two tables on the National Renewable Energy Laboratory's 2022 Annual Technology Baseline.

	Solar	Wind	Battery Storage (4 hr.)	Battery Storage NGCC (8 hr.)		SCCT	Advanced NGCC
2025	982	1,206	1,104	1,968	941	818	4,561
2026	936	1,156	1,057	1,866	934	809	4,561
2027	891	1,106	1,015	1,778	927	798	4,561
2028	846	1,056	968	1,684	921	792	4,561
2029	800	1,006	931	1,601	916	785	4,561
2030	754	956	895	1,525	912	781	4,561
2031	748	946	884	1,507	907	775	4,561
2032	741	937	873	1,487	903	771	4,561
2033	734	927	862	1,468	899	766	4,561
2034	728	918	850	1,449	896	763	4,561
2035	721	908	839	1,430	891	759	4,561
2036	714	899	828	1,411	888	754	4,561
2037	707	889	817	1,392	884	750	4,561
2038	701	879	806	1,373	880	747	4,561
2039	694	870	794	1,354	876	742	4,561
2040	687	860	783	1,335	873	738	4,561

Generation Expansion Unit Capital Costs (Real 2020 \$/kW)

	Solar	Wind	Battery Storage (4 hr.)	Battery Storage (8 hr.)	NGCC	SCCT	Advanced NGCC
2025	18.00	27.52	29.00	29.00	12.26	7.04	25.00
2026	18.00	27.52	29.00	29.00	12.26	7.04	25.00
2027	18.00	27.52	29.00	29.00	12.26	7.04	25.00
2028	18.00	27.52	29.00	29.00	12.26	7.04	25.00
2029	18.00	27.52	29.00	29.00	12.26	7.04	25.00
2030	18.00	27.52	29.00	29.00	12.26	7.04	25.00
2031	18.00	27.52	29.00	29.00	12.26	7.04	25.00
2032	18.00	27.52	29.00	29.00	12.26	7.04	25.00
2033	18.00	27.52	29.00	29.00	12.26	7.04	25.00
2034	18.00	27.52	29.00	29.00	12.26	7.04	25.00
2035	18.00	27.52	29.00	29.00	12.26	7.04	25.00
2036	18.00	27.52	29.00	29.00	12.26	7.04	25.00
2037	18.00	27.52	29.00	29.00	12.26	7.04	25.00
2038	18.00	27.52	29.00	29.00	12.26	7.04	25.00
2039	18.00	27.52	29.00	29.00	12.26	7.04	25.00
2040	18.00	27.52	29.00	29.00	12.26	7.04	25.00

Generation Expansion Unit Fixed Operating & Maintenance Costs (Real 2020 \$/kW-yr.)

Inflation

To convert between real and nominal dollars, Guidehouse assumed the following inflation rates.

Annual Inflation

2021	4.3%	2031	2.4%
2022	6.6%	2032	2.3%
2023	1.7%	2033	2.3%
2024	3.5%	2034	2.3%
2025	3.5%	2035	2.3%
2026	3.5%	2036	2.3%
2027	2.8%	2037	2.3%
2028	2.4%	2038	2.3%
2029	2.4%	2039	2.3%
2030	2.4%	2040	2.3%



ABOUT GUIDEHOUSE

Guiding with Confidence. Navigating Futures Forward. Through our client relationships and respected work, we are forging the path toward a healthier and safer future. Our work is built upon our high quality standards and strong culture, and inspired by the foundation we have built. At Guidehouse, we serve public and commercial segments with integrity, innovation, and excellence. We call this the Next Generation Consultancy and see our platform as the future of consulting around the world.

Navigating our clients to a future that is more productive, sustainable, healthy, and resilient is what we do every day. For more information, please visit <u>www.guidehouse.com</u>.



Guidehouse-at-a-Glance



Energy, Sustainability, and Infrastructure. With over 700 consultants, our global Energy, Sustainability, and Infrastructure segment is the strongest in the industry. We are:



- A diverse, inclusive team of 700+ globally
- Go-to partner for leaders creating sustainable, resilient communities and infrastructure
- Trusted advisors to utilities and energy companies, large corporations, investors, NGOs, and the public sector

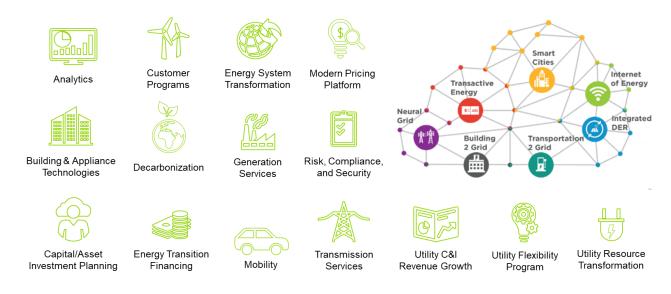


- Combining our passion, expertise, and industry relationships to forge a resilient path toward sustainability for our clients
- Enabling clients to reach their ambitions through transformation



Our Solutions Evolve Around the Energy Cloud. These solutions focus your most

pressing needs to help you thrive in the rapidly changing environment.





Core Capabilities. Our core capabilities support our solution offerings and organized through Communities of Practice.

ENERGY

SUSTAINABILITY



INFRASTRUCTURE

- ✓ Market Research
- ✓ Organizational Transformation
- ✓ Carbon Pricing Design
- ✓ Customer Engagement Solutions
- ✓ Data Analytics & Modeling
- ✓ Design Thinking
- ✓ Energy Systems Modernization
- ✓ Enterprise Risk Management & Security

- ✓ Emerging Technology Program Support
- ✓ Generation Strategy & Advisory
- ✓ R&D Program Planning & Evaluation
- ✓ Corporate Climate Plan Advisory
- ✓ Policy & Regulation Advisory
- Utility Strategy Development
- ✓ Regulatory Support Services

- ✓ Renewables Integration
- ✓ Clean Energy Programs Design & Evaluation
- ✓ Procurement Strategy Planning
- ✓ Large-Scale Program Management
- ✓ Wholesale Market Analysis





Prepared for:



Submitted by: Guidehouse, Inc. 1200 19th Street NW Suite 700 Washington, DC 20036

202.973.2400 Guidehouse.com

October 2022

©2022 Guidehouse Inc.



TABLE OF CONTENTS

Notice of Confidentiality and Limitation of Liability Di	sclaimer1-1
Executive Summary	1-2
Study Scope and Purpose	
Modeling Approach	
Results	
1. PJM Market Summary	1-6
1.1 History and Market Overview	
1.2 Supply	
1.2.1 Current Mix	
1.2.2 Generation Addition and Retirement Trends	
1.2.3 Related Policies	
1.3 Demand	
1.3.1 Market Players	
1.3.2 Historical Demand	
1.3.3 Demand Response and Energy Efficiency Program	
1.4 Demand and Supply Balance	
1.5 Transmission	
1.5.1 Existing Transmission System 1.5.2 Planned Transmission Projects	
1.6 Markets	
1.6.1 Capacity Market	
1.6.2 Ancillary Services Market	
1.7 Fuels	
1.7.1 Natural Gas – PJM Market	
2. Study Background, Assumptions, and Methodolog	y 2-29
2.1 Study Scope and Purpose	2-29
2.2 Market Outlooks	
2.2.1 Case 1: Baseline	
2.2.2 Case 2: Emission Reduction	
2.2.3 Case 3: High Fuel Prices	
2.2.4 Case 4: High Gas with Additional Emission Regula	
2.3 Modeling Approach	
2.3.1 Production Cost Modeling	
2.3.2 Areas	
2.3.3 Load Forecast	
2.3.4 Hurdle Rates 2.3.5 Reserves	
2.3.6 Fuel Prices	
2.3.7 Interchange Limits	
2.3.8 Carbon Regulation Cases and Carbon Prices	
2.3.9 Capacity Prices	2-34
3. Capacity Expansion	3-35
3.1 Standalone Build	3-35



3.2 RTO Build	
3.3 Carbon PJM Build	3-39
4. PJM Evaluation	4-41
4.1 Benefits/Costs from Joining PJM	4-41
4.1.1 Adjusted Production Cost Impacts	
4.1.2 Imports and Exports	
4.1.3 Annual LG&E / KU generation by technology	
4.1.4 Annual emissions by generators within LG&E / KU's service territory	4-51
4.1.5 Capacity Prices	4-52
Appendix A: Fuel Prices	4-55
Appendix B: Capacity Additions and Retirements	
	4-67
Appendix B: Capacity Additions and Retirements Appendix C: Production Costs	4-67 4-1
Appendix B: Capacity Additions and Retirements	4-67 4-1 4-1
Appendix B: Capacity Additions and Retirements Appendix C: Production Costs	4-67 4-1 4-1 4-5
Appendix B: Capacity Additions and Retirements Appendix C: Production Costs	4-67 4-1 4-5 4-1
Appendix B: Capacity Additions and Retirements Appendix C: Production Costs	4-67 4-1 4-5 4-5 4-1



NOTICE OF CONFIDENTIALITY AND LIMITATION OF LIABILITY DISCLAIMER

NOTICE

Guidehouse has provided the information in this publication for LG&E and KU, and has provided this information for informational purposes only. The information has been obtained from sources believed to be reliable; however, Guidehouse does not make any express or implied warranty or representation concerning such information. Any market forecasts or predictions contained in the publication reflect Guidehouse's current assumptions and expectations based on market data and trend analysis. This analysis is not intended to develop LG&E and KU's optimal future capacity plan. Market predictions and expectations are inherently uncertain and actual results may differ materially from those contained in the publication. Guidehouse and its subsidiaries and affiliates hereby disclaim liability for any loss or damage caused by errors or omissions in this publication.

Any reference to a specific commercial product, process, or service by trade name, trademark, manufacturer, or otherwise, does not constitute or imply an endorsement, recommendation, or favoring by Guidehouse.



EXECUTIVE SUMMARY

Study Scope and Purpose

LG&E / KU engaged Guidehouse to inform and educate the company regarding the potential costs and benefits of joining PJM. This study simulated two cases: (1) the SA Case in which LG&E / KU remains a standalone balancing authority, and (2) the RTO Case in which LG&E / KU joins PJM.

Both the Status Quo and the RTO cases considered four market outlooks:

- Case 1: A baseline market scenario based on Guidehouse's Spring 2022 Reference Case and LG&E / KU provided fuel prices
- Case 2: A case in which national CO2 emissions reduction regulations are assumed
- Case 3: High fuel with no additional carbon emission regulations
- Case 4: High fuel with additional carbon emission regulations

The study evaluates the implications of LG&E / KU joining PJM with respect to production costs, import and export volumes, generation, emissions, and capacity prices.

Modeling Approach

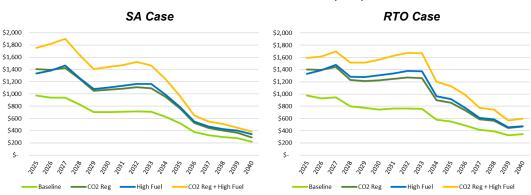
The benefits and costs to LG&E/KU customers of each alternative were evaluated by comparing a business-as-usual or status-quo case to a case in which LG&E / KU joins PJM. Given the complexity of obtaining necessary approvals and preparing for full operational integration for these alternatives, the study uses 2025 as the start year for entry. The benefits and costs are reported in terms of real 2020 dollars over the 2025 to 2040 period.



Results

Adjusted Production Costs

Joining an RTO creates more opportunities for purchases and sales and allows generators to operate more efficiently, resulting in adjusted production cost savings, or dispatch benefits, and are assessed using PSO by comparing the SA Case to a case in which LG&E / KU is part of PJM (the Join PJM case).



Annual Production Costs (\$mil)

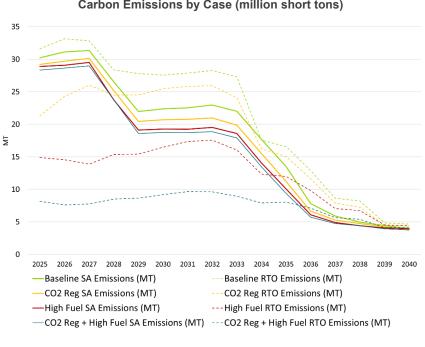
Generation, Imports, and Exports

LG&E / KU's generation is significantly lower in the RTO cases than in the SA cases between 2025-2027 because it is optimal for LG&E / KU to import power to serve its load. LG&E / KU's generation increases and total generation by the end of the forecast period is approximately equal among all cases.

Carbon Emissions

Differences in carbon emissions are most pronounced in the near term and between RTO cases than SA cases, reflecting the differences in generation. In the long-term, total emissions become relatively constant between cases.



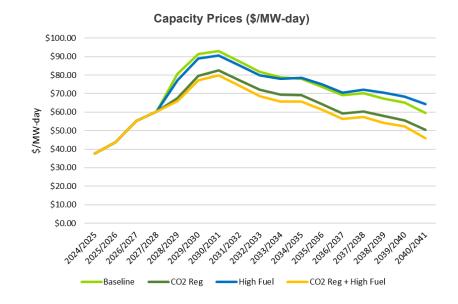


Carbon Emissions by Case (million short tons)

Capacity Prices

Generally, capacity prices follow PJM's reserve margins. Short-term RTO capacity prices clear in the \$41/MW-day to \$48/MW-day range, which follows the trend of the 2023/2024 auction and remains depressed. The high fuel prices somewhat affect the results, however the high fuel prices and efficient CC operations largely offset with respect to capacity prices.







1. PJM MARKET SUMMARY

This section of the report provides a historical overview of the PJM market and trends. Any forecasts that appear in this section are as reported by third parties or the regional transmission organization (RTO) itself and do not necessarily reflect Guidehouse's assumptions.

1.1 History and Market Overview

PJM is an RTO that manages grid operations and wholesale electricity markets for over 65 million people in all or parts of 13 states and the District of Columbia. PJM is composed of approximately 1,095 members, including power generators, transmission owners, electricity distributors, power marketers, and large consumers. PJM dispatches approximately 185,769 MW of generating capacity and has more than 84,236 miles of transmission lines. The region had a 2021 peak demand of 151,680 MW.¹

An overview of characteristics of the PJM market is provided below in Table 1 and load zones are shown in Figure 1.

Market Feature	Summary of PJM
Footprint	All or parts of Delaware, Illinois, Indiana, Kentucky, Maryland, Michigan, New Jersey, North Carolina, Ohio, Pennsylvania, Tennessee, Virginia, West Virginia, and the District of Columbia.
Customers Served	Approximately 65 million.
Peak Load	Summer peaking system with a 2021 summer peak of 151,680 MW
Installed Capacity	Installed capacity of approximately 185,769 MW. Fuel mix: 26% coal, 46% gas, 17% nuclear, 3% oil, 5% hydro, 1.4% wind, 0.4% solid waste, and 1.1% solar.
Energy Market	Day-ahead market incorporates bilateral contracts and competitive market results. Real-time market calculated every 5 minutes based on actual grid operating conditions.
Congestion Management and	PJM's board has approved several upgrade projects to increase the west-to- east transfer capability, reduce congestion along the eastern coastline, and allow new and more efficient generation resources to connect to the electric grid.
Hedging	Financial Transmission Rights are available to hedge against the economic effects associated with transmission congestion and provide financial instruments to arbitrage differences between expected and actual day-ahead transmission congestion.

Table 1. PJM Market Highlights

¹ PJM. State of the Market Report for PJM 2021.



Market Feature	Summary of PJM		
Ancillary Services	 Three markets for ancillary services: regulation and reserve markets are optimized with the energy market simultaneously to minimize costs to the grid and are cleared on a real-time basis; day-ahead scheduling reserve market obtains supplemental 30-minute reserves that are potentially necessary to resolve unanticipated system conditions throughout the actual operating day. In PJM's Reliability Pricing Model (RPM), auctions are held 3 years in advance of delivery to procure enough capacity to meet estimated demand, plus a targeted 14.8% installed reserve margin. The cost of the winning bids is allocated among load-serving entities (LSEs). 		
Capacity Market			
Renewable Portfolio Standards ²	Delaware: 40% by 2035 Illinois: 50% by 2040 Maryland: 50% by 2030 New Jersey: 50% by 2030 Ohio: 8.5% by 2026 Virginia: 100% by 2050	District of Columbia: 50% by 2032 Indiana: 10% by 2025 (voluntary) Michigan: 15% by 2021 North Carolina: 12.5% by 2021 Pennsylvania: 18% by 2021	

² PJM. Comparison of Renewable Portfolio Standards (RPS) Programs in PJM States.

©2022 Guidehouse Inc.



Market Feature	Summary of PJM
	Delaware: No mandatory EERS. Voluntary energy savings targets for 2020-2022: 0.7% of total electric sales for electric utilities 0.2% total gas sales for natural gas utilities
	Illinois: Electric: Vary by utility, cumulative reductions of 16% or 21.5% by 2030; incremental annual savings of 1.5% by 2019 for gas utilities
	Indiana: Energy Efficiency Resource Standards repealed in 2014 and replaced in 2015 with measures within the integrated resource plan (IRP) regulations
	Maryland: 0.2% incremental annual savings in 2016 ramping up by 0.2% per year to 2% in 2023
Energy Efficiency Standards	Michigan: Annual savings of 1% for electricity and 0.75% for natural gas. Targets terminate in 2021 for non-rate regulated utilities, representing ~10% state load. Financial incentives under PA 342 have spurred utilities to pursue 1.5% annual electric savings. Recent IRPs call for 2% savings for 2021 and beyond
	New Jersey: Standards enacted in 2018 requiring 2% electric and 0.75% gas savings goals by 2023
	North Carolina: Energy efficiency is eligible for up to 25% of the 2012-2018 targets and at 40% of the 2021 target
	Ohio: State EERS effectively terminated by HB 6 in 2019; once 17.5% cumulative energy savings is reached (anticipated in 2020), EE program is scheduled to end at end of 2020.
	Pennsylvania: Targets vary by utility and are equivalent to about 0.8% incremental annual savings through 2020
	Virginia: Dominion Energy required to achieve 1.25% energy savings in 2022 relative to a 2019 baseline and increases each year to 5% in 2025. Appalachian Power required to achieve 0.5% in 2022, relative to a 2019 baseline and increases each year to 2% in 2025.

Sources: Guidehouse, American Council for an Energy-Efficient Economy, DSIREUSA.org, PJM





Figure 1. PJM Load Zones

Source: PJM

1.2 Supply

1.2.1 Current Mix

In PJM, independent power producers and utilities own approximately 72% and 23% of generation capacity, respectively. The generation is widely held in PJM, but the largest generation owners are the integrated utilities (e.g., AEP, Dominion, Exelon). PJM's generation portfolio relies on coal, gas combined cycle (CC), and nuclear resources for baseload energy. Peaking capacity is primarily met by natural gas as seen in Figure 2. Natural gas-fired power plants, which are generally located in eastern PJM and near metropolitan areas, accounted for over 46% of PJM's installed capacity and about 36% of energy production so far in 2022. Nuclear generation, on the other hand, accounted for 17% of capacity but provided 32% of generation. Coal generation, which is mainly located in Western PJM, accounted for 26% of total installed capacity and 24% of energy production.



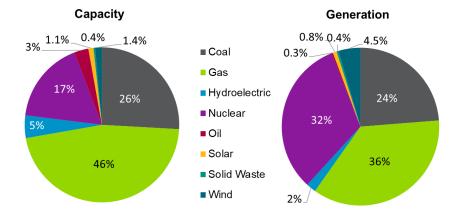


Figure 2. 2021 Installed Capacity and Generation by Fuel Type

Source: Guidehouse (Data from 2022 PJM Quarterly State of the Market Report Q1)

Over 70% of PJM's current coal fleet is over 40 years old, just under 90% of installed natural gas energy capacity was built after 1990. New natural gas capacity is comprised of CC units and CCGT peakers. PJM's entire wind and solar fleet was built after 1990.

1.2.2 Generation Addition and Retirement Trends

Figure 3 shows recent additions and retirements to PJM's installed capacity. Most of the capacity brought online between 2012 and 2022 consisted of natural gas CCs as gas prices continue to fall. Environmental regulations resulted in a significant number of recent and pending coal retirements. Approximately 39 GW of generation has retired from 2011 to 2021, of which 29.8 GW were coal assets. Continued coal retirements are expected over the next decade due to poor economics for coal plants, primarily driven by environmental regulations. For example, the recently passed VCEA requires Dominion and APCo to retire all coal-fired generating units in Virginia by 2025.³

³ With the exception of any coal-fired electric generating units which are jointly owned with an electric co-op or are owned and operated by Dominion in the coalfield region of Virginia that co-fire with biomass.



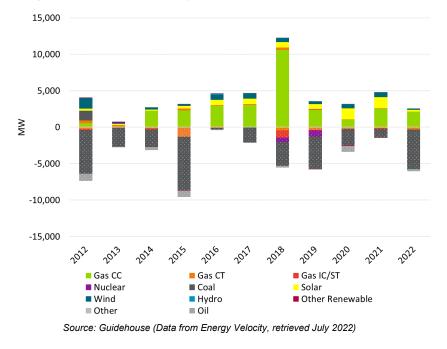


Figure 3. Generation Capacity Additions and Retirements Since 2012⁴

1.2.3 Related Policies

1.2.3.1 Renewable Portfolio Standards

Renewable Portfolio Standards (RPS) are policies that require suppliers or load-serving entities within the state to obtain a minimum percentage of their sales from certain renewable energy resources by a specified date or face penalties. RPS currently exist in places in 10 states and the District of Columbia within PJM's territory, as shown in Table 2. However, the majority of some of these states fall within the service territories of other ISO/RTOs. The states with RPS policies that currently impact PJM are Delaware, Maryland, New Jersey, Virginia, and the District of Columbia.

		Table 2. FJM RFS Requirements by State				
	State	PJM (Tier 1 Standards)	Carve-outs or specified targets (if applicable)			
	Delaware	25% by 2025	3.5% solar PV by 2025			
	Illinois	25% by 2025	6% solar PV			
	Maryland	52.5% by 2030 (Increased RPS from 23.2% in 2019)	14.5% solar target			

Table 2.	PJM	RPS	Requirements	by	State
----------	-----	-----	--------------	----	-------

⁴ 2022 additions and retirements are current as of July 2022

©2022 Guidehouse Inc.



New Jersey	52.5% by 2030 (Increased RPS from 20.975% in 2018)	5.1% solar carve-out by 2022		
North Carolina	12.5% by 2021	0.2% Solar by 2021		
Pennsylvania	18% by 2021	0.5% solar by 2021		
District of Columbia	100% renewable energy by 2032	5.5% solar by 2032		
Indiana	10% by 2025 (voluntary)	•		
Michigan	15% by 2021	•		
Ohio	8.5% by 2026	-		
Virginia	100% by 2050	-		

Source: Comparison of Renewable Portfolio Standards (RPS) Programs in PJM States

In 2019, the passage of HB 6 in Ohio effectively repealed the state's RPS, with the solar requirement phasing to 0% by 2027. The bill replaced the RPS with a program which will subsidize two nuclear and two coal plants. The bill will provide \$1 billion in funding for both Davis-Besse and the Perry Nuclear Plants, as well as provide funding to two Ohio Valley Electric Corporation coal plants through 2027.

Ohio was under scrutiny in July 2020 as a bribery scandal was uncovered surrounding the proposal to repeal House Bill 6 (HB 6). Allegations arouse that FirstEnergy paid approximately \$60 million to Generation Now, an organization affiliated and controlled by then Speaker of the Ohio House of Representatives Larry Householder. Federal agents quickly arrested Householder on charges of organizing a years-long criminal conspiracy which offered billions of taxpayer dollars to keep bankrupt FirstEnergy from closing its nuclear plants.

As of July 2022, HB6 remains in place. Supporters say the bill saves money on electric bills due to cuts to the clean energy mandates. Opponents argue the RPS was a cost benefit to the bottom line of electric bills. An additional charge of \$2.35 a month appeared on ratepayer bills beginning January 2021.

1.2.3.2 Regional Greenhouse Gas Initiative

Connecticut, Delaware, Maine, Maryland, Massachusetts, New Hampshire, New Jersey, New York, Rhode Island, Vermont, and Virginia are members of the Regional Greenhouse Gas Initiative (RGGI), a cap-and-trade program to curb CO₂ emissions. Virginia passed the Virginia Clean Energy Economy Act of 2020 (SB 851), which approved the state joining RGGI, with participation beginning January 1, 2021.

In 2019, Pennsylvania Gov. Wolf (D) issued an Executive Order directing the Pennsylvania Department of Environmental Protection (DEP) to propose rules to significantly reduce carbon emissions and join RGGI. In September 2020, the Pennsylvania Environmental Quality Board (EQB) voted to move forward with the state joining RGGI in 2022. However, in April 2021, the Pennsylvania Senate passed Senate Bill 119 requiring legislative approval for the state to enter into a carbon pricing program like RGGI. Pennsylvania continues to host stakeholder meetings as it moves forward with the approval process. In a similar vein, North Carolina's Environmental Management Commission voted, in July 2021, to begin the rule-making process in order to join RGGI. Two days later, the North Carolina House passed House Bill 951 which also stipulates legislative approval for joining RGGI. Guidehouse's Fall 2021 Reference Case does not currently



include Pennsylvania nor North Carolina in its RGGI price forecast; however, Guidehouse continues to monitor regulatory and legislative developments.

There have been 56 RGGI auctions held to date; the clearing price for the June 2022 auction was \$13.90/ton, which was higher than the March 2022 clearing price of \$13.50/ton, and significantly higher than the clearing price of \$7.97/ton in June 2021. This marked increase in price may be in response to uncertainty about the future of a few participants in RGGI (namely Virginia, North Carolina, and Pennsylvania), as well as the retirement of Indian Point and the end of a COVID Iull. The combination of these factors may have led to some confusion in the market and subsequently applied an upward pressure on prices. As seen in Figure 4, prices dropped sharply in 2017 mainly due to relatively low demand for RGGI allowances but began to rebound in subsequent years as interest from compliance entities increased. An important aspect of the RGGI auction is the cost containment reserve (CCR), which enables a fixed quantity of allowances to be held in reserve and made available if allowance prices are to exceed a predefined price level, or price ceiling. In 2021, the CCR price trigger was \$13/ton, so as a result, 3,919,482 allowances were sold in the December 2021 auction. Before that auction, the CCR had only been used twice, in the 23rd and 29th auctions. The CCR price trigger increases by 7% per year from the \$13/ton 2021 level.

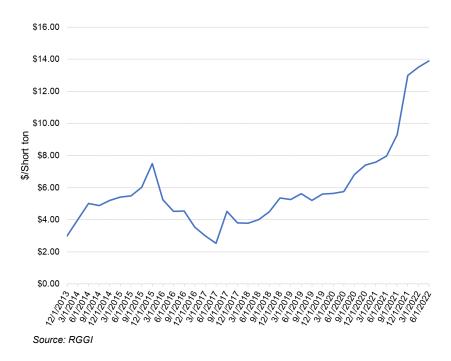


Figure 4. RGGI Clearing Price Auction Results (\$/Short ton)

The economic impact of RGGI on affected fossil fuel generators will be the added cost of the CO₂ allowances to the energy production (bid) cost of these generators. The estimated impacts of the RGGI program on generation resources have been minimal to date, and the cost to consumers has been offset by investment of funds raised by RGGI's in-state energy efficiency programs. The overall cost to consumers could change as the emissions cap is lowered.



1.3 Demand

1.3.1 Market Players

The 2022 mean and peak load for PJM's 20 load zones are shown below in Figure 5. AEP has the highest zonal peak load and average load, followed by ComEd and Dominion (DOM).

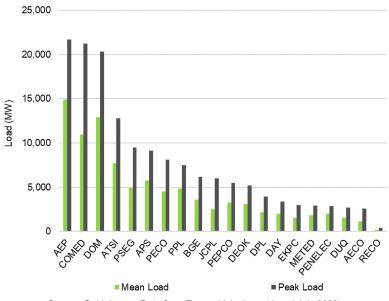


Figure 5. 2021 Average and Peak Demand by Load Zone (MW)

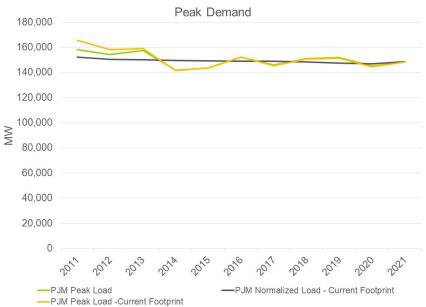
Source: Guidehouse (Data from Energy Velocity, retrieved July 2022)

The majority of demand is still served by incumbent utilities. Investor-owned utilities serve about two-thirds of demand, and cooperatives and municipals serve about 7% of demand, with the balance being served by deregulated providers and direct-use customers. About two-thirds of the states within PJM have retail competition (New Jersey, Maryland, the District of Columbia, Delaware, Pennsylvania, Ohio, Michigan, and Illinois), with the remaining states utilizing only regulated service providers. Virginia suspended deregulation in 2007, but loads that average more than 5 MW annually may still choose a deregulated provider.



1.3.2 Historical Demand

Figure 6 shows historical peak demand in PJM, including coincident peak, weather normalized and unrestricted peak. Summer coincident peak decreased significantly from 148,228 MW in 2019 to 141,449 in 2020, driven by the COVID-19 pandemic.





Source: Guidehouse (data from PJM State of the Market Reports and Energy Velocity, retrieved December 2021)

Flat load growth has been driven by energy efficiency in the recent years. PJM's 2022 Load Forecast Report projects 0.4% annual average growth for peak load and 0.8% annual average growth for net energy over the next 10 years for the whole RTO. 5

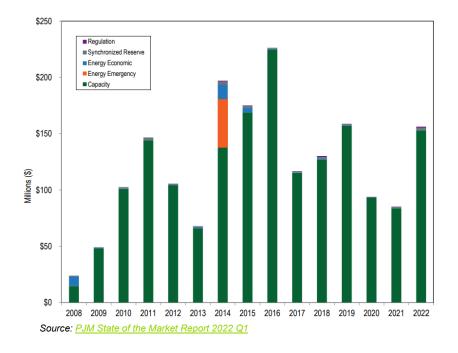
⁵ PJM. Load Forecast Report 2022

©2022 Guidehouse Inc.



1.3.3 Demand Response and Energy Efficiency Programs

PJM includes energy savings in its load forecast data reporting. As a result, Guidehouse follows this methodology and the load forecast is not impacted by energy efficiency. In PJM, the implementation of the Reliability Pricing Model (RPM) facilitated significant growth in demand-side participation in the capacity market. Demand response (DR) can bid into the energy market, curtail for emergency conditions only, or both. DR resources are generally used for emergency curtailment during periods of extremely high load. The majority DR revenue streams comes from capacity payments, as seen in Figure 7.



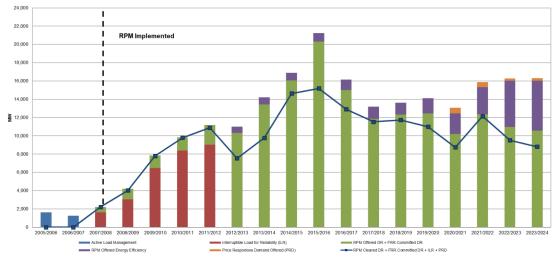


⁶ Capacity net revenue inclusive of capacity credits and charges

PJM assumes capacity value at \$50 MW-day (PJM does not know the value of capacity credits in the forward market prior to RPM; only a portion of capacity was purchased through the daily capacity market at the time).



Figure 8 indicates historical and forecast DR and energy efficiency capability by year. After years of steady increases, DR participation has decreased in the past three auctions due to recent caps on limited and extended summer DR, and mandates that DR providers offer increased assurance that they will be able to deliver the demand reductions promised in their offers.





PJM also operates an Economic Load Response Program (ELRP), which allows commercial and industrial customers to voluntarily reduce load during times when their bid exceeds the locational energy market price at that time. The estimated reduction in peak demand and energy consumption resulting from the ELRP program is shown in Table 3.

Source: PJM 2023/2024 RPM Base Residual Auction Results Report



Year	Average Registered Resources (MW)	Sum of Peak Reductions (MW)
2022*	2,390	44
2021	1,927	921
2020	2,040	196
2019	2,855	830
2018	2,606	758
2017	2,000	1,217
2016	2,547	1,451
2015	2,788	1,858
2014	2,732	1,739
2013	2,364	1,486
2012	2,175	1,942
2011	2,382	840

Table 3. PJM Economic Load Response Program⁷

Source: PJM State of the Market, Q1 2022

Peak reductions from the ELRP increased significantly from 2020 to 2021, going from a paltry 196 MW in 2020 to 921 MW. 2021 is a return to comparable levels like those seen before the COVID-19 Pandemic. The first nine months of 2020 had the lowest economic load response since 2010, driven by reduced demand due to COVID. Guidehouse expects 2022 peak reductions to be similar to those seen in 2021.

1.4 Demand and Supply Balance

The demand and supply balance for PJM is shown in Figure 9. PJM currently has an installed reserve margin (IRM) target of 14.8% and historically has been well overbuilt with reserve margins of over 30%. The excess generation capacity is caused in large part by slow demand growth in recent years, growth of new natural gas generation and renewables relative to retirements, and the growth of demand-side resources. On a localized basis, resources are more concentrated in western PJM, while many of the load centers are further east.

However, expansion of transmission and generation in eastern parts of PJM is space-constrained due to higher population densities. From a reliability perspective, these areas are expected to continue to rely on capacity from other regions. This is enabled by a transmission system that allows the transfer of energy from the midwestern and western portions of PJM into the east. However, transmission requirements could change over time, depending on where coal retirements and replacement generation are ultimately located.

⁷ 2022 values represent the first three months of 2022 through March





Figure 9. PJM Demand and Supply Balance

1.5 Transmission

1.5.1 Existing Transmission System

The existing PJM transmission system contains more than 85,000 miles of transmission lines and 6,650 substations, interconnecting with more than 185,769 MW of power generation, as shown in Figure 10.





©2022 Guidehouse Inc.

Source: Guidehouse (data from PJM State of the Market Reports)



Source: PJM 2021 RTEP

Transmission capacity between the eastern and western parts of PJM is constrained at several points, the most significant being the Eastern Interface connecting PJM East to the rest of the RTO. During off-peak times when the system is not constrained, electricity market prices in PJM East are often set by imports of thermal from the western parts of PJM. However, during on-peak times when imports are limited by the capacity of the Eastern Interface, more expensive local peaking units often set electricity market prices in PJM East. As a result, on-peak prices are often higher in PJM East than in the rest of PJM. PJM estimates that this congestion has cost between \$0.5B to \$2.05B per year since 2008.⁸

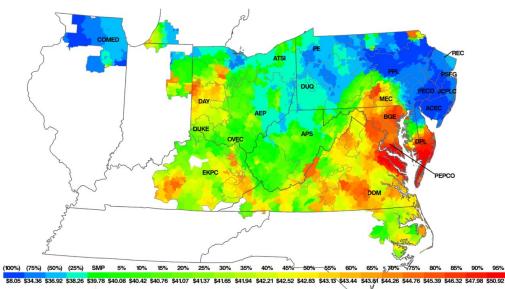


Figure 11. Real-Time Load Weighted LMPs 2021

Source: PJM State of the Market 2021

Transmission expansion in PJM East is limited by the challenges associated with building near population centers. New transmission and generation developments require ample space and accessibility-scarce resources in this part of the country. This makes resources within the constrained area best-positioned to serve load during on-peak hours.

1.5.2 Planned Transmission Projects

PJM bulk electric system (BES) baseline and networks upgrade projects are implemented to ensure compliance with PJM and NERC standards. The Regional Transmission Expansion Plan (RTEP) process identifies transmission system addition and improvement projects needed to serve customers. These projects include power line enhancements that increase line stability and reliability, new lines, transformers, and existing line up rates, and bus configurations to accommodate increased power flow. In 2021, the PJM

⁸ PJM State of the Market 2021



Board approved 118 new baseline projects for an estimated \$920M. Of the total amount approved for transmission upgrades, the majority (\$478M) was driven by transmission owner needs, namely from AEP, Dominion and AMPT. The next largest drivers for transmission project approval were baseline deliverability and generator deactivation.

1.6 Markets

1.6.1 Capacity Market

PJM has operated the Reliability Pricing Model (RPM) capacity market since June 2007. LSEs are required to procure enough capacity to meet demand, plus a reserve margin, under the RPM. Capacity is procured through annual Base Residual Auctions (BRAs) three years in advance of the delivery year, which runs from June through May. First, Second and Third Incremental Auctions (IAs) are held 20 months, 10 months and 4 months ahead of the delivery year. Adjustments to capacity procurement are made during the IAs. By far the largest volume of capacity credits are settled in the BRAs.

The PJM Capacity Market hosted its most recent BRA in May 2022 for the 2023/2024 delivery year. The RTO clearing price fell to \$34.13/MW-day in this auction compared to \$50/MW-day in the 2022/2023 auction, which was held in May 2021. This was the lowest RTO clearing price since the 2013/2014 delivery year. It is important to note that PJM recently amended its Minimum Offer Price Rule (MOPR) in order to better accommodate renewable generation in the region. Originally, the PJM MOPR actually excluded new renewables that generated renewable energy credits (RECs) from bidding a price reflecting REC revenue or other subsidies. This was done in an attempt to mitigate the price-suppressive effects state-subsidized resources, especially nuclear plants and renewables, have in the capacity market. This would have effectively excluded renewables from participating in the capacity market at all. The new MOPR applies only to resources that exercise market power or receive conditioned state support. PJM defines conditioned state support as any state policies that, "improperly interfere with bidding in PJM's capacity market and FERC's ratemaking authority." In PJM's most recent auction, held in June 2022, the new less restrictive MOPR only applied to seven resources representing 76 MW. The auction saw a 25% increase in solar resources that cleared as well as an additional 5,315 MW of nuclear compared to the previous auction. Wind resources actually saw a decrease in cleared capacity, but that is due to the fact that fewer wind resources offered into the auction. Clearing prices from the 2023/2024 auction are shown below in Table 4. The 2023/2024 auction was originally scheduled for three years before the delivery period but was delayed to May 2022 (only one year before the delivery period) in order to accommodate new rule changes for the capacity market.



Delivery Year	RTO	ComEd	Duke Energy Ohio & Kentucky	MAAC	EMAAC	BG&E
2023/2024	\$34.13	\$34.13	\$34.13	\$49.49	\$49.49	\$69.95
2022/2023	\$50	\$68.96	\$71.69	\$95.79	\$97.86	\$126.50
2021/2022	\$140	\$195.55	\$140	\$140	\$165.73	\$200.30
Source: P.IM						

Table 4. Auction Clearing Prices for the Three Most Recent Auctions (\$/MW-day)

Source: PJM

In total, nearly 145 GW of unforced capacity cleared in the most recent auction, representing a 21.6% reserve margin for the delivery year. 3,734.5 MW of new generation capacity cleared the BRA this auction.

1.6.1.1 RPM Market Structure

The RPM includes the following key features:

Prices are set for sub-regions, called locational deliverability areas (LDAs). Initially, there were four • LDAs, but the number of LDAs may increase or decrease depending on transmission development and constraints. Figure 12 shows the six main LDAs.

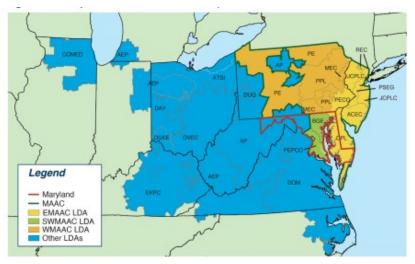


Figure 12. PJM Locational Deliverability Areas

Source: PJM State of the Market, Q3 2021



- Capacity prices tend to be generally higher in the Eastern parts of PJM due to the fact that the
 majority of load centers are located there, while supply in the region is generally located in the
 Western part of the RTO.
- Capacity resources include not only generating facilities but also DR resources and energy efficiency programs. The amount of DR that offered into the most recent auction decreased by 3.8% compared to the previous auction. All of the 5,471.1 MW of EE that offered into the 2023/2024 BRA cleared the auction. For comparison, only about 80% of the DR resources offered in the BRA cleared the auction.
- Capacity Performance (CP) resources were introduced in the 2018/2019 auction in an effort to reward resources that could be more reliably called upon, particularly in the winter months. CP resources receive a premium over base capacity but are expected to be available when needed throughout the entire delivery year and are subject to harsh non-performance penalties. For the past three auction periods, including 2022/2023, 100% of procured resources have been CP.
- Prices are determined based on a downward-sloping demand curve, meaning that the price will be determined based on the amount of capacity procured. If there is an excess of capacity, then the capacity price can go to zero. If there is a shortage of capacity, the price will rise to the price cap, which is 1.5 times the net Cost of New Entry (net CONE) in the LDA. Net CONE is an estimate of how much it would cost to build the most economical form of new generating capacity in that area, less margins earned from the sale of energy and ancillary services.

1.6.2 Ancillary Services Market

Ancillary services ensure operational reliability and prevent loss of load in the near-term. FERC identifies six ancillary services in Order 888:

- 1) Scheduling, system control and dispatch;
- 2) Reactive supply and voltage control from generation service;
- 3) Regulation and frequency response service;
- 4) Energy imbalance service;
- 5) Operating reserve—synchronized reserve service; and
- 6) Operating reserve—supplemental reserve service⁹.

PJM procures regulation, energy imbalance services (i.e., real-time electricity), and both synchronized and supplemental reserves through market mechanisms. By contrast, PJM provides scheduling, system control and dispatch and reactive power on a cost basis. PJM also obtains black start services through a formulaic rate or on a cost basis¹⁰.

⁹ 75 FERC ¶ 61,080 (1996), page 200.

¹⁰ 2018 State of the Market Report for PJM, Volume 2: Detailed Analysis, page 445.



Ancillary services support the reliable operation of the electric grid. PJM currently provides regulation and frequency response, energy imbalance, synchronized reserve, and non-synchronized reserve (operating reserves) through competitive markets. PJM provides energy imbalance services through the Real-Time energy market which is settled against the PJM Day-Ahead energy market position; therefore, a separate market is not required for this service. Markets are operated by PJM for the remaining three ancillary services.

PJM also procures Reactive Power and Voltage Support service under FERC-approved cost-of service rates. Reactive Power and Voltage Support is required to be provided by interconnecting generators under the terms and conditions of the Interconnection Service Agreement ("ISA"). Reactive Power and Voltage Support is a service that helps support the PJM transmission system by keeping transmission voltages within prescribed limits and supporting transfers of energy across the PJM system.

Reactive power compensation from PJM is a fixed monthly payment based upon the allocated capital cost from constructing the generator related to providing reactive power service and is paid regardless of how much or how often the generator is used to provide Reactive Power and Voltage Support by PJM. Generators whose active energy output is altered at the request of PJM for the purpose of providing reactive power to the grid are paid for lost opportunity costs (The hourly locational energy price less their energy market offer) if their output is reduced from their otherwise economic energy market output. In this way the generator compensated as if it was providing energy without the order to be backed down from its economic output.

Regulation reserve is a service that allows the system operator to adjust participating generation to accommodate short-term differences in system loads and resources. As demand increases or decreases from moment to moment, generation or DR resources are ramped up and down automatically, keeping the grid in balance. Beginning in October of 2012, resources were given a choice between two frequency response types to follow: Regal, which is a traditional and slower oscillation signal, and RegD, which is a faster oscillation signal. The redesigned market seeks to clear an optimal (least-cost) mix of the two types through one clearing price for regulation service. A FERC order in November 2012 adjusted PJM's new regulation market rules; the order set the marginal benefits factor for RegD to a fixed value (1.0) for payment purposes. PJM's regulation reserve prices have historically been significantly higher than neighboring regions and this has led to a large increase in the amount of energy storage resources entering the market to provide RegD. In response, PJM has capped the amount of RegD that it will procure, which is having an effect on the revenue of the participating storage resources. PJM is currently revising the RegA and RegD signals that resources will be following to better match their goals. This will likely further effect the operating patterns of storage in the market.

Originally limited to synchronized reserves, PJM's primary reserve market now includes primary reserves that are not synchronized. To provide synchronized reserve, a generator must be synchronized to the system and capable of providing output within 10 minutes. Synchronized reserve can also be provided by DR resources. In 2012, the RTO's primary reserve requirement was 150% of the footprint's largest contingency (2,063 MW), and 1,375 MW of that requirement must be synchronized. Non-synchronized primary reserves are those that could deliver energy within 10 minutes from a shutdown state, such as hydro and CTs. The ISO determines the optimal combination of synchronized reserve markets are cleared on a real-time basis. A unit can be selected for either regulation or synchronized reserve, but not for both. The regulation and the synchronized reserve markets are cleared interactively with the energy market.



PJM introduced the Day Ahead Scheduling Reserve (DASR) market on June 1, 2008. The purpose of this market is to ensure sufficient supplemental or operating reserves are available to replace lost generation or transmission capacity within 30 minutes. Unlike regulation and synchronized reserve, DASR resources do not need to be online to provide reserve.

As seen in Table 5, regulation reserve prices have averaged between \$13 and \$44 over the last 7 years. The market redesign in October 2012—which implemented shortage pricing and decreased regulation requirements from 1% to 0.7% of peak load forecast—resulted in an increase in regulation costs and prices. The average regulation price was \$26.00/MW of regulation in 2021, which was an increase from \$13.55 in 2020. Regulation in 2020 was approximately 23% lower than the \$16.27/MW average clearing price in 2019 and 50% lower than the average in 2018. Synchronized Tier 1 reserve prices have decreased recently, from ~\$12/MW in 2015 to \$1.62/MW in 2020 before rebounding in 2021. The greatest quantity of required reserve is for DASR, but as this capacity does not need to be online and the additional effects of COVID and warm winter weather, it commands the lowest price at \$0.24 in 2021.

Market	Avg Required MW in 2022	2014	2015	2016	2017	2018	2019	2020	2021
Regulation	On-Peak: 800 Off-Peak: 525	\$44.15	\$31.92	\$15.72	\$16.08	\$25.32	\$16.27	\$13.55	\$26.00
Synchronized Tier 1	1,654.8	\$12.94	\$11.88	\$4.88	\$3.73	\$6.15	\$3.01	\$1.62	\$8.41
DASR	4,882.7	\$0.63	\$2.99	\$1.61	\$2.12	\$2.26	\$2.27	\$1.75	\$0.24

Table 5. PJM Ancillary Service Quantities and Prices (Nominal \$)

Source: Guidehouse (Data from PJM State of the Market Reports)



lucio

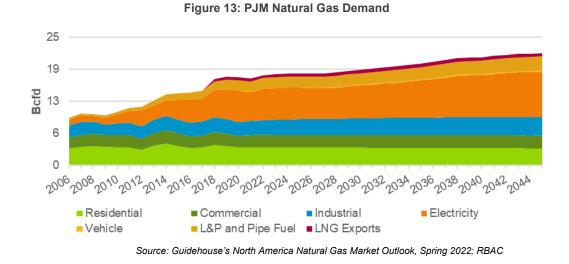
Exhibit 2

1.7 Fuels

1.7.1 Natural Gas – PJM Market

Demand

Natural gas demand in PJM increased significantly between 2006 and 2021, driven by a steep increase in electric generation gas usage, as shown in Figure 13. Total natural gas demand increased by 83.2% (4.4% per year) from 2006 to 2021, with electric generation gas usage increasing 453% (13.0% per year). Through 2045, Guidehouse forecasts more moderate demand increases in the PJM region as growth in the electric generation sector slows to annual growth rate of 1.7% per year. Advancements in energy efficiency are expected to keep residential and commercial growth relatively flat, while the introduction of LNG exports from Cove Point in 2018 will continue to add an additional 0.68 Bcfd of annual demand through 2045. Low natural gas prices will help drive industrial demand which is forecast to increase at an average annual rate of 1.1% year through 2045. Overall, between 2022 and 2045, total natural gas demand in PJM is expected to grow by 1.0% per year.



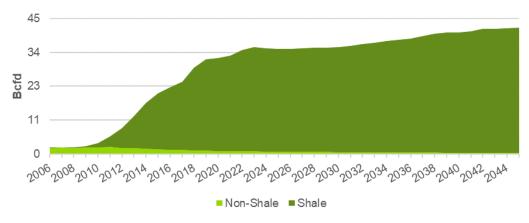
Supply

The PJM region contains a majority of the Appalachian basin, one of the fastest growing producing regions in North America. Natural gas production in the PJM region has increased significantly over the last several years growing from just over 2 Bcfd in 2006 to 32.6 Bcfd in 2021. Most of the additional production in Appalachia is coming from the Marcellus shale play, the most prolific shale play currently developed in the U.S., which reached 24.7 Bcfd of production in 2021. A second natural gas resource, the Utica shale play, underlies the Marcellus.

Most of the production from the Utica shale play currently comes from Ohio, although the formation also lies under most of New York, Pennsylvania, and West Virginia, and adjacent parts of Kentucky, Maryland, Tennessee, Virginia as well as Ontario and Quebec in Canada. Activity in the play is increasing rapidly as the Utica shale play is proving to be relatively more economic for development due to its high liquid content



with production growing from nearly zero in 2013 to 6.8 Bcfd in 2021. While both plays experienced some declines in production due to implications related to COVID-19 restrictions and the subsequent economic slowdown in 2020, Guidehouse forecasts a rebound in PJM regional production by 2022. After 2022, Guidehouse forecasts a much lower rate of growth in the Appalachian basin as limited pipeline takeaway capacity serves as a cap to production growth. Over the forecast period, Guidehouse expects production to grow by about 1.0% annually, reaching 41.8 Bcfd by 2045, as shown in Figure 14.





Due to the increasing levels of production from the Marcellus and Utica shale plays, PJM now exports surplus gas to surrounding regions. Several pipeline projects have recently come online, including the 3.25 Bcfd Rover Pipeline project, the largest pipeline project in the area, to move surplus gas to surrounding demand areas¹¹. As can be seen in Figure 15 below, PJM regional natural gas supply will continue to exceed regional demand for Appalachian gas, with the difference expected to reach about 22 Bcfd by 2045.

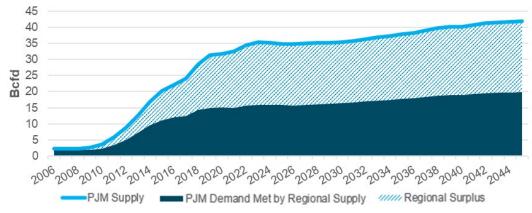
Source: Guidehouse's North America Natural Gas Market Outlook, Fall 2021; RBAC

¹¹ Other major projects include Columbia Pipeline Group's Leach Express and Mountaineer Express; Columbia Gulf Transmission's WB Express; Transco's Atlantic Sunrise; and NEXUS Pipeline.

Note: Mountain Valley Pipeline and Atlantic Coast pipeline have been canceled or put on hold indefinitely and are not included in the Fall 2021 Outlook.

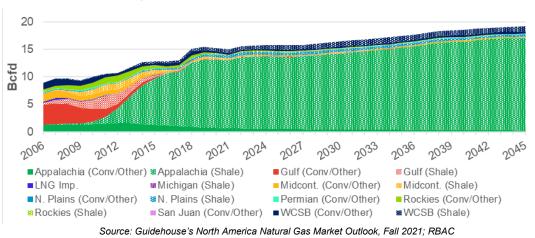






Source: Guidehouse's North America Natural Gas Market Outlook, Fall 2021; RBAC

As seen in Figure 16, PJM has traditionally imported natural gas from a variety of surrounding supply areas. After 2008, when production from the Marcellus and Utica shale plays began to increase, PJM began to source most of its gas from Appalachia. Going forward, only small amounts of gas will be sourced from surrounding areas, primarily to meet seasonal demand in the northwestern parts of PJM that are located outside of the Appalachian basin.







2. STUDY BACKGROUND, ASSUMPTIONS, AND METHODOLOGY

2.1 Study Scope and Purpose

LG&E / KU engaged Guidehouse to inform and educate the company regarding the potential costs and benefits of joining PJM. This study simulated two cases: (1) the SA Case in which LG&E / KU remains a standalone balancing authority, and (2) the *RTO Case* in which LG&E / KU joins PJM.

2.2 Market Outlooks

Both the Status Quo and the RTO cases considered four market outlooks:

- Case 1: A baseline market scenario based on Guidehouse's Spring 2022 Reference Case and LG&E / KU provided fuel prices
- Case 2: A case in which national CO2 emissions reduction regulations are assumed
- Case 3: High fuel with no additional carbon emission regulations
- Case 4: High fuel with additional carbon emission regulations

Table 6. Case Matrix and Names

	Remain Standalone BA	Join PJM
Baseline Markets	Case 1 SA	Case 1 RTO
CO ₂ Emissions Reduction	Case 2 SA	Case 2 RTO
High Fuel Prices	Case 3 SA	Case 3 RTO
High Fuel Prices and CO ₂ Emissions Reduction	Case 4 SA	Case 4 RTO

2.2.1 Case 1: Baseline

The baseline scenario considers a future market structure with nominal forecasts for natural gas and coal prices and no CO₂ emissions requirements.

2.2.2 Case 2: Emission Reduction

The emission reduction scenario considers the implementation of national emission reduction regulations. An annual curve of CO_2 reductions from 2010 levels is achieved through the implementation of a national carbon price and adjustments to PJM's capacity expansion plan.

2.2.3 Case 3: High Fuel Prices

The high fuel prices scenario applies a sensitivity to natural gas and coal prices.

©2022 Guidehouse Inc.



2.2.4 Case 4: High Gas with Additional Emission Regulation

Case 4 implements both the emission reduction strategy of Case 2 and the high fuel price sensitivity of Case 3.

2.3 Modeling Approach

2.3.1 Production Cost Modeling

This section provides a summary of the model setup and assumptions in Power System Optimizer (PSO), production cost market simulator used to develop each of the analyzed market scenarios. The forecast is formulated using wholesale energy price forecasts from Guidehouse's Spring 2022 Reference Case forecast, augmented with LG&E / KU's provided parameters.

Guidehouse forecasts energy prices in the contiguous United States using a PSO simulation. Guidehouse forecasts ancillary service prices using an econometric approach that considers the historical relationship between energy prices and regulation and reserve prices in different regions, combined with the PSO energy price forecast.

2.3.2 Areas

The base PSO model is set up to allow flexibility between energy balancing and reserve pooling. The input streams such as load forecasts, generator location, transmission topology, and more are based on the hierarchy of energy areas. The "RTO" area allows PSO to balance multiple areas together in the model, and allows energy and reserves to be optimized together or separately.

In the market outlooks in which LG&E / KU remains a standalone BA, PSO balances the area as an individual unit, separate from neighboring BAs.

In the market outlooks in which LG&E / KU joins PJM, PSO is able to balance LG&E / KU either separately or in conjunction with PJM in order to achieve the least cost, and for energy and reserves to be properly optimized.

2.3.3 Load Forecast

LG&E / KU provided an hourly load profile for the forecast period which was inputted to PSO which was developed by LG&E / KU as part of their 2023 Business Plan.

2.3.4 Hurdle Rates

Hurdle rates are used for transactions between energy areas to simulate the costs of transferring power from one area to another, as well as to approximate the opportunity costs of bilateral trades.



PSO, like many production cost software suites, optimizes transmission and energy transfers as part of the algorithm that balances generation and load. Functionally a \$10/MWh hurdle rate means that if the balance price in Area A is at least \$10/MWh more than adjacent Area B, then energy will be transferred from Area B to Area A with a \$10/MWh premium. Area A's generation is decreased, and Area B's generation is increased equally.

One portion of the costs represents the additional transmission costs for moving power from Area A to Area B. The second portion of the costs represents the opportunity costs of bilateral trading. In other words, energy traders typically do not trade power unless there is some profit in the trade to make it worth their time to execute.

As BA's begin to participate in various markets, the combined transmission and generation costs become optimized over broader footprints. Additionally, the opportunity costs decrease as it becomes easier for entities to trade power amongst each other. As such, the hurdle rate inputs represent key differences in the ways that energy markets' behavior changes.

The applied hurdle rates below represent the combined transmission costs and opportunity costs.

	LGE > PJM	PJM > LGE
Standalone Cases	\$16.90/MWh	\$30.02/MWh
RTO Cases	\$0.00/MWh	\$0.00/MWh

Table 7. Hurdle Rates

2.3.5 Reserves

Operating reserves is capacity held back for unexpected losses of generation or to cover variability in both generation and loads. Loss of generation can be due to a generation unit outage or unexpected loss of renewable generation. The operating reserves are modeled differently based on the market structure and configuration of each case.

Operating reserves are maintained by the entity with NERC responsibilities. The individual BA's are responsible for providing reserves, except for participation in an RTO. In the postulated RTO scenario, it would be expected that PJM would administer the required reserves, and that LG&E / KU would be absolved of reserve responsibilities.

In the PJM scenario, reserves are co-optimized with generation amongst all RTO participants, including LG&E / KU.

2.3.5.1 Spinning Reserves

Spinning reserves are assumed to be 3% of load for LG&E / KU. Spinning reserves represent the portion of the capacity responsible for near-term balancing needs. Spinning reserves may only be supplied by units already online and synchronized to the grid.



Table 8. Standalone Spinning Reserves Requirements

	Activation Time (min)	PJM > LGE
Regulation up	5	1%
Spinning Reserves	10	2%

Spinning reserves are supplied by LG&E / KU unless it is a market participant of PJM.

2.3.6 Fuel Prices

LG&E / KU provided natural gas and coal price forecasts for both the baseline scenario and the two high-fuel scenarios. LG&E / KU's monthly natural gas prices and annual coal prices were used as model inputs in this analysis and are available in Appendix A.

2.3.7 Interchange Limits

The interchanges represent economic limits on the amount of energy that can be transferred between two areas. The limits are primarily based on transmission capacity and ownership. Only the handful of paths in the topographical vicinity of LG&E / KU are focused on in this analysis.

The export capability of LG&E / KU is capped at 300 MW which is consistent with historical transactions between LG&E / KU and PJM.

Interchanges between TVA, MISO, and EEI are disabled to simplify the analysis and to isolate the effects of PJM RTO participation.

2.3.8 Carbon Regulation Cases and Carbon Prices

To achieve the assumed carbon reduction regulations, two things were done: a federal carbon price was implemented, and the expansion plan was adjusted to shift generation away from emitting resources. The expansion plan is discussed further in Section 3.3.

The following carbon prices were used:



Year	CO₂ Emission Price (\$/ short ton)
2025	\$ 14.73
2026	\$ 15.40
2027	\$ 16.09
2028	\$ 16.80
2029	\$ 17.55
2030	\$ 18.33
2031	\$ 19.16
2032	\$ 20.03
2033	\$ 20.95
2034	\$ 21.90
2035	\$ 22.90
2036	\$ 23.94
2037	\$ 25.03
2038	\$ 26.17
2039	\$ 27.37
2040	\$ 28.62

Table 9. Carbon Prices used in Carbon Regulation Cases



2.3.9 Capacity Prices

Guidehouse forecasts short term capacity prices using a supply-demand model. Guidehouse models a supply curve which reflects existing PJM generating capacity and expected near-term additions and retirements. The demand curve is based on the most recent PJM demand curve parameters and load forecasts.

Long-term prices are based on Guidehouse's forecast of the Net CONE of a generic combined-cycle unit. Guidehouse utilizes internal capital costs assumptions, together with energy and ancillary service margin results from its production-cost model, to calculate Net CONE over the forecast period. In the long-term RTO prices fluctuate between \$57 and \$73/MW-day over the final 10 years of the forecast. MAAC and EMAAC prices trend above RTO in the long term due to higher expected net CONE prices in these regions, driven by higher regional capital costs and lower energy & ancillary services revenues. Year-to-year changes in long-term capacity prices are driven by fluctuations in forecasted combined-cycle energy & ancillary services revenues.

Capacity prices are based on the "missing revenue required" to attract investments based on the regionspecific Net Cost of New Entry ("Net CONE"), which equals the Gross Cost of New Entry ("Gross CONE") minus the expected Energy & Ancillary Service Offsets ("E&AS Offsets") for the marginal capacity resource in the region. The short-term forecasts for PJM are the exceptions to this approach. Because PJM has a centrally administered capacity market with a known set of potential supply resources and a forecastable demand curve (i.e., the Variable Resource Requirement ("VRR") curve), for the first three years of the forecast Guidehouse creates a supply stack based on our estimate of unit-specific avoided costs, calibrated to recent auction results, and known retirements and new entrants. Guidehouse bases the demand curve on the most recently available VRR curve parameters and forecast peak load growth in RTO, MAAC, EMAAC, and RTO.

In regions without a formal capacity auction, Guidehouse calculates the value of capacity that a generator would receive as part of a bilateral contract with a load serving entity based on the region-specific Net CONE, policies, and capacity needs.



3. CAPACITY EXPANSION

The capacity expansion was performed to project LG&E / KU's future portfolio for the various scenarios. Appendix B presents annual additions and retirements for each case.

3.1 Standalone Build

The standalone expansion was built to a 25% winter / 16% summer reserve margin on an installed capacity basis. The standalone build is used for every standalone scenario. The Effective Load Carrying Capacity (ELCC) used for standalone capacity calculations are:

	Summer	Winter
Solar	79%	0%
Wind	24%	32%

Table 10. Standalone ELCC's

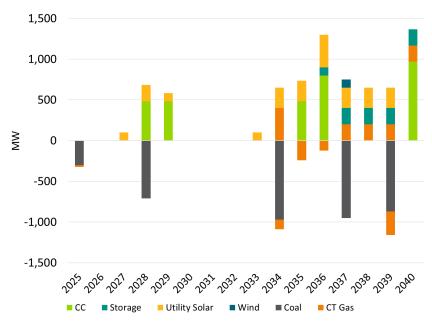
Usually, large thermal retirements are replaced with a similar capacity of thermal units and a small amount of renewables. For example, 709 MW of coal is retired with Mill Creek 2 and E W Brown 3 in the year 2028. This capacity is replaced with two CC's totaling 968 MW over the years 2028 and 2029 which is required to maintain the spinning reserve requirements. Solar units totaling 300 MW of nameplate capacity come online during the same timeframe. This combination of CC and solar units provides a lower cost to serve load than alternative portfolio options.



Year	Effective Summer Capacity Reserve (%)	Effective Winter Capacity Reserve (%)
2025	21.1%	30.3%
2026	21.0%	31.0%
2027	19.4%	25.5%
2028	17.3%	34.0%
2029	25.5%	33.9%
2030	25.3%	33.7%
2031	25.3%	33.7%
2032	25.3%	34.2%
2033	25.8%	24.5%
2034	16.4%	29.3%
2035	21.5%	43.5%
2036	35.5%	35.5%
2037	27.7%	42.4%
2038	34.5%	29.6%
2039	23.0%	50.8%
2040	44.0%	33.9%

Table 11. Standalone Reserve Margins

Figure 17. Capacity Additions and Retirements (MW) – Standalone Cases





3.2 RTO Build

In the RTO scenario LG&E / KU's expansion plan differs as procuring capacity from PJM's capacity market will become an option. As a load serving entity, LG&E / KU must still maintain a reserve margin within the territory per PJM's Fixed Resource Requirement rules, however the requirement is much smaller than the reserve requirements as a standalone BA. The requirements are based on peak summer demand, and do not vary by season as LG&E / KU's current reserve margin requirements do. The applied PJM ELCC's are the same year-round, and are a mis of PJM published values in the early years and Guidehouse's ELCC methodology in the later years. Guidehouse's methodology takes into account relative renewables penetration and impact to peak load.

The reserve margin calculations when part of PJM are performed differently than when LG&E / KU is a standalone entity. Rather than calculate the effective capacity margin to the peak load using ICAP values, PJM has a system called the Fixed Resource Requirement (FRR) which ensures that participating Load Serving Entities (LSE's) maintain enough capacity within their zone to enable the entity to provide its own capacity should it elect to do so (as opposed to purchasing the capacity from the market). This method requires knowing the LSE's peak load coincidence with the rest of PJM and PJM's Forecast Pool Requirement (FPR). Additionally, the PJM margin calculation is performed with unforced capacity (UCAP) as opposed to nameplate capacity (ICAP). The UCAP values are calculated on a per-unit basis with each individual units' forced outage rate in PSO.

LG&E / KU forecasts a peak load coincidence factor of 92% based on historical peak load coincidence vs PJM peak loads. The recommended FPR in PJM is 1.0918. This puts the annual LG&E / KU capacity requirements on an unforced capacity basis equal to:

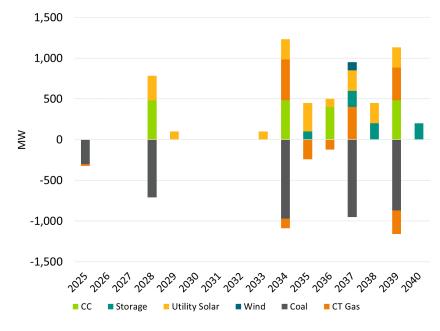
(Peak Demand) * (92%) * (1.0918)



Table 12. RTO FPR and margins			
Year	FPR	Margin	
2025	6,331	13.2%	
2026	6,336	13.1%	
2027	6,456	11.0%	
2028	6,453	10.1%	
2029	6,450	10.7%	
2030	6,448	10.6%	
2031	6,445	10.6%	
2032	6,442	10.5%	
2033	6,439	11.1%	
2034	6,436	11.2%	
2035	6,433	10.7%	
2036	6,431	15.5%	
2037	6,428	11.5%	
2038	6,425	15.2%	
2039	6,422	12.4%	
2040	6,419	15.1%	

Table 12. RTO FPR and Margins







3.3 Carbon PJM Build

Additional capacity changes are made in PJM as part of the strategy to reduce CO_2 as compared to 2010 CO_2 levels. Along with the carbon prices and regulation, discussed in Section 2.3.8, the PJM build was adjusted to meet the required targets.

The LG&E / KU build was not adjusted for this as the retirements were already aggressive for the portfolio. Since LG&E / KU reserve margins were already dropping almost to requirement amounts by 2028, PJM changes were instead made to meet the global targets as it is much easier for PJM to accommodate these adjustments.

	Targeted Carbon Reduction
2025	-19%
2026	-23%
2027	-28%
2028	-32%
2029	-37%
2030	-41%
2031	-44%
2032	-47%
2033	-50%
2034	-53%
2035	-57%
2036	-60%
2037	-63%
2038	-66%
2039	-69%
2040	-72%

Table 13. Study Target Emissions Reductions from 2010 Levels



Year	Wind	PV	IC/GT	Coal
2025	310	455	0	0
2026	464	317	0	0
2027	257	348	0	0
2028	559	165	0	0
2029	87	119	0	0
2030	176	655	0	-620
2031	52	154	0	0
2032	131	511	500	-850
2033	63	521	0	-850
2034	311	593	400	0
2035	227	164	0	0
2036	216	146	0	0
2037	234	143	0	0
2038	352	164	0	0
2039	469	171	0	0
2040	449	141	0	0

Table 14. Additions and Retirements (MW) in Emission Reduction Cases



4. PJM EVALUATION

The benefits and costs of LG&E / KU joining PJM are evaluated by comparing a business-as-usual or status-quo case with an alternative in which LG&E / KU joins PJM. Given the complexity of obtaining necessary approvals and preparing for full operational integration, the study uses 2025 as the start year of PJM entry. The benefits and costs are provided in terms of real 2020 dollars over the 2025 – 2040 period.

4.1 Benefits/Costs from Joining PJM

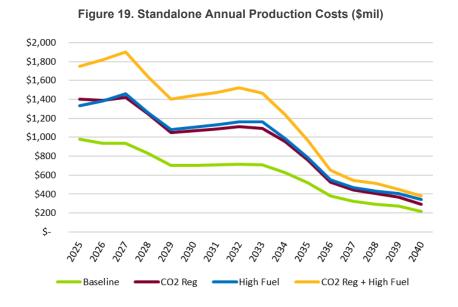
4.1.1 Adjusted Production Cost Impacts

In general, access to a larger market with reduced trading barriers creates more opportunities for economic energy purchases and sales. Also, joining a more expansive geographical footprint allows generators to operate more efficiently due to shared operating reserve requirements and the reduced need to carry reserves for renewable balancing. Both result in adjusted production cost savings, or dispatch benefits, and are assessed using PSO by comparing the SA Case to a case in which LG&E / KU is part of PJM (the Join PJM case). Adjusted production cost savings represent the savings in dispatch (fuel, variable O&M and emissions) costs, energy trading (purchase costs net of sales revenue), and ancillary services.

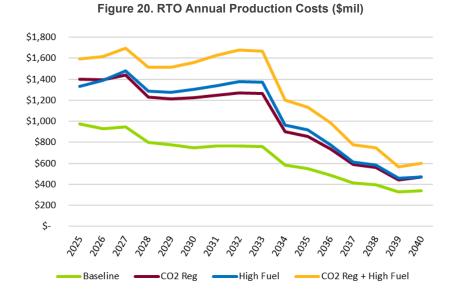
A breakdown of production costs is tabularized in Appendix C. The annual import and export costs can appear to vary significantly when the volumes are small. There are a handful of anomalous hours throughout the production cost runs in which reserve violations or other similar modeling costs increase the LMP for an hour, and these penalties will always occur during an hour with imports or exports due to the nature of how PSO attempts to match demand and supply.



SA Case



RTO Case





4.1.2 Imports and Exports

SA Case

In the majority of standalone scenarios and years LG&E / KU is a net exporter.

However, in the emission reduction cases the imports outweigh the exports until approximately 2035. At this point the intersection of energy prices and carbon prices causes the results to begin favoring exporting.

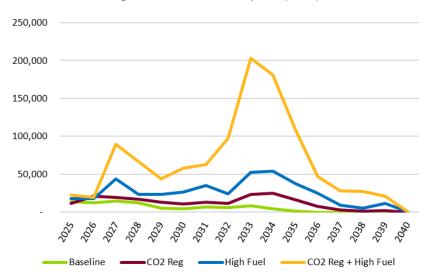


Figure 21. Standalone Imports (MWh)



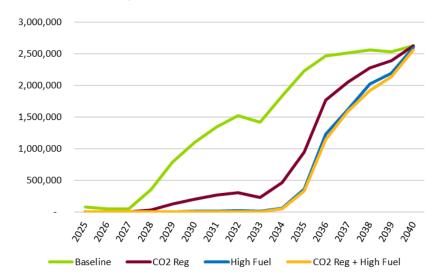


Figure 22. Standalone Exports (MWh)

RTO Case

In the majority of RTO scenarios and years LG&E / KU is a net importer. The imports are significantly higher due to the removal of the RTO hurdle rates. By drastically lowering the transaction costs with PJM, imports frequently replace what would otherwise be marginal LG&E / KU generation. By 2035 the trends somewhat converge with the standalone cases. Once Ghent retires and new efficient CC's are built, LG&E / KU becomes a net exporter to PJM again.



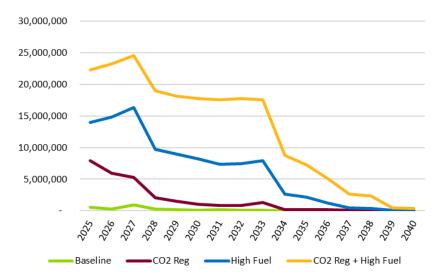
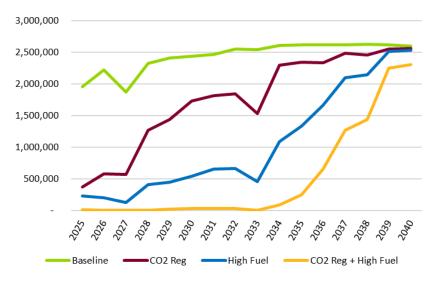


Figure 23. RTO Imports (MWh)

Figure 24. RTO Exports (MWh)





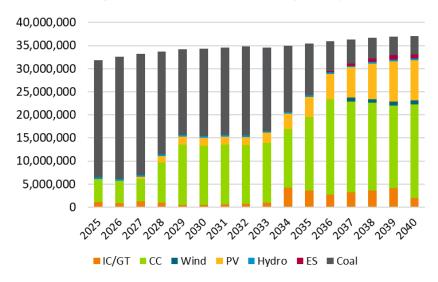
4.1.3 Annual LG&E / KU generation by technology

Appendix D contains generation by unit type in MW and as a percentage of total generation per year for each case.

SA Case

In the SA cases, total generation remains relatively steady throughout the forecast period, consistent with the relatively steady load. In each case, PV, CC, and IC/GT generation increase and coal generation decreases. There are only small differences in the generation mixes of the SA cases. Neither the carbon constraints (applied to Cases 2 and 4) nor the high fuel prices (applied to Cases 3 and 4) yield significant differences in the generation mix.

Figure 25 through Figure 28 display the generation by unit type throughout the forecast period for Cases 1-4 SA.







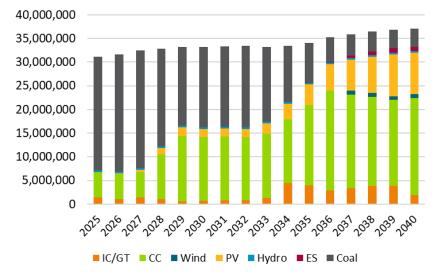


Figure 26. Case 2 SA - Generation by Unit Type (MWh)



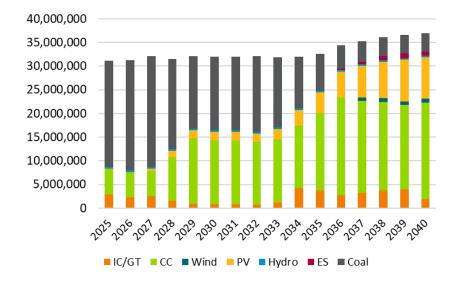
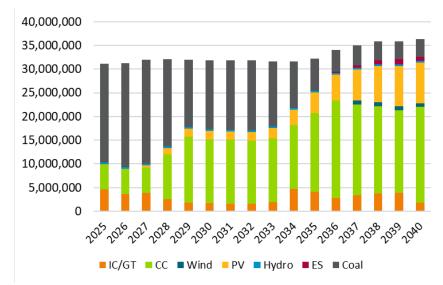


Figure 27. Case 3 SA - Generation by Unit Type (MWh)

Figure 28. Case 4 SA - Generation by Unit Type (MWh)





RTO Case

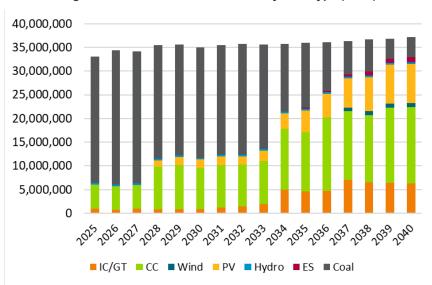
In the RTO cases, LG&E / KU's generation is significantly lower than the SA cases between 2025-2027 because it is optimal for LG&E / KU to import power to serve its load. This is attributable to relatively higher prices within LG&E / KU than in PJM in the near term, and to the absence of hurdle rates in the RTO cases.

In the long-term, falling LG&E / KU prices, rising PJM prices, and transmission constraints out of LG&E / KU's territory make it optimal for LG&E / KU to increase generation and use this power to serve its load in the RTO case. Case 1, with base fuel prices and no carbon constraints, has the highest generation in the near term. The carbon constraints in Cases 2 and 4, and the increased fuel prices in Case 3 and 4, each lead to decreased generation in the near-term when PJM prices are higher than LG&E / KU prices.

LG&E / KU's generation increases and total generation by the end of the forecast period is approximately equal to total generation in the SA cases. Throughout the forecast period, prices within PJM increase, while prices in LG&E / KU decrease. Exports out of LG&E / KU are capped at 300 MW in the model to be consistent with historical trends and transmission limitations.

Total generation increases slightly in 2028 as solar generation increases. In 2034 following the retirement of ~700 MW of coal capacity, generation is replaced with PV, IC/GT and CC generation. This new block of generation is much more efficient than the retired coal capacity and takes up a larger share of the generation mix. In all cases, solar generation increases and coal decreases over time.

Figure 29 - Figure 32 display the generation by unit type throughout the forecast period for Cases 1-4 RTO.







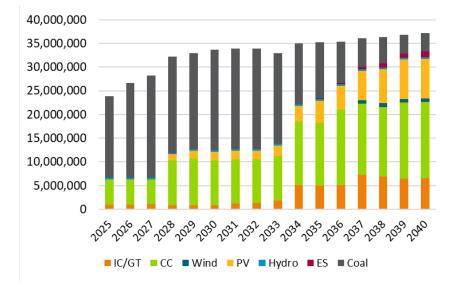
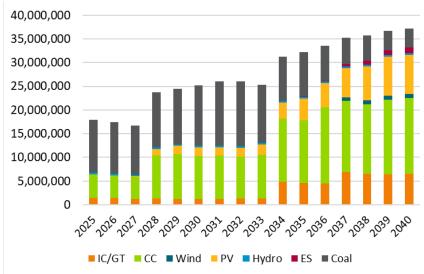


Figure 30. Case 2 RTO - Generation by Unit Type (MWh)







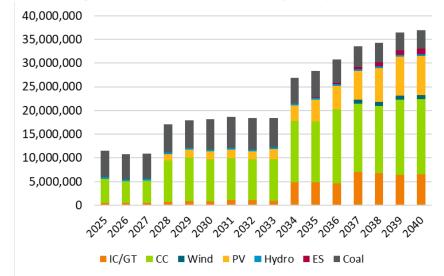


Figure 32. Case 4 RTO - Generation by Unit Type (MWh)

4.1.4 Annual emissions by generators within LG&E / KU's service territory

Appendix E contains total emissions, percent reduction from 2010 values, and emissions costs for each case.

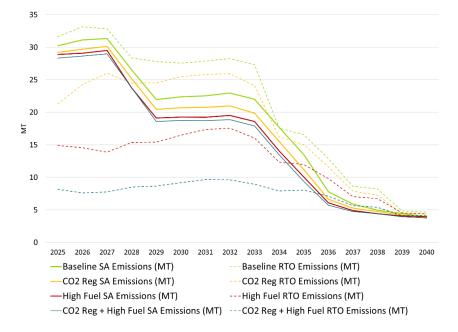
Case 1, representing baseline markets, has the highest emissions in both the SA and the RTO cases, followed by Case 2 (emissions reductions with base fuel prices), Case 3 (no emissions reductions and high fuel prices), and Case 4 (emissions reductions with high fuel prices), which has the lowest emissions in both the SA and the RTO cases.

Cases with high fuel prices (Cases 3 and 4) have the lowest total emission throughout the forecast. The high fuel prices lead to reduced reliance on thermal generation, an increase in imports in the short-term, and subsequently lower emissions from generation. High fuel prices are more influential in reducing emissions than carbon constraints.

Differences between cases are most pronounced in the near term and between RTO cases than SA cases, reflecting the differences in generation discussed above. In the long-term, total become relatively constant between cases.

Compared to the 2010 baseline of 39.5 million short tons, by 2040 Case 4 SA has the highest reduction (91%), the remaining cases each reduce emissions by 88-90% compared to 2010 levels.







4.1.5 Capacity Prices

Capacity prices for the RTO cases are presented below. Generally, prices follow PJM's reserve margins.

Short term RTO capacity prices clear in the \$41/MW-day to \$48/MW-day range, which follows the trend of the 2023/2024 auction and remains depressed. The announced un-retirement of Byron and Dresden nuclear plants, and a number of solar and wind new entry are expected to put downward pressure on capacity prices. The revised Minimum Offer Price Rule (MOPR) is also expected to put downward pressure on capacity prices, as state-subsidized resources are no longer subject to MOPR and able to justify lower offer prices, so long as they are not identified as attempting to exert Buyer-Side Market Power or receiving Conditioned State Support. Under the new Market Seller Offer Cap (MSOC) rule, the default MSOC is set at the unit-specific net Avoidable Cost Rate (ACR), and resources are required to justify their offers by going through a unit-specific review process if offering above the default ACR cap. The new MSOC rule is expected to mitigate market power concerns and put downward pressure on capacity prices.



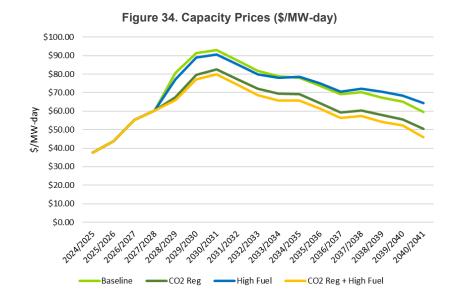
The high fuel prices somewhat affect the results, however the Net CONE is based on modern CC's which are frequently operating lower than the marginal system cost. The high fuel prices and efficient CC operations largely offset with respect to capacity prices.

The carbon regulated cases unintuitively have a decreased capacity cost. Ordinarily the capacity prices would be expected to increase as CO_2 prices increase. Increased CO_2 emissions prices yield more expensive thermal operation which decreases energy revenue. Thermal units must therefore be compensated via additional capacity revenue. However, the build changes that were made in order to meet carbon reduction targets (see Section 3.3), particularly the early coal requirements, lead to additional energy revenues for the CC's which run at a high capacity factor. These additional energy revenues are a greater magnitude than the additional expenses due to CO_2 prices, therefore leading to lower capacity prices.

Year	Baseline Case 1 RTO	CO ₂ Regulated Case 2 SA	High Fuel Prices Case 3 SA	High Fuel Prices + CO ₂ Regulated Case 4 SA
2024/2025	\$37.53	\$37.53	\$37.53	\$37.53
2025/2026	\$43.86	\$43.86	\$43.86	\$43.86
2026/2027	\$55.32	\$55.32	\$55.32	\$55.32
2027/2028	\$60.44	\$60.44	\$60.44	\$60.44
2028/2029	\$80.59	\$67.45	\$77.28	\$65.96
2029/2030	\$91.40	\$79.67	\$88.85	\$77.23
2030/2031	\$93.09	\$82.42	\$90.68	\$79.81
2031/2032	\$87.31	\$77.25	\$85.22	\$74.21
2032/2033	\$81.74	\$72.15	\$79.94	\$68.73
2033/2034	\$78.68	\$69.48	\$77.93	\$65.77
2034/2035	\$77.86	\$69.17	\$78.60	\$65.57
2035/2036	\$73.84	\$64.36	\$74.95	\$61.35
2036/2037	\$69.12	\$59.15	\$70.59	\$56.41
2037/2038	\$70.19	\$60.34	\$72.06	\$57.26
2038/2039	\$67.26	\$57.82	\$70.40	\$54.30
2039/2040	\$65.20	\$55.60	\$68.26	\$52.20
2040/2041	\$59.44	\$50.36	\$64.24	\$45.94

Table 15. RTO Capacity Prices (\$/MW-day)







Energy Markets Analysis

APPENDIX A: FUEL PRICES

Base Fuel Price Cases – Case 1 and Case 2

Veer	Manth			rices – Base			Paddy'	Trimble
Year	Month	Henry Hub	EW Brown	Cane Run	Haefling	Mill Creek	Paddy' Runs	Trimble County
	1							
	2							
	3							
	4							
	5							
2025	6							
LULU	7							
	8	-						
	9							
	10							
	11							
	12							
	1							
	2							
	3							
	4							
	5							
2026	6							
	7							
	8	-						
	9							
	10							
	11							
	12							
	1							
	2							
	3							
	4							
2027	5							
	6							
	7							
	8							
	9							
	10							

Table A1. Natural Gas Prices – Base Case (2020\$/MMBtu)

©2022 Guidehouse Inc.

Exhibit 2




				Exhibit 2
	Guideh	ouse	Energy Markets Analysis	
	4 5			
	6			
	7			
	8			
	9			
	<u> </u>			
	12			
	1			
	2			
	3			
	4			
	<u>5</u> 6			
2032	7			
	8			
	9			
	10			
	11			
	12 1			
	2			
	3			
	4			
	5			
2033	<u> </u>			
	8			
	9			
	10			
	11			
	12 1			
	2			
	3			
2034	4			
2034	5			
	6 7			
	8			
	U			




			Exhibit 2
	Guideł	TOUSE Energy Markets Analys	
	Maiaci		
	2		
	3		
	4		
	5		
	6		
	7		
	8		
	9		
	10		
	11		
	12		
	1		
	2		
	3		
	4		
	5		
2039	6		
	7		
	8		
	11		
	12		
	1		
	2		
	3		
	4		
	5		
2040	6		
	7		
	8		
	9		
	10		
	11		
	12		





Energy Markets Analysis

Table A2. Coal Prices – Base Case (2020\$/MMBtu)

Year	Brown HS	Ghent HS	Mill Creek	Trimble Co	Trimble Co PRB
2025					
2026					
2027					
2028					
2029					
2030					
2031					
2032					
2033					
2034					
2035					
2036					
2037					
2038					
2039					
2040					



Energy Markets Analysis


High Fuel Price Cases - Case 3 and 4

Table A3. Natural Gas Prices – High Fuel Price Case (2020\$/MMBtu)								
Year	Month	Henry Hub	EW Brown	Cane Run	Haefling	Mill Creek	Paddy' Runs	Trimble County
	1							
	2							
	3							
	4							
	5	_						
2025	6	_						
2025	7	_						
	8	_						
	9							
	10	_						
	11							
	12							
	1							
	2							
	3	_						
	4	-						
	5	-						
2026	6							
	7							
	8							
	9							
	10	-						
	11	-						
	12							
	1							
	2							
	3							
	5							
	6	-						
2027	7							
	8							
	9							
	<u>9</u> 10							
	11							
	12							
	12							


Cas ວດ¢ທ

©2022 Guidehouse Inc.

Exhibit 2



			bit 2
	Guideh	Energy Markets Analysis	
	6		
	7		
	8		
	9		
	10 11		
	12		
	1		
	2		
	3		
	4		
	5		
2032	6 7		
	8		
	9		
	10		
	11		
	12		
	1 2		
	3		
	4		
	5		
2033	6		
2000	7		
	8		
	9 10		
	10		
	12		
	1		
	2		
	3		
	4 5		
2034	6		
	7		
	8		
	9		
	10		



Guidehouse			Energy Markets Analysis	Exhibit 2
	4			
	5			
	6			
	7			
	8			
	9			
	10 11			
	11			
	12			
	2			
	3			
	4			
	5			
2039	6			
2039	7			
	8			
	9			
	10			
	11 12			
	12			
2040	2			
	3			
	4			
	5			
	6			
	7			
	8			
	9			
	10			
	11			
	12			

CONFIDENTIAL INFORMATION REDACTED





Energy Markets Analysis

Table A4. Coal Prices – High Fuel Price Case (2020\$/MMBtu)

Year	Brown HS	Ghent HS	Mill Creek	Trimble Co	Trimble Co PRB
2025					
2026					
2027					
2028					
2029					
2030					
2031					
2032					
2033					
2034					
2035					
2036					
2037					
2038					
2039					
2040					



APPENDIX B: CAPACITY ADDITIONS AND RETIREMENTS

Standalone Cases

Year	Effective Summer Resource Capacity (MW)	Peak Summer Demand (MW)	Effective Summer Capacity Reserve (%)	Effective Winter Resource Capacity (MW)	Peak Winter Demand (MW)	Effective Winter Capacity Reserve (%)
2025	7,630	6,303	21.1%	7,891	6,058	30.3%
2026	7,630	6,308	21.0%	7,939	6,058	31.0%
2027	7,676	6,427	19.4%	7,800	6,213	25.5%
2028	7,537	6,425	17.3%	8,322	6,211	34.0%
2029	8,056	6,422	25.5%	8,313	6,210	33.9%
2030	8,044	6,419	25.3%	8,301	6,209	33.7%
2031	8,040	6,416	25.3%	8,297	6,208	33.7%
2032	8,036	6,413	25.3%	8,330	6,206	34.2%
2033	8,068	6,411	25.8%	7,724	6,205	24.5%
2034	7,460	6,408	16.4%	8,021	6,204	29.3%
2035	7,779	6,405	21.5%	8,902	6,202	43.5%
2036	8,677	6,402	35.5%	8,400	6,201	35.5%
2037	8,173	6,399	27.7%	8,831	6,200	42.4%
2038	8,602	6,397	34.5%	8,036	6,199	29.6%
2039	7,866	6,394	23.0%	9,348	6,197	50.8%
2040	9,200	6,391	44.0%	8,296	6,196	33.9%

Table B1. Standalone Capacity Expansion and Reserve Margins



	CC	CT Gas	Storage	Utility Solar	Wind
2025					
2026					
2027				100	
2028	484			200	
2029	484			100	
2030					
2031					
2032					
2033				100	
2034		400		250	
2035	484			250	
2036	800		100	400	
2037		200	200	250	100
2038		200	200	250	
2039		200	200	250	
2040	968	200	200		

Table B3. Standalone Capacity Retirements (MW)

	Coal	CT Gas
2025	300	23
2026		
2027		
2028	709	
2029		
2030		
2031		
2032		
2033		
2034	969	121
2035		242
2036		121
2037	950	
2038		
2039	868	292
2040		



RTO Cases

				3
Year	Effective Summer UCAP (MW)	Peak Summer Demand (MW)	FPR	Effective Margin to FPR (%)
2025	7,136	6,303	6,331	13.2%
2026	7,136	6,308	6,336	13.1%
2027	7,135	6,427	6,456	11.0%
2028	7,074	6,425	6,453	10.1%
2029	7,110	6,422	6,450	10.7%
2030	7,098	6,419	6,448	10.6%
2031	7,093	6,416	6,445	10.6%
2032	7,089	6,413	6,442	10.5%
2033	7,121	6,411	6,439	11.1%
2034	7,123	6,408	6,436	11.2%
2035	7,092	6,405	6,433	10.7%
2036	7,396	6,402	6,431	15.5%
2037	7,137	6,399	6,428	11.5%
2038	7,369	6,397	6,425	15.2%
2039	7,190	6,394	6,422	12.4%
2040	7,356	6,391	6,419	15.1%

Table B4. RTO Capacity Expansion and Reserve Margins

Table B5. RTO Capacity Addition (MW)

	CC	CT Gas	Storage	Utility Solar	Wind
2025					
2026					
2027					
2028	484			300	
2029				100	
2030					
2031					
2032					
2033				100	
2034	484	500		250	
2035			100	350	
2036	400			100	
2037		400	200	250	100
2038			200	250	
2039	484	400		250	
2040			200		



	Coal	CT Gas
2025	300	23
2026		
2027		
2028	709	
2029		
2030		
2031		
2032		
2033		
2034	969	121
2035		242
2036		121
2037	950	
2038		
2039	868	292
2040		

Table B6. RTO Capacity Retirements (MW)



APPENDIX C: PRODUCTION COSTS

Standalone Cases

		Tabl	e C1. Baselin	e (Case 1)	SA Production	on Costs		
Year	Load (MWh)	Generation (MWh)	Generator Costs (\$mil)	Imports (MWh)	Exports (MWh)	Imports Cost (\$mil)	Exports Revenue (\$mil)	Total Production Cost
2025	33,050,200	33,116,428	\$977.19	14,435	80,663	\$1.65	\$3.18	\$976
2026	33,155,652	33,191,293	\$936.40	12,556	48,197	\$3.02	\$1.79	\$938
2027	34,025,754	34,059,264	\$936.76	14,901	48,411	\$3.74	\$1.76	\$939
2028	34,075,501	34,412,764	\$815.32	12,309	351,273	\$25.11	\$11.74	\$829
2029	33,920,099	34,701,367	\$710.61	5,431	786,699	\$0.43	\$25.02	\$686
2030	33,808,022	34,901,772	\$712.48	4,801	1,098,550	\$0.38	\$34.18	\$679
2031	33,768,873	35,103,821	\$718.26	6,832	1,341,781	\$0.59	\$41.71	\$677
2032	33,827,370	35,342,777	\$724.04	5,909	1,521,362	\$3.07	\$47.66	\$679
2033	33,717,105	35,128,457	\$711.65	8,527	1,420,228	\$12.17	\$45.97	\$678
2034	33,675,259	35,502,909	\$645.43	4,382	1,832,032	\$0.95	\$54.46	\$592
2035	33,675,950	35,908,564	\$547.21	1,471	2,234,085	\$0.13	\$59.73	\$488
2036	33,792,305	36,259,921	\$423.20	141	2,467,756	\$0.01	\$55.09	\$368
2037	33,709,835	36,219,410	\$374.08	0	2,509,576	\$0.00	\$50.47	\$324
2038	33,753,359	36,315,816	\$350.65	0	2,562,456	\$0.00	\$46.82	\$304
2039	33,754,477	36,286,804	\$336.05	308	2,532,636	\$0.03	\$44.32	\$292
2040	33,870,433	36,499,741	\$303.92	0	2,629,308	\$0.00	\$27.36	\$277



Year	Load (MWh)	Generation (MWh)	Generator Costs (\$mil)	Imports (MWh)	Exports (MWh)	Imports Cost (\$mil)	Exports Revenue (\$mil)	Total Production Cost
2025	33,050,200	33,045,701	\$1,405	12,075	7,576	\$1.02	\$0.42	\$1,406
2026	33,155,652	33,140,300	\$1,391	21,165	5,814	\$3.89	\$0.30	\$1,395
2027	34,025,754	34,007,079	\$1,419	19,528	852	\$4.90	\$0.04	\$1,424
2028	34,075,501	34,087,419	\$1,231	17,121	30,737	\$25.63	\$1.58	\$1,255
2029	33,920,099	34,030,336	\$1,053	13,213	123,450	\$1.16	\$6.15	\$1,048
2030	33,808,022	33,997,389	\$1,070	11,160	200,527	\$0.98	\$10.09	\$1,061
2031	33,768,873	34,024,679	\$1,088	13,651	269,502	\$4.42	\$14.04	\$1,078
2032	33,827,370	34,119,985	\$1,114	11,728	304,343	\$1.39	\$16.02	\$1,099
2033	33,717,105	33,921,411	\$1,092	23,843	228,150	\$6.12	\$12.60	\$1,085
2034	33,675,259	34,112,350	\$953	25,152	462,243	\$6.22	\$22.83	\$936
2035	33,675,950	34,602,900	\$773	16,799	943,749	\$1.61	\$39.60	\$735
2036	33,792,305	35,548,211	\$566	7,712	1,763,617	\$0.78	\$51.36	\$515
2037	33,709,835	35,753,545	\$497	3,033	2,046,744	\$0.30	\$50.32	\$447
2038	33,753,359	36,026,741	\$475	1,411	2,274,793	\$0.14	\$49.61	\$425
2039	33,754,477	36,145,119	\$446	2,506	2,393,148	\$0.54	\$47.15	\$400
2040	33,870,433	36,495,786	\$410	-	2,625,353	\$0.00	\$27.16	\$382

Table C2. CO₂ Regulated (Case 2) SA Production Costs



Year	Load (MWh)	Generation (MWh)	Generator Costs (\$mil)	Imports (MWh)	Exports (MWh)	Imports Cost (\$mil)	Exports Revenue (\$mil)	Total Production Cost
2025	33,050,200	33,033,587	\$1,332	17,630	1,018	\$1.95	\$0.05	\$1,334
2026	33,155,652	33,137,423	\$1,381	18,229	-	\$3.73	\$0.00	\$1,385
2027	34,025,754	33,981,673	\$1,451	44,068	-	\$14.84	\$0.00	\$1,466
2028	33,345,958	33,320,397	\$1,240	23,860	-	\$27.82	\$0.00	\$1,268
2029	33,920,099	33,904,092	\$1,083	23,672	7,665	\$2.22	\$0.40	\$1,084
2030	33,808,022	33,794,248	\$1,107	26,625	12,851	\$2.18	\$0.69	\$1,108
2031	33,768,873	33,742,664	\$1,131	34,979	8,770	\$3.56	\$0.49	\$1,134
2032	33,827,370	33,824,676	\$1,163	24,534	21,885	\$5.00	\$1.22	\$1,167
2033	33,717,105	33,672,275	\$1,152	52,525	8,044	\$17.83	\$0.45	\$1,169
2034	33,675,259	33,682,054	\$984	53,901	60,696	\$7.03	\$2.32	\$989
2035	33,675,950	33,995,936	\$789	37,426	357,413	\$3.33	\$11.57	\$780
2036	33,792,305	34,997,571	\$571	25,011	1,230,276	\$2.53	\$27.19	\$546
2037	33,709,835	35,319,979	\$499	9,301	1,619,445	\$1.12	\$31.48	\$469
2038	33,753,359	35,774,564	\$473	5,205	2,026,410	\$0.46	\$37.15	\$437
2039	33,754,477	35,932,932	\$453	11,417	2,189,873	\$3.19	\$37.93	\$418
2040	33,870,433	36,472,866	\$426	839	2,603,272	\$0.07	\$26.99	\$399

Table C3. High Fuel Prices (Case 3) SA Production Costs



Year	Load (MWh)	Generation (MWh)	Generator Costs (\$mil)	Imports (MWh)	Exports (MWh)	Imports Cost (\$mil)	Exports Revenue (\$mil)	Total Production Cost
2025	33,050,200	33,027,217	1,753	22,983	-	\$1.90	\$0.00	\$1,754
2026	33,155,652	33,135,714	1,825	19,938	-	\$4.05	\$0.00	\$1,829
2027	34,025,754	33,936,431	1,916	89,323	-	\$19.38	\$0.00	\$1,935
2028	34,075,501	34,006,649	1,664	67,151	-	\$41.61	\$0.00	\$1,706
2029	33,920,099	33,876,251	1,406	43,931	82	\$4.34	\$0.00	\$1,410
2030	33,808,022	33,750,825	1,446	58,467	1,270	\$9.99	\$0.07	\$1,456
2031	33,768,873	33,706,404	1,484	62,761	337	\$15.17	\$0.02	\$1,499
2032	33,827,370	33,730,180	1,535	97,213	22	\$17.12	\$0.00	\$1,552
2033	33,717,105	33,514,550	1,510	203,306	955	\$57.99	\$0.04	\$1,568
2034	33,675,259	33,541,976	1,268	180,750	47,567	\$39.62	\$1.97	\$1,306
2035	33,675,950	33,904,424	988	108,731	337,300	\$21.72	\$11.83	\$998
2036	33,792,305	34,894,926	696	47,248	1,149,868	\$6.51	\$25.86	\$677
2037	33,709,835	35,273,304	614	28,500	1,591,969	\$5.02	\$32.07	\$587
2038	33,753,359	35,642,572	591	27,588	1,916,801	\$2.58	\$36.86	\$557
2039	33,107,275	35,225,667	551	21,340	2,139,732	\$8.17	\$38.50	\$520
2040	33,220,731	35,780,859	518	646	2,560,773	\$0.07	\$26.03	\$492

Table C4. High Fuel Prices + CO₂ Regulated (Case 4) SA Production Costs



RTO Cases

	Table C5. Baseline (Case 1) RTO Production Costs											
			A 11			Production Cos	sts				_ ,	
Year	LMPs (\$/MWh)	Load (MWh)	Cost to Serve Load (\$mil)	Generation (MWh)	Generator Revenue (\$mil)	Generator Costs (\$mil)	Generator Margin (\$mil)	Imports (MWh)	Exports (MWh)	Imports Cost (\$mil)	Exports Revenue (\$mil)	Total Production Cost (\$mil)
			C * D				G-H					E-I
2025	\$38.48	33,050,200	\$1,272	34,496,711	\$1,317	\$1,019	\$298	506,659	1,953,170	\$1.65	\$3.18	\$974
2026	\$36.94	33,155,652	\$1,225	35,080,117	\$1,288	\$992	\$296	296,008	2,220,473	\$3.02	\$1.79	\$929
2027	\$38.03	34,025,754	\$1,294	34,989,561	\$1,318	\$969	\$348	909,217	1,873,023	\$3.74	\$1.76	\$946
2028	\$36.08	34,075,501	\$1,229	36,130,379	\$1,291	\$862	\$429	268,802	2,323,680	\$25.11	\$11.74	\$800
2029	\$35.55	33,920,099	\$1,206	36,185,124	\$1,277	\$846	\$431	149,169	2,414,194	\$0.43	\$25.02	\$775
2030	\$34.72	33,233,481	\$1,154	35,594,820	\$1,230	\$824	\$405	81,125	2,442,465	\$0.38	\$34.18	\$748
2031	\$36.36	33,768,873	\$1,228	36,094,634	\$1,304	\$840	\$464	144,101	2,469,862	\$0.59	\$41.71	\$764
2032	\$36.85	33,827,370	\$1,246	36,339,562	\$1,333	\$848	\$484	43,373	2,555,565	\$3.07	\$47.66	\$762
2033	\$39.16	33,717,105	\$1,320	36,218,402	\$1,412	\$848	\$564	36,978	2,538,275	\$12.17	\$45.97	\$757
2034	\$31.79	33,675,259	\$1,071	36,275,068	\$1,147	\$657	\$490	4,547	2,604,356	\$0.95	\$54.46	\$581
2035	\$30.16	33,675,950	\$1,016	36,288,089	\$1,087	\$620	\$467	1,610	2,613,749	\$0.13	\$59.73	\$549
2036	\$30.57	33,792,305	\$1,033	36,408,711	\$1,103	\$554	\$549	2,291	2,618,697	\$0.01	\$55.09	\$484
2037	\$26.79	33,709,835	\$903	36,325,556	\$963	\$473	\$490	1,885	2,617,606	\$0.00	\$50.47	\$414
2038	\$25.56	33,753,359	\$863	36,375,902	\$919	\$450	\$469	417	2,622,959	\$0.00	\$46.82	\$394
2039	\$20.80	33,754,477	\$702	36,372,163	\$746	\$372	\$374	4,736	2,622,423	\$0.03	\$44.32	\$328
2040	\$21.97	33,870,433	\$744	36,444,386	\$786	\$383	\$403	23,572	2,597,525	\$0.00	\$27.36	\$341



	Table C6. CO ₂ Regulated (Case 2) RTO Production Costs												
						Production Co	osts						
Year	LMPs (\$/MWh)	Load (MWh)	Cost to Serve Load (\$mil)	Generation (MWh)	Generator Revenue (\$mil)	Generator Costs (\$mil)	Generator Margin (\$mil)	Imports (MWh)	Exports (MWh)	Imports Cost (\$mil)	Exports Revenue (\$mil)	Total Production Cost (\$mil)	
			C * D				G-H					E-I	
2025	\$50.15	33,050,200	\$1,658	25,515,162	\$1,302	\$1,045	\$257	7,909,899	374,862	\$372	\$20	\$1,400	
2026	\$49.49	33,155,652	\$1,641	27,746,814	\$1,391	\$1,147	\$244	5,988,116	579,278	\$278	\$30	\$1,397	
2027	\$50.22	34,025,754	\$1,709	29,362,253	\$1,490	\$1,223	\$267	5,233,210	569,709	\$246	\$30	\$1,442	
2028	\$50.50	34,075,501	\$1,721	33,234,763	\$1,678	\$1,190	\$488	2,107,476	1,266,739	\$103	\$64	\$1,232	
2029	\$51.15	33,920,099	\$1,735	33,851,802	\$1,731	\$1,209	\$522	1,505,225	1,436,927	\$74	\$73	\$1,213	
2030	\$51.57	33,808,022	\$1,743	34,513,000	\$1,779	\$1,258	\$521	1,023,661	1,728,640	\$50	\$89	\$1,222	
2031	\$53.43	33,768,873	\$1,804	34,783,742	\$1,855	\$1,298	\$557	805,178	1,820,047	\$41	\$96	\$1,247	
2032	\$54.64	33,827,370	\$1,848	34,829,277	\$1,900	\$1,323	\$577	842,518	1,844,425	\$44	\$100	\$1,272	
2033	\$56.73	33,717,105	\$1,913	33,931,519	\$1,922	\$1,272	\$650	1,320,491	1,534,905	\$71	\$87	\$1,263	
2034	\$52.58	33,675,259	\$1,771	35,778,986	\$1,868	\$999	\$869	191,030	2,294,757	\$10	\$118	\$901	
2035	\$51.92	33,675,950	\$1,748	35,893,627	\$1,848	\$956	\$892	129,102	2,346,779	\$7	\$119	\$856	
2036	\$50.51	33,792,305	\$1,707	35,924,189	\$1,793	\$821	\$972	200,983	2,332,866	\$11	\$113	\$735	
2037	\$43.33	33,709,835	\$1,461	36,123,913	\$1,542	\$668	\$874	69,470	2,483,548	\$4	\$102	\$587	
2038	\$42.48	33,753,359	\$1,434	36,119,236	\$1,509	\$636	\$872	89,732	2,455,608	\$5	\$98	\$561	
2039	\$27.89	33,754,477	\$941	36,263,086	\$987	\$488	\$499	47,725	2,556,334	\$3	\$65	\$442	
2040	\$27.73	33,870,433	\$939	36,344,125	\$975	\$504	\$471	83,930	2,557,621	\$6	\$64	\$468	



	Table C7. High Fuel Prices (Case 3) RTO Production Costs												
						Production C	osts						
Year	LMPs (\$/MWh)	Load (MWh)	Cost to Serve Load (\$mil)	Generation (MWh)	Generator Revenue (\$mil)	Generator Costs (\$mil)	Generator Margin (\$mil)	Imports (MWh)	Exports (MWh)	Imports Cost (\$mil)	Exports Revenue (\$mil)	Total Production Cost (\$mil)	
			C * D				G-H					E-I	
2025	\$47.22	33,050,200	\$1,561	19,278,483	\$954	\$724	\$230	14,006,102	234,385	\$613.09	\$13.04	\$1,330	
2026	\$48.31	33,155,652	\$1,602	18,489,389	\$935	\$724	\$211	14,870,552	204,289	\$675.43	\$11.52	\$1,390	
2027	\$49.75	34,025,754	\$1,693	17,813,063	\$928	\$715	\$214	16,339,538	126,846	\$767.71	\$7.64	\$1,479	
2028	\$51.49	34,075,501	\$1,754	24,761,822	\$1,306	\$838	\$468	9,719,505	405,825	\$466.03	\$23.42	\$1,286	
2029	\$52.90	33,920,099	\$1,794	25,418,473	\$1,381	\$863	\$517	8,945,351	443,724	\$435.78	\$26.24	\$1,277	
2030	\$54.32	33,808,022	\$1,836	26,184,550	\$1,459	\$928	\$531	8,167,847	544,375	\$406.98	\$32.66	\$1,305	
2031	\$56.07	33,768,873	\$1,893	27,020,382	\$1,550	\$996	\$554	7,402,977	654,486	\$379.49	\$39.76	\$1,340	
2032	\$57.57	33,827,370	\$1,948	27,000,833	\$1,597	\$1,026	\$571	7,490,568	664,031	\$389.65	\$41.74	\$1,377	
2033	\$58.89	33,717,105	\$1,986	26,278,554	\$1,589	\$976	\$614	7,891,212	452,661	\$421.93	\$30.05	\$1,372	
2034	\$57.49	33,675,259	\$1,936	32,130,700	\$1,853	\$883	\$970	2,631,189	1,086,631	\$140.52	\$63.60	\$966	
2035	\$56.92	33,675,950	\$1,917	32,830,031	\$1,867	\$869	\$997	2,184,612	1,338,692	\$117.01	\$75.60	\$919	
2036	\$55.18	33,792,305	\$1,865	34,217,667	\$1,872	\$784	\$1,088	1,241,154	1,666,515	\$68.98	\$86.11	\$776	
2037	\$47.12	33,709,835	\$1,589	35,315,338	\$1,639	\$661	\$978	494,676	2,100,179	\$27.97	\$88.93	\$611	
2038	\$45.34	33,753,359	\$1,531	35,509,574	\$1,584	\$640	\$944	392,290	2,148,505	\$22.24	\$87.62	\$586	
2039	\$28.82	33,754,477	\$973	36,172,321	\$1,021	\$507	\$515	93,974	2,511,818	\$6.10	\$64.07	\$458	
2040	\$29.11	33,870,433	\$986	36,318,274	\$1,033	\$518	\$515	84,104	2,531,945	\$5.73	\$66.14	\$472	

Table C7. High Fuel Prices (Case 3) RTO Production Costs



2039

2040

\$33.14

\$32.50

33,754,477

33,870,433

\$1,119

\$1,101

35,572,010

35,795,386

\$1,130

\$1,111

			Table	e C8. High F	uel Prices + CO			Production	Costs			
			<i></i>			Production Co	osts				_ .	
Year	LMPs (\$/MWh)	Load (MWh)	Cost to Serve Load (\$mil)	Generation (MWh)	Generator Revenue (\$mil)	Generator Costs (\$mil)	Generator Margin (\$mil)	Imports (MWh)	Exports (MWh)	Imports Cost (\$mil)	Exports Revenue (\$mil)	Total Production Cost (\$mil)
			C * D				G-H					E-I
2025	\$51.47	33,050,200	\$1,701	10,787,094	\$566	\$458	\$107	22,274,855	11,749	\$1,102.92	\$2.50	\$1,594
2026	\$51.32	33,155,652	\$1,702	9,870,150	\$513	\$428	\$85	23,286,154	652	\$1,185.36	\$1.18	\$1,617
2027	\$52.02	34,025,754	\$1,770	9,454,595	\$499	\$426	\$72	24,571,159	-	\$1,263.71	\$0.52	\$1,698
2028	\$54.05	34,075,501	\$1,842	15,110,979	\$825	\$499	\$326	18,966,337	1,815	\$949.27	\$4.12	\$1,515
2029	\$55.77	33,920,099	\$1,892	15,813,151	\$896	\$518	\$378	18,128,119	21,171	\$909.02	\$5.82	\$1,514
2030	\$57.60	33,808,022	\$1,948	16,031,415	\$944	\$557	\$387	17,803,790	27,182	\$910.16	\$8.94	\$1,560
2031	\$60.34	33,768,873	\$2,038	16,203,495	\$998	\$588	\$410	17,598,054	32,676	\$914.01	\$10.27	\$1,628
2032	\$61.77	33,827,370	\$2,090	16,100,074	\$1,015	\$601	\$414	17,757,647	30,351	\$916.92	\$9.30	\$1,675
2033	\$62.64	33,717,105	\$2,112	16,142,515	\$1,028	\$583	\$445	17,581,002	6,413	\$964.85	\$4.64	\$1,667
2034	\$62.77	33,675,259	\$2,114	25,022,849	\$1,570	\$655	\$914	8,745,040	92,630	\$424.24	\$22.49	\$1,199
2035	\$64.26	33,133,831	\$2,129	26,075,315	\$1,673	\$676	\$997	7,302,757	244,241	\$355.82	\$39.46	\$1,132
2036	\$63.36	33,792,305	\$2,141	29,348,510	\$1,831	\$677	\$1,154	5,096,553	652,758	\$241.45	\$59.07	\$987
2037	\$54.86	33,709,835	\$1,849	32,355,342	\$1,719	\$646	\$1,073	2,623,302	1,268,809	\$115.68	\$75.85	\$776
2038	\$53.21	33,753,359	\$1,796	32,799,120	\$1,685	\$635	\$1,050	2,387,451	1,433,212	\$104.00	\$80.79	\$746

\$551

\$503

Table C8 High Eucl Prices + CO. Pegulated (Case 4) PTO Production Casts

\$580

\$609

©2022 Guidehouse Inc.

429,299

383,269

2,246,832

2,308,222

\$18.26

\$18.56

\$67.27

\$66.13

\$568

\$598



APPENDIX D: GENERATION

Generation by Unit Type (MW)

Table D1. Baseline (Case 1) SA - Generation by Unit Type (MW)

Year	IC/GT	CC	Wind	PV	Hydro	ES	Coal
2025	1,153,165	4,988,572		19297	356,900		25,338,860
2026	866,959	4,862,165		19240	356,899		26,438,937
2027	1,291,679	4,821,181		455303	356,900		26,334,204
2028	950,590	8,805,967		1330908	357,889		22,305,398
2029	474,670	13,117,867		1756684	356,900		18,455,464
2030	477,327	12,805,144		1760777	356,900		18,965,497
2031	675,049	12,844,416		1761186	356,900		18,927,305
2032	703,658	12,686,712		1768648	357,889		19,303,439
2033	1,055,717	12,875,572		2194394	356,900		18,128,800
2034	4,195,303	12,758,164		3291597	356,900		14,382,082
2035	3,559,880	15,919,234		4362742	356,900	0	11,201,411
2036	2,726,054	20,666,335	0	5516739	357,889	182,629	6,518,077
2037	3,253,065	19,664,614	792,392	6574905	356,900	491,275	5,161,880
2038	3,678,013	18,909,047	794,091	7675736	356,900	751,778	4,527,490
2039	4,100,952	17,948,711	794,058	8743892	356,900	1,023,307	4,018,690
2040	1,997,122	20,330,077	798,501	8739245	357,001	882,407	3,925,855



Year	IC/GT	CC	Wind	PV	Hydro	ES	Coal
2025	1,504,867	5,312,328		19297	356,900		23,984,080
2026	1,122,920	5,352,998		19240	356,900		24,738,257
2027	1,509,204	5,322,209		455303	356,900		24,832,550
2028	1,055,428	9,443,104		1330908	357,889		20,679,549
2029	640,237	13,796,428		1756684	356,900		16,645,134
2030	672,185	13,448,882		1760777	356,899		16,999,223
2031	805,653	13,431,065		1761186	356,899		16,990,983
2032	871,098	13,270,289		1768648	357,889		17,166,989
2033	1,369,310	13,479,190		2194394	356,899		15,762,006
2034	4,450,276	13,438,378		3291597	356,900		11,917,104
2035	4,011,075	16,889,286		4362742	356,900	0	8,439,524
2036	2,924,787	21,109,075	0	5516710	357,889	190,866	5,157,928
2037	3,450,967	19,691,429	791,483	6572576	356,900	515,442	4,470,964
2038	3,817,129	18,847,238	794,144	7675271	356,900	782,816	4,162,712
2039	3,935,671	18,098,047	794,409	8743332	356,900	1,050,249	3,877,783
2040	1,886,233	20,550,484	800,007	8748870	353,450	906,201	3,814,836

Table D3. High Fuel Prices (Case 3) SA - Generation by Unit Type (MW)

Year	IC/GT	CC	Wind	PV	Hydro	ES	Coal
2025	2,958,721	5,331,160		19297	356,900		22,475,013
2026	2,297,795	5,373,589		19240	356,899		23,194,790
2027	2,542,236	5,334,773		455303	356,899		23,392,785
2028	1,525,452	9,282,456		1301031	351,126		19,042,458
2029	945,681	13,832,162		1756684	356,900		15,213,098
2030	861,325	13,464,121		1760777	356,900		15,589,675
2031	877,530	13,461,360		1761186	356,900		15,562,248
2032	731,555	13,285,385		1768648	357,889		15,956,437
2033	1,173,666	13,400,599		2194394	356,900		14,786,798
2034	4,182,659	13,289,285		3291597	356,900		10,895,745
2035	3,762,028	16,374,355		4362742	356,899	0	7,760,761
2036	2,792,596	20,550,119	0	5516739	357,889	197,063	4,966,073
2037	3,272,652	19,375,541	792,725	6576612	356,900	512,709	4,350,371
2038	3,714,934	18,726,429	794,945	7677058	356,900	788,856	4,064,950
2039	4,037,302	17,748,595	793,837	8744434	356,740	1,057,295	3,846,675
2040	1,992,549	20,337,226	799,509	8741834	357,001	885,688	3,899,386



Table D4. High Fuel Price + CO₂ Reg (Case 4 SA) - Generation by Unit Type (MW)

Year	IC/GT	CC	Wind	PV	Hydro	ES	Coal
2025	4,612,437	5,334,981		19297	356,900		20,795,889
2026	3,607,748	5,374,595		19240	356,900		21,869,324
2027	3,886,198	5,335,902		455303	356,900		21,996,397
2028	2,573,399	9,486,074		1330908	357,889		18,351,162
2029	1,835,685	13,895,568		1756684	356,899		14,140,465
2030	1,642,872	13,512,256		1760777	356,900		14,588,824
2031	1,603,468	13,486,725		1761186	356,900		14,618,322
2032	1,638,373	13,315,559		1768648	357,889		14,765,154
2033	1,894,697	13,516,070		2194394	356,900		13,664,183
2034	4,748,554	13,388,583		3291597	356,900		9,883,651
2035	4,132,413	16,558,812		4362742	356,900	0	6,822,756
2036	2,817,052	20,561,795	0	5516710	357,889	192,798	4,583,138
2037	3,385,036	19,204,619	791,746	6572608	356,900	511,788	4,197,964
2038	3,759,918	18,446,331	794,900	7675965	356,900	782,123	4,011,791
2039	3,850,661	17,528,474	776,957	8549361	347,932	1,034,728	3,724,817
2040	1,860,959	20,150,827	786,646	8560459	348,124	888,843	3,736,412

Table D5. Baseline (Case 1) RTO - Generation by Unit Type (MW)

Year	IC/GT	CC	Wind	PV	Hydro	ES	Coal
2025	918,687	5,087,262		19297	356,900		26,753,928
2026	694,948	4,970,139		19240	356,899		28,360,604
2027	939,921	4,982,032		19280	356,900		27,915,166
2028	797,983	8,973,291		1330908	357,889		24,050,548
2029	865,898	9,307,512		1756684	356,900		23,318,272
2030	814,874	8,794,655		1725053	349,144		23,385,247
2031	1,241,735	8,949,884		1761186	356,900		23,237,125
2032	1,486,289	8,756,127		1768648	357,889		23,425,526
2033	1,993,350	9,071,468		2194394	356,900		22,049,126
2034	4,989,895	12,781,328		3291597	356,900	0	14,333,911
2035	4,616,815	12,517,929		4593087	356,900	160,511	13,709,620
2036	4,669,551	15,521,555	0	5053272	357,889	168,732	10,317,289
2037	7,012,208	14,552,309	793,090	6120500	356,900	462,264	7,063,736
2038	6,491,150	14,266,408	796,953	7224931	356,899	748,331	6,859,350
2039	6,379,536	15,932,023	795,336	8292481	356,868	854,606	4,258,361
2040	6,262,818	16,173,444	802,520	8313698	357,889	1,059,963	4,195,053

20,320,687

20,181,185

21,190,983

21,190,815

21,279,226

19,221,133

12,799,777

11,845,949

8,771,408

6,051,674

5,635,066

3,953,021

3,961,006



791,693

810,433

879,873

1,175,648

1,290,300

1,811,504

5,079,393

4,995,955

5,048,200

7,250,601

6,934,667

6,471,173

6,543,944

9,453,127

9,812,201

9,457,551

9,401,502

9,286,761

9,433,518

13,469,736

13,332,789

15,983,056

14,993,342

14,645,302

16,031,159

16,058,280

0

793,090

796,953

795,478

802,392

2028

2029

2030

2031

2032

2033

2034

2035

2036

2037

2038

2039

2040

Energy Markets Analysis

357,889

356,900

356,900

356,900

357,889

356,900

356,900

356,900

357,889

356,900

356,900

356,899

357,889

0

140,440

159,995

492,944

776,527

927,873

1,190,430

Year	IC/GT	CC	Wind	PV	Hydro	ES	Coal
2025	996,710	5,288,395		19297	356,899		17,264,323
2026	949,835	5,295,502		19240	356,899		19,997,951
2027	1,049,226	5,261,729		19280	356,899		21,499,466

1330908

1756684

1760777

1761186

1768648

2194394

3291597

4593087

5053272

6120500

7224931

8294376

8313623

Table D6. CO₂ Regulated (Case 2) RTO - Generation by Unit Type (MW)

Table D7. High Fuel Prices (Case 3) RTO - Generation by Unit Type (MW)

Year	IC/GT	CC	Wind	PV	Hydro	ES	Coal
2025	1,417,889	4,992,472		19297	355,983		1,417,889
2026	1,458,335	4,757,695		19240	356,899		1,458,335
2027	1,254,000	4,732,231		19280	354,209		1,254,000
2028	1,328,146	9,065,567		1330908	357,889		1,328,146
2029	1,204,432	9,467,453		1756684	356,899		1,204,432
2030	1,247,088	9,108,830		1760777	356,899		1,247,088
2031	1,265,791	9,117,207		1761186	356,899		1,265,791
2032	1,344,897	8,847,255		1768648	357,889		1,344,897
2033	1,390,299	9,100,985		2194394	356,899		1,390,299
2034	4,895,888	13,342,595		3291597	356,899	0	4,895,888
2035	4,606,496	13,207,710		4593087	356,900	148,786	4,606,496
2036	4,526,808	16,082,417	0	5053272	357,889	164,635	4,526,808
2037	6,955,432	14,954,523	793,090	6120500	356,900	492,057	6,955,432
2038	6,569,869	14,642,520	796,953	7224931	356,899	770,866	6,569,869
2039	6,444,878	15,789,559	795,420	8292350	356,899	931,697	6,444,878
2040	6,492,195	16,036,156	802,520	8313698	357,889	1,190,655	6,492,195



Table D8. High Fuel Prices + CO₂ Regulated (Case 4) RTO - Generation by Unit Type (MW)

Year	IC/GT	CC	Wind	PV	Hydro	ES	Coal
2025	519,894	5,013,533		19297	345,194		5,583,006
2026	488,387	4,591,145		19240	348,456		5,289,284
2027	513,346	4,673,773		19280	348,815		5,337,193
2028	691,148	8,794,491		1330908	357,889		5,867,382
2029	821,190	9,224,135		1756684	356,899		5,741,870
2030	887,455	8,772,285		1760777	356,899		6,382,393
2031	1,123,003	8,837,752		1761186	356,899		6,563,541
2032	1,121,730	8,548,697		1732843	352,514		6,619,519
2033	927,410	8,784,506		2194394	356,899		6,126,532
2034	4,854,679	12,933,947		3291597	356,899	0	5,415,578
2035	4,859,509	12,830,307		4593087	356,899	151,728	5,590,746
2036	4,663,323	15,537,592	0	5053272	357,889	160,505	5,007,510
2037	7,022,735	14,476,103	793,090	6120500	356,899	486,856	4,317,356
2038	6,769,271	14,230,475	796,953	7224931	356,899	767,864	4,144,915
2039	6,393,891	15,909,520	795,605	8294268	356,899	937,391	3,760,385
2040	6,529,907	15,890,790	802,520	8313496	357,889	1,192,515	3,824,853



Generation by Unit Type (% of Annual Generation)

Table D9. Basel	ine (Case 1) SA	A - Generation b	by Unit Type (%)
14010 201 24001			y oy b o (<i>i</i> o)

Year	IC/GT	CC	Wind	PV	Hydro	ES	Coal
2025	3.6%	15.7%	0.0%	0.1%	1.1%	0.0%	79.5%
2026	2.7%	14.9%	0.0%	0.1%	1.1%	0.0%	81.2%
2027	3.9%	14.5%	0.0%	1.4%	1.1%	0.0%	79.2%
2028	2.8%	26.1%	0.0%	3.9%	1.1%	0.0%	66.1%
2029	1.4%	38.4%	0.0%	5.1%	1.0%	0.0%	54.0%
2030	1.4%	37.3%	0.0%	5.1%	1.0%	0.0%	55.2%
2031	2.0%	37.2%	0.0%	5.1%	1.0%	0.0%	54.8%
2032	2.0%	36.4%	0.0%	5.1%	1.0%	0.0%	55.4%
2033	3.1%	37.2%	0.0%	6.3%	1.0%	0.0%	52.4%
2034	12.0%	36.5%	0.0%	9.4%	1.0%	0.0%	41.1%
2035	10.1%	45.0%	0.0%	12.3%	1.0%	0.0%	31.6%
2036	7.6%	57.5%	0.0%	15.3%	1.0%	0.5%	18.1%
2037	9.0%	54.2%	2.2%	18.1%	1.0%	1.4%	14.2%
2038	10.0%	51.5%	2.2%	20.9%	1.0%	2.0%	12.3%
2039	11.1%	48.5%	2.1%	23.6%	1.0%	2.8%	10.9%
2040	5.4%	54.9%	2.2%	23.6%	1.0%	2.4%	10.6%



Year	IC/GT	CC	Wind	PV	Hydro	ES	Coal
2025	4.8%	17.0%	0.0%	0.1%	1.1%	0.0%	76.9%
2026	3.6%	16.9%	0.0%	0.1%	1.1%	0.0%	78.3%
2027	4.6%	16.4%	0.0%	1.4%	1.1%	0.0%	76.5%
2028	3.2%	28.7%	0.0%	4.0%	1.1%	0.0%	62.9%
2029	1.9%	41.6%	0.0%	5.3%	1.1%	0.0%	50.1%
2030	2.0%	40.5%	0.0%	5.3%	1.1%	0.0%	51.1%
2031	2.4%	40.3%	0.0%	5.3%	1.1%	0.0%	51.0%
2032	2.6%	39.7%	0.0%	5.3%	1.1%	0.0%	51.3%
2033	4.1%	40.6%	0.0%	6.6%	1.1%	0.0%	47.5%
2034	13.3%	40.2%	0.0%	9.8%	1.1%	0.0%	35.6%
2035	11.8%	49.6%	0.0%	12.8%	1.0%	0.0%	24.8%
2036	8.3%	59.9%	0.0%	15.6%	1.0%	0.5%	14.6%
2037	9.6%	54.9%	2.2%	18.3%	1.0%	1.4%	12.5%
2038	10.5%	51.7%	2.2%	21.1%	1.0%	2.1%	11.4%
2039	10.7%	49.1%	2.2%	23.7%	1.0%	2.8%	10.5%
2040	5.1%	55.5%	2.2%	23.6%	1.0%	2.4%	10.3%

Table D10. CO₂ Regulated (Case 2) SA - Generation by Unit Type (%)

Table D11. High Fuel Prices (Case 3) SA - Generation by Unit Type (%)

Year	IC/GT	CC	Wind	PV	Hydro	ES	Coal
2025	9.5%	17.1%	0.0%	0.1%	1.1%	0.0%	72.2%
2026	7.4%	17.2%	0.0%	0.1%	1.1%	0.0%	74.2%
2027	7.9%	16.6%	0.0%	1.4%	1.1%	0.0%	72.9%
2028	4.8%	29.5%	0.0%	4.1%	1.1%	0.0%	60.4%
2029	2.9%	43.1%	0.0%	5.5%	1.1%	0.0%	47.4%
2030	2.7%	42.0%	0.0%	5.5%	1.1%	0.0%	48.7%
2031	2.7%	42.0%	0.0%	5.5%	1.1%	0.0%	48.6%
2032	2.3%	41.4%	0.0%	5.5%	1.1%	0.0%	49.7%
2033	3.7%	42.0%	0.0%	6.9%	1.1%	0.0%	46.3%
2034	13.1%	41.5%	0.0%	10.3%	1.1%	0.0%	34.0%
2035	11.5%	50.2%	0.0%	13.4%	1.1%	0.0%	23.8%
2036	8.1%	59.8%	0.0%	16.0%	1.0%	0.6%	14.4%
2037	9.3%	55.0%	2.2%	18.7%	1.0%	1.5%	12.3%
2038	10.3%	51.8%	2.2%	21.3%	1.0%	2.2%	11.3%
2039	11.0%	48.5%	2.2%	23.9%	1.0%	2.9%	10.5%
2040	5.4%	54.9%	2.2%	23.6%	1.0%	2.4%	10.5%



Table D12. High Fuel Prices + CO₂ Regulated (Case 4 SA) - Generation by Unit Type (%)

Year	IC/GT	CC	Wind	PV	Hydro	ES	Coal
2025	14.8%	17.1%	0.0%	0.1%	1.1%	0.0%	66.8%
2026	11.6%	17.2%	0.0%	0.1%	1.1%	0.0%	70.0%
2027	12.1%	16.7%	0.0%	1.4%	1.1%	0.0%	68.7%
2028	8.0%	29.6%	0.0%	4.1%	1.1%	0.0%	57.2%
2029	5.7%	43.4%	0.0%	5.5%	1.1%	0.0%	44.2%
2030	5.2%	42.4%	0.0%	5.5%	1.1%	0.0%	45.8%
2031	5.0%	42.4%	0.0%	5.5%	1.1%	0.0%	45.9%
2032	5.1%	41.8%	0.0%	5.6%	1.1%	0.0%	46.4%
2033	6.0%	42.7%	0.0%	6.9%	1.1%	0.0%	43.2%
2034	15.0%	42.3%	0.0%	10.4%	1.1%	0.0%	31.2%
2035	12.8%	51.4%	0.0%	13.5%	1.1%	0.0%	21.2%
2036	8.3%	60.4%	0.0%	16.2%	1.1%	0.6%	13.5%
2037	9.7%	54.8%	2.3%	18.8%	1.0%	1.5%	12.0%
2038	10.5%	51.5%	2.2%	21.4%	1.0%	2.2%	11.2%
2039	10.8%	48.9%	2.2%	23.9%	1.0%	2.9%	10.4%
2040	5.1%	55.5%	2.2%	23.6%	1.0%	2.4%	10.3%

Table D13. Baseline (Case 1) RTO - Generation by Unit Type (%)

2025 2.8% 15.4% 0.0% 0.1% 1.1% 0.0% 80.7% 2026 2.0% 14.4% 0.0% 0.1% 1.0% 0.0% 82.4% 2027 2.7% 14.6% 0.0% 0.1% 1.0% 0.0% 81.6% 2028 2.2% 25.3% 0.0% 3.7% 1.0% 0.0% 67.7% 2029 2.4% 26.1% 0.0% 4.9% 1.0% 0.0% 65.5% 2030 2.3% 25.1% 0.0% 4.9% 1.0% 0.0% 65.7% 2031 3.5% 25.2% 0.0% 5.0% 1.0% 0.0% 65.4% 2032 4.2% 24.5% 0.0% 6.2% 1.0% 0.0% 61.8% 2033 5.6% 25.4% 0.0% 6.2% 1.0% 0.0% 61.8% 2034 14.0% 35.7% 0.0% 9.2% 1.0% 0.4% 38.1% 2035 12.8% 34.8% </th <th></th> <th></th> <th></th> <th>()</th> <th></th> <th></th> <th>J1 () ()</th> <th></th>				()			J 1 () ()	
2026 2.0% 14.4% 0.0% 0.1% 1.0% 0.0% 82.4% 2027 2.7% 14.6% 0.0% 0.1% 1.0% 0.0% 81.6% 2028 2.2% 25.3% 0.0% 3.7% 1.0% 0.0% 67.7% 2029 2.4% 26.1% 0.0% 4.9% 1.0% 0.0% 65.5% 2030 2.3% 25.1% 0.0% 4.9% 1.0% 0.0% 66.7% 2031 3.5% 25.2% 0.0% 5.0% 1.0% 0.0% 65.4% 2032 4.2% 24.5% 0.0% 6.2% 1.0% 0.0% 61.8% 2033 5.6% 25.4% 0.0% 6.2% 1.0% 0.0% 61.8% 2034 14.0% 35.7% 0.0% 9.2% 1.0% 0.4% 38.1% 2035 12.8% 34.8% 0.0% 12.8% 1.0% 0.4% 38.1%	Year	IC/GT	CC	Wind	PV	Hydro	ES	Coal
2027 2.7% 14.6% 0.0% 0.1% 1.0% 0.0% 81.6% 2028 2.2% 25.3% 0.0% 3.7% 1.0% 0.0% 67.7% 2029 2.4% 26.1% 0.0% 4.9% 1.0% 0.0% 65.5% 2030 2.3% 25.1% 0.0% 4.9% 1.0% 0.0% 66.7% 2031 3.5% 25.2% 0.0% 5.0% 1.0% 0.0% 65.4% 2032 4.2% 24.5% 0.0% 6.2% 1.0% 0.0% 61.8% 2033 5.6% 25.4% 0.0% 6.2% 1.0% 0.0% 61.8% 2034 14.0% 35.7% 0.0% 9.2% 1.0% 0.4% 38.1% 2035 12.8% 34.8% 0.0% 12.8% 1.0% 0.4% 38.1%	2025	2.8%	15.4%	0.0%	0.1%	1.1%	0.0%	80.7%
2028 2.2% 25.3% 0.0% 3.7% 1.0% 0.0% 67.7% 2029 2.4% 26.1% 0.0% 4.9% 1.0% 0.0% 65.5% 2030 2.3% 25.1% 0.0% 4.9% 1.0% 0.0% 66.7% 2031 3.5% 25.2% 0.0% 5.0% 1.0% 0.0% 65.4% 2032 4.2% 24.5% 0.0% 4.9% 1.0% 0.0% 65.4% 2033 5.6% 25.4% 0.0% 6.2% 1.0% 0.0% 61.8% 2034 14.0% 35.7% 0.0% 9.2% 1.0% 0.4% 38.1% 2035 12.8% 34.8% 0.0% 12.8% 1.0% 0.4% 38.1%	2026	2.0%	14.4%	0.0%	0.1%	1.0%	0.0%	82.4%
2029 2.4% 26.1% 0.0% 4.9% 1.0% 0.0% 65.5% 2030 2.3% 25.1% 0.0% 4.9% 1.0% 0.0% 66.7% 2031 3.5% 25.2% 0.0% 5.0% 1.0% 0.0% 65.4% 2032 4.2% 24.5% 0.0% 4.9% 1.0% 0.0% 65.4% 2033 5.6% 25.4% 0.0% 6.2% 1.0% 0.0% 61.8% 2034 14.0% 35.7% 0.0% 9.2% 1.0% 0.4% 38.1% 2035 12.8% 34.8% 0.0% 12.8% 1.0% 0.4% 38.1%	2027	2.7%	14.6%	0.0%	0.1%	1.0%	0.0%	81.6%
2030 2.3% 25.1% 0.0% 4.9% 1.0% 0.0% 66.7% 2031 3.5% 25.2% 0.0% 5.0% 1.0% 0.0% 65.4% 2032 4.2% 24.5% 0.0% 4.9% 1.0% 0.0% 65.4% 2033 5.6% 25.4% 0.0% 6.2% 1.0% 0.0% 61.8% 2034 14.0% 35.7% 0.0% 9.2% 1.0% 0.4% 38.1% 2035 12.8% 34.8% 0.0% 12.8% 1.0% 0.4% 38.1%	2028	2.2%	25.3%	0.0%	3.7%	1.0%	0.0%	67.7%
2031 3.5% 25.2% 0.0% 5.0% 1.0% 0.0% 65.4% 2032 4.2% 24.5% 0.0% 4.9% 1.0% 0.0% 65.4% 2033 5.6% 25.4% 0.0% 6.2% 1.0% 0.0% 61.8% 2034 14.0% 35.7% 0.0% 9.2% 1.0% 0.0% 40.1% 2035 12.8% 34.8% 0.0% 12.8% 1.0% 0.4% 38.1%	2029	2.4%	26.1%	0.0%	4.9%	1.0%	0.0%	65.5%
2032 4.2% 24.5% 0.0% 4.9% 1.0% 0.0% 65.4% 2033 5.6% 25.4% 0.0% 6.2% 1.0% 0.0% 61.8% 2034 14.0% 35.7% 0.0% 9.2% 1.0% 0.0% 40.1% 2035 12.8% 34.8% 0.0% 12.8% 1.0% 0.4% 38.1%	2030	2.3%	25.1%	0.0%	4.9%	1.0%	0.0%	66.7%
2033 5.6% 25.4% 0.0% 6.2% 1.0% 0.0% 61.8% 2034 14.0% 35.7% 0.0% 9.2% 1.0% 0.0% 40.1% 2035 12.8% 34.8% 0.0% 12.8% 1.0% 0.4% 38.1%	2031	3.5%	25.2%	0.0%	5.0%	1.0%	0.0%	65.4%
2034 14.0% 35.7% 0.0% 9.2% 1.0% 0.0% 40.1% 2035 12.8% 34.8% 0.0% 12.8% 1.0% 0.4% 38.1%	2032	4.2%	24.5%	0.0%	4.9%	1.0%	0.0%	65.4%
2035 12.8% 34.8% 0.0% 12.8% 1.0% 0.4% 38.1%	2033	5.6%	25.4%	0.0%	6.2%	1.0%	0.0%	61.8%
	2034	14.0%	35.7%	0.0%	9.2%	1.0%	0.0%	40.1%
	2035	12.8%	34.8%	0.0%	12.8%	1.0%	0.4%	38.1%
2036 12.9% 43.0% 0.0% 14.0% 1.0% 0.5% 28.6%	2036	12.9%	43.0%	0.0%	14.0%	1.0%	0.5%	28.6%
2037 19.3% 40.0% 2.2% 16.8% 1.0% 1.3% 19.4%	2037	19.3%	40.0%	2.2%	16.8%	1.0%	1.3%	19.4%
2038 17.7% 38.8% 2.2% 19.7% 1.0% 2.0% 18.7%	2038	17.7%	38.8%	2.2%	19.7%	1.0%	2.0%	18.7%
2039 17.3% 43.2% 2.2% 22.5% 1.0% 2.3% 11.5%	2039	17.3%	43.2%	2.2%	22.5%	1.0%	2.3%	11.5%
2040 16.9% 43.5% 2.2% 22.4% 1.0% 2.9% 11.3%	2040	16.9%	43.5%	2.2%	22.4%	1.0%	2.9%	11.3%



Table D14. CO ₂ Regulated	(Case 2) RTO	 Generation by 	v Unit Type (%)

Voor	IC/CT	CC	Wind	D\/	Hudro	ES.	Cool
Year	IC/GT		Wind	PV	Hydro	ES	Coal
2025	4.2%	22.1%	0.0%	0.1%	1.5%	0.0%	72.2%
2026	3.6%	19.9%	0.0%	0.1%	1.3%	0.0%	75.1%
2027	3.7%	18.7%	0.0%	0.1%	1.3%	0.0%	76.3%
2028	2.5%	29.3%	0.0%	4.1%	1.1%	0.0%	63.0%
2029	2.5%	29.8%	0.0%	5.3%	1.1%	0.0%	61.3%
2030	2.6%	28.1%	0.0%	5.2%	1.1%	0.0%	63.0%
2031	3.5%	27.7%	0.0%	5.2%	1.1%	0.0%	62.5%
2032	3.8%	27.3%	0.0%	5.2%	1.1%	0.0%	62.6%
2033	5.5%	28.6%	0.0%	6.6%	1.1%	0.0%	58.2%
2034	14.5%	38.5%	0.0%	9.4%	1.0%	0.0%	36.6%
2035	14.2%	37.8%	0.0%	13.0%	1.0%	0.4%	33.6%
2036	14.3%	45.2%	0.0%	14.3%	1.0%	0.5%	24.8%
2037	20.1%	41.6%	2.2%	17.0%	1.0%	1.4%	16.8%
2038	19.1%	40.3%	2.2%	19.9%	1.0%	2.1%	15.5%
2039	17.6%	43.5%	2.2%	22.5%	1.0%	2.5%	10.7%
2040	17.6%	43.1%	2.2%	22.3%	1.0%	3.2%	10.6%

Table D15. High Fuel Prices (Case 3) RTO - Generation by Unit Type (%)

Year	IC/GT	CC	Wind	PV	Hydro	ES	Coal
2025	7.9%	27.9%	0.0%	0.1%	2.0%	0.0%	62.1%
2026	8.4%	27.2%	0.0%	0.1%	2.0%	0.0%	62.2%
2027	7.5%	28.2%	0.0%	0.1%	2.1%	0.0%	62.1%
2028	5.6%	38.2%	0.0%	5.6%	1.5%	0.0%	49.1%
2029	4.9%	38.7%	0.0%	7.2%	1.5%	0.0%	47.7%
2030	4.9%	36.1%	0.0%	7.0%	1.4%	0.0%	50.6%
2031	4.9%	35.0%	0.0%	6.8%	1.4%	0.0%	52.0%
2032	5.2%	33.9%	0.0%	6.8%	1.4%	0.0%	52.7%
2033	5.5%	36.0%	0.0%	8.7%	1.4%	0.0%	48.5%
2034	15.6%	42.6%	0.0%	10.5%	1.1%	0.0%	30.1%
2035	14.3%	41.0%	0.0%	14.3%	1.1%	0.5%	28.8%
2036	13.5%	47.9%	0.0%	15.0%	1.1%	0.5%	22.1%
2037	19.7%	42.5%	2.3%	17.4%	1.0%	1.4%	15.8%
2038	18.4%	41.0%	2.2%	20.2%	1.0%	2.2%	15.0%
2039	17.5%	43.0%	2.2%	22.6%	1.0%	2.5%	11.3%
2040	17.5%	43.1%	2.2%	22.4%	1.0%	3.2%	10.7%

Table D16. High Fuel Prices + CO₂ Regulated (Case 4) RTO - Generation by Unit Type (%)



Year	IC/GT	CC	Wind	PV	Hydro	ES	Coal
2025	4.5%	43.7%	0.0%	0.2%	3.0%	0.0%	48.6%
2026	4.5%	42.8%	0.0%	0.2%	3.2%	0.0%	49.3%
2027	4.7%	42.9%	0.0%	0.2%	3.2%	0.0%	49.0%
2028	4.1%	51.6%	0.0%	7.8%	2.1%	0.0%	34.4%
2029	4.6%	51.5%	0.0%	9.8%	2.0%	0.0%	32.1%
2030	4.9%	48.3%	0.0%	9.7%	2.0%	0.0%	35.1%
2031	6.0%	47.4%	0.0%	9.4%	1.9%	0.0%	35.2%
2032	6.1%	46.5%	0.0%	9.4%	1.9%	0.0%	36.0%
2033	5.0%	47.8%	0.0%	11.9%	1.9%	0.0%	33.3%
2034	18.1%	48.2%	0.0%	12.3%	1.3%	0.0%	20.2%
2035	17.1%	45.2%	0.0%	16.2%	1.3%	0.5%	19.7%
2036	15.2%	50.5%	0.0%	16.4%	1.2%	0.5%	16.3%
2037	20.9%	43.1%	2.4%	18.2%	1.1%	1.5%	12.9%
2038	19.7%	41.5%	2.3%	21.1%	1.0%	2.2%	12.1%
2039	17.5%	43.6%	2.2%	22.8%	1.0%	2.6%	10.3%
2040	17.7%	43.1%	2.2%	22.5%	1.0%	3.2%	10.4%



APPENDIX E: EMISSIONS

		Tab	le E1. Emissi	ons by Case (n	nillion short to	ons)		
Year	Baseline Case 1 SA	CO ₂ Regulated Case 2 SA	High Fuel Prices Case 3 SA	High Fuel Prices + CO ₂ Regulated Case 4 SA	Baseline Case 1 RTO	CO ₂ Regulated Case 2 RTO	High Fuel Prices Case 3 RTO	High Fuel Prices + CO ₂ Regulated Case 4 RTO
2025	30.2	29.2	28.9	28.3	31.6	21.3	14.9	8.2
2026	31.1	29.7	29.1	28.6	33.1	24.3	14.5	7.6
2027	31.4	30.1	29.5	29.0	32.8	26.0	13.9	7.8
2028	26.5	25.2	23.7	23.8	28.4	24.5	15.4	8.5
2029	22.0	20.5	19.1	18.6	27.8	24.5	15.4	8.7
2030	22.4	20.7	19.3	18.8	27.6	25.5	16.5	9.2
2031	22.5	20.8	19.3	18.7	27.9	25.8	17.4	9.7
2032	23.0	21.0	19.5	18.9	28.3	26.0	17.6	9.6
2033	22.0	19.9	18.6	17.9	27.3	24.1	16.1	8.9
2034	17.7	15.5	14.1	13.5	17.6	16.2	12.3	7.9
2035	13.5	11.2	10.1	9.4	16.6	15.1	12.0	8.1
2036	7.8	6.7	6.1	5.7	12.9	11.6	9.8	7.1
2037	5.9	5.3	4.9	4.7	8.6	7.9	7.1	5.6
2038	5.0	4.8	4.4	4.4	8.2	7.3	6.7	5.4
2039	4.4	4.2	4.1	4.0	4.9	4.5	4.5	4.1
2040	4.0	3.8	3.9	3.8	4.7	4.4	4.4	4.2



Year	Baseline Case 1 SA	CO₂ Regulated Case 2 SA	High Fuel Prices Case 3 SA	High Fuel Prices + CO ₂ Regulated Case 4 SA	Baseline Case 1 RTO	CO₂ Regulated Case 2 RTO	High Fuel Prices Case 3 RTO	High Fuel Prices + CO ₂ Regulated Case 4 RTO
2025	23%	26%	27%	28%	20%	46%	62%	79%
2026	21%	25%	26%	27%	16%	39%	63%	81%
2027	21%	24%	25%	27%	17%	34%	65%	80%
2028	33%	36%	40%	40%	28%	38%	61%	78%
2029	44%	48%	52%	53%	30%	38%	61%	78%
2030	43%	48%	51%	53%	30%	35%	58%	77%
2031	43%	47%	51%	53%	29%	35%	56%	76%
2032	42%	47%	51%	52%	28%	34%	56%	76%
2033	44%	50%	53%	55%	31%	39%	59%	77%
2034	55%	61%	64%	66%	56%	59%	69%	80%
2035	66%	72%	75%	76%	58%	62%	70%	80%
2036	80%	83%	85%	86%	67%	71%	75%	82%
2037	85%	87%	88%	88%	78%	80%	82%	86%
2038	87%	88%	89%	89%	79%	82%	83%	86%
2039	89%	89%	90%	90%	88%	89%	89%	90%
2040	90%	90%	90%	91%	88%	89%	89%	89%

Table E2. Percent Reduction from 2010 Baseline (39.5 million short tons)



Year	Baseline Case 1 SA	CO₂ Regulated Case 2 SA	High Fuel Prices Case 3 SA	High Fuel Prices + CO ₂ Regulated Case 4 SA	Baseline Case 1 RTO	CO₂ Regulated Case 2 RTO	High Fuel Prices Case 3 RTO	High Fuel Prices + CO ₂ Regulated Case 4 RTO
2025	\$0	\$430,666,094	\$0	\$417,777,547	\$0	\$313,879,705	\$0	\$120,365,861
2026	\$0	\$457,519,925	\$0	\$441,026,467	\$0	\$373,740,046	\$0	\$117,409,854
2027	\$0	\$484,557,079	\$0	\$465,979,386	\$0	\$418,159,379	\$0	\$124,669,121
2028	\$0	\$422,853,414	\$0	\$399,429,835	\$0	\$411,454,242	\$0	\$143,137,410
2029	\$0	\$358,754,683	\$0	\$326,387,280	\$0	\$430,383,444	\$0	\$151,734,164
2030	\$0	\$379,660,516	\$0	\$343,960,905	\$0	\$467,341,480	\$0	\$168,652,410
2031	\$0	\$397,855,620	\$0	\$358,765,730	\$0	\$494,648,792	\$0	\$185,168,086
2032	\$0	\$420,835,386	\$0	\$378,509,316	\$0	\$520,333,061	\$0	\$192,684,192
2033	\$0	\$416,334,149	\$0	\$374,888,942	\$0	\$504,532,465	\$0	\$187,046,256
2034	\$0	\$340,097,364	\$0	\$295,016,462	\$0	\$355,348,338	\$0	\$173,137,521
2035	\$0	\$256,670,338	\$0	\$215,079,296	\$0	\$345,084,129	\$0	\$184,369,508
2036	\$0	\$159,253,906	\$0	\$136,808,428	\$0	\$278,374,058	\$0	\$170,623,244
2037	\$0	\$132,102,873	\$0	\$118,705,043	\$0	\$197,240,692	\$0	\$141,444,154
2038	\$0	\$124,688,391	\$0	\$115,223,280	\$0	\$190,290,037	\$0	\$141,576,359
2039	\$0	\$116,042,179	\$0	\$108,360,589	\$0	\$122,224,116	\$0	\$113,328,817
2040	\$0	\$109,911,111	\$0	\$107,348,046	\$0	\$125,113,175	\$0	\$119,040,963

Table E3. Emissions Costs

https://www.youtube.com/watch?v=Bja3IDPFPMs

Testimony by PJM Vice President for State and Member Services Asim Haque before the Interim Joint Committee on Natural Resources and Energy on August 3, 2023

> SIERRA CLUB HEARING EXHIBIT 11

*Angela M Goad Assistant Attorney General Office of the Attorney General Office of Rate 700 Capitol Avenue Suite 20 Frankfort, KENTUCKY 40601-8204

*Ashley Wilmes Kentucky Resources Council, Inc. Post Office Box 1070 Frankfort, KENTUCKY 40602

*Honorable Allyson K Sturgeon Managing Senior Counsel - Regulatory & LG&E and KU Energy LLC 220 West Main Street Louisville, KENTUCKY 40202

*William H May, III Hurt, Deckard & May The Equus Building 127 West Main Street Lexington, KENTUCKY 40507

*Byron Gary Kentucky Resources Council, Inc. Post Office Box 1070 Frankfort, KENTUCKY 40602

*Carrie H Grundmann Spilman Thomas & Battle, PLLC 110 Oakwood Drive, Suite 500 Winston-Salem, NORTH CAROLINA 27103

*Cassandra McCrae Earthjustice 1617 JFK Boulevard, Suite 1675 Philadelphia, PENNSYLVANIA 19103 *Honorable David J. Barberie Managing Attorney Lexington-Fayette Urban County Government Department Of Law 200 East Main Street Lexington, KENTUCKY 40507

*Dennis G Howard II Howard Law PLLC 740 Emmett Creek Lane Lexington, KENTUCKY 40515

*Tom Fitzgerald Kentucky Resources Council, Inc. Post Office Box 1070 Frankfort, KENTUCKY 40602

*Glibert Zelaya Earthjustice 156 William Street, Suite 800 New York, NEW YORK 10038

*James W Gardner Sturgill, Turner, Barker & Moloney, PLLC 333 West Vine Street Suite 1400 Lexington, KENTUCKY 40507

*Jody Kyler Cohn Boehm, Kurtz & Lowry 36 East Seventh Street Suite 1510 Cincinnati, OHIO 45202

*Jody M Kyler Cohn Boehm, Kurtz & Lowry 36 East Seventh Street Suite 1510 Cincinnati, OHIO 45202 *Joe F. Childers Childers & Baxter PLLC 300 Lexington Building, 201 West Sho Lexington, KENTUCKY 40507

*John G Horne, II Office of the Attorney General Office of Rate 700 Capitol Avenue Suite 20 Frankfort, KENTUCKY 40601-8204

*Joshua Smith Sierra Club 2101 Webster St. , Suite 1300 Oakland, CALIFORNIA 94612

*Kate Huddleston Sierra Club Environmental Law Program 2101 Webster Street Suite 1300 Oakland, CALIFORNIA 94612

*Honorable Kurt J Boehm Attorney at Law Boehm, Kurtz & Lowry 36 East Seventh Street Suite 1510 Cincinnati, OHIO 45202

*Honorable Kendrick R Riggs Attorney at Law Stoll Keenon Ogden, PLLC 2000 PNC Plaza 500 W Jefferson Street Louisville, KENTUCKY 40202-2828

*Larry Cook Assistant Attorney General Office of the Attorney General Office of Rate 700 Capitol Avenue Suite 20 Frankfort, KENTUCKY 40601-8204 *J. Michael West Office of the Attorney General Office of Rate 700 Capitol Avenue Suite 20 Frankfort, KENTUCKY 40601-8204

*Honorable Michael L Kurtz Attorney at Law Boehm, Kurtz & Lowry 36 East Seventh Street Suite 1510 Cincinnati, OHIO 45202

*Honorable Matthew R Malone Attorney at Law Hurt, Deckard & May The Equus Building 127 West Main Street Lexington, KENTUCKY 40507

*Megan W. Mullins Spilman Thomas & Battle, PLLC 300 Kanawha Blvd, East Charleston, WEST VIRGINIA 25301

*Quang Nguyen Assistant County Attorney Louisville/Jefferson County Metro Government First Trust Centre 200 South 5th Street, Suite 300N Louisville, KENTUCKY 40202

*Rick LoveKamp Kentucky Utilities Company 220 W. Main Street P. O. Box 32010 Louisville, KY 40202

*Robert Conroy Vice President, State Regulation and Rates LG&E and KU Energy LLC 220 West Main Street Louisville, KENTUCKY 40202 *Rebecca C. Price Sturgill, Turner, Barker & Moloney 155 East Main Street Lexington, KENTUCKY 40507 *M. Todd Osterloh Sturgill, Turner, Barker & Moloney, PLLC 333 West Vine Street Suite 1400 Lexington, KENTUCKY 40507

*Steven W Lee Spilman Thomas & Battle, PLLC 1100 Brent Creek Blvd., Suite 101 Mechanicsburg, PENNSYLVANIA 17050

*Susan Speckert Lexington-Fayette Urban County Government Department Of Law 200 East Main Street Lexington, KENTUCKY 40507

*Kentucky Utilities Company 220 W. Main Street P. O. Box 32010 Louisville, KY 40232-2010

*Louisville Gas and Electric Company 220 W. Main Street P. O. Box 32010 Louisville, KY 40232-2010

*Sara Judd Senior Corporate Attorney LG&E and KU Energy LLC 220 West Main Street Louisville, KENTUCKY 40202

*Thomas Cmar Earthjustice 6608 Wooster Pike Cincinnati, OHIO 45227