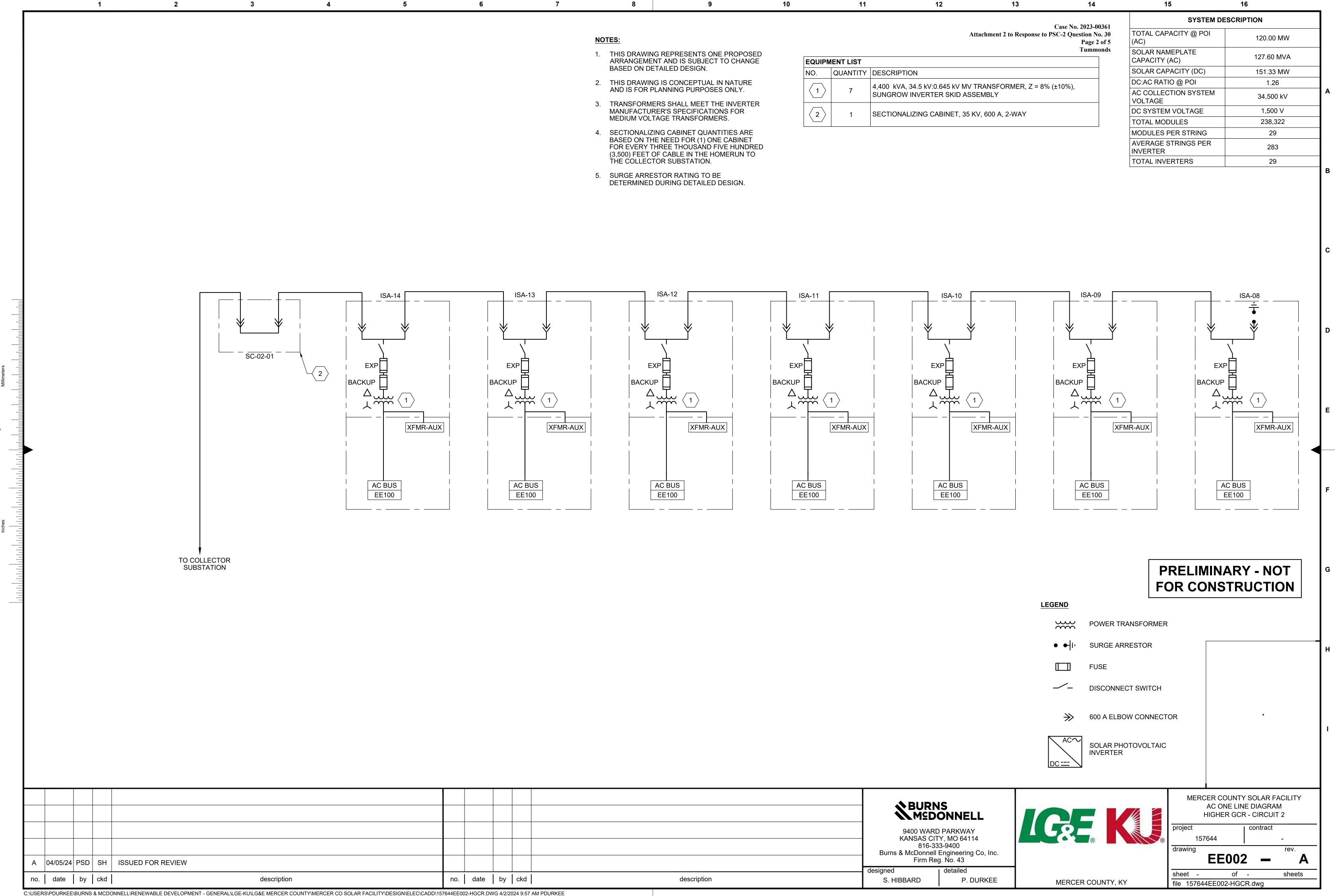


7	8	9	10	11

NO.	QUANTITY	DESCRIPTION		
	7	4,400 kVA, 34.5 SUNGROW INV		
2	1	SECTIONALIZIN		

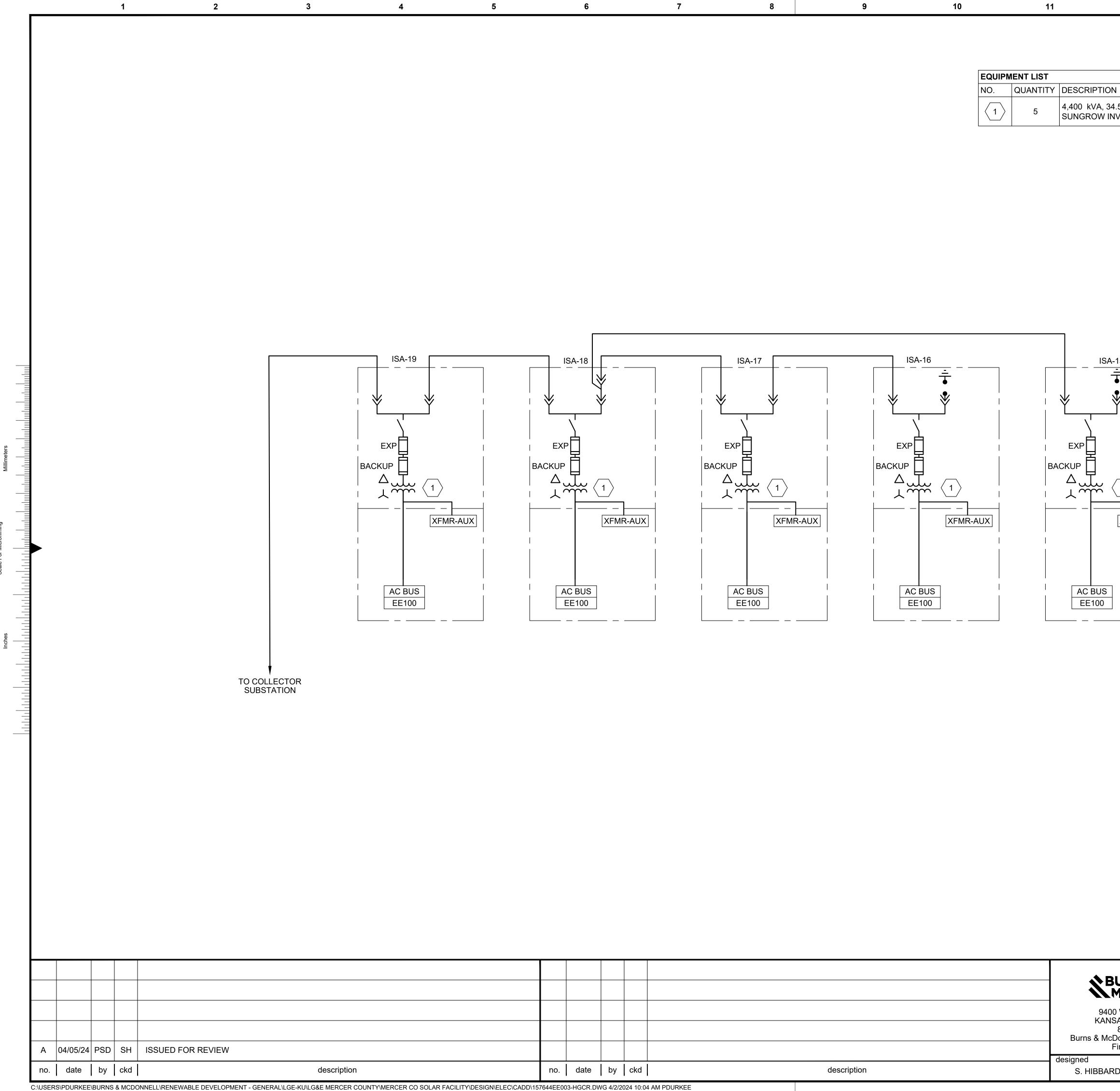
					S BU
					9400 V KANSA 8
					Burns & McDo Fin designed
no.	date	by	ckd	description	S. HIBBARD
44EE00	1-HGCR.DW	G 4/2/20	24 8:58	AM PDURKEE	



7	8	9	10	11

NO.	QUANTITY	DESCRIPTION		
	7	4,400 kVA, 34.5 SUNGROW INV		
2	1	SECTIONALIZIN		

					9400 \ KANSA 8
					Burns & McDo Fir designed
no.	date	by	ckd	description	S. HIBBARD
44EE00	2-HGCR.DW	/G 4/2/20)24 9:57	AM PDURKEE	

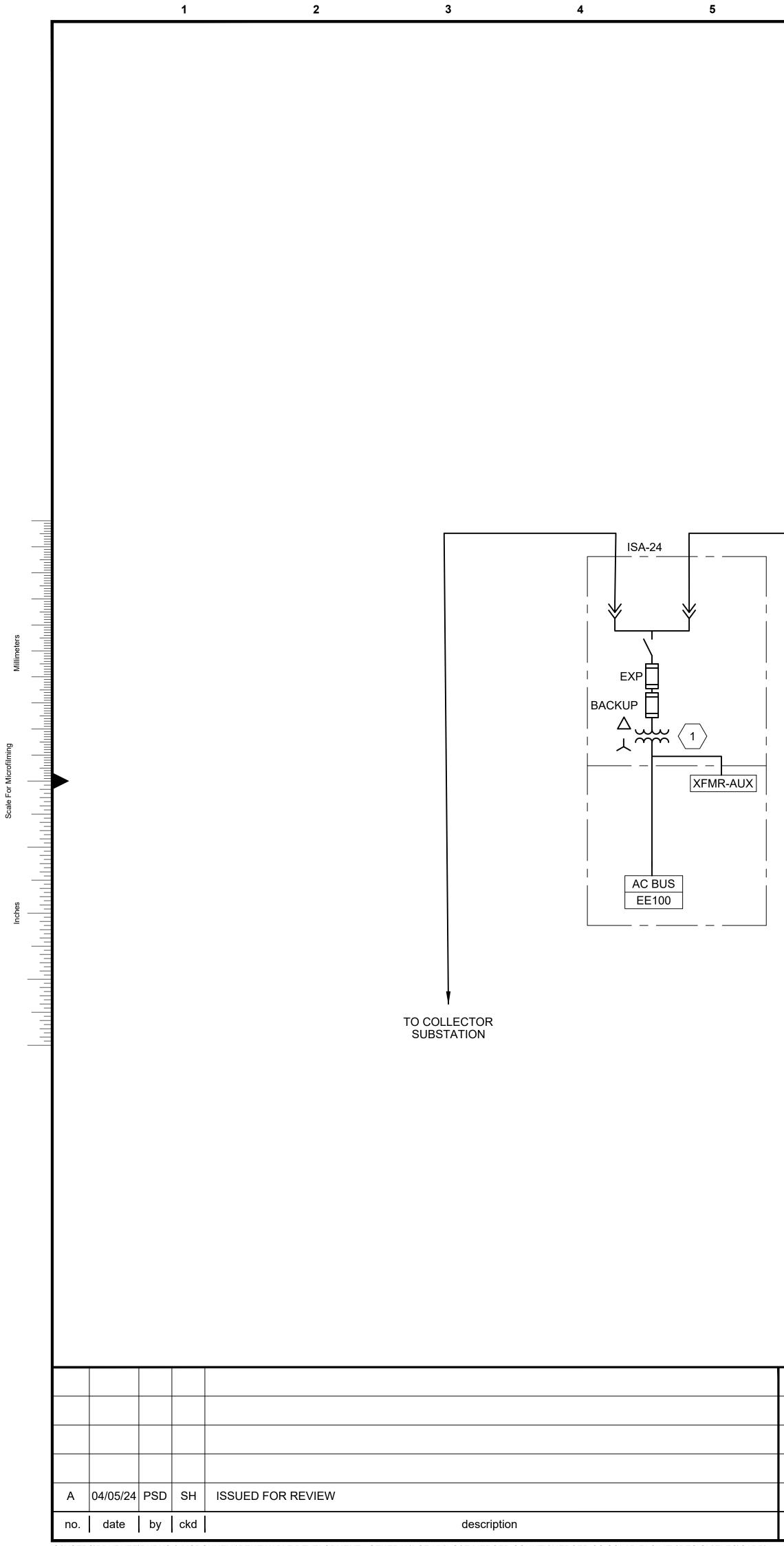


6	7	8	9	10	11

EQUIPM	ENT LIST	

NO.	QUANTITY	DESCRIPTION
	5	4,400 kVA, 34.5 SUNGROW INV

	6 7	8 9 10	11 12 1	13 14	15	16
				Case No. 2023 00361	SYSTEM DE	SCRIPTION
			Attachment 2 to	Response to PSC-2 Question No. 30		120.00 MW
				Tummonds	SOLAR NAMEPLATE	127 60 M\/A
						34,500 kV
					DC SYSTEM VOLTAGE	
				A	AVERAGE STRINGS PER	
				——————————————————————————————————————		
					L	
				<u>LI</u>	<u>EGEND</u>	
					POWER TRANS	FORMER
					• • I' SURGE ARRES	TOR
					FUSE	
					DISCONNECT S	3WITCH
	ISA-18 ISA-17	ISA-16	ISA-15		→ 600 A ELBOW C	CONNECTOR
					$ \rangle = SOLAR PHOTO'$	OVOLTAIC
NOTE ACTION		EXP		Ν	OTES [.]	
Autor () KURAAX KURAAX KURAAX KURAAX KURAAX KURAAX KURAAX KURAAX KURAAX KURAAX KURAAX KURAAX KURAAX KURAAX KURAAX KURAAX KURAAX KURAAX KURAAX KURAAX KURAAX KURAAX KURAAX KURAAX KURAAX KURAAX KURAAX KURAAX KURAAX KURAAX KURAAX KURAAX KURAAX KURAAX KURAAX KURAAX KURAAX KURAAX KURAAX KURAAX KURAAX KURAAX KURAAX KURAAX KURAAX KURAAX KURAAX KURAAX KURAAX KURAAX KURAAX KURAAX KURAAX KURAAX KURAAX KURAAX KURAAX KURAAX KURAAX KURAAX KURAAX KURAAX KURAAX KURAAX KURAAX KURAAX KURAAX KURAAX KURAAX KURAAX KURAAX KURAAX KURAAX KURAAX KURAAX KURAAX KURAAX KURAAX KURAAX KURAAX KURAAX KURAAX KURAAX KURAAX KURAAX KURAAX KURAAX KURAAX KURAAX KURAAX KURAAX KURAAX KURAAX KURAAX KURAAX KURAAX KURAAX KURAAX KURAAX KURAAX KURAAX KURAAX KURAAX KURAAX KURAAX KURAAX KURAAX KURAAX KURAAX KURAAX KURAAX KURAAX KURAAX KURAAX KURAAX KURAAX KURAAX KURAAX KURAAX KURAAX KURAAX KURAAX KURAAX KURAAX KURAAX KURAAX KURAAXAX KURAAX KURAAX KURAAX KURAAXAX KURAAXAX KURAAXAX KURAAXAX KURAAXAX KURAAXAX KURAAXAX KURAAXAX KURAAXAX KURAAXAX KURAAXAX KURAAXAX KURAAXAX KURAAXAX KURAAXAX KURAAXAX KURAAXAX KURAAXAX KURAAXAX KURAAXAX KURAAXAX KURAAXAX KURAAXAX KURAAXAX KURAAXAX KURAAXAX KURAAXAX KURAAXAX KURAAXAX KURAAXAX KURAAXAX KURAAXAX KURAAXAX KURAAXAX KURAAXAX KURAAXAX KURAAXAX KURAAXAX KURAAXAX KURAAXAX KURAAXAX KURAAXAX KURAAXAX KURAAXAX KURAAXAX KURAAXAX KURAAXAX KURAAXAX KURAAXAX KURAAXAX KURAAXAX KURAAXAX KURAAXAX KURAAXAX KURAAXAX KURAAXAX KURAAXAX KURAAXAX KURAAXAX KURAAXAX KURAAXAX KURAAXAX KURAAXAX KURAAXAX KURAAXAX KURAAXAX KURAAXAX KURAAXAX KURAAXAX KURAAXAX KURAAXAX KURAAXAX KURAAXAX KURAAXAX KURAAXAX KURAAXAX KURAAXAX KURAAXAX KURAAXAX KURAAXAX KURAAXAX KURAAXAX KURAAXAX KURAAXAX KURAAXAX KURAAXAX KURAAXAX KURAAXAX KURAAXAX KURAAXAX KURAAXAXAX KURAAXAX KURAAXAXX KURAAXAXX KURAAXAXX KURAAXAXX KURAAXAXX KURAAXAXX KURAAX				<u></u> 1.		INTS ONE PROPOSED
					ARRANGEMENT AND IS S	SUBJECT TO CHANGE
Image: State of the sector				2.		
Image: State in the state	XFMR-AUX	XFMR-AUX XFMR-AUX	XFMR-AUX	3		
				5.	MANUFACTURER'S SPECI	IFICATIONS FOR
				4		
EE130 EE130 EE130 PRELIMINARY - NOT FOR CONSTRUCTION						
PRELIMINARY - NOT FOR CONSTRUCTION Image: State of the st						
No. data Mathematical System Mathematical System no. data description PRELIMINARY - NOT FOR CONSTRUCTION Mathematical System Image: State System State System Mathematical System Mathematical System Image: State System Mathematical System Mathematical System Mathematical System Image: State System Mathematical System Mathematical System Mathematical System Image: State System Mathematical System Mathematical System Mathematical System Image: State System Mathematical System Mathematical System Mathematical System Image: State System Mathematical System Mathematical System Mathematical System Image: State System Mathematical System Mathematical System Mathematical System						
No. data Mathematical System Mathematical System no. data description PRELIMINARY - NOT FOR CONSTRUCTION Mathematical System Image: State System State System Mathematical System Mathematical System Image: State System Mathematical System Mathematical System Mathematical System Image: State System Mathematical System Mathematical System Mathematical System Image: State System Mathematical System Mathematical System Mathematical System Image: State System Mathematical System Mathematical System Mathematical System Image: State System Mathematical System Mathematical System Mathematical System Image: State System Mathematical System Mathematical System Mathematical System						
No. data Mathematical System Mathematical System no. data description PRELIMINARY - NOT FOR CONSTRUCTION Mathematical System Image: State System State System Mathematical System Mathematical System Image: State System Mathematical System Mathematical System Mathematical System Image: State System Mathematical System Mathematical System Mathematical System Image: State System Mathematical System Mathematical System Mathematical System Image: State System Mathematical System Mathematical System Mathematical System Image: State System Mathematical System Mathematical System Mathematical System Image: State System Mathematical System Mathematical System Mathematical System						
No. data Mathematical System Mathematical System no. data description PRELIMINARY - NOT FOR CONSTRUCTION Mathematical System Image: State System State System Mathematical System Mathematical System Image: State System Mathematical System Mathematical System Mathematical System Image: State System Mathematical System Mathematical System Mathematical System Image: State System Mathematical System Mathematical System Mathematical System Image: State System Mathematical System Mathematical System Mathematical System Image: State System Mathematical System Mathematical System Mathematical System Image: State System Mathematical System Mathematical System Mathematical System						
Image: Sector						
Image: Sector						
Image: Sector						
Image: Sector						
Image: Sector						
Image: Sector						
Image: Sector						
Image: Sector						
Image: Sector						
FOR CONSTRUCTION Image: Imag						
FOR CONSTRUCTION Image: Imag						
Image: Note of the sected o				PRELIMINARY - N		
Image: Note of the sected o				FOR CONSTRUCT		
Image: Burger of the stress						
Image: Burger of the stress						
Image: space of the space o			BURNS		AC ON	NE LINE DIAGRAM
Image: Bite-333-9400 Burns & McDonnell Engineering Co, Inc. Firm Reg. No. 43 Image: Bite-333-9400 Burns & McDonnell Engineering Co, Inc. Firm Reg. No. 43 Image: Bite-300 - Bite-300						
Image: Bite-333-9400 Burns & McDonnell Engineering Co, Inc. Firm Reg. No. 43 Image: Bite-333-9400 Burns & McDonnell Engineering Co, Inc. Firm Reg. No. 43 Image: Bite-300 - Bite-300			9400 WARD PARKWAY KANSAS CITY, MO 64114		project 157644	
Inc. date by ckd date by ckd			816-333-9400		drawing	
no. date by ckd description description S. HIBBARD P. DURKEE MERCEUNTY, KY file 157644E003-HGCR.dwg						
	no. date by ckd	description		MERCER COUNTY, KY		

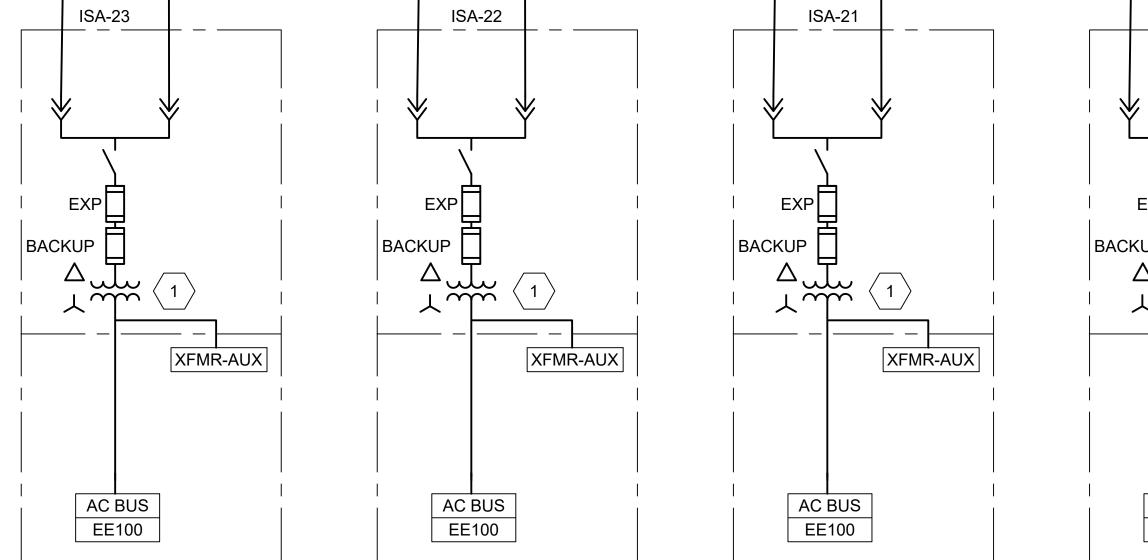


C:\USERS\PDURKEE\BURNS & MCDONNELL\RENEWABLE DEVELOPMENT - GENERAL\LGE-KU\LG&E MERCER COUNTY\MERCER CO SOLAR FACILITY\DESIGN\ELEC\CADD\15764

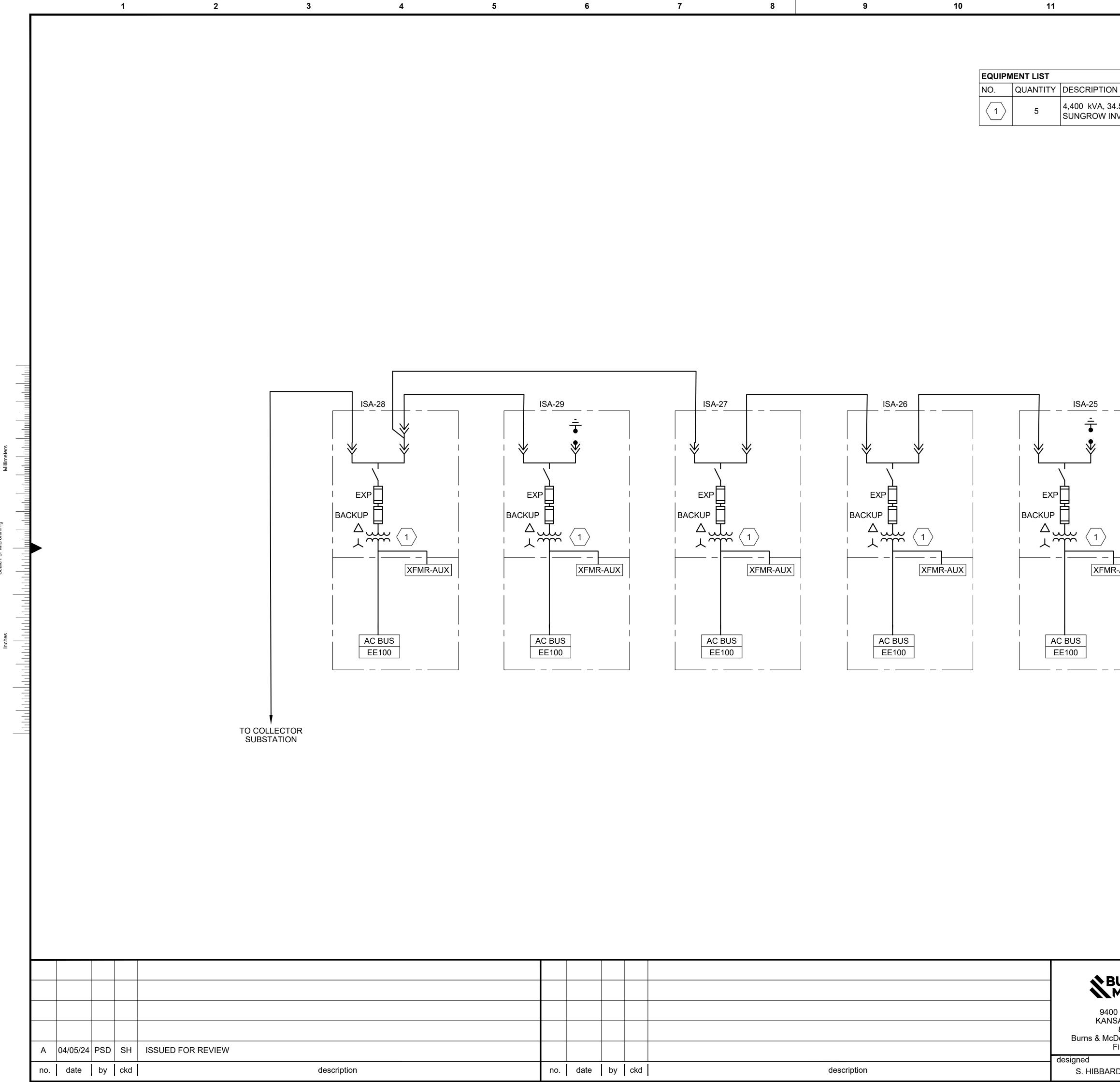
6	7	8	9	10	11

EQUIPM	ENT LIST	

		11	12		13	14		1	5	16	
						Case No. 2023-003	261	SYSTEM DESCRIPTION			
				Attachmen	t 2 to Response to PS		. 30	TOTAL CAF (AC)	PACITY @ POI	120.00 MW	
F						Tummoi	nds	SOLAR NAM		127.60 MVA	
H	EQUIPMENT LISTNO.QUANTIT						F	CAPACITY SOLAR CAF	(AC) PACITY (DC)	151.33 MW	
-				45 kV MV TRANSF	ORMER. Z = 8% (±10%).	F	DC:AC RAT		1.26	
	<u>1</u> 5			SKID ASSEMBLY				AC COLLEC	CTION SYSTEM	34,500 kV	Α
							-		/ VOLTAGE	1,500 V	
							-		DULES PER STRING	238,322 29	
							-	AVERAGE	STRINGS PER	283	
							-	INVERTER TOTAL INVI	ERTERS	29	
							L				В
							Ī	_EGEND			
									POWER TRAN	SFORMER	
								· · ·			
								● ● י	SURGE ARRES	STOR	
									FUSE		с
									DISCONNECT	SWITCH	
								\gg	600 A ELBOW	CONNECTOR	
A-21	1			ISA-20	_				_		
				÷				AC~	SOLAR PHOTO	OVOLTAIC	D
									INVERTER		
			۴						-		
\ \			$\langle \rangle$				<u>1</u>	NOTES:			
			EXP		1					ENTS ONE PROPOSED SUBJECT TO CHANGE	
									ON DETAILED DE		E
Ţ	$\langle 1 \rangle$			$\langle 1 \rangle$					RAWING IS CONCI FOR PLANNING P	EPTUAL IN NATURE URPOSES ONLY.	
							3			MEET THE INVERTER	
	I XFMR-AUX			I XFMR-AUX					ACTURER'S SPEC		
							2	4. SECTIC	NALIZING CABINE	T QUANTITIES ARE	
								FOR EV	ERY THREE THOU	R (1) ONE CABINET JSAND FIVE HUNDRED	
								(3,500) THE CC	EET OF CABLE IN ELECTOR SUBST	N THE HOMERUN TO ATION.	F
BUS			AC BI				Į		ARRESTOR RATI		
E100			EE10	<u> </u>				DETEN			
											- I
								P	RELIMIN	ARY - NOT	G
								FC	OR CONS	TRUCTION	
											_
											н
											1
		1			- 1						
		-	BURN	5						OUNTY SOLAR FACILIT [\] NE LINE DIAGRAM	Y
			MEDO	S DNNELL					HIGHE	R GCR - CIRCUIT 4	
			9400 WARD KANSAS CITY						project 157644	contract	
			816-333			®		B	drawing	rev.	
			Firm Reg	No. 43 detailed	_						<u>A</u>
		designed S. HIE	BARD	P. DURKEE		MERCER COUI	NTY, KY		sheet - file 157644EE00	of - sheet 4-HGCR.dwg	ts
			•							J	



A DI						
9400 ———————————————————————————————————						
Burns & McDo Fi						
Fi designed						
S. HIBBARD	description	ckd	ckd	by	date	no.
		024 10:22 AM PDURKEE	024 10:22	/G 4/2/20	4-HGCR.DW	644EE00



C:\USERS\PDURKEE\BURNS & MCDONNELL\RENEWABLE DEVELOPMENT - GENERAL\LGE-KU\LG&E MERCER COUNTY\MERCER CO SOLAR FACILITY\DESIGN\ELEC\CADD\157644EE005-HGCR.DWG 4/2/2024 10:33 AM PDURKEE

6	7 8	9 10	11	12	13 14	15	16
6	7 8	9 10	EQUIPMENT LIST NO. QUANTITY DESCRIF	Attachment	Case No. 2023-00361 2 to Response to PSC-2 Question No. 30 Page 5 of 5 Tummonds		16 SCRIPTION 120.00 MW 127.60 MVA 151.33 MW 151.33 MW 1.26 34,500 kV 1,500 V 238,322 29 283 29
SA-29	ISA-27	ISA-26	ISA-25	5		POWER TRAN ● ● · SURGE ARRES □ FUSE → DISCONNECT ≫ 600 A ELBOW	STOR c SWITCH CONNECTOR
SA-29	AC BUS EE100	EXP BACKUP BACKUP A C M C M C M C M C M C M C M C M C M C		-		 NOTES: 1. THIS DRAWING REPRES ARRANGEMENT AND IS S BASED ON DETAILED DE 2. THIS DRAWING IS CONC AND IS FOR PLANNING F 3. TRANSFORMERS SHALL MANUFACTURER'S SPEC MEDIUM VOLTAGE TRAN 4. SECTIONALIZING CABINI BASED ON THE NEED FOR FOR EVERY THREE THO (3,500) FEET OF CABLE IN THE COLLECTOR SUBST 5. SURGE ARRESTOR RATI DETERMINED DURING D 	ENTS ONE PROPOSED SUBJECT TO CHANGE SUBJECT TO CHANGE SIGN. EPTUAL IN NATURE PURPOSES ONLY. MEET THE INVERTER CIFICATIONS FOR SFORMERS. ET QUANTITIES ARE OR (1) ONE CABINET STORMERS. ET QUANTITIES ARE OR (1) ONE CABINET SAND FIVE HUNDRED N THE HOMERUN TO TATION.
							G
					PRELIMINARY FOR CONSTRU		- - I
Image: Non-Work Image: Non-Work Image: Non-Work No. date by ckd 7644EE005-HGCR.DWG 4/2/2024 10:33		description	Burns &	SBARD SBARD SBARD SBARD SBARD SBARD SBARD SBARD SBARD SBARD SBARD SBARD SBARD SBARD SBARD SBARD SBARD SBARD SBARD SBARD SBARD SBARD SBARD SBARD SBARD SBARD SBARD SBARD SBARD SBARD SBARD SBARD SBARD SBARD SBARD SBARD SBARD SBARD SBARD SBARD SBARD SBARD SBARD SBARD SBARD SBARD SBARD SBARD SBARD SBARD SBARD SBARD SBARD SBARD SBARD SBARD SBARD SBARD SBARD SBARD SBARD SBARD SBARD SBARD SBARD SBARD SBARD SBARD SBARD SBARD SBARD SBARD SBARD SBARD SBARD SBARD SBARD SBARD SBARD SBARD SBARD SBARD SBARD SBARD SBARD SBARD SBARD SBARD SBARD SBARD SBARD SBARD SBARD SBARD SBARD SBARD SBARD SBARD SBARD SBARD SBARD SBARD SBARD SBARD SBARD SBARD SBARD SBARD SBARD SBARD SBARD SBARD SBARD SBARD SBARD SBARD SBARD SBARD SBARD SBARD SBARD SBARD SBARD SBARD SBARD SBARD SBARD SBARD SBARD SBARD SBARD SBARD SBARD SBARD SBARD SBARD SBARD SBARD SBARD SBARD SBARD SBARD SBARD SBARD SBARD SBARD SBARD SBARD SBARD SBARD SBARD SBARD SBARD SBARD SBARD SBARD SBARD SBARD SBARD SBARD SBARD SBARD SBARD SBARD SBARD SBARD SBARD SBARD SBARD SBARD SBARD SBARD SBARD SBARD SBARD SBARD SBARD SBARD SBARD SBARD SBARD SBARD SBARD SBARD SBARD SBARD SBARD SBARD SBARD SBARD SBARD SBARD SBARD SBARD SBARD SBARD SBARD SBARD SBARD SBARD SBARD SBARD SBARD SBARD SBARD SBARD SBARD SBARD SBARD SBARD SBARD SBARD SBARD SBARD SBARD SBARD SBARD SBARD SBARD SBARD SBARD SBARD SBARD SBARD SBARD SBARD SBARD SBARD SBARD SBARD SBARD SBARD SBARD SBARD SBARD SBARD SBARD SBARD SBARD SBARD SBARD SBARD SBARD SBARD SBARD SBARD SBARD SBARD SBARD SBARD SBARD SBARD SBARD SBARD SBARD SBARD SBARD SBARD SBARD SBARD SBARD SBARD SBARD SBARD SBARD SBARD SBARD SBARD SBARD SBARD SBARD SBARD SBARD SBARD SBARD SBARD SBARD SBARD SBARD SBARD SBARD SBARD SBARD SBARD SBARD SBARD SBARD SBARD SBARD SBARD SBARD SBARD SB	MERCER COUNTY,	AC O HIGHE project 157644 drawing EE sheet -	COUNTY SOLAR FACILITY DNE LINE DIAGRAM ER GCR - CIRCUIT 5 Contract - rev. 2005 – A of - sheets D5-HGCR.dwg

EQUIPM	ENT LIST	

	11	12	13 14		15	16	
			Case No. 2023 -	00361	SYSTEM DE	ESCRIPTION	
		Attachment 2 to	Response to PSC-2 Question		PACITY @ POI	120.00 MW	
[_			nonds SOLAR NA		127.60 MVA	_
EQUIPMENT LISTNO.QUANTIT				CAPACITY SOLAR CA	(AC) PACITY (DC)	151.33 MW	-
$\langle 1 \rangle$ 5	4,400 kVA, 34.5 kV:0	0.645 kV MV TRANSFOR	MER, Z = 8% (±10%),			1.26	A
	SUNGROW INVERTE	ER SKID ASSEMBLY		VOLTAGE		34,500 kV	
				DC SYSTE TOTAL MC		1,500 V 238,322	
					PER STRING	29	-
				AVERAGE INVERTER	STRINGS PER	283	
				TOTAL IN		29	
							В
				LEGEND			
					POWER TRANS	SFORMER	
				● ●- ·	SURGE ARRES	STOR	
					FUSE		с
					DISCONNECT	SWITCH	
				\gg	600 A ELBOW	CONNECTOR	
				ACT	SOLAR PHOTO		D
	<u>ISA-25</u> _	7			INVERTER		
	•						
	¥			NOTES:			
						ENTS ONE PROPOSED SUBJECT TO CHANGE	
E	хр <mark>ф</mark>				ON DETAILED DE		E
BACKU					RAWING IS CONCE FOR PLANNING P	EPTUAL IN NATURE PURPOSES ONLY.	
						MEET THE INVERTER	
		_			FACTURER'S SPEC		◀
	XFMR-AUX					ET QUANTITIES ARE PR (1) ONE CABINET	
				FOR E	VERY THREE THOU	USAND FIVE HUNDRED N THE HOMERUN TO	F
				THE C	OLLECTOR SUBST	ATION.	
					E ARRESTOR RATII		
	AC BUS EE100						
							G
						•	
			[- I		1
			FOR CONS	TRUCTION			
		JS				OUNTY SOLAR FACILITY NE LINE DIAGRAM	
		NS ONNELL			HIGHE	R GCR - CIRCUIT 5	
		D PARKWAY TY, MO 64114			project 157644	contract	
	816-33 Burns & McDonnell	33-9400 Engineering Co, Inc.			drawing	rev.	-
	Firm Re designed	eg. No. 43	-		EE	6005 – A	_
	S. HIBBARD	P. DURKEE	MERCER CO	OUNTY, KY	sneet - file 157644EE00		-

		. • DU
		9400 V — KANSA
		8
		Burns & McDor Firr designed
no. date by ckd	description	S. HIBBARD
44EE005-HGCR DWG 4/2/2024 10:33 AM I	IRKEE	