COMMONWEALTH OF KENTUCKY

BEFORE THE PUBLIC SERVICE COMMISSION OF KENTUCKY

)

)

)

)

IN THE MATTER OF:

ELECTRONIC TARIFF FILING OF KENTUCKY POWER COMPANY FOR APPROVAL OF A SPECIAL CONTRACT WITH EBON INTERNATIONAL, LLC

CASE NO. 2022-0387

DIRECT TESTIMONY

AND EXHIBITS

OF

STEPHEN J. BARON

ON BEHALF OF

OFFICE OF THE ATTORNEY GENERAL OF THE COMMONWEALTH OF KENTUCKY

AND

THE KENTUCKY INDUSTRIAL UTILITY CUSTOMERS, INC.

J. KENNEDY AND ASSOCIATES, INC. ROSWELL, GEORGIA

February 2023

COMMONWEALTH OF KENTUCKY

BEFORE THE PUBLIC SERVICE COMMISSION OF KENTUCKY

IN THE MATTER OF:

ELECTRONIC TARIFF FILING OF KENTUCKY)	
POWER COMPANY FOR APPROVAL OF A)	
SPECIAL CONTRACT WITH EBON)	CASE NO. 2022-0387
INTERNATIONAL, LLC)	

TABLE OF CONTENTS

I.	INTRODUCTION	1
II.	SUMMARY AND CONCLUSIONS	4
III.	EBON SPECIAL CONTRACT ECONOMIC ANALYSIS	8
IV.	EVALUATION OF ECONOMIC DEVELOPMENT CONTRACTS	34

COMMONWEALTH OF KENTUCKY

BEFORE THE PUBLIC SERVICE COMMISSION OF KENTUCKY

)

)

)

)

IN THE MATTER OF:

ELECTRONIC TARIFF FILING OF KENTUCKY POWER COMPANY FOR APPROVAL OF A SPECIAL CONTRACT WITH EBON INTERNATIONAL, LLC

CASE NO. 2022-0387

DIRECT TESTIMONY OF STEPHEN J. BARON

1		I. INTRODUCTION
2	Q.	Please state your name and business address.
3	А.	My name is Stephen J. Baron. My business address is J. Kennedy and Associates,
4		Inc. ("Kennedy and Associates"), 570 Colonial Park Drive, Suite 305, Roswell,
5		Georgia 30075.
6		
7	Q.	What is your occupation and by whom are you employed?
8	А.	I am the President and a Principal of Kennedy and Associates, a firm of utility rate,
9		planning, and economic consultants in Atlanta, Georgia.
10		
11	Q.	Please describe briefly the nature of the consulting services provided by Kennedy
12		and Associates.
13	А.	Kennedy and Associates provides consulting services in the electric and gas utility
14		industries. Our clients include state agencies and industrial electricity consumers. The

1		firm provides expertise in system planning, load forecasting, financial analysis, cost-
2		of-service, and rate design. Current clients include the Georgia and Louisiana Public
3		Service Commissions, and industrial consumer groups throughout the United States.
4		
5	Q.	Please state your educational background and experience.
6	А.	I graduated from the University of Florida in 1972 with a B.A. degree with high
7		honors in Political Science and significant coursework in Mathematics and Computer
8		Science. In 1974, I received a Master of Arts Degree in Economics, also from the
9		University of Florida.
10		
11		I have more than forty years of experience in the electric utility industry in the areas
12		of cost and rate analysis, forecasting, planning, and economic analysis.
13		
14		I have presented testimony as an expert witness in Arizona, Arkansas, Colorado,
15		Connecticut, Florida, Georgia, Indiana, Kentucky, Louisiana, Maine, Maryland,
16		Michigan, Minnesota, Missouri, Montana, New Jersey, New Mexico, New York,
17		North Carolina, Ohio, Pennsylvania, South Carolina, South Dakota, Tennessee,
18		Texas, Utah, Virginia, West Virginia, Wisconsin, Wyoming, before the Federal
19		Energy Regulatory Commission ("FERC"), and in the United States Bankruptcy
20		Court. A list of my specific regulatory appearances can be found in Exhibit(SJB-
21		1).

1	Q.	Have you previously presented testimony before the Kentucky Public Service
2		Commission?
3	A.	Yes. I have testified before the Kentucky Public Service Commission
4		("Commission") in 32 cases over the past forty years, including numerous Kentucky
5		Power Company ("Kentucky Power, "KPCo" or the "Company") cases. I have also
6		testified in numerous American Electric Power ("AEP") cases in other jurisdictions,
7		including Ohio, West Virginia, Virginia, Indiana, Louisiana, Tennessee, and before
8		the FERC.
9		
10	Q.	On whose behalf are you testifying in this proceeding?
11	А.	I am testifying on behalf of the Office of the Attorney General of the Commonwealth
12		of Kentucky ("AG") and the Kentucky Industrial Utility Customers, Inc. ("KIUC").
13		
14	Q.	What is the purpose of your testimony?
15	А.	I provide testimony on the reasonableness of KPCo's proposed Special Contract with
16		Ebon International, LLC ("Ebon"). My testimony responds to the testimony of
17		Company witness Brian West and the Company's economic analysis that purports
18		to demonstrate that the proposed contract terms and rates do not result in economic
19		harm to the Company's other customers. I will discuss the Company's study
20		(referred to as a "marginal cost study" in Mr. West's testimony) and identify a
21		number of flaws that result in an incorrect conclusion regarding the impact on

1		KPCo and its other customers from the addition of the 250 MW and 2 billion kWh
2		(annual) Ebon load pursuant to the Special Contract. I will discuss each of these
3		problems and present a corrected analysis that shows that the Ebon load addition,
4		under the terms and rates of the Special Contract will very likely result in significant
5		harm to other customers.
6		
7		II. SUMMARY AND CONCLUSIONS
8		
9	Q.	Would you summarize your conclusions and recommendations?
10	A.	The Ebon Special Contract is not in the Public Interest and should not be approved
11		because the revenues that will be paid by Ebon over the life of the contract (10-
12		years) are likely to be significantly below the incremental costs incurred by KPCo
13		in serving Ebon. This means that the Company's customers will pay millions of
14		dollars in higher rates as a result of the contract. In light of my conclusion that the
15		Special Contract will result in net harm to customers, I am recommending that the
16		Commission reject the Company's request for approval.
17		
18		The Ebon contract, parts of which are confidential, includes rate provisions that are
19		based on three public KPCo tariffs and some additional non-public provisions. The
20		three KPCo tariffs are: Rate IGS, Tariff E.D.R. (Economic Development Rider)

and Rider D.R.S. (Demand Response Service, which is an interruptible rate credit
 mechanism).

The primary issue in this case is whether the rates and revenues paid by Ebon will be sufficient to cover the expected incremental costs imposed on KPCo from serving Ebon. My analysis shows that this not the case with the Ebon contract.

- 8 Over the 10-year contract term, KPCo's customers will pay an extra \$69 million in 9 electric rates on a net present value basis (\$93 million on a nominal basis), in 10 exchange for the promised creation of 100 jobs. These jobs are not guaranteed to 11 be created – rather, they are expected jobs.
- 12

3

7

13 There are significant additional risks that KPCo and its customers will face that could raise the harm from the contract to \$209 million or more on an NPV basis. 14 15 These risks are associated with the Company's assumptions that it will be able to interrupt Ebon down to 25 MW 1) during each of the PJM 5 CP hours used to 16 determine KPCo's generation capacity obligation; 2) during the AEP Zonal 17 Network Service Peak Load hour (NSPL); and 3) during 5 of the 12 AEP East 18 19 Company monthly coincident peak hours (12 CP). The Company's analysis assumes success in interrupting Ebon during 11 of the 18 critical hours each year, 20

even though there are only 20 opportunities under the contract for the Company to call for an interruption.

The PJM 5 CP hours can occur any time across all of PJM during the four summer 4 5 months. If KPCo fails to interrupt Ebon during any of the PJM 5 CP hours used to determine the KPCo PJM capacity obligation, then KPCo and its customers will 6 7 incur millions of dollars of additional costs. The NSPL hour in the AEP East Zone 8 is used to assign transmission costs among the AEP East Companies and non-9 affiliate transmission customers in the AEP Zone. The NSPL hour can occur at any 10 time during the year, winter or summer. The AEP East Companies' 12 CP factor 11 is used to allocate transmission costs among the AEP Operating Companies, 12 including KPCo. If KPCo fails to interrupt Ebon during the monthly peak in only 13 4 of these 12 months, instead of the 5 months as the Company assumes, then the incremental transmission costs will increase by \$23 million (NPV). Hitting all of 14 the PJM 5 CP hours, the single NSPL hour and 5 of the 12 CP hours with only 20 15 chances appears to be very risky. 16

17

1

2

3

Q. At page 8 of KPCo witness Brian West's testimony, he states that the Ebon
Special Contract produces "rates sufficient to cover all marginal cost
associated with Ebon's proposed load." Is Mr. West's conclusion that the
contract will cover incremental costs, correct?

1	A.	No. The Company's marginal cost analysis is flawed. The analysis includes
2		incorrect Ebon revenues in year 5. The analysis fails to to reflect the Incremental
3		Discount. The Company's analysis incorrectly assumes that it will not incur any
4		incremental generating costs associated with the 25 MW of Ebon's load that is firm.
5		The Company unreasonably assumed a constant price for energy purchased from
6		the PJM market to serve Ebon over the entire 10-year period. For transmission
7		expenses, the Company unreasonably assumed that transmission costs will increase
8		at 5% per year, when actual transmission costs have been increasing at 12% per
9		year for the last 6 years. When these corrections are properly reflected in the
10		marginal cost/economic analysis, the Company's net benefits of \$96 million ¹ (\$65
11		million on an NPV basis) turn into net costs to KPCo's customers of \$93 million
12		(\$69 million NPV).
13		
14	Q.	Based on your analysis, what is the of the impact of the Ebon contract on a
15		typical residential customer?
16	A.	A typical residential customer would pay an additional \$33 per year in KPCo
17		electric charges for each year of 10-year Ebon contract. This is based on my base

18 case analysis that shows a total 10-year harm of \$69 million (NPV). If the harm

19

increased to \$209 million (NPV) due to failures to interrupt Ebon during the critical

¹ See KPCo ERRATA BKW-Exhibit 2.

 1 hours discussed earlier, a typical residential customer could experience an annual bill increase of \$103 per year.
 3
 4 Q. Would you summarize the results of your economic analysis?
 5 A. Table 1 below summarizes the corrections/revisions that I have made to the Company's analysis that was presented in ERRATA BKW-Exhibit 2. I will explain these results in the remainder of my testimony.

Table 1				
	Summary of Corrected Ebon 10-Year Ec	conomic Analysis Results		
		Benefits/(Costs)	Benefits/(Costs	
		\$Millions Nominal	\$Millions NPV	
Comp	any ERRATA BKW-Exhibit 2	96.0	64.6	
Corre	ction to Include Generation Capacity Costs	76.8	51.1	
Correc	ction to Fix Year 5 Revenue, Incorrect EDR Discounts	62.6	39.7	
Revisi	on to Reflect PJM Market Energy Price	-42.3	-36.5	
Revisi	on to Reflect Correct Transmission Costs	-92.9	-68.8	
0	III. EBON SPECIAL CONTRACT EC		ract with	
Q.	III. EBON SPECIAL CONTRACT ECONTRACT		ract with	
Q.			ract with	

1. KPCo will provide, after the first transition year, service to Ebon at a 1 transmission voltage to serve a load of 250 MW at an expected 90% load factor. 2 This produces an annual energy requirement of almost 2 billion kWh. 3 2. The 250 MW Ebon load consists of 25 MW of firm load and 225 MW of 4 interruptible load, pursuant to the provisions of the Company's standard 5 interruptible load tariff, Rider D.R.S. Rider D.R.S. provides a monthly credit of 6 7 \$5.50/kW for each kW of billing demand subject to interruption. Based on an 8 expected 225 MW of interruptible load, Ebon will receive an annual interruptible 9 credit on its electric bill of \$14.85 million, the cost of which will be recovered from 10 the Company's other customers through Rider PPA. There is no penalty if Ebon curtails only 90% of its 225 MW of interruptible load. 11 12 4. In addition to the D.R.S. interruptible credit, the Special Contract provides for Ebon to receive significant discounts for the first 5 contract years based on the 13 provisions of the Company's Economic Development Rate ("EDR"). 14 5. The Contract includes an Incremental Discount tied to the number of jobs 15 created. 16 6. Ebon will be billed on the Company's standard IGS tariff, subject to 17 reductions based on the EDR tariff and Rider D.R.S. and other contract provisions. 18 7. Ebon will construct a distribution substation that will permit 19 interconnection of the Ebon load to the Company's transmission system. Ebon will 20 21 pay for the substation and all required interconnection costs to tie the substation

1		into the transmission system. In year 1 of the contract, KPCo will provide
2		approximately 80 MW of mobile skid mounted transformers to serve Ebon's first
3		year, 80 MW load. Ebon will pay for the rental of these transformers, pursuant to
4		a separate contract, which has not yet been presented in this case. It is assumed that
5		after year 1, Ebon will utilize its own distribution substation.
6		
7	Q.	The Company filed an analysis of the economic impact of the Ebon Special
8		Contract, which Mr. West referred to as a marginal cost analysis. Would you
9		describe the Company's analysis?
10	A.	As discussed by KPCo witness Brian West, the Company has developed an economic
11		analysis that compares the incremental cost of serving Ebon's expected load over the
12		10-year contract period with the revenues that Ebon is expected to pay each year. The
13		original version of this analysis was filed with Mr. West's testimony as BKW-Exhibit
14		2. That analysis showed that the incremental Ebon revenues exceeded the estimated
15		incremental costs of serving Ebon by a net \$18.95 million, for a single year. The
16		Company subsequently filed an ERRATA to BKW-Exhibit 2 that calculated a 10-
17		year net revenue amount, which is shown to be a \$96 million benefit (revenues exceed
18		costs) on a nominal basis. Based on Mr. West's analysis, the Special Contract would
19		be economically beneficial. However, as I will discuss in the remainder of my
20		testimony, the Company's analysis is flawed and does not represent a reasonable
21		estimate of the net revenues under the contract.

Stephen J. Baron Page 11

O. Does the Company's ERRATA BKW-Exhibit 2 analysis assume that there will 2 be any incremental costs over the life of the contract to provide generation 3 4 capacity to serve the 25 MW of firm Ebon load? 5 A. No. KPCo did not include any incremental generation capacity cost for either the 25 MW of firm Ebon load or for any of the 225 MW of Ebon interruptible load. 6 7 However, the Company has included a scenario wherein incremental generation 8 capacity costs are included for the 25 MW of firm Ebon load in a version of the 9 economic analysis filed in response to KPSC 1-9(f). However, based on the data 10 response, there is no indication that the Company supports this version of its analysis. 11 The Company continues to argue that there is no incremental generation capacity cost 12 incurred to serve 25 MW of firm load that is expected to operate at a 90% load factor 13 (almost 24/7 hours each week of the year for 10 years). When generation capacity costs are included in the analysis, the net benefit is reduced to \$77 million on a 10-14 15 year nominal basis in the Company's marginal cost analysis. 16

1

- Q. Is there any reasonable basis to ignore the incremental costs of providing 25 MW
 of generating capacity plus reserves (28.75 MW) to serve the Ebon firm load over
 the life of the contract?
- A. No. It is particularly inappropriate and incorrect to ignore this component of incremental cost in a situation, as exists with KPCo, in which the Company is

1		purchasing capacity to meet its load obligations under the PJM FRR election without
2		any Ebon load addition. Even if the Company had excess capacity exceeding the
3		28.75 MW Ebon firm load capacity obligation, the incremental cost associated with
4		this load is not \$0, but rather is the opportunity cost of forgoing the revenues that could
5		be obtained by selling the excess capacity off-system. It is simply not credible to
6		argue, as the Company does, ² that there is no cost to provide 25 MW plus reserves
7		(28.75 MW) of capacity for 10-years. ³ As such, the alternative analysis included in
8		the response to KPSC 1-9(f), which includes a generation capacity cost for the 25 MW
9		of firm Ebon load is more appropriate. Though, as I will discuss subsequently, this
10		analysis [KPSC 1-9(f)] continues to have significant flaws.
11		
11 12	Q.	Based on your review of the Company's economic analysis, is the Ebon Special
	Q.	Based on your review of the Company's economic analysis, is the Ebon Special Contract likely to produce benefits to the KPCo system?
12	Q. A.	
12 13	-	Contract likely to produce benefits to the KPCo system?
12 13 14	-	Contract likely to produce benefits to the KPCo system? No. Contrary to the results shown in ERRATA BKW-Exhibit 2, even with additional
12 13 14 15	-	Contract likely to produce benefits to the KPCo system? No. Contrary to the results shown in ERRATA BKW-Exhibit 2, even with additional costs for generation capacity [KPSC 1-9(f)], the Company's analysis is flawed.
12 13 14 15 16	-	Contract likely to produce benefits to the KPCo system? No. Contrary to the results shown in ERRATA BKW-Exhibit 2, even with additional costs for generation capacity [KPSC 1-9(f)], the Company's analysis is flawed. Rather than provide a net benefit to the KPCo system, the Ebon contract will cause

² See Mr. West's testimony at pages 8 and 9 and also see the Company's response to KPSC 1-9 a-b. ³ KPCo would not likely be willing to sell 28.75 MW of firm capacity to another party for \$0 over a 10year period.

1		on an NPV basis over its 10-year term. Furthermore, if KPCo is not successful in
2		interrupting the 225 MW of Ebon's interruptible load at 1) the time of the PJM 5 CP
3		hours; 2) at the time of the AEP Zonal peak load hour (NSPL); and 3) at the time of
4		at least 5 of KPCo's 12 CP hours each year, the harm would be significantly worse.
5		
6	Q.	Why is an economic analysis of the Special Contract important in this case?
7	А.	First, under the guidelines established by the Commission in Administrative Order
8		No. 327, an essential element of the Commission's consideration of an EDR contract
9		is whether the customer's expected revenues that will be paid under the contract will
10		exceed the expected incremental costs. I will discuss this Order later in my testimony.
11		
12		Because the Ebon Special Contract involves a 250 MW load addition on a 1,000 MW
13		system (about a 25% increase in load) and would also increase KPCo's energy
14		requirements by 1.9 billion kWh per year (about a 36% increase in kWh sales levels),
15		it is particularly important for the Commission to consider the impact of the contract
16		on the rates paid by KPCo's customers.
17		
18	Q.	Please summarize the problems that you have identified with the Company's
19		economic analysis?

1	А.	In addition to the failure to include any generation cost needed to serve the 25 MW of
2		firm Ebon load, I have identified the following problems with the Company's
3		analysis:
4		1. A failure to reflect the correct Ebon revenues in year 5 of the contract.
5		2. A failure to include the Incremental Discount in the calculation of
6		Ebon revenues, thus overstating these revenues.
7		3. A failure to present the results of the 10-year economic analysis on a
8		net present value basis.
9		4. A failure to properly reflect PJM market energy prices expected over
10		the 10-year contract term. This includes both the impact on incremental costs
11		and the impact on incremental Ebon revenues via the Company's Fuel
12		Adjustment Clause ("FAC").
13		5. A failure to properly reflect expected PJM transmission cost increases
14		in the calculation of incremental transmission costs.
15		
16		In addition, the Company's analysis did not consider the risks that are associated with
17		the assumed ability of KPCo to interrupt Ebon's 225 MW of interruptible load during
18		each of the PJM 5 CP hours and during the AEP Zonal NSPL hour. The Company
19		also assumed that it could successfully interrupt Ebon's 225 MW of interruptible load

1		at the time of the AEP East Operating Companies' monthly CP hour for 5 of the 12
2		months each year. ⁴
3		
4	Q.	Would you please explain the first problem that you have identified with the
5		Company's analysis, the use of an incorrect Ebon revenue value in year 5 of the
6		analysis?
7	A.	Baron Exhibit_(SJB-2), page 1 of 2 contains the summary schedule from the
8		Company's response to KPSC 1-9(e)(f). This schedule shows the Company's
9		ERRATA BKW-Exhibit 2 [KPSC 1-9(e)] and the version that includes generation
10		capacity cost [KPSC 1-9(f)]. As can be seen in both schedules, the assumed Ebon
11		revenues in year 5 are identical to the revenues in years 6 through 10, a value of
12		\$125,834,226.
16		
17	Q.	Please explain the error in the Company's analysis associated with the
18		Incremental Discount.
19	А.	The Ebon Special Contract incorporates the discounts consistent with Tariff E.D.R.
20		These include both Billing Demand Discounts and Incremental Billing Demand

⁴ The AEP East Transmission Agreement uses a 12 CP allocator to assign PJM Network Integrated Transmission Service ("NITS") costs to each of the participating Operating Companies.

1		Discounts (Incremental Discounts). The Company's analysis (ERRATA BKW-
2		Exhibit 2) failed to reflect these Incremental Discounts. In Tariff E.D.R., these
3		Incremental Billing Demand Discounts are tied to the number of jobs created by the
4		EDR customer. The effect of failing to include this Incremental Discount in the
5		Company's economic analysis results in an overstatement of Ebon revenues during
6		each of the first 5 years of the contract. This, in turn, results in an overstatement of
7		the net economic benefits of the contract in the Company's analysis. ⁵
8		
9	Q.	Please discuss the next problem, the Company's failure to present the results on
10		a net present value ("NPV") basis.
11	Α.	An NPV economic analysis is a fundamental requirement in a life of contract
12		economic analysis to measure the net benefits or net costs. A dollar of net benefits or
13		costs (incremental Ebon revenues compared to incremental costs of serving the Ebon
14		load) that occurs in year 10 does not have the same economic benefit (or harm if costs
15		exceed revenues) as a dollar of net benefits in year 1. In a properly conducted analysis,
16		net benefits or net costs each year must be adjusted to a net present value in order to
17		accumulate these benefits and costs over the 10-year period. For example, as is the
18		case of the Ebon analysis, benefits that occur in the later years of a contract cannot be

⁵ The economic analysis compares incremental costs to Ebon revenue under the contract. If the net amount (revenues minus costs) is positive, there is a net economic benefit. If the net amount is negative (costs exceed revenues), this means that there is a net economic harm from the contract.

1		value of money (NPV). The Company's analysis (ERRATA BKW-Exhibit 2), which
2		is presented on a nominal basis simply assumes that you can offset early year costs
3		with later year benefits without recognizing the time value of money (NPV). ⁶
4		
5		Baron Exhibit(SJB-2), page 2 of 2 shows the correction to the year 5 revenue value
6		and the EDR discounts and presents the results on an NPV basis using a discount rate
7		of 5.9%, which is the after-tax weighted average cost of capital equivalent to the
8		6.29% used by the Company in its analysis. Correcting for these two errors reduces
9		the net benefit from the \$65 million (NPV) based on Mr. West's ERRATA BKW-
10		Exhibit 2 to \$40 million (NPV). ⁷
11		
12	Q.	What is the next problem that you have identified in your review of the
13		Company's economic analysis?
14	А.	A major element in the Company's economic analysis is the incremental energy cost
15		incurred by KPCo to serve Ebon's 2 billion kWh per year. While the Company's
16		analysis states that it is based on Day Ahead PJM market energy prices (Locational
17		Marginal Prices), the values for the DA LMP's are held constant for the entire 10
18		years. This is not consistent with any reasonable expectations. While it is also true

⁶ In addition, by presenting its economic results on a nominal basis only, the Company's analysis places equal weight on benefits that might occur in the later years of the 10-year contract with benefits in the early years of the contract. These future benefits, if any, may or may not materialize, depending on whether Ebon actually remains a customer through year 10 of the contract.

⁷ The results shown on page 2 of 2 of Exhibit_(SJB-2) assume an incremental cost for the capacity needed to serve Ebon's 25 MW of firm load. This is based on the analysis provided in the Company's response to KPSC 1-9(f).

1		that the analysis assumes that the FAC rate paid by Ebon will be constant during that
2		period, the Company's analysis creates a bias because it does not reflect the likely
3		incremental costs associated with serving Ebon's load.
4		
5		As can be seen in Exhibit_(SJB-2), page 1 of 2, the KPCo analysis assumed a
6		constant \$43.05/MWh Day-Ahead PJM LMP at the AEP Dayton Hub for each hour
7		of each year of the 10-year study. ⁸
8		
9	Q.	Have you developed an alternative, more reasonable, estimate of the incremental
10		energy cost associated with Ebon's two billion kWh of incremental energy
11		annually?
11 12	A.	annually? Yes. I have used recent projections of futures prices for the AEP-Dayton Hub on and
	A.	
12	A.	Yes. I have used recent projections of futures prices for the AEP-Dayton Hub on and
12 13	A.	Yes. I have used recent projections of futures prices for the AEP-Dayton Hub on and off-peak day-ahead prices. These futures prices, based on S&P Global data, project

⁸ See Baron Exhibit_(SJB-2), page 1 of 2.
⁹ The S&P Global futures prices for the AEP-Dayton Hub extends through December 2028. I assumed that the prices for the next 4 years grew at 0.31% per year, the percentage change in the annualized 2027 to 2028 growth rate.

Table 2 KPCo DA LMPs vs. S&P Global Futures (\$/MWh)							
<u>Year</u>	<u>KPCo</u>	<u>S&P*</u>	<u>% Difference</u>				
2023	43.05	46.54	8.1%				
2024	43.05	47.10	9.4%				
2025	43.05	45.59	5.9%				
2026	43.05	45.49	5.7%				
2027	43.05	44.75	3.9%				
2028	43.05	44.89	4.3%				
2029	43.05	45.03	4.6%				
2030	43.05	45.17	4.9%				
2031	43.05	45.31	5.2%				
2032	43.05	45.45	5.6%				
* Source: S	Source: S&P Global Futures Prices, January 23, 2023						

1

2

3

Q. In the Company's analysis, the FAC rate was held constant for the entire 10-year analysis. Is this a reasonable assumption?

A. No. First, the Company's analysis assumed that the FAC rate plus base fuel 4 (\$0.02612/kWh) was exactly equal to the day-ahead LMP rate each year. This is 5 incorrect. As I will explain, the FAC + Base Fuel charge includes generation fuel 6 costs associated with KPCo generation, PJM market revenues produced by the sales 7 8 of the Company's generation into the PJM market (a credit to fuel costs) and the cost of PJM market energy purchases at LMP. This (FAC + Base Fuel) is not equal to the 9 PJM market day-ahead LMP rate as assumed by the Company in its analysis. 10 11

Q. How would an increase in PJM purchased power costs associated with the Ebon energy usage impact the FAC revenues paid by Ebon?

1	A.	First, it is important to understand that all of the energy (100%) from KPCo's
2		generation resources (Mitchell, Big Sandy) is sold into the PJM energy market.
3		This occurs whether or not there is additional Ebon load and is unaffected by the
4		Ebon load. The revenues from these sales into the PJM market are used to offset
5		KPCo fuel costs and PJM energy market purchases. As a member of PJM, KPCo
6		must purchase 100% of its customer load requirements from the PJM market based
7		on day ahead and real time Locational Marginal Costs ("LMP"). With the addition
8		of Ebon's load, these PJM market energy purchases simply increase. However, the
9		generation revenues from Mitchell and Big Sandy stay the same, with or without
10		Ebon. As such, the incremental cost of energy to serve Ebon is determined by the
11		PJM market energy price (LMP). This is the approach used by the Company to
12		estimate incremental energy costs for Ebon. However, because KPCo's fuel and
13		purchased power costs (base fuel plus FAC) are comprised of 1) PJM purchased
14		energy costs to serve all of the Company's load, 2) the fuel expenses associated
15		with Mitchell and Big Sandy, and 3) the revenues received from the sales of the
16		Company's generation into the PJM market, the total fuel charges paid by Ebon
17		will not be equivalent to its incremental costs. Essentially, items (2) and (3)
18		together form the net margins associated with the Company's generation that is sold
19		into the PJM market. These "margins," which benefited the Company's existing
20		customers will now be shared with Ebon and it's 2.0 billion kWh.

21

1		Another way to think about these impacts is to view the transactions from the
2		perspective of a traditional standalone utility that is not part of an RTO like PJM.
3		In that case, it is reasonable to assume that KPCo's Mitchell and Big Sandy
4		generation first serve KPCo customer load, with any excess sold off-system and
5		any deficiency (KPCo generation is less than its load in an hour) is purchased from
6		the market. The addition of Ebon's load will either result in additional market
7		energy purchases or will result in a reduction in off-system sales – either way, the
8		incremental cost of serving Ebon's load is the market energy cost, which for KPCo
9		is the day-ahead LMP.
10		
	0	
11	Q.	Will the FAC plus base fuel revenues paid by Ebon increase by the same
11	Ų.	amount as the incremental energy cost incurred to serve the load?
	Q. A.	
12		amount as the incremental energy cost incurred to serve the load?
12 13		amount as the incremental energy cost incurred to serve the load?No, for these reason that I discussed above. While the costs included in the FAC
12 13 14		amount as the incremental energy cost incurred to serve the load? No, for these reason that I discussed above. While the costs included in the FAC calculation will increase by the incremental energy cost associated with the Ebon
12 13 14 15		amount as the incremental energy cost incurred to serve the load? No, for these reason that I discussed above. While the costs included in the FAC calculation will increase by the incremental energy cost associated with the Ebon load at LMP, Ebon will only pay a portion of this increase because the FAC is an
12 13 14 15 16		amount as the incremental energy cost incurred to serve the load? No, for these reason that I discussed above. While the costs included in the FAC calculation will increase by the incremental energy cost associated with the Ebon load at LMP, Ebon will only pay a portion of this increase because the FAC is an average cost mechanism incorporating the value of KPCO's owned generation.
12 13 14 15 16 17		amount as the incremental energy cost incurred to serve the load? No, for these reason that I discussed above. While the costs included in the FAC calculation will increase by the incremental energy cost associated with the Ebon load at LMP, Ebon will only pay a portion of this increase because the FAC is an average cost mechanism incorporating the value of KPCO's owned generation. Essentially, the incremental cost to serve Ebon will be spread to all KPCo
12 13 14 15 16 17 18		amount as the incremental energy cost incurred to serve the load? No, for these reason that I discussed above. While the costs included in the FAC calculation will increase by the incremental energy cost associated with the Ebon load at LMP, Ebon will only pay a portion of this increase because the FAC is an average cost mechanism incorporating the value of KPCO's owned generation. Essentially, the incremental cost to serve Ebon will be spread to all KPCo customers. As a result, the FAC paid by Ebon will be not reflect the full burden of

1		additional kWh (the Ebon load). Ebon will benefit from its kWh share of the
2		generation revenue margins produced by Mitchell and Big Sandy.
3		
4	Q.	Have you estimated the impact on the FAC from purchasing an additional two
5		billion kWh from the PJM energy market?
6	А.	Yes. My analysis is based on the relationship between FAC costs and PJM market
7		energy prices for the 12-month period ending April 2022, assuming Ebon load and
8		the loss of Rockport contract. I have developed a percentage factor (87.4%) that I
9		believe is reasonable to use to estimate Ebon FAC revenues over the 10-year
10		contract period that is consistent with the PJM market energy prices I have used to
11		develop incremental cost. Using this factor, I revised the Ebon energy revenues for
12		each year of the analysis.
13		
14	Q.	What is the impact on the economic analysis of using futures prices to estimate
15		the incremental energy cost of Ebon's two billion kWh per year?
16	А.	Baron Exhibit (SJB-3) shows the summary results of the analysis. The net benefit
17		of the Ebon contract is now a negative \$37 million (NPV) over its 10-year term.
18		Based on this adjustment alone, the Ebon Special Contract is harmful to KPCo's
19		other customers and should not be approved, as filed.
20		

1	Q.	What is the next problem that you have identified in your review of the
2		Company's economic analysis?
3	А.	The next problem concerns the Company's assumption regarding incremental
4		transmission costs that will be incurred to serve the Ebon load. KPCo assumed that
5		its PJM Network Integrated Transmission costs (NITS) will increase by 5% per year
6		from the 2022 level. This can be seen on Line 9 of the Company's economic analysis
7		[Baron Exhibit_(SJB-2)].
8		
9	Q.	Have NITS revenue requirements been increasing by 5% per year for the AEP
10		Zone?
11	А.	No. Based on the actual AEP filings in support of its zonal NITS charges, AEP's
12		revenues requirements have been increasing by more than 12% per year for the period
13		2017 to 2023. Table 3 below summarizes the annual growth in AEP NITS revenue
14		requirements over the period 2017 to 2023. The average annual growth rate is
15		approximately 12%, not the 5% assumption used in the Company's analysis. The
16		NITS revenue requirements shown in Table 3 are calculated in the same manner as
17		used by the Company in its transmission cost analysis (AEP Operating Company
18		revenue requirements plus AEP Transmission Company revenue requirements, less
19		any true-ups, plus PJM Schedule 12 RTEP revenue requirements).

		Та	ble 3				
AEP Zone NITS Revenue Requirements (2017 - 2023)*							
Schedule 12 Percer							
	OpCo PTRR	Transco PTRR	Expense (RTEP)	Total Zonal PTRR	Change		
2017 PTRR	827,202,202	440,613,008	184,908,438	1,452,723,648			
2018 PTRR	882,030,590	594,166,885	200,688,696	1,676,886,170	15.4%		
2019 PTRR	809,314,974	724,665,303	179,720,803	1,713,701,080	2.2%		
2020 PTRR	856,434,690	918,994,737	175,155,813	1,950,585,241	13.8%		
2021 PTRR	964,119,865	1,132,336,245	189,895,185	2,286,351,295	17.2%		
2022 PTRR	1,060,007,136	1,324,725,753	191,147,425	2,575,880,314	12.7%		
2023 PTRR	1,190,113,047	1,480,285,114	193,924,473	2,864,322,633	11.2%		
			Average A	nnual Growth Rate	12.1%		
* Source: Response to AG-KIUC 2-3.							

1

2

3 factor for incremental Ebon transmission costs to a conservative 10% escalation 4 factor. Baron Exhibit_(SJB-4) shows the summary results of my transmission 5 adjustment to incremental cost. The net present value benefit of the Ebon Special 6 Contract, reflecting my prior adjustments and the transmission cost adjustment is a 7 negative \$69 million (i.e., a harm to other customers of \$69 million on an NPV basis). 8 On a nominal basis, the 10-year harm is \$93 million. The results shown in 9 Exhibit_(SJB-4) include the cumulative impact of the following corrections that I 10 11 have discussed:

Incorrect year 5 revenue,
 Inclusion of the Incremental Discount,
 Inclusion of incremental capacity costs to serve 25 MW of firm
 Ebon load,

Stephen J. Baron Page 25

1 2 3	 Correction to reflect DA LMP futures prices and FAC revenues, Correction to reflect historic NITS transmission cost increases.
4	Table 4 below summarizes the impacts of these changes on the Special Contract net
5	economic analysis results (Ebon revenues minus incremental costs). The first column
6	shows the 10-year results on a nominal basis. The second column shows these results
7	on an NPV basis. The third column shows the change in the NPV results due to each
8	correction.

Table 4					
Corrections to KPCo Ebon Economic Analysis					
	Incremental				
			Impact on		
Case Adjustment	Net Revenue/(Cost)	Net Revenue/(Cost)	Net Revenue/(Cost)		
	Nominal \$M	NPV \$M	NPV \$M		
KPSC 1-9e	96.0	64.6	0.0		
KPSC 1-9f (adds Generation Capacity Cost)	76.8	51.1	-13.4		
+ Corrected Yr 5 Revenue, Corrected EDR Discount	62.6	39.7	-11.5		
+ Replacement LMP and FAC Projection	-42.3	-36.5	-76.2		
+ Corrected NITS Escalation Factor	-92.9	-68.8	-32.3		

9 10

11 Q. Have you estimated the impact of the harm to a typical residential customer?

A. Yes. Based on an average \$9.29 million net harm each year over the 10-year contract
period, the average annual additional charge to a typical residential customer would
be about \$33 per year. Over the full 10-year period, this would amount to \$330 per
residential customer.

16

1	Q.	Based on the corrections that you have made to the Company's analysis, what
2		do you conclude about the economic impact of the Ebon Special Contract?
3	А.	The contract, as proposed, will very likely result in millions of dollars of additional
4		costs to KPCo that will be paid for by its customers. Contrary to KPCo's position that
5		the revenues paid by Ebon under the contract terms and rates will exceed the
6		incremental costs of serving its 250 MW of demand and two billion annual kWh of
7		energy, the reverse is true: Ebon's revenues will likely fall short of its incremental
8		costs by \$69 million on an NPV basis over the 10-year contract period (\$93 million
9		nominal).
10		
11	Q.	Your analysis relied on AEP-Dayton Hub market energy costs (day-ahead
12		LMP) based on the futures prices as of January 23, 2023. Have you performed
13		a similar analysis using AEP-Dayton Hub futures prices on August 23, 2022,
14		the day that the Ebon Special Contract was signed by KPCo?
15	А.	Yes. I used the identical model and assumptions that I used to develop my corrected
16		analysis, which I presented in Exhibit_(SJB-4), except for the projected DA-LMP
17		values used to calculate incremental energy costs and the FAC, which uses August
18		23, 2022 prices instead of January 23, 2023 futures prices. The result of this
19		alternative analysis shows a net cost to customers from the Ebon contract of \$83
20		million on an NPV basis. Had the Company performed a reasonable analysis of
21		the Ebon contract costs and benefits on the day that the contract was signed, the

	resulting harm	n to customers would have been \$83 million (NPV), about \$14 million
	higher than th	e results I presented in my Exhibit (SJB-4) and Tables 1 and 4.
2.	Are there ad	lditional potential net costs that could be caused by the Ebon
	contract beyo	ond those considered directly in your analysis?
Α.	Yes. There a	re two sources of potential additional costs to KPCo and its customers
	that are associ	ated with the risk that the Company will not succeed in its attempt to
	interrupt Ebor	's 225 MW of interruptible load in during three critical periods. These
	periods are:	
	1)	during each of the PJM 5 CP hours in the summer that are used to assign generation capacity obligations in PJM,
	2)	during the AEP Zonal peak CP hour (NSPL) used to assign transmission costs to the AEP East Companies as a group and non- affiliate transmission customers in the AEP zone, and
	3)	during at least 5 of the 12 CP hours used to allocate the AEP East Company costs to each AEP Operating Company, including KPCo. ¹⁰
) .	Would you	explain how interruptible load in each of these critical periods
	impacts the E	Cbon Special Contract economic analysis?
Α.	As a PJM FRI	R member, KPCo has a generation capacity obligation that is based on
	its Obligation	Peak Load. To the extent that KPCo fails to fully interrupt Ebon's 225
	MW of load of	n each of the PJM summer 5 CP hours, its Obligation Peak Load would
	х.).	 higher than the higher there are contract beyond. Are there are contract beyond interrupt Ebore periods are: Yes. There are that are association interrupt Ebore periods are: 1) 2) Would you of impacts the Feature that are approximately the higher the

¹⁰ The Company's analysis assumed that Ebon's 225 MW of interruptible load would be fully interrupted in 5 of the 12 monthly hours forming the 12 CP allocation factor.

1		be increased, resulting in an increase in its FRR capacity obligation, which in turn
2		would result in increased capacity costs beyond the amount needed to supply Ebon's
3		25 MW's of firm load. This is a risk that has not been factored into the Company's
4		economic analysis.
5		
6	Q.	What is the potential impact of this risk on the Ebon economic analysis results?
7	A.	To illustrate the potential impact, I assumed that KPCo fails to interrupt Ebon during
8		one of the 5 PJM CP hours each year. Under this scenario, KPCo's incremental
9		capacity obligation would increase by 20% of the interruptible load on the system,
10		plus reserves, each year.
11		
12		In year 1 of the contract, the Company assumes that Ebon will have 8 MW of firm
13		load and 72 MW of interruptible load. In KPCo's economic analysis in which it
14		included generation capacity costs [KPSC 1-9(f)], the Company only included
15		capacity costs for the 8 MW of firm load plus 15% reserves (total of 9.2 MW capacity
16		obligation) because it was assumed that 100% of the interruptible load would be
17		interrupted during each of the PJM 5 CP hours. If KPCo failed to interrupt Ebon's
18		interruptible load for 1 one the 5 hours, this would add another 14.4 MW of load plus
19		reserves to the Company's FRR capacity obligation (total increase in the capacity
20		obligation of 16.56 MW).

21

1		In years 2 through 10 of the contract a similar failure to interrupt in 1 of the 5 PJM CP
2		hours would add another 45 MW of Ebon load plus reserves to KPCo's capacity
3		obligation (total annual increase in the FRR capacity obligation of 51.8 MW). ¹¹
4		
5		Using the Company's incremental generation capacity cost assumptions, this would
6		increase the 10-year Ebon incremental generation capacity costs by \$24 million
7		(NPV) from the level calculated by the Company in response to KPSC 1-9(f) and
8		increase the harm to the Company's other customers by an equal amount. Under this
9		scenario, the total harm to the Company's customers would increase from \$69 million
10		to \$93 million (NPV). ¹² This, of course, assumes that the Company only fails to
11		interrupt Ebon in one of the 5 CP hours. If the interruption failure was in two of the
12		5 hours, the harm would increase by an additional \$24 million (NPV), producing a
13		total harm of \$117 million (NPV). ¹³
14		
15	Q.	Are there any other risks that would adversely impact the economics of the Ebon
16		contract?
17	A.	Yes. The Company's analysis, and all of my analyses, assumed that Ebon would fully
18		curtail the entirety of its contracted interruptible load during a Rider D.R.S.

 ¹¹ In years 2 through 10, the interruptible load is 225 MW. If KPCo fails to interrupt in 1 of the 5 CP hours, this would increase the Company's capacity obligation by 20% X 225 X 1.15 or 51.8 MW each year.
 ¹² This includes the impact of the corrections summarized in Table 3 plus the additional generation capacity

cost of 61 million.

¹³ \$69 million plus \$24 million plus \$24 million = \$117 million.

1	Discretionary Interruption event. In year 1 of the contract, this assumes that 72 MW
2	of Ebon's total year 1 load of 80 MW would be interrupted; in years 2 through 10 of
3	the contract, it assumes that 225 MW of Ebon's 250 MW load would be interrupted.
4	
5	However, pursuant to Section 4.3 of the KPCo/Ebon contract, Ebon does not incur
6	any penalty if it only reduces its interruptible load during a Discretionary
7	Interruption event to 90% of its contractual interruptible capacity level. This means
8	that in year 1, Ebon could operate at 15.2 MW (8 MW firm load and 10% of its 72
9	MW interruptible load) and it would still meet is contractual obligations without
10	any penalty. In years 2 through 10, Ebon could operate at 47.5 MW (25 MW firm
11	load and 10% of its 225 MW interruptible load) and it would still meet is contractual
12	obligations without any penalty. ¹⁴ If Ebon only reduced its interruptible load by
13	90% of the agreed upon level, it would add an additional firm capacity obligation
14	in year 1 of 7.2 MW and in years 2 through 10 of 22.5 MW. The additional
15	incremental generation capacity cost associated with this additional load would be
16	\$12 million (NPV) over the 10-year contract. This would increase the \$69 million
17	of harm shown in Table 4 to \$81 million (NPV). In addition, there would also be

¹⁴ Section 4.3 of the contract states as follows: "The Customer will be determined to have failed a Discretionary Interruption event and to be liable for the DRS Event Failure Charge if the Customer has not achieved at least ninety percent (90%) of their agreed upon Interruptible Capacity reservation during the duration of a Discretionary Interruption."

1		incremental transmission costs associated with this additional load, which I have
2		not calculated at this time.
3		
4		Because Ebon's crypto mining operations would be more profitable if it only
5		curtailed 90% of its interruptible load, which it can do without penalty, this is a
6		possible if not likely outcome.
7		
8	Q.	The Company's analysis also assumes that Ebon's full 225 MW load will be
9		interrupted during the AEP Zonal peak (NSPL). Is this an additional risk that
10		has not been accounted for in the study?
11	A.	Yes. The AEP Zonal NSPL is used to assign transmission costs (NITS costs) among
12		the AEP East and non-affiliates transmission users in the AEP Zone. The KPCo study
13		assumed that 100% of Ebon's interruptible load would always be fully interrupted
14		during the annual AEP Zonal NSPL. The Company also assumed that Ebon's load
15		would be fully interrupted in 5 of the monthly CP demand hours used to allocate
16		transmission costs per the AEP East Transmission Agreement, which uses a 12 CP
17		allocator to assign NITS costs to each AEP Company. These 5 hours are not
18		necessarily the same 5 hours used by PJM to determine KPCo's FRR capacity
19		obligation. The PJM 5 CP hours are based on the entire PJM RTO summer system

1		peak (about 149,000 MW) ¹⁵ , while the Transmission Agreement 12 CPs are based on
2		the AEP East Companies coincident peak (about 16,000 MW).
3		
4	Q.	Is the 12 CP allocation important in the calculation of incremental transmission
5		costs?
6	А.	Yes. It is the most important factor that impacts the transmission cost associated with
7		Ebon is the impact on KPCo's 12 CP, not the AEP Zonal NSPL. This occurs because
8		as KPCo's 12 CP increases due to Ebon's load, it is allocated a larger share of the
9		entire AEP East Companies' NITS revenue requirement, not just the incremental
10		increase due to Ebon. For example, in years 2 through 10 of the Company's analysis,
11		which assumes that 100% of Ebon's interruptible load of 225 MW is interrupted,
12		the total increase in the AEP East Companies' total NITS costs due to Ebon load is
13		\$451,546, while the increase in KPCo's share of this cost is \$19,804,193 due to its
14		larger 12 CP allocation. Almost all of the Ebon incremental transmission cost
15		increase is due to the increase in its 12 CP allocation.
16		
17	Q.	Is this a risky assumption?
18	А.	Yes, I believe that it is. The Company assumes that it can interrupt all of Ebon's load
19		annually during each of the critical hours that will determine the amount of additional
20		transmission charges that will be paid by KPCo due to Ebon. As an example of the

¹⁵ Weather Normalized Summer peak, 2022. Source: PJM Load Forecast Report, January 2023.

dispersion of the peak hours over the year, Table 5 below shows the date and time of 1 historic occurrences of the annual AEP Zonal NSPL. As can be seen, the NSPL can 2 occur in either the summer months or the winter months. Given that the Company 3 only has 20 opportunities to call for an Ebon interruption, and that the primary focus 4 is to curtail Ebon's 225 MW of interruptible load during all 5 of the PJM 5 CP hours, 5 there is little leeway left to achieve an interruption during the one hour that forms the 6 7 AEP Zonal NSPL and during the 5 monthly peaks that are included in the 12 CP calculation.16 8

AE	P Zonal I	Table 5	-	14 - 2023*
	<u>NSPL</u>	<u>Date</u>	<u>Hour</u>	Summer/Winter
2014	22,846	7/18/2013	15	S
2015	24,408	1/30/2014	8	W
2016	24,725	2/20/2015	8	W
2017	22,476	8/11/2016	15	S
2018	22,739	7/19/2017	17	S
2019	22,739	1/3/2018	8	W
2020	22,498	1/31/2019	8	W
2021	21,615	7/9/2020	17	S
2022	21,925	8/24/2021	17	S
2023	21,717	6/22/2022	16	S
		-		
* Source: AG-KIUC 2-1.				

9

10

¹⁶ See response to AG-KIUC 2-19, attached as Baron Exhibit_(SJB-5), that confirms that the purpose of the D.R.S. interruptions is not to interrupt load to avoid KPCo's 12 CP demands associated with the AEP East Transmission Agreement ("Generally, it is not the main purpose of the program").

1	Q.	The Company's analysis assumed that it could fully interrupt Ebon's
2		interruptible load at the time of 5 of the 12 monthly CPs used to allocate
3		transmission costs among the AEP East Companies. If KPCo was only able to
4		interrupt Ebon in 4 of those months, instead of 5, what would the impact be
5		on the economic results?
6	A.	If it is assumed that the Company can only fully interrupt Ebon's interruptible load
7		in 4 of the 12 months, the incremental cost increases by \$23 million over the 10-
8		year period. ¹⁷ If the Company was not able to interrupt Ebon during any of the 12
9		months, the resulting impact is an increase the 10-year incremental transmission
10		costs of \$113 million over the Company's assumed 5 months of interruption.
11		
12]	IV. EVALUATION OF ECONOMIC DEVELOPMENT CONTRACTS
13		
14	Q.	What is your understanding of the standard that the Commission uses to
15		evaluate Economic Development Rate contracts?
16	А.	My understanding, which is not a legal analysis, is that the Commission's Order in
17		Administrative Case No. 327 provides the criteria used by the Commission to assess
18		the reasonableness of an Economic Development Contract ("EDR"). While the
19		Company has asserted that the Ebon Special Contract is not an EDR arrangement ("the

¹⁷ For comparison purposes, this assumes that Ebon's load in the NSPL hour is fully interrupted, as in the Company's analysis.

1	Company is not seeking approval of the Special Contract under the terms of Tariff
2	E.D.R"), ¹⁸ the Ebon Special Contract specifically incorporates the relevant provisions
3	of Tariff E.D.R. Moreover, from a policy perspective, the Commission's Order in
4	Administrative Case 327 directly applies to the issues raised in this case, specifically
5	the requirement to demonstrate that the contract is not economically harmful to the
6	Company's other customers. In fact, the Company implicitly recognizes this
7	requirement through the inclusion of a marginal cost analysis in its filing. Regardless
8	of the legal issues, which I am not addressing, the Commission's consideration of the
9	Ebon contract should include an evaluation of the economic impact of the contract
10	terms and rates on other customers.
11	
12	I have reviewed the Commission's Order in Case No. 327 and believe that the
13	Company's proposed contract with Ebon does not satisfy a number of the
14	Commission's requirements for an EDR contract. Guideline No. 2 states:
15 16 17 18 19 20 21	"Each utility should be required to demonstrate that all variable costs associated with the transaction during each year that the contract is in effect will be recovered and that the transaction makes some contribution to fixed costs. Furthermore, the customer-specific fixed costs associated with adding an economic development/incentive customer should be recovered either up front or as a part of the minimum bill over the life of the contract."
22	The Commission Order goes on to state:
23 24 25	the Commission finds that variable cost recovery is a fundamental requirement of EDRs. Therefore, each time an EDR contract is submitted for approval, utilities should demonstrate that the discounted rate exceeds

¹⁸ KPCo response to Joint Intervenors 1-15.

	the total short-run marginal (variable) costs associated with serving that customer for each year of the discount period. Short-run marginal costs will include both marginal capacity costs and marginal energy costs. (Order at page 7).
	As I have discussed, the Ebon Special Contract revenues are likely to be lower than
	the expected incremental (marginal) costs to serve Ebon under the contract terms and
	rates, and therefore the contract is harmful to the Company's other customers.
Q.	Are there other provisions of the Commission's Order that are relevant to the
	consideration of the Ebon Special Contract?
A.	 Yes. Commission Guideline No. 1 states: "Each utility should be required to provide an affirmative declaration and evidence to demonstrate that it has adequate capacity to meet anticipated load growth each year in which an incentive tariff is in effect." KPCo does not currently have sufficient capacity to meet its existing capacity obligations without the added Ebon load. Clearly, the Company does not meet this Commission's requirements in a number of key areas.¹⁹
Q.	Are there other concerns raised by the Ebon contract beyond the economic harm
	analysis issue that you will discuss subsequently?
A.	Yes. As discussed above, one of the rate provisions of the Special Contract relies on
	KPCo's Rider D.R.S., which will provide Ebon an interruptible credit of \$5.50/kW-
	А. Q.

¹⁹ See Direct Testimony of Brian West at page 7.

1		month for 225 MW of its total 250 MW load. Rider D.R.S. states that it is available
2		to customers that take service from the "Company under a standard demand metered
3		rate schedule" Ebon will not be taking service under a standard demand metered
4		rate schedule. In response to AG-KIUC 1-12 [attached as Baron Exhibit_(SJB-6)],
5		the Company states that its position is that the Ebon Special Contract meets the
6		standard demand metered rate requirement. Cleary, a Special Contract is not a
7		standard rate.
8		
9	Q.	Does that complete your testimony?
10	А.	Yes.
11		
12		

BEFORE THE PUBLIC SERVICE COMMISSION OF KENTUCKY

IN THE MATTER OF:

ELECTRONIC TARIFF FILING OF KENTUCKY)	
POWER COMPANY FOR APPROVAL OF A)	
SPECIAL CONTRACT WITH EBON)	CASE NO. 2022-0387
INTERNATIONAL, LLC)	

EXHIBITS

OF

STEPHEN J. BARON

ON BEHALF OF

THE KENTUCKY ATTORNEY GENERAL

AND

THE KENTUCKY INDUSTRIAL UTILITY CUSTOMERS, INC.

J. KENNEDY AND ASSOCIATES, INC. ROSWELL, GEORGIA

BEFORE THE PUBLIC SERVICE COMMISSION OF KENTUCKY

IN THE MATTER OF:

ELECTRONIC TARIFF FILING OF KENTUCKY)	
POWER COMPANY FOR APPROVAL OF A)	
SPECIAL CONTRACT WITH EBON)	CASE NO. 2022-0387
INTERNATIONAL, LLC)	

EXHIBITS

OF

STEPHEN J. BARON

ON BEHALF OF

THE KENTUCKY ATTORNEY GENERAL

AND

THE KENTUCKY INDUSTRIAL UTILITY CUSTOMERS, INC.

J. KENNEDY AND ASSOCIATES, INC. ROSWELL, GEORGIA

BEFORE THE PUBLIC SERVICE COMMISSION OF KENTUCKY

IN THE MATTER OF:

ELECTRONIC TARIFF FILING OF KENTUCKY)	
POWER COMPANY FOR APPROVAL OF A)	
SPECIAL CONTRACT WITH EBON)	CASE NO. 2022-0387
INTERNATIONAL, LLC)	

EXHIBITS

OF

STEPHEN J. BARON

ON BEHALF OF

THE KENTUCKY ATTORNEY GENERAL

AND

THE KENTUCKY INDUSTRIAL UTILITY CUSTOMERS, INC.

J. KENNEDY AND ASSOCIATES, INC. ROSWELL, GEORGIA

BEFORE THE PUBLIC SERVICE COMMISSION OF KENTUCKY

IN THE MATTER OF:

ELECTRONIC TARIFF FILING OF KENTUCKY)	
POWER COMPANY FOR APPROVAL OF A)	
SPECIAL CONTRACT WITH EBON)	CASE NO. 2022-0387
INTERNATIONAL, LLC)	

EXHIBIT_(SJB-1)

OF

STEPHEN J. BARON

ON BEHALF OF

THE KENTUCKY ATTORNEY GENERAL

AND

THE KENTUCKY INDUSTRIAL UTILITY CUSTOMERS, INC.

J. KENNEDY AND ASSOCIATES, INC. ROSWELL, GEORGIA

Professional Qualifications

Of

Stephen J. Baron

Mr. Baron graduated from the University of Florida in 1972 with a B.A. degree with high honors in Political Science and significant coursework in Mathematics and Computer Science. In 1974, he received a Master of Arts Degree in Economics, also from the University of Florida. His areas of specialization were econometrics, statistics, and public utility economics. His thesis concerned the development of an econometric model to forecast electricity sales in the State of Florida, for which he received a grant from the Public Utility Research Center of the University of Florida. In addition, he has advanced study and coursework in time series analysis and dynamic model building.

Mr. Baron has more than forty years of experience in the electric utility industry in the areas of cost and rate analysis, forecasting, planning, and economic analysis.

Following the completion of my graduate work in economics, he joined the staff of the Florida Public Service Commission in August of 1974 as a Rate Economist. His responsibilities included the analysis of rate cases for electric, telephone, and gas utilities, as well as the preparation of cross-examination material and the preparation of staff recommendations.

In December 1975, he joined the Utility Rate Consulting Division of Ebasco Services, Inc.

as an Associate Consultant. In the seven years he worked for Ebasco, he received successive promotions, ultimately to the position of Vice President of Energy Management Services of Ebasco Business Consulting Company. His responsibilities included the management of a staff of consultants engaged in providing services in the areas of econometric modeling, load and energy forecasting, production cost modeling, planning, cost-of-service analysis, cogeneration, and load management.

He joined the public accounting firm of Coopers & Lybrand in 1982 as a Manager of the Atlanta Office of the Utility Regulatory and Advisory Services Group. In this capacity he was responsible for the operation and management of the Atlanta office. His duties included the technical and administrative supervision of the staff, budgeting, recruiting, and marketing as well as project management on client engagements. At Coopers & Lybrand, he specialized in utility cost analysis, forecasting, load analysis, economic analysis, and planning.

In January 1984, he joined the consulting firm of Kennedy and Associates as a Vice President and Principal. Mr. Baron became President of the firm in January 1991.

He has presented numerous papers and published an article entitled "How to Rate Load Management Programs" in the March 1979 edition of "Electrical World." His article on "Standby Electric Rates" was published in the November 8, 1984 issue of "Public Utilities Fortnightly." In February of 1984, he completed a detailed analysis entitled "Load Data

Transfer Techniques" on behalf of the Electric Power Research Institute, which published the study.

Mr. Baron has presented testimony as an expert witness in Arizona, Arkansas, Colorado, Connecticut, Florida, Georgia, Indiana, Kentucky, Louisiana, Maine, Michigan, Minnesota, Maryland, Missouri, Montana, New Jersey, New Mexico, New York, North Carolina, South Carolina, Ohio, Pennsylvania, Tennessee, Texas, Utah, Virginia, West Virginia, Wisconsin, Wyoming, the Federal Energy Regulatory Commission and in United States Bankruptcy Court. A list of his specific regulatory appearances follows.

Date	Case	Jurisdict.	Party	Utility	Subject
4/81	203(B)	KY	Louisville Gas & Electric Co.	Louisville Gas & Electric Co.	Cost-of-service.
4/81	ER-81-42	МО	Kansas City Power & Light Co.	Kansas City Power & Light Co.	Forecasting.
6/81	U-1933	AZ	Arizona Corporation Commission	Tucson Electric Co.	Forecasting planning.
2/84	8924	KY	Airco Carbide	Louisville Gas & Electric Co.	Revenue requirements, cost-of-service, forecasting, weather normalization.
3/84	84-038-U	AR	Arkansas Electric Energy Consumers	Arkansas Power & Light Co.	Excess capacity, cost-of- service, rate design.
5/84	830470-EI	FL	Florida Industrial Power Users' Group	Florida Power Corp.	Allocation of fixed costs, load and capacity balance, and reserve margin. Diversification of utility.
10/84	84-199-U	AR	Arkansas Electric Energy Consumers	Arkansas Power and Light Co.	Cost allocation and rate design.
11/84	R-842651	PA	Lehigh Valley Power Committee	Pennsylvania Power & Light Co.	Interruptible rates, excess capacity, and phase-in.
1/85	85-65	ME	Airco Industrial Gases	Central Maine Power Co.	Interruptible rate design.
2/85	I-840381	PA	Philadelphia Area Industrial Energy Users' Group	Philadelphia Electric Co.	Load and energy forecast.
3/85	9243	KY	Alcan Aluminum Corp., et al.	Louisville Gas & Electric Co.	Economics of completing fossil generating unit.
3/85	3498-U	GA	Attorney General	Georgia Power Co.	Load and energy forecasting, generation planning economics.
3/85	R-842632	PA	West Penn Power Industrial Intervenors	West Penn Power Co.	Generation planning economics, prudence of a pumped storage hydro unit.
5/85	84-249	AR	Arkansas Electric Energy Consumers	Arkansas Power & Light Co.	Cost-of-service, rate design return multipliers.
5/85		City of Santa	Chamber of Commerce	Santa Clara Municipal	Cost-of-service, rate design.
6/85	84-768- E-42T	Clara WV	West Virginia Industrial Intervenors	Monongahela Power Co.	Generation planning economics, prudence of a pumped storage hydro unit.

Date	Case	Jurisdict.	Party	Utility	Subject
6/85	E-7 Sub 391	NC	Carolina Industrials (CIGFUR III)	Duke Power Co.	Cost-of-service, rate design, interruptible rate design.
7/85	29046	NY	Industrial Energy Users Association	Orange and Rockland Utilities	Cost-of-service, rate design.
10/85	85-043-U	AR	Arkansas Gas Consumers	Arkla, Inc.	Regulatory policy, gas cost-of- service, rate design.
10/85	85-63	ME	Airco Industrial Gases	Central Maine Power Co.	Feasibility of interruptible rates, avoided cost.
2/85	ER- 8507698	NJ	Air Products and Chemicals	Jersey Central Power & Light Co.	Rate design.
3/85	R-850220	PA	West Penn Power Industrial Intervenors	West Penn Power Co.	Optimal reserve, prudence, off-system sales guarantee plan.
2/86	R-850220	PA	West Penn Power Industrial Intervenors	West Penn Power Co.	Optimal reserve margins, prudence, off-system sales guarantee plan.
3/86	85-299U	AR	Arkansas Electric Energy Consumers	Arkansas Power & Light Co.	Cost-of-service, rate design, revenue distribution.
3/86	85-726- EL-AIR	ОН	Industrial Electric Consumers Group	Ohio Power Co.	Cost-of-service, rate design, interruptible rates.
5/86	86-081- E-GI	WV	West Virginia Energy Users Group	Monongahela Power Co.	Generation planning economics, prudence of a pumped storage hydro unit.
8/86	E-7 Sub 408	NC	Carolina Industrial Energy Consumers	Duke Power Co.	Cost-of-service, rate design, interruptible rates.
10/86	U-17378	LA	Louisiana Public Service Commission Staff	Gulf States Utilities	Excess capacity, economic analysis of purchased power.
12/86	38063	IN	Industrial Energy Consumers	Indiana & Michigan Power Co.	Interruptible rates.
3/87	EL-86- 53-001 EL-86- 57-001	Federal Energy Regulatory Commission (FERC)	Louisiana Public Service Commission Staff	Gulf States Utilities, Southern Co.	Cost/benefit analysis of unit power sales contract.
4/87	U-17282	LA	Louisiana Public Service Commission Staff	Gulf States Utilities	Load forecasting and imprudence damages, River Bend Nuclear unit.

Date	Case	Jurisdict.	Party	Utility	Subject
5/87	87-023- E-C	WV	Airco Industrial Gases	Monongahela Power Co.	Interruptible rates.
5/87	87-072- E-G1	WV	West Virginia Energy Users' Group	Monongahela Power Co.	Analyze Mon Power's fuel filing and examine the reasonableness of MP's claims.
5/87	86-524- E-SC	WV	West Virginia Energy Users' Group	Monongahela Power Co.	Economic dispatching of pumped storage hydro unit.
5/87	9781	KY	Kentucky Industrial Energy Consumers	Louisville Gas & Electric Co.	Analysis of impact of 1986 Tax Reform Act.
6/87	3673-U	GA	Georgia Public Service Commission	Georgia Power Co.	Economic prudence, evaluation of Vogtle nuclear unit - load forecasting, planning.
6/87	U-17282	LA	Louisiana Public Service Commission Staff	Gulf States Utilities	Phase-in plan for River Bend Nuclear unit.
7/87	85-10-22	CT	Connecticut Industrial Energy Consumers	Connecticut Light & Power Co.	Methodology for refunding rate moderation fund.
8/87	3673-U	GA	Georgia Public Service Commission	Georgia Power Co.	Test year sales and revenue forecast.
9/87	R-850220	PA	West Penn Power Industrial Intervenors	West Penn Power Co.	Excess capacity, reliability of generating system.
10/87	R-870651	PA	Duquesne Industrial Intervenors	Duquesne Light Co.	Interruptible rate, cost-of- service, revenue allocation, rate design.
10/87	I-860025	PA	Pennsylvania Industrial Intervenors		Proposed rules for cogeneration, avoided cost, rate recovery.
10/87	E-015/ GR-87-223	MN	Taconite Intervenors	Minnesota Power & Light Co.	Excess capacity, power and cost-of-service, rate design.
10/87	8702-EI	FL	Occidental Chemical Corp.	Florida Power Corp.	Revenue forecasting, weather normalization.
12/87	87-07-01	СТ	Connecticut Industrial Energy Consumers	Connecticut Light Power Co.	Excess capacity, nuclear plant phase-in.
3/88	10064	KY	Kentucky Industrial Energy Consumers	Louisville Gas & Electric Co.	Revenue forecast, weather normalization rate treatment of cancelled plant.
3/88	87-183-TF	AR	Arkansas Electric Consumers	Arkansas Power & Light Co.	Standby/backup electric rates.

Date	Case	Jurisdict.	Party	Utility	Subject
5/88	870171C001	PA	GPU Industrial Intervenors	Metropolitan Edison Co.	Cogeneration deferral mechanism, modification of energy cost recovery (ECR).
6/88	870172C005	PA	GPU Industrial Intervenors	Pennsylvania Electric Co.	Cogeneration deferral mechanism, modification of energy cost recovery (ECR).
7/88	88-171- EL-AIR 88-170- EL-AIR Interim Rate	OH Case	Industrial Energy Consumers	Cleveland Electric/ Toledo Edison	Financial analysis/need for interim rate relief.
7/88	Appeal of PSC	19th Judicial Docket U-17282	Louisiana Public Service Commission Circuit Court of Louisiana	Gulf States Utilities	Load forecasting, imprudence damages.
11/88	R-880989	PA	United States Steel	Carnegie Gas	Gas cost-of-service, rate design.
11/88	88-171- EL-AIR 88-170- EL-AIR	ОН	Industrial Energy Consumers	Cleveland Electric/ Toledo Edison. General Rate Case.	Weather normalization of peak loads, excess capacity, regulatory policy.
3/89	870216/283 284/286	ΡΑ	Armco Advanced Materials Corp., Allegheny Ludlum Corp.	West Penn Power Co.	Calculated avoided capacity, recovery of capacity payments.
8/89	8555	ТХ	Occidental Chemical Corp.	Houston Lighting & Power Co.	Cost-of-service, rate design.
8/89	3840-U	GA	Georgia Public Service Commission	Georgia Power Co.	Revenue forecasting, weather normalization.
9/89	2087	NM	Attorney General of New Mexico	Public Service Co. of New Mexico	Prudence - Palo Verde Nuclear Units 1, 2 and 3, load fore-
10/89	2262	NM	New Mexico Industrial Energy Consumers	Public Service Co. of New Mexico	casting. Fuel adjustment clause, off- system sales, cost-of-service, rate design, marginal cost.
11/89	38728	IN	Industrial Consumers for Fair Utility Rates	Indiana Michigan Power Co.	Excess capacity, capacity equalization, jurisdictional cost allocation, rate design, interruptible rates.
1/90	U-17282	LA	Louisiana Public Service Commission Staff	Gulf States Utilities	Jurisdictional cost allocation, O&M expense analysis.

Date	Case	Jurisdict.	Party	Utility	Subject
5/90	890366	PA	GPU Industrial Intervenors	Metropolitan Edison Co.	Non-utility generator cost recovery.
6/90	R-901609	PA	Armco Advanced Materials Corp., Allegheny Ludlum Corp.	West Penn Power Co.	Allocation of QF demand charges in the fuel cost, cost-of- service, rate design.
9/90	8278	MD	Maryland Industrial Group	Baltimore Gas & Electric Co.	Cost-of-service, rate design, revenue allocation.
12/90	U-9346 Rebuttal	МІ	Association of Businesses Advocating Tariff Equity	Consumers Power Co.	Demand-side management, environmental externalities.
12/90	U-17282 Phase IV	LA	Louisiana Public Service Commission Staff	Gulf States Utilities	Revenue requirements, jurisdictional allocation.
12/90	90-205	ME	Airco Industrial Gases	Central Maine Power Co.	Investigation into interruptible service and rates.
1/91	90-12-03 Interim	СТ	Connecticut Industrial Energy Consumers	Connecticut Light & Power Co.	Interim rate relief, financial analysis, class revenue allocation.
5/91	90-12-03 Phase II	СТ	Connecticut Industrial Energy Consumers	Connecticut Light & Power Co.	Revenue requirements, cost-of- service, rate design, demand-side management.
8/91	E-7, SUB 487	NC	North Carolina Industrial Energy Consumers	Duke Power Co.	Revenue requirements, cost allocation, rate design, demand- side management.
8/91	8341 Phase I	MD	Westvaco Corp.	Potomac Edison Co.	Cost allocation, rate design, 1990 Clean Air Act Amendments.
8/91	91-372	OH	Armco Steel Co., L.P.	Cincinnati Gas &	Economic analysis of
	EL-UNC			Electric Co.	cogeneration, avoid cost rate.
9/91	P-910511 P-910512	PA	Allegheny Ludlum Corp., Armco Advanced Materials Co., The West Penn Power Industrial Users' Group	West Penn Power Co.	Economic analysis of proposed CWIP Rider for 1990 Clean Air Act Amendments expenditures.
9/91	91-231 -E-NC	WV	West Virginia Energy Users' Group	Monongahela Power Co.	Economic analysis of proposed CWIP Rider for 1990 Clean Air Act Amendments expenditures.
10/91	8341 - Phase II	MD	Westvaco Corp.	Potomac Edison Co.	Economic analysis of proposed CWIP Rider for 1990 Clean Air

Date	Case	Jurisdict.	Party	Utility	Subject
					Act Amendments expenditures.
10/91	U-17282	LA	Louisiana Public Service Commission Staff	Gulf States Utilities	Results of comprehensive management audit.
	o testimony iled on this.				
11/91	U-17949 Subdocket A	LA	Louisiana Public Service Commission Staff	South Central Bell Telephone Co. and proposed merger with Southern Bell Telephone Co.	Analysis of South Central Bell's restructuring and
12/91	91-410- EL-AIR	ОН	Armco Steel Co., Air Products & Chemicals, Inc.	Cincinnati Gas & Electric Co.	Rate design, interruptible rates.
12/91	P-880286	PA	Armco Advanced Materials Corp., Allegheny Ludlum Corp.	West Penn Power Co.	Evaluation of appropriate avoided capacity costs - QF projects.
1/92	C-913424	PA	Duquesne Interruptible Complainants	Duquesne Light Co.	Industrial interruptible rate.
6/92	92-02-19	СТ	Connecticut Industrial Energy Consumers	Yankee Gas Co.	Rate design.
8/92	2437	NM	New Mexico Industrial Intervenors	Public Service Co. of New Mexico	Cost-of-service.
8/92	R-00922314	PA	GPU Industrial Intervenors	Metropolitan Edison Co.	Cost-of-service, rate design, energy cost rate.
9/92	39314	ID	Industrial Consumers for Fair Utility Rates	Indiana Michigan Power Co.	Cost-of-service, rate design, energy cost rate, rate treatment.
10/92	M-00920312 C-007	PA	The GPU Industrial Intervenors	Pennsylvania Electric Co.	Cost-of-service, rate design, energy cost rate, rate treatment.
12/92	U-17949	LA	Louisiana Public Service Commission Staff	South Central Bell Co.	Management audit.
12/92	R-00922378	PA	Armco Advanced Materials Co. The WPP Industrial Intervenors	West Penn Power Co.	Cost-of-service, rate design, energy cost rate, SO_2 allowance rate treatment.
1/93	8487	MD	The Maryland Industrial Group	Baltimore Gas & Electric Co.	Electric cost-of-service and rate design, gas rate design (flexible rates).
2/93	E002/GR- 92-1185	MN	North Star Steel Co. Praxair, Inc.	Northern States Power Co.	Interruptible rates.

Date	Case	Jurisdict.	Party	Utility	Subject
4/93	EC92 21000 ER92-806- 000 (Rebuttal)	Federal Energy Regulatory Commission	Louisiana Public Service Commission Staff	Gulf States Utilities/Entergy agreement.	Merger of GSU into Entergy System; impact on system
7/93	93-0114- E-C	WV	Airco Gases	Monongahela Power Co.	Interruptible rates.
8/93	930759-EG	FL	Florida Industrial Power Users' Group	Generic - Electric Utilities	Cost recovery and allocation of DSM costs.
9/93	M-009 30406	PA	Lehigh Valley Power Committee	Pennsylvania Power & Light Co.	Ratemaking treatment of off-system sales revenues.
11/93	346	KY	Kentucky Industrial Utility Customers	Generic - Gas Utilities	Allocation of gas pipeline transition costs - FERC Order 636.
12/93	U-17735	LA	Louisiana Public Service Commission Staff	Cajun Electric Power Cooperative	Nuclear plant prudence, forecasting, excess capacity.
4/94	E-015/ GR-94-001	MN	Large Power Intervenors	Minnesota Power Co.	Cost allocation, rate design, rate phase-in plan.
5/94	U-20178	LA	Louisiana Public Service Commission	Louisiana Power & Light Co.	Analysis of least cost integrated resource plan and demand-side management program.
7/94	R-00942986	PA	Armco, Inc.; West Penn Power Industrial Intervenors	West Penn Power Co.	Cost-of-service, allocation of rate increase, rate design, emission allowance sales, and operations and maintenance expense.
7/94	94-0035- E-42T	WV	West Virginia Energy Users Group	Monongahela Power Co.	Cost-of-service, allocation of rate increase, and rate design.
8/94	EC94 13-000	Federal Energy Regulatory Commission	Louisiana Public Service Commission	Gulf States Utilities/Entergy	Analysis of extended reserve shutdown units and violation of system agreement by Entergy.
9/94	R-00943 081 R-00943 081C0001	PA	Lehigh Valley Power Committee	Pennsylvania Public Utility Commission	Analysis of interruptible rate terms and conditions, availability.
9/94	U-17735	LA	Louisiana Public Service Commission	Cajun Electric Power Cooperative	Evaluation of appropriate avoided cost rate.
9/94	U-19904	LA	Louisiana Public Service Commission	Gulf States Utilities	Revenue requirements.

Date	Case	Jurisdict.	Party	Utility	Subject
10/94	5258-U	GA	Georgia Public Service Commission	Southern Bell Telephone & Telegraph Co.	Proposals to address competition in telecommunication markets.
11/94	EC94-7-000 ER94-898-0		Louisiana Public Service Commission	El Paso Electric and Central and Southwest	Merger economics, transmission equalization hold harmless proposals.
2/95	941-430EG	CO	CF&I Steel, L.P.	Public Service Company of Colorado	Interruptible rates, cost-of-service.
4/95	R-0094327	1 PA	PP&L Industrial Customer Alliance	Pennsylvania Power & Light Co.	Cost-of-service, allocation of rate increase, rate design, interruptible rates.
6/95	C-00913424 C-00946104		Duquesne Interruptible Complainants	Duquesne Light Co.	Interruptible rates.
8/95	ER95-112 -000	FERC	Louisiana Public Service Commission	Entergy Services, Inc.	Open Access Transmission Tariffs - Wholesale.
10/95	U-21485	LA	Louisiana Public Service Commission	Gulf States Utilities Company	Nuclear decommissioning, revenue requirements, capital structure.
10/95	ER95-1042 -000	FERC	Louisiana Public Service Commission	System Energy Resources, Inc.	Nuclear decommissioning, revenue requirements.
10/95	U-21485	LA	Louisiana Public Service Commission	Gulf States Utilities Co.	Nuclear decommissioning and cost of debt capital, capital structure.
11/95	I-940032	PA	Industrial Energy Consumers of Pennsylvania	State-wide - all utilities	Retail competition issues.
7/96	U-21496	LA	Louisiana Public Service Commission	Central Louisiana Electric Co.	Revenue requirement analysis.
7/96	8725	MD	Maryland Industrial Group	Baltimore Gas & Elec. Co., Potomac Elec. Power Co., Constellation Energy Co.	Ratemaking issues associated with a Merger.
8/96	U-17735	LA	Louisiana Public Service Commission	Cajun Electric Power Cooperative	Revenue requirements.
9/96	U-22092	LA	Louisiana Public Service Commission	Entergy Gulf States, Inc.	Decommissioning, weather normalization, capital structure.
2/97	R-973877	PA	Philadelphia Area Industrial Energy Users Group	PECO Energy Co.	Competitive restructuring policy issues, stranded cost, transition charges.

Date	Case	Jurisdict.	Party	Utility	Subject
6/97	Civil Action No. 94-11474	US Bank- ruptcy Court Middle District of Louisiana	Louisiana Public Service Commission	Cajun Electric Power Cooperative	Confirmation of reorganization plan; analysis of rate paths produced by competing plans.
6/97	R-973953	PA	Philadelphia Area Industrial Energy Users Group	PECO Energy Co.	Retail competition issues, rate unbundling, stranded cost analysis.
6/97	8738	MD	Maryland Industrial Group	Generic	Retail competition issues
7/97	R-973954	PA	PP&L Industrial Customer Alliance	Pennsylvania Power & Light Co.	Retail competition issues, rate unbundling, stranded cost analysis.
10/97	97-204	KY	Alcan Aluminum Corp. Southwire Co.	Big River Electric Corp.	Analysis of cost of service issues - Big Rivers Restructuring Plan
10/97	R-974008	PA	Metropolitan Edison Industrial Users	Metropolitan Edison Co.	Retail competition issues, rate unbundling, stranded cost analysis.
10/97	R-974009	PA	Pennsylvania Electric Industrial Customer	Pennsylvania Electric Co.	Retail competition issues, rate unbundling, stranded cost analysis.
11/97	U-22491	LA	Louisiana Public Service Commission	Entergy Gulf States, Inc.	Decommissioning, weather normalization, capital structure.
11/97	P-971265	PA	Philadelphia Area Industrial Energy Users Group	Enron Energy Services Power, Inc./ PECO Energy	Analysis of Retail Restructuring Proposal.
12/97	R-973981	PA	West Penn Power Industrial Intervenors	West Penn Power Co.	Retail competition issues, rate unbundling, stranded cost
12/97	R-974104	PA	Duquesne Industrial Intervenors	Duquesne Light Co.	analysis. Retail competition issues, rate unbundling, stranded cost analysis.
3/98 (Allocate Cost Iss	U-22092 ed Stranded ues)	LA	Louisiana Public Service Commission	Gulf States Utilities Co.	Retail competition, stranded cost quantification.
3/98	U-22092	LA	Louisiana Public Service Commission	Gulf States Utilities, Inc.	Stranded cost quantification, restructuring issues.
9/98	U-17735	LA	Louisiana Public Service Commission	Cajun Electric Power Cooperative, Inc.	Revenue requirements analysis, weather normalization.

Date	Case	Jurisdict.	Party	Utility	Subject
12/98	8794	MD	Maryland Industrial Group and Millennium Inorganic Chemicals Inc.	Baltimore Gas and Electric Co.	Electric utility restructuring, stranded cost recovery, rate unbundling.
12/98	U-23358	LA	Louisiana Public Service Commission	Entergy Gulf States, Inc.	Nuclear decommissioning, weather normalization, Entergy System Agreement.
5/99 (Cross- 4 Answeri	EC-98- 40-000 ng Testimony)	FERC	Louisiana Public Service Commission	American Electric Power Co. & Central South West Corp.	Merger issues related to market power mitigation proposals.
5/99 (Respon Testimo		KY	Kentucky Industrial Utility Customers, Inc.	Louisville Gas & Electric Co.	Performance based regulation, settlement proposal issues, cross-subsidies between electric. And gas services.
6/99	98-0452	WV	West Virginia Energy Users Group	Appalachian Power, Monongahela Power, & Potomac Edison Companies	Electric utility restructuring, stranded cost recovery, rate unbundling.
7/99	99-03-35	СТ	Connecticut Industrial \Energy Consumers	United Illuminating Company	Electric utility restructuring, stranded cost recovery, rate unbundling.
7/99	Adversary Proceeding No. 98-1065	U.S. Bankruptcy Court	Louisiana Public Service Commission	Cajun Electric Power Cooperative	Motion to dissolve preliminary injunction.
7/99	99-03-06	СТ	Connecticut Industrial Energy Consumers	Connecticut Light & Power Co.	Electric utility restructuring, stranded cost recovery, rate unbundling.
10/99	U-24182	LA	Louisiana Public Service Commission	Entergy Gulf States, Inc.	Nuclear decommissioning, weather normalization, Entergy System Agreement.
12/99	U-17735	LA	Louisiana Public Service Commission	Cajun Electric Power Cooperative, Inc.	Ananlysi of Proposed Contract Rates, Market Rates.
03/00	U-17735	LA	Louisiana Public Service Commission	Cajun Electric Power Cooperative, Inc.	Evaluation of Cooperative Power Contract Elections
03/00	99-1658- EL-ETP	ОН	AK Steel Corporation	Cincinnati Gas & Electric Co.	Electric utility restructuring, stranded cost recovery, rate Unbundling.

Date	Case	Jurisdict.	Party	Utility	Subject
08/00	98-0452 E-GI	WV	West Virginia Energy Users Group	Appalachian Power Co. American Electric Co.	Electric utility restructuring rate unbundling.
08/00	00-1050 E-T 00-1051-E-T	WV	West Virginia Energy Users Group	Mon Power Co. Potomac Edison Co.	Electric utility restructuring rate unbundling.
09/00	00-1178-E-T	WV	West Virginia Energy Users Group	Appalachian Power Co. Wheeling Power Co.	Electric utility restructuring rate unbundling
10/00	SOAH 473- 00-1020 PUC 2234	ТХ	The Dallas-Fort Worth Hospital Council and The Coalition of Independent Colleges And Universities	TXU, Inc.	Electric utility restructuring rate unbundling.
12/00	U-24993	LA	Louisiana Public Service Commission	Entergy Gulf States, Inc.	Nuclear decommissioning, revenue requirements.
12/00	EL00-66- 000 & ER00- EL95-33-002		Louisiana Public Service Commission	Entergy Services Inc.	Inter-Company System Agreement: Modifications for retail competition, interruptible load.
04/01	U-21453, U-20925, U-22092 (Subdocket E Addressing C	LA 3) Contested Issue	Louisiana Public Service Commission	Entergy Gulf States, Inc.	Jurisdictional Business Separation - Texas Restructuring Plan
10/01	14000-U	GA	Georgia Public Service Commission Adversary Staff	Georgia Power Co.	Test year revenue forecast.
11/01	U-25687	LA	Louisiana Public Service Commission	Entergy Gulf States, Inc.	Nuclear decommissioning requirements transmission revenues.
11/01	U-25965	LA	Louisiana Public Service Commission	Generic	Independent Transmission Company ("Transco"). RTO rate design.
03/02	001148-EI	FL	South Florida Hospital and Healthcare Assoc.	Florida Power & Light Company	Retail cost of service, rate design, resource planning and demand side management.
06/02	U-25965	LA	Louisiana Public Service Commission	Entergy Gulf States Entergy Louisiana	RTO Issues
07/02	U-21453	LA	Louisiana Public Service Commission	SWEPCO, AEP	Jurisdictional Business Sep Texas Restructuring Plan.

Date	Case	Jurisdict.	Party	Utility	Subject
08/02	U-25888	LA	Louisiana Public Service Commission	Entergy Louisiana, Inc. Entergy Gulf States, Inc.	Modifications to the Inter- Company System Agreement, Production Cost Equalization.
08/02	EL01- 88-000	FERC	Louisiana Public Service Commission	Entergy Services Inc. and the Entergy Operating Companies	Modifications to the Inter- Company System Agreement, Production Cost Equalization.
11/02	02S-315EG	CO	CF&I Steel & Climax Molybdenum Co.	Public Service Co. of Colorado	Fuel Adjustment Clause
01/03	U-17735	LA	Louisiana Public Service Commission	Louisiana Coops	Contract Issues
02/03	02S-594E	CO	Cripple Creek and Victor Gold Mining Co.	Aquila, Inc.	Revenue requirements, purchased power.
04/03	U-26527	LA	Louisiana Public Service Commission	Entergy Gulf States, Inc.	Weather normalization, power purchase expenses, System Agreement expenses.
11/03	ER03-753-0	00 FERC	Louisiana Public Service Commission Staff	Entergy Services, Inc. and the Entergy Operating Companies	Proposed modifications to System Agreement Tariff MSS-4.
11/03	ER03-583-0 ER03-583-0 ER03-583-0	01	Louisiana Public Service Commission	Entergy Services, Inc., the Entergy Operating Companies, EWO Market-	Evaluation of Wholesale Purchased Power Contracts.
	ER03-681-0 ER03-681-0	,		Ing, L.P, and Entergy Power, Inc.	
	ER03-682-0 ER03-682-0 ER03-682-0	01			
12/03	U-27136	LA	Louisiana Public Service Commission	Entergy Louisiana, Inc.	Evaluation of Wholesale Purchased Power Contracts.
01/04	E-01345- 03-0437	AZ	Kroger Company	Arizona Public Service Co.	Revenue allocation rate design.
02/04	00032071	PA	Duquesne Industrial Intervenors	Duquesne Light Company	Provider of last resort issues.
03/04	03A-436E	CO	CF&I Steel, LP and Climax Molybedenum	Public Service Company of Colorado	Purchased Power Adjustment Clause.

Date	Case	Jurisdict.	Party	Utility	Subject
04/04	2003-00433 2003-00434	KY	Kentucky Industrial Utility Customers, Inc.	Louisville Gas & Electric Co. Kentucky Utilities Co.	Cost of Service Rate Design
0-6/04	03S-539E	CO	Cripple Creek, Victor Gold Mining Co., Goodrich Corp., Holcim (U.S.,), Inc., and The Trane Co.	Aquila, Inc.	Cost of Service, Rate Design Interruptible Rates
06/04	R-00049255	PA	PP&L Industrial Customer Alliance PPLICA	PPL Electric Utilities Corp.	Cost of service, rate design, tariff issues and transmission service charge.
10/04	04S-164E	CO	CF&I Steel Company, Climax Mines	Public Service Company of Colorado	Cost of service, rate design, Interruptible Rates.
03/05	Case No. 2004-00426 Case No. 2004-00421	KY	Kentucky Industrial Utility Customers, Inc.	Kentucky Utilities Louisville Gas & Electric Co.	Environmental cost recovery.
06/05	050045-EI	FL	South Florida Hospital and Healthcare Assoc.	Florida Power & Light Company	Retail cost of service, rate design
07/05	U-28155	LA	Louisiana Public Service Commission Staff	Entergy Louisiana, Inc. Entergy Gulf States, Inc.	Independent Coordinator of Transmission – Cost/Benefit
09/05	Case Nos. 05-0402-E-C 05-0750-E-P		West Virginia Energy Users Group	Mon Power Co. Potomac Edison Co.	Environmental cost recovery, Securitization, Financing Order
01/06	2005-00341	KY	Kentucky Industrial Utility Customers, Inc.	Kentucky Power Company	Cost of service, rate design, transmission expenses. Congestion
03/06	U-22092	LA	Louisiana Public Service Commission Staff	Entergy Gulf States, Inc.	Cost Recovery Mechanism Separation of EGSI into Texas and Louisiana Companies.
03/06	05-1278-E-P -PW-42T	C WV	West Virginia Energy Users Group	Appalachian Power Co. Wheeling Power Co.	Retail cost of service, rate design.
04/06	U-25116	LA	Louisiana Public Service Commission Staff	Entergy Louisiana, Inc.	Transmission Prudence Investigation
06/06	R-00061346 C0001-0005	PA	Duquesne Industrial Intervenors & IECPA	Duquesne Light Co.	Cost of Service, Rate Design, Transmission Service Charge, Tariff Issues
06/06	R-00061366 R-00061367 P-00062213 P-00062214		Met-Ed Industrial Energy Users Group and Penelec Industrial Customer Alliance	Metropolitan Edison Co. Pennsylvania Electric Co.	Generation Rate Cap, Transmission Service Charge, Cost of Service, Rate Design, Tariff Issues
07/06	U-22092 Sub-J	LA	Louisiana Public Service Commission Staff	Entergy Gulf States, Inc.	Separation of EGSI into Texas and Louisiana Companies.

Date	Case	Jurisdict.	Party	Utility	Subject
07/06	Case No. 2006-00130 Case No. 2006-00129		Kentucky Industrial Utility Customers, Inc.	Kentucky Utilities Louisville Gas & Electric Co.	Environmental cost recovery.
08/06	Case No. PUE-2006-	VA 00065	Old Dominion Committee For Fair Utility Rates	Appalachian Power Co.	Cost Allocation, Allocation of Rev Incr, Off-System Sales margin rate treatment
09/06	E-01345A- 05-0816	AZ	Kroger Company	Arizona Public Service Co.	Revenue allocation, cost of service, rate design.
11/06	Doc. No. 97-01-15RE	CT 502	Connecticut Industrial Energy Consumers	Connecticut Light & Power United Illuminating	Rate unbundling issues.
01/07	Case No. 06-0960-E-4	WV 42T	West Virginia Energy Users Group	Mon Power Co. Potomac Edison Co.	Retail Cost of Service Revenue apportionment
03/07	U-29764	LA	Louisiana Public Service Commission Staff	Entergy Gulf States, Inc. Entergy Louisiana, LLC	Implementation of FERC Decision Jurisdictional & Rate Class Allocation
05/07	Case No. 07-63-EL-UI	OH NC	Ohio Energy Group	Ohio Power, Columbus Southern Power	Environmental Surcharge Rate Design
05/07	R-00049255 Remand	ō PA	PP&L Industrial Customer Alliance PPLICA	PPL Electric Utilities Corp.	Cost of service, rate design, tariff issues and transmission service charge.
06/07	R-00072155	5 PA	PP&L Industrial Customer Alliance PPLICA	PPL Electric Utilities Corp.	Cost of service, rate design, tariff issues.
07/07	Doc. No. 07F-037E	CO	Gateway Canyons LLC	Grand Valley Power Coop.	Distribution Line Cost Allocation
09/07	Doc. No. 05-UR-103	WI	Wisconsin Industrial Energy Group, Inc.	Wisconsin Electric Power Co	. Cost of Service, rate design, tariff Issues, Interruptible rates.
11/07	ER07-682-0	00 FERC	Louisiana Public Service Commission Staff	Entergy Services, Inc. and the Entergy Operating Companies	Proposed modifications to System Agreement Schedule MSS-3. Cost functionalization issues.
1/08	Doc. No. 20000-277-E	WY ER-07	Cimarex Energy Company	Rocky Mountain Power (PacifiCorp)	Vintage Pricing, Marginal Cost Pricing Projected Test Year
1/08	Case No. 07-551	ОН	Ohio Energy Group	Ohio Edison, Toledo Edison Cleveland Electric Illuminating	
2/08	ER07-956	FERC	Louisiana Public Service Commission Staff	Entergy Services, Inc. and the Entergy Operating Companies	Rate Schedules Entergy's Compliance Filing System Agreement Bandwidth Calculations.
2/08	Doc No. P-00072342	PA	West Penn Power Industrial Intervenors	West Penn Power Co.	Default Service Plan issues.
3/08	Doc No. E-01933A-0	AZ 5-0650	Kroger Company	Tucson Electric Power Co.	Cost of Service, Rate Design

Date	Case Jurisdict	. Party	Utility	Subject
05/08	08-0278 WV E-GI	West Virginia Energy Users Group	Appalachian Power Co. American Electric Power Co	Expanded Net Energy Cost "ENEC" o. Analysis.
6/08	Case No. OH 08-124-EL-ATA	Ohio Energy Group	Ohio Edison, Toledo Edisor Cleveland Electric Illuminati	
7/08	Docket No. UT 07-035-93	Kroger Company	Rocky Mountain Power Co.	Cost of Service, Rate Design
08/08	Doc. No. WI 6680-UR-116	Wisconsin Industrial Energy Group, Inc.	Wisconsin Power and Light Co.	Cost of Service, rate design, tariff Issues, Interruptible rates.
09/08	Doc. No. WI 6690-UR-119	Wisconsin Industrial Energy Group, Inc.	Wisconsin Public Service Co.	Cost of Service, rate design, tariff Issues, Interruptible rates.
09/08	Case No. OH 08-936-EL-SSO	Ohio Energy Group	Ohio Edison, Toledo Ediso Cleveland Electric Illumina	
09/08	Case No. OH 08-935-EL-SSO	Ohio Energy Group	Ohio Edison, Toledo Ediso Cleveland Electric Illumina	
09/08	Case No. OH 08-917-EL-SSO 08-918-EL-SSO	Ohio Energy Group	Ohio Power Company Columbus Southern Power	Provider of Last Resort Rate r Co. Plan
10/08	2008-00251 KY 2008-00252	Kentucky Industrial Utility Customers, Inc.	Louisville Gas & Electric Co Kentucky Utilities Co.	o. Cost of Service, Rate Design
11/08	08-1511 WV E-GI	West Virginia Energy Users Group	Mon Power Co. Potomac Edison Co.	Expanded Net Energy Cost "ENEC" Analysis.
11/08	M-2008- PA 2036188, M- 2008-2036197	Met-Ed Industrial Energy Users Group and Penelec Industrial Customer Alliance	Metropolitan Edison Co. Pennsylvania Electric Co.	Transmission Service Charge
01/09	ER08-1056 FERC	Louisiana Public Service Commission	Entergy Services, Inc. and the Entergy Operating Companies	Entergy's Compliance Filing System Agreement Bandwidth Calculations.
01/09	E-01345A- AZ 08-0172	Kroger Company	Arizona Public Service Co.	Cost of Service, Rate Design
02/09	2008-00409 KY	Kentucky Industrial Utility Customers, Inc.	East Kentucky Power Cooperative, Inc.	Cost of Service, Rate Design
5/09	PUE-2009 VA -00018	VA Committee For Fair Utility Rates	Dominion Virginia Power Company	Transmission Cost Recovery Rider
5/09	09-0177- WV E-Gl	West Virginia Energy Users Group	Appalachian Power Company	Expanded Net Energy Cost "ENEC" Analysis
6/09	PUE-2009 VA -00016	VA Committee For Fair Utility Rates	Dominion Virginia Power Company	Fuel Cost Recovery Rider

Date	Case Ji	urisdict.	Party	Utility	Subject
6/09	PUE-2009 VA -00038	A	Old Dominion Committee For Fair Utility Rates	Appalachian Power Company	Fuel Cost Recovery Rider
7/09	080677-EI FL	L	South Florida Hospital and Healthcare Assoc.	Florida Power & Light Company	Retail cost of service, rate design
8/09	U-20925 LA (RRF 2004)	Ą	Louisiana Public Service Commission Staff	Entergy Louisiana LLC	Interruptible Rate Refund Settlement
9/09	09AL-299E C	0	CF&I Steel Company Climax Molybdenum	Public Service Company of Colorado	Energy Cost Rate issues
9/09	Doc. No. WI 05-UR-104		Wisconsin Industrial Energy Group, Inc.	Wisconsin Electric Power Co.	Cost of Service, rate design, tariff Issues, Interruptible rates.
9/09	Doc. No. W 6680-UR-117	/I	Wisconsin Industrial Energy Group, Inc.	Wisconsin Power and Light Co.	Cost of Service, rate design, tariff Issues, Interruptible rates.
10/09	Docket No. U ⁻ 09-035-23	Т	Kroger Company	Rocky Mountain Power Co.	Cost of Service, Allocation of Rev Increase
10/09	09AL-299E C0	0	CF&I Steel Company Climax Molybdenum	Public Service Company of Colorado	Cost of Service, Rate Design
11/09	PUE-2009 VA -00019	A	VA Committee For Fair Utility Rates	Dominion Virginia Power Company	Cost of Service, Rate Design
11/09	09-1485 W E-P	N	West Virginia Energy Users Group	Mon Power Co. Potomac Edison Co.	Expanded Net Energy Cost "ENEC" Analysis.
12/09	Case No. OH 09-906-EL-SSO	ł	Ohio Energy Group	Ohio Edison, Toledo Edison Cleveland Electric Illuminating	Provider of Last Resort Rate Plan
12/09	ER09-1224 FE	ERC	Louisiana Public Service Commission	Entergy Services, Inc. and the Entergy Operating Companies	Entergy's Compliance Filing System Agreement Bandwidth Calculations.
12/09	Case No. VA PUE-2009-0003		Old Dominion Committee For Fair Utility Rates	Appalachian Power Co.	Cost Allocation, Allocation of Rev Increase, Rate Design
2/10	Docket No. U ⁻ 09-035-23	Т	Kroger Company	Rocky Mountain Power Co.	Rate Design
3/10	Case No. W 09-1352-E-42T		West Virginia Energy Users Group	Mon Power Co. Potomac Edison Co.	Retail Cost of Service Revenue apportionment
3/10	E015/ MN GR-09-1151	N	Large Power Intervenors	Minnesota Power Co.	Cost of Service, rate design
4/10	EL09-61 FERC	2	Louisiana Public Service Service Commission	Entergy Services, Inc. and the Entergy Operating Companies	System Agreement Issues Related to off-system sales
4/10	2009-00459 KN	Y	Kentucky Industrial Utility Customers, Inc.	Kentucky Power Company	Cost of service, rate design, transmission expenses.

Date	Case	Jurisdict.	Party	Utility	Subject
4/10	2009-00548 2009-00549	KY	Kentucky Industrial Utility Customers, Inc.	Louisville Gas & Electric Co. Kentucky Utilities Co.	Cost of Service, Rate Design
7/10	R-2010- 2161575	PA	Philadelphia Area Industrial Energy Users Group	PECO Energy Company	Cost of Service, Rate Design
09/10	2010-00167	KY	Kentucky Industrial Utility Customers, Inc.	East Kentucky Power Cooperative, Inc.	Cost of Service, Rate Design
09/10	10M-245E	CO	CF&I Steel Company Climax Molybdenum	Public Service Company of Colorado	Economic Impact of Clean Air Act
11/10	10-0699- E-42T	WV	West Virginia Energy Users Group	Appalachian Power Company	Cost of Service, Rate Design, Transmission Rider
11/10	Doc. No. 4220-UR-116	WI	Wisconsin Industrial Energy Group, Inc.	Northern States Power Co. Wisconsin	Cost of Service, rate design
12/10	10A-554EG	СО	CF&I Steel Company Climax Molybdenum	Public Service Company	Demand Side Management Issues
12/10	10-2586-EL- SSO	ОН	Ohio Energy Group	Duke Energy Ohio	Provider of Last Resort Rate Plan Electric Security Plan
3/11	20000-384- ER-10	WY	Wyoming Industrial Energy Consumers	Rocky Mountain Power Wyoming	Electric Cost of Service, Revenue Apportionment, Rate Design
5/11	2011-00036	KY	Kentucky Industrial Utility Customers, Inc.	Big Rivers Electric Corporation	Cost of Service, Rate Design
6/11	Docket No. 10-035-124	UT	Kroger Company	Rocky Mountain Power Co.	Class Cost of Service
6/11	PUE-2011 -00045	VA	VA Committee For Fair Utility Rates	Dominion Virginia Power Company	Fuel Cost Recovery Rider
07/11	U-29764	LA	Louisiana Public Service Commission Staff	Entergy Gulf States, Inc. Entergy Louisiana, LLC	Entergy System Agreement - Successor Agreement, Revisions, RTO Day 2 Market Issues
07/11	Case Nos. 11-346-EL-SS 11-348-EL-SS	SO	Ohio Energy Group	Ohio Power Company Columbus Southern Power Co	Electric Security Rate Plan, p. Provider of Last Resort Issues
08/11	PUE-2011- 00034	VA	Old Dominion Committee For Fair Utility Rates	Appalachian Power Co.	Cost Allocation, Rate Recovery of RPS Costs
09/11	2011-00161 2011-00162	KY	Kentucky Industrial Utility	Louisville Gas & Electric Co. Kentucky Utilities Company	Environmental Cost Recovery
09/11	Case Nos. 11-346-EL-SS 11-348-EL-SS	SO	Ohio Energy Group	Ohio Power Company Columbus Southern Power Co	Electric Security Rate Plan, b. Stipulation Support Testimony
10/11	11-0452 E-P-T	WV	West Virginia Energy Users Group	Mon Power Co. Potomac Edison Co.	Energy Efficiency/Demand Reduction Cost Recovery

Date	Case	Jurisdict.	Party	Utility	Subject
11/11	11-1272 E-P	WV	West Virginia Energy Users Group	Mon Power Co. Potomac Edison Co.	Expanded Net Energy Cost "ENEC" Analysis
11/11	E-01345A- 11-0224	AZ	Kroger Company	Arizona Public Service Co.	Decoupling
12/11	E-01345A- 11-0224	AZ	Kroger Company	Arizona Public Service Co.	Cost of Service, Rate Design
3/12	Case No. 2011-00401	KY	Kentucky Industrial Utility Consumers	Kentucky Power Company	Environmental Cost Recovery
4/12	2011-00036 Rehearing C		Kentucky Industrial Utility Customers, Inc.	Big Rivers Electric Corporation	Cost of Service, Rate Design
5/12	2011-346 2011-348	OH	Ohio Energy Group	Ohio Power Company	Electric Security Rate Plan Interruptible Rate Issues
6/12	PUE-2012 -00051	VA	Old Dominion Committee For Fair Utility Rates	Appalachian Power Company	Fuel Cost Recovery Rider
6/12	12-00012 12-00026	TN	Eastman Chemical Co. Air Products and Chemicals, Inc.	Kingsport Power Company	Demand Response Programs
6/12	Docket No. 11-035-200	UT	Kroger Company	Rocky Mountain Power Co.	Class Cost of Service
6/12	12-0275- E-GI	WV	West Virginia Energy Users Group	Appalachian Power Company	Energy Efficiency Rider
6/12	12-0399- E-P	WV	West Virginia Energy Users Group	Appalachian Power Company	Expanded Net Energy Cost ("ENEC")
7/12	120015-EI	FL	South Florida Hospital and Healthcare Assoc.	Florida Power & Light Company	Retail cost of service, rate design
7/12	2011-00063	KY	Kentucky Industrial Utility Customers, Inc.	Big Rivers Electric Corporation	Environmental Cost Recovery
8/12	Case No. 2012-00226	KY	Kentucky Industrial Utility Consumers	Kentucky Power Company	Real Time Pricing Tariff
9/12	ER12-1384	FERC	Louisiana Public Service Commission	Entergy Services, Inc.	Entergy System Agreement, Cancelled Plant Cost Treatment
9/12	2012-00221 2012-00222		Kentucky Industrial Utility Customers, Inc.	Louisville Gas & Electric Co. Kentucky Utilities Co.	Cost of Service, Rate Design
11/12	12-1238 E-GI	WV	West Virginia Energy Users Group	Mon Power Co. Potomac Edison Co.	Expanded Net Energy Cost Recovery Issues
12/12	U-29764	LA	Louisiana Public Service Commission Staff	Entergy Gulf States Louisiana	Purchased Power Contracts
12/12	EL09-61 FI	ERC	Louisiana Public Service Service Commission	Entergy Services, Inc. and the Entergy Operating	System Agreement Issues Related to off-system sales

Date	Case	Jurisdict.	Party	Utility	Subject
				Companies	Damages Phase
12/12	E-01933A- 12-0291	AZ	Kroger Company	Tucson Electric Power Co.	Decoupling
1/13	12-1188 E-PC	WV	West Virginia Energy Users Group	Appalachian Power Company	Securitization of ENEC Costs
1/13	E-01933A- 12-0291	AZ	Kroger Company	Tucson Electric Power Co.	Cost of Service, Rate Design
4/13	12-1571 E-PC	WV	West Virginia Energy Users Group	Mon Power Co. Potomac Edison Co.	Generation Resource Transition Plan Issues
4/13	PUE-2012 -00141	VA	Old Dominion Committee For Fair Utility Rates	Appalachian Power Company	Generation Asset Transfer Issues
6/13	12-1655 E-PC/11-177 -E-P	WV 75	West Virginia Energy Users Group	Appalachian Power Company	Generation Asset Transfer Issues
06/13	U-32675	LA	Louisiana Public Service Commission Staff	Entergy Gulf States, Inc. Entergy Louisiana, LLC	MISO Joint Implementation Plan Issues
7/13	130040-EI	FL	WCF Health Utility Alliance	Tampa Electric Company	Cost of Service, Rate Design
7/13	13-0467- E-P	WV	West Virginia Energy Users Group	Appalachian Power Company	Expanded Net Energy Cost ("ENEC")
7/13	13-0462- E-GI	WV	West Virginia Energy Users Group	Appalachian Power Company	Energy Efficiency Issues
8/13	13-0557- E-P	WV	West Virginia Energy Users Group	Appalachian Power Company	Right-of-Way, Vegetation Control Cost Recovery Surcharge Issues
10/13	2013-00199	KY	Kentucky Industrial Utility Customers, Inc.	Big Rivers Electric Corporation	Ratemaking Policy Associated with Rural Economic Reserve Funds
10/13	13-0764- E-CN	WV	West Virginia Energy Users Group	Appalachian Power Company	Rate Recovery Issues – Clinch River Gas Conversion Project
11/13	R-2013- 2372129	PA	United States Steel Corporation	Duquesne Light Company	Cost of Service, Rate Design
11/13	13A-0686EC	6 CO	CF&I Steel Company Climax Molybdenum	Public Service Company of Colorado	Demand Side Management Issues
11/13	13-1064- E-P	WV	West Virginia Energy Users Group	Mon Power Co. Potomac Edison Co.	Right-of-Way, Vegetation Control Cost Recovery Surcharge Issues
4/14	ER-432-002	FERC	Louisiana Public Service Service Commission	Entergy Services, Inc. and the Entergy Operating Companies	System Agreement Issues Related to Union Pacific Railroad Litigation Settlement
5/14	2013-2385 2013-2386	OH	Ohio Energy Group	Ohio Power Company	Electric Security Rate Plan Interruptible Rate Issues

Date	Case	Jurisdict.	Party	Utility	Subject
5/14	14-0344- E-GI	WV	West Virginia Energy Users Group	Appalachian Power Company	Expanded Net Energy Cost ("ENEC")
5/14	14-0345- E-PC	WV	West Virginia Energy Users Group	Appalachian Power Company	Energy Efficiency Issues
5/14	Docket No. 13-035-184	UT	Kroger Company	Rocky Mountain Power Co.	Class Cost of Service
7/14	PUE-2014 -00007	VA	Old Dominion Committee For Fair Utility Rates	Appalachian Power Company	Renewable Portfolio Standard Rider Issues
7/14	ER13-2483	FERC	Bear Island Paper WB LLC	Old Dominion Electric Cooperative	Cost of Service, Rate Design Issues
8/14	14-0546- E-PC	WV	West Virginia Energy Users Group	Appalachian Power Company	Rate Recovery Issues – Mitchell Asset Transfer
8/14	PUE-2014 -00026	VA	Old Dominion Committee	Appalachian Power Company	Biennial Review Case - Cost of Service Issues
9/14	14-841-EL- SSO	OH	Ohio Energy Group	Duke Energy Ohio	Electric Security Rate Plan Standard Service Offer
10/14	14-0702- E-42T	WV	West Virginia Energy Users Group	Mon Power Co. Potomac Edison Co.	Cost of Service, Rate Design
11/14	14-1550- E-P	WV	West Virginia Energy Users Group	Mon Power Co. Potomac Edison Co.	Expanded Net Energy Cost ("ENEC")
12/14	EL14-026	SD	Black Hills Power Industrial Intervenors	Black Hills Power, Inc.	Cost of Service Issues
12/14	14-1152- E-42T	WV	West Virginia Energy Users Group	Appalachian Power Company	Cost of Service, Rate Design transmission, lost revenues
2/15	14-1297 El-SS0	OH	Ohio Energy Group	Ohio Edison, Toledo Edison Cleveland Electric Illuminating	Electric Security Rate Plan Standard Service Offer
3/15	2014-00396	KY	Kentucky Industrial Utility Customers, Inc.	Kentucky Power Company	Cost of service, rate design, transmission expenses.
3/15	2014-00371 2014-00372		Kentucky Industrial Utility Customers, Inc.	Louisville Gas & Electric Co. Kentucky Utilities Co.	Cost of Service, Rate Design
5/15	EL10-65	FERC	Louisiana Public Service Service Commission	Entergy Services, Inc. and the Entergy Operating Companies	System Agreement Issues Related to Interruptible load
5/15	15-0301- E-GI	WV	West Virginia Energy Users Group	Appalachian Power Company	Expanded Net Energy Cost ("ENEC")
5/15	15-0303- E-P	WV	West Virginia Energy Users Group	Appalachian Power Company, Wheeling Power Co	Energy Efficiency/Demand Response

Date	Case	Jurisdict.	Party	Utility	Subject
6/15	14-1580-EL- RDR	OH	Ohio Energy Group	Duke Energy Ohio	Energy Efficiency Rider Issues
7/15	EL10-65	FERC	Louisiana Public Service Service Commission	Entergy Services, Inc. and the Entergy Operating Companies	System Agreement Issues Related to Off-System Sales and Bandwidth Tariff
8/15	PUE-2015 -00034	VA	Old Dominion Committee For Fair Utility Rates	Appalachian Power Company	Renewable Portfolio Standard Rider Issues
8/15	87-0669- E-P	WV	West Virginia Energy Users Group	Mon Power Co. Potomac Edison Co.	Cost of Service, Rate Design
11/15	D2015- 6.51	MT	Montana Large Customer Group	Montana Dakota Utilities Co.	Class Cost of Service, Rate Design
11/15	15-1351- E-P	WV	West Virginia Energy Users Group	Mon Power Co. Potomac Edison Co.	Expanded Net Energy Cost ("ENEC")
3/16	EL01-88 Remand	FERC	Louisiana Public Service Service Commission	Entergy Services, Inc. and the Entergy Operating Companies	System Agreement Issues Related to Bandwidth Tariff
5/16	16-0239- E-ENEC	WV	West Virginia Energy Users Group	Appalachian Power Company	Expanded Net Energy Cost ("ENEC")
6/16	E-01933A- 15-0322	AZ	Kroger Company	Tucson Electric Power Co.	Cost of Service, Rate Design
6/16	16-00001	TN	East Tennessee Energy Consumers	Kingsport Power Co.	Cost of Service, Rate Design
6/16	14-1297- EL-SS0-Re	OH hearing	Ohio Energy Group	Ohio Edison, Toledo Edison Cleveland Electric Illuminating	Electric Security Rate Plan Standard Service Offer
06/16	15-1734-E- T-PC	WV	West Virginia Energy Users Group	Appalachian Power Company, Wheeling Power Co	Demand Response Rider
7/16	160021-EI	FL	South Florida Hospital and Healthcare Assoc.	Florida Power & Light Company	Retail cost of service, rate design
7/16	16AL-0048E	E CO	CF&I.Steel LP Climax Molybdenum	Public Service Company of Colorado	Cost of Service, Rate Design
7/16	16-0403- E-P	WV	West Virginia Energy Users Group	Mon Power Co. Potomac Edison Co.	Energy Efficiency/Demand Response
10/16	16-1121- E-ENEC	WV	West Virginia Energy Users Group	Mon Power Co. Potomac Edison Co.	Expanded Net Energy Cost ("ENEC")
11/16	16-0395- EL-SSO	ОН	Ohio Energy Group	Dayton Power & Light	Electric Security Rate Plan
11/16	EL09-61-00 Remand	4 FERC	Louisiana Public Service Service Commission	Entergy Services, Inc. and the Entergy Operating Companies	System Agreement Issues Related to off-system sales Damages Phase

Date	Case	Jurisdict.	Party	Utility	Subject
12/16	1139	D.C.	Healthcare Council of the National Capital Area	Potomac Electric Power Co.	Cost of Service, Rate Design
1/17	E-01345A- 16-0036	AZ	Kroger	Arizona Public Service Co.	Cost of Service, Rate Design
2/17	16-1026- E-PC	WV	West Virginia Energy Users Group	Appalachian Power Co.	Wind Project Purchase Power Agreement
3/17	2016-00370 2016-00371	KY	Kentucky Industrial Utility Customers, Inc.	Louisville Gas & Electric Co. Kentucky Utilities Co.	Cost of Service, Rate Design
5/17	16-1852	OH	Ohio Energy Group	Ohio Power Company	Electric Security Rate Plan Interruptible Rate Issues
7/17	17-00032	TN	East Tennessee Energy Consumers	Kingsport Power Co.	Vegetation Management Cost Recovery
8/17	17-0631- E-P	WV	West Virginia Energy Users Group	Monongahela Power Co.	Electric Energy Purchase Agreement
8/17	17-0296- E-PC	WV	West Virginia Energy Users Group	Monongahela Power Co.	Generation Resource Asset Transfer
9/17	2017-0179	KY	Kentucky Industrial Utility Customers, Inc.	Kentucky Power Company	Cost of service, rate design, transmission cost recover.
9/17	17-0401 E-P	WV	West Virginia Energy Users Group	Appalachian Power Company	Energy Efficiency Issues
12/17	17-0894- E-PC	WV	West Virginia Energy Users Group	Appalachian Power Co.	Wind Project Asset Purchase
5/18	1150/ 1151	D.C.	Healthcare Council of the National Capital Area	Potomac Electric Power Co.	Cost of Service, Rate Design Tax Cut and Jobs Act Issues
6/18	17-00143	TN	East Tennessee Energy Consumers	Kingsport Power Co.	Storm Damage Rider Cost Recovery
7/18	18-0503- E-ENEC	WV	West Virginia Energy Users Group	Appalachian Power Company	Expanded Net Energy Cost ("ENEC")
7/18	18-0504- E-P	WV	West Virginia Energy Users Group	Appalachian Power Company	Vegetation Management Cost Recovery
7/18	G.O.236.1	WV	West Virginia Energy Users Group	Appalachian Power Company	Tax Cut and Jobs Act Issues
7/18	G.O.236.1	WV	West Virginia Energy Users Group	Mon Power Co. Potomac Edison Co.	Tax Cut and Jobs Act Issues
10/18	18-0646- E-42T	WV	West Virginia Energy Users Group	Appalachian Power Company	Cost of Service, Rate Design TCJA issues
10/18	18-00038	TN	East Tennessee Energy Consumers	Kingsport Power Co.	Tax Cut and Jobs Act Issues

Date	Case	Jurisdict.	Party	Utility	Subject
11/18	18-1231- E-ENEC	WV	West Virginia Energy Users Group	Mon Power Co. Potomac Edison Co.	Expanded Net Energy Cost ("ENEC")
11/18	2018-00054	VA	Old Dominion Committee For Fair Utility Rates	Appalachian Power Company	Tax Cut and Jobs Act Issues
12/18	2018-00134	VA	Collegiate Clean Energy	Appalachian Power Company	Competitive Service Provider Issues
1/19	2018-00294 2018-00295	KY	Kentucky Industrial Utility Customers, Inc.	Louisville Gas & Electric Co. Kentucky Utilities Co.	Cost of Service, Rate Design
1/19	2018-00101	VA	VA Committee For Fair Utility Rates	Dominion Virginia Power Company	Cost of Service
2/19	UD-18-07	City of New Orleans	Crescent City Power Users Group	Entergy New Orleans	Cost of Service, Rate Design
4/19	42310	GA	Georgia Public Service Commission Staff	Georgia Power Company	2019 Integrated Resource Plan Optimal Reserve Margin Issues
7/19	19-0396 E-P	WV	West Virginia Energy Users Group	Appalachian Power Company	Energy Efficiency Issues
10/19	19-0387 E-PC	WV	West Virginia Energy Users Group	Appalachian Power Company	Economic Development Fund
10/19	19-0564 E-T	WV	West Virginia Energy Users Group	Appalachian Power Company	Mitchell Generating Plant Surcharge
10/19	E-01933A- 19-0028	AZ	Kroger Company	Tucson Electric Power Co.	Cost of Service, Rate Design
11/19	19-0785 E-ENEC	WV	West Virginia Energy Users Group	Mon Power Co. Potomac Edison Co.	Expanded Net Energy Cost ("ENEC")
11/19	2018-00101	VA	VA Committee For	Dominion Virginia	Cost of Service
11/22	2019-00170 -UT	NM	Fair Utility Rates COG Operating, LLC	Power Company Southwestern Public Service C	o. Cost of Service, Rate Design
12/19	19-1028 E-PC	WV	West Virginia Energy Users Group	Mon Power Co. Potomac Edison Co.	PURPA Contract Buy-out
4/20	20-00064	KY	Kentucky Industrial Utility Customers, Inc.	Big Rivers Electric Cooperative, Inc.	Rate Design
7/20	2019-226-E	SC	The South Carolina Office of Regulatory Staff	Dominion Energy South Carolina	2020 Integrated Resource Plan Load Forecasting, Reserve Margin Issue
7/20	2020-00015	VA	Old Dominion Committee For Fair Utility Rates	Appalachian Power Company	2020 Triennial Review Case - Cost Allocation, Revenue Apportionment
8/20	E-01345A- 19-0236	AZ	Kroger Company	Arizona Public Service Co	Cost of Service, Rate Design

Date	Case	Jurisdict.	Party	Utility	Subject
10/20	2020-00174	KY	Kentucky Industrial Utility Customers, Inc., KY AG	Kentucky Power Company	Cost of service, net metering, transmission costs.
11/20	20-0665 E-ENEC	WV	West Virginia Energy Users Group	Mon Power Co. Potomac Edison Co	Expanded Net Energy Cost ("ENEC")
2/21	2019-224-Е 2019-225-Е	SC	The South Carolina Office of Regulatory Staff	Duke Energy Carolinas Duke Energy Progress	2020 Integrated Resource Plan Load Forecasting, Reserve Margin Issue
3/21	2020-00349 2020-00350	KY	Kentucky Industrial Utility Customers, Inc.	Louisville Gas & Electric Co. Kentucky Utilities Co.	Cost of Service, Rate Design. Net Metering issues
3/21	20AL-0432E	CO	Climax Molybdenum	Public Service Company of Colorado	Cost of Service, Rate Design
3/21	20-1476-	ОН	Ohio Energy Group	Ohio Edison, Toledo Edison Cleveland Electric Illuminating	Electric Security Rate Plan Standard Service Offer
5/21	20-1040 E-CN	WV	West Virginia Energy Users Group	Appalachian Power Company	Environmental CCN and Surcharge
5/21	20-1012 E-P	WV	West Virginia Energy Users Group	Appalachian Power Company	Infrastructure Investment Tracker and Surcharge
5/21	2020-00238 -UT	NM	COG Operating, LLC	Southwestern Public Service C	o. Cost of Service, Rate Design
6/21	2021-00045	VA	VA Committee For Fair Utility Rates	Dominion Virginia Power Company	Coal Combustion Residuals Rider CCR Cost Allocation, Rate Design
7/21	20-1049 E-P	WV	West Virginia Energy Users Group	Mon Power Co. Potomac Edison Co	Excess Accumulated. Def. Income Tax Rate Treatment
7/21	21-00339 E-ENEC	WV	West Virginia Energy Users Group	Appalachian Power Co. Wheeling Power Co.	Expanded Net Energy Cost ("ENEC")
9/21	2021-00058	VA	VA Committee For Fair Utility Rates	Dominion Virginia Power Company	Cost of Service 2020 Triennial Review Case - Cost Allocation, Revenue Apportionment
11/21	21-0658 E-ENEC	WV	West Virginia Energy Users Group	Mon Power Co. Potomac Edison Co	Expanded Net Energy Cost ("ENEC")
2/22	2021-0481	KY	Kentucky Industrial Utility Customers, Inc., KY AG	Kentucky Power Company Liberty Utilities	Acquisition of Kentucky Power Co. by Liberty Utilities
2/22	21-0813- E-CS	WV	West Virginia Energy Users Group	Mon Power Co. Potomac Edison Co	Solar Energy Rate Recovery
3/22	2021-00229	VA	VA Committee For Fair Utility Rates	Dominion Virginia Power Company	Nuclear Plant Upgrade Rider SNL
3/22	21-00107	TN	East Tennessee Energy Consumers	Kingsport Power Co.	Cost of Service, Rate Design
3/22	2021-00206	VA	Old Dominion Committee For Fair Utility Rates	Appalachian Power Company	2021 RPS Plan

Date	Case	Jurisdict.	Party	Utility	Subject
5/22	44160	GA	Georgia Public Service Commission Staff	Georgia Power Company	2022 Integrated Resource Plan Optimal Reserve Margin Issues
6/22	2021-00156	VA	VA Committee For Fair Utility Rates	Dominion Virginia Power Company	2021 RPS Cost Allocation
9/22	22-00393 E-ENEC	WV	West Virginia Energy Users Group	Appalachian Power Co. Wheeling Power Co.	Expanded Net Energy Cost ("ENEC") Coal Inventory Prudence Issues
10/22	44280	GA	Georgia Public Service Commission Staff	Georgia Power Company	2022 Rate Case
11/22	22-0793 E-ENEC	WV	West Virginia Energy Users Group	Mon Power Co. Potomac Edison Co	Expanded Net Energy Cost ("ENEC")
1/23	E-01933A- 22-0107	AZ	Kroger Company	Tucson Electric Power Co.	Cost of Service, Rate Design

BEFORE THE PUBLIC SERVICE COMMISSION OF KENTUCKY

IN THE MATTER OF:

ELECTRONIC TARIFF FILING OF KENTUCKY)	
POWER COMPANY FOR APPROVAL OF A)	
SPECIAL CONTRACT WITH EBON)	CASE NO. 2022-0387
INTERNATIONAL, LLC)	

EXHIBIT_(SJB-2)

OF

STEPHEN J. BARON

ON BEHALF OF

THE KENTUCKY ATTORNEY GENERAL

AND


THE KENTUCKY INDUSTRIAL UTILITY CUSTOMERS, INC.

J. KENNEDY AND ASSOCIATES, INC. ROSWELL, GEORGIA

Baron Exhibit__(SJB-2) Page 1 of 2

	. ± .	<u>.</u>		<u> </u>		<u>.</u>	
Ξ	⊒ ∶	3:	Ξ: Ξ	3	≡: ≡:	Ξ: Ξ	Ξ
=							-
	. Ξ .	3.7	Ξ.Ξ	3.7	≡.≡.	3.3	
	_			3.7	= -= ·		

Baron Exhibit__(SJB-2) Page 2 of 2



BEFORE THE PUBLIC SERVICE COMMISSION OF KENTUCKY

IN THE MATTER OF:

ELECTRONIC TARIFF FILING OF KENTUCKY)	
POWER COMPANY FOR APPROVAL OF A)	
SPECIAL CONTRACT WITH EBON)	CASE NO. 2022-0387
INTERNATIONAL, LLC)	

EXHIBIT_(SJB-3)

OF

STEPHEN J. BARON


ON BEHALF OF

THE KENTUCKY ATTORNEY GENERAL

AND

THE KENTUCKY INDUSTRIAL UTILITY CUSTOMERS, INC.

J. KENNEDY AND ASSOCIATES, INC. ROSWELL, GEORGIA



BEFORE THE PUBLIC SERVICE COMMISSION OF KENTUCKY

IN THE MATTER OF:

ELECTRONIC TARIFF FILING OF KENTUCKY)	
POWER COMPANY FOR APPROVAL OF A)	
SPECIAL CONTRACT WITH EBON)	CASE NO. 2022-0387
INTERNATIONAL, LLC)	

EXHIBIT_(SJB-4)

OF

STEPHEN J. BARON

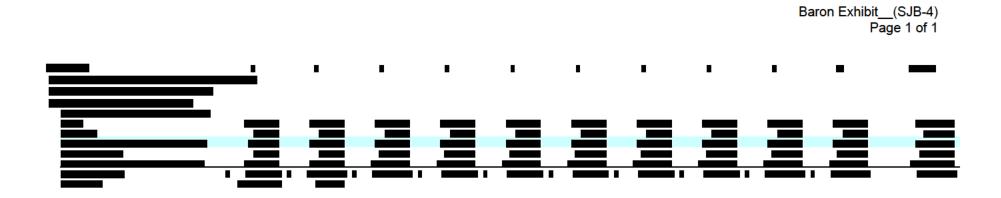
ON BEHALF OF

THE KENTUCKY ATTORNEY GENERAL

AND

THE KENTUCKY INDUSTRIAL UTILITY CUSTOMERS, INC.

J. KENNEDY AND ASSOCIATES, INC. ROSWELL, GEORGIA



BEFORE THE PUBLIC SERVICE COMMISSION OF KENTUCKY

IN THE MATTER OF:

ELECTRONIC TARIFF FILING OF KENTUCKY)	
POWER COMPANY FOR APPROVAL OF A)	
SPECIAL CONTRACT WITH EBON)	CASE NO. 2022-0387
INTERNATIONAL, LLC)	

EXHIBIT_(SJB-5)

OF

STEPHEN J. BARON

ON BEHALF OF

THE KENTUCKY ATTORNEY GENERAL

AND

THE KENTUCKY INDUSTRIAL UTILITY CUSTOMERS, INC.

J. KENNEDY AND ASSOCIATES, INC. ROSWELL, GEORGIA

Kentucky Power Company KPSC Case No. 2022-00387 AG-KIUCs Second Set of Data Requests Dated January 17, 2023

DATA REQUEST

AG-KIUC With regard to Rider DRS, does KPCo currently attempt to interrupt customers for the purpose of avoiding:
a. KPCo's load at the time of the AEP Zonal NSPL?
b. KPCo's 12 CP hours used to allocate transmission costs under the AEP East Transmission Agreement.

RESPONSE

a. Yes.

b. Whether the Company would attempt to interrupt a customer in this instance is situationally dependent. Generally, it is not the main purpose of the program.

Witness: Brian K. West

BEFORE THE PUBLIC SERVICE COMMISSION OF KENTUCKY

IN THE MATTER OF:

ELECTRONIC TARIFF FILING OF KENTUCKY)	
POWER COMPANY FOR APPROVAL OF A)	
SPECIAL CONTRACT WITH EBON)	CASE NO. 2022-0387
INTERNATIONAL, LLC)	

EXHIBIT_(SJB-6)

OF

STEPHEN J. BARON

ON BEHALF OF

THE KENTUCKY ATTORNEY GENERAL

AND

THE KENTUCKY INDUSTRIAL UTILITY CUSTOMERS, INC.

J. KENNEDY AND ASSOCIATES, INC. ROSWELL, GEORGIA

Kentucky Power Company KPSC Case No. 2022-00387 AG-KIUC's First Set of Data Requests Dated December 8, 2022

DATA REQUEST

1_12 Rider D.R.S. states that it is available for customers that take service under a standard demand metered rate schedule. Is it the Company's position that this would also apply to a non-standard special contract like the Ebon contract?

RESPONSE

Yes.

Witness: Brian K. West

AFFIDAVIT

STATE OF GEORGIA) COUNTY OF FULTON)

STEPHEN J. BARON, being duly sworn, deposes and states: that the attached is his sworn testimony and that the statements contained are true and correct to the best of his knowledge, information and belief.

Stephen G. Baron Stephen J. Baron

Sworn to and subscribed before me on this 8th day of February 2023.

essica 1111111 Notary Public