Kentucky Utilities Company

2022 Home Energy Assistance Annual Report

Table of Contents

Item	Page
1. Provided annually and separated by month:	1
a. Total funds collected from ratepayers via a meter-charge.	
b. Donations collected from ratepayers for the HEA program.	
c. The total amount of residential customers.	
d. The amount of shareholder funds allocated for the program.	
e. The amount of HEA funds distributed to participants.	
f. The current balance of the HEA account.	
g. The amount, if any, of "rolled-over" and unspent HEA funds.	
2. The total number of slots, total and by county.	2 - 3
3. The total number of:	4
a. Program participants.	
b. Program applicants.	
c. Denied applicants.	
4. Copies of each Monthly HEA Report:	5 - 54
5. Agendas of any meeting between the administrator and utility, including any discussed or proposed program changes.	55 - 56
6. The following information for all residential customers, annually and by month:	57
a. Average balance amount.	
b. Average monthly bill amount.	
c. Average monthly payment amount.	
d. Average monthly usage (where applicable Gas and Electric are separate)	
e. Termination notices issued.	
f. Service terminations.	
g. Amount of unique customers receiving a termination notice for non-	
payment (i.e., if a customer receives one or more termination notices, this	
customer would only be counted as one).	
h. Amount of unique customers with service terminated for non-payment	
(i.e., if a customer has service terminated once, this customer would only be	
counted as one).	

Kentucky Utilities Company

2022 Home Energy Assistance Annual Report

Table of Contents

Item	Page
7. The information set forth in Item 6 for HEA program participants, annually and by month.	58
8. The average monthly benefit provided to participants through the program.	59
9. Copies of any outside independent audit conducted during the program year.	60 – 94
10. A brief description of the current shareholder funding levels and any future plans to increase the shareholder contribution amount.	95

1. Provide annually and Separated by Month:

		a. Total funds	b. Donations collected from	c. The total amount of	:	d. The amount of	е	. The amount of	f.	The current	g.	The amount, if any,
	С	ollected from	ratepayers for the HEA	residential customers		shareholder funds		HEA funds	bala	ince of the HEA	(of rolled-over and
	ratep	ayers via a meter-	program		allo	ocated for the program		distributed to		account ¹	u	nspent HEA funds
		charge						participants				account
Prior Balar	nce								\$	179,879	\$	179,879
Oct-21	\$	133,750	Not Applicable	441,828		-	\$	-	\$	280,588	\$	280,588
Nov-21	\$	133,937	Not Applicable	442,226		-	\$	288	\$	411,122	\$	411,122
Dec-21	\$	134,269	Not Applicable	442,515		-	\$	347	\$	528,436	\$	528,436
Jan-22	\$	133,840	Not Applicable	442,516		-	\$	284,240	\$	372,127	\$	372,127
Feb-22	\$	131,805	Not Applicable	442,580	\$	502,900	\$	283,712	\$	640,804	\$	640,804
Mar-22	\$	136,328	Not Applicable	442,444		-	\$	284,152	\$	483,172	\$	483,172
Apr-22	\$	133,952	Not Applicable	442,560		-	\$	283,360	\$	327,615	\$	327,615
May-22	\$	134,437	Not Applicable	442,158		-	\$	-	\$	460,207	\$	460,207
Jun-22	\$	134,679	Not Applicable	442,500		-	\$	-	\$	593,072	\$	593,072
Jul-22	\$	134,388	Not Applicable	443,032		-	\$	279,840	\$	430,130	\$	430,130
Aug-22	\$	135,292	Not Applicable	443,414		-	\$	281,072	\$	276,512	\$	276,512
Sep-22	\$	134,304	Not Applicable	444,006		-	\$	281,424	\$	127,383	\$	127,383
Annually	\$	1,610,982	Not Applicable		\$	502,900	\$	1,978,435				

Note:

^{1.} The current HEA account balance in column F includes monthly administration fees paid out. Administration fees paid out are not detailed in the columns above. Summing a prior period HEA account balance in column F with current period columns A and D less column E will not agree to the current period column F. The difference is the monthly administration fees paid out.

2. The total number of slots, total and by county:

Total number of

County	slots ¹
Adair	15
Anderson	43
Ballard	12
Barren	8
Bath	15
Bell	78
Bourbon	33
Boyle	79
Bracken	32
Bullitt	4
Caldwell	7
Carroll	36
Casey	10
Christian	5
Clark	88
Clay	10
Crittenden	15
Estill	18
Fayette	981
Fleming	27
Franklin	20
Gallatin	1
Garrard	25
Grant	1
Grayson	16
Green	8
Hardin	132
Harlan	77
Harrison	23
Hart	22
Henderson	17
Henry	25
Hickman	9
Hopkins	70
Jessamine	24
Knox	19
Larue	21
Laurel	67
Lee	4
Lincoln	24
Livingston	3
Lyon	15 156
Madison	
Marion	23 9
Mason McCracken	4
McCracken	10
McLean	14
Mercer	50
Montgomery	55
Muhlenberg	80
Nelson	25
Nicholas	11
Ohio	29
Oldham	43
Owen	8
Pendleton	5
Pulaski	61
	01

Page 2 of 12 2 of 95

2. The total number of slots, total and by county:

Total number of

County	slots ¹
Robertson	2
Rockcastle	18
Rowan	31
Russell	16
Scott	153
Shelby	86
Spencer	14
Taylor	26
Trimble	8
Union	31
Washington	10
Webster	15
Whitley	21
Woodford	65
Total	3,218

Note:

1. The number of slots used from those allocated. Numbers provided by CAK

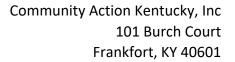
Page 3 of 12 3 of 95

	Program Participants ¹	Program Applicants ¹	Denied Applicants ²
3. Total number of:	3,806	7,145	3,339

Note:

- 1. Number provided by CAK.
- 2. Number provided by CAK. The number reflects customers who did not receive a benefit, including those who were denied or on a wait list.

4. Copies of each Monthly HEA Report provided by CAK.





Attn: Timothy A. Melton

Amount Due	\$3,115.40
Invoice #	102021-01
Invoice Date	11/15/21
Invoice Period	October 2021

Description	Budget	Current	YTD	Remaining
CAK Admin				
Staffing	\$23,700.71	\$2,231.72	\$2,231.72	\$21,468.99
Legal	\$3,742.22	\$0.00	\$0.00	\$3,742.22
IT R&M	\$30,187.23	\$120.55	\$120.55	\$30,066.68
Other Expenses	\$4,740.14	\$436.82	\$436.82	\$4,303.32
Total	\$62,370.30	\$2,789.09	\$2,789.09	\$59,581.21
CAA Admin	\$69,580.70	\$326.31	\$326.31	\$69,254.39
Slot Maintenance Fees @ \$25/slot	\$75,950.00	\$0.00	\$0.00	\$75,950.00
Slots Filled	3,038	-	-	3,038
Total	\$207,901.00	\$3,115.40	\$3,115.40	\$204,785.60

Utility Assistance Report - Slots

KU HEA


FFY 22 (10/1/2021-9/30/2022)

October 2021

Only

Summary # Apps (Oct.)

Program Participants Program Applicants Denied Applicants



		А	II-Electric	
Agency	County	Allocated	Used (Oct.)	Unused
Audubon Area	Daviess	1	0	1
Community	Henderson	16	0	16
Services	McLean	13	0	13
	Ohio	27	0	27
	Union	30	0	30
	Webster	14	0	14
	Total	101	0	101
Bell-Whitley	Bell	74	0	74
	Whitley	20	0	20
	Total	94	0	94
Blue Grass	Anderson	41	0	41
Community	Boyle	65	0	65
Action Partnership	Franklin	18	0	18
	Garrard	23	0	23
	Jessamine	30	0	30
	Lincoln	22	0	22
	Mercer	46	0	46
	Scott	135	0	135
	Woodford	74	0	74
	Total	454	0	454
Central Kentucky	Grayson	19	0	19
Community	Hardin	123	0	123
Action Council, Inc.	Larue	18	0	18
	Marion	24	0	24

KENTUCKY

	Nelson	20	0	20
	Washington	11	0	11
	Total	215	0	215
Community	Bourbon	31	0	31
Action Council for	Fayette	922	0	922
Lexington-Fayette,	Harrison	22	0	22
Bourbon, Harrison	Nicholas	10	0	10
and Nicholas Counties, Inc	Total	985	0	985
	Barren	7	0	7
Community Action of		1	0	1
Southern Kentucky	Edmonson	20		
30utiletti Kentucky			0	20
D : 1 D	Total	28	0	28
Daniel Boone	Clay	10	0	10
Community	Laurel	63	0	63
Action Agency	Rockcastle	16	0	16
	Total	89	0	89
Foothills	Clark	84	0	84
	Estill	17	0	17
	Madison	148	0	148
	Total	249	0	249
Gateway	Bath	14	0	14
Community Action	Montgomer v	52	0	52
	Rowan	29	0	29
	Total	95	0	95
Harlan Co. CAA	Harlan	73	0	73
	Total	73	0	73
KCEOC	Knox	18	0	18
	Total	18	0	18
Lake Cumberland	Adair	14	0	14
	Casey	9	0	9
	Green	7	0	7
	McCreary	9	0	9
	Pulaski	57	0	57
	Russell	15	0	15

	Total	135	0	135
Licking Valley	Bracken	15	0	15
	Fleming	11	0	11
	Mason	38	0	38
	Robertson	2	0	2
	Total	66	0	66
Middle KY	Lee	4	0	4
	Total	4	0	4
Multi-Purpose CAA	Bullitt	4	0	4
	Shelby	83	0	83
	Spencer	12	0	12
	Total	99	0	99
NKCAC	Campbell	3	0	3
	Carroll	20	0	20
	Gallatin	8	0	8
	Grant	1	0	1
	Owen	11	0	11
	Pendleton	5	0	5
	Total	48	0	48
Pennyrile	Caldwell	7	0	7
	Christian	5	0	5
	Crittenden	14	0	14
	Hopkins	68	0	68
	Livingston	3	0	3
	Lyon	15	0	15
	Muhlenberg	76	0	76
	Total	188	0	188
Tri County	Henry	24	0	24
	Oldham	41	0	41
	Trimble	8	0	8
	Total	73	0	73
West Kentucky	Ballard	12	0	12
Allied Services, Inc.	Carlisle	1	0	1
	Fulton	1	0	1
	Hickman	5	0	5
	McCracken	5	0	5
	Total	24	0	24

|--|

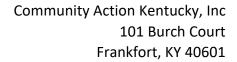
Agency	Benefit Type	County	Available	On Waitlist (Oct.)	Approved (Oct.)	Withdrawn (Oct.)	Rejected (Oct.)	Removed (Oct.)
Audubon Area	All-Electric	Daviess	1		(OCL.)	(Oct.)	(Oct.)	(OCt.)
Community	7 III LICCUIC	Henderson	16			+		
Services		McLean	13					
Scrvices		Ohio	27			+		
		Union	30			+		
		Webster	14			+		
		Total	101			+		
Bell-Whitley	All-Electric	Bell	74	0	0	0	0	0
Den Windey	All Licetife	Whitley	20	0	23	0	0	0
		Total	94	0	23	0	0	0
Blue Grass	All-Electric	Anderson	41	0	14	0	0	0
Community	All Liectife	Boyle	65	0	17	0	0	0
Action Partnership		Franklin	18	0	1	0	0	0
Action raithership		Garrard	23	0	3	0	0	0
		Jessamine	30		3	0		
		Lincoln	22	0	9	0	0	0
		Mercer	46	0	14	0	0	0
		Scott	135	0	30	0	0	0
		Woodford	74	0	50	0	0	0
		Total	454	0	138	0	0	0
Central Kentucky	All-Electric	Grayson	19	0	3	0	0	0
Community	All Licetife	Hardin	123	0	26	0	0	0
Action Council, Inc.		Larue	18	0	16	0	0	0
retion council, me.		Marion	24	0	8	0	0	0
		Nelson	20	0	19	0	0	0
		Washington	11	0	9	0	0	0
		Total	215	0	81	0	0	0
Community	All-Electric	Bourbon	31	0	14	0	0	0
Action Council for		Fayette	922	0	115	0	0	0
Lexington-Fayette,		Harrison	22	0	10	0	0	0
Bourbon, Harrison		Nicholas	10	0	5	0	0	0
and Nicholas		Total	985	0	144	0	0	0
Counties, Inc								
Community	All-Electric	Barren	7					
Action of		Edmonson	1					

Southern Kentucky		Hart	20	0	1	0	0	0
-		Total	28	0	1	0	0	0
Daniel Boone	All-Electric	Clay	10					
Community		Laurel	63	0	166	0	0	0
Action Agency		Rockcastle	16	0	0	0	0	0
		Total	89	0	166	0	0	0
Foothills	All-Electric	Clark	84	0	38	0	0	0
		Estill	17	0	67	0	0	0
		Madison	148	0	5	0	0	0
		Total	249	0	110	0	0	0
Gateway	All-Electric	Bath	14	0	0	0	0	0
Community Action		Montgomery	52	0	7	0	0	0
		Rowan	29	0	0	0	0	0
		Total	95	0	7	0	0	0
Harlan Co. CAA	All-Electric	Harlan	73	0	53	0	0	0
		Total	73	0	53	0	0	0
KCEOC	All-Electric	Knox	18	0	14	0	0	0
		Total	18	0	14	0	0	0
Lake Cumberland	All-Electric	Adair	14	0	19	0	0	0
		Casey	9	0	24	0	0	0
		Green	7	0	15	0	0	0
		McCreary	9	0	15	0	0	0
		Pulaski	57	0	99	0	0	0
		Russell	15	0	23	0	0	0
		Taylor	24	0	55	0	0	0
		Total	135	0	250	0	0	0
Licking Valley	All-Electric	Bracken	15	0	34	0	0	0
		Fleming	11	0	0	0	0	0
		Mason	38	0	6	0	0	0
		Robertson	2					
		Total	66	0	40	0	0	0
Middle KY	All-Electric	Lee	4	0	23	0	0	0
		Total	4	0	23	0	0	0
Multi-Purpose CAA	All-Electric	Bullitt	4	0	3	0	0	0
		Shelby	83	0	17	0	0	0
		Spencer	12	0	9	0	0	0
		Total	99	0	29	0	0	0
NKCAC	All-Electric	Campbell	3					

		Carroll	20	0	11	0	0	0
		Gallatin	8					
		Grant	1	0	1	0	0	0
		Owen	11	0	14	0	0	0
		Pendleton	5					
		Total	48	0	26	0	0	0
Pennyrile	All-Electric	Caldwell	7	0	3	0	0	0
		Christian	5					
		Crittenden	14	0	10	0	0	0
		Hopkins	68	0	37	0	0	0
		Livingston	3	0	8	0	0	0
		Lyon	15	0	5	0	0	0
		Muhlenberg	76	0	26	0	0	0
		Total	188	0	89	0	0	0
Tri County	All-Electric	Henry	24	0	24	0	0	0
		Oldham	41	0	44	0	0	0
		Trimble	8	0	10	0	0	0
		Total	73	0	78	0	0	0
West Kentucky	All-Electric	Ballard	12	0	22	0	0	0
Allied Services, Inc.		Carlisle	1					
		Fulton	1					
		Hickman	5	0	81	0	0	0
		McCracken	5	0	1	0	0	0
		Total	24	0	104	0	0	0
Grand Total			3038	0	1376	0	0	0

A	Benefit	Country	Enrolled	On Waitlist	Approved	Withdrawn	Rejected	Removed
Agency	Type	County	(Oct.)	(Oct.)	(Oct.)	(Oct.)	(Oct.)	(Oct.)
Central Kentucky	All-Electric	Meade	0	0	1	0	0	0
Community		Total	0	0	1	0	0	0
Action Council, Inc.								
Grand Total			0	0	1	0	0	0

Denial Reason	# Apps (Oct.)
Exceeds Maximum Number of Applications	19





Attn: Timothy A. Melton

Amount Due	\$16,607.52
Invoice #	112021-01
Invoice Date	12/10/21
Invoice Period	November 2021

Description	Budget	Current	YTD	Remaining
CAK Admin				
Staffing	\$23,700.71	\$2,019.29	\$4,251.01	\$19,449.70
Legal	\$3,742.22	\$0.00	\$0.00	\$3,742.22
IT R&M	\$30,187.23	\$792.82	\$913.37	\$29,273.86
Other Expenses	\$4,740.14	\$300.03	\$736.85	\$4,003.29
Total	\$62,370.30	\$3,112.14	\$5,901.23	\$56,469.07
CAA Admin	\$69,580.70	\$13,495.38	\$13,821.69	\$55,759.01
Slot Maintenance Fees @ \$25/slot	\$75,950.00	\$0.00	\$0.00	\$75,950.00
Slots Filled	3,038	-	-	3,038
Total	\$207,901.00	\$16,607.52	\$19,722.92	\$188,178.08

Utility Assistance Report - Slots KU HEA FFY 22 (10/1/2021-9/30/2022) November Only 2021





Summary
Program Participants
Program Applicants
Denied Applicants

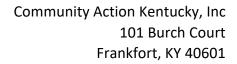
1	# Apps (Nov.)
0)
F	3,222
- 17	20

		A	II-Electric	
Agency	County	Allocated	Used	Unused
Audubon Area	Daviess	1	(Nov.)	1
Community	Henderson	16	0	16
Services	McLean	13	0	13
	Ohio	27	0	27
	Union	30	0	30
	Webster	14	0	14
Bell-Whitley	Total Bell	101 74	0	101 74
bell-writtley	Whitley	20	0	20
	Total	94	0	94
Blue Grass	Anderson	41	0	41
Community	Boyle	65	0	65
Action Partnership		18	0	18
	Garrard	23	0	23
	Jessamine	30	0	30
	Lincoln	22	0	22
	Mercer Scott	46 135	0	46 135
	Woodford	74	0	74
	Total	454	0	454
Central Kentucky	Grayson	19	0	19
Community	Hardin	123	0	123
Action Council,	Larue	18	0	18
Inc.	Marion	24	0	24
	Nelson	20	0	20
	Washington	11	0	11
	Total	215	0	215
Community	Bourbon	31	0	31
Action Council	Fayette	922	0	922
for Lexington-	Harrison	22	0	22
Fayette, Bourbon,	Nicholas Total	10	0	10 985
Harrison and Nicholas	rotal	J03	ľ	203
Community	Barren	7	0	7
Action of	Edmonson	1	0	1
Southern	Hart	20	0	20
Kentucky	Total	28	0	28
Daniel Boone	Clay	10	0	10
Community Action Agency	Laurel Rockcastle	63 16	0	63 16
Action Agency	Total	89	0	89
Foothills	Clark	84	0	84
	Estill	17	0	17
	Madison	148	0	148
	Total	249	0	249
Gateway	Bath	14	0	14 52
Community Action	Montgomer	52	U	52
Action	Rowan	29	0	29
	Total	95	0	95
Harlan Co. CAA	Harlan Total	73 73	0 0	73 73
KCEOC	Knox	18	0	18
RCLOC	Total	18	0	18
Lake Cumberland	Adair	14	0	14
	Casey	9	0	9
	Green	7	0	7
	McCreary	9	0	9
	Pulaski Russell	57 15	0	57 15
	Taylor	24	0	24
	Total	135	0	135
Licking Valley	Bracken	15	0	15
•	Fleming	11	0	11
	Mason	38	0	38
	Robertson	2	0	2
	Total	66	0	66
Middle KY	Lee	4	0	4
Multi-Purpose	Total Bullitt	4	0	4
CAA	Shelby	83	0	83
	Spencer	12	0	12
	Total	99	0	99
NKCAC	Campbell	3	0	3
	Carroll	20	0	20
	Gallatin	8	0	8
	Grant	1	0	1
	Owen		v	5
	Owen Pendleton	5	0	
	Owen Pendleton Total		0 0	48
Pennyrile	Pendleton Total Caldwell	5		
Pennyrile	Pendleton Total Caldwell Christian	5 48 7 5	0 0	48 7 5
Pennyrile	Pendleton Total Caldwell Christian Crittenden	5 48 7 5 14	0 0 0	48 7 5
Pennyrile	Pendleton Total Caldwell Christian Crittenden Hopkins	5 48 7 5 14 68	0 0 0 0	7 5 14 68
Pennyrile	Pendleton Total Caldwell Christian Crittenden Hopkins Livingston	5 48 7 5 14 68 3	0 0 0 0 0	48 7 5 14 68 3
Pennyrile	Pendleton Total Caldwell Christian Crittenden Hopkins Livingston Lyon	5 48 7 5 14 68	0 0 0 0	7 5 14 68
Pennyrile	Pendleton Total Caldwell Christian Crittenden Hopkins Livingston Lyon Muhlenberg	5 48 7 5 14 68 3 15 76	0 0 0 0 0 0 0	7 5 14 68 3 15 76
	Pendleton Total Caldwell Christian Crittenden Hopkins Livingston Lyon Muhlenberg Total	5 48 7 5 14 68 3 15 76	0 0 0 0 0 0 0	48 7 5 14 68 3 15 76
	Pendleton Total Caldwell Christian Crittenden Hopkins Livingston Lyon Muhlenberg Total Henry	5 48 7 5 14 68 3 15 76 188 24	0 0 0 0 0 0 0 0	48 7 5 14 68 3 15 76 188 24
	Pendleton Total Caldwell Christian Crittenden Hopkins Livingston Lyon Muhlenberg Total Henry Oldham	5 48 7 5 14 68 3 15 76 188 24 41	0 0 0 0 0 0 0 0 0 0 0 0	48 7 5 14 68 3 15 76 188 24 41
Tri County	Pendleton Total Caldwell Christian Crittenden Hopkins Livingston Lyon Muhlenberg Total Henry	5 48 7 5 14 68 3 15 76 188 24	0 0 0 0 0 0 0 0	48 7 5 14 68 3 15 76 188 24
Tri County West Kentucky	Pendleton Total Caldwell Christian Crittenden Hopkins Livingston Lyon Muhlenberg Total Henry Oldham Trimble Total Ballard	5 48 7 5 5 14 68 3 15 76 188 24 41 8 8 73 12	0 0 0 0 0 0 0 0 0 0 0 0	48 7 5 14 68 3 15 76 188 24 41 8 73 12
Tri County West Kentucky Allied Services,	Pendleton Total Caldwell Caldwell Christian Crittenden Hopkins Livingston Lyon Muhlenberg Total Henry Oldham Trimble Total Ballard Carlisle	5 48 7 7 5 14 68 3 15 76 188 24 41 8 7 7 3 12 1	0 0 0 0 0 0 0 0 0 0 0 0 0 0 0 0 0 0 0	48 7 5 14 68 3 15 76 188 24 41 8 73 12
Tri County West Kentucky	Pendleton Total Caldwell Christian Crittenden Hopkins Livingston Lyon Muhlenberg Total Henry Oldham Total Ballard Carlisle Fulton	5 48 7 7 5 14 68 68 68 68 68 68 68 68 68 68 68 68 68	0 0 0 0 0 0 0 0 0 0 0 0 0 0 0 0 0 0 0	48 7 5 14 68 3 15 76 188 24 41 8 73 12 1
Tri County West Kentucky Allied Services,	Pendleton Total Caldwell Christian Crittenden Hopkins Livingston Lyon Muhlenberg Total Henry Oldham Trimble Total Ballard Carlisle Fulton Hickman	5 48 7 7 5 14 68 3 15 76 188 24 41 8 8 73 12 1 1 5 5	0 0 0 0 0 0 0 0 0 0 0 0 0 0 0 0 0 0 0	48 7 5 14 68 3 15 76 188 24 41 8 73 12 1 1 1
Tri County West Kentucky Allied Services,	Pendleton Total Caldwell Christian Crittenden Hopkins Livingston Lyon Muhlenberg Total Henry Oldham Total Ballard Carlisle Fulton	5 48 7 7 5 14 68 68 68 68 68 68 68 68 68 68 68 68 68	0 0 0 0 0 0 0 0 0 0 0 0 0 0 0 0 0 0 0	48 7 5 14 68 3 15 76 188 24 41 8 73 12 1

Page 1 of 2

Agency	Benefit	County	Available	On Waitlist	Approved	Withdrawn	Rejected	Removed
Audubon Area	All-Electric	Daviess	1	(Nov.)	(Nov.)	(Nov.)	(Nov.)	(Nov.)
Community	All-Electric	Henderson	16	0	33	0	0	0
Services		McLean	13	0	35	0	0	0
		Ohio	27	0	67	0	0	0
		Union	30	0	41	0	0	0
		Webster Total	14 101	0	27 203	0 0	0	0 0
Bell-Whitley	All-Electric	Bell	74	0	107	0	0	0
bell-vvilldey	All-Electric	Whitley	20	0	30	0	0	0
		Total	94	0	137	0	0	0
Blue Grass	All-Electric	Anderson	41	0	30	0	0	0
Community		Boyle	65	0	29	0	0	0
Action Partnership		Franklin	18	0	17	0	0	0
		Garrard	23	0	10	0	0	0
		Jessamine	30	0	11	0	0	0
		Lincoln Mercer	22 46	0	22 21	0	0	0
		Scott	135	0	90	0	0	0
		Woodford	74	0	9	0	0	0
		Total	454	0	239	0	0	0
Central Kentucky	All-Electric	Grayson	19	0	18	0	0	0
Community		Hardin	123	0	40	0	0	0
Action Council,		Larue	18	0	4	0	0	0
Inc.		Marion	24 20	0	11 14	0	0	0
		Nelson Washington		0	1	0	0	0
		wasnington		Ü		o .	o	·
	1	Total	215	0	88	0	0	0
Community	All-Electric	Bourbon	31	0	51	0	0	0
Action Council for		Fayette	922	0	502	0	0	0
Lexington-		Harrison	22	0	29	0	0	0
Fayette, Bourbon,		Nicholas Total	10 985	0	28 610	0 0	0 0	0
Harrison and		, otal	المال	ľ	J	Ī	ľ	ľ
Nicholas Community	All-Electric	Barren	7	0	10	0	0	0
Action of	LICCUIC	Edmonson	1	-		-		-
Southern		Hart	20	0	33	0	0	0
Kentucky	<u> </u>	Total	28	0	43	0	0	0
Daniel Boone	All-Electric	Clay	10	0	19	0	0	0
Community		Laurel	63	0	132	0	0	0
Action Agency		Rockcastle	16	0	21	0	0	0
		Total	89	0	172	0	0	0
Foothills	All-Electric	Clark	84	0	49	0	0	0
		Estill	17 148	0	247	0	0	0
		Madison Total	249	0	297	0	0	0
Gateway	All-Electric	Bath	14	0	87	0	0	0
Community	All Liectric	Montgomer	52	0	70	0	0	0
Action		v						
		Rowan	29	0	56	0	0	0
		Total	95	0	213	0	0	0
Harlan Co. CAA	All-Electric	Harlan	73	0	130	0	0	0
VCEOC	All Flores	Total	73	0	130	0	0	0
KCEOC	All-Electric	Knox Total	18 18	0	19 19	0 0	0	0
Lake Cumberland	All-Electric	Adair	14	0	47	0	0	0
Lake Camberland	All Liectric	Casey	9	0	20	0	0	0
		Green	7	0	29	0	0	0
		McCreary	9	0	4	0	0	0
		Pulaski	57	0	100	0	0	0
		Russell	15	0	117	0	0	0
		Taylor	24	0	68	0	0	0
		Total	135	0	385	0	0	0
Licking Valley	All-Electric	Bracken Fleming	15 11	0	26	0	0	0
		Mason	38	0	3	0	0	0
		Robertson	2	0	2	0	0	0
		Total	66	0	39	0	0	0
Middle KY	All-Electric	Lee	4	0	42	0	0	0
		Total	4	0	42	0	0	0
Multi-Purpose	All-Electric	Bullitt	4	0	2	0	0	0
CAA		Shelby	83	0	42	0	0	0
		Spencer	12	0	11	0	0	0
NKCAC	All-Electric	Total	99 3	0	55	0	0	0
INCAC	All-EleCTRC	Campbell Carroll	20	0	45	0	0	0
		Gallatin	8	0	1	0	0	0
		Grant	1	0	0	0	0	0
		Owen	11	0	1	0	0	0
		Pendleton	5	0	4	0	0	0
		Total	48	0	51	0	0	0
Pennyrile	All-Electric	Caldwell	7	0	3	0	0	0
		Christian Crittenden	5 14	0	2	0	0	0
		Hopkins	68	0	4	0	0	0
		Livingston	3	0	4	0	0	0
		Lyon	15	0	3	0	0	0
		Muhlenberg	76	0	176	0	0	0
	All Flores	Total	188	0	192	0	0	0
Ti Commit	All-Electric	Henry Oldham	24	0	10	0	0	0
Tri County	All Electric		41	0	35 18	0	0	0
Tri County	All Electric		0		[10	-	-	0 0
Tri County	All Electric	Trimble	8 73	-	63	0	10	
		Trimble Total	73	0	63 81	0	0	
West Kentucky	All-Electric	Trimble Total Ballard	-	-	63 81	0	0	0
West Kentucky Allied Services,		Trimble Total Ballard Carlisle	73 12	0				
Tri County West Kentucky Allied Services, Inc.		Trimble Total Ballard	73 12 1	0				
West Kentucky Allied Services,		Trimble Total Ballard Carlisle Fulton	73 12 1	0	61	0 0 0	0	0 0 0
West Kentucky Allied Services,		Trimble Total Ballard Carlisle Fulton Hickman	73 12 1	0	81	0	0	0

Denial Reason	# Apps (Nov.)
Exceeds Maximum Allowable Income	4
Exceeds Maximum Number of Applications	80
Expired Date	11
Other	4





Attn: Timothy A. Melton

Amount Due	\$5,908.69
Invoice #	122021-01
Invoice Date	1/15/22
Invoice Period	December 2021

Description	Budget	Current	YTD	Remaining
CAK Admin				
Staffing	\$23,700.71	\$1,255.31	\$5,506.32	\$18,194.39
Legal	\$3,742.22	\$0.00	\$0.00	\$3,742.22
IT R&M	\$30,187.23	\$1,016.48	\$1,929.85	\$28,257.38
Other Expenses	\$4,740.14	\$73.85	\$810.70	\$3,929.44
Total	\$62,370.30	\$2,345.64	\$8,246.87	\$54,123.43
CAA Admin	\$69,580.70	\$3,563.05	\$17,384.74	\$52,195.96
Slot Maintenance Fees @ \$25/slot	\$75,950.00	\$0.00	\$0.00	\$75,950.00
Slots Filled	3,038	-	-	3,038
Total	\$207,901.00	\$5,908.69	\$25,631.61	\$182,269.39

Utility Assistance Report - Slots KU HEA FFY 22 (10/1/2021-9/30/2022) December 2021 Only

Summary
Program Participants
Program Applicants
Denied Applicants





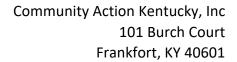
4			-Electric Used	
Agency	County	Allocated	(Dec.)	Unused
Audubon Area Community	Daviess Henderson	16	0	1
Services	McLean	13	0	13
	Ohio	27	0	27
	Union Webster	30 14	0	30 14
	Total	101	0	101
Bell-Whitley	Bell	74	0	74
	Whitley	20	0	20
n. c	Total	94	0	94 41
Blue Grass Community	Anderson Boyle	41 65	0	65
Action Partnership	Franklin	18	0	18
	Garrard	23	0	23
	Jessamine	30 22	0	30 22
	Lincoln Mercer	46	0	46
	Scott	135	0	135
	Woodford	74	0	74
	Total	454	0	454
Central Kentucky Community	Grayson Hardin	19 123	0	19 123
Action Council,	Larue	18	0	18
Inc.	Marion	24	0	24
	Nelson	20	0	20
	Washington	11	0	11
	Total	215	0	215
Community	Bourbon	31	0	31
Action Council for	Fayette	922	0	922
Lexington-	Harrison Nicholas	10	0	22
Fayette, Bourbon, Harrison and	Nicholas Total	10 985	0 0	10 985
Nicholas Counties		503		303
Community	Barren	7	0	7
Action of	Edmonson Hart	20	0	1 20
Southern Kentucky	Total	28	0	28
Daniel Boone	Clay	10	0	10
Community	Laurel	63	0	63
Action Agency	Rockcastle	16	0	16
Foothills	Total Clark	89 84	0	89 84
OOTHIIS	Estill	17	0	17
	Madison	148	0	148
	Total	249	0	249
Gateway Community Action	Bath Montgomer	14 52	0	14 52
Community Action	v	32	U	32
	Rowan	29	0	29
Harlan Co. CAA	Total	95	0	95 73
Harian Co. CAA	Harlan Total	73 73	0	73
KCEOC	Knox	18	0	18
	Total	18	0	18
Lake Cumberland	Adair	14	0	14
	Casey Green	7	0	7
	McCreary	9	0	9
	Pulaski	57	0	57
	Russell	15	0	15
	Taylor	24 135	0	24
Licking Valley	Total Bracken	135 15	0	135 15
LICKING Valley	Fleming	11	0	11
	Mason	38	0	38
	Robertson	2	0	2
	Total	66	0	66
Middle KY	Lee Total	4	0	4
Multi-Purpose	Bullitt	4	0	4
CAA	Shelby	83	0	83
	Spencer	12	0	12
NKCAC	Total Campbell	99 3	0	99 3
INCAC	Campbell	20	0	20
	Gallatin	8	0	8
	Grant	1	0	1
	Owen	11 5	0	11
	Pendleton Total	48	0	5 48
Pennyrile	Caldwell	7	0	7
	Christian	5	0	5
	Crittenden	14	0	14
	Hopkins Livingston	68	0	68 3
	Livingston Lyon	15	0	15
	Muhlenberg	76	0	76
	_			
Tri County	Total Henry	188 24	0	188 24
county	Oldham	41	0	41
	Trimble	8	0	8
	Total	73	0	73
West Kentucky	Ballard	12	0	12
Allied Services, Inc.	Carlisle	1	0	1
	Fulton Hickman	5	0	5
		5	0	5
	McCracken			
Grand Total	McCracken Total	24 3038	0	24 3038

As of 1/5/2022 12:43:09 PM Page 1 of 2

17 of 95

Agency	Benefit Type	County	Available	On Waitlist (Dec.)	Approved (Dec.)	Withdrawn (Dec.)	Rejected (Dec.)	Removed (Dec.)
Audubon Area	All-Electric	Daviess	1					
Community Services		Henderson McLean	16 13	0	7	0	0	0
SCIVICES		Ohio	27	0	1	0	0	0
		Union	30	0	0	0	0	0
		Webster	14	0	7	0	0	0
Bell-Whitley	All-Electric	Total Bell	101 74	0	15 52	0	0	0
ben-windey	All-Electric	Whitley	20	0	12	0	0	0
		Total	94	0	64	0	0	0
Blue Grass	All-Electric	Anderson	41	0	16	0	0	0
Community		Boyle	65 18	0	65	0	0	0
Action Partnership		Franklin Garrard	23	0	6 14	0	0	0
		Jessamine	30	0	13	0	0	0
		Lincoln	22	0	12	0	0	0
		Mercer Scott	46 135 74	0	18 76	0	0	0
		Woodford Total	454	0	8 228	0	0	0
Central Kentucky	All-Electric	Grayson	19	0	1	0	0	0
Community		Hardin	123	0	75	0	0	0
Action Council, Inc.		Larue	18	0	3	0	0	0
		Marion Nelson	24	0	1	0	0	0
		Washington	11	0	0	0	0	0
			245	•	or	•		•
Community	All-Electric	Total Bourbon	215 31	0	85 15	0	0	0
Action Council for	LICCUIC	Fayette	922	0	369	0	0	0
Lexington-Fayette,		Harrison	22	0	17	0	0	0
Bourbon, Harrison		Nicholas	10	0	13	0	0	0
and Nicholas		Total	985	0	414	0	0	0
Counties, Inc Community	All-Electric	Barren	7	0	8	0	0	0
Action of		Edmonson	1		Ĺ			
Southern Kentucky		Hart	20	0	10	0	0	0
Daniel P	All Et	Total	28	0	18	0	0	0
Daniel Boone Community	All-Electric	Clay Laurel	10 63	0	4 45	0	0	0
Action Agency		Rockcastle	16	0	0	0	0	0
		Total	89	0	49	0	0	0
Foothills	All-Electric	Clark	84	0	30	0	0	0
		Estill	17	0	59	0	0	0
		Madison Total	148 249	0	89	0	0	0
Gateway	All-Electric	Bath	14	0	28	0	0	0
Community Action		Montgomery	52	0	3	0	0	0
		Rowan	29	0	15	0	0	0
Harlan Co. CAA	All-Electric	Total Harlan	95	0	46	0	0	0
Harian Co. CAA	All-Electric	Total	73 73	0	13 13	0	0	0
KCEOC	All-Electric	Knox	18	0	2	0	0	0
		Total	18	0	2	0	0	0
Lake Cumberland	All-Electric	Adair	14	0	10	0	0	0
		Casey Green	9 7	0	5 10	0	0	0
		McCreary	9	0	0	0	0	0
		Pulaski	57	0	62	0	0	0
		Russell	15	0	10	0	0	0
		Taylor	24	0	25	0	0	0
Licking Valley	All-Electric	Total Bracken	135 15	0	122 13	0	0	0
Licking Valley	, air-LieCuiC	Bracken Fleming	11	0	21	0	0	0
		Mason	38	0	0	0	0	0
		Robertson	2	0	8	0	0	0
Middle KY	All-Flectric	Total	66	0	42	0	0	0
wiidale KY	All-ElèCTRIC	Total	4	0	4	0	0	0
Multi-Purpose	All-Electric	Bullitt	4	0	0	0	0	0
CAA		Shelby	83	0	17	0	0	0
		Spencer	12	0	1	0	0	0
NKCAC	All_Floct-:-	Total	99 3	0	18	0	0	0
VICAL	All-Electric	Campbell Carroll	20	0	18	0	0	0
		Gallatin	8	0	0	0	0	0
		Grant	1	0	0	0	0	0
		Owen	11	0	1	0	0	0
		Pendleton Total	5 48	0	2 21	0	0 0	0
Pennyrile	All-Electric	Caldwell	7	0	2	0	0	0
		Christian	5	0	10	0	0	0
		Crittenden	14	0	5	0	0	0
		Hopkins	68	0	43	0	0	0
		Livingston Lyon	3 15	0	4 15	0	0	0
		Muhlenberg	76	0	70	0	0	0
	1							
		Total	188	0	149 7	0	0	0
Fri Count:	All Ele-t-:			U	′	0	0	0
Tri County	All-Electric	Henry	24 41	0	3			
Fri County	All-Electric		24 41 8	0	3	0	0	0
Tri County	All-Electric	Henry Oldham	41	-	-			0
West Kentucky	All-Electric	Henry Oldham Trimble Total Ballard	41 8	0	3	0	0	
West Kentucky		Henry Oldham Trimble Total Ballard Carlisle	41 8 73 12	0	3	0 0	0 0	0
Tri County West Kentucky Allied Services, Inc.		Henry Oldham Trimble Total Ballard Carlisle Fulton	41 8 73 12	0 0 0	3 13 5	0 0 0	0 0 0	0
West Kentucky		Henry Oldham Trimble Total Ballard Carlisle Fulton Hickman	41 8 73 12	0 0 0	3	0 0 0	0 0 0	0
West Kentucky		Henry Oldham Trimble Total Ballard Carlisle Fulton	41 8 73 12	0 0 0	3 13 5	0 0 0	0 0 0	0

Denial Reason	# Apps (Dec.)
Exceeds Maximum Allowable Income	5
Exceeds Maximum Number of Applications	31
Expired Date	12
Incompatible benefit type	1
Other	0





Attn: Timothy A. Melton

Amount Due	\$82,316.44
Invoice #	012022-01
Invoice Date	2/15/22
Invoice Period	January 2022

Description	Budget	Current	YTD	Remaining
CAK Admin				
Staffing	\$23,700.71	\$763.69	\$6,270.01	\$17,430.70
Legal	\$3,742.22	\$0.00	\$0.00	\$3,742.22
IT R&M	\$34,174.23	\$495.22	\$2,425.07	\$31,749.16
Other Expenses	\$4,740.14	\$109.07	\$919.77	\$3,820.37
Total	\$66,357.30	\$1,367.98	\$9,614.85	\$56,742.45
CAA Admin	\$74,058.70	\$173.46	\$17,558.20	\$56,500.50
Slot Maintenance Fees @ \$25/slot	\$80,775.00	\$80,775.00	\$80,775.00	\$0.00
Slots Filled	3,231	3,231	3,231	-
Total	\$221,191.00	\$82,316.44	\$107,948.05	\$113,242.95

Utility Assistance Report - Slots KU HEA FFY 22 (10/1/2021-9/30/2022) January 2022 Only



Apps (Jan.)





		All	-Electric	
Agency	County	Allocated	Used	Unused
Audubon Area	Henderson	18	(Jan.) 18	0
Community	McLean	14	14	0
Services	Ohio	29	29	0
	Union	31	31	0
	Webster	15	15	0
Bell-Whitley	Total Bell	1 07	1 07	0
bell-vvilidey	Whitley	21	21	0
	Total	99	99	0
Blue Grass	Anderson	43	43	0
Community	Boyle	79	79	0
Action Partnership	Franklin Garrard	20 25	20 25	0
	Jessamine	24	25	0
	Lincoln	24	24	0
	Mercer	49	49	0
	Scott	153	153	0
	Woodford	67	67	0
Central Kentucky	Total	484 19	484 19	0
Community	Grayson Hardin	132	132	0
Action Council, Inc.		19	19	0
	Marion	23	23	0
	Nelson	25	25	0
	Washington	10	10	0
	Total	228	228	0
Community	Bourbon	33	33	0
Action Council for	Fayette	982	982	0
Lexington-Fayette,	Harrison	23	23	0
Bourbon, Harrison	Nicholas	11	11	0
and Nicholas Counties, Inc	Total	1049	1049	0
Counties, Inc Community	Barren	8	8	0
Action of	Hart	22	22	0
Southern Kentucky	Total	30	30	0
Daniel Boone	Clay	10	10	0
Community	Laurel	67	67	0
Action Agency	Rockcastle	18	18	0
	Total	95	95	0
Foothills	Clark	89	89	0
	Estill Madison	18 157	18 157	0
	Total	264	264	0
Gateway	Bath	15	15	0
Community Action	Montgomer	55	55	0
-	v Rowan	31	31	0
	Total	101	101	0
Harlan Co. CAA	Harlan	77	77	0
	Total	77	77	0
KCEOC	Knox	20	20	0
	Total	20	20	0
Lake Cumberland	Adair	15	15	0
	Casey	10 8	10 8	0
	Green McCreary	10	10	0
	Pulaski	61	61	0
	Russell	16	16	0
	Taylor	26	26	0
	Total	146	146	0
Licking Valley	Bracken	32	32	0
	Fleming	27 9	27 9	0
	Mason Robertson	2	2	0
	Total	70	70	0
Middle KY	Lee	4	4	0
	Total	4	4	0
Multi-Purpose	Bullitt	4	4	0
CAA	Shelby	87	87	0
	Spencer Total	14 105	14 105	0
NKCAC	Carroll	37	1 05 37	0
	Gallatin	1	1	0
	Grant	1	1	0
	Owen	8	8	0
	Pendleton	5	5	0
Pannyrila	Total	52	52	0
Pennyrile	Caldwell Christian	5	5	0
	Crittenden	15	15	0
	Hopkins	72	72	0
	Livingston	3	3	0
	Lyon	15	15	0
	Muhlenberg	81	81	0
	Total	198	198	0
Tri County	Henry	25	25	0
,	Oldham	43	43	0
	Trimble	8	8	0
	Total	76	76	0
West Kentucky	Ballard	13	13	0
Allied Services, Inc.	Hickman	7 6	7	0
	McCracken Total	26	26	0

20 of 95


Agency	Benefit Type	County	Available	On Waitlist (Jan.)	Approved (Jan.)	Withdrawn (Jan.)	-	Removed (Jan.)
Audubon Area	All-Electric	Henderson	0	3	0	0	(Jan.) 0	0
Community		McLean	0	10	0	0	1	0
Services		Ohio	0	4	0	0	2	0
		Union Webster	0	10	0	0	2	0
		Total	0	28	0	0	7	0
Bell-Whitley	All-Electric	Bell	0	5	1	0	2	0
		Whitley Total	0	5	0	0	3	0
Blue Grass	All-Electric	Anderson	0	0	0	0	2	0
Community		Boyle	0	5	0	0	4	0
Action Partnership		Franklin	0	0	0	0	1	0
		Garrard	0	0	0	0	0	0
		Jessamine Lincoln	0	2	0	0	2	0
		Mercer	0	0	0	0	1	0
		Scott	0	1	0	0	5	0
		Woodford	0	0	0	0	2	0
Central Kentucky	All-Electric	Total Grayson	0	0	0	0	17	0
Community	All-Electric	Hardin	0	2	0	0	7	0
Action Council,		Larue	0	0	0	0	0	0
Inc.		Marion	0	1	0	0	1	0
		Nelson	0	0	0	0	0	0
	1	Washington		~				
		Total	0	3	0	0	12	0
Community	All-Electric	Bourbon	0	0	0	0	0 48	0
Action Council for	1	Fayette Harrison	0	11	0	0	3	0
Lexington- Fayette, Bourbon,		Nicholas	0	2	0	0	0	0
Harrison and	1	Total	0	15	8	0	51	0
	All Florid			_			0	
Community Action of	All-Electric	Barren Hart	0	0	0	0	1	0
Action of Southern Kentucky		Total	0	1	1	0	1	0
Daniel Boone	All-Electric	Clay	0	0	0	0	0	0
Community	All-Electric	Laurel	0	0	0	0	8	0
Action Agency		Rockcastle	0	0	0	0	1	0
		Total	0	0	0	0	9	0
Foothills	All-Electric	Clark	0	41	0	0	2	0
		Estill Madison	0	7	0	0	12	0
		Total	0	52	0	0	15	0
Gateway	All-Electric	Bath	0	0	0	0	4	0
Community Action		Montgomer	0	0	0	0	1	0
		Rowan	0	0	0	0	1	0
		Total	0	0	0	0	6	o .
Harlan Co. CAA	All-Electric	Harlan	0	0	0	0	3	0
		Total	0	0	0	0	3	0
KCEOC	All-Electric	Knox Total	0	0	0	0	1	0
Lake Cumberland	All-Electric	Adair	0	0	0	0	0	0
		Casey	0	1	0	0	0	0
		Green	0	0	0	0	0	0
		McCreary Pulaski	0	0	0	0	1	0
		Russell	0	0	0	0	1	0
		Taylor	0	0	0	0	1	0
		Total	0	2	0	0	6	0
Licking Valley	All-Electric	Bracken	0	0	0	0	1	0
	1	Fleming Mason	0	0	0	0	0	0
	1	Robertson	0	0	0	0	0	0
		Total	0	0	0	0	5	0
Middle KY	All-Electric	Lee Total	0	0	0	0	0	0
Multi-Purpose	All-Electric	Bullitt	0	0	0	0	1	0
CAA		Shelby	0	2	0	0	3	0
	1	Spencer	0	0	0	0	0	0
		Total	0	2	0	0	4	0
NKCAC	All-Electric	Carroll	0	0	0	0	0	0
	1	Gallatin Grant	0	0	0	0	0	0
	1	Owen	0	0	0	0	0	0
	1	Pendleton	0	0	0	0	1	0
Danas vila	All Flores	Total	0	9	0	0	2	0
Pennyrile	All-Electric	Caldwell Christian	0	0	0	0	0	0
	1	Crittenden	0	0	0	0	3	0
	1	Hopkins	0	0	0	0	9	0
	1	Livingston	0	0	0	0	0	0
	1	Lyon Muhlenberg	0	3	0	0	13	0
	1							
		Total	0	3	0	0	26	0
Tri County	All-Electric	Henry Oldham	0	1	0	0	8	0
	1	Trimble	0	0	0	0	2	0
	<u> </u>	Total	0	1	0	0	12	0
West Kentucky	All-Electric	Ballard	0	0	0	0	6	0
Allied Services, Inc.	1	Hickman	0	1	0	0	2	0
	1	McCracken Total	0	0	0	0	0 8	0 0
Grand Total		. Otal	0	130	11	0	188	0
			•					

Agency	Benefit Type	County	Enrolled (Jan.)	On Waitlist (Jan.)	Approved (Jan.)	Withdrawn (Jan.)	Rejected (Jan.)	Removed (Jan.)
Central Kentucky	All-Electric	Meade	0	0	0	0	0	0
Community Action Council,		Total	0	0	0	0	0	0
NKCAC	All-Electric	Kenton	0	0	1	0	0	0
		Total	0	0	1	0	0	0
Grand Total			0	0	1	0	0	0

Denial Reason	# Apps (Jan.)
Exceeds Maximum Allowable Income	1
Exceeds Maximum Number of Applications	18
Expired Date	5
System Message: The request was rejected by the vendor because of the following reason: Error: Account class in CCS not RESIDENTIAL	6
System Message: The request was rejected by the vendor because of the following reason: Error: Account has no ACTIVE electric contracts	5
System Message: The request was rejected by the vendor because of the following reason: Error: Account is a FINAL ACCOUNT.	116
System Message: The request was rejected by the vendor because of the following reason: Error: Electric service is	39
System Message: The request was rejected by the vendor because of the following reason: Input Error: Account	22

21 of 95

Page 2 of 2





Attn: Timothy A. Melton

Amount Due	\$9,807.70
Invoice #	KU-022022-01
Invoice Date	3/15/22
Invoice Period	February 2022

Description	Budget	Current	YTD	Remaining
CAK Admin				
Staffing	\$23,700.71	\$793.01	\$7,063.02	\$16,637.69
Legal	\$3,742.22	\$0.00	\$0.00	\$3,742.22
IT R&M	\$34,174.23	\$2,447.73	\$4,872.80	\$29,301.43
Other Expenses	\$4,740.14	\$138.30	\$1,058.07	\$3,682.07
Total	\$66,357.30	\$3,379.04	\$12,993.89	\$53,363.41
CAA Admin	\$74,058.70	\$6,428.66	\$23,986.86	\$50,071.84
Slot Maintenance Fees @ \$25/slot	\$80,775.00	\$0.00	\$80,775.00	\$0.00
Slots Filled	3,231	-	3,231	-
Total	\$221,191.00	\$9,807.70	\$117,755.75	\$103,435.25

Utility Assistance Report - Slots KU HEA FFY 22 (10/1/2021-9/30/2022) February 2022 Only





ebruary 2022 C <u>Summary</u> Program Partici Program Applica Denied Applican	pants ants	# Apps (I 153 398 20	Feb.)
_	T	Allocated	II-Electr Used
Agency	County	Allocated	(Feb.)
Audubon Area	Henderson	18	0
Community	McLean	14	0
Services	Ohio	29	1
	Union	31	0
	Webster	15	2

Agency	County	Allocated	I-Electric Used	Unused
Audubon Area	Henderson	18	(Feb.)	0
Community	McLean	14	0	0
Services	Ohio	29	1	1
	Union	31	0	0
	Webster Total	15 107	2 3	0 1
Bell-Whitley	Bell	78	2	0
	Whitley	21	0	0
n. c	Total	99	2	0
Blue Grass Community	Anderson Boyle	43 79	0	1
Action Partnership	Franklin	20	2	0
	Garrard	25	0	1
	Jessamine	24	0	0
	Lincoln	24	0	0
	Mercer Scott	50 153	3	2
	Woodford	66	0	0
	Total	484	6	5
Central Kentucky	Grayson	19	0	0
Community Action Council, Inc.	Hardin	132	3	1
Action Council, Inc.	Larue Marion	19 23	0	0
	Nelson	25	0	0
	Washington	10	0	0
		220	-	 -
Community	Total Bourbon	228 33	2	0
Action Council for	Fayette	982	25	5
Lexington-Fayette,	Harrison	23	0	0
Bourbon, Harrison	Nicholas	11	0	0
and Nicholas	Total	1049	27	5
Counties, Inc Community	Barren	8	0	0
Community Action of	Hart	22	0	0
Southern Kentucky	Total	30	0	0
Daniel Boone	Clay	10	0	0
Community	Laurel	67	2	2
Action Agency	Rockcastle	18	0	0
	Total	95	2	2
Foothills	Clark Estill	89 18	0	0
	Madison	157	4	1
	Total	264	4	3
Gateway	Bath	15	1	0
Community Action	Montgomer	55	1	0
	Rowan	31	1	0
	Total	101	3	0
Harlan Co. CAA	Harlan	77	4	0
KCEOC	Total Knox	77 20	0	0
KCEOC	Total	20	0	0
Lake Cumberland	Adair	15	1	0
	Casey	10	1	0
	Green	8	0	0
	McCreary	10	3	0
	Pulaski Russell	61 16	0	0
	Taylor	26	2	1
	Total	146	7	2
Licking Valley	Bracken	22		-
		32	0	0
	Fleming	27	0	0
	Fleming Mason	27 9	0	0 0 0
	Fleming Mason Robertson	27 9 2	0 0 0	0 0 0 0
Middle KY	Fleming Mason	27 9	0	0 0 0
Middle KY	Fleming Mason Robertson Total	27 9 2 70	0 0 0 0	0 0 0 0 0
Multi-Purpose	Fleming Mason Robertson Total Lee Total Bullitt	27 9 2 70 4 4	0 0 0 0 0 0	0 0 0 0 0 0 0
Multi-Purpose	Fleming Mason Robertson Total Lee Total Bullitt Shelby	27 9 2 70 4 4 4 87	0 0 0 0 0 0 0	0 0 0 0 0 0 0
Multi-Purpose	Fleming Mason Robertson Total Lee Total Bullitt Shelby Spencer	27 9 2 70 4 4 4 4 87	0 0 0 0 0 0 0 0	0 0 0 0 0 0 0 0
Multi-Purpose CAA	Fleming Mason Robertson Total Lee Total Bullitt Shelby Spencer Total	27 9 2 70 4 4 4 87 14	0 0 0 0 0 0 0 0	0 0 0 0 0 0 0 0 0
Multi-Purpose CAA	Fleming Mason Robertson Total Lee Total Bullitt Shelby Spencer	27 9 2 70 4 4 4 4 87	0 0 0 0 0 0 0 0	0 0 0 0 0 0 0 0
Multi-Purpose CAA	Fleming Mason Robertson Total Lee Total Bullitt Shelby Spencer Total Carroll	27 9 2 70 4 4 4 4 87 114 105 37	0 0 0 0 0 0 0 0 1 1 0 0 1 3 0 0 0 0 0	0 0 0 0 0 0 0 0 0 0 0 0
Multi-Purpose CAA	Fleming Mason Robertson Total Lee Total Bullitt Shelby Spencer Total Carroll Gallatin Grant Owen	27 9 2 70 4 4 4 87 14 105 37 1 1	0 0 0 0 0 0 0 0 0 1 1 0 0 0 0 1 1 1 1 1	0 0 0 0 0 0 0 0 0 0 0 0 0 0
Multi-Purpose CAA	Fleming Mason Robertson Total Lee Total Bullitt Shelby Spencer Total Carroll Gallatin Grant Owen Pendleton	27 9 2 70 4 4 4 87 14 105 37 1	0 0 0 0 0 0 0 0 0 1 1 0 0 0 0 1 1 0 0 0 1 1 0 0 0 0 1 1 0 0 0 0 1 1 0	0 0 0 0 0 0 0 0 0 0 0 0 0 0 0 0 0 0 0
Multi-Purpose CAA NKCAC	Fleming Mason Robertson Total Lee Total Bullitt Shelby Spencer Total Carroll Gallatin Grant Owen Pendleton Total	27 9 2 70 4 4 4 4 105 37 1 1 1 8 5 5	0 0 0 0 0 0 0 0 1 1 0 1 3 0 0 0	0 0 0 0 0 0 0 0 0 0 0 0 0 0 0 0 0 0 0
Multi-Purpose CAA NKCAC	Fleming Mason Robertson Total Lee Total Bullitt Shelby Spencer Total Carroll Gallatin Grant Owen Pendleton Total Caldwell	27 9 2 70 4 4 4 87 14 105 37 1	0 0 0 0 0 0 0 0 0 1 1 0 0 0 0 1 1 0 0 0 1 1 0 0 0 0 1 1 0 0 0 0 1 1 0	0 0 0 0 0 0 0 0 0 0 0 0 0 0 0 0 0 0 0
Multi-Purpose CAA NKCAC	Fleming Mason Robertson Total Lee Total Bullitt Shelby Spencer Total Carroll Gallatin Grant Owen Pendleton Total	27 9 2 70 4 4 87 14 105 37 1 1 8 5 52 7 5 15	0 0 0 0 0 0 0 1 1 0 0 0 1 1 0 0 4 0 0	0 0 0 0 0 0 0 0 0 0 0 0 0 0 0 0 0 0 0
Multi-Purpose CAA NKCAC	Fleming Mason Robertson Total Lee Total Bullitt Shelby Spencer Total Carroll Gallatin Grant Owen Pendleton Total Caldwell Christian Crittenden Hopkins	27 9 2 70 4 4 4 105 37 1 1 8 5 5 7 7 5 1 15 72	0 0 0 0 0 0 1 1 0 0 1 1 0 0 0 0 0 0 0 1 1 0 0 0 0 1 1 0 0 0 0 0 0 1 1 0 0 0 0 0 0 1 1 0	0 0 0 0 0 0 0 0 0 0 0 0 0 0 0 0 0 0 0
Multi-Purpose CAA NKCAC	Fleming Mason Robertson Total Lee Total Bullitt Shelby Spencer Total Carroll Gallatin Grant Owen Pendleton Total Caldwell Caldwell Caldwell Caldwell Caldwell Christian Crittenden Hopkins Livingston	27 9 2 70 4 4 4 105 37 1 1 8 5 5 7 5 15 7 5	0 0 0 0 0 0 0 1 1 0 0 0 0 0 0 0 0 0 0 0	0 0 0 0 0 0 0 0 0 0 0 0 0 0 0 0 0 0 0
Multi-Purpose CAA NKCAC	Fleming Mason Robertson Total Lee Total Bullitt Shelby Spencer Total Carroll Garant Owen Pendleton Total Caldwell Christian Livingston Livingston Lyon	27 9 2 70 4 4 4 105 37 11 1 8 5 52 7 5 15 72 3 15	0 0 0 0 0 0 0 1 1 0 0 0 0 0 0 0 0 0 0 0	0 0 0 0 0 0 0 0 0 0 0 0 0 0 0 0 0 0 0
Multi-Purpose CAA NKCAC	Fleming Mason Robertson Total Lee Total Bullitt Shelby Spencer Total Carroll Gallatin Grant Owen Pendleton Total Caldwell Caldwell Caldwell Caldwell Caldwell Christian Crittenden Hopkins Livingston	27 9 2 70 4 4 4 105 37 1 1 8 5 5 7 5 15 7 5	0 0 0 0 0 0 0 1 1 0 0 0 0 0 0 0 0 0 0 0	0 0 0 0 0 0 0 0 0 0 0 0 0 0 0 0 0 0 0
Multi-Purpose CAA NKCAC	Fleming Mason Robertson Total Lee Total Bullitt Shelby Spencer Total Gallatin Grant Owen Pendleton Total Christian Crittenden Hopkins Livingston Lyon Muhlenberg Total	27 9 2 70 4 4 4 105 37 1 1 8 5 5 7 5 115 72 3 115 81	0 0 0 0 0 0 0 0 0 1 1 0 0 0 1 1 0 0 0 0	0 0 0 0 0 0 0 0 0 0 0 0 0 0 0 0 0 0 0
Multi-Purpose CAA NKCAC	Fleming Mason Robertson Total Lee Total Bullitt Shelby Spencer Total Carroll Garanll Garant Owen Pendleton Total Christian Crittenden Hopkins Livingston Lyon Muhlenberg Total Henry	27 9 2 70 4 4 4 4 105 37 1 1 8 5 52 7 5 15 7 2 3 15 81 198	0 0 0 0 0 0 1 1 0 0 0 0 0 0 1 1 1 1 1 1	0 0 0 0 0 0 0 0 0 0 0 0 0 0 0 0 0 0 0
Multi-Purpose CAA NKCAC	Fleming Mason Robertson Total Lee Total Bullitt Shelby Spencer Total Carroll Gallatin Grant Owen Pendleton Total Caldwell Christian Crittenden Hopkins Livingston Lyon Muhlenberg Total Henry Oldham	27 9 2 70 4 4 4 105 11 18 5 5 7 5 15 7 11 18 198 25 43	0 0 0 0 0 0 0 1 1 1 0 0 0 0 0 1 1 1 1 0 0 0 0 0 1 1 1 1 0	0 0 0 0 0 0 0 0 0 0 0 0 0 0 0 0 0 0 0
Multi-Purpose CAA NKCAC	Fleming Mason Robertson Total Lee Total Bullitt Shelby Spencer Total Gallatin Grant Owen Pendleton Total Caldwell Christian Crittenden Hopkins Livingston Lyon Muhlenberg Total Henry Oldham	27 9 2 70 4 4 4 105 37 1 1 8 5 52 7 5 115 72 3 115 81 198 25 43 8	0 0 0 0 0 0 0 1 1 0 0 0 0 1 1 1 0 0 1 1 1 0 0 1 1 1 0 0 0 0 0 0 1 1 1 0 0 0 0 0 0 1 1 1 0 0 0 0 0 0 0 1 1 1 0	0 0 0 0 0 0 0 0 0 0 0 0 0 0 0 0 0 0 0
Multi-Purpose CAA NKCAC Pennyrile Tri County	Fleming Mason Robertson Total Lee Total Bullitt Shelby Spencer Total Carroll Gallatin Grant Owen Pendleton Total Christian Crittenden Hopkins Livingston Lyon Muhlenberg Henry Oldham Trimble Total	27 9 2 70 4 4 4 4 105 37 1 1 8 5 52 7 5 15 7 5 15 15 7 2 3 15 81 198 25 43 8 76	0 0 0 0 0 0 1 1 3 3 0 0 0 0 0 0 0 0 0 0	0 0 0 0 0 0 0 0 0 0 0 0 0 0 0 0 0 0 0
Multi-Purpose CAA NKCAC	Fleming Mason Robertson Total Lee Total Bullitt Shelby Spencer Total Gallatin Grant Owen Pendleton Total Caldwell Christian Crittenden Hopkins Livingston Lyon Muhlenberg Total Henry Oldham	27 9 2 70 4 4 4 105 37 1 1 8 5 52 7 5 115 72 3 115 81 198 25 43 8	0 0 0 0 0 0 0 1 1 0 0 0 0 1 1 1 0 0 1 1 1 0 0 1 1 1 0 0 0 0 0 0 1 1 1 0 0 0 0 0 0 1 1 1 0 0 0 0 0 0 0 1 1 1 0	0 0 0 0 0 0 0 0 0 0 0 0 0 0 0 0 0 0 0
Multi-Purpose CAA NKCAC Pennyrile Tri County West Kentucky	Fleming Mason Robertson Total Lee Total Bullitt Shelby Spencer Total Carroll Gallatin Grant Owen Pendleton Total Caldwell Laddwell Laddwell Laddwell Lyon Muhlenberg Hopkins Henry Oldham Trimble Total Ballard Hickman McCracken	27 9 2 70 4 4 4 4 105 37 1 1 8 5 5 7 7 5 15 15 7 2 3 15 8 11 198 25 43 8 76 13 7 6	0 0 0 0 0 0 0 0 0 0 0 0 0 0 0 0 0 0 0	0 0 0 0 0 0 0 0 0 0 0 0 0 0 0 0 0 0 0
Multi-Purpose CAA NKCAC Pennyrile Tri County West Kentucky	Fleming Mason Robertson Total Lee Total Bullitt Shelby Spencer Total Gallatin Grant Owen Pendleton Total Carloll Christian Crittenden Hopkins Livingston Lyon Muhlenberg Total Henry Oldham Total Henry Total Henry Henr	27 9 2 70 4 4 4 105 37 1 1 8 5 52 7 5 115 72 3 115 81 198 25 43 8 76 13 7	0 0 0 0 0 0 1 1 0 0 0 0 0 0 0 0 0 0 0 0	0 0 0 0 0 0 0 0 0 0 0 0 0 0 0 0 0 0 0

As of 3/9/2022 10:10:44 AM

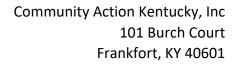
23 of 95

Page 1 of 1

	Benefit				Approved	Withdrawn	Rejected	
Agency	Type	County	Available	On Waitlist (Feb.)	(Feb.)	(Feb.)	(Feb.)	Removed (Feb.)
Audubon Area Community	All-Electric	Henderson Mcl ean	0	0	0	0	0	0
Services		Ohio	1	0	0	0	1	2
		Union	0	0	0	0	0	0
		Webster	0	3	0	0	0	2
Bell-Whitley	All-Electric	Total Bell	0	25 10	0	0	0	2
Dell Williery	rui Liccuic	Whitley	0	1	0	0	0	0
		Total	0	11	0	0	0	2
Blue Grass	All-Electric	Anderson	1	3	0	0	0	1
Community Action Partnership		Boyle Franklin	0	0	0	0	0	2
readil ruttiers.iip		Garrard	1	4	0	0	0	1
		Jessamine	0	3	0	0	0	0
		Lincoln	0	4	0	0	0	0
		Mercer Scott	2	2	3	0	0	5
		Woodford	0	0	0	0	0	1
		Total	5	35	3	0	0	9
Central Kentucky Community	All-Electric	Grayson Hardin	1	1	0	0	0	4
Action Council,		Larue	0	0	0	0	0	0
Inc.		Marion	0	1	0	0	0	0
		Nelson	0	0	0	0	0	0
		Washington	0	0	0	0	0	0
		Total	1	2	0	0	0	4
Community	All-Electric	Bourbon	0	0	0	0	0	2
Action Council for Lexington-		Fayette Harrison	0	95 4	0	0	0	0
Fayette, Bourbon,		Nicholas	0	1	0	0	0	0
Harrison and		Total	5	100	9	0	0	31
Nicholas	All Plant				2			0
Community Action of	All-Electric	Barren Hart	0	2	0	0	0	0
Southern Kentucky		Total	0	2	2	0	0	0
Daniel Boone	All-Electric	Clay	0	0	0	0	0	0
Community		Laurel	2	0	0	0	1	3
Action Agency		Rockcastle	0	0	0	0	0	0
Foothills	All-Electric	Total Clark	2	1	0	0	1	1
Toodinis	All-Electric	Estill	0	1	0	0	0	0
		Madison	1	1	0	0	1	5
_		Total	3	3	0	0	2	6
Gateway Community Action	All-Electric	Bath Montgomer	0	0	0	0	0	1
Community Action		v						
		Rowan Total	0	0	0	0	0	3
Harlan Co. CAA	All-Electric	Harlan	0	2	0	0	0	4
		Total	0	2	0	0	0	4
KCEOC	All-Electric	Knox	0	0	0	0	0	0
Lake Cumberland	All-Electric	Total Adair	0	0	0	0	0	1
Lake cambenana	rui Liccuic	Casey	0	0	0	0	0	1
		Green	0	0	0	0	0	0
		McCreary	0	0	0	0	0	0
		Pulaski Russell	0	0	0	0	0	0
		Taylor	1	0	0	0	0	3
		Total	2	1	0	0	0	8
Licking Valley	All-Electric	Bracken	0	0	0	0	0	0
		Fleming Mason	0	0	0	0	0	0
		Robertson	0	0	0	0	0	0
		Total	0	1	0	0	0	0
Middle KY	All-Electric	Lee Total	0	0	0	0	0	0
Multi-Purpose	All-Electric	Bullitt	0	0	0	0	0	0
CAA		Shelby	0	6	0	0	0	1
		Spencer	0	0	0	0	0	0
NKCAC	All-Electric	Carroll	0	11	1	0	0	1
IVACAC	All-EleCtric	Gallatin	0	0	0	0	0	0
		Grant	0	0	0	0	0	0
		Owen	0	0	0	0	0	1
		Pendleton Total	0	0 11	1	0	0	0 4
Pennyrile	All-Electric	Caldwell	0	0	0	0	0	0
		Christian	0	0	0	0	0	0
		Crittenden	0	2	0	0	0	0
		Hopkins Livingston	0	0	0	0	0	1
		Lyon	0	1	0	0	0	0
		Muhlenberg	0	3	0	0	0	1
		Total	0	6	0	0	0	3
Tri County	All-Electric	Henry	0	2	1	0	0	0
		Oldham	0	1	0	0	0	0
		Trimble	0	0	0	0	0	0
West Kentucky	All-Electric	Total Ballard	0	0	0	0	0	0
Allied Services, Inc.		Hickman	0	0	0	0	0	0
		McCracken	0	0	0	0	0	0
Grand Total		Total	0	0	0	0	4	0
			19	208	16	0	177	84

Agency	Benefit Type	County	Enrolled (Feb.)	On Waitlist (Feb.)	Approved (Feb.)	Withdrawn (Feb.)	Rejected (Feb.)	Removed (Feb.)
Central Kentucky	All-Electric	Meade	0	0	0	0	0	0
Community Action Council,		Total	0	0	0	0	0	0
NKCAC	All-Electric	Campbell	0	0	1	0	0	0
		Kenton	0	0	0	0	0	0
		Total	0	0	1	0	0	0
Grand Total			0	0	1	0	0	0

Denial Reason	# Apps (Feb.)
Exceeds Maximum Allowable Income	1
Exceeds Maximum Number of Applications	7
Expired Date	8
System Message: The request was rejected by the vendor because of the following reason: Error: Account is a FINAL ACCOUNT	2
System Message: The request was rejected by the vendor because of the following reason: Error: Electric service is disconnected.	2





Attn: Timothy A. Melton

Amount Due	\$6,149.77
Invoice #	KU-032022-01
Invoice Date	4/15/22
Invoice Period	March 2022

Description	Budget	Current	YTD	Remaining
CAK Admin				
Staffing	\$23,700.71	\$1,291.84	\$8,354.86	\$15,345.85
Legal	\$3,742.22	\$0.00	\$0.00	\$3,742.22
IT R&M	\$34,174.23	\$471.45	\$5,344.25	\$28,829.98
Other Expenses	\$4,740.14	\$193.62	\$1,251.69	\$3,488.45
Total	\$66,357.30	\$1,956.91	\$14,950.80	\$51,406.50
CAA Admin	\$74,058.70	\$4,192.86	\$28,179.72	\$45,878.98
Slot Maintenance Fees @ \$25/slot	\$80,775.00	\$0.00	\$80,775.00	\$0.00
Slots Filled	3,231	-	3,231	-
Total	\$221,191.00	\$6,149.77	\$123,905.52	\$97,285.48

Utility Assistance Report - Slots

KU HEA

FFY 22 (10/1/2021-9/30/2022)

March 2022 Only



Summary
Program Participants
Program Applicants
Denied Applicants

# Apps (Mar.)	
184	
350	

		All-Electric				
Agency	County	Allocated	Used	Unused		
			(Mar.)			
Audubon Area	Henderson	18	0	0		
Community	McLean	14	1	0		
Services	Ohio	29	3	0		
	Union	31	2	2		
	Webster	15	1	0		
	Total	107	7	2		
Bell-Whitley	Bell	78	0	1		
	Whitley	21	0	0		
	Total	99	0	1		
Blue Grass	Anderson	43	3	0		
Community	Boyle	79	2	3		
Action Partnership	Franklin	20	0	0		
	Garrard	25	2	1		
	Jessamine	24	0	0		
	Lincoln	24	1	0		
	Mercer	50	0	0		
	Scott	153	5	0		
	Woodford	66	0	2		
	Total	484	13	6		
Central Kentucky	Grayson	18	0	0		
Community	Hardin	133	4	0		
Action Council, Inc.		19	0	0		
	Marion	23	0	0		
	Nelson	25	0	0		
	Washington	10	0	0		
	wasiiiigtoii	10	ľ	ľ		
	Total	228	4	0		
Community	Bourbon	33	4	0		
Action Council for	Fayette	982	25	15		
Lexington-Fayette,		23	5	1		
Bourbon, Harrison	Nicholas	11	0	0		
and Nicholas	Total	1049	34	16		
Counties, Inc	l otal	1043	-	1.0		
Community	Barren	8	0	0		
Action of	Hart	22	0	0		
Southern Kentucky	Total	30	0	0		
Daniel Boone	Clay	10	1	0		
Community	Laurel	67	3	1		
Action Agency	Rockcastle	18	0	0		
	Total	95	4	1		
Foothills	Clark	89	3	2		
Foothills				2		
	Estill	18	1	0		
	Estill Madison	18 157	1			
				0		
Gateway	Madison	157	6	0		
_ `	Madison Total Bath	157 264	6 10	0 3 5		
_ '	Madison Total Bath Montgomer	157 264 15 55	6 10 1 0	0 3 5 1		
_ '	Madison Total Bath Montgomer V Rowan	157 264 15 55	6 10 1 0	0 3 5 1 0		
Community Action	Madison Total Bath Montgomer V Rowan Total	157 264 15 55 31 101	6 10 1 0 1 1 2	0 3 5 1 0		
Gateway Community Action Harlan Co. CAA	Madison Total Bath Montgomer V Rowan	157 264 15 55	6 10 1 0	0 3 5 1 0		
Community Action	Madison Total Bath Montgomer V Rowan Total	157 264 15 55 31 101	6 10 1 0 1 2 3 3 3	0 3 5 1 0 0 1 2 2		
Community Action	Madison Total Bath Montgomer V Rowan Total Harlan	157 264 15 55 31 101 77	6 10 1 0 1 2 3	0 3 5 1 0 0 1		
Community Action	Madison Total Bath Montgomer V Rowan Total Harlan Total	157 264 15 55 31 101 77	6 10 1 0 1 2 3 3 3	0 3 5 1 0 0 1 2 2		
Community Action Harlan Co. CAA KCEOC	Madison Total Bath Montgomer V Rowan Total Harlan Total Knox	157 264 15 55 31 101 77 77 20	6 10 1 0 1 2 3 3 3 0 0	0 3 5 1 0 0 1 2 2		
Community Action Harlan Co. CAA KCEOC	Madison Total Bath Montgomer V Rowan Total Harlan Total Knox Total	157 264 15 55 31 101 77 77 20 20	6 10 1 0 1 2 3 3 3 0 0 0	0 3 5 1 0 0 1 2 2 2 0		
Community Action Harlan Co. CAA KCEOC	Madison Total Bath Montgomer Rowan Total Harlan Total Knox Total Adair	157 264 15 55 31 101 77 77 20 20 15	6 10 1 0 1 2 3 3 3 0 0 0 0 0	0 3 5 1 0 0 1 2 2 2 0 0		
Community Action Harlan Co. CAA KCEOC	Madison Total Bath Montgomer V Rowan Total Harlan Total Knox Total Adair Casey	157 264 15 55 31 101 77 77 20 20 15	6 10 1 0 1 2 3 3 3 0 0 0 0 0 0 0 0	0 3 5 1 0 0 1 2 2 2 0 0		
Community Action Harlan Co. CAA KCEOC	Madison Total Bath Montgomer V Rowan Total Harlan Total Knox Total Adair Casey Green	157 264 15 55 31 101 77 77 20 20 15	6 10 1 1 0 1 2 3 3 3 0 0 0 0 1 1	0 3 5 1 0 0 1 2 2 2 0 0 0 2 1		
Community Action	Madison Total Bath Montgomer V Rowan Total Harlan Total Knox Total Adair Casey Green McCreary Pulaski	157 264 15 55 31 101 77 77 20 20 15 10 8	6 10 1 1 0 1 2 3 3 3 0 0 0 0 1 1 0 0 0 1	0 3 5 1 0 0 1 2 2 2 0 0 0 2 1 0		
Community Action Harlan Co. CAA KCEOC	Madison Total Bath Montgomer Y Rowan Total Harlan Total Knox Total Adair Casey Green McCreary Pulaski Russell	157 264 15 55 31 101 77 77 20 20 15 10 8 10 61	6 10 1 0 1 2 3 3 3 0 0 0 0 0 1 1 0 0 3 3 0 0	0 3 5 1 0 0 1 2 2 2 0 0 0 2 1 1 0		
Community Action Harlan Co. CAA KCEOC	Madison Total Bath Montgomer V Rowan Total Harlan Total Knox Total Adair Casey Green McCreary Pulaski Russell Taylor	157 264 15 55 31 101 77 77 20 20 15 10 8 10 61 16 26	6 10 1 0 1 2 3 3 3 0 0 0 0 0 1 1 0 0 3 3 0 0 2 2	0 3 5 1 0 0 1 2 2 2 0 0 0 2 1 1 0 0		
Community Action Harlan Co. CAA KCEOC Lake Cumberland	Madison Total Bath Montgomer V Rowan Total Harlan Total Knox Total Adair Casey Green McCreary Pulaski Russell Taylor Total	157 264 15 55 31 101 77 77 20 20 15 10 8 10 61 16 26 146	6 10 1 0 1 2 3 3 3 0 0 0 0 0 0 1 1 0 0 3 3 0 0 2 2 6 6	0 3 5 1 0 0 1 2 2 2 0 0 0 2 1 1 0 0		
Community Action Harlan Co. CAA KCEOC Lake Cumberland	Madison Total Bath Montgomer V Rowan Total Harlan Total Knox Total Adair Casey Green McCreary Pulaski Russell Taylor Total Bracken	157 264 15 55 31 101 77 77 20 20 15 10 8 10 61 16 26 146 32	6 10 1 0 1 2 3 3 3 0 0 0 0 0 1 1 0 0 3 3 0 0 2 2 6 6 0 0	0 3 5 1 0 0 1 2 2 2 0 0 0 2 1 0 0 2 1 0 0 0 1 0 0 0 0		
Community Action Harlan Co. CAA KCEOC Lake Cumberland	Madison Total Bath Montgomer V Rowan Total Harlan Total Knox Total Adair Casey Green McCreary Pulaski Russell Taylor Total Bracken Fleming	157 264 15 55 31 101 77 77 20 20 15 10 8 10 61 16 26 146 32 27	6 10 1 0 1 2 3 3 3 0 0 0 0 0 1 1 0 0 3 3 0 0 2 2 6 6 0 0 2 2	0 3 5 1 0 0 1 2 2 2 0 0 0 2 1 0 0 2 1 0 0 0 1 0 0 0 0		
Community Action Harlan Co. CAA KCEOC	Madison Total Bath Montgomer V Rowan Total Harlan Total Knox Total Adair Casey Green McCreary Pulaski Russell Taylor Total Bracken	157 264 15 55 31 101 77 77 20 20 15 10 8 10 61 16 26 146 32	6 10 1 0 1 2 3 3 3 0 0 0 0 0 1 1 0 0 3 3 0 0 2 2 6 6 0 0	0 3 5 1 0 0 1 2 2 2 0 0 0 2 1 0 0 2 1 0 0 0 1 0 0 0 0		

26 of 95

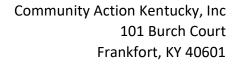
As of 4/14/2022 8:11:33 AM Page 1 of 1

Middle KY	Lee	4	0	0
	Total	4	0	0
Multi-Purpose	Bullitt	4	0	0
CAA	Shelby	87	2	1
	Spencer	14	0	0
	Total	105	2	1
NKCAC	Carroll	37	3	0
	Gallatin	1	0	0
	Grant	1	0	0
	Owen	8	0	0
	Pendleton	5	0	1
	Total	52	3	1
Pennyrile	Caldwell	7	1	0
	Christian	5	0	0
	Crittenden	15	0	0
	Hopkins	72	0	0
	Livingston	3	0	0
	Lyon	15	0	0
	Muhlenberg	81	3	2
	Total	198	4	2
Tri County	Henry	25	0	1
	Oldham	43	0	1
	Trimble	8	0	0
	Total	76	0	2
West Kentucky	Ballard	13	0	0
Allied Services, Inc.	Hickman	7	1	0
	McCracken	6	0	0
	Total	26	1	0
Grand Total		3231	96	46

Grand Total		3231	96	46				
Agency	Benefit Type	County	Available	On Waitlist (Mar.)	Approved (Mar.)	Withdrawn (Mar.)	Rejected (Mar.)	Removed
Audubon Area	All-Electric	Henderson	0	0	0	0	0	0
Community		McLean	0	0	0	0	0	1
Services		Ohio	0	1	0	0	0	2
		Union	2	0	0	0	0	2
		Webster	0	0	0	0	0	1
		Total	2	1	0	0	0	6
Bell-Whitley	All-Electric	Bell	1	4	0	0	0	0
ben windey	/ LICCUIC	Whitley	0	0	0	0	0	0
		Total	1	4	0	0	0	0
Blue Grass	All-Electric	Anderson	0	1	0	0	0	2
Community	All-Liectife	Boyle	3	2	0	0	1	1
Action Partnership		Franklin	0	2	0	0	0	0
Action Partifership		Garrard	1	1	0	0	0	1
		Jessamine	0	4	0	0	0	0
		Lincoln	0	12	0	0	0	1
		Mercer	0	4	0	0	0	0
				1			1	_
		Scott	0		0	0	0	3
		Woodford	2	3	0	0	0	<u> </u>
		Total	6	30	0	0	1	9
Central Kentucky	All-Electric	Grayson	0	0	0	0	0	1
Community		Hardin	0	0	0	0	0	2
Action Council, Inc.		Larue	0	4	0	0	0	0
		Marion	0	1	0	0	0	0
		Nelson	0	0	0	0	0	0
		Washington	0	0	0	0	0	0
		Total	0	5	0	0	0	3
Community	All-Electric	Bourbon	0	0	0	0	0	4
Action Council for		Fayette	15	60	2	0	0	22
Lexington-Fayette,		Harrison	1	2	0	0	0	5
Bourbon, Harrison		Nicholas	0	0	0	0	0	0
and Nicholas Counties, Inc		Total	16	62	2	0	0	31
Community	All-Electric	Barren	0	4	0	0	0	0
Action of		Hart	0	0	0	0	0	0
Southern Kentucky		Total	0	4	0	0	0	0
Daniel Boone	All-Electric	Clay	0	0	0	0	0	1
Community		Laurel	1	0	0	0	1	2
Action Agency		Rockcastle	0	0	0	0	0	0
		Total	1	0	0	0	1	3
Foothills	All-Electric	Clark	2	0	0	0	0	2
		Estill	0	0	0	0	0	1
		Madison	3	1	0	0	0	6
		Total	5	1	0	0	0	9
Gateway	All-Electric	Bath	1	0	0	0	0	1
Community Action	2.00010	Montgomery		0	0	0	0	0
		Rowan	0	0	0	0	0	1
				1.		1		<u> </u>

Harlan Co. CAA	All-Electric	Harlan	2	4	0	0	0	3
		Total	2	4	0	0	0	3
KCEOC	All-Electric	Knox	0	0	0	0	0	0
		Total	0	0	0	0	0	0
Lake Cumberland	All-Electric	Adair	2	0	0	0	1	1
Lake Cambenana	/ Licetife	Casey	1	0	0	0	0	0
		Green	0	0	0	0	0	1
		McCreary	0	0	0	0	0	0
		Pulaski	2	2	0	0	0	4
		Russell	0	0	0	0	0	0
		Taylor	1	0	0	0	1	2
		Total	6	2	0	0	2	8
Licking Valley	All-Electric	Bracken	0	0	0	0	0	0
Licking valley	All-Electric	Fleming	0	0	0	0	0	2
		Mason	0	0	0	0	0	0
		Robertson	0	0	0	0	0	1
		Total	0	0	0	0	0	3
Middle KY	All-Electric	Lee	0	0	0	0	0	0
Middle KY	All-Electric	Total	0	0	0	0	0	0
NA III B	AU 51		0	0	0	0	0	0
Multi-Purpose	All-Electric	Bullitt	1	0	0	0	0	2
CAA		Shelby	0	0	0	0	0	0
		Spencer	-	-		-		
		Total	1	0	0	0	0	2
NKCAC	All-Electric	Carroll	0	31	1	0	0	3
		Gallatin	0	0	0	0	0	0
		Grant	0	0	0	0	0	0
		Owen	0	0	0	0	0	0
		Pendleton	1	1	0	0	0	0
		Total	1	32	1	0	0	3
Pennyrile	All-Electric	Caldwell	0	0	0	0	0	1
		Christian	0	0	0	0	0	0
		Crittenden	0	0	0	0	0	0
		Hopkins	0	1	0	0	0	0
		Livingston	0	0	0	0	0	0
		Lyon	0	1	0	0	0	0
		Muhlenberg	2	2	0	0	0	4
		Total	2	4	0	0	0	5
Tri County	All-Electric	Henry	1	0	0	0	0	0
		Oldham	1	1	0	0	0	0
		Trimble	0	0	0	0	0	0
		Total	2	1	0	0	0	0
West Kentucky	All-Electric	Ballard	0	0	0	0	0	0
Allied Services, Inc.		Hickman	0	1	0	0	0	1
		McCracken	0	0	0	0	0	0
		Total	0	1	0	0	0	1
Grand Total		1	46	151	3	0	4	88

Denial Reason	# Apps (Mar.)
Exceeds Maximum Allowable Income	3
Exceeds Maximum Number of Applications	5
System Message: The request was rejected by the vendor because of the following reason: Error: Account is a FINAL ACCOUNT	3
System Message: The request was rejected by the vendor because of the following reason: Input Error: Account number is NOT VALID	1





Attn: Timothy A. Melton

Amount Due	\$1,845.07
Invoice #	KU-042022-01
Invoice Date	5/15/22
Invoice Period	April 2022

Description	Budget	Current	YTD	Remaining
CAK Admin				
Staffing	\$23,700.71	\$610.33	\$8,965.19	\$14,735.52
Legal	\$3,742.22	\$0.00	\$0.00	\$3,742.22
IT R&M	\$34,174.23	\$191.52	\$5,535.77	\$28,638.46
Other Expenses	\$4,740.14	\$415.45	\$1,667.14	\$3,073.00
Total	\$66,357.30	\$1,217.30	\$16,168.10	\$50,189.20
CAA Admin	\$74,058.70	\$627.77	\$28,807.49	\$45,251.21
Slot Maintenance Fees @ \$25/slot	\$80,775.00	\$0.00	\$80,775.00	\$0.00
Slots Filled	3,231	-	3,231	-
Total	\$221,191.00	\$1,845.07	\$125,750.59	\$95,440.41

Utility Assistance Report - Slots

KU HEA

FFY 22 (10/1/2021-9/30/2022)

April 2022 Only

Summary
Program Participants
Program Applicants
Denied Applicants



# Apps	(Apr.)
173	

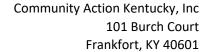
		Al	l-Electric	
	la .		Used	I
Agency	County	Allocated	(Apr.)	Unuse
Audubon Area	Henderson	18	0	1
Community	McLean	14	0	0
Services	Ohio	29	0	0
	Union	31	2	1
	Webster	15	1	0
	Total	107	3	2
Bell-Whitley	Bell	78	1	0
	Whitley	21	0	0
	Total	99	1	0
Blue Grass	Anderson	43	2	0
Community		79	5	0
	Boyle			
Action Partnership		20	0	0
	Garrard	25	1	0
	Jessamine	24	0	0
	Lincoln	24	1	0
	Mercer	50	0	0
	Scott	153	2	0
	Woodford	66	3	0
				+
	Total	484	14	0
Central Kentucky	Grayson	18	0	0
Community	Hardin	133	2	0
Action Council, Inc	Larue	19	0	1
	Marion	23	0	0
	Nelson	25	0	0
			_	
	Washington	10	0	0
	Total	228	2	1
· ·				+
Community	Bourbon	33	0	0
Action Council for	Fayette	982	28	5
Lexington-	Harrison	23	3	0
Fayette, Bourbon,	Nicholas	11	1	0
Harrison and	Total	1049	32	5
Nicholas Counties,				
Community	Barren	8	0	0
Action of	Hart	22	0	0
Southern Kentucky				+
Southern Kentucky	lotai	30	0	0
Daniel Boone	Clay	10	0	0
Community	Laurel	67	2	0
Action Agency	Rockcastle	18	0	0
rection rigericy				+
	Total	95	2	0
Foothills	Clark	89	4	0
	Estill	18	1	0
	Madison	157	6	1
	Total	264	11	1
Gateway	Bath	15	1	0
Community Action	-	55	0	0
Community ACTION	L. violityomer	درا	ľ	ا
	Rowan	31	0	0
			1	0
	Total	101		+
Harlan Co. CAA	Harlan	77	2	0
	Total	77	2	0
KCEOC	Knox	20	0	0
	Total	20	0	0
Lake Cumberland	Adair	15	2	0
Lanc cambenana		10	1	+
	Casey		+	0
	Green	8	0	0
	McCreary	10	0	0
	Pulaski	61	3	0
	Russell	16	0	0
	Taylor	26	1	0
		146	7	0
	Total		+	+
Licking Valley	Bracken	32	0	0
	Fleming	27	0	0

Granu Total	l	3231	J4	1.3
Grand Total	rotar	3231	84	15
	Total	26	0	1
Allied Services, Inc.	McCracken	7 6	0	0
West Kentucky	Ballard	13	0	0
Mari Kara al	Total	76	2	1
	Trimble	8	0	0
	Oldham	43	1	1
Tri County	Henry	25	1	0
	Total	198	4	4
	Muhlenberg	81	4	3
	Lyon	15	0	0
	Livingston	3	0	0
	Hopkins	72	0	1
	Crittenden	15	0	0
	Christian	5	0	0
Pennyrile	Caldwell	7	0	0
	Total	52	2	0
	Pendleton	5	1	0
	Owen	8	0	0
	Grant	1	0	0
	Gallatin	1	0	0
NKCAC	Carroll	37	1	0
	Total	105	1	0
	Spencer	14	0	0
CAA	Shelby	87	1	0
Multi-Purpose	Bullitt	4	0	0
	Total	4	0	0
Middle KY	Lee	4	0	0
	Total	70	0	0
	Robertson	2	0	0

Benefit _	County	Available	On Waitlist			Rejected	Removed
							(Apr.)
All-Electric	-	1 -	-	1		1.5	1
				1	-		0
	-			1			0
				1			3
	-		+				1
			63		0		5
All-Electric	-	-	1		0		1
				1	0		0
	Total			ļ -	0		1
All-Electric	Anderson	0	0	0	0	0	2
	Boyle	0	1	0	0	0	5
	Franklin	0	0	0	0	0	0
	Garrard	0	1	0	0	0	1
	Jessamine	0	0	0	0	0	0
	Lincoln	0	0	0	0	0	1
	Mercer	0	0	0	0	0	0
	Scott	0	0	0	0	0	2
	Woodford	0	0	0	0	0	2
	Total	0	2	0	0	0	12
All-Electric	Gravson	0	0	0	0	0	0
	Hardin	0	0	0	0	0	2
	Larue	1	0	0	0	0	1
		0		0	0		0
	-				0		0
	Washington	0	0	0	0	0	0
	Total	1	0	0	0	0	3
All-Electric	Bourbon	0	0	0	0	0	0
	Fayette	5	2	0	0	0	29
	Harrison	0	0	0	0	0	3
	Nicholas	0	0	0	0	0	1
	Total	5	2	0	0	0	33
All-Electric	Barren	0	1	0	0	0	0
	Hart	0	0	0	0	0	0
	Total	0	1	0	0	0	0
All-Electric	Clay	0	0	0	0	0	0
	Laurel	0	1	0	0	0	2
	Rockcastle	0	0	0	0	0	0
	Total	0	1	0	0	0	2
All-Electric	+	0	1	0	0	0	4
		-	<u> </u>	-	-		1
		<u> </u>		+	-	+	5
	Total	1	3	0	0	0	10
	All-Electric All-Electric All-Electric All-Electric All-Electric All-Electric	Type County All-Electric All-Electric Potal Henderson McLean Ohio Union Webster Total All-Electric All-Electric All-Electric All-Electric Potal Bell Whitley Total All-Electric All-Electric All-Electric Potal Anderson Boyle Franklin Garrard Jessamine Lincoln Mercer Scott Woodford Total All-Electric All-Electric Potal Garyson Hardin Larue Marion Nelson Washington Total All-Electric Harrison Nicholas Total Bourbon Fayette Harrison Nicholas Total All-Electric Total Barren Hard Total All-Electric Total Barren Hard Total All-Electric Total Clay Laurel Rockcastle Total Madison All-Electric Total Clark Estill Madison	Type County Available All-Electric Henderson 1 McLean 0 0 Ohio 0 0 Webster 0 0 Total 2 2 All-Electric Bell 0 Whitley 0 0 Total 0 0 Boyle 0 0 Franklin 0 0 Garrard 0 0 Jessamine 0 0 Jessamine 0 0 Mercer 0 0 Scott 0 0 Woodford 0 0 Hardin 0 0 Larue 1 1 All-Electric Bourbon 0 Washington 0 0 Washington 0 0 Nicholas 0 0 Total 5 0 Harrison	Type	Type	Type	Note

Gateway	All-Electric	Bath	О	0	О	0	О	1
Community Action	Licelie	Montgomer	0	0	0	0	0	0
		v	_	_				
		Rowan	0	0	0	0	0	0
		Total	0	0	0	0	0	1
Harlan Co. CAA	All-Electric	Harlan	0	0	0	0	0	2
		Total	0	0	0	0	0	2
KCEOC	All-Electric	Knox	0	0	0	0	0	0
		Total	0	0	0	0	0	0
Lake Cumberland	All-Electric	Adair	0	0	0	0	0	1
		Casey	0	0	0	0	0	1
		Green	0	0	1	0	0	0
		McCreary	0	0	0	0	0	0
		Pulaski	0	0	0	0	0	2
		Russell	0	0	0	0	0	0
		Taylor	0	0	0	0	0	1
		Total	0	0	1	0	0	5
Licking Valley	All-Electric	Bracken	0	0	0	0	0	0
		Fleming	0	0	0	0	0	0
		Mason	0	0	0	0	0	0
		Robertson	0	0	0	0	0	0
		Total	0	0	0	0	0	0
Middle KY	All-Electric	Lee	0	0	0	0	0	0
		Total	0	0	0	0	0	0
Multi-Purpose	All-Electric	Bullitt	0	0	0	0	0	0
CAA		Shelby	0	0	0	0	0	1
		Spencer	0	0	0	0	0	0
		Total	0	0	0	0	0	1
NKCAC	All-Electric	Carroll	0	2	0	0	0	1
		Gallatin	0	0	0	0	0	0
		Grant	0	0	0	0	0	0
		Owen	0	0	0	0	0	0
		Pendleton	0	0	0	0	0	1
		Total	0	2	0	0	0	2
Pennyrile	All-Electric	Caldwell	0	0	0	0	0	0
		Christian	0	0	0	0	0	0
		Crittenden	0	0	0	0	0	0
		Hopkins	1	0	0	0	0	1
		Livingston	0	0	0	0	0	0
		Lyon	0	0	0	0	0	0
		Muhlenberg	3	1	0	0	3	6
		Total	4	1	0	0	3	7
Tri County	All-Electric	Henry	0	0	0	0	0	1
		Oldham	1	0	0	0	0	2
		Trimble	0	0	0	0	0	0
		Total	1	0	0	0	0	3
West Kentucky	All-Electric	Ballard	0	0	0	0	0	0
Allied Services, Inc.		Hickman	0	0	0	0	0	0
•		McCracken	1	0	0	0	0	1
		Total	1	0	0	0	0	1
Grand Total			15	76	1	0	5	89

Denial Reason	# Apps (Apr.)
Exceeds Maximum Number of Applications	2
Expired Date	1
System Message: The request was rejected by the vendor because of the following reason: Error: Account is a FINAL ACCOUNT	3
System Message: The request was rejected by the vendor because of the following reason: Input Error: Account number is NOT VALID	2





Attn: Timothy A. Melton

Amount Due	ć1 012 C7
Amount Due	\$1,813.67
Invoice #	KU-052022-01
Invoice Date	6/15/22
Invoice Period	May 2022

Description	Budget	Current	YTD	Remaining
CAK Admin				
Staffing	\$23,700.71	\$666.23	\$9,631.42	\$14,069.29
Legal	\$3,742.22	\$0.00		\$3,742.22
IT R&M	\$34,174.23	\$400.71	\$5,936.48	\$28,237.75
Other Expenses	\$4,740.14	\$141.72	\$1,808.86	\$2,931.28
Total	\$66,357.30	\$1,208.66	\$17,376.76	\$48,980.54
CAA Admin	\$74,058.70	\$605.01	\$29,412.50	\$44,646.20
Slot Maintenance Fees @ \$25/slot	\$80,775.00	\$0.00	\$80,775.00	\$0.00
Slots Filled	3,231	-	-	3,231
Total	\$221,191.00	\$1,813.67	\$127,564.26	\$93,626.74

Utility Assistance Report - Slots KU HEA FFY 22 (10/1/2021-9/30/2022) May 2022 Only





# Apps (May)	
35	Ì
133	1

	All-Electric			
	I		Used Used	
Agency	County	Allocated	(Mav)	Unused
Audubon Area	Henderson	18	0	1
Community Services	McLean Ohio	14 29	0	0
Bell-Whitley Blue Grass	Union	31	0	2
	Webster	15	0	0
	Total	107	0	3
	Bell	78	0	1
	Whitley Total	21 99	0	0 1
	Anderson	43	0	1
Community Action		79	0	1
Partnership	Franklin	20	0	0
	Garrard	25	0	2
	Jessamine	24	0	0
	Lincoln Mercer	24 50	0	0
	Scott	153	0	4
	Woodford	66	0	3
	Total	484	0	13
Central Kentucky	Grayson	18	0	0
Community Action Council, Inc.		133	0	3
	Larue	19	0	1
	Marion Nelson	23 25	0	1
	Washington	10	0	0
				Ĭ
	Total	228	0	5
Community Action		33	0	1
Council for Lexington-Fayette,	Fayette Harrison	982 23	0	30 1
Bourbon, Harrison		11	0	0
and Nicholas	Total	1049	0	32
Counties, Inc				
Community Action		8	0	1
of Southern	Hart	22	0	0
Kentucky	Total	30	0	1
Daniel Boone	Clay	10	0	1
Community Action		67 18	0	0
Agency	Rockcastle Total	95	0	1
Foothills	Clark	89	0	0
	Estill	18	0	0
	Madison	157	0	4
	Total	264	0	4
Gateway Community Action	Bath	15 55	0	0
	Montgomer	22	ľ	ľ
	Rowan	31	0	0
	Total	101	0	1
Harlan Co. CAA	Harlan	77	0	1
veree	Total	77	0	1
KCEOC	Knox Total	20 20	0	1
Lake Cumberland	Adair	15	0	1
	Casey	10	0	1
	Green	8	0	0
	McCreary	10	0	0
	Pulaski	61	0	2
	Russell Taylor	16 26	0	1
	Total	146	0	6
Licking Valley	Bracken	32	0	1
	Fleming	27	0	2
	Mason	9	0	0
	Robertson	2	0	0
	Total	70	0	3
Middle KY	Lee Total	4	0	0
Multi-Purpose	Bullitt	4	0	0
CAA NKCAC	Shelby	87	0	1
	Spencer	14	0	1
	Total	105	0	2
	Carroll	37	0	2
	Gallatin	1	0	0
	Grant Owen	8	0	1
	Pendleton	5	0	0
	Total	52	0	3
Pennyrile	Caldwell	7	0	0
	Christian	5	0	0
	Crittenden	15	0	0
	Hopkins	72	0	4
	Livingston	15	0	0
	Lyon Muhlenberg	81	0	7
	Total	198	0	11
Tri County West Kentucky	Henry	25	0	3
	Oldham Trimble	43 8	0	2
	Total	7 6	0	6
	Ballard	13	0	0
Allied Services, Inc.		7	0	0
	McCracken	6	0	2
Grand Total	McCracken Total	6 26 3231	0	2 2 96

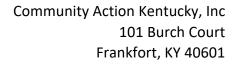
34 of 95

As of 6/14/2022 2:47:39 PM

Agency	Benefit Type	County	Available	On Waitlist (May)	Approved (May)	Withdrawn (May)	Rejected (Mav)	Removed (May)
Audubon Area	All-Electric	Henderson	1	0	0	0	0	0
Community		McLean	0	0	0	0	0	0
Services		Ohio Union	2	0	0	0	0	1
		Webster	0	0	0	0	0	0
		Total	3	0	0	0	0	1
Bell-Whitley	All-Electric	Bell	1	0	4	0	0	1
		Whitley	0	0	0	0	0	0
Dive Ceee	All-Electric	Total	1	0	1	0	0	1
Blue Grass Community Action	All-Electric	Anderson Boyle	1	0	0	0	0	1
Partnership		Franklin	0	0	0	0	0	0
		Garrard	2	0	1	0	0	2
		Jessamine	0	0	0	0	0	0
		Lincoln	2	0	0	0	0	2
		Mercer	0	0	0	0	0	0
		Scott	3	0	0	0	0	3
		Woodford Total	13	0	3	0	0	13
Central Kentucky	All-Electric	Grayson	0	0	0	0	0	0
Community Action	/ III Electric	Hardin	3	0	1	0	0	3
Council, Inc.		Larue	1	0	0	0	0	0
		Marion	0	0	2	0	0	0
		Nelson	1	0	0	0	0	1
		Washington	0	0	0	0	0	0
		Total	5	0	,	0	0	
Community Action	All-Flectric	Bourbon	1	0	0	0	0	1
Council for	LICCUIC	Fayette	30	0	0	0	0	28
Lexington-Fayette,		Harrison	1	0	0	0	0	1
Bourbon, Harrison		Nicholas	0	0	0	0	0	0
and Nicholas		Total	32	0	0	0	0	30
Counties, Inc								
Community Action	All-Electric	Barren	1	0	1	0	0	1
of Southern		Hart	0	0	0	0	0	0
Kentucky		Total	1	0	1	0	0	1
Daniel Boone	All-Electric	Clay	1	0	0	0	0	1
Community Action		Laurel	0	0	0	0	0	0
Agency		Rockcastle	0	0	0	0	0	0
		Total	1	0	0	0	0	1
Foothills	All-Electric	Clark	0	0	3	0	0	0
		Estill	0	0	1	0	0	0
		Madison	4	0	2	0	0	4
C-1	All Florida	Total	4	0	6	0	0	4
Gateway	All-Electric	Bath	1	0	2	0	0	0
Community Action		Montgomery	ľ	0	2	U	U	U
		Rowan	0	0	0	0	0	0
		Total	1	0	2	0	0	1
Harlan Co. CAA	All-Electric	Harlan	1	0	0	0	0	1
		Total	1	0	0	0	0	1
KCEOC	All-Electric	Knox	1	0	0	0	0	1
Lala Cambadaad	All Florida	Total	1	0	0	0	0	1
Lake Cumberland	All-Electric	Adair	1	0	0	0	0	1
		Casey Green	0	0	5	0	0	0
		McCreary	0	0	0	0	0	0
		Pulaski	2	0	0	0	0	2
		Russell	1	0	0	0	0	1
		Taylor	1	0	0	0	0	1
		Total	6	0	5	0	0	6
Licking Valley	All-Electric	Bracken	1	0	0	0	0	1
		Fleming	2	0	0	0	0	2
		Mason	0	0	0	0	0	0
		Robertson	0	0	0	0	0	0
Middle KY	All-Electric	Total	0	0	0	0	0	0
uuie Ki	, un electric	Lee Total	0	0	0	0	0	0
Multi-Purpose CAA	All-Electric	Bullitt	0	0	0	0	0	0
		Shelby	1	0	0	0	0	1
		Spencer	1	0	0	0	0	1
		Total	2	0	0	0	0	2
NKCAC	All-Electric	Carroll	2	0	4	0	0	2
		Gallatin	0	0	0	0	0	0
		Grant	0	0	0	0	0	0
		Owen	1	0	0	0	0	1
		Pendleton Total	0	0	0 4	0	0	0
Pennyrile	All-Electric	Caldwell	0	0	0	0	0	0
y.ne	LICCUIC	Christian	0	0	0	0	0	0
		Crittenden	0	0	10	0	0	0
		Hopkins	4	0	0	0	0	3
		Livingston	0	0	0	0	0	0
		Lyon	0	0	0	0	0	0
		Muhlenberg	7	0	1	0	0	4
		Total	11	0	11	0	0	7
Tri County	All-Electric	Total Henry	3	0	0	0	0	3
county	, an Electric	Oldham	1	0	0	0	0	0
		Trimble	2	0	0	0	0	2
		Total	6	0	0	0	0	5
West Kentucky	All-Electric	Ballard	0	0	0	0	0	0
Allied Services, Inc.		Hickman	0	0	0	0	0	0
	I	McCracken	2	0	0	0	0	1
		Total	2	0	0	0	0	1

Denial Reason	# Apps (May)
Exceeds Maximum Number of Applications	9

35 of 95





KY Utilties

Attn: Timothy A. Melton

Amount Due	\$17,490.44
Invoice #	KU-062022-01
Invoice Date	7/15/22
Invoice Period	June 2022

Description	Budget	Current	YTD	Remaining
CAK Admin				
Staffing	\$23,700.71	\$681.66	\$10,313.08	\$13,387.63
Legal	\$3,742.22	\$0.00	\$0.00	\$3,742.22
IT R&M	\$34,174.23	\$378.75	\$6,315.23	\$27,859.00
Other Expenses	\$4,740.14	\$259.70	\$2,068.56	\$2,671.58
Total	\$66,357.30	\$1,320.11	\$18,696.87	\$47,660.43
CAA Admin	\$74,058.70	\$16,170.33	\$45,582.83	\$28,475.87
Slot Maintenance Fees @ \$25/slot	\$80,775.00	\$0.00	\$80,775.00	\$0.00
Slots Filled	3,231	-	3,231	-
Total	\$221,191.00	\$17,490.44	\$145,054.70	\$76,136.30

Please make checks payable to Community Action Kentucky, Inc. and include the Invoice Number.

Utility Assistance Report - Slots KU HEA FFY 22 (10/1/2021-9/30/2022)

June 2022 Only

Summary Program Participants
Program Applicants
Denied Applicants



	 	-,	
51			
36			
4			

		All	-Electric	
Agency	County	Allocated	Used	Unused
			(June)	
Audubon Area	Henderson	18	0	2
Community	McLean	14	0	1
Services	Ohio	29	0	1
	Union	31	0	2
	Webster	15	0	0
	Total	107	0	6
Bell-Whitley	Bell	78	0	1
	Whitley	21	0	0
	Total	99	0	1
Blue Grass	Anderson	43	0	1
Community Action		79	0	3
Partnership	Franklin	20	0	0
	Garrard	25	0	2
	Jessamine	24	0	0
	Lincoln	24	0	2
	Mercer	50	0	0
	Scott	153	0	9
	Woodford	66	0	3
	Total	484	0	20
Central Kentucky	Grayson	18	0	2
Community Action	-	133	0	5
Council, Inc.	Larue	19	0	1
	Marion	23	0	0
	Nelson	25	0	2
	Washington	10	0	0
	Total	228	0	10
Community Action	Bourbon	33	0	2
Council for	Fayette	982	0	56
Lexington-Fayette,	Harrison	23	0	3
Bourbon, Harrison	Nicholas	11	0	1
and Nicholas	Total	1049	0	62
Counties, Inc Community Action	Rarren	8	0	1
of Southern	Hart	22	0	1
Kentucky	Total	30	0	2
-				
Daniel Boone	Clay	10	0	1
Community Action Agency		67	0	1
Agency	Rockcastle Total	18 95	0	
Foothills	Clark	89	0	1
FOOLINIS	Estill	18	0	1
	Madison	157	0	10
	Total	264	0	12
Catavia		15	0	1
Gateway Community Action	Bath Montgomer	55	0	0
,	v			
	Rowan	31	0	0
	Total	101	0	1
Harlan Co. CAA	Harlan	77	0	3
	Total	77	0	3
KCEOC	Knox	20	0	1
Laba Comit I I	Total	20	0	1
Lake Cumberland	Adair	15	0	1
	Casey	10	0	2
	Green	8	0	0
	McCreary	10	0	0
	Pulaski	61	0	9
	Russell	16	0	3
	Taylor	26	0	1
1.1. 1.	Total	146	0	16
Licking Valley	Bracken	32	0	3
	Fleming	27	0	3
	Mason	9	0	0
	Robertson	2	0	0
	Total	70	0	6
A C 1 II 10'			^	_
Middle KY	Lee	4	0	0
Middle KY Multi-Purpose		4 4 4	0 0 0	0 0



37 of 95

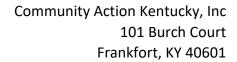
As of 7/15/2022 10:04:42 AM Page 1 of 1

CAA	Shelby	87	lo.	
	Spencer	14	0	1
	Total	105	0	2
NKCAC	Carroll	37	0	5
	Gallatin	1	0	0
	Grant	1	0	0
	Owen	8	0	2
	Pendleton	5	0	0
	Total	52	0	7
Pennyrile	Caldwell	7	0	0
	Christian	5	0	1
	Crittenden	15	0	0
	Hopkins	72	0	5
	Livingston	3	0	0
	Lyon	15	0	0
	Muhlenberg	81	0	9
	Total	198	0	15
Tri County	Henry	25	0	3
	Oldham	43	0	2
	Trimble	8	0	2
	Total	76	0	7
West Kentucky	Ballard	13	0	1
Allied Services, Inc.	Hickman	7	0	1
	McCracken	6	0	2
	Total	26	0	4
Grand Total		3231	0	181

Grand Total		3231	0	181					
Agency	Benefit Type	County	Available	On W	/aitlist	Approved (June)	Withdrawn (June)	Rejected (June)	Removed (June)
Audubon Area	All-Electric	Henderson	2	0	,	0	0	0	1
Community		McLean	1	0		0	0	0	1
Services		Ohio	1	0		0	0	0	1
50111005		Union	2	0		0	0	0	0
		Webster	0	0		0	0	0	0
		Total	6	0		0	0	0	3
D - II AA/I- isl	All Electric	Bell	1	0		0	0	0	0
Bell-Whitley	All-Electric		0				0		0
		Whitley		0		0		0	
		Total	1	0		0	0	0	0
Blue Grass	All-Electric	Anderson	1	0		2	0	0	0
Community Action		Boyle	3	0		1	0	0	2
Partnership		Franklin	0	0		0	0	0	0
		Garrard	2	0		0	0	0	0
		Jessamine	0	0		0	0	0	0
		Lincoln	2	0		2	0	0	0
		Mercer	0	0		0	0	0	0
		Scott	9	0		0	0	0	2
		Woodford	3	0		0	0	0	0
		Total	20	0		5	0	0	4
Central Kentucky	All-Electric	Grayson	2	0		0	0	0	2
Community Action	/ Liceuie	Hardin	5	0		0	0	0	2
Council, Inc.		Larue	1	0		0	0	0	0
Couricii, iric.		Marion	0	0		0	0	0	0
				_					
		Nelson	2	0		0	0	0	1
		Washington	0	0		0	0	0	0
		Total	10	0		0	0	0	5
Community Action	All-Electric	Bourbon	2	0		0	0	0	1
Council for		Fayette	56	0		0	0	0	17
Lexington-Fayette,		Harrison	3	0		0	0	0	2
Bourbon, Harrison		Nicholas	1	0		0	0	0	0
and Nicholas		Total	62	0		0	0	0	20
Counties, Inc									
Community Action	All-Electric	Barren	1	0		0	0	0	0
of Southern		Hart	1	0		0	0	0	1
Kentucky		Total	2	0		0	0	0	1
Daniel Boone	All-Electric	Clay	1	0		1	0	0	0
Community Action	All Electric	Laurel	4	0		0	0	0	2
Agency		Rockcastle	1	0		0	0	0	1
Agency		Total	6	0		1	0	0	3
F 4170	All El		_						1
Foothills	All-Electric	Clark	1	0		1	0	0	
		Estill	1	0		0	0	0	1
		Madison	10	0		1	0	0	6
		Total	12	0		2	0	0	8
Gateway	All-Electric	Bath	1	0		0	0	0	0
Community Action		Montgomer	0	0		0	0	0	0
		Rowan	0	0		0	0	0	0
		Total	1	0		0	0	0	0
Harlan Co. CAA	All-Electric	Harlan	3	0		0	0	0	1
aan co. chA	, LICCUIC	Total	3	0		0	0	0	1
VCTOC	All Flants	+					0		_
KCEOC	All-Electric	Knox	1	0		0	-	0	0
		Total	1	0		0	0	0	0
Lake Cumberland	All-Electric	Adair	1	0		0	0	0	0
		Casey	2	0		0			

Grand Total			181	0	21	0	0	61
		Total	4	0	7	0	0	1
		McCracken	2	0	0	0	0	0
Allied Services, Inc.		Hickman	1	0	3	0	0	1
West Kentucky	All-Electric	Ballard	1	0	4	0	0	0
		Total	7	0	0	0	0	1
		Trimble	2	0	0	0	0	0
		Oldham	2	0	0	0	0	1
Tri County	All-Electric	Henry	3	0	0	0	0	0
		Total	15	0	3	0	0	2
		Muhlenberg	9	0	2	0	0	0
		Lyon	0	0	0	0	0	0
		Livingston	0	0	1	0	0	0
		Hopkins	5	0	0	0	0	1
		Crittenden	0	0	0	0	0	0
-		Christian	1	0	0	0	0	1
Pennyrile	All-Electric	Caldwell	0	0	0	0	0	0
		Total	7	0	3	0	0	3
		Pendleton	0	0	0	0	0	0
		Owen	2	0	0	0	0	1
		Grant	0	0	0	0	0	0
		Gallatin	0	0	0	0	0	0
VKCAC	All-Electric	Carroll	5	0	3	0	0	2
		Total	2	0	0	0	0	0
		Spencer	1	0	0	0	0	0
CAA		Shelby	1	0	0	0	0	0
Multi-Purpose	All-Electric	Bullitt	0	0	0	0	0	0
		Total	0	0	0	0	0	0
Middle KY	All-Electric	Lee	0	0	0	0	0	0
		Total	6	0	0	0	0	2
		Robertson	0	0	0	0	0	0
		Mason	0	0	0	0	0	0
		Fleming	3	0	0	0	0	1
Licking Valley	All-Electric	Bracken	3	0	0	0	0	1
		Total	16	0	0	0	0	7
		Taylor	1	0	0	0	0	0
		Russell	3	0	0	0	0	2
		Pulaski	9	0	0	0	0	5
		McCreary	0	0	0	0	0	0
		Green	0	0	0	0	0	0

Denial Reason	# Apps (June)
Exceeds Maximum Allowable Income	1
Exceeds Maximum Number of Applications	3





KY Utilties

Attn: Timothy A. Melton

Amount Due	\$7,838.45
Invoice #	2300007
Invoice Date	8/15/22
Invoice Period	July 2022

Description	Budget	Current	YTD	Remaining
CAK Admin				
Staffing	\$23,700.71	\$229.32	\$10,542.40	\$13,158.31
Legal	\$3,742.22	\$0.00	\$0.00	\$3,742.22
IT R&M	\$34,174.23	\$0.00	\$6,315.23	\$27,859.00
Other Expenses	\$4,740.14	\$60.92	\$2,129.48	\$2,610.66
Total	\$66,357.30	\$290.24	\$18,987.11	\$47,370.19
CAA Admin	\$74,058.70	\$7,548.21	\$53,131.04	\$20,927.66
Slot Maintenance Fees @ \$25/slot	\$80,775.00	\$0.00	\$80,775.00	\$0.00
Slots Filled	3,231	-	3,231	-
Total	\$221,191.00	\$7,838.45	\$152,893.15	\$68,297.85

Please make checks payable to Community Action Kentucky, Inc. and include the Invoice Number.

Utility Assistance Report - Slots KU HEA FFY 22 (10/1/2021-9/30/2022) July 2022 Only





# Apps (July)	
212	
281	


			All-Electri	ic
Agency	County	Allocated	Used	Unused
Audubon Area	Henderson	18	(Julv) 2	0
Community	McLean	14	1	0
Services	Ohio	29	1	2
	Union	31	2	1
	Webster	15	0	0
	Total	107	6	3
Bell-Whitley	Bell	78 21	0	0
	Whitley Total	99	1	0
Blue Grass	Anderson	43	1	1
Community	Boyle	79	4	2
Action Partnership	Franklin	20	0	1
	Garrard	25	2	0
	Jessamine	24	0	0
	Lincoln	24	2	0
	Mercer Scott	50 153	8	5
	Woodford	66	0	3
	Total	484	17	12
Central Kentucky	Grayson	16	0	0
Community	Hardin	133	4	2
Action Council,	Larue	21	2	1
Inc.	Marion	23	0	0
	Nelson	25	2	1
	Washington	10	0	0
	Total	228	8	4
Community	Bourbon	33	3	1
Action Council for	Fayette	982	54	17
Lexington-	Harrison	23	3	1
Fayette, Bourbon,	Nicholas	11	1	0
Harrison and Nicholas	Total	1049	61	19
Community	Barren	8	0	1
Action of	Hart	22	1	0
Southern	Total	30	1	1
Daniel Boone	Clay	10	1	0
Community	Laurel	67	4	0
Action Agency	Rockcastle	18	2	0
,	Total	95	7	0
Foothills	Clark	89	2	1
	Estill	18	1	1
	Madison	157	10	3
	Total	264	13	5
Gateway	Bath	15	2	0
Community Action	Montgomer	55	0	0
	Rowan	31	0	0
	Total	101	2	0
Harlan Co. CAA	Harlan	77	3	2
	Total	77	3	2
KCEOC	Knox	20	1	0
	Total	20	1	0
Lake Cumberland	Adair	15 10	1	0
	Casey Green	8	0	1
	McCreary	10	0	0
	Pulaski	61	7	2
	Russell	16	3	0
	Taylor	26	1	2
	Total	146	13	6
Licking Valley	Bracken	32	4	0
	Fleming	27	4	1
	Mason	9	0	0
	Robertson	2	0	0
Middle IV	Total	70	8	1
Middle KY	Lee Total	4	0	0
Multi-Purpose	Bullitt	4	0	0
CAA	Shelby	86	1	0
	Spencer	14	1	0
	Total	104	2	0
NKCAC	Carroll	37	5	1
	Gallatin	1	0	0
	Grant	1	0	0
	Owen	8	0	0
	Pendleton Total	5 52	7	0
Pennyrile	Caldwell	7	0	0
,	Christian	5	0	1
	Crittenden	15	0	1
	Hopkins	72	3	2
	Livingston	3	0	0
	Lyon	15	0	0
	Muhlenberg	81	6	4
	Total	100	-	
Tri County	Total	198 25	4	1
in County	Henry Oldham	43	2	0
	Trimble	8	2	0
	Total	76	8	1
		13	1	0
West Kentucky	Ballard			_
West Kentucky Allied Services, Inc		9	2	1
			0	0

41 of 95

As of 8/10/2022 11:40:25 AM Page 1 of 1

Agency	Benefit Type	County	Available	On Waitlist (July)	Approved (July)	Withdrawn (July)	Rejected (July)	Removed (July)
Audubon Area	All-Electric	Henderson	0	0	0	0	0	0
Community		McLean	0	0	0	0	0	0
Services		Ohio	2	0	0	0	0	0
		Union Webster	0	0	0	0	0	0
		Total	3	0	0	0	0	0
Bell-Whitley	All-Electric	Bell	0	0	0	0	0	0
1		Whitley	0	0	0	0	0	0
		Total	0	0	0	0	0	0
Blue Grass	All-Electric	Anderson	1	0	1	0	0	0
Community		Boyle	1	0	0	0	0	0
Action Partnership		Franklin Garrard	0	0	0	0	0	0
		Jessamine	0	0	0	0	0	0
		Lincoln	0	0	0	0	0	0
		Mercer	0	0	2	0	0	0
		Scott	5	0	0	0	3	3
		Woodford	3	0	2	0	0	0
5 . 1// . 1	All El	Total	12	0	7	0	3	4
Central Kentucky Community	All-Electric	Grayson Hardin	2	0	0	0	2	1
Action Council,		Larue	1	0	6	0	1	0
Inc.		Marion	0	0	0	0	0	0
		Nelson	1	0	0	0	1	1
		Washington	0	0	0	0	0	0
		Total	4	0	6	0	4	2
Community	All-Electric	Bourbon	1	0	0	0	0	1
Action Council for	LIECUIC	Fayette	17	0	0	0	8	11
Lexington-		Harrison	1	0	1	0	0	0
Fayette, Bourbon,		Nicholas	0	0	0	0	0	1
Harrison and		Total	19	0	1	0	8	13
Nicholas Community	All-Electric	Barrer	1	0	1	0	1	0
Action of	AII-CIECTIC	Barren Hart	0	0	0	0	0	0
Southern		Total	1	0	1	0	1	0
Daniel Boone	All-Electric	Clay	0	0	0	0	0	0
Community	All-Electric	Laurel	0	0	6	0	0	0
Action Agency		Rockcastle	0	0	6	0	0	1
,		Total	0	0	12	0	0	1
Foothills	All-Electric	Clark	1	0	0	0	0	1
		Estill	1	0	0	0	1	1
		Madison	3	0	0	0	2	3
		Total	5	0	0	0	3	5
Gateway	All-Electric	Bath	0	0	0	0	0	0
Community Action		Montgomer	0	0	0	0	0	0
		Rowan	0	0	0	0	0	0
		Total	0	0	0	0	0	1
Harlan Co. CAA	All-Electric	Harlan	2	0	0	0	0	2
veroe	All El	Total	2	0	0	0	0	2
KCEOC	All-Electric	Knox Total	0	0	0	0	0	0
Lake Cumberland	All-Electric	Adair	0	0	0	0	0	0
Lake Cullibellallu	All-Liectific	Casey	1	0	0	0	1	1
		Green	1	0	0	0	0	0
		McCreary	0	0	0	0	0	0
		Pulaski	2	0	0	0	2	2
		Russell	0	0	0	0	0	0
		Taylor	2	0	0	0	1	1
Licking Valley	All-Electric	Total	0	0	0	0	0	2
Licking Valley	, an Electric	Bracken Fleming	1	0	0	0	0	1
		Mason	0	0	0	0	0	0
		Robertson	0	0	0	0	0	0
		Total	1	0	0	0	0	3
Middle KY	All-Electric	Lee	0	0	0	0	0	0
	A II E:	Total	0	0	0	0	0	0
Multi-Purpose	All-Electric	Bullitt	0	0	0	0	0	0
CAA		Shelby Spencer	0	0	0	0	0	0
		Total	0	0	0	0	0	1
NKCAC	All-Electric	Carroll	1	0	0	0	1	1
		Gallatin	0	0	0	0	0	0
		Grant	0	0	0	0	0	0
		Owen	0	0	1	0	0	0
		Pendleton	0	0	0	0	0	0
Dil-	All El	Total	1	0	1	0	1	1
Pennyrile	All-Electric	Caldwell	1	0	0	0	1	0
		Crittenden	1	0	1	0	1	1
		Hopkins	2	0	0	0	2	0
		Livingston	0	0	0	0	0	0
		Lyon	0	0	0	0	0	0
		Muhlenberg	4	0	0	0	3	2
		Total	8	0	1	0	7	3
Tri County	All-Electric	Henry	1	0	0	0	0	1
, í		Oldham	0	0	0	0	0	0
		Trimble	0	0	0	0	0	0
		Total	1	0	0	0	0	1
West Kentucky	All-Electric	Ballard	0	0	0	0	0	1
Allied Services, Inc.		Hickman	1	0	0	0	1	0
		McCracken Total	0 1	0	0	0	0 1	0 1
Grand Total		10(8)	64	0	29	0	32	42
C.anu i Jidi				1-				

Denial Reason	# Apps (July)
Exceeds Maximum Number of Applications	8
System Message: The request was rejected by the vendor because of the following reason: Error: Account is a FINAL ACCOUNT	29
System Message: The request was rejected by the vendor because of the following reason: Error: Electric service is disconnected	1
System Message: The request was rejected by the vendor because of the following reason: Input Error: Account number in NOT VALID.	2





KY Utilties

Attn: Timothy A. Melton

Amount Due	\$2,008.96
Invoice #	KU-082022-01
Invoice Date	9/15/22
Invoice Period	August 2022

Description	Budget	Current	YTD	Remaining
CAK Admin				
Staffing	\$23,700.71	\$1,154.95	\$11,697.35	\$12,003.36
Legal	\$3,742.22	\$0.00	\$0.00	\$3,742.22
IT R&M	\$34,174.23	\$0.00	\$6,315.23	\$27,859.00
Other Expenses	\$4,740.14	\$854.01	\$2,983.49	\$1,756.65
Total	\$66,357.30	\$2,008.96	\$20,996.07	\$45,361.23
CAA Admin	\$74,058.70	\$0.00	\$53,131.04	\$20,927.66
Slot Maintenance Fees @ \$25/slot	\$80,775.00	\$0.00	\$80,775.00	\$0.00
Slots Filled	3,231	-	3,231	-
Total	\$221,191.00	\$2,008.96	\$154,902.11	\$66,288.89

Please make checks payable to Community Action Kentucky, Inc. and include the Invoice Number.

Utility Assistance Report - Slots KU HEA FFY 22 (10/1/2021-9/30/2022) August 2022 Only



<u>Summary</u> Program Participants Program Applicants

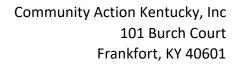
Apps (Aug.) 147 176

	S	19		╛
	1	A	I-Electric	1
Agency	County	Allocated	Used (Aug.)	Unuse
Audubon Area Community	Henderson	18	0	0
Services	McLean Ohio	29	2	0
	Union	31	1	0
	Webster	15 107	0 4	0
Bell-Whitley	Total Bell	78	0	0
-	Whitley	21	0	0
	Total	99	0	0
Blue Grass Community	Anderson Boyle	43 79	1	2
Action Partnership		20	1	0
	Garrard	25	0	0
	Jessamine Lincoln	24	0	0
	Mercer	50	0	1
	Scott	153	7	2
	Woodford	66 484	3 14	1
Central Kentucky	Total Grayson	16	0	0
Community	Hardin	133	1	3
Action Council,	Larue	21	1	0
Inc.	Marion Nelson	23 25	0	0
	Washington		0	0
		228	3	,
Community	Total Bourbon	33	1	0
Action Council for	Fayette	982	19	14
Lexington- Fayette, Bourbon,	Harrison	23	2	2
Harrison and	Nicholas Total	11 1049	0 22	16
Nicholas				
Community Action of	Barren	8 22	1	0
Southern	Hart Total	30	0	0
Daniel Boone	Clay	10	0	0
Community	Laurel	67	4	1
Action Agency	Rockcastle	18	0	1
	Total	95	4	2
Foothills	Clark Estill	89 18	0	0
	Madison	157	7	6
	Total	264	10	7
Gateway	Bath	15	0	0
Community Action	Montgomer v	55	0	1
	Rowan	31	0	1
Harlan Co. CAA	Total Harlan	101 77	2	1
	Total	77	2	1
KCEOC	Knox	20	1	0
Lake Cumberland	Total Adair	20 15	0	0
Lake Cumbenanu	Casey	10	1	0
	Green	8	1	0
	McCreary	10	0	1
	Pulaski Russell	61 16	0	0
	Taylor	26	3	3
	Total	146	5	7
Licking Valley	Bracken	32	0	0
	Fleming Mason	27 9	0	0
	Robertson	2	0	0
	Total	70	1	1
Middle KY	Lee	4	0	0
Multi-Purpose	Total Bullitt	4	0	0
CAA	Shelby	86	1	1
	Spencer	14	0	0
111/C1 C	Total	104	1	1
NKCAC	Carroll Gallatin	37 1	0	0
	Grant	1	0	0
	Owen	8	0	0
	Pendleton Total	5 52	0 2	0
Pennyrile	Caldwell	7	0	0
, .	Christian	5	1	0
	Crittenden	15	1	0
	Hopkins	72 3	0	0
	Livingston Lyon	15	0	0
	Muhlenberg	81	3	1
	Total	198	5	3
Tri County	Henry	25	1	0
7	Oldham	43	0	0
	Trimble	8	0	0
	Total	76	1	0
Wast Kantur-In		13	11	0
West Kentucky Allied Services, Inc	Ballard Hickman	9	1	0
	Hickman McCracken	4	0	0
	Hickman	-	-	_

44 of 95

Agency Audubon Area								
Audubon Area	Benefit Type	County	Available	On Waitlist (Aug.)	Approved (Aug.)	Withdrawn (Aug.)	Rejected (Aug.)	Removed (Aug.)
	All-Electric	Henderson	0	0	0	0	0	0
Community Services		McLean Ohio	0	0	0	0	0	1
Services		Union	0	0	0	0	0	1
		Webster	0	0	0	0	0	0
		Total	0	6	0	0	0	4
Bell-Whitley	All-Electric	Bell	0	0	0	0	0	0
		Whitley	0	0	0	0	0	0
Blue Grass	All-Electric	Total Anderson	0	0	0	0	0	1
Community	All-Electric	Boyle	2	0	0	0	2	3
Action Partnership		Franklin	0	0	0	0	0	1
		Garrard	0	1	0	0	0	0
		Jessamine	0	0	0	0	0	0
		Lincoln	0	0	0	0	0	1
		Mercer	2	0	0	0	0	0 4
		Scott Woodford	1	0	0	0	0	0
		Total	6	1	0	0	2	10
Central Kentucky	All-Electric	Grayson	0	0	0	0	0	0
Community		Hardin	3	0	0	0	1	0
Action Council,		Larue	0	0	0	0	0	0
Inc.		Marion	0	0	0	0	0	0
		Nelson	0	0	0	0	0	0
		Washington	0	0	U	U	0	0
	<u></u>	Total	3	0	0	0	1	0
Community	All-Electric	Bourbon	0	0	0	0	0	1
Action Council for		Fayette	14	0	0	0	5	10
Lexington-	1	Harrison	2	1	0	0	0	2
Fayette, Bourbon, Harrison and	1	Nicholas	0	0	0	0	0	0
Harrison and Nicholas		Total	16	1	0	0	5	23
Community	All-Electric	Barren	0	0	0	0	0	0
Action of	. an Erectific	Hart	0	0	0	0	0	0
Southern	1	Total	0	0	0	0	0	0
Daniel Boone	All-Electric	Clay	0	0	0	0	0	0
Community	All-Liecuic	Laurel	1	0	0	0	1	5
Action Agency		Rockcastle	1	0	0	0	0	1
		Total	2	0	0	0	1	6
Foothills	All-Electric	Clark	0	0	0	0	0	3
		Estill	1	0	0	0	1	0
		Madison	6	0	1	0	2	8
Gateway	All-Electric	Total	7	0	0	0	0	11 0
Community Action		Bath Montgomer	1	0	0	0	0	0
Community Action		v		o .	ľ	ľ	ľ	Ů
		Rowan	1	0	0	0	0	0
		Total	2	0	0	0	0	0
Harlan Co. CAA	All-Electric	Harlan	1	0	0	0	0	2
KCEOC	All-Electric	Total	0	0	0	0	0	2
KCEOC	All-Electric	Knox Total	0	0	0	0	0	1
Lake Cumberland	All-Electric	Adair	0	-	0	0	0	
Lake Cumberiand	All-Electric							0
		Casey	0	0	0	0	0	0
		Casey Green	0				0	
				0	0	0		
		Green McCreary Pulaski	0 1 3	0 0 0 0	0 0 0 0	0 0 0 0	0 0 2	0 1 1 0
		Green McCreary Pulaski Russell	0 1 3 0	0 0 0 0	0 0 0 0 0	0 0 0 0 0	0 0 2 0	
		Green McCreary Pulaski Russell Taylor	0 1 3 0 3	0 0 0 0 0	0 0 0 0 0	0 0 0 0 0	0 0 2 0 0	0 1 1 0 0 2
Licking Valley		Green McCreary Pulaski Russell Taylor Total	0 1 3 0 3 7	0 0 0 0 0 0	0 0 0 0 0 0	0 0 0 0 0 0	0 0 2 0	0 1 1 0
Licking Valley	All-Electric	Green McCreary Pulaski Russell Taylor	0 1 3 0 3	0 0 0 0 0	0 0 0 0 0	0 0 0 0 0	0 0 2 0 0 2	0 1 1 0 0 2 4
Licking Valley		Green McCreary Pulaski Russell Taylor Total Bracken	0 1 3 0 3 7 0	0 0 0 0 0 0 0 0 0	0 0 0 0 0 0 0	0 0 0 0 0 0 0 0	0 0 2 0 0 2	0 1 1 0 0 2 4
Licking Valley		Green McCreary Pulaski Russell Taylor Total Bracken Fleming Mason Robertson	0 1 3 0 3 7 0 1 0	0 0 0 0 0 0 0 0 0 0	0 0 0 0 0 0 0 0 0 0	0 0 0 0 0 0 0 0 0	0 0 2 0 0 2 2 0 0 0	0 1 1 0 0 2 4 0 1 0
	All-Electric	Green McCreary Pulaski Russell Taylor Total Bracken Fleming Mason Robertson Total	0 1 3 0 3 7 0 1 0 0	0 0 0 0 0 0 0 0 0 0 0	0 0 0 0 0 0 0 0 0 0 0	0 0 0 0 0 0 0 0 0 0	0 0 2 0 0 2 2 0 0 0 0 0	0 1 1 0 0 2 4 0 1 0 0
		Green McCreary Pulaski Russell Taylor Total Bracken Fleming Mason Robertson Total Lee	0 1 3 0 3 7 0 1 0 0 1	0 0 0 0 0 0 0 0 0 0 0 0 0	0 0 0 0 0 0 0 0 0 0 0 0	0 0 0 0 0 0 0 0 0 0 0	0 0 2 0 0 0 2 2 0 0 0 0 0 0 0	0 1 1 0 0 2 4 0 1 0 0 1
Middle KY	All-Electric	Green McCreary Pulaski Russell Taylor Total Bracken Fleming Mason Robertson Total Lee Total	0 1 3 0 3 7 0 1 0 0 1	0 0 0 0 0 0 0 0 0 0 0 0 0 0 0 0 0 0 0	0 0 0 0 0 0 0 0 0 0 0 0 0 0 0 0 0 0 0	0 0 0 0 0 0 0 0 0 0 0 0 0	0 0 2 0 0 0 2 0 0 0 0 0 0 0 0	0 1 1 1 0 0 0 2 2 4 0 0 1 1 0 0 0 1
Middle KY Multi-Purpose	All-Electric	Green McCreary Pulaski Russell Taylor Total Bracken Fleming Mason Robertson Total Lee Total Bullitt	0 1 3 0 3 7 0 1 1 0 0 0 1	0 0 0 0 0 0 0 0 0 0 0 0 0 0 0 0 0 0 0	0 0 0 0 0 0 0 0 0 0 0 0 0 0 0 0 0 0 0	0 0 0 0 0 0 0 0 0 0 0 0 0 0 0 0 0 0 0	0 0 2 0 0 0 2 2 0 0 0 0 0 0 0	0 1 1 0 0 2 4 0 1 0 0 1
Middle KY Multi-Purpose	All-Electric	Green McCreary Pulaski Russell Taylor Total Bracken Fleming Mason Robertson Total Lee Total	0 1 3 0 3 7 0 1 0 0 1	0 0 0 0 0 0 0 0 0 0 0 0 0 0 0 0 0 0 0	0 0 0 0 0 0 0 0 0 0 0 0 0 0 0 0 0 0 0	0 0 0 0 0 0 0 0 0 0 0 0 0	0 0 2 0 0 2 2 0 0 0 0 0 0 0 0 0 0 0 0 0	0 1 1 0 0 0 1 1 0 0 0 0 0 0 0 0 0 0 0 0
Middle KY Multi-Purpose	All-Electric All-Electric	Green McCreary Pulaski Russell Taylor Total Bracken Fleming Mason Robertson Total Lee Total Bullitt Shelby	0 1 3 0 3 7 7 0 1 0 0 0 0 0 0 1 1 0 0 0 1 1 0 0 0 1 1 0 0 0 1 1 0 0 0 0 1 1 0 0 0 0 0 0 1 1 0	0 0 0 0 0 0 0 0 0 0 0 0 0 0 0 0 0 0 0	0 0 0 0 0 0 0 0 0 0 0 0 0 0 0 0 0 0 0	0 0 0 0 0 0 0 0 0 0 0 0 0 0 0 0 0 0 0	0 0 0 2 0 0 0 0 0 0 0 0 0 0 0 0 0 0 0 0	0 1 1 1 0 0 0 2 2 4 0 1 0 0 0 1 0 0 0 1 0 0 0 0 0 0 0 0 0
Middle KY Multi-Purpose CAA	All-Electric	Green McCreary Pulaski Russell Taylor Total Bracken Fleming Mason Total Lee Total Builit Shelby Spencer Total Carroll	0 1 3 3 7 0 0 1 1 0 0 0 0 1 1 0 0 0 1 1 0 0 0 0	0 0 0 0 0 0 0 0 0 0 0 0 0 0 0 0 0 0 0	0 0 0 0 0 0 0 0 0 0 0 0 0 0 0 0 0 0 0	0 0 0 0 0 0 0 0 0 0 0 0 0 0 0 0 0 0 0	0 0 0 0 2 2 0 0 0 0 0 0 0 0 0 0 0 0 0 0	0 1 1 0 0 0 2 4 4 0 0 0 1 1 0 0 0 0 0 0 1 1 0 0 0 1
Middle KY Multi-Purpose CAA	All-Electric All-Electric	Green McCreary Pulaski Russell Taylor Total Bracken Fleming Mason Robertson Total Lee Total Bullitt Shelby Spencer Total Gallatin	0 1 3 3 7 0 1 1 0 0 0 0 1 1 0 0 0 1 1 0 0 0 0 0	0 0 0 0 0 0 0 0 0 0 0 0 0 0 0 0 0 0 0	0 0 0 0 0 0 0 0 0 0 0 0 0 0 0 0 0 0 0	0 0 0 0 0 0 0 0 0 0 0 0 0 0 0 0 0 0 0	0 0 0 0 0 0 0 0 0 0 0 0 0 0 0 0 0 0 0	0 1 1 0 0 0 1 1 0 0 0 0 1 1 0 0 0 1 1 0 0 0 0 1 1 0 0 0 0 0 0 0 1 1 0
Middle KY Multi-Purpose CAA	All-Electric All-Electric	Green McCreary Pulaski Russell Taylor Total Bracken Fleming Mason Robertson Total Lee Total Bullitt Shelby Spencer Total Carroll Gallatin Grant	0 1 3 3 7 0 1 1 0 0 0 0 1 1 0 0 0 0 0 0 0 0 0 0	0 0 0 0 0 0 0 0 0 0 0 0 0 0 0 0 0 0 0	0 0 0 0 0 0 0 0 0 0 0 0 0 0 0 0 0 0 0	0 0 0 0 0 0 0 0 0 0 0 0 0 0 0 0 0 0 0	0 0 0 0 0 0 0 0 0 0 0 0 0 0 0 0 0 0 0	0 1 1 0 0 0 1 1 0 0 1 1 0 0 0 1 1 0
Middle KY Multi-Purpose CAA	All-Electric All-Electric	Green McCreary Pulaski Russell Taylor Total Bracken Fleming Mason Robertson Total Lee Total Bullitt Spencer Total Carroll Gallatin Grant Owen	0 1 3 3 0 3 3 7 0 1 1 0 0 0 1 1 0 0 0 0 0 0 0 0 0 0 0	0 0 0 0 0 0 0 0 0 0 0 0 0 0 0 0 0 0 0	0 0 0 0 0 0 0 0 0 0 0 0 0 0 0 0 0 0 0	0 0 0 0 0 0 0 0 0 0 0 0 0 0 0 0 0 0 0	0 0 0 0 0 0 0 0 0 0 0 0 0 0 0 0 0 0 0	0 1 1 0 0 0 1 1 0 0 0 1 1 0 0 0 0 0 0 0
Middle KY Multi-Purpose CAA	All-Electric All-Electric	Green McCreary Pulaski Russell Taylor Total Bracken Fleming Mason Robertson Total Lee Total Bullit Shelby Spencer Total Carroll Gallatin Grant Owen	0 1 3 3 7 0 0 1 1 0 0 0 0 1 1 0 0 0 0 0 0 0 0 0	0 0 0 0 0 0 0 0 0 0 0 0 0 0 0 0 0 0 0	0 0 0 0 0 0 0 0 0 0 0 0 0 0 0 0 0 0 0	0 0 0 0 0 0 0 0 0 0 0 0 0 0 0 0 0 0 0	0 0 0 0 0 0 0 0 0 0 0 0 0 0 0 0 0 0 0	0 1 1 0 0 0 0 0 0 0 1 1 0 0 0 0 0 0 0 0
Middle KY Multi-Purpose CAA NKCAC	All-Electric All-Electric All-Electric All-Electric	Green McCreary Pulaski Russell Taylor Total Bracken Fileming Mason Robertson Total Lee Total Builtt Shelby Spencer Total Gallatin Grant Owen Pendleton Total	0 1 3 3 0 3 7 0 1 1 0 0 0 1 1 0 0 0 0 0 0 0 0 0 0 0	0 0 0 0 0 0 0 0 0 0 0 0 0 0 0 0 0 0 0	0 0 0 0 0 0 0 0 0 0 0 0 0 0 0 0 0 0 0	0 0 0 0 0 0 0 0 0 0 0 0 0 0 0 0 0 0 0	0 0 0 0 0 0 0 0 0 0 0 0 0 0 0 0 0 0 0	0 1 1 0 0 0 0 1 1 0 0 0 0 0 0 0 0 0 0 0
Middle KY Multi-Purpose CAA NKCAC	All-Electric All-Electric	Green McCreary Pulaski Russell Taylor Total Bracken Fleming Mason Robertson Total Lee Total Bullit Shelby Spencer Total Carroll Gallatin Grant Owen	0 1 3 3 7 0 0 1 1 0 0 0 0 1 1 0 0 0 0 0 0 0 0 0	0 0 0 0 0 0 0 0 0 0 0 0 0 0 0 0 0 0 0	0 0 0 0 0 0 0 0 0 0 0 0 0 0 0 0 0 0 0	0 0 0 0 0 0 0 0 0 0 0 0 0 0 0 0 0 0 0	0 0 0 0 0 0 0 0 0 0 0 0 0 0 0 0 0 0 0	0 1 1 0 0 0 0 0 0 0 1 1 0 0 0 0 0 0 0 0
Middle KY Multi-Purpose CAA NKCAC	All-Electric All-Electric All-Electric All-Electric	Green McCreary Pulaski Russell Taylor Total Bracken Fleming Mason Robertson Total Lee Total Bullitt Shelby Spencer Total Gailatin Grant Owen Pendleton Total Caldwell	0 1 1 3 3 0 0 3 3 7 7 0 0 1 1 0 0 0 0 0 0 0 0 0 0 0 0 0 0	0 0 0 0 0 0 0 0 0 0 0 0 0 0 0 0 0 0 0	0 0 0 0 0 0 0 0 0 0 0 0 0 0 0 0 0 0 0	0 0 0 0 0 0 0 0 0 0 0 0 0 0 0 0 0 0 0	0 0 0 0 0 0 0 0 0 0 0 0 0 0 0 0 0 0 0	0 1 1 1 0 0 0 0 1 1 0 0 0 0 0 0 0 0 0 0
Middle KY Multi-Purpose CAA NKCAC	All-Electric All-Electric All-Electric All-Electric	Green McCreary Pulaski Russell Taylor Total Bracken Fleming Mason Robertson Total Bullitt Shelby Spencer Total Carroll Gaillatin Grant Owen Pendleton Total Crittenden Hopkins	0 1 3 3 0 3 3 7 0 0 1 1 0 0 0 0 1 1 0 0 0 0 0 0 0 0 0	0 0 0 0 0 0 0 0 0 0 0 0 0 0 0 0 0 0 0	0 0 0 0 0 0 0 0 0 0 0 0 0 0 0 0 0 0 0	0 0 0 0 0 0 0 0 0 0 0 0 0 0 0 0 0 0 0	0 0 0 0 0 0 0 0 0 0 0 0 0 0 0 0 0 0 0	0
Middle KY Multi-Purpose CAA NKCAC	All-Electric All-Electric All-Electric All-Electric	Green McCreary Pulaski Russell Taylor Total Bracken Fleming Mason Robertson Total Lee Total Built Shelby Spencer Total Gallatin Garant Owen Total Carroll Galdatin Grant Caldwell Christian Crittenden Hopkins Livingston	0 1 3 3 0 3 3 7 0 0 1 1 0 0 0 0 0 0 0 0 0 0 0 0 0 0 0	0 0 0 0 0 0 0 0 0 0 0 0 0 0 0 0 0 0 0	0 0 0 0 0 0 0 0 0 0 0 0 0 0 0 0 0 0 0	0 0 0 0 0 0 0 0 0 0 0 0 0 0 0 0 0 0 0	0 0 0 0 0 0 0 0 0 0 0 0 0 0 0 0 0 0 0	0
Middle KY Multi-Purpose CAA NKCAC	All-Electric All-Electric All-Electric All-Electric	Green McCreary Pulaski Russell Taylor Total Bracken Fleming Mason Robertson Total Lee Total Bullitt Shelby Spencer Total Gallatin Grant Owen Pendleton Total Caldwell Christian Crittenden Hopkins Livingston Livingston	0 1 3 3 7 0 1 1 0 0 0 1 1 0 0 0 0 0 0 0 0 0 0 0	0 0 0 0 0 0 0 0 0 0 0 0 0 0 0 0 0 0 0	0 0 0 0 0 0 0 0 0 0 0 0 0 0 0 0 0 0 0	0 0 0 0 0 0 0 0 0 0 0 0 0 0 0 0 0 0 0	0 0 0 0 0 0 0 0 0 0 0 0 0 0 0 0 0 0 0	0
Middle KY Multi-Purpose CAA NKCAC	All-Electric All-Electric All-Electric All-Electric	Green McCreary Pulaski Russell Taylor Total Bracken Fleming Mason Robertson Total Lee Total Built Shelby Spencer Total Gallatin Garant Owen Total Carroll Galdatin Grant Caldwell Christian Crittenden Hopkins Livingston	0 1 3 3 0 3 3 7 0 0 1 1 0 0 0 0 0 0 0 0 0 0 0 0 0 0 0	0 0 0 0 0 0 0 0 0 0 0 0 0 0 0 0 0 0 0	0 0 0 0 0 0 0 0 0 0 0 0 0 0 0 0 0 0 0	0 0 0 0 0 0 0 0 0 0 0 0 0 0 0 0 0 0 0	0 0 0 0 0 0 0 0 0 0 0 0 0 0 0 0 0 0 0	0
Middle KY Multi-Purpose CAA NKCAC	All-Electric All-Electric All-Electric All-Electric	Green McCreary Pulaski Russell Taylor Total Bracken Fleming Mason Robertson Total Lee Total Bullitt Shelby Spencer Total Gallatin Grant Owen Pendleton Total Caldwell Christian Crittenden Hopkins Livingston Livingston	0 1 3 3 7 0 1 1 0 0 0 1 1 0 0 0 0 0 0 0 0 0 0 0	0 0 0 0 0 0 0 0 0 0 0 0 0 0 0 0 0 0 0	0 0 0 0 0 0 0 0 0 0 0 0 0 0 0 0 0 0 0	0 0 0 0 0 0 0 0 0 0 0 0 0 0 0 0 0 0 0	0 0 0 0 0 0 0 0 0 0 0 0 0 0 0 0 0 0 0	0
Middle KY Multi-Purpose CAA NKCAC	All-Electric All-Electric All-Electric All-Electric	Green McCreary Pulaski Russell Taylor Total Bracken Fleming Mason Robertson Total Lee Total Bullitt Shelby Spencer Total Gallatin Grant Owen Pendleton Total Carroll Gallatin Grant Owen Pendleton Total Leit Livingston Livingston Livingston Livingston Lyon Muhlenberg	0 1 3 3 7 0 1 1 0 0 0 1 1 0 0 0 0 0 0 0 0 0 0 0	0 0 0 0 0 0 0 0 0 0 0 0 0 0 0 0 0 0 0	0 0 0 0 0 0 0 0 0 0 0 0 0 0 0 0 0 0 0	0 0 0 0 0 0 0 0 0 0 0 0 0 0 0 0 0 0 0	0 0 0 0 0 0 0 0 0 0 0 0 0 0 0 0 0 0 0	0
Licking Valley Middle KY Multi-Purpose CAA NKCAC Pennyrile	All-Electric All-Electric All-Electric All-Electric	Green McCreary Pulaski Russell Taylor Total Bracken Fleming Mason Robertson Total Lee Total Bullitt Shelby Grand Gallatin Grant Owen Pendleton Total Carroll Gallatin Grant Owen Pendleton Total Learroll Grant Hopkins Livingston Livingston Lyon Muhlenberg Total Henry Oldham	0 1 3 3 0 3 7 0 0 1 1 0 0 0 0 1 1 0 0 0 0 0 0 0 0 0	0 0 0 0 0 0 0 0 0 0 0 0 0 0 0 0 0 0 0	0 0 0 0 0 0 0 0 0 0 0 0 0 0 0 0 0 0 0	0 0 0 0 0 0 0 0 0 0 0 0 0 0 0 0 0 0 0	0 0 0 0 0 0 0 0 0 0 0 0 0 0 0 0 0 0 0	0
Middle KY Multi-Purpose CAA NKCAC	All-Electric All-Electric All-Electric All-Electric	Green McCreary McCreary Pulaski Russell Taylor Total Bracken Fleming Mason Robertson Total Lee Total Builit Builit Builit Garnell Garnell Garnell Garnell Grant Owen Pendleton Total Christian Crittenden Hopkins Livingston Lyon Muhlenberg Total Henry Oldham Trimble	0 1 3 3 0 3 7 0 0 1 1 0 0 0 0 1 1 0 0 0 0 0 0 0 0 0	0 0 0 0 0 0 0 0 0 0 0 0 0 0 0 0 0 0 0	0 0 0 0 0 0 0 0 0 0 0 0 0 0 0 0 0 0 0	0 0 0 0 0 0 0 0 0 0 0 0 0 0 0 0 0 0 0	0 0 0 0 0 0 0 0 0 0 0 0 0 0 0 0 0 0 0	0
Middle KY Multi-Purpose CAA NKCAC Pennyrile	All-Electric All-Electric All-Electric All-Electric All-Electric	Green McCreary Pulaski Russell Taylor Total Bracken Fleming Mason Robertson Total Lee Total Bullitt Shelby Spencer Total Gallatin Grant Owen Pendleton Total Caldwell Christian Crittenden Hopkins Livingston Lyon Muhlenberg Total Henry Oldham Trimble	0 1 3 3 7 0 1 1 0 0 0 1 1 0 0 0 0 0 0 0 0 0 0 0	0 0 0 0 0 0 0 0 0 0 0 0 0 0 0 0 0 0 0	0 0 0 0 0 0 0 0 0 0 0 0 0 0 0 0 0 0 0	0 0 0 0 0 0 0 0 0 0 0 0 0 0 0 0 0 0 0	0 0 0 0 0 0 0 0 0 0 0 0 0 0 0 0 0 0 0	0
Middle KY Multi-Purpose CAA NKCAC Pennyrile Tri County West Kentucky	All-Electric All-Electric All-Electric All-Electric	Green McCreary McCreary Pulaski Russell Taylor Total Bracken Fleming Mason Robertson Total Lee Total Bullitt Shelby Spencer Total Carlotal Gallatin Grant Owen Pendleton Total Livingston Livingston Livingston Lyon Muhlenberg Total Henry Oldham Trimble Total Ballard Ballard	0 1 3 3 7 0 0 1 1 0 0 0 0 1 1 0 0 0 0 0 0 0 0 0	0 0 0 0 0 0 0 0 0 0 0 0 0 0 0 0 0 0 0	0 0 0 0 0 0 0 0 0 0 0 0 0 0 0 0 0 0 0	0 0 0 0 0 0 0 0 0 0 0 0 0 0 0 0 0 0 0	0 0 0 0 0 0 0 0 0 0 0 0 0 0 0 0 0 0 0	0
Middle KY Multi-Purpose CAA NKCAC Pennyrile	All-Electric All-Electric All-Electric All-Electric All-Electric	Green McCreary McCreary Pulaski Russell Taylor Total Bracken Fleming Mason Robertson Total Lee Total Builit Shelby Spencer Total Gallatin Grant Owen Pendleton Total Christian Crittenden Hopkins Livingston Lyon Muhlenberg Total Henry Oldham Trimble Total Builit Henry Oldham Total	0 1 3 3 0 0 3 3 7 0 0 0 0 0 0 0 0 0 0 0 0 0	0 0 0 0 0 0 0 0 0 0 0 0 0 0 0 0 0 0 0	0 0 0 0 0 0 0 0 0 0 0 0 0 0 0 0 0 0 0	0 0 0 0 0 0 0 0 0 0 0 0 0 0 0 0 0 0 0	0 0 0 0 0 0 0 0 0 0 0 0 0 0 0 0 0 0 0	0
Middle KY Multi-Purpose CAA NKCAC Pennyrile Tri County West Kentucky	All-Electric All-Electric All-Electric All-Electric All-Electric	Green McCreary McCreary Pulaski Russell Taylor Total Bracken Fleming Mason Robertson Total Lee Total Bullitt Shelby Spencer Total Carlotal Gallatin Grant Owen Pendleton Total Livingston Livingston Livingston Lyon Muhlenberg Total Henry Oldham Trimble Total Ballard Ballard	0 1 3 3 7 0 0 1 1 0 0 0 0 1 1 0 0 0 0 0 0 0 0 0	0 0 0 0 0 0 0 0 0 0 0 0 0 0 0 0 0 0 0	0 0 0 0 0 0 0 0 0 0 0 0 0 0 0 0 0 0 0	0 0 0 0 0 0 0 0 0 0 0 0 0 0 0 0 0 0 0	0 0 0 0 0 0 0 0 0 0 0 0 0 0 0 0 0 0 0	0

Denial Reason	# Apps (Aug.)
Exceeds Maximum Number of Applications	4
System Message: The request was rejected by the vendor because of the following reason: Error: Account is a FINAL ACCOLINT	12
System Message: The request was rejected by the vendor because of the following reason: Error: Electric service is disconnected	2
System Message: The request was rejected by the vendor because of the following reason: Input Error: Account pumber is NOT VALID.	1





KY Utilties

Attn: Gus Thomas

Amount Due	\$1,619.49
Invoice #	KU-092022-01
Invoice Date	10/15/22
Invoice Period	September 2022

Description	Budget	Current	YTD	Remaining
CAK Admin				
Staffing	\$23,700.71	\$1,188.42	\$12,885.77	\$10,814.94
Legal	\$3,742.22	\$0.00	\$0.00	\$3,742.22
IT R&M	\$34,174.23	\$0.00	\$6,315.23	\$27,859.00
Other Expenses	\$4,740.14	\$881.07	\$3,864.56	\$875.58
Total	\$66,357.30	\$2,069.49	\$23,065.56	\$43,291.74
CAA Admin	\$74,058.70	-\$450.00	\$52,681.04	\$21,377.66
Slot Maintenance Fees @ \$25/slot	\$80,775.00	\$0.00	\$80,775.00	\$0.00
Slots Filled	3,231	-	3,231	-
Total	\$221,191.00	\$1,619.49	\$156,521.60	\$64,669.40

Please make checks payable to Community Action Kentucky, Inc. and include the Invoice Number.

KU HEA

FFY 22 (10/1/2021-9/30/2022)

Summary
Program Participants
Program Applicants
Denied Applicants

# Apps (Sept.)	# Apps
144	3,806
201	7,145
23	513

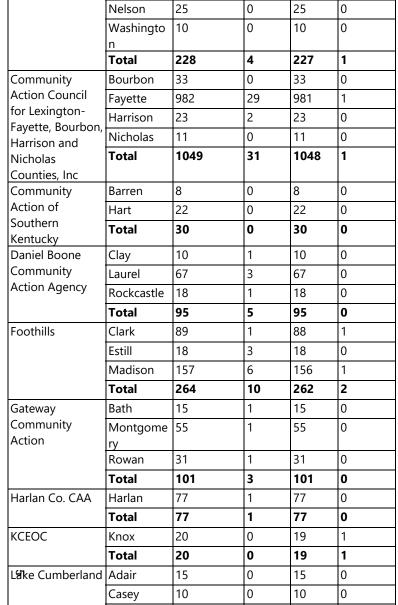
			All-Ele	ctric	
Agency	County	Allocated	Used (Sept.)	Used	Unused
Audubon Area	Henderson	18	0	17	1
Community	McLean	14	1	14	0
Services	Ohio	29	0	29	0
	Union	31	0	31	0
	Webster	15	1	15	0
	Total	107	2	106	1
Bell-Whitley	Bell	78	0	78	0
	Whitley	21	0	21	0
	Total	99	0	99	0
Blue Grass	Anderson	43	0	43	0
Community	Boyle	79	3	79	0
Action	Franklin	20	0	20	0
Partnership	Garrard	25	0	25	0
	Jessamine	24	0	24	0
	Lincoln	24	0	24	0
	Mercer	50	2	50	0
	Scott	153	3	153	0
	Woodford	66	0	65	1
	Total	484	8	483	1
Central Kentucky	Grayson	16	0	16	0
Community	Hardin	133	3	132	1
Action Council,	Larue	21	1	21	0
Inc.	Marion	23	0	23	0



As of 10/15/2022 Page 1 of 8

KU HEA

FFY 22 (10/1/2021-9/30/2022)

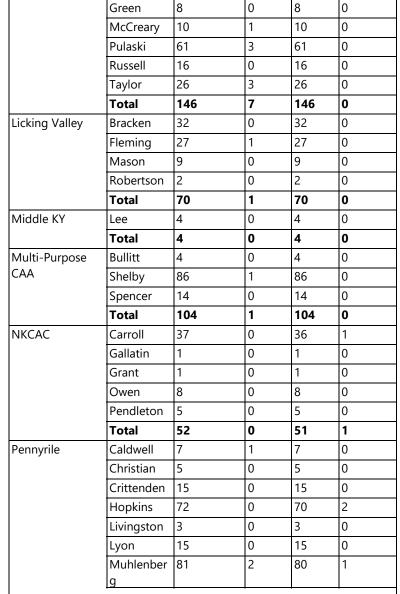




As of 10/15/2022 Page 2 of 8

KU HEA

FFY 22 (10/1/2021-9/30/2022)





As of 10/15/2022 Page 3 of 8

KU HEA

FFY 22 (10/1/2021-9/30/2022)



	Total	198	3	195	3
Tri County	Henry	25	0	25	0
	Oldham	43	1	43	0
	Trimble	8	0	8	0
	Total	76	1	76	0
West Kentucky	Ballard	13	0	12	1
Allied Services,	Hickman	9	0	9	0
Inc.	McCracken	4	0	4	0
	Total	26	0	25	1
Grand Total		3230	77	3218	12

Agency	Benefit Type	County		On Waitlist (Sept.)	On Waitlist	Approved (Sept.)	Approved	Withdrawn (Sept.)	Withdrawn	Rejected (Sept.)		Removed (Sept.)	Removed
Audubon Area	All-Electric	Henderson	1	0	40	0	0	0	0	1	2	1	3
Community		McLean	0	0	108	0	0	0	0	0	1	1	4
Services		Ohio	0	0	37	0	0	0	0	0	3	0	7
		Union	0	0	1	1	1	0	0	0	3	0	7
		Webster	0	0	33	0	0	0	0	0	2	1	5
		Total	1	0	219	1	1	0	0	1	11	3	26
Bell-Whitley	All-Electric	Bell	0	0	105	0	0	0	0	0	2	0	4
		Whitley	0	0	44	0	0	0	0	0	1	0	0
		Total	0	0	149	0	0	0	0	0	3	0	4
Blue Grass	All-Electric	Anderson	0	0	17	0	0	0	0	0	2	0	7
Community		Boyle	0	0	48	0	0	0	0	0	7	1	15
Action		Franklin	0	0	3	0	0	0	0	0	1	0	3
Partnership		Garrard	0	1	7	0	0	0	0	0	0	0	5
		Jessamine	0	0	7	0	0	0	0	0	0	0	0
		Lincoln	0	0	35	0	0	0	0	0	2	0	5
		Mercer	0	0	18	0	0	0	0	0	1	2	2
		Scott	0	0	22	0	0	0	0	0	8	3	28
		Woodford	1	0	0	0	0	0	0	0	2	1	8
		Total	1	1	157	0	0	0	0	0	23	7	73
Central Kentucky	All-Electric	Grayson	0	0	0	0	0	0	0	0	3	0	3

As of 10/15/2022 Page 4 of 8

KU HEA

FFY 22 (10/1/2021-9/30/2022)



1	•												
Community		Hardin	1	0	0	0	0	0	0	0	10	3	17
Action Council,		Larue	0	0	9	0	0	0	0	0	1	1	2
Inc.		Marion	0	0	5	0	0	0	0	0	1	0	0
		Nelson	0	0	3	0	0	0	0	0	2	0	3
		Washingto	0	0	0	0	0	0	0	0	0	0	0
		n											
		Total	1	0	17	0	0	0	0	0	17	4	25
Community	All-Electric	Bourbon	0	0	37	0	0	0	0	0	0	0	10
Action Council		Fayette	1	0	85	0	0	0	1	2	63	22	180
for Lexington- Fayette, Bourbon,		Harrison	0	0	34	0	0	0	0	0	3	2	15
Harrison and		Nicholas	0	0	37	0	0	0	0	0	0	0	2
Nicholas		Total	1	0	193	0	0	0	1	2	66	24	207
Counties, Inc													
Community	All-Electric	Barren	0	0	20	0	0	0	0	0	1	0	1
Action of		Hart	0	0	24	0	0	0	0	0	1	0	1
Southern Kentucky		Total	0	0	44	0	0	0	0	0	2	0	2
Daniel Boone	All-Electric	Clay	0	0	11	0	0	0	0	0	0	1	3
Community		Laurel	0	21	276	2	2	0	0	0	11	2	18
Action Agency		Rockcastle	0	9	15	0	0	0	0	0	1	1	3
		Total	0	30	302	2	2	0	0	0	12	4	24
Foothills	All-Electric	Clark	1	0	60	0	0	0	0	1	4	2	14
		Estill	0	0	48	0	0	0	0	0	3	2	6
		Madison	1	0	125	0	0	0	0	2	19	3	40
		Total	2	0	233	0	0	0	0	3	26	7	60
Gateway	All-Electric	Bath	0	0	66	0	0	0	0	0	4	1	6
Community		Montgome	0	0	24	0	0	0	0	0	1	1	2
Action		ry											
		Rowan	0	0	37	0	0	0	0	0	1	1	3
		Total	0	0	127	0	0	0	0	0	6	3	11
Harlan Co. CAA	All-Electric	Harlan	0	0	110	0	0	0	0	0	3	1	15
		Total	0	0	110	0	0	0	0	0	3	1	15
KCEOC	All-Electric	Knox	1	0	12	0	0	0	0	1	2	1	3

51 of 95

As of 10/15/2022 Page 5 of 8

KU HEA

FFY 22 (10/1/2021-9/30/2022)



		Total	1	0	12	0	0	0	0	1	2	1	3
ake Cumberland	All-Electric	Adair	0	0	56	0	0	0	0	0	1	0	4
		Casey	0	0	35	0	0	0	0	0	1	0	4
		Green	0	0	50	0	0	0	0	0	0	0	2
		McCreary	0	0	7	0	0	0	0	0	1	1	1
		Pulaski	0	0	169	0	0	0	0	1	8	1	20
		Russell	0	0	130	0	0	0	0	0	1	0	3
		Taylor	0	0	106	0	0	0	0	0	3	3	12
		Total	0	0	553	0	0	0	0	1	15	5	46
icking Valley	All-Electric	Bracken	0	0	16	0	0	0	0	0	4	0	4
		Fleming	0	0	13	0	0	0	0	0	1	1	8
		Mason	0	0	0	0	0	0	0	0	0	0	0
		Robertson	0	0	7	0	0	0	0	0	0	0	1
		Total	0	0	36	0	0	0	0	0	5	1	13
Middle KY	All-Electric	Lee	0	0	65	0	0	0	0	0	0	0	0
		Total	0	0	65	0	0	0	0	0	0	0	0
•	Bullitt	0	0	0	0	0	0	0	0	1	0	0	
CAA		Shelby	0	0	6	0	0	0	0	0	3	1	8
		Spencer	0	0	6	0	0	0	0	0	0	0	1
		Total	0	0	12	0	0	0	0	0	4	1	9
NKCAC	All-Electric	Carroll	1	0	90	0	0	0	0	1	3	1	15
		Gallatin	0	0	0	0	0	0	0	0	0	0	0
		Grant	0	0	0	0	0	0	0	0	0	0	0
		Owen	0	0	7	0	0	0	0	0	0	0	3
		Pendleton	0	0	1	0	0	0	0	0	1	0	1
		Total	1	0	98	0	0	0	0	1	4	1	19
Pennyrile	All-Electric	Caldwell	0	0	0	0	0	0	0	0	0	1	2
		Christian	0	0	3	0	0	0	0	0	1	0	1
		Crittenden	0	0	12	0	0	0	0	0	4	0	1
		Hopkins	2	0	0	0	0	0	0	0	11	0	6
		Livingston	0	0	12	0	0	0	0	0	0	0	1
		Lyon	0	0	9	0	0	0	0	0	1	0	0

As of 10/15/2022 Page 6 of 8

KU HEA

FFY 22 (10/1/2021-9/30/2022)



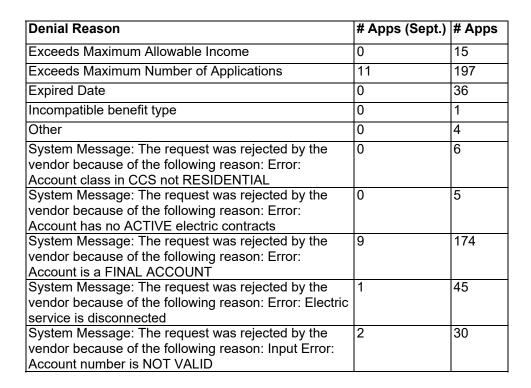
		Muhlenber	1	0	162	0	0	0	0	2	22	2	20
		g											
		Total	3	0	198	0	0	0	0	2	39	3	31
Tri County	All-Electric	Henry	0	0	5	0	0	0	0	0	8	0	6
		Oldham	0	0	36	0	0	0	0	0	2	1	4
		Trimble	0	0	19	0	0	0	0	0	2	0	2
		Total	0	0	60	0	0	0	0	0	12	1	12
West Kentucky	All-Electric	Ballard	1	0	90	0	0	0	0	1	7	1	3
Allied Services,		Hickman	0	0	145	0	0	0	0	0	3	0	2
Inc.		McCracken	0	0	0	0	0	0	0	0	0	0	2
		Total	1	0	235	0	0	0	0	1	10	1	7
Grand Total			12	31	2820	3	3	0	1	12	260	67	587

Agency	Benefit Type	County	Enrolled (Sept.)	Enrolled	On Waitlist (Sept.)	On Waitlist	Approved (Sept.)	Approved	Withdrawn (Sept.)	Withdrawn	Rejected (Sept.)	Rejected	Removed (Sept.)	Removed
Central Kentucky	All-Electric		0	0	0	0	0	1	0	0	0	0	0	0
Community		Total	0	0	0	0	0	1	0	0	0	0	0	0
Action Council,														
Inc.														
NKCAC	All-Electric	Campbell	0	0	0	0	0	1	0	0	0	0	0	0
		Kenton	0	0	0	0	0	1	0	0	0	0	0	0
		Total	0	0	0	0	0	2	0	0	0	0	0	0
Grand Total			0	0	0	0	0	3	0	0	0	0	0	0

As of 10/15/2022 Page 7 of 8

KU HEA

FFY 22 (10/1/2021-9/30/2022)





As of 10/15/2022 Page 8 of 8

5.	Agendas of any meeting between the administrator and utility, including any discussed or proposed program changes.
	changes.

2021-2022 LG&E and KU Home Energy Assistance Program Meetings and Discussions

Date: December 6, 2021 Method: Email with CAK Topic: Program benefits

Program Changes: Updated Exhibit A to reflect increase of shareholder contributions by 7% for both KU and LG&E programs as agreed to in 2020 rate case settlement. Also included surplus of \$100,000 in

administrative fees for both KU and LG&E

Date: February 2, 2022 Method: Email with CAK Topic: Slot reallocation

Program Changes: Agreed for CAK to move a small number of combo electric/gas slots to all electric

slots within the same agency

Date: February 4, 2022 Method: Email with CAK Topic: Slot reallocation

Program Changes: CAK notified LG&E and KU that gas only slots were reallocated from one agency to

another during initial enrollment phase due to difficulty filling gas only slots

Date: February 16, 2022 Method: Email with CAK Topic: Slot reallocation

Program Changes: Agreed for CAK to move gas only slots to electric only slots within the same customer

area

Date: March 8, 2022 Method: In person

Topic: Introductions and program overview

Program Changes: None

Date: March 24, 2022 Method: Email with CAK Topic: Slot reallocation

Program Changes: CAK requested to reallocate combination electric/gas slots to electric only to cover

approved applications on the waitlist

Date: August 12, 2022 Method: Email with CAK

Topics: Program funding and slots for 2022-2023 HEA Program

Program Changes: Will send initial program funding Exhibit A documents for LG&E and KU HEA

programs.

Kentucky Utilities Company HEA Annual Report 12 Months Ending September 2022 Case No. 2019-00366

6. The following information for all residential customers, annually and by month:

Electric Only

	a. Average	Balance Amount ¹	b. <i>i</i>	Average Monthly Bill Amount ²		Average Monthly Payment Amount	d. Average Monthly Usage - Electric kWh ²	e. Termination Notices Issued	f. Service Terminations	g. Amount of unique customers receiving a termination notice for nonpayment (i.e., if a customer receives one or more termination notices, this customer would only be counted as one)	h. Amount of unique customers with service terminated for nonpayment (i.e., if a customer has service terminated once, this customer would only be counted as one)
Oct-21	\$	138.16	\$	101.11	Ś	172.30	813	57,128	4,839	57,086	4,832
Nov-21	Ś	124.82		110.99		150.98	897	48,510	3,811	48,462	3,811
Dec-21	\$	171.24		147.78		166.25	1,218	49,978	3,345	49,952	3,340
Jan-22	, \$	206.62		177.49		193.01	1,472	63,458	3,198	61,758	3,193
Feb-22	\$	222.15	\$	184.11	\$	226.35	1,571	62,021	4,267	61,959	4,263
Mar-22	\$	204.58	\$	146.93	\$	224.29	1,189	69,001	6,256	65,228	6,185
Apr-22	\$	153.52	\$	120.41	\$	187.49	952	60,947	5,065	60,895	5,060
May-22	\$	140.22		107.92		165.31	832	61,807	4,613	61,745	4,611
Jun-22	\$	161.38	\$	130.86	\$	159.27	1,043	60,965	4,173	58,986	4,167
Jul-22	\$	177.35	\$	156.91	\$	181.20	1,288	61,788	3,865	61,743	3,863
Aug-22	\$	208.57	\$	161.31	\$	205.59	1,192	72,067	5,622	66,566	5,588
Sep-22	\$	174.47	\$	140.72	\$	202.28	1,065	69,832	4,824	69,755	4,822
Annually	\$	173.61	\$	140.56	\$	186.80	1,128	737,502	53,878	163,049	37,686

Notes:

2. The current monthly amount billed for a customer was used to calculate the averages. The current amount billed includes all charges for customers on:

Electric Tariff Sheet No. 5 Residential Service

Electric Tariff Sheet No. 6 Residential Time-of-Day Energy Service Electric Tariff Sheet No. 7 Residential Time-of-Day Demand Service

^{1.} The total monthly amount billed for a customer was used to calculate the averages. If a residential customer's account includes a GS service for a detached garage and/or an outdoor light, the charges for the GS service and/or outdoor light will be included in the total amount billed. The total amount billed is either the budget amount, if the customer participates in the Company's budget payment plan, or the sum of many items including current charges, arrearages, overpayments, late payment charges, and installment plan agreement.

Kentucky Utilities Company HEA Annual Report 12 Months Ending September 2022 Case No. 2019-00366

7. The information set forth in Item 6 for HEA program participants, annually and by month:

Electric Only

	a. Average	Balance Amount ¹	verage Monthly Bill Amount ²	c. Average Monthly Payment Amount	d. Average Monthly Usage - Electric kWh ²	e. Termination Notices Issued	f. Service Terminations	g. Amount of unique customers receiving a termination notice for nonpayment (i.e., if a customer receives one or more termination notices, this customer would only be counted as one)	h. Amount of unique customers with service terminated for nonpayment (i.e., if a customer has service terminated once, this customer would only be counted as one)
Oct-21	\$	191.89	\$ 105.35	\$ 179.68	852	933	101	933	101
Nov-21	\$	206.19	\$ 124.19	\$ 188.38	1,022	890	103	889	103
Dec-21	\$	237.62	\$ 170.74	\$ 158.68	1,430	803	92	803	92
Jan-22	\$	335.84	\$ 204.51	\$ 125.88	1,716	1,620	92	1,584	92
Feb-22	\$	353.91	\$ 214.73	\$ 144.44	1,853	1,008	85	1,008	84
Mar-22	\$	330.13	\$ 169.19	\$ 144.41	1,389	1,388	107	1,342	105
Apr-22	\$	212.04	\$ 136.33	\$ 134.89	1,096	1,047	77	1,047	77
May-22	\$	149.36	\$ 113.57	\$ 159.96	882	999	96	999	96
Jun-22	\$	191.15	\$ 126.34	\$ 145.95	999	1,209	95	1,175	95
Jul-22	\$	206.25	\$ 145.97	\$ 113.78	1,184	1,313	101	1,312	101
Aug-22	\$	199.92	\$ 151.21	\$ 119.70	1,106	1,042	78	977	77
Sep-22	\$	145.60	\$ 134.84	\$ 111.39	1,012	927	61	923	61
Annually	\$	231.85	\$ 150.33	\$ 137.76	1,218	13,179	1,088	2,763	735

Notes:

1. The total monthly amount billed for a customer was used to calculate the averages. If a residential customer's account includes a GS service for a detached garage and/or an outdoor light, the charges for the GS service and/or outdoor light will be included in the total amount billed. The total amount billed is either the budget amount, if the customer participates in the Company's budget payment plan, or the sum of many items including current charges, arrearages, overpayments, late payment charges, and installment plan agreement.

2. The current monthly amount billed for a customer was used to calculate the averages. The current amount billed includes all charges for customers on:

Electric Tariff Sheet No. 5 Residential Service

Electric Tariff Sheet No. 6 Residential Time-of-Day Energy Service

Electric Tariff Sheet No. 7 Residential Time-of-Day Demand Service

Kentucky Utilities Company HEA Annual Report 12 Months Ending September 2022 Case No. 2019-00366

The average monthly benefit provided to participants through the

8.	program ¹						
		Electric Only					
Oct-21	\$	-					
Nov-21	\$	-					
Dec-21	\$	-					
Jan-22	\$	88.00					
Feb-22	\$	88.00					
Mar-22	\$	88.00					
Apr-22	\$	88.00					
May-22	\$	-					
Jun-22	\$	-					
Jul-22	\$	88.00					
Aug-22	\$	88.00					
Sep-22	\$	88.00					
Annually	\$	616.00					

Note:

1. Program is for seven months of the year.

9. Copies of any outside independent audit conducted during the program year.											

COMMUNITY ACTION KENTUCKY, INC.

FINANCIAL AND COMPLIANCE AUDIT

JUNE 30, 2022

Community Action Kentucky, Inc.

Independent Auditor's Report
with
Audited Financial Statements
and
Supplementary Information

For the Year Ended June 30, 2022

Community Action Kentucky, Inc. Table of Contents June 30, 2022

Independent Auditor's Report	1-3
Financial Statements:	
Statement of Financial Position	4
Statement of Activities	
Statement of Functional Expenses	
Statement of Cash Flows	
Notes to the Financial Statements	8-16
Independent Auditor's Report on Internal Control over Financial Reporting and on	
Compliance and Other Matters Based on an Audit of Financial Statements	
Performed in Accordance with Government Auditing Standards	17-18
Independent Auditor's Report on Compliance for Each Major Program and Report on Internal Control Over Compliance in Accordance with the Uniform	
Guidance	19-20
Supplementary Information	
Schedule of Expenditures of Federal Awards	22
Schedule of Subrecipient Expenditures	23
Notes to the Schedule of Expenditures of Federal Awards	24-25
Schedule of Findings and Questioned Costs	26
Other Supplementary Schedules	27-31
Other Supplementary Schedules	27-31



Independent Auditor's Report

To the Board of Directors Community Action Kentucky, Inc. 101 Burch Court Frankfort, KY 40601

Report on the Audit of the Financial Statements

Opinion

We have audited the accompanying financial statements of Community Action Kentucky, Inc. (a nonprofit organization), which comprise the statement of financial position as of June 30, 2022, and the related statements of activities, functional expenses, and cash flows for the year then ended and the related notes to the financial statements.

In our opinion, the accompanying financial statements present fairly, in all material respects, the financial position of Community Action Kentucky, Inc. as of June 30, 2022, and the changes in its net assets and its cash flows for the year then ended in accordance with accounting principles generally accepted in the United States of America.

Basis for Opinion

We conducted our audit in accordance with auditing standards generally accepted in the United States of America (GAAS) and the standards applicable to financial audits contained in *Government Auditing Standards*, issued by the Comptroller General of the United States (*Government Auditing Standards*). Our responsibilities under those standards are further described in the Auditor's Responsibilities for the Audit of the Financial Statements section of our report. We are required to be independent of Community Action Kentucky, Inc. and to meet our other ethical responsibilities, in accordance with the relevant ethical requirements relating to our audit. We believe that the audit evidence we have obtained is sufficient and appropriate to provide a basis for our audit opinion.

Change in Accounting Principle

As discussed in Note 15 to the financial statements, in fiscal year ended June 30, 2022, the Agency adopted various new accounting guidance that had no financial statement effect. Our opinion is not modified with respect to these matters.

Responsibilities of Management for the Financial Statements

Management is responsible for the preparation and fair presentation of these financial statements in accordance with accounting principles generally accepted in the United States of America, and for the design, implementation, and maintenance of internal control relevant to the preparation and fair presentation of financial statements that are free from material misstatement, whether due to fraud or error.

In preparing the financial statements, management is required to evaluate whether there are conditions or events, considered in the aggregate, that raise substantial doubt about Community Action Kentucky, Inc.'s ability to continue as a going concern for one year after the date that the financial statements are issued.

To the Board of Directors Community Action Kentucky, Inc. March 20, 2023 Page 2 of 3

Auditor's Responsibility for the Audit of the Financial Statements

Our objectives are to obtain reasonable assurance about whether the financial statements as a whole are free from material misstatement, whether due to fraud or error, and to issue an auditor's report that includes our opinion. Reasonable assurance is a high level of assurance but is not absolute assurance and therefore is not a guarantee that an audit conducted in accordance with GAAS will always detect a material misstatement when it exists. The risk of not detecting a material misstatement resulting from fraud is higher than for one resulting from error, as fraud may involve collusion, forgery, intentional omissions, misrepresentations, or the override of internal control. Misstatements are considered material if there is a substantial likelihood that, individually or in the aggregate, they would influence the judgment made by a reasonable user based on the financial statements.

In performing an audit in accordance with GAAS, we

- exercise professional judgment and maintain professional skepticism throughout the audit.
- identify and assess the risks of material misstatement of the financial statements, whether due to fraud or error, and design and perform audit procedures responsive to those risks. Such procedures include examining, on a test basis, evidence regarding the amounts and disclosures in the financial statements.
- obtain an understanding of internal control relevant to the audit in order to design audit procedures that are appropriate in the circumstances, but not for the purpose of expressing an opinion on the effectiveness of Community Action Kentucky, Inc.'s internal control. Accordingly, no such opinion is expressed.
- evaluate the appropriateness of accounting policies used and the reasonableness of significant accounting estimates made by management, as well as evaluate the overall presentation of the financial statements.
- conclude whether, in our judgment, there are conditions or events, considered in the aggregate, that raise substantial doubt about Community Action Kentucky, Inc.'s ability to continue as a going concern for a reasonable period of time.

We are required to communicate with those charged with governance regarding, among other matters, the planned scope and timing of the audit, significant audit findings, and certain internal control-related matters that we identified during the audit.

Supplementary Information

Our audit was conducted for the purpose of forming an opinion on the financial statements as a whole. The accompanying Schedule of Expenditures of Federal Awards is presented for purposes of additional analysis as required by the audit requirements of Title 2 U.S. Code of Federal Regulations (CFR) Part 200, *Uniform Administrative Requirements, Cost Principles, and Audit Requirements for Federal Awards* (Uniform Guidance) and is not a required part of the financial statements. Such information is the responsibility of management and was derived from and relates directly to the underlying accounting and other records used to prepare the financial statements. The information has been subjected to the auditing procedures applied in the audit of the financial statements and certain additional procedures, including comparing and reconciling such information directly to the underlying accounting and other records used to prepare the financial statements or to the financial statements themselves, and other additional procedures in accordance with GAAS. In our opinion, the Schedule of Expenditures of Federal Awards is fairly stated, in all material respects, in relation to the financial statements as a whole.

To the Board of Directors Community Action Kentucky, Inc. March 20, 2023 Page 3 of 3

Other Reporting Required by Government Auditing Standards

In accordance with *Government Auditing Standards*, we have also issued our report dated March 15, 2023, on our consideration of Community Action Kentucky, Inc.'s internal control over financial reporting and on our tests of its compliance with certain provisions of laws, regulations, contracts, and grant agreements and other matters. The purpose of that report is to describe the scope of our testing of internal control over financial reporting and compliance and the results of that testing, and not to provide an opinion on the effectiveness of Community Action Kentucky, Inc.'s internal control over financial reporting or on compliance. That report is an integral part of an audit performed in accordance with *Government Auditing Standards* in considering Community Action Kentucky, Inc.'s internal control over financial reporting and compliance.

Calhoun & Company, PLLC

Hopkinsville, Kentucky

March 20, 2023

Community Action Kentucky, Inc. Statement of Financial Position June 30, 2022

Assets

Current Assets	
Cash & Cash Equivalents	\$ 513,540
Reimbursable Costs	5,447,005
Due from Sub-Recipients	206,636
Accounts Receivable - Other	31,247
Prepaid Expenses	8,336
Total Current Assets	6,206,764
Other Assets	
Investments	925,558
Notes Receivable (Noncurrent)	 1,120
Total Other Assets	 926,678
Property and Equipment	
Property and Equipment Net of Accumulated Depreciation	 1,399,363
Total Property and Equipment	 1,399,363
Total Assets	\$ 8,532,805
Liabilities and Net Assets	
Current Liabilities	
Accounts Payable	\$ 5,289,823
Accrued Liabilities	130,315
Deferred Revenue	351,358
Total Current Liabilities	 5,771,496
Long Term Liabilities	
Total Liabilities	 5,771,496
Net Assets	
Without Donor Restrictions	2,614,417
With Donor Restrictions	146,892
Total Net Assets	2,761,309
Total Liabilities and Net Assets	\$ 8,532,805

Community Action Kentucky, Inc. Statement of Activities For the Year Ended June 30, 2022

	ithout Donor Restrictions	With Donor Restrictions		Total	
Revenue and Support:					
Grants/Contracts	\$ -	\$	124,974,219	\$	124,974,219
Dues	41,545				41,545
Rental Income	23,160				23,160
Investment Income	(135,319)				(135,319)
Other	355,244				355,244
Net Assets Released From Restrictions	 124,827,327		(124,827,327)		
Total Revenue and Support	 125,111,957		146,892		125,258,849
Expenses:					
Programs					
RCAP	628,795		-		628,795
LIHEAP	101,741,327		-		101,741,327
LIHWAP	16,947,103		-		16,947,103
WX	98,590		-		98,590
CSBG	228,471		-		228,471
OCS	401,947		-		401,947
Kynect	4,039,186		-		4,039,186
Other	741,907		-		741,907
Supporting Services	 416,785				416,785
Total Expenses	125,244,111				125,244,111
Increase (Decrease) in Net Assets	(132,154)		146,892		14,738
Net Assets at Beginning of the Year	 2,746,571				2,746,571
Net Assets at End of Year	\$ 2,614,417	\$	146,892	\$	2,761,309

Community Action Kentucky, Inc. Statement of Functional Expenses For the Year Ended June 30, 2022

	RCAP	LIHEAP	LIHWAP	WX	CSBG	OCS	Kynect	Other	Treasury	Totals
Salaries	\$ 322,098	\$ 222,677	\$ 57,562	\$ 4,299	\$ 85,678	\$ 54,681	\$ 57,541	\$ 38,732	\$ 20,909	\$ 864,177
Fringe Benefits	166,923	113,713	31,138	2,199	43,779	30,368	29,377	22,320	408	440,225
Professional Services	-	-	-	-	-	-	-	6,869	22,008	28,877
Consultants / Contracts	-	55,815	2,710	2,433	7,185	285,500	15,864	2,497	57,553	429,557
Education	2,650	594	-	24	(103)	3,035	-	167	4,748	11,115
Travel In State	32,080	-	-	-	864	2,350	-	-	1,054	36,348
Travel Out of State	10,298	-	-	-	-	-	-	-	-	10,298
Meeting	-	-	-	-	-	450	-	-	71,835	72,285
Telephone	480	-	-	-	-	-	300	-	-	780
Postage	-	-	-	-	11	-	155	-	-	166
Office Exp & Supplies	1,849	70	-	-	-	-	-	-	580	2,499
Equipment	6,926	-	-	-	-	-	-	-	-	6,926
Dues/Fees	(1,457)	-	-	-	-	25	-	-	17,380	15,948
Pollution Insurance	-	-	-	74,120	-	-	-	-	-	74,120
Printing	552	260	-	-	-	-	-	-	50	862
Marketing/Advertising	-	498	-	-	-	-	16,478	178	827	17,981
Repairs & Maintenance	-	-	-	-	-	-	-	-	12,492	12,492
IT Repairs & Maintenance	812	196,263	52,415	14,724	68,971	13,905	386	87,236	16,468	451,180
Depreciation	-	-	-	-	-	-	-	-	138,963	138,963
Interest	-	-	-	-	-	-	-	-	352	352
Other	-	2	-	-	-	1,003	-	-	17,163	18,168
Indirect	85,584	55,278	8,735	791	22,086	10,630	17,282	12,177	24,065	236,628
Subrecipients		101,096,157	16,794,543		-		3,901,803	571,731	9,930	122,374,164
Total Expenses	\$ 628,795	\$ 101,741,327	\$ 16,947,103	\$ 98,590	\$ 228,471	\$ 401,947	\$ 4,039,186	\$ 741,907	\$ 416,785	\$ 125,244,111

Community Action Kentucky, Inc. Statement of Cash Flows For the Year Ended June 30, 2022

Cash Flows From Operating Activities:		
Change in Net Assets	\$	14,738
Adjustments to Reconcile Change in Net Assets		
to Net Cash Provided by Operating Activities:		
Depreciation		158,720
Unrealized Gain on Investments		151,834
Changes in Operating Assets and Liabilities:		
Increase in Reimbursable Costs		(963,791)
Decrease in Sub-recipient Receivables		35,923
Increase in Accounts Receivable - other		(31,247)
Decrease in Prepaid Expenses		25,522
Increase in Accounts Payable		802,322
Decrease in Deferred Revenue		(134,903)
Decrease in Accrued Expenses		(1,833)
Total Adjustments		42,547
Net Cash Provided by Operating Activities		57,285
Cash Flows From Investing Activities:		
Collections of Notes Receivable		1,000
Cash Proceeds from Investments		22,951
Net Increase (Decrease) in Investments		(18,568)
Purchases of Property and Equipment		(11,600)
Net Cash Flows (Used) in Investing Activities		(6,217)
Cash flows From Financing Activities:		
Payments on Debt		
Cash Flows (Used) In Financing Activities		-
Net Increase in Cash		51,068
Cash and Cash Equivalents at Beginning of Year		462,472
Cash and Cash Equivalents at End of Year	\$	513,540
Supplemental Disclosure of Cash Flow Information:		
There were no noncash investing or financing activities for the year ended June 30, 2	022.	
Cash Paid During the Year Ended June 30, 2022 for:		
Interest Paid	\$	-
Income Taxes	\$	-

Note 1 – Organization and Nature of the Operations

Community Action Kentucky, Inc. ("the Agency") (a Kentucky nonprofit organization) is a multi-funded association of twenty-three (23) Community Action Agencies (CAA) in Kentucky. Each of these twenty-three CAA's, has an Executive Director, or its equivalent, who serve as board members for Community Action Kentucky, Inc. The CAA's are the predominate recipients of pass through funds from Community Action Kentucky, Inc. and thus related parties (See Note 11 of this report for further details). The Agency was formed in 1968 to provide a link between the CAA's to better accomplish mutual goals and objectives. The responsibilities of the Agency include the development and administration of grants and contracts providing services in areas such as housing, water, wastewater management, crisis intervention, and low-income home improvements.

In prior years, the organization conducted its activities as Kentucky Association for Community Action, Inc. (KACA). In October 2007, the board approved, and the state granted a change of name to Community Action Kentucky, Inc.

The primary sources for flow through of funds are the Cabinet for Health and Family Services, State of Kentucky, and W.S.O.S. Community Action Commission.

The following programs are administered by the Agency:

Low Income Home Energy Assistance (LIHEAP)

The LIHEAP Grant is provided by the Kentucky Cabinet for Health and Family Services, Department of Social Insurance, to provide energy services including assistance with payment of utility bills, limited repairs of heating systems and provision of fuel, heaters, blankets, and certain other commodities. The Agency serves as a pass-through agency with the program services being provided by 23 sub-recipient organizations.

Low Income Household Water Assistance Program (LIHWAP)

The LIHWAP Grant is provided by the Kentucky Cabinet for Health and Family Services, to provide water and sewer cost services. The Agency serves as a pass-through agency with the program services.

Water and Wastewater Program (RCAP)

The RCAP Grant is funded by an award from the U.S. Department of Health and Human Services, Office of Community Services. The WSOS Community Action, Inc., sponsor for the Great Lakes Rural Network, Inc., has contracted with the Agency to assist low-income families, small communities, and local officials to deal with water and wastewater problems affecting the poor. The water and wastewater program has activities in Illinois, Indiana, Kentucky, Michigan, Ohio, West Virginia, and Wisconsin.

Kynect Program

The Kynect Program provides assistance in applying for health insurance.

Home Energy Assistance Programs

The Agency, in conjunction with Community Action Agencies, operates energy assistance programs with multiple utilities that help households with utility benefits during the year.

Weatherization

The Weatherization program is funded by the federal Department of Energy (DOE) and, upon approval by CHFS, by a 15% transfer from the Low-Income Home Energy Assistance Program (LIHEAP) to Weatherization. The program is administered by the Kentucky Housing Corporation.

Note 2 – Summary of Significant Accounting Principles

<u>Basis of Presentation</u> – The financial statements are prepared using the accrual basis of accounting. Revenues and the related assets are recognized when earned rather than when received. Expense and the related liabilities are recognized when incurred rather than when the disbursements are made.

Resources are classified for accounting and financial reporting purposes into categories established according to their nature and purposes to ensure observance of limitations and restrictions placed on their use. The assets, liabilities, and net assets of the Agency are reported in two categories as follows:

Net Assets Without Donor Restrictions – Net assets available for use in general operations and not subject to donor restrictions. The only limits on net assets without donor restrictions are those resulting from the nature of the Agency and its purposes.

Net Assets With Donor Restrictions – Net assets subject to donor-imposed restrictions. Some donor-imposed restrictions are transitory in nature, such as those that will be met by the passage of time other events specified by the donor. Other donor-imposed restrictions are perpetual in nature, when the donor stipulates those resources be maintained in perpetuity. Donor-imposed restrictions are released when a restriction expires, that is, when the stipulated time period has elapsed, when the stipulated purpose for which the resource was restricted has been fulfilled, or both. The Agency had \$146,892 Net Assets With Donor Restrictions during the year ended June 30, 2022.

<u>Use of Estimates</u> – The preparation of financial statements in conformity with generally accepted accounting principles requires management to make estimates and assumptions that affect the reported amounts of assets and liabilities and disclosures of contingent assets and liabilities at the date of the financial statements. Estimates also affect the reported amounts of revenues and expenses during the reported period. Actual events and results could differ from those assumptions and estimates.

Expenses – Expenses are reported using the accrual basis of accounting.

Revenue Recognition – Program service revenue is considered available for the Agency's general programs unless specifically restricted by donors or grantors. Interest income related to housing notes is recorded when received. Accrued interest on such notes is considered immaterial and is not disclosed. Grant and contract revenue under cost reimbursement grants or contracts is recorded when an expense is incurred for specific grant or contract supported programs or projects in a manner defined by applicable grants or contracts. Grant or contract funding received that does not meet the criteria for revenue recognition described above are deferred using the deposit method. Under the deposit method, cash received from grants or contracts is classified as deferred revenue (a refundable deposit) in the liability section of the statements of financial position, and revenue recognition is deferred until the requirements detailed above are met.

<u>Cash and Cash Equivalents</u> – For the purposes of the statement of cash flows, highly liquid investments with an initial maturity of three months or less are considered to be cash equivalents.

Accounts and Notes Receivable – Accounts and notes receivable are stated at their outstanding principal. Both accounts and notes receivable are considered by management to be fully collectible and, accordingly, no allowance for doubtful accounts is considered necessary. In making that determination, management evaluated the financial condition of the borrowers, the estimated value of the underlying collateral and current economic conditions. Based on management's assessment of the credit history and current, the Agency, believes realization of losses, if any, will be immaterial.

Note 2 – Summary of Significant Accounting Principles (Continued)

<u>Accrued Compensation</u> – It is the policy of the Agency that annual leave time is accrued and payable on termination of employment and sick leave is not accrued since it is not paid upon termination of employment. As of June 30, 2022, the Agency had unpaid annual leave and salary of \$81,397.

<u>Functional Expenses</u> – Directly identified expenses are charged to programs and support services. The Agency adheres to the AICPA Industry Audit Guide in reporting expenses by their functional classification. Accordingly, salaries, fringe benefits, professional fees, supplies and other expenses have been allocated to functional classifications based on various factors.

<u>Investments</u> – Investments are presented at their fair value as determined by reference to quoted market prices. Related realized and unrealized gains and losses are reflected in the statement of activities.

<u>Property & Equipment</u> – Property and equipment acquired with unrestricted revenues are stated at cost, if purchased or at fair value at the date of gift, if donated, less accumulated depreciation. Additions with a cost of fair value of less than \$500 are expensed.

Note 3 – Concentrations of Credit Risk

In the current year, a significant amount of funding was provided by a few major contributors. It is always considered reasonably possible that grantors might be lost or funding could be reallocated in the near term. Approximately 99% of the Agency's revenue was earned under various contracts (grants), approximately 95% from US Department of Health and Human Services. The Agency's market is concentrated in the geographic area of Kentucky.

The Agency maintains its cash balances in local bank deposit accounts. The daily balances for most of the year were uncollateralized, and at times were uninsured by as much as \$15,622,717. When the Agency receives funding, it is usually spent within least three days of receipt.

Note 4 – Income Taxes

The Agency is exempt from federal income taxes under Section 501(c)(3) of the Internal Revenue code, except from income derived from unrelated business activities. At June 30, 2022, the Agency has no estimated liability on unrelated business activities. The Agency believes that is has appropriate support for any tax position taken, and as such, does not have any uncertain tax positions that are material to the financial statements. The Agency's Federal Exempt Organization Business Income Tax Return (Form 990) for 2020, 2019, and 2018 are subject to examination by the IRS, generally for three years after they were filed.

Note 5 – Investments

Community Action Kentucky, Inc. determines fair value based on the price that would be received to sell the asset or paid to transfer the liability to a market participant. Investments consisted of the following at June 30, 2022:

		Fair
	Cost	 Value
Stocks	\$ 409,646	\$ 358,078
Stock Funds	165,881	160,049
Bond Funds	460,376	 407,431
Total	\$ 1,035,903	\$ 925,558

A three-tier fair value hierarchy prioritizes the inputs used in measuring fair value. These tiers include the following categories:

- Level 1: Quoted market prices in active markets for identical assets or liabilities. An active market for the asset or liability is a market in which the transaction for the asset or liability occurs with sufficient frequency and volume to provide pricing information on an ongoing basis.
- Level 2: Observable market-based inputs or unobservable inputs that are corroborated by market data, such as quoted prices for similar assets or liabilities or model-derived valuations.
- Level 3: Unobservable inputs that are not corroborated by market data. These inputs reflect an Agency's own assumptions about the assumptions a market participant would use in pricing the asset or liability.

The asset or liability's fair value measurement level within the fair value hierarchy is based on the lowest level of any input that is significant to the fair value measurement. The standard requires certain valuation methodologies be used for instruments measured at fair value on a recurring basis and recognized in the Agency's statement of financial position, as well as the general classification of such instruments pursuant to the above valuation hierarchy. All investments are Level 1 investments.

At June 30, 2022, the Agency's trading securities had a fair value of \$925,558, of which, all was determined based on quoted prices in active markets for identical assets (Level 1).

Realized and unrealized gains and losses included in the change in net assets for the year ended June 30, 2022 are reported in the accompanying statement of activities as follow:

Interest & Dividend Income	\$ 22,951
Realized Gains(Losses)	(6,436)
Unrealized Gains(Losses)	 (151,834)
Total Investment Income	\$ (135,319)

Note 6 – Notes Receivable

The unpaid notes receivable balance was comprised of one revolving loan totaling \$1,120 and management considers it to be noncurrent.

Note 7 – Property and Equipment

Property and equipment consisted of the following at June 30, 2022:

Land	\$ 105,287
Office Equipment	1,477,111
Building	780,540
Total Depreciable Assets	2,362,938
Less: Accumulated Depreciation	(963,575)
Net Property, Plant & Equipment	\$ 1,399,363

Depreciation is computed using the straight-line method over the estimated useful life of the respective asset. Depreciation expense totaled \$158,724, of which \$138,963 was direct and \$19,761 was included in indirect expenses for the year ended June 30, 2022.

Note 8 – Multi-Employer Plans

Plan Description

In connection with the Agency's agreements with Kentucky Retirement Systems – County Employee Retirement System (CERS) and the Insurance Trust Fund (ITF), the Agency participates with other Agencies in the State in a defined benefit pension plan and post-retirement plan. This multi-employer plan covers all of the Agency's employees who are eligible to participate. The risks of participating in these multi-employer plans are different from single-employer plans in the following aspects:

- 1. Assets contributed to the multi-employer plans by one employer may be used to provide benefits to employees of other participating employers.
- 2. If a participating employer stops contributing to the plan, the unfunded obligations of the plan may be borne by the remaining participating employers.
- 3. If the Agency chooses to stop participating in its multi-employer plan, it may be required to pay those plans an amount based on the unfunded status of the plan, referred to as a withdrawal liability. At this time, the Agency has not established any liabilities because withdrawal from this plan is not probable.

The amount shown below as "actuarial accrued liability" is a standardized disclosure measure of the present value of pension benefits, adjusted for the effects of projected salary increases estimated to be payable in the future as a result of employee service to date. The measure is the actuarial present value of credited projected benefits and is intended to help users assess the System's funding status on a going-concern basis, assess progress made in accumulating sufficient assets to pay benefits when due, and make comparisons among public employee retirement systems (PERS). The measure is independent of the actuarial funding method used to determine contributions to the System.

Note 8 – Multi-Employer Plans (Continued)

Pension Plan

Vesting in the retirement benefit begins immediately upon entry into the System. The participant has a fully vested interest after the completion of sixty months of service, twelve of which are current service. At a minimum, terminated employees are refunded their contributions with credited interest at 3% compounded annually through June 30, 1981, 6% thereafter through June 30, 1986, and 4% thereafter. All required contributions were paid at year end or within thirty (30) days thereafter. The percentage of the Agency's contributions to total employers' contribution in the CERS for the fiscal year ended June 30, 2022, is not known. For the fiscal year ended June 30, 2021, the Agency provided less than 1% of the total contributions to the plan.

The CERS Non-Hazardous total actuarial accrued liability was \$14,941,437,000 and the net assets available for the benefits were \$8,565,652,000 as of June 30, 2021, which is the latest information available.

Post-Employment Retirement Benefits

KRS contributes toward the monthly insurance premium based on years of service and type of service. For participants beginning prior to July 1, 2003, KRS will pay a percentage of the monthly contribution rate for medical insurance coverage. For participants beginning between July 1, 2003 and August 31, 2008, eligibility for insurance benefits shall not be provided until the member has earned at least 120 months of service. For non-hazardous members, KRS will contribute \$10 per month for insurance for each year of earned service. For participants beginning on or after September 1, 2008, eligibility for insurance benefits shall not be provided until the member has earned at least 180 months of service. For non-hazardous members, KRS will contribute \$10 per month for insurance for each year of earned service. The percentage of the Agency's contributions to total employers' contribution in the insurance plan for the fiscal year ended June 30, 2022 is not known. For the fiscal year ended June 30, 2021, the Agency provided less than 1% of the total contributions to the plan.

The ITF Non-Hazardous total actuarial accrued liability was 5,161,251,000 and the net assets available for the benefits was \$3,246,801,000 as of June 30, 2021, which is the latest information available.

Other Information

The Agency's participation in the plan for the years ended June 30, 2022 and 2021 is outlined in the table below. The "EIN/Pension Plan Number" column provides the Employee Identification Number (EIN) and the three-digit plan number assigned to the plan by the Internal Revenue Service.

Form 5500 is not required for this plan.

Unless otherwise noted, the most recent "Pension Protection Act (PPA) Zone Status" available in 2022 and 2021 is for the plan's year end at June 30, 2021 and 2020, respectively. The zone status is based on information that the Agency received from the Plan. A plan in the "red" zone has been determined to be in "critical status", based on the criteria established in the Tax Code and is generally less than 65% funded. A plan in the "yellow" zone has been determined to be in "endangered status", based on criteria established in the Tax Code and is generally less than 80% funded. A plan in the "green" zone is generally at least 80% funded.

Note 8 – Multi-Employer Plans (Continued)

The "FIP/RP Status Pending / Implemented" column indicates a plan for which a financial improvement plan (FIP), as required under the Code to be adopted by a plan in the "yellow" zone, or a Rehabilitation Plan (RP), as required under the Code to be adopted by a plan in the "red" zone, is either pending or has been implemented.

The "Surcharge Imposed" column indicates whether the Agency's contribution rate for 2022 included an amount in addition to the contribution rate specified in the applicable collective bargaining agreement, as imposed by a plan in "critical status", in accordance with the requirements of the Code. The last column lists the expiration dates of the collective bargaining agreements to which the plan is subject. Finally, there have been no significant changes that affect the comparability of 2022 and 2021 contributions.

										Expiration Date
		PPA Zone	Status	FIP/RP Status	Co	ntribution	ıs o	fAgency		of Collective
Pension	EIN/Pension	June 3	30,	Pending/	June 30,),	Surcharge	Bargaining
Fund	Plan Number	2021	2020	Implemented		2022	2 2021		Imposed	Agreement
KRS - CERS	32-0041688	Red	Red	N/A	\$	188,226	\$	167,271	N/A	N/A
KRSITF	01-0913714	Red	Red	N/A	\$	46,422	\$	41,255	N/A	N/A

Note 9 – Non-Compliance with Grantor or Donor Restrictions

Financial awards from federal, state, and local governmental entities in the form of grants are subject to specific audit. Such audits could result in claims against the Agency for disallowed costs or noncompliance with grantor restrictions. No provision has been made for any liabilities that may arise from such audits since the amounts, if any, cannot be determined. However, management believes that if such audits arise, all steps have been followed to ensure compliance with each grantor or donor restrictions as defined by contractual agreements as of June 30, 2022.

Note 10 – Related Entities

There are 23 Community Action Agencies that make up 6 congressional districts. Community Action Kentucky, Inc.'s Board of Directors is also the executive director or an authorized agent of one of these 23 community action agencies. The Agency provides technical support, lobbying and administrative support and in return receives membership dues totaling \$39,745 for the year ended June 30, 2022. The Agency has no ownership or voting interests in these local chapters with limited control over how the local chapters carry out certain activities by means of subcontract agreements. Subcontract expense passed-through to related community action agencies totaled \$122,380,659, of which \$117,890,700 was federal funds for the year ended June 30, 2022.

Note 11 – Liquidity

Financial assets available for general expenditure that is, without donor or other restrictions limiting their use, within one year of June 30, 2022 are:

Financial Assets	
Cash & Cash Equivalents	\$ 513,540
Reimbursable Costs	5,447,005
Due from Sub-recipients	206,636
Prepaid Expenses	8,336
Total Financial Assets	\$ 6,175,517
Less financial assets held to meet donor imposed restrictions	-
Less financial assets not available within one year	-
Less board designated funds	
Amounts available for general expenses within one year	\$ 6,175,517

Note 12 – Subsequent Events

Management did not indicate financially impacting information regarding subsequent events. Subsequent events were evaluated through March 20, 2023, which is the date the financial statements were available to be issued. Material subsequent events, if any, are disclosed in a separate footnote to these financial statements.

Note 13 – Net Assets

Net assets consist of the following at June 30, 2022:

Net Assets Without Donor Restrictions	
Undesignated	\$1,215,054
Net Investment in Property and Equipment	1,399,363
Total Net Assets Without Donor Restrictions	2,614,417
Net Assets With Donor Restrictions Grant Funds with Purpose Restrictions	146,892
Total Net Assets With Donor Restrictions	146,892
Total Net Assets with Donor Restrictions	140,692
Total Net Assets	\$2,761,309

Note 14 – Net Assets, (Continued)

Net Assets Without Donor Restrictions consist of the following:

Undesignated: Undesignated net assets are not restricted by the grantor or donor and are not designated by the Board of Directors. These funds are available to be used at the Board of Director's or Management's discretion for the general operation of the Agency.

Net Investment in Property and Equipment: Fixed assets that are not restricted by the grantor or donor and are not designated by the Board of Directors are considered a net investment in property and equipment.

Net Assets With Donor Restrictions consist funds that had not been spent as of June 30, 2022 for programs that have a different period than the agency.

Note 15 – Change in Accounting Principles

For fiscal year ended June 30, 2022, the following accounting standards were implemented by the Agency. The Agency has assessed the new standards and has determined that there was no financial statement impact.

- ASU 2018-15 Customer's Accounting for Implementation Costs Incurred in a Cloud Computing Arrangement That is a Service Contract

 ASU 2018-16 Inclusion of the Secured Overnight Financing Rate (SOFR) Overnight Index Swap (OIS) Rate as a Benchmark Interest Rate for Hedge Accounting Purposes

 ASU 2018-17 Consolidation (Topic 810): Targeted Improvements to Related Party Guidance for Variable Interest Entities

 ASU 2018-18 Collaborative Arrangements (Topic 808), Clarifying the Interaction between Topic 808 and Topic 606

 ASU 2019-02 Improvements to Accounting for Costs of Films and License Agreements for Program Materials
- ASU 2021-01 Reference Rate Reform
- ASU 2021-02 Franchisors Revenue from Contracts with Customers (Subtopic 952-606), Practical Expedient



Independent Auditor's Report on Internal Control over Financial Reporting and on Compliance and Other Matters Based on an Audit of Financial Statements Performed in Accordance with Government Auditing Standards

To the Board of Directors Community Action Kentucky, Inc. 101 Burch Court Frankfort, KY 40601

We have audited, in accordance with the auditing standards generally accepted in the United States of America and the standards applicable to financial audits contained in *Government Auditing Standards* issued by the Comptroller General of the United States, the financial statements of Community Action Kentucky, Inc. (a nonprofit organization), which comprise the statement of financial position as of June 30, 2022, and the related statements of activities, functional expenses and cash flows for the year then ended, and the related notes to the financial statements, and have issued our report thereon dated March 15, 2023.

Internal Control over Financial Reporting

In planning and performing our audit of the financial statements, we considered Community Action Kentucky, Inc.'s internal control over financial reporting (internal control) as a basis for designing procedures that are appropriate in the circumstances for the purpose of expressing our opinion on the financial statements, but not for the purpose of expressing an opinion on the effectiveness of Community Action Kentucky, Inc.'s internal control. Accordingly, we do not express an opinion on the effectiveness of the Organization's internal control.

A deficiency in internal control exists when the design or operation of a control does not allow management or employees, in the normal course of performing their assigned functions, to prevent, or detect and correct, misstatements on a timely basis. A material weakness is a deficiency, or a combination of deficiencies, in internal control, such that there is a reasonable possibility that a material misstatement of the entity's financial statements will not be prevented or detected and corrected on a timely basis. A significant deficiency is a deficiency, or a combination of deficiencies, in internal control that is less severe than a material weakness, yet important enough to merit attention by those charged with governance.

Our consideration of internal control was for the limited purpose described in the first paragraph of this section and was not designed to identify all deficiencies in internal control that might be material weaknesses or significant deficiencies. Given these limitations, during our audit we did not identify any deficiencies in internal control that we consider to be material weaknesses. However, material weaknesses may exist that have not been identified.

Compliance and Other Matters

As part of obtaining reasonable assurance about whether Community Action Kentucky, Inc.'s financial statements are free from material misstatement, we performed tests of its compliance with certain provisions of laws, regulations, contracts, and grant agreements, noncompliance with which could have a direct and material effect on the determination of financial statement amounts. However, providing an opinion on compliance with those provisions was not an objective of our audit, and accordingly, we do

To the Board of Directors Community Action Kentucky, Inc. March 20, 2023 Page 2 of 2

not express such an opinion. The results of our tests disclosed no instances of noncompliance or other matters that are required to be reported under *Government Auditing Standards*.

Purpose of this Report

The purpose of this report is solely to describe the scope of our testing of internal control and compliance and the results of that testing, and not to provide an opinion on the effectiveness of the organization's internal control or on compliance. This report is an integral part of an audit performed in accordance with *Government Auditing Standards* in considering the organization's internal control and compliance. Accordingly, this communication is not suitable for any other purpose.

Calhoun & Company
Hopkinsville, Kentucky

March 20, 2023



Independent Auditor's Report on Compliance for Each Major Program and Report on Internal Control Over Compliance In Accordance with the Uniform Guidance

To the Board of Directors Community Action Kentucky, Inc. 101 Burch Court Frankfort, KY 40601

Report on Compliance for Each Major Federal Program

We have audited Community Action Kentucky, Inc.'s compliance with the types of compliance requirements described in the *OMB Compliance Supplement* that could have a direct and material effect on each of Community Action Kentucky, Inc.'s major federal programs for the year ended June 30, 2022. Community Action Kentucky, Inc.'s major federal programs are identified in the summary of auditor's results section of the accompanying schedule of findings and questioned costs.

Management's Responsibility

Management is responsible for compliance with federal statutes, regulations, and the terms of and conditions applicable to its federal award programs.

Auditor's Responsibility

Our responsibility is to express an opinion on compliance for each of Community Action Kentucky, Inc.'s major federal programs based on our audit of the types of compliance requirements referred to above. We conducted our audit of compliance in accordance with auditing standards generally accepted in the United States of America; the standards applicable to financial audits contained in *Government Auditing Standards*, issued by the Comptroller General of the United States; and the audit requirements of Title 2 U.S. *Code of Federal Regulations* Part 200, *Uniform Administrative Requirements, Cost Principles, and Audit Requirements for Federal Awards* (Uniform Guidance). Those standards and the Uniform Guidance require that we plan and perform the audit to obtain reasonable assurance about whether noncompliance with the types of compliance requirements referred to above that could have a direct and material effect on a major federal program occurred. An audit includes examining, on a test basis, evidence about Community Action Kentucky, Inc.'s compliance with those requirements and performing such other procedures as we considered necessary in the circumstances.

We believe that our audit provides a reasonable basis for our opinion on compliance for each major federal program. However, our audit does not provide a legal determination of Community Action Kentucky, Inc.'s compliance.

Opinion on Each Major Federal Program

In our opinion, Community Action Kentucky, Inc. complied, in all material respects, with the types of compliance requirements referred to above that could have a direct and material effect on each of its major federal programs for the year ended June 30, 2022.

Report on Internal Control over Compliance

Management of Community Action Kentucky, Inc. is responsible for establishing and maintaining effective internal control over compliance with the types of compliance requirements referred to above. In

To the Board of Directors Community Action Kentucky, Inc. March 20, 2023 Page 2 of 2

planning and performing our audit of compliance, we considered Community Action Kentucky, Inc.'s internal control over compliance with the types of requirements that could have a direct and material effect on each major federal program to determine the auditing procedures that are appropriate in the circumstances for the purpose of expressing an opinion on compliance for each major federal program and to test and report on internal control over compliance in accordance with Uniform Guidance, but not for the purpose of expressing an opinion on the effectiveness of internal control over compliance. Accordingly, we do not express an opinion on the effectiveness of Community Action Kentucky, Inc.'s internal control over compliance.

A deficiency in internal control over compliance exists when the design or operation of a control over compliance does not allow management or employees, in the normal course of performing their assigned functions, to prevent, or detect and correct, noncompliance with a type of compliance requirement of a federal program on a timely basis. A material weakness in internal control over compliance is a deficiency, or combination of deficiencies, in internal control over compliance, such that there is a reasonable possibility that material noncompliance with a type of compliance requirement of a federal program will not be prevented, or detected and corrected, on a timely basis. A significant deficiency in internal control over compliance is a deficiency, or a combination of deficiencies, in internal control over compliance with a type of compliance requirement of a federal program that is less severe than a material weakness in internal control over compliance, yet important enough to merit attention by those charged with governance.

Our consideration of internal control over compliance was for the limited purpose described in the first paragraph of this section and was not designed to identify all deficiencies in internal control over compliance that might be material weaknesses or significant deficiencies. We did not identify any deficiencies in internal control over compliance that we consider to be material weaknesses. However, material weaknesses may exist that have not been identified.

The purpose of this report on internal control over compliance is solely to describe the scope of our testing of internal control over compliance and the results of that testing based on the requirements of Uniform Guidance. Accordingly, this report is not suitable for any other purpose.

Calhoun & Company
Hopkinsville, Kentucky

March 20, 2023

SUPPLEMENTAL INFORMATION

Community Action Kentucky, Inc. Schedule of Expenditures of Federal Awards For the Year Ended June 30, 2022

LIHWAP CRRSA KY Cabinet for Health & Family Services 93.568 736 2100001642 6/30/2022 9,0 LIHEAP (Regular) KY Cabinet for Health & Family Services 93.568 736 2100001642 6/30/2022 41,1	.i	Federal Award
Grant Pass-Through Grantor Listing Number Grant Number Period Ending Sub-recommendation U.S. Department of Health and Human Services: KWCS KY Cabinet for Health & Family Services 93.283 728 2000001962 6/30/2022 \$ Weatherization - LIHEAP Kentucky Housing Corporation 93.568 LH22-0373-02 6/30/2022 7,6 LIHWAP ARPA KY Cabinet for Health & Family Services 93.568 736 2100001642 6/30/2022 9,0 LIHEAP (Regular) KY Cabinet for Health & Family Services 93.568 736 2100001642 6/30/2022 41,1 LIHEAP (ARPA) KY Cabinet for Health & Family Services 93.568 736 2100001642 6/30/2022 59,9	.imi.amea	Federal Award
U.S. Department of Health and Human Services: KWCS KY Cabinet for Health & Family Services 93.283 728 2000001962 6/30/2022 \$ Weatherization - LIHEAP Kentucky Housing Corporation 93.568 LH22-0373-02 6/30/2022 7,6 LIHWAP ARPA KY Cabinet for Health & Family Services 93.568 736 2100001642 6/30/2022 7,6 LIHWAP CRRSA KY Cabinet for Health & Family Services 93.568 736 2100001642 6/30/2022 9,0 LIHEAP (Regular) KY Cabinet for Health & Family Services 93.568 736 2100001642 6/30/2022 41,1 LIHEAP (ARPA) KY Cabinet for Health & Family Services 93.568 736 2100001642 6/30/2022 59,9	.i.i.aea	
KWCS KY Cabinet for Health & Family Services 93.283 728 2000001962 6/30/2022 \$ Weatherization - LIHEAP Kentucky Housing Corporation 93.568 LH22-0373-02 6/30/2022 7.6 LIHWAP ARPA KY Cabinet for Health & Family Services 93.568 736 2100001642 6/30/2022 7.6 LIHWAP CRRSA KY Cabinet for Health & Family Services 93.568 736 2100001642 6/30/2022 9.0 LIHEAP (Regular) KY Cabinet for Health & Family Services 93.568 736 2100001642 6/30/2022 41,1 LIHEAP (ARPA) KY Cabinet for Health & Family Services 93.568 736 2100001642 6/30/2022 59,9	ripients	Expenditures
Weatherization - LIHEAP Kentucky Housing Corporation 93.568 LH22-0373-02 6/30/2022 LIHWAP ARPA KY Cabinet for Health & Family Services 93.568 736 2100001642 6/30/2022 7,6 LIHWAP CRRSA KY Cabinet for Health & Family Services 93.568 736 2100001642 6/30/2022 9,0 LIHEAP (Regular) KY Cabinet for Health & Family Services 93.568 736 2100001642 6/30/2022 41,1 LIHEAP (ARPA) KY Cabinet for Health & Family Services 93.568 736 2100001642 6/30/2022 59,9		
LIHWAP ARPA KY Cabinet for Health & Family Services 93.568 736 2100001642 6/30/2022 7,6 LIHWAP CRRSA KY Cabinet for Health & Family Services 93.568 736 2100001642 6/30/2022 9,0 LIHEAP (Regular) KY Cabinet for Health & Family Services 93.568 736 2100001642 6/30/2022 41,1 LIHEAP (ARPA) KY Cabinet for Health & Family Services 93.568 736 2100001642 6/30/2022 59,9	-	\$ 3,997
LIHWAP CRRSA KY Cabinet for Health & Family Services 93.568 736 2100001642 6/30/2022 9,0 LIHEAP (Regular) KY Cabinet for Health & Family Services 93.568 736 2100001642 6/30/2022 41,1 LIHEAP (ARPA) KY Cabinet for Health & Family Services 93.568 736 2100001642 6/30/2022 59,9	-	41,230
LIHEAP (Regular) KY Cabinet for Health & Family Services 93.568 736 2100001642 6/30/2022 41,1 LIHEAP (ARPA) KY Cabinet for Health & Family Services 93.568 736 2100001642 6/30/2022 59,9	98,333	7,776,001
LIHEAP (ARPA) KY Cabinet for Health & Family Services 93.568 736 2100001642 6/30/2022 59,9	96,210	9,171,102
	29,881	41,406,387
Community Services Block Grant KY Cabinet for Health & Family Services 93.569 736 2100001642 6/30/2022	66,276	60,348,965
, , , , , , , , , , , , , , , , , , , ,	-	161,718
CSBG - CARES KY Cabinet for Health & Family Services 93.569 736 2100001642 6/30/2022	-	66,753
RPIC Office of Community Services 93.569 90ET0476-02-00 9/29/2021	-	120,677
RPIC Office of Community Services 93.569 90ET0476-03-00 9/29/2022	-	191,640
RPIC - CARES Office of Community Services 93.569 90ET0476-02-C3 9/29/2022	-	89,630
HHS - RCAP Great Lakes Community Action Partnership 93.570 PY 21/22 9/29/2022	-	131,011
HHS - RCAP Great Lakes Community Action Partnership 93.570 PY 20/21 9/30/2021	-	42,063
Total U.S. Department of Health and Human Services 117,8	90,700	119,551,174
U.S. Department of Energy:		
Weatherization - DOE Kentucky Housing Corporation 81.042 WX22-0373-02 6/30/22		57,360
Total U.S. Department of Energy		57,360
U.S. Department of Agriculture:		
RCDI - RCAP N/A 10.446 PY 19/23 9/4/23	-	44,767
Technitrain - RCAP Great Lakes Community Action Partnership 10.761 PY 21/22 8/31/22	-	138,448
Technitrain - RCAP Great Lakes Community Action Partnership 10.761 PY 20/21 8/31/21	-	26,312
Technitrain GIS - RCAP Great Lakes Community Action Partnership 10.761 PY 21/22 8/31/22	-	39,782
Technitrain GIS - RCAP Great Lakes Community Action Partnership 10.761 PY 20/21 8/31/21	-	11,590
Technitrain Solid Waste 2 - RCAP Great Lakes Community Action Partnership 10.762 PY 21/22 9/30/22	-	27,479
Technitrain Solid Waste 2 - RCAP Great Lakes Community Action Partnership 10.762 PY 20/21 9/30/21	-	3,839
Community Facilities - RCAP N/A 10.766 PY 20/23 8/21/23	-	3,159
Community Facilities Disaster - RCAP N/A 10.766 PY 20/23 8/21/23	_	6,047
Total U.S. Department of Agriculture		301,423
Environmental Protection Agency:		
EPA-DW - RCAP Great Lakes Community Action Partnership 66.424 PY 20/22 3/31/22	-	68,832
EPA-CD - RCAP Great Lakes Community Action Partnership 66.424 PY 20/22 3/31/22	-	39,302
EPA-DW - RCAP Great Lakes Community Action Partnership 66.424 PY 21/23 3/31/23	-	39,357
EPA-WW - RCAP Great Lakes Community Action Partnership 66.436 PY 20/22 3/31/22	_	6,807
Total Environmental Protection Agency:		154,298
Total Expenditures of Federal Awards \$ 117,8	90,700	\$ 120,064,255

Community Action Kentucky, Inc. Schedule of Subrecipient Expenditures For the Year Ended June 30, 2022

	LIHEAP	LIHWAP			Non-Federal				
	 93.568	93.568	T	Total Federal	 Kynect		HEA	Treasury	 Total
Audubon Area	\$ 4,640,257	\$ 850,034	\$	5,490,291	\$ 408,045	\$	2,675	\$ -	\$ 5,901,011
Bell-Whitley CAA	2,669,916	373,986		3,043,902	-		5,200	393	3,049,495
Big Sandy CAP	5,561,953	796,025		6,357,978	-		84,924	606	6,443,508
Blue Grass CAA	4,879,019	1,143,115		6,022,134	169,156		42,942	689	6,234,921
Central Ky CAA	4,955,060	780,516		5,735,576	-		7,325	649	5,743,550
Daniel Boone CAA	6,771,003	630,420		7,401,423	-		7,362	471	7,409,256
Gateway CAA	2,227,330	411,127		2,638,457	174,234		8,003	322	2,821,016
Harlan Co CAA	1,537,602	146,505		1,684,107	-		3,552	326	1,687,985
KCEOC CAP	2,384,071	388,716		2,772,787	-		1,400	251	2,774,438
Foothills CAP	3,333,391	546,777		3,880,168	332,946		23,402	(67)	4,236,449
LKLP CAA	4,902,379	959,895		5,862,274	-		79,279	403	5,941,956
Lake Cumberland CAA	8,581,149	1,648,990		10,230,139	211,187		3,650	811	10,445,787
CAC - Lexington	3,226,381	471,020		3,697,401	327,072		70,083	676	4,095,232
Licking Valley CAP	1,875,443	157,726		2,033,169	148,570		2,575	170	2,184,484
Louisville Metro	13,752,998	3,200,602		16,953,600	-		65,000	1,363	17,019,963
Middle Ky CAP	3,399,396	616,542		4,015,938	-		4,401	269	4,020,608
Multi-Purpose CAA	991,017	117,512		1,108,529	-		9,571	264	1,118,364
Northeast Ky CAA	5,997,394	657,431		6,654,825	307,287		56,926	188	7,019,226
Northern Ky CAC	3,871,629	529,855		4,401,484	723,524		70,725	240	5,195,973
Pennyrile Allied	5,410,926	1,144,320		6,555,246	282,240		9,488	557	6,847,531
CAA of Southern Ky	5,599,897	733,548		6,333,445	309,010		1,391	617	6,644,463
Tri-County CAA	715,997	88,970		804,967	-		17,106	274	822,347
West Ky Allied	 3,811,949	400,911		4,212,860	 508,532		1,246	 458	4,723,096
	\$ 101,096,157	\$ 16,794,543	\$	117,890,700	\$ 3,901,803	\$	578,226	\$ 9,930	\$ 122,380,659

Community Action Kentucky, Inc. Notes to the Schedule of Expenditures of Federal Awards For the Year Ended June 30, 2022

Note 1 – Basis of Presentation – The accompanying schedule of expenditures of federal awards includes the federal grant activity of Community Action Kentucky, Inc. ("the Agency") under programs of the federal government for the year ended June 30, 2022. The information in this schedule and is presented in accordance with the requirements of Title 2 U.S. Code of Federal Regulations Part 200, Uniform Administrative Requirements, Cost Principles, and Audit Requirements for Federal Awards (Uniform Guidance). The Schedule presents only a selected portion of the operations of the Agency; it is not intended to and does not present the financial position, changes in net assets and cash flows of the Agency. Therefore, some amounts presented in this schedule may differ from amounts presented in or used in the preparation of the basic financial statements.

Note 2 – Sub-recipient Expenditures – Expenditures reported in the schedule are reported on the accrual basis of accounting. Such expenditures are recognized following the cost principles contained in OMB Circular A-122, Cost Principles for Non-Profit Organizations, wherein certain types of expenditures are not allowable or are limited as to reimbursement.

Note 3 – Oversight Agency – In accordance with the Single Audit Act Amendment of 1996 and Uniform Guidance, the U.S. Department of Health and Human Services is the Oversight Agency for the Agency. The Single Audit Act provides that the Oversight Agency shall have the following responsibilities

- a. Shall provide technical advice to auditees and auditors as requested
- b. May assume all or some of the responsibilities performed by a cognizant agency for audit which include:
 - i. Provide technical audit advice and liaison to auditees and auditors.
 - ii. Consider auditee requests for extension to the report submission due date.
 - iii. Obtain or conduct quality control reviews of selected auditees made by non-federal auditors, and provide the results, when appropriate, to other interested organizations
 - iv. Promptly inform other affected federal agencies and appropriate federal law enforcement officials of any direct reporting be the auditee or its auditor of irregularities or illegal acts, as required by generally accepted government auditing standards or laws and regulations.
 - v. Advice the auditor and, where appropriate, the auditee of and deficiencies found in the audits when the deficiencies require corrective action be the auditor; when advices of deficiencies, the auditee shall work with the auditor to take corrective action; if not, the cognizant agency for audit shall notify the auditor, the auditee and applicable federal awarding agencies and pass-through entities of the facts and make recommendations for follow up action, major inadequacies or repetitive standard performance by auditors shall be referred to appropriate state licensing agencies and professional bodies for disciplinary action
 - vi. Coordinate, to the extent practical, audits, or reviews made by or for federal agencies that are in addition to the audits made pursuant to this part, so that the additional audits or reviews build upon audits performed in accordance with this part
 - vii. Coordinate a management decision for audit findings that affect the federal programs of more than one agency
 - viii. Coordinate the audit work and reporting responsibilities among auditors to achieve the most cost-effective audit

Note 4 – Indirect Cost Rate – The Agency has elected an indirect cost plan which allocates indirect costs based on direct charged payroll. The Agency did not elect to use the 10% de minimis indirect cost rate.

Community Action Kentucky, Inc. Notes to the Schedule of Expenditures of Federal Awards, Continued For the Year Ended June 30, 2022

Note 5 – Loan and Loan Guarantee Programs – For the fiscal year ended June 30, 2022, there were no loan or loan guarantee funds received from federal funding, nor were there any loan or loan guarantee federal fund expenditures.

Community Action Kentucky, Inc. Schedule of Findings and Questioned Costs For the Year Ended June 30, 2022

Section I – Summary of Auditor's Results

Summary of Auditor's Results Financial Statements	
Type of auditor's report issued:	Unmodified
Internal control over financial reporting:Material weaknesses identified?Significant deficiency identified that	No
are not considered to be material weaknesses	None Reported
Noncompliance material to financial statements noted?	No
 Federal Awards Internal control over major programs: Material weaknesses identified? Significant deficiency identified that are not considered to be material 	No
weaknesses	None Reported
Type of auditor's report issued on compliance for major programs:	Unmodified
Any audit findings disclosed that are required to be reported in accordance with 2 CFR 200.516(a)?	No
Identification of major programs: <u>Assistance Listing Number</u> 93.568 93.568	Name of Federal Program or Cluster Low Income Home Energy Assistance Program Low Income Household Water Assistance Program
Dollar threshold used to distinguish between type A and type B programs	\$ 3,000,000
Auditee qualified as low-risk auditee?	Yes

Section II – Financial Statement Findings

None.

Section III - Federal Award Findings and Questioned Costs

None.

Revenues	RCAP	LIHEAP	LIHWAP	WX	CSBG	OCS	Kynect	Other	Treasury	Total
Grant Revenue	\$ 793,828	\$ 101,741,327	\$ 16,947,103	\$ 98,590	\$ 228,471	\$ 400,775	\$ 4,039,186	\$ 724,939	\$ -	\$ 124,974,219
Rental Income	-	-	-	-	-	-	-	-	23,160	23,160
Interest Income	-	-	-	-	-	-	-	-	22,951	22,951
Dues	-	-	-	-	-	-	-	-	41,545	41,545
Realized Gain On Inv	-	-	-	-	-	-	-	-	(6,436)	(6,436)
Unrealized Loss On Inv	-	-	-	-	-	-	-	-	(151,834)	(151,834)
Other Income	-	-	-	-	-	-	-	-	355,244	355,244
Total Revenues	793,828	101,741,327	16,947,103	98,590	228,471	400,775	4,039,186	724,939	284,630	125,258,849
Expenses										
Salaries	322,098	222,677	57,562	4,299	85,678	54,681	57,541	38,732	20,909	864,177
Fringe Benefits	166,923	113,713	31,138	2,199	43,779	30,368	29,377	22,320	408	440,225
Professional Services	-	-	-	-	-	_	-	6,869	22,008	28,877
Consultants / Contracts	-	55,815	2,710	2,433	7,185	285,500	15,864	2,497	57,553	429,557
Education	2,650	594	-	24	(103)	3,035	-	167	4,748	11,115
Travel In State	32,080	-	-	-	864	2,350	-	-	1,054	36,348
Travel Out of State	10,298	-	-	-	-	_	-	-	_	10,298
Meeting	-	-	-	-	-	450	-	-	71,835	72,285
Telephone	480	-	-	-	-	-	300	-	-	780
Postage	-	-	-	-	11	-	155	-	-	166
Office Exp & Supplies	1,849	70	-	-	-	-	-	-	580	2,499
Equipment	6,926	-	-	-	-	-	-	-	-	6,926
Dues/Fees	(1,457)	-	-	-	-	25	-	-	17,380	15,948
Pollution Insurance	-	-	-	74,120	-	-	-	-	-	74,120
Printing	552	260	-	-	-	-	-	-	50	862
Marketing/Advertising	-	498	-	-	-	-	16,478	178	827	17,981
Repairs & Maintenance	-	-	-	-	-	-	-	-	12,492	12,492
IT Repairs & Maintenance	812	196,263	52,415	14,724	68,971	13,905	386	87,236	16,468	451,180
Depreciation	-	-	-	-	-	-	-	-	138,963	138,963
Interest	-	-	-	-	-	-	-	-	352	352
Other	-	2	-	-	-	1,003	-	-	17,163	18,168
Indirect	85,584	55,278	8,735	791	22,086	10,630	17,282	12,177	24,065	236,628
Subrecipients		101,096,157	16,794,543				3,901,803	571,731	9,930	122,374,164
Total Expenses	628,795	101,741,327	16,947,103	98,590	228,471	401,947	4,039,186	741,907	416,785	125,244,111
Change in Net Assets	\$ 165,033	\$ -	\$ -	\$ -	\$ -	\$ (1,172)	\$ -	\$ (16,968)	\$ (132,155)	\$ 14,738

Community Action Kentucky, Inc. LIHEAP Grant - AL # 93.568 CONTRACT #736-2100001642 Statement of Program Expenses For the Period July 1, 2021 Through June 30, 2022

Payments to Subrecipients			
SC Subsidy (CAK records)	ARPA	\$ 27,680,641	
SC Crisis (CAK records)	ARPA	14,294,152	
Agency Fall Subsidy Benefits (CAK records)	ARPA	10,505,092	
Agency Crisis Benefits (CAK records)	Reg	31,925,680	
Agency Spring Subsidy Benefits (CAK records)	Reg	6,586,558	
Agency Spring Subsidy Benefits (CAK records)	ARPA	2,441,086	
Agency Prior Year Adjustments (CAK records)		(14,025)	
Agency Administration (CAK records)	Reg	2,864,691	
Agency Administration (CAK records)	ARPA	4,812,282	
Total Payments To Subrecipients			101,096,157
CAK Administration			
Salaries		227,689	
Fringe Benefits		116,271	
Professional Services		73,587	
Education		594	
Telephone		5,156	
Postage		14	
Supplies		956	
Dues/Fees		368	
Insurance		4,410	
Utilities		1,643	
Repairs & Main		209,085	
Marketing		781	
Depreciation		4,616	
Total CAK Administration			645,170
Total Expenditures			101,741,327
Questioned Costs			
Allowable Cost			101,741,327
Less: Amount Received From CHFS – LIHEAP			97,768,175
Less: Accounts Receivable From Funding Sources			3,973,152
Less: Accounts Payable To Funding Sources			170,417
Excess (Shortage) Receipts over Expenditures			\$ -

Community Action Kentucky, Inc. LIHEAP Grant - AL # 93.568 CONTRACT #736-2100001642 Statement of Program Expenses For the Period July 1, 2021 Through June 30, 2022

Cost Category	Budget			Actual	(Over)/Under Budget		
Administrative Cost							
Subrecipient	\$	10,763,813	\$	7,676,973	\$	3,086,840	
Community Action Kentucky		1,176,549		645,170		531,379	
Total Administrative		11,940,362		8,322,143		3,618,219	
Benefits - Direct Assistance							
Direct Assistance		107,482,085		93,433,209		14,048,876	
Total Benefits		107,482,085		93,433,209		14,048,876	
Other Expenditures							
Prior Year Adjustments				(14,025)		14,025	
Total Other				(14,025)		14,025	
Total Contract	\$	119,422,447	\$	101,741,327	\$	17,681,120	

Community Action Kentucky, Inc. LIHWAP Program - AL # 93.568 CONTRACT #736-2100001642 Statement of Program Expenses For the Period July 1, 2021 Through June 30, 2022

Payments to Subrecipients			
Water Crisis (CAK records)	CRRSA	\$ 2,850,232	
Water Subsidy (CAK records)	CRRSA	5,397,846	
Water Crisis (CAK records)	ARPA	2,015,904	
Water Subsidy (CAK records)	ARPA	4,924,604	
Agency Administration (CAK records)	CRRSA	848,132	
Agency Administration (CAK records)	ARPA	 757,825	
Total Payments To Subrecipients			16,794,543
CAK Administration		ARPA	CRRSA
Salaries		29,133	29,221
Fringe Benefits		16,624	14,918
Professional Services		624	4,894
Telephone		181	634
Postage		=	2
Supplies		31	109
Dues/Fees		13	45
Insurance		155	542
Utilities		58	202
Repairs & Main		30,686	23,755
Marketing		1	3
Depreciation		 162	567
Total CAK Administration			152,560
Total Expenditures			17,021,995
Questioned Costs			
Allowable Cost			17,021,995
Less: Amount Received From CHFS - LIHWAP			16,757,994
Less: Accounts Receivable From Funding Sources			291,242
Accounts Payable To Funding Sources			27,241
Excess (Shortage) Receipts over Expenditures			\$ -

Community Action, Kentucky, Inc. CSBG Grant - CFDA # 93.569 CONTRACT #736-2000001658 Statement of Program Expenses For the Period July 1, 2021 Through June 30, 2022

Expenditures]	Regular			CARES	
Salaries	\$	77,443		\$	10,237	
Fringe Benefits		39,570			5,232	
Professional Services		2,971			389	
Consultant/Contract		8,283			2,643	
Education		(103)			-	
Travel		864			-	
Telephone		1,822			238	
Postage		16			1	
Supplies		313			41	
Dues/Fees		130			17	
Insurance		1,558			204	
Utilities		580			76	
Repairs & Main		26,633			47,461	
Marketing		7			1	
Depreciation		1,631			213	
Total Expenditures			161,718			66,753
Questioned Cost				_		
Allowable Cost			161,718			66,753
Less: Contract Payment Received From CHFS - C	CSBG		126,396			3,378
Less: Accounts Receivable from Funding Sources	3		35,322			63,375
Plus: Accounts Payable to Funding Sources				_		
Excess (Shortage) Receipts over Expenditures			\$ -	_		\$

Kentucky Utilities Company HEA Annual Report 12 Months Ending September 2022 Case No. 2019-00366

10. A brief description of the current shareholder funding levels and any future plans to increase the shareholder contribution amount.

The Companies' shareholders have contributed over \$7.59 million (LG&E - \$2.75 million, KU - \$4.84 million) to the Home Energy Assistance ("HEA") programs of LG&E and KU during the period of 2009 - 2022. The shareholder contribution was increased by 7% beginning this program year. There are currently no future plans to increase shareholder contributions.