COMMONWEALTHOFKENTUCKY BEFORETHEPUBLICSERVICECOMMISSION

IntheMatterof:

ANINVESTIGATIONINTOTHE)ADMINISTRATIVEINTRASTATESWITCHEDACCESSRATES)CASENO.OFALLKENTUCKYINCUMBENTAND)2010-00398COMPETITIVELOCALEXCHANGE)CARRIERS

MOUNTAINRURAL'SRESPONSESTOMAY2,2011DATAREQUESTS

MountainRuralTelephoneCooperative,Inc.,bycounsel,andpursuanttotheM arch10, 2011 procedural order (the "Order") entered by the Public Service C ommission of the CommonwealthofKentucky(the"Commission")inthismatter,here byrespondtothefollowing initial data requests propounded upon it by Verizon, ¹Windstream, ²TWTC/Level 3/PAETEC, ³ andAT&T. ⁴

Responsestothesedatarequestsarecontainedinthefollowingsectionsofthisdoc ument,

with each section being numbered in accordance with these rved requests.

- SectionI:May2,2011DataRequestsfromVerizon ;
- SectionII:May2,2011DataRequestsfromWindstream ;
- SectionIII:May2,2011DataRequestsfromTWTC/Level3/PAETEC ;and
- SectionIV:May2,2011DataRequestsfromAT&T.

ucky,AT&TCommunicationsoftheSouthCentralStat es, DistanceService,andTCGOhio(collectively,"AT&T ").

¹MCImetro Transmission Access Transmission Services LLC d/b/a Verizon Access Transmission Services, MC I Communications Services, Inc. d/b/a Verizon Busines sServices, Bell Atlantic Communications, Inc. d/b/ a Verizon Long Distance, NYNEX Long Distance Company d/b/a Ve rizon Enterprise solutions, TTI National, Inc., TeleconnectLongDistanceService&Systemsd/b/aT elecom*USA and VerizonSelectServices, Inc. (colle ctively, "Verizon").

²WindstreamKentuckyEast,LLCandWindstreamKentu ³ tw telecom, llc, Level 3 Communications, LLC, and Services(collectively, "TWTC/Level3/PAETEC").

⁴BellSouthTelecommunications,Inc.d/b/aAT&TKent LLC,BellSouthLongDistance,Inc.d/b/aAT&TLong

ckyWest,LLC(collectively,"Windstream"). U.S. LEC of Tennessee L.L.C. d/b/a PAETEC Business

I.

MAY2,2011DATAREQUESTSFROMVERIZON

<u>REQUESTNO.1:</u>	Please identify the last time your Kentucky intrastates with the data and the proceeding in which they were changed. If the change was pursuant to a tariff filing and not a formal procee ding, please identify the tariff filing. If your Kentucky intrastates with the data and the proceeding is a state of the data and the proceeding is the proceeding is the data and the pr
<u>OBJECTION:</u>	thedateandtheproceedinginwhichtheywereestablished. This request is overly broad, unduly burdensome, and is not reasonably calculated to lead to the discovery of admissible evidence. This r equest seeks publicly available information contained in Commission orders or tariffs filed with and approved by the Commission. Such information speaksforitself.Withoutwaivingtheseobjections,theRLECsr espondas follows.
Respondent:	Angela Pennington, Office Manager, Mountain Rural Te lephone CooperativeCorporation
Response:	TheCompany'sintrastateswitchedaccessrates werelastchangedon November1,1999pursuanttotarifffilingTFS1999-01105.

<u>REQUESTNO.2:</u>	Please identify all of the rate elements in your current Kentucky intrastate switched access rates, including but not limited to any Carrier Common Line ("CCL") rate element.
<u>OBJECTION:</u>	The RLECs object that this request seeks publicly available i nformation contained in Commission orders or tariffs filed with and approved byt he Commission. Such information speaks for itself. Without waiving the se objections, the RLECs respondes follows.
Respondent:	Angela Pennington, Office Manager, Mountain Rural Te lephone CooperativeCorporation
Response:	NTSR(Non-TrafficSensitiveRevenue) InfoSurcharge(per100MOU)-Originating+Terminating LocalSwitching-Originating+Terminating 800DBQBasic 800DBQVerticalFeatures RIC-TandemOriginating+Terminating TandemSwitchedFacility TandemSwitchedTermination TandemSwitchedTermination TandemSwitchedTermination TandemSwitchedTermination DirectTrunkedFacility(VGTwo-Wire) DirectTrunkedFacility(VGTwo-Wire) DirectTrunkedTacility(VGFour-Wire) DirectTrunkedTacility(VGFour-Wire) DirectTrunkedTacility(VGFour-Wire) DirectTrunkedTacility(VGFour-Wire) DirectTrunkedTacility(VGFour-Wire) DirectTrunkedTermination(DS1) EntranceFacility(DS3) DirectTrunkedTacility(OC3) DirectTrunkedTacility(OC3) DirectTrunkedTacility(OC12) DirectTrunkedTacility(OC12) DirectTrunkedTacility(OC12) MultiplexingDS3toDS1 MultiplexingDS1toVoice CustomerNodeOC12 CustomerNodeOC12

CustomerPremisesPortSTS-1 CustomerPremisesPortDS3 CustomerPremisesPortDS1 Add/DropMultiplexing-PerPortOC3 Add/DropMultiplexing-PerPortDS3 Add/DropMultiplexing-PerPortDS1

REQUESTNO.3:	Please identify your intrastate and interstatera elementidentified in Request No.2.	iteassocia t	edwitheachrate			
<u>OBJECTION:</u>	This request is overly broad, unduly burdens calculated to lead to the discovery of admissil that this request seeks information regarding such request is irrelevant to the subject of this seeks publicly available information contain tariffs filed with and approved by the Commis seeks publicly available information contain approved by the Federal Communications Co- waiving these objections, the RLECs respond	ble evidence. To g the RLECs inte s proceeding. ned in Commiss ission. This required in tariffs fil ommission("FC	thee xtent ers tate rates, This request ion orders or test furt her ed w ith and			
Respondent:	Angela Pennington, Office Manager, M CooperativeCorporation	lountain Rura	l Te lephone			
Response:		<u>Intrastate</u>	<u>Interstate</u>			
	NTSR(Non-TrafficSensitiveRevenue)	\$10.88	N/A			
	InfoSurcharge(per100MOU)-Originatin	\$0.016100	0			
	LocalSwitching-Originating+Terminating					
		\$0.021178	•			
	800DBQBasic	\$0.005400	\$0.005400			
	800DBQVerticalFeatures	\$0.005900 \$0.012515	\$0.006000			
	RIC-TandemOriginating+Terminating	\$0.012515 \$0.000189	N/A \$0.000237			
	TandemSwitchedFacility TandemSwitchedTermination	\$0.000189 \$0.000933	\$0.000237 \$0.001232			
			\$0.001252			
	TandemSwitchingOriginating+Termina	\$0.003507	\$0.003117			
	DirectTrunkedFacility(VGTwo-Wire)	\$0.003307 \$2.70	\$3.40			
	DirectTrunkedTermination(VGTwo-Wi	•	φ υ.τ υ			
	Direct IT unkeu Termination (VOTWO-W)	\$27.08	\$34.10			
	EntranceFacility(VGTwo-Wire)	\$37.83	\$47.64			
	DirectTrunkedFacility(VGFour-Wire)	\$2.70	\$3.40			
	DirectTrunkedTermination(VGFour-W	•	φυιτυ			
		\$27.08	\$34.10			
	EntranceFacility(VGFour-Wire)	\$60.53	\$76.23			
	DirectTrunkedFacility(DS1)	\$19.14	\$15.97			
	DirectTrunkedTermination(DS1)	\$94.38	\$82.88			
	EntranceFacility(DS1)	\$176.82	\$233.16			
	DirectTrunkedFacility(DS3)	\$131.77	\$139.15			
	DirectTrunkedTermination(DS3)	\$525.64	\$532.21			
	EntranceFacility(DS3)	\$2,051.19	\$2,128.88			

DirectTrunkedFacility(OC3)	\$140.00	\$148.58
DirectTrunkedTermination(OC3)	\$484.49	\$552.75
EntranceFacility(OC3)	\$1,361.19	\$2,165.36
DirectTrunkedFacility(OC12)	\$280.00	\$186.49
DirectTrunkedTermination(OC12)	\$1,807.00	\$1,203.50
EntranceFacility(OC12)	\$2,656.80	\$2,260.21
MultiplexingDS3toDS1	\$474.31	\$484.36
MultiplexingDS1toVoice	\$183.12	\$187.00
CustomerNodeOC3	\$495.00	\$502.80
CustomerNodeOC12	\$1,430.00	\$1,452.55
CustomerPremisesPortOC3	\$150.00	\$154.00
CustomerPremisesPortSTS-1	\$195.00	\$198.08
CustomerPremisesPortDS3	\$195.00	\$198.08
CustomerPremisesPortDS1	\$50.00	\$50.78
Add/DropMultiplexing-PerPortOC3	\$150.00	\$154.00
Add/DropMultiplexing-PerPortDS3	\$100.00	\$101.57
Add/DropMultiplexing-PerPortDS1	\$40.00	\$40.63

<u>REQUESTNO.4:</u>	Please identify the interstate and intrastate tariffs support ing the rates identifiedinRequestNo.2.
<u>OBJECTION:</u>	TheRLECsobjectthatthis requestistic unduly burden some because it seeks publicly available information contained in Commission orders or tariff s filed with and approved by the Commission. Without waiving these objections, the RLECs respondes follows.
Respondent:	Angela Pennington, Office Manager, Mountain Rural Te lephone CooperativeCorporation
Response:	The Company is an Issuing Carrier of the F.C.C No. 5 Interstate Access Service Tariff filed by the National Exchange Carrier Association("NECA"),Inc.effectiveJuly1,2010.
	The Company is an Issuing Carrier of the PSCKYNo.2A IntrastateAccess Service Tariff filed by Duo County Telephone CooperativeCorporation, Inc.effectiveNovember 1, 1999.ve

- **REQUESTNO.5:** Please identify whether your Kentucky intrastate switched ac cess rates contain any charges or other recovery for any Non-Traffic Sensi tive Revenue Requirement ("NTSRR"). If so, please identify the rat e or amount of your NTSRR charges, fully describe how they are assesse d (*e.g.*, on a monthly or per minute basis), and identify the intrastate switched access rate elements containing or reflecting any NTSRR chargesorrecovery.
- **<u>OBJECTION:</u>** TheRLECsobjectthatthisrequestisundulyburdensomebecauseit seeks publicly available information contained in Commission orders or tarif fs filed with and approved by the Commission. Without waiving these objections,theRLECsrespondasfollows.
- Respondent: Angela Pennington, Office Manager, Mountain Rural Te lephone CooperativeCorporation
- Response:TheCompanydevelopedanNTSRrateperterminatingratedaccessminuteby dividing its annual NTS Revenue Requirement by the totaI terminatingratedaccessminutesforallcustomers.I terminating

The monthly NTSR charge for each customer is determined bymultiplyingthe NTSR rate per terminating rated access minute by each customer'smonthly terminating rated access minutes.h

The annual total of the monthly NTSR billing to each customer is adjustedto an amount that is equal to the Company's annual NTSRevenueRequirementmultiplied by the customer's annual percent distribution.

- **REQUESTNO.6:** Please identify what percentage of your total Kentucky intrast at eswitched access revenues for each of 2008, 2009 and 2010 were derived from NTSSR charges or recovery.
- **<u>OBJECTION:</u>** The data sought is competitively sensitive and HIGHLY CONFIDENTIAL.Withoutwaivingthisobjection,theRLECsrespondas follows.
- Respondent: Angela Pennington, Office Manager, Mountain Rural Te lephone CooperativeCorporation
- Response: 2008 5 2009 5 2010 7

- **<u>REQUESTNO.7:</u>** Please identify what percentage of your total Kentucky intrast a terevenues for each of 2008, 2009 and 2010 were derived from intrastate switched access charges.
- **<u>OBJECTION:</u>** This request is overly broad and is not reasonably calculated to le adto the discovery of admissible evidence. The data sought is competitively sensitive and HIGHLY CONFIDENTIAL. Without waiving these objections, the RLECs respondes follows.
- Respondent: Angela Pennington, Office Manager, Mountain Rural Te lephone CooperativeCorporation
- Response: 2008 4 2009 4 2010 3

REQUESTNO.8:	Please identify what percentage of your total revenues for e ach		
	2009 and 2010 were derived from (i) intrastate switched access char and(ii) interstates witched access charges.	es es	
OBJECTION:	Thisrequestisoverlybroadandisnotreasonablycalculatedtole discovery of admissible evidence. To the extent that this request	adtothe seeks	
	informationregardingtheRLECsinterstaterates, such request is irrele	vant	

to the subject of this proceeding. The data sought is competitively sensitive and HIGHLY CONFIDENTIAL. Without waiving these objections, the RLEC srespond as follows.

Respondent:Angela Pennington, Office Manager, Mountain Rural TelephoneCooperativeCorporation

Response:	2008	(i)	37	(ii)	7
	2009	(i)	3	(ii)	8
	2010	(i)	2	(ii)	7

REQUESTNO.9:	Please identify what percentage of your total revenues for e ach of 2008, 2009 and 2010 were derived from the federal universal service fund.
<u>OBJECTION:</u>	This request is overly broad and is not reasonably calculated to le discovery of admissible evidence. To the extent that this request information regarding the federal Universal Service Fund ("USF"), such request is irrelevant to the subject of this proceeding. The datas ought is competitively sensitive and HIGHLY CONFIDENTIAL. Without waiving the seobjections, the RLEC srespond as follows.
Respondent:	Angela Pennington, Office Manager, Mountain Rural Te lephone CooperativeCorporation
Response:	2008 1

se:	2008	1
	2009	
	2010	

REQUESTNO.10:	STNO.10: Please identify the rate(s) you charge for basic local ex change service, as that term is defined by KRS 278.541(1).					
OBJECTION:	This request seeks publicly available Commissionordersortariffsfiled with and Suchinformation speaks for itself. Withou RLECs respondas follows.	lapprovedbytheCommis sion.				
Respondent:	Angela Pennington, Office Manager, CooperativeCorporation	Mountain Rural Te lephone				
Response:						
	Servicetype	Rate				
	Residential					
	LifelineSurcharge	\$0.08				
	TRS/TAPSurcharge	\$0.04				
	BasicService	\$10.63				
	EUCL	<u>\$6.50</u>				
		\$17.25				
	Business(Single-Line)					
	LifelineSurcharge	\$0.08				
	TRS/TAPSurcharge	\$0.04				
	BasicService	\$17.63				
	EUCL	<u>\$6.50</u>				
		\$24.25				
	Business(Multi-Line)					
	LifelineSurcharge	\$0.08				
	TRS/TAPSurcharge	\$0.04				
	BasicService	\$17.63				
	EUCL	<u>\$9.20</u>				
		\$26.95				

- **<u>REQUESTNO.11:</u>** Please identify the total number of access lines you had in Kentuc ky as of December 31,2008, December 31,2009 and December 31,2010.
- **<u>OBJECTION:</u>** The data sought is competitively sensitive and HIGHLY CONFIDENTIAL. Withoutwaivingtheseobjections, the RLEC srespond as follows.
- Respondent: Angela Pennington, Office Manager, Mountain Rural Te lephone CooperativeCorporation

Response: asofDecember31,2008 1 asofDecember31,2009 3 asofDecember31,2010



MAY2,2011DATAREQUESTSFROM WINDSTREAMKENTUCKYEASTANDWINDSTREAMKENTUCKYWEST

II.

WINDSTREAM

<u>REQUESTNO.1</u> :	PleaseprovideunredactedcopiesofExhibits1-14toyourcommentsfile inthisdocketonApril15,2011.	d
<u>OBJECTION:</u>	The data sought has already been filed with the Commission. The data sought is competitively sensitive and HIGHLY CONFIDENTIAL. Withoutwaiving these objections, the RLECs respondes follows.	lata
Respondent:	Angela Pennington, Office Manager, Mountain Rural Te lepho CooperativeCorporation	one
Response:	Seeobjectionabove.	

III.

MAY2,2011DATAREQUESTSFROMTWTC, LEVEL3COMMUNICATIONS,ANDPAETEC

<u>REQUESTNO.1:</u> Stateyourswitchedaccessminutes,bymonth,forthepastfiveyears.

- **OBJECTION:**This request is overly broad, unduly burdensome, and is not reasonably
calculatedtoleadtothediscoveryofadmissibleevidence. Itisalsovague
salsovague
and ambiguous in that it states no federal or state jurisdiction for
the
switched access minutes. The data sought is competitively sensitive and
HIGHLY CONFIDENTIAL.HIGHLY CONFIDENTIAL.Without waiving these objections, the
RLECsrespondasfollows.
- Respondent: Angela Pennington, Office Manager, Mountain Rural Te lephone CooperativeCorporation
- **Response:** Switchedaccessminutesbymonth:

Month	2006	2007	2008	2009	2010
January					
February					
March					
April					
May					
June					
July					
August					
September					
October					
November					
December					

<u>REQUESTNO.2:</u> Provide your average interstate and intrastate switched access charges per minute, by month for the past five years.

OBJECTION:This request is overly broad, unduly burdensome, and is not reasonably
calculated to lead to the discovery of admissible evidence. To theextent
that this request seeks information regarding the RLECs interssuch request is irrelevant to the subject of this proceeding. Thedata
sought is competitively sensitive and HIGHLY CONFIDENTIAL.
Without waiving the seobjections, the RLECs respondas follows.

Respondent: Angela Pennington, Office Manager, Mountain Rural Te lephone CooperativeCorporation

Response: Averageinterstateswitchedaccesschargesperminuteb ymonth:

	2006	2007	2008	2009	2010
Jan					
Feb					
Mar					
Apr					
May					
Jun					
Jul					
Aug					
Sep					
Oct					
Nov					
Dec					

Averageintrastateswitchedaccesschargesperminutebymonth:

	2006	2007	2008	2009	2010
Jan					
Feb					
Mar					
Apr					
May					
Jun					
Jul					
Aug					

Sep			
Oct			
Nov			
Dec			

<u>REQUESTNO.3:</u>	For 2010, what was your company's total intr revenue, by rate element, from all recurrings witch billed (includings witched dedicated elements that basis)?	hedacces srateelements
<u>OBJECTION:</u>	Thisrequestisoverlybroadandisnotreasonablyca discovery of admissible evidence. The data s sensitive and HIGHLY CONFIDENTIAL. objections,theRLECsrespondasfollows.	sought is competitively
Respondent:	Angela Pennington, Office Manager, Moun CooperativeCorporation	ntain Rural Te lephone
Response:	NTSR(Non-TrafficSensitiveRevenue) InfoSurcharge(per100MOU)-Orig+Term LocalSwitching-Orig+Term 800DBQBasic 800DBQVerticalFeatures RIC-TandemOriginating+Terminating TandemSwitchedFacility TandemSwitchedTermination TandemSwitchingOrig+Term DirectTrunkedFacility(DS1) DirectTrunkedTermination(DS1)	\$2, \$7,18 \$48 \$2 \$55 \$1 \$13 \$5 \$5 \$5

<u>REQUESTNO.4</u>: For each rate element identified in Request #3 above, provide the intrastatebilleddemandforeachrateelementfor2010.

- OBJECTION:This request is overly broad and is not reasonably calculated to le
discovery of admissible evidence. This request is vague and ambig
insofar as the meaning of the term "billed demand" is not certai
n. The
data sought is competitively sensitive and HIGHLY CONFIDENTIAL
Without waiving these objections, the RLEC srespond as follows.
- Respondent: Angela Pennington, Office Manager, Mountain Rural Te lephone CooperativeCorporation
- Response:NTSR(Non-TrafficSensitiveRevenue)
InfoSurcharge(per100MOU)-Orig+Term
LocalSwitching-Orig+Term
800DBQBasic
800DBQVerticalFeatures
RIC-TandemOriginating+Terminating
TandemSwitchedFacility
TandemSwitchedTermination
TandemSwitchingOrig+Term
DirectTrunkedFacility(DS1)
DirectTrunkedTermination(DS1)



Directtrunk quantities cannot be derived due to juris di ctional and/or billing percentage factors which vary by carrier and trunk group.

<u>REQUESTNO.5:</u> Identify any differences in rate structure between your interstate and intrastateswitchedaccesstariffs.

- OBJECTION:This request is overly broad and is not reasonably calculated to leadto thediscovery of admissible evidence.This request seeks informationregarding the RLECs interstate access rates, which are irrelevant to thesubject of this proceeding. Moreover, inter-and intrastate accesssrates arenot comparable because interstate services involve explicit costrecoverymechanisms outside of the rate, while intrastate services include costrecovery within the rate itself.Without waiving these objections, theRLECs respondas follows.
- Respondent: Angela Pennington, Office Manager, Mountain Rural Te lephone CooperativeCorporation
- Response:Duo County Access Tariff & NECA have same rate structure. DuoCounty Access Tariff includes a charge for Non-Traffic SensitiveRevenue.ThisrateisnotincludedintheCompany'sInterstateTariff.

<u>REQUESTNO.6:</u> Provide a comparison of your interstate and intrastate switched access ratesbyrateelementfor2009and2010.

- **OBJECTION:** This request is overly broad, unduly burdensome, and is not reasonably calculatedtoleadtothediscoveryofadmissibleevidence. Thisre questis vagueand ambiguous because the scope of the requested "comparison" i S unstated. This request seeks publicly available information contained in tariffs filed with the Commission and the FCC. To the extent t hat this request seeks information regarding the RLECs' interstate acce ss rates. such request is irrelevant to the subject matter of this proce eding. Moreover, inter- and intrastate access rates are not comparable because interstate services involve explicit cost recovery mechanisms outside of the rate, while intrastate services include cost recovery withi n the rate itself.Withoutwaivingtheseobjections,theRLECsrespondasfollows.
- Respondent: Angela Pennington, Office Manager, Mountain Rural Te lephone CooperativeCorporation
- Response: Seeresponsebelow.

		Ian1.2009-Jun30.	.Inn30.	In11.2009-Jun30.	-Jun30.	.Inl1.2010-Dec31.	-Dec31.
		20	2009	20	2010	20	2010
	Ir	Intrastate	Interstate	Intrastate	Interstate	Intrastate	Interstate
NTSR(Non-TrafficSensitiveRevenue)	\$10.88	38 \$-		\$10.88 \$-		\$10.88 \$-	
InfoSurcharge(per100MOU)-Orig+Term	\$0.0161	16100 ± 0.027100	7100	\$0.016100	\$0.032100	\$0.016100	\$0.038000
LocalSwitching-Orig+Term	\$0.021	021178 \$0.0	\$0.014043	\$0.021178	\$0.009913	\$0.021178	\$0.014760
800DBQBasic	\$0.0	0.005400 \$0	\$0.005600	0.005400	0.005400	\$0.005400	0.005400
800DBQVerticalFeatures	\$0.00	005900 \$0	0.006100	\$0.005900	\$0.006000	\$0.005900	\$0.006000
RIC-TandemOriginating+Terminating	\$0.012	.012515 \$-		\$0.012515	-*	\$0.012515	\$-
TandemSwitchedFacility	\$0.00	000189 \$0	0.000182	\$0.000189	\$0.000203	0.000189	\$0.000237
TandemSwitchedTermination	\$0.0	0.000933 \$6	\$0.000946	\$0.000933	\$0.001055	\$0.000933	\$0.001232
TandemSwitchingOrig+Term	\$0.00	.003507 \$0.	\$0.002315	\$0.003507	\$0.002744	\$0.003507	\$0.003117
${f Direct Trunked Facility (VGTwo-Wire)}$	\$2.70	\$3.13		\$2.70 \$3.53	3	\$2.70 \$3.40	10
DirectTrunkedTermination(VGTwo-Wire)	\$27.08	8 \$31.46		\$27.08 \$3.	\$35.48	\$27.08 \$3	\$34.10
EntranceFacility(VGTwo-Wire)	\$37.83	33 \$43.95	5	\$37.83 \$4	\$49.56	\$37.83 \$4'	\$47.64
DirectTrunkedFacility(VGFour-Wire)	\$2.70	\$3.13		\$2.70 \$3.53	3	\$2.70 \$3.40	0
DirectTrunkedTermination(VGFour-Wire)	\$27.08	8 \$31.46		\$27.08 \$3.	\$35.48	\$27.08 \$3	\$34.10
EntranceFacility(VGFour-Wire)	\$60.53	53 \$70.32	2	\$60.53 \$79	\$79.30	\$60.53 \$7(\$76.23
DirectTrunkedFacility(DS1)	\$19.14	4 \$15.75	0	\$19.14 \$1	\$16.70	\$19.14 \$1:	\$15.97
DirectTrunkedTermination(DS1)	\$94.38	88 \$81.75	0	\$94.38 \$8	\$86.69	\$94.38 \$8	\$82.88
EntranceFacility(DS1)	\$170	176.82 \$23	\$230.00	\$176.82 \$	\$243.89	\$176.82 \$	\$233.16
DirectTrunkedFacility(DS3)	\$131	131.77 \$137.26	.26	\$131.77 \$	\$145.55	\$131.77 \$	\$139.15
DirectTrunkedTermination(DS3)	\$525	525.64 \$525.00	.00	\$525.64 \$	\$\$56.71	\$525.64 \$	\$532.21
EntranceFacility(DS3)	\$2,0	2,051.19 \$2	\$2,100.00	\$2,051.19	\$2,226.86	\$2,051.19	\$2,128.88
DirectTrunkedFacility(OC3)	\$140	140.00 \$146.50	.50	\$140.00 \$	\$155.35	\$140.00 \$	\$148.58
DirectTrunkedTermination(OC3)	\$484	484.49 \$545.00	.00	\$484.49 \$	\$\$77.92	\$484.49 \$	\$552.75
EntranceFacility(OC3)	\$1,3	1,361.19 \$2	\$2,135.00	\$1,361.19	\$2,263.97	\$1,361.19	\$2,165.36
DirectTrunkedFacility(OC12)	\$280	280.00 \$293.00	00.	\$280.00 \$	\$194.98	\$280.00 \$	\$186.49
DirectTrunkedTermination(OC12)	\$1,8(\$1,807.00 \$1	\$1,890.91	\$1,807.00	\$1,258.31	\$1,807.00	\$1,203.50

\$7 656 80 \$7 780 16	Ę	280.16	\$2,656,80	¢2 656 80 \$2 363 14	\$2,656,80	\$7 656 80 \$7 760 71	
00.000	•	01.001	000000670			17.002624	
\$474.31 \$477.57	\$477	1.57	\$474.31	474.31 560.42	\$474.31 \$484.36	\$484.36	
\$183.12 \$184.38	\$184	1.38	\$183.12	\$195.52	\$183.12	\$183.12 \$187.00	
\$495.00 \$495.75	\$49	5.75	\$495.00	\$495.00 \$\$25.70	\$495.00	\$495.00 \$ \$ 02.80	
\$1,430.00 \$1,432.18	\$]	,432.18	\$1,430.00	1,430.00 $1,518.70$	\$1,430.00	1,430.00 $1,452.55$	
\$150.00 \$150.22	\$15(.22	\$150.00	\$150.00 \$159.29	\$150.00 \$154.00	\$154.00	
\$195.00 \$195.30	\$195	3.30	\$195.00	195.00 207.10	\$195.00 \$198.08	\$198.08	
\$195.00 \$195.30	\$195	30	\$195.00	\$195.00 $$207.10$	\$195.00	195.00 198.08	
\$50.00 \$50.07	\$50.0	4	\$50.00 \$53.09	\$53.09	\$50.00 \$50.78	\$50.78	
\$150.00 \$150.22	\$150.	22	\$150.00	\$150.00 \$159.29	\$150.00 \$154.00	\$154.00	
\$100.00 \$100.15	\$100.	15	\$100.00	100.00 106.20	\$100.00 \$101.57	\$101.57	
\$40.00 \$ ²	\$40.06		\$40.00 \$42.48	\$42.48	\$40.00 \$40.63	\$40.63	

<u>REQUESTNO.7:</u>	Provide a year-endincomestatement and balancesheet for your company for the past five years.
<u>OBJECTION:</u>	This request is overly broad, unduly burdensome, and is not reasonably calculated to lead to the discovery of admissible evidence. This information is publicly available at the Commission. Without waiving theseobjections, the RLECs respondes follows.
Respondent:	Angela Pennington, Office Manager, Mountain Rural Te lephone CooperativeCorporation
Response:	Seeresponseattached.

Balance Sheet Accounts - Sched III Page 1 (Ref Page: 1)

	Amount (c)
Current Assets	
Cash and Equivalents (1120)	\$17,226,041.00
Receivables (1170)	\$2,201,054.00
Allowance for Doubtful Accounts (1171)	(\$248,377.00)
Inventories (1220)	\$209,011.00
Prepayments (1280)	\$90,261.00
Other Current Assets (1350)	
Non-Regulated Investments (1406)	\$44,597.00
Other Noncurrent Assets (1410)	\$11,007,434.00
Deferred Maintenance and Retirements (1438)	
Other Jurisdictional Assets - Net (1500)	
Total Current Assets	\$30,530,021.00

Balance Sheet Accounts - Sched III Page 2-4 (Ref Page: 2)

	Beg Bal (c)	Additions (d)	Retirements (e)	Transfer (f)	End Bal (g)
Telephone Plant					
Telephone Plant in Service (2001)	\$68,899,949.00	\$6,220,846.00	\$3,323,852.00	\$0.00	\$71,796,943.00
Property Held for Future Telephone Use (2002)					
Tele. Plant Under Construct Short Term (2003)	\$4,489,744.00	(\$2,658,021.00)	\$0.00	\$0.00	\$1,831,723.00
Tele. Plant Under Construct Long Term (2004)					
Telephone Plant Adjustment (2005)					
Nonoperating Plant (2006)					
Goodwill (2007)					
Total Telephone Plant	\$73,389,693.00	\$3,562,825.00	\$3,323,852.00	\$0.00	\$73,628,666.00
Land and Support Assets					
Land (2111)	\$1,757,227.00	\$121,265.00	\$0.00	\$0.00	\$1,878,492.00
Motor Vehicles (2112)	\$1,507,509.00	\$127,145.00	\$137,814.00	\$0.00	\$1,496,840.00
Aircraft (2113)					
Tools and Other Work Equipment (2114)	\$658,498.00	\$58,585.00	\$0.00	\$0.00	\$717,083.00
Buildings (2121)	\$1,920,363.00	\$95,718.00	\$0.00	\$0.00	\$2,016,081.00
Furniture (2122)	\$78,022.00	\$5,720.00	\$0.00	\$0.00	\$83,742.00
Office Equipment (2123)	\$209,080.00	\$99,975.00	\$8,480.00	\$0.00	\$300,575.00
General Purpose Computers (2124)	\$511,252.00	\$293,894.00	\$352.00	\$0.00	\$804,794.00
Total Land and Support Assets	\$6,641,951.00	\$802,302.00	\$146,646.00	\$0.00	\$7,297,607.00
Central Office - Switching					
Non-Digital Switching (2211)					

Balance Sheet Accounts - Sched III Page 2-4 (Ref Page: 2)

				-	
	Beg Bal (c)	Additions (d)	Retirements (e)	Transfer (f)	End Bal (g)
Digital Electronic Switching (2212)	\$24,277,904.00	\$1,932,112.00	\$2,159,234.00	\$0.00	\$24,050,782.00
Total Central Office - Switching	\$24,277,904.00	\$1,932,112.00	\$2,159,234.00	\$0.00	\$24,050,782.00
Total Operator Systems (2220)					
Central Office - Transmission					
Radio Systems (2231)	\$248,916.00	\$0.00	\$0.00	\$0.00	\$248,916.00
Circuit Equipment (2232)	\$61,362.00	\$25,229.00	\$0.00	\$0.00	\$86,591.00
Fotal Central Office Franmission	\$310,278.00	\$25,229.00	\$0.00	\$0.00	\$335,507.00
Information Origination Termination					
Station Apparatus (2311)	\$130,402.00	\$0.00	\$0.00	\$0.00	\$130,402.00
Customer Premise Wire (2321)					
_arge PBX (2341)					
Public Telephone Terminal Equipment (2351)					
Other Terminal Equipment (2362)					
Total Information Origin Termination	\$130,402.00	\$0.00	\$0.00	\$0.00	\$130,402.00
Cable and Wire Facilities Assets					
Poles (2411)	\$4,770,938.00	\$402,358.00	\$233,770.00	\$0.00	\$4,939,526.00
Aerial Cable (2421)	\$16,285,370.00	\$1,765,570.00	\$582,238.00	\$0.00	\$17,468,702.00
Underground Cable (2422)	\$11,000.00	\$0.00	\$0.00	\$0.00	\$11,000.00
Buried Cable (2423)	\$14,234,118.00	\$1,216,732.00	\$74,406.00	\$0.00	\$15,376,444.00
Submarine and Deep Sea Cable (2424)					
ntrabuilding Network Cable (2426)					

Balance Sheet Accounts - Sched III Page 2-4 (Ref Page: 2)

	Beg Bal (c)	Additions (d)	Retirements (e)	Transfer (f)	End Bal (g)
Aerial Wire (2431)	\$2,036,081.00	\$46,271.00	\$9,375.00	\$0.00	\$2,072,977.00
Conduit Systems (2441)	\$199,473.00	\$30,272.00	\$118,183.00	\$0.00	\$111,562.00
Total Cable and Wire Facilities Assets	\$37,536,980.00	\$3,461,203.00	\$1,017,972.00	\$0.00	\$39,980,211.00
Amortizable Assets					
Amortizable Tangible Assets (2680)		\$0.00	\$0.00	\$0.00	\$0.00
Capital Leases (2681)		\$0.00	\$0.00	\$0.00	\$0.00
Leasonhold Improvements (2682)					
Total Amortizable Assets					
Intangibles (2690)	\$2,434.00	\$0.00	\$0.00	\$0.00	\$2,434.00
Total Tele. Plant in Service 2001	\$68,899,949.00	\$6,220,846.00	\$3,323,852.00	\$0.00	\$71,796,943.00

Balance Sheet Accounts - Sched III Page 5a (Ref Page: 4)

	Amount
Depreciation and Amortization	
Accumulated Depreciation (3100)	\$34,425,63
Accumulated Depreciations - Held for Future Telecom. Use (3200)	
Accumulated Depreciation - Nonoperating (3300)	
Accumulated Amortization - Capitalized Leases (3410)	
Total Depreciation and Amortization	\$34,425,63
Net Telephone Plant	\$39,203,03
Total Assets	\$69,733,05

Balance Sheet Accounts - Sched III Pages 5-6 (Ref Page: 5)

Current Accounts and Notes Payable (4000) \$1,200,672.00 Customer's Deposits (4040) \$119,534.00 Income Taxes - Accured (4070) \$780,000.00 Other Taxes - Accured (4070) \$826,652.00 Net Current Deferred Operating Income Taxes (4100) \$826,652.00 Net Current Labilities (1430) \$1,339,637.00 Total Current Labilities (1430) \$1,339,637.00 Total Current Labilities (1430) \$1,339,637.00 Other Current Labilities (1430) \$1,339,637.00 Other Current Labilities (1430) \$1,339,637.00 Other Long Term Debt and Funded Debt (220) \$8,074.097.00 Utamotized Operating Income Taxes (3400) \$8,074.097.00 Unamotized Nonoperating Income Taxes (3400) Wet Deparating Income Taxes (3400) Net Noncurrent Deferred Operating Income Taxes (3400) Wet Noncurrent Deferred Nonperating Income Taxes (3400) Net Noncurrent Deferred Nonperating Income Taxes (3400) S0.00 Net Noncurrent Deferred Nonperating Income Taxes (3400) S0.00 Net Noncurrent Deferred Nonperating Income Taxes (3400) S0.00 Other Justielicitical Labilities Adjustiments (431) S0.00 Other Justielicitical Labilities Adjustiments (431) <th></th> <th>Amount</th>		Amount
Clasterel's Deposits (4040) \$119.594.00 Income Taxes - Accured (4070) \$780.000.00 Ofter Taxes - Accured (4070) \$286,562.00 Net Current Deferred Operating Income Taxes (4100) \$286,562.00 Net Current Deferred Nonoperating Income Taxes (4100) \$1.399,857.00 Other Current Liabilities (4130) \$1.399,857.00 Call Current Liabilities (4130) \$3.776,867.00 Call Current Liabilities (4200) \$8.776,867.00 Other Labilities and Deferred Credits \$8.776,867.00 Other Labilities and Deferred Credits \$8.776,867.00 Other Labilities and Deferred Credits \$8.776,867.00 Unamotized Operating Investment Tax Credits - Net (4320) \$8.776,867.00 Unamotized Operating Investment Tax Credits - Net (4320) \$8.776,87.00 Unamotized Nonoperating Income Taxes (430) \$8.768,87.00 Net Noncurrent Deferred Operating Income Taxes (4300) \$8.768,87.00 Net Noncurrent Deferred Credits - Net (4330) \$8.768,87.00 Net Noncurrent Deferred Credits - Net (4300) \$8.768,87.00 Net Noncurrent Deferred Credits - Net (4300) \$8.768,87.00 Other Labilities and Deferred Credits - Net (4300) \$8.768,87.00 </td <td>Current Liabilities</td> <td></td>	Current Liabilities	
neome Taxes - Accured (4070) \$780.000.00 Other Taxes - Accured (4080) \$286,562.00 Net Current Deferred Operating Income Taxes (4100) \$1.389,837.00 Net Current Deferred Nonoperating Income Taxes (4100) \$1.389,837.00 Other Current Liabilities (4130) \$1.389,837.00 Total Current Liabilities (4130) \$3.376,6405.00 Cong Term Defer de Fundities \$3.376,6405.00 Cong Term Defer de Tordits \$8.07,09.70 Other Liabilities and Deferred Credits (4300) \$8.07,09.70 Uramotized Operating Investment Tax Credits - Net (4320) \$8.07,09.70 Unamotized Nonoperating Income Taxes (4340) \$8.07,09.70 Net Noncurrent Deferred Operating Income Taxes (4340) \$8.07,09.70 Net Noncurrent Deferred Operating Income Taxes (4350) \$8.07,09.70 Net Noncurrent Deferred Operating Income Taxes (4350) \$8.00 Deferred Tax Regulatory Liability Adjustments (4351) \$8.00 Net Jurisdictional Liabilities Deferred Credits - Net (4370) \$8.00 Deferred Tax Regulatory Liability Adjustments (4350) \$8.00 Capita Stock (4510) \$1.45.83.00 Additional Paid-In Capital (42520) \$1.45.83.00 <	Current Accounts and Notes Payable (4000)	\$1,200,672.00
Other Taxee - Accrued (4080) \$288.652.00 Net Current Deferred Operating Income Taxes (4100) \$1.389.637.00 Net Current Labilities (4130) \$1.389.637.00 Total Current Labilities (4130) \$1.389.637.00 Contront Labilities (4130) \$3.776.405.00 Long Term Debt and Funde Debt (4200) \$8.074.097.00 Other Labilities and Deferred Credits (4300) \$8.074.097.00 Unamotized Operating Investment Tax Credits - Net (4320) Unamotized Operating Investment Tax Credits - Net (4320) Unamotized Operating Investment Tax Credits - Net (4320) Unamotized Nonoperating Investment Tax Credits - Net (4320) Net Noncurrent Deferred Operating Income Taxes (4340) S0.00 Net Noncurrent Deferred Nonoperating Income Taxes (4350) S0.00 Deferred Tax Regulatory Lability Adjustments (4341) S0.00 Net Noncurrent Deferred Nonoperating Income Taxes (4350) S0.00 Capital Stock (4510) \$1.326.978.00 Other Labilities and Deferred Credits - Net (4370) \$1.326.978.00 Capital Stock (4510) \$1.326.978.00 Capital Stock (4510) \$1.326.978.00 Capital Stock (4510) \$1.326.978.00 Capital (4520) \$1.326.978	Customer`s Deposits (4040)	\$119,534.00
Net Current Deferred Operating Income Taxes (4100) \$1,389,837.00 Other Current Labilities (4130) \$1,389,837.00 Total Current Labilities (4130) \$1,389,837.00 Contrent Labilities (4130) \$3,776,405.00 Long Tern Debt and Funded Debt (4200) \$8,074,097.00 Other Labilities and Defered Credits \$8,074,097.00 Other Labilities and Defered Credits (4300) \$8,074,097.00 Unamorized Operating Investment Tax Credits - Net (4320) \$1,089,087.00 Unamorized Nonoperating Investment Tax Credits - Net (4330) \$1,080,087.00 Net Noncurrent Deferred Operating Income Taxes (4340) \$1,080,087.00 Net Noncurrent Deferred Nonoperating Investment Tax Credits - Net (4330) \$1,080,080.00 Net Noncurrent Deferred Nonoperating Income Taxes (4350) \$1,080,080.00 Net Noncurrent Deferred Nonoperating Income Taxes (4350) \$6,000.00 Deferred Tax Regulatory Lability (4361) \$6,000.00 Other Labilities and Deferred Credits - Net (4370) \$1,000.00 Capital Stock (450) \$6,000.00 Capital Stock (450) \$6,000.00 Capital Stock (450) \$1,080,000 Capital Stock (450) \$1,080,000 <tr< td=""><td>Income Taxes - Accured (4070)</td><td>\$780,000.00</td></tr<>	Income Taxes - Accured (4070)	\$780,000.00
Net Current Deferred Nonoperating Income Taxes (410) \$1,399,637.00 Other Current Liabilities (4130) \$3,776,405.00 Total Current Liabilities \$8,074,097.00 Other Liabilities and Deferred Credits \$8,074,097.00 Other Liabilities and Deferred Credits (4300) \$8,074,097.00 Unamonized Operating Investment Tax Credits - Net (4330) Unamonized Operating Investment Tax Credits - Net (4330) Net Noncurrent Deferred Operating Income Taxes (4340) S8,074,097.00 Net Noncurrent Deferred Operating Income Taxes (4340) S8,074,097.00 Net Noncurrent Deferred Operating Income Taxes (4340) S8,074,097.00 Net Noncurrent Deferred Operating Income Taxes (4340) S8,074.097.00 Net Noncurrent Deferred Nonoperating Income Taxes (4340) S8,074.097.00 Net Noncurrent Deferred Nonoperating Income Taxes (4340) S8,074.00 Other Jusibility Adjustments (4351) Color Deferred Tax Regulatory Liability (4361) S8,07.00 Other Jusibility Sederred Credits Net (4370) S1,326.978.00 Capital Stock (4510) \$1,326.978.00 Additional Paid-In Capital (4520) \$1,326.978.00 Treasury Stock (4530) \$1,326.978.00 Other Ca	Other Taxes - Accrued (4080)	\$286,562.00
Oher Current Liabilities (4130) \$1,399,637.00 Total Current Liabilities \$3,776,405.00 Long Term Debt and Funded Debt (4200) \$8,074,097.00 Other Liabilities and Deferred Credits \$8,074,097.00 Other Liabilities and Deferred Credits (4300) \$8,074,097.00 Unamorized Operating Investment Tax Credits - Net (4320) \$8,074,097.00 Unamorized Nonoperating Investment Tax Credits - Net (4330) \$8,074,097.00 Net Noncurrent Deferred Operating Income Taxes (4340) \$8,074,097.00 Net Noncurrent Deferred Operating Income Taxes (4340) \$8,074,097.00 Net Noncurrent Deferred Nonoperating Income Taxes (4340) \$8,074,097.00 Net Noncurrent Deferred Nonoperating Income Taxes (4350) \$8,074,007.00 Deferred Tax Regulatory Liability (4361) \$8,074,007.00 Other Jurisdictional Liabilities/Deferred Credits - Net (4370) \$8,09,074.00 Total Other Liabilities and Deferred Credits - Net (4370) \$8,09,074.00 Capital Stock (4510) \$1,45,833.00 Additional Paid-In Capital (4520) \$1,45,833.00 Treasury Stock (4530) \$1,326,978.00 Net Capital Gredit Sci \$1,326,978.00 Retained Earing (4550) <td< td=""><td>Net Current Deferred Operating Income Taxes (4100)</td><td></td></td<>	Net Current Deferred Operating Income Taxes (4100)	
Tala Current Liabilities \$3,776,405,00 Long Term Debt and Funded Debt (4200) \$8,074,097,00 Other Liabilities and Deferred Credits \$8,074,097,00 Other Liabilities and Deferred Credits \$8,074,097,00 Unamortized Operating Investment Tax Credits - Net (4300) \$8,074,097,00 Unamortized Operating Investment Tax Credits - Net (4300) \$8,074,097,00 Net Noncurrent Deferred Operating Investment Tax Credits - Net (4300) \$8,074,097,00 Net Noncurrent Deferred Operating Income Taxes (4340) \$8,074,097,00 Net Noncurrent Deferred Nonoperating Income Taxes (4350) \$8,074,097,00 Deferred Tax Liability Adjustments (4341) \$8,074,097,00 Net Noncurrent Deferred Nonoperating Income Taxes (4350) \$8,074,007,00 Deferred Tax Regulatory Liability (4361) \$8,074,007,00 Other Jurisdictional Liabilities/Deferred Credits - Net (4370) \$8,074,007,00 Total Other Liabilities and Deferred Credits - Net (4370) \$8,08,00 Capital Stock (4510) \$1,45,833,00 Additional Paid-In Capital (4520) \$1,326,978,00 Treasury Stock (4530) \$1,326,978,00 Other Capital (4540) \$1,326,978,00 Reined Earnings (4550) <td>Net Current Deferred Nonoperating Income Taxes (4110)</td> <td></td>	Net Current Deferred Nonoperating Income Taxes (4110)	
Long Term Debt and Funded Debt (4200)\$8,074,097.00Other Liabilities and Deferred CreditsOther Liabilities and Deferred Credits (4300)Unamortized Operating Investment Tax Credits - Net (4320)Unamortized Nonoperating Investment Tax Credits - Net (4330)Net Noncurrent Deferred Operating Income Taxes (4340)Net Noncurrent Deferred Nonoperating Income Taxes (4340)Net Noncurrent Deferred Nonoperating Income Taxes (4350)Deferred Tax Liability Adjustments (4341)Net Noncurrent Deferred Nonoperating Income Taxes (4350)Deferred Tax Regulatory Liability (4361)Other Liabilities and Deferred Credits - Net (4370)\$0.00Capital Stock (4510)\$145.833.00Additional Paid-In Capital (4520)\$145.833.00Treasury Stock (4530)\$1.326.978.00Cher Capital (4540)\$1.326.978.00Retained Earnings (4550)\$6.409.742.00Tal Stockholders' Equity\$57.882.553.00	Other Current Liabilities (4130)	\$1,389,637.00
Oher Liabilities and Deferred Credits Oher Labilities and Deferred Credits (4300) Unamortized Operating Investment Tax Credits - Net (4320) Unamortized Nonoperating Investment Tax Credits - Net (4330) Net Noncurrent Deferred Operating Income Taxes (4340) Net Noncurrent Deferred Operating Income Taxes (4340) Net Deferred Tax Liability Adjustments (341) Net Noncurrent Deferred Nonoperating Income Taxes (4350) Deferred Tax Regulatory Liability Adjustments (4341) Net Noncurrent Deferred Nonoperating Income Taxes (4350) Deferred Tax Regulatory Liability Adjustments (4341) Other Jurisdictional Liabilities/Deferred Credits - Net (4370) Other Labilities and Deferred Credits - Net (4370) Capital Stock (4510) Capital Stock (4510) Capital Stock (4510) Capital Activati (4520) Treasury Stock (4530) Oher Capital (4540) \$1,326,978.0 Retained Earnings (4550) \$56,409,742.00 Tal Stockholders' Equity \$57,882,553.00	Total Current Liabilities	\$3,776,405.00
Other Long Term Liabilities and Deferred Credits (4300) Unamortized Operating Investment Tax Credits - Net (4320) Unamortized Nonoperating Investment Tax Credits - Net (4330) Net Noncurrent Deferred Operating Income Taxes (4340) Net Deferred Tax Liability Adjustments (4341) Net Noncurrent Deferred Nonoperating Income Taxes (4350) Deferred Tax Regulatory Liability (4361) Other Jurisdictional Liabilities/Deferred Credits - Net (4370) Total Other Liabilities and Deferred Credits Additional Paid-In Capital (4520) Treasury Stock (4530) Other Capital (4540) Retained Earnings (4550) Tela Stockholders' Equity	Long Term Debt and Funded Debt (4200)	\$8,074,097.00
Unamortized Operating Investment Tax Credits - Net (4320) Unamortized Nonoperating Investment Tax Credits - Net (4330) Net Noncurrent Deferred Operating Income Taxes (4340) Net Deferred Tax Liability Adjustments (4341) Net Noncurrent Deferred Nonoperating Income Taxes (4350) Deferred Tax Regulatory Liability (4361) Other Jurisdictional Liabilities/Deferred Credits - Net (4370) Total Other Liabilities and Deferred Credits - Net (4370) Total Other Liabilities and Deferred Credits - Net (4370) Capital Stock (4510) Additional Paid-In Capital (4520) Treasury Stock (4530) Other Capital (4540) Retained Earnings (4550) Teasury Stock (4530) Stockholders' Equity	Other Liabilities and Deferred Credits	
Unamortized Nonoperating Investment Tax Credits - Net (4330) Net Noncurrent Deferred Operating Income Taxes (4340) Net Deferred Tax Liability Adjustments (4341) Net Noncurrent Deferred Nonoperating Income Taxes (4350) Deferred Tax Regulatory Liability (4361) Other Jurisdictional Liabilities/Deferred Credits - Net (4370) Total Other Liabilities and Deferred Credits - Net (4370) Total Other Liabilities and Deferred Credits - Net (4370) Capital Stock (4510) Additional Paid-In Capital (4520) Treasury Stock (4530) Other Capital (4540) Retained Earnings (4550) Total Stockholders` Equity	Other Long Term Liabilities and Deferred Credits (4300)	
Net Noncurrent Deferred Operating Income Taxes (4340) Net Deferred Tax Liability Adjustments (4341) Net Noncurrent Deferred Nonoperating Income Taxes (4350) Deferred Tax Regulatory Liability (4361) Other Jurisdictional Liabilities/Deferred Credits - Net (4370) Total Other Liabilities and Deferred Credits - Net (4370) Total Other Liabilities and Deferred Credits - Net (4370) Capital Stock (4510) Additional Paid-In Capital (4520) Treasury Stock (4530) Other Capital (4540) Retained Earnings (4550) Retained Earnings (4550) Treasury Stock Figuity	Unamortized Operating Investment Tax Credits - Net (4320)	
Net Deferred Tax Liability Adjustments (4341) Net Noncurrent Deferred Nonoperating Income Taxes (4350) Deferred Tax Regulatory Liability (4361) Other Jurisdictional Liabilities/Deferred Credits - Net (4370) Total Other Liabilities and Deferred Credits - Net (4370) Total Other Liabilities and Deferred Credits - Net (4370) Total Stock (4510) \$0.00 Capital Stock (4510) Additional Paid-In Capital (4520) Treasury Stock (4530) Other Capital (4540) Retained Eamings (4550) Total Stockholders' Equity	Unamortized Nonoperating Investment Tax Credits - Net (4330)	
Net Noncurrent Deferred Nonoperating Income Taxes (4350) Deferred Tax Regulatory Liability (4361) Other Jurisdictional Liabilities/Deferred Credits - Net (4370) Total Other Liabilities and Deferred Credits - Net (4370) Capital Stock (4510) \$145,833.00 Additional Paid-In Capital (4520) Treasury Stock (4530) Other Capital (4540) \$1,326,978.00 Retained Earnings (4550) \$56,409,742.00 Total Stockholders` Equity	Net Noncurrent Deferred Operating Income Taxes (4340)	
Deferred Tax Regulatory Liability (4361)Other Jurisdictional Liabilities/Deferred Credits - Net (4370)Total Other Liabilities and Deferred Credits - Net (4370)Total Other Liabilities and Deferred CreditsCapital Stock (4510)Additional Paid-In Capital (4520)Treasury Stock (4530)Other Capital (4540)Retained Earnings (4550)Total Stockholders' EquityStockholders' Equity	Net Deferred Tax Liability Adjustments (4341)	
Other Jurisdictional Liabilities/Deferred Credits - Net (4370)Total Other Liabilities and Deferred Credits\$0.00Capital Stock (4510)\$145,833.00Additional Paid-In Capital (4520)\$145,833.00Treasury Stock (4530)\$1,326,978.00Other Capital (4540)\$1,326,978.00Retained Earnings (4550)\$56,409,742.00Total Stockholders' Equity\$57,882,553.00	Net Noncurrent Deferred Nonoperating Income Taxes (4350)	
Total Other Liabilities and Deferred Credits\$0.00Capital Stock (4510)\$145,833.00Additional Paid-In Capital (4520)\$145,833.00Treasury Stock (4530)\$1,326,978.00Other Capital (4540)\$1,326,978.00Retained Earnings (4550)\$56,409,742.00Total Stockholders` Equity\$57,882,553.00	Deferred Tax Regulatory Liability (4361)	
Capital Stock (4510)\$145,833.00Additional Paid-In Capital (4520)Treasury Stock (4530)Other Capital (4540)\$1,326,978.00Retained Earnings (4550)\$56,409,742.00Total Stockholders' Equity\$57,882,553.00	Other Jurisdictional Liabilities/Deferred Credits - Net (4370)	
Additional Paid-In Capital (4520) Treasury Stock (4530) Other Capital (4540) Retained Earnings (4550) Total Stockholders` Equity	Total Other Liabilities and Deferred Credits	\$0.00
Treasury Stock (4530) Other Capital (4540) Retained Earnings (4550) Total Stockholders` Equity	Capital Stock (4510)	\$145,833.00
Other Capital (4540) \$1,326,978.00 Retained Earnings (4550) \$56,409,742.00 Total Stockholders` Equity \$57,882,553.00	Additional Paid-In Capital (4520)	
Retained Earnings (4550) \$56,409,742.00 Total Stockholders` Equity \$57,882,553.00	Treasury Stock (4530)	
Total Stockholders` Equity \$57,882,553.00	Other Capital (4540)	\$1,326,978.00
	Retained Earnings (4550)	\$56,409,742.00
Total Liabilities and Stockholder's Equity \$69,733,055.00	Total Stockholders` Equity	\$57,882,553.00
	Total Liabilities and Stockholder`s Equity	\$69,733,055.00

Balance Sheet Accts - Retained Earnings Sched III pg 5 (Ref Page: 6)

	Amount
Retained Earnings (Beg of Yr)	\$52,586,605.00
Net Income	\$5,392,793.00
Dividends Declared	
Capital Credit Rotations	(\$1,569,656.00)
Miscellaneous Debits*	
Miscellaneous Credits*	
Retained Earnings (End of Year)	\$56,409,742.00
* Explain any individual item over \$10,000	

Income Statement Accounts - Sched VI pg 1 (Ref Page: 1)

	Amount (c)
Local Network Servcie	
Basic Area Revenue (5001)	\$3,653,473.00
Private Line Revenue (5040)	\$9,996.00
Other Basic Area Revenue (5060)	
Total Local Network Service Revenues	\$3,663,469.00
Network Access Service Revenues	
End User Revenue (5081)	\$1,194,249.00
Switched Access Revenue (5182)	\$8,260,445.00
Special Access Revenue (5083)	\$796,848.00
Total Network Access Revenue	\$10,251,542.00
Long Distance Message Revenue (5100)	
Miscellaneous Revenue (5200)	\$584,443.00
Directory Revenue (5230)	\$112,084.00
Non-Regulated Operating Revenue (5280)	
Uncollectible Revenue (5300)	\$5,612.00
TOTAL OPERATING REVENUE	\$14,605,926.00

Income Statement - Operating Exp - Plant Specfic - Sched VI pg 2 (Ref Page: 2)

	Total (c)
Plant Specific Operation Expense	
Motor Vehicle Expense (6112)	(\$5,374.00)
Aircraft Expense (6113)	
Tools and Other Work Equipment Expense (6114)	\$340.00
Total Network Support Expenses	(\$5,034.00)
Land and Building Expense (6121)	\$448,000.00
Furniture and Artworks Expense (6122)	\$12,039.00
Office Equipment Expense (6123)	\$4,594.00
General Purpose Computers Expense (6124)	\$152,723.00
Total Support Expense	\$617,356.00
Non-Digital Switching Expense (6211)	
Digital Electronic Expense (6212)	\$748,558.00
Total Central Off. Switch. Exp	\$748,558.00
Operator System Expense (6220)	
Radio System Expense (6231)	
Circuit Equipment Expense (6232)	\$43,942.00
Total Central Off. Trans. Exp.	\$43,942.00
Station Apparatus Expense (6311)	
Large PBX Expense (6341)	
Public Tele. Terminal Equipment (6351)	
Other Terminal Equipment Expense (6362)	\$1,781.00
Total Info. Org. Term. Equip	\$1,781.00
Poles Expense (6411)	\$160,686.00
Aerial Cable Expense (6421)	\$834,319.00
Underground Cable Expense (6422)	
Buried Cable Expense (6423)	\$643,760.00
Submarine and Deep Sea Cable (6424)	

Income Statement - Operating Exp - Plant Specfic - Sched VI pg 2 (Ref Page: 2)

	Total (c)
Intrabuilding Network Cable Expense (6426)	
Aerial Wire Expense (6431)	\$122,842.00
Conduit Systems Expense (6441)	
Total Cable and Wire Expense	\$1,761,607.00
Total Plant Spc. Expense	\$3,168,210.00

Income Statement - Operating Exp - Plant NonSpecfic - Sched VI pg 3 (Ref Page: 3)

	Total (c)	
Plant NonSpecific Operating Expense		
Plant held for future Telephone use (6511)		
Provisioning Expense (6512)		
Total other PPE Expense		
Power Expense (6531)		\$190,699.00
Network Administration Expense (6532)		
Testing Expense (6533)		\$17,997.00
Plant Operations Administration Expense (6534)		\$511,126.00
Engineering Expense (6535)		\$516.00
Total Network Ops Expense		\$720,338.00
Access Expense (6540)		\$224,753.00
Depreciation Expense - Telecomm Plant in Service (6561)		\$4,415,288.00
Depreciation Expense - Property Held for Future Telecom Use (6562)		
Amortization - Tangible (6563)		
Amortization - Intangible (6564)		
Amortization - Other		
Total Depreciation and Amortization Epx		\$4,415,288.00
Total Plant NonSpecific Expense		\$5,360,379.00
Customer Operations Expense		
Product Management and Sales (6611)		\$166,795.00
Product Advertising (6613)		\$106,133.00
Total Marketing Expense		\$272,928.00
Call Completion Services (6621)		
Number Services (6622)		\$23,847.00
Customer Services (6623)		\$1,322,247.00
Total Services Expense		\$1,346,094.00
General and Administrative (6720)		\$1,359,468.00

Income Statement - Operating Exp - Plant NonSpecfic - Sched VI pg 3 (Ref Page: 3)

	Total (c)
Provision for Uncollectible Notes Receivable (6790)	
Total Corp. Oper. Expense	\$1,359,468.00
Net Operating Revenue	\$3,098,847.00

Income Statement - Operating Exp - Sched VI pg 4 (Ref Page: 7)

	Amount
Other Operating Income and Expense (7100)	
Operating Taxes	
Operating Investment Tax Credits Net (7210)	
Operating Federal Income Taxes (7220)	
Operating State and Local Income Taxes (7230)	
Operating Other Taxes (7240)	\$692,860.00
Provision for Deferred Operating Income Tax - Net (7250)	
Total Operating Taxes	\$692,860.00
Nonoperating Income and Expense (7300)	\$2,166,907.00
Nonoperating Taxes (7400)	
Interest and Related Items (7500)	\$452,746.00
Extraordinary Items (7600)	
Jurisdictional Differences and NonRegulated Income	
Income Effect of Jurisdictional Differences - Net (7910)	
Nonregulated Net Income (7990)	\$1,272,645.00
Net Income	\$5,392,793.00

	Amount (c)
Current Assets	
Cash and Equivalents (1120)	\$19,059,965.00
Receivables (1170)	\$1,307,149.00
Allowance for Doubtful Accounts (1171)	(\$221,367.00)
Inventories (1220)	\$200,797.00
Prepayments (1280)	\$180,623.00
Other Current Assets (1350)	
Non-Regulated Investments (1406)	\$26,153.00
Other Noncurrent Assets (1410)	\$10,605,385.00
Deferred Maintenance and Retirements (1438)	
Other Jurisdictional Assets - Net (1500)	
Total Current Assets	\$31,158,705.00

	Beg Bal (c)	Additions (d)	Retirements (e)	Transfer (f)	End Bal (g)
Telephone Plant					
Telephone Plant in Service (2001)	\$71,796,943.00	\$3,649,499.00	\$1,298,315.00	\$0.00	\$74,134,705.00
Property Held for Future Telephone Use (2002)					
Tele. Plant Under Construct Short Term (2003)	\$1,831,723.00	\$59,659.00	\$0.00	\$0.00	\$1,891,382.00
Tele. Plant Under Construct Long Term (2004)					
Telephone Plant Adjustment (2005)					
Nonoperating Plant (2006)					
Goodwill (2007)					
Total Telephone Plant	\$73,628,666.00	\$3,709,158.00	\$1,298,315.00	\$0.00	\$76,026,087.00
Land and Support Assets					
Land (2111)	\$1,878,492.00	\$131,268.00	\$0.00	\$0.00	\$2,009,760.00
Motor Vehicles (2112)	\$1,496,840.00	\$200,256.00	\$54,967.00	\$0.00	\$1,642,129.00
Aircraft (2113)					
Tools and Other Work Equipment (2114)	\$717,083.00	\$9,837.00	\$0.00	\$0.00	\$726,920.00
Buildings (2121)	\$2,016,081.00	\$21,627.00	\$0.00	\$0.00	\$2,037,708.00
Furniture (2122)	\$83,742.00	\$0.00	\$0.00	\$0.00	\$83,742.00
Office Equipment (2123)	\$300,575.00	\$0.00	\$0.00	\$0.00	\$300,575.00
General Purpose Computers (2124)	\$804,794.00	\$49,088.00	\$0.00	\$0.00	\$853,882.00
Total Land and Support Assets	\$7,297,607.00	\$412,076.00	\$54,967.00	\$0.00	\$7,654,716.00
Central Office - Switching					
Non-Digital Switching (2211)					

			- · · ·	-	
	Beg Bal (c)	Additions (d)	Retirements (e)	Transfer (f)	End Bal (g)
Digital Electronic Switching (2212)	\$24,050,782.00	\$400,354.00	\$1,141,362.00	\$0.00	\$23,309,774.00
Total Central Office - Switching	\$24,050,782.00	\$400,354.00	\$1,141,362.00	\$0.00	\$23,309,774.00
Total Operator Systems (2220)					
Central Office - Transmission					
Radio Systems (2231)	\$248,916.00	\$0.00	\$0.00	\$0.00	\$248,916.00
Circuit Equipment (2232)	\$86,591.00	\$1,692,170.00	\$0.00	\$0.00	\$1,778,761.00
Total Central Office Tranmission	\$335,507.00	\$1,692,170.00	\$0.00	\$0.00	\$2,027,677.00
Information Origination Termination					
Station Apparatus (2311)	\$130,402.00	\$0.00	\$0.00	\$0.00	\$130,402.00
Customer Premise Wire (2321)					
Large PBX (2341)					
Public Telephone Terminal Equipment (2351)					
Other Terminal Equipment (2362)					
Total Information Origin Termination	\$130,402.00	\$0.00	\$0.00	\$0.00	\$130,402.00
Cable and Wire Facilities Assets					
Poles (2411)	\$4,939,526.00	\$144,307.00	\$20,361.00	\$0.00	\$5,063,472.00
Aerial Cable (2421)	\$17,468,702.00	\$524,826.00	\$24,849.00	\$0.00	\$17,968,679.00
Underground Cable (2422)	\$11,000.00	\$0.00	\$0.00	\$0.00	\$11,000.00
Buried Cable (2423)	\$15,376,444.00	\$345,616.00	\$43,871.00	\$0.00	\$15,678,189.00
Submarine and Deep Sea Cable (2424)					
Intrabuilding Network Cable (2426)					

	Beg Bal (c)	Additions (d)	Retirements (e)	Transfer (f)	End Bal (g)
Aerial Wire (2431)	\$2,072,977.00	\$114,533.00	\$12,905.00	\$0.00	\$2,174,605.00
Conduit Systems (2441)	\$111,562.00	\$2,195.00	\$0.00	\$0.00	\$113,757.00
Total Cable and Wire Facilities Assets	\$39,980,211.00	\$1,131,477.00	\$101,986.00	\$0.00	\$41,009,702.00
Amortizable Assets					
Amortizable Tangible Assets (2680)	\$0.00				
Capital Leases (2681)	\$0.00				
Leasonhold Improvements (2682)					
Total Amortizable Assets					
Intangibles (2690)	\$2,434.00	\$0.00	\$0.00	\$0.00	\$2,434.00
Total Tele. Plant in Service 2001	\$71,796,943.00	\$3,636,077.00	\$1,298,315.00	\$0.00	\$74,134,705.00

	Amount	
Depreciation and Amortization		
Accumulated Depreciation (3100)	\$37,600,28	284.00
Accumulated Depreciations - Held for Future Telecom. Use (3200)		
Accumulated Depreciation - Nonoperating (3300)		
Accumulated Amortization - Capitalized Leases (3410)		
Total Depreciation and Amortization	\$37,600,28	284.00
Net Telephone Plant	\$38,425,80	,803.00
Total Assets	\$69,584,50	508.00

	Amount
Current Liabilities	
Current Accounts and Notes Payable (4000)	\$545,927.00
Customer`s Deposits (4040)	\$122,357.00
Income Taxes - Accured (4070)	\$780,000.00
Other Taxes - Accrued (4080)	\$426,971.00
Net Current Deferred Operating Income Taxes (4100)	
Net Current Deferred Nonoperating Income Taxes (4110)	
Other Current Liabilities (4130)	\$1,486,312.00
Total Current Liabilities	\$3,361,567.00
Long Term Debt and Funded Debt (4200)	\$7,260,499.00
Other Liabilities and Deferred Credits	
Other Long Term Liabilities and Deferred Credits (4300)	
Unamortized Operating Investment Tax Credits - Net (4320)	\$549,857.00
Unamortized Nonoperating Investment Tax Credits - Net (4330)	
Net Noncurrent Deferred Operating Income Taxes (4340)	
Net Deferred Tax Liability Adjustments (4341)	
Net Noncurrent Deferred Nonoperating Income Taxes (4350)	
Deferred Tax Regulatory Liability (4361)	
Other Jurisdictional Liabilities/Deferred Credits - Net (4370)	
Total Other Liabilities and Deferred Credits	\$549,857.00
Capital Stock (4510)	\$141,510.00
Additional Paid-In Capital (4520)	
Treasury Stock (4530)	
Other Capital (4540)	(\$2,428,694.00)
Retained Earnings (4550)	\$60,699,769.00
Total Stockholders` Equity	\$58,412,585.00
Total Liabilities and Stockholder's Equity	\$69,584,508.00

Balance Sheet Accts - Retained Earnings Sched III pg 5 (Ref Page: 6)

	Amount
Retained Earnings (Beg of Yr)	\$56,409,742.00
Net Income	\$5,751,090.00
Dividends Declared	
Capital Credit Rotations	(\$1,461,063.00)
Miscellaneous Debits*	
Miscellaneous Credits*	
Retained Earnings (End of Year)	\$60,699,769.00
* Explain any individual item over \$10,000	

Income Statement Accounts - Sched VI pg 1 (Ref Page: 1)

	Amount (c)
Local Network Servcie	
Basic Area Revenue (5001)	\$3,341,405.00
Private Line Revenue (5040)	\$16,859.00
Other Basic Area Revenue (5060)	\$417,282.00
Total Local Network Service Revenues	\$3,775,546.00
Network Access Service Revenues	
End User Revenue (5081)	\$1,280,364.00
Switched Access Revenue (5182)	\$7,479,512.00
Special Access Revenue (5083)	\$1,553,046.00
Total Network Access Revenue	\$10,312,922.00
Long Distance Message Revenue (5100)	
Miscellaneous Revenue (5200)	\$605,284.00
Directory Revenue (5230)	\$133,729.00
Non-Regulated Operating Revenue (5280)	
Uncollectible Revenue (5300)	\$258,075.00
TOTAL OPERATING REVENUE	\$14,569,406.00

Income Statement - Operating Exp - Plant Specfic - Sched VI pg 2 (Ref Page: 2)

	Total (c)
Plant Specific Operation Expense	
Motor Vehicle Expense (6112)	\$14,249.00
Aircraft Expense (6113)	
Tools and Other Work Equipment Expense (6114)	\$20,249.00
Total Network Support Expenses	\$34,498.00
Land and Building Expense (6121)	\$492,144.00
Furniture and Artworks Expense (6122)	(\$143.00)
Office Equipment Expense (6123)	\$3,707.00
General Purpose Computers Expense (6124)	\$255,050.00
Total Support Expense	\$750,758.00
Non-Digital Switching Expense (6211)	
Digital Electronic Expense (6212)	\$577,932.00
Total Central Off. Switch. Exp	\$577,932.00
Operator System Expense (6220)	
Radio System Expense (6231)	
Circuit Equipment Expense (6232)	\$46,305.00
Total Central Off. Trans. Exp.	\$46,305.00
Station Apparatus Expense (6311)	
Large PBX Expense (6341)	
Public Tele. Terminal Equipment (6351)	
Other Terminal Equipment Expense (6362)	\$4,955.00
Total Info. Org. Term. Equip	\$4,955.00
Poles Expense (6411)	\$143,698.00
Aerial Cable Expense (6421)	\$751,090.00
Underground Cable Expense (6422)	
Buried Cable Expense (6423)	\$561,403.00
Submarine and Deep Sea Cable (6424)	

Income Statement - Operating Exp - Plant Specfic - Sched VI pg 2 (Ref Page: 2)

	Total (c)
Intrabuilding Network Cable Expense (6426)	
Aerial Wire Expense (6431)	\$76,938.00
Conduit Systems Expense (6441)	
Total Cable and Wire Expense	\$1,533,129.00
Total Plant Spc. Expense	\$2,947,577.00

Income Statement - Operating Exp - Plant NonSpecfic - Sched VI pg 3 (Ref Page: 3)

Plant held for future Telephone use (651) Provisioning Expense (651) Total other PPE Expense Power Expense (653) Newtow Administration Expense (6532) Total other proces (6533) Plant Operations Administration Expense (6534) Engine Expense (6535) Total Operations Administration Expense (6534) Engine Expense (6535) Total Operations Administration Expense (6534) Operations Administration Expense (6535) Total NetWork Ope Expense Operations Administration Expense (6530) Operations Expense (6540) Depreciation Expense - Telecom Meant in Service (6561) Depreciation Expense - Properly Held (or Future Telecom Use (6562) Amortzation - Tangible (6564) Amortzation - Vangible (6564) Total Depreciation advancitazion Expense Total Depreciation advancitazion Expense Product Management and Sales (6611) Product Management and Sales (6611) Product Advertising (6613) Total Competion Services (6621) Number Services (6621) Number Services (6622) Total Marking Expense Total Advertising (6613)		Total (c)
Provisioning Expense (6512) S28,018.00 Power Expense (6531) \$20,018.00 Network Administration Expense (6532) \$20,018.00 Pain Operations Administration Expense (6533) \$20,001.00 Power Expense (6533) \$20,001.00 Pain Operations Administration Expense (6534) \$33,079.00 Engineering Expense (6535) \$33,079.00 Total Network Ope Expense \$22,024.00 Access Expense (6540) \$152,038.00 Depreciation Expense - Telecomm Plant in Service (6562) \$4,666,979.00 Amoritation - Tangbile (6564) \$4,665,979.00 Amoritation - Tangbile (6564) \$4,665,979.00 Total Perveciation and Amoritation Exp \$4,665,979.00 Total Perveciation and Amoritation Exp \$4,665,979.00 Total Perveciation Sepense \$4,665,979.00 Total Perveciation Expense \$4,665,979.00 Total Perveciation Advance \$4,665,979.00 Total Perveciation Expense \$4,665,979.00 Total Perveciation Expense \$4,665,979.00 Total Perveciation Expense \$4,665,979.00 Total Pervecione Sepense \$4,665,979.00 <tr< td=""><td>Plant NonSpecific Operating Expense</td><td></td></tr<>	Plant NonSpecific Operating Expense	
Total other PPE Expense \$228,018.00 Network Administration Expense (6532) \$228,018.00 Total Expense (6533) \$20,004.00 Plant Operations Administration Expense (6534) \$413,112.00 Engineering Expense (6535) \$33,0370.00 Total Network Ope Expense \$822,194.100 Access Expense (6540) \$152,038.00 Depreciation Expense - Telecomm Plant in Service (8561) \$4,656,970.00 Depreciation Expense - Telecomm Plant in Service (8561) \$4,656,970.00 Depreciation Expense - Property Held for Future Telecom Use (6562) Total Depreciation Administration Expense Amortization - Tangbile (6683) \$4,656,970.00 Total Depreciation ad Amortization Exp \$4,656,970.00 Total Depreciation ad Amortization Exp \$4,656,970.00 Total Plant NonSpecific Expense \$4,656,970.00 Total Plant NonSpecific Expense \$4,456,970.00 Call Operations Expense \$4,656,970.00 Total Plant NonSpecific Expense \$4,656,970.00 Call Operations Expense \$4,656,970.00 Call Operations Expense \$4,656,970.00 Total Parot Adventising (6613) \$1,456,970.00 <td>Plant held for future Telephone use (6511)</td> <td></td>	Plant held for future Telephone use (6511)	
Power Expense (6531)\$228,018,00Network Administration Expense (6533)\$20,043,00Piant Operations Administration Expense (6534)\$413,112,00Engineering Expense (6535)(533,979,00)Total Network Ops Expense\$652,194,00Access Expense (6540)\$162,038,00Depredations Expense, (6540)\$162,038,00Depredations Expense, Orderoum Plant in Service (6561)\$4666,970,00Depredation Expense - Properly Held for Future Telecom Use (6562)\$4,666,970,00Anoritzation - Inangible (6564)\$4,666,979,00Total Depredation and Anoritzation Eps\$4,666,970,00Total Plant NonSpedific Expense\$4,3667,970,00Total Plant NonSpedific Expense\$4,3667,970,00Total Plant NonSpedific Expense\$4,3667,970,00Total Plant NonSpedific Expense\$4,3667,970,00Total Depredation and Anoritzation Eps\$4,3667,970,00Total Depredation Stepense\$4,3667,970,00Total Depredation Stepense\$4,3667,970,00Total Depredation Expense\$4,3667,970,00Total Plant NonSpedific Expense\$4,3667,970,00Total Plant NonSpedific Expense\$4,3667,970,00Total Plant NonSpedific Expense\$4,3667,970,00Total Depredation Stepense\$4,3667,970,00Total Depredation Stepense\$4,3667,970,00Total Depredation Stepense\$4,3667,970,00Total Markening (6613)\$12,34,980,00Calconplation Stevices (6621)\$2,748,00Customer Services (6622)\$1,24,1950,00Total Stevices (6623)\$1,24,195	Provisioning Expense (6512)	
Network Administration Expense (6532) \$20,043.00 Plant Operations Administration Expense (6534) \$413,112.00 Engineering Expense (6535) \$(53.8,97.00) Total Network Ops Expense \$622,194.00 Access Expense (6540) \$622,094.00 Depreciation Expense - Telecomm Plant in Service (6561) \$4,656,97.00 Depreciation Expense - Property Held for Future Telecom Use (6562) \$4,656,97.00 Anortization - Tangble (6563) \$4,656,97.00 Total Depreciation and Amortization Expense \$4,656,97.00 Total Depreciation Expense \$4,656,97.00 Total Depreciation and Amortization Expense \$4,656,97.00 Total Depreciation Expense \$4,656,97.00 Total Depreciation Expense \$4,656,97.00 Total Depreciation Expense \$4,656,97.00 Total Depreciation Adventization Expense \$4,656,97.00 Total Markeing Expense \$4,257.	Total other PPE Expense	
Testing Expense (653)\$20.043.00Plant Operations Administration Expense (6534)\$413.112.00Engineering Expense (6535)(S38.379.00)Total Network Ops Expense\$622.194.00Access Expense (6540)\$152.038.00Depreciation Expense - Telecomm Plant in Service (6561)\$4656.979.00Depreciation Expense - Property Held for Future Telecom Use (6562)\$4656.979.00Amorization - Tangible (6563)\$4656.979.00Amorization - Intangible (6564)\$4656.979.00Total Depreciation and Amorization Expense\$4656.979.00Total Paperelation and Amorization Expense\$4656.979.00Cost Depreciation and Amorization Expense\$4656.979.00Total Paperelation and Amorization Expense\$4656.979.00Total Paperelation and Amorization Expense\$4656.979.00Cost Depreciation and Amorization Expense\$4656.979.00Total Paperelation Sepense\$4656.979.00Product Advertising (6613)\$143.982.00Total Paperelation Expense\$143.982.00Product Advertising (6613)\$128.168.00Total Marketing Expense\$272.160.00Call Completion Services (6621)\$25.748.00Number Services (6623)\$128.198.00Total Services Expense\$128.198.00Total Services (6623)\$128.198.00Total Services Expense\$13.999.430.00	Power Expense (6531)	\$228,018.00
Plant Operations Administration Expense (6534) \$413,112.00 Engineering Expense (6535) (\$38,979.00) Total Network Ops Expense \$622,194.00 Access Expense (6540) \$152,038.00 Depreciation Expense - Telecomm Plant in Service (6561) \$4,656,97.00 Depreciation Expense - Property Held for Future Telecom Use (6562) \$4,656,97.00 Amortization - Tangible (6563) \$4,656,97.00 Amortization - Intangible (6563) \$4,656,97.00 Total Depreciation and Amortization Epx \$4,656,97.00 Total Depreciation and Amortization Epx \$4,656,97.00 Total Plant NonSpecific Expense \$5,431,211.00 Customer Operations Expense \$5,431,211.00 Product Management and Sales (6611) \$143,992.00 Product Advertising (6613) \$143,992.00 Total Marketing Expense \$272,160.00 Call Completion Services (6621) \$2128,168.00 Number Services (6621) \$25,748.00 Customer Services (6623) \$1,284,168.00 Total Services (6623) \$1,284,168.00 Total Services (6623) \$1,284,168.00 <td>Network Administration Expense (6532)</td> <td></td>	Network Administration Expense (6532)	
Engineering Expense (6535) (\$38,97,00) Total Network Ops Expense \$622,194,00 Access Expense (6540) \$152,038,00 Depreciation Expense - Telecomm Plant in Service (6551) \$4,656,97,00 Depreciation Expense - Properly Held for Future Telecom Use (6562) Total Network Ops Expense Amortization - Tangible (6564) \$4,656,97,00 Amortization - Other \$4,656,97,00 Total Depreciation and Amortization Epx \$4,656,97,00 Total Depreciation and Amortization Epx \$4,656,97,00 Total Plant NonSpecific Expense \$5,431,211,00 Customer Operations Expense \$143,992,00 Product Management and Sales (6611) \$143,992,00 Product Advertising (6613) \$143,992,00 Total Marketing Expense \$272,160,00 Call Completion Services (6621) \$272,160,00 Number Services (6622) \$2,574,80,00 Customer Services (6622) \$2,574,80,00 Total Services (6623) \$1,20,91,40,00 Total Services (6623) \$1,20,91,40,00	Testing Expense (6533)	\$20,043.00
Total Network Ops ExpenseS622,194.00Access Expense (6540)S152,038.00Depreciation Expense - Telecomm Plant in Service (6561)S4,656,979.00Depreciation Expense - Property Held for Future Telecom Use (6562)Amorization - Tangible (6563)Amorization - Tangible (6564)S4,656,979.00Amorization - OtherS4,656,979.00Total Depreciation and Amortization ExpenseS4,656,979.00Total Pare NonSpecific ExpenseS4,656,979.00Customer Operations ExpenseS4,656,979.00Product Management and Sales (6611)S143,992.00Product Management and Sales (6611)S143,992.00Call Completion Services (6621)S22,7160.00Call Completion Services (6622)S25,748.00Number Services (6623)S25,748.00Call Services (6623)S25,748.00Total Services (6623)S128,108.00Total Services (6623)S128,108.00Total Marketing ExpenseS25,748.00Call Completion Services (6623)S25,748.00Total Marketing ExpenseS25,748.00Call Services (6623)S128,108.00Total Services (6623)S128,09.00Total Services (6623)S128,09.00Total Services (6623)S128,09.00Total Services (6623)S128,09.00Total Services (6623)S128,09.00Total Services (6623)S128,09.00Total Services (5623)S128,09.00Total Services (5623)S128,09.00Total Services (5624)S128,09.00Total Services (5625)S128,09.00	Plant Operations Administration Expense (6534)	\$413,112.00
Access Expense (6640)\$152,038.0Depreciation Expense - Telecomm Plant in Service (6651)\$4,666,979.00Depreciation Expense - Property Held for Future Telecom Use (6562)Amortization - Tangible (6563)Amortization - Intangible (6564)Amortization - Other\$4,656,979.00Total Depreciation Expense\$4,656,979.00Total Pare Intonization Epx\$4,656,979.00Stotmer Operations Expense\$4,656,979.00Product Management and Sales (6611)\$143,992.00Product Advertising (6613)\$143,992.00Total Parekeising (6613)\$128,168.00Call Completion Services (6621)\$272,160.00Call Completion Services (6622)\$25,748.00Customer Services (6623)\$128,198.00Total Services (6623)\$1,309,943.00Total Services (5623)\$1,309,943.00	Engineering Expense (6535)	(\$38,979.00)
Depreciation Expense - Telecomm Plant in Service (6561)\$4,666,979.00Depreciation Expense - Property Held for Future Telecom Use (6562)Amorization - Tangible (6563)Amorization - Intangible (6564)Amorization - Other\$4,666,979.00Total Depreciation and Amorization Epx\$4,666,979.00Total Plant NonSpecific Expense\$5,431,211.00Customer Operations Expense\$143,992.00Product Management and Sales (6611)\$143,992.00Product Advertising (6613)\$128,166.00Total Deprecise (6621)\$272,160.00Call Completion Services (6621)\$25,748.00Number Services (6623)\$1,28,195.00Total Services (6623)\$1,30,94,30.00	Total Network Ops Expense	\$622,194.00
Depreciation Expense - Property Held for Future Telecom Use (6562) Amortization - Tangible (6563) Amortization - Intangible (6564) Amortization - Other Total Depreciation and Amortization Epx \$4,656,979.00 Total Plant NonSpecific Expense \$5,431,211.00 Customer Operations Expense \$143,992.00 Product Management and Sales (6611) \$143,992.00 Product Advertising (6613) \$128,166.00 Total Plant NonSpecific Expense \$272,160.00 Call Completion Services (6621) \$25,748.00 Number Services (6623) \$1,28,195.00 Customer Services (6623) \$1,28,195.00 Total Services (6623) \$1,28,195.00	Access Expense (6540)	\$152,038.00
Amortization - Tangible (6563) Amortization - Intangible (6564) Amortization - Other Total Depreciation and Amortization Epx \$4,656,979.00 Total Plant NonSpecific Expense \$4,656,979.00 Total Plant NonSpecific Expense \$5,431,211.00 Customer Operations Expense Product Management and Sales (6611) \$128,168.00 Product Advertising (6613) \$128,168.00 Total Marketing Expense \$272,160.00 Call Completion Services (6621) Number Services (6623) \$25,748.00 Customer Services (6623) \$1,284,195.00 Total Services Expense \$1,309,943.00	Depreciation Expense - Telecomm Plant in Service (6561)	\$4,656,979.00
Amortization - Intangible (6564)Amortization - OtherTotal Depreciation and Amortization Epx\$4,656,979.00Total Plant NonSpecific Expense\$5,431,211.00Customer Operations Expense\$143,992.00Product Management and Sales (661)\$143,992.00Product Advertising (6613)\$128,168.00Total Marketing Expense\$272,160.00Call Completion Services (662)\$25,748.00Number Services (6623)\$1,284,195.00Customer Services (6623)\$1,309,943.00	Depreciation Expense - Property Held for Future Telecom Use (6562)	
Amortization - OtherTotal Depreciation and Amortization Epx\$4,656,979.00Total Plant NonSpecific Expense\$5,431,211.00Customer Operations Expense\$143,992.00Product Management and Sales (6611)\$143,992.00Product Advertising (6613)\$128,168.00Total Marketing Expense\$272,160.00Call Completion Services (6621)\$255,748.00Number Services (6623)\$1,284,195.00Customer Services (6623)\$1,309,943.00	Amortization - Tangible (6563)	
Total Depreciation and Amortization Epx4,656,979.00Total Plant NonSpecific Expense\$5,431,211.00Customer Operations Expense\$143,992.00Product Management and Sales (661)\$143,992.00Product Advertising (6613)\$128,168.00Total Marketing Expense\$272,160.00Call Completion Services (6621)\$25,748.00Number Services (6623)\$1,284,195.00Customer Services (6623)\$1,284,195.00Customer Services (6623)\$1,309,943.00	Amortization - Intangible (6564)	
Total Plant NonSpecific Expense\$5,431,211.00Customer Operations Expense\$143,992.00Product Management and Sales (6611)\$143,992.00Product Advertising (6613)\$128,168.00Total Marketing Expense\$272,160.00Call Completion Services (6621)\$25,748.00Number Services (6622)\$25,748.00Customer Services (6623)\$1,284,195.00Total Services (6623)\$1,284,195.00Total Services (6623)\$1,284,195.00Total Services Services (6623)\$1,284,195.00Total Services Services (6623)\$1,284,195.00Total Services Services Services (6623)\$1,284,195.00Total Services Servic	Amortization - Other	
Customer Operations ExpenseProduct Management and Sales (661)\$143,992.00Product Advertising (6613)\$128,168.00Total Marketing Expense\$272,160.00Call Completion Services (6621)\$25,748.00Number Services (6623)\$1,284,195.00Customer Services (6623)\$1,284,195.00Total Services Expense\$1,309,943.00	Total Depreciation and Amortization Epx	\$4,656,979.00
Product Management and Sales (6611)\$143,992.00Product Advertising (6613)\$128,168.00Total Marketing Expense\$272,160.00Call Completion Services (6621)\$25,748.00Number Services (6622)\$25,748.00Customer Services (6623)\$1,284,195.00Total Services Expense\$1,309,943.00	Total Plant NonSpecific Expense	\$5,431,211.00
Product Advertising (6613)\$128,168.00Total Marketing Expense\$272,160.00Call Completion Services (6621)\$25,748.00Number Services (6623)\$1,284,195.00Customer Services (6623)\$1,309,943.00Total Services Expense\$1,309,943.00	Customer Operations Expense	
Total Marketing Expense\$272,160.00Call Completion Services (6621)*********************************	Product Management and Sales (6611)	\$143,992.00
Call Completion Services (6621) Number Services (6622) Customer Services (6623) Total Services Expense	Product Advertising (6613)	\$128,168.00
Number Services (6622) \$25,748.00 Customer Services (6623) \$1,284,195.00 Total Services Expense \$1,309,943.00	Total Marketing Expense	\$272,160.00
Customer Services (6623) \$1,284,195.00 Total Services Expense \$1,309,943.00	Call Completion Services (6621)	
Total Services Expense \$1,309,943.00	Number Services (6622)	\$25,748.00
	Customer Services (6623)	\$1,284,195.00
General and Administrative (6720) \$1,345,621.00	Total Services Expense	\$1,309,943.00
	General and Administrative (6720)	\$1,345,621.00

Income Statement - Operating Exp - Plant NonSpecfic - Sched VI pg 3 (Ref Page: 3)

	Total (c)
Provision for Uncollectible Notes Receivable (6790)	
Total Corp. Oper. Expense	\$1,345,621.00
Net Operating Revenue	\$3,262,894.00

Income Statement - Operating Exp - Sched VI pg 4 (Ref Page: 7)

	Amount
Other Operating Income and Expense (7100)	
Operating Taxes	
Operating Investment Tax Credits Net (7210)	
Operating Federal Income Taxes (7220)	
Operating State and Local Income Taxes (7230)	
Operating Other Taxes (7240)	\$794,874.00
Provision for Deferred Operating Income Tax - Net (7250)	
Total Operating Taxes	\$794,874.00
Nonoperating Income and Expense (7300)	\$1,979,183.00
Nonoperating Taxes (7400)	
Interest and Related Items (7500)	\$416,093.00
Extraordinary Items (7600)	
Jurisdictional Differences and NonRegulated Income	
Income Effect of Jurisdictional Differences - Net (7910)	
Nonregulated Net Income (7990)	\$1,719,980.00
Net Income	\$5,751,090.00

	Amount (c)
Current Assets	
Cash and Equivalents (1120)	\$19,193,777.00
Receivables (1170)	\$1,052,476.00
Allowance for Doubtful Accounts (1171)	(\$205,580.00)
Inventories (1220)	\$198,880.00
Prepayments (1280)	\$73,177.00
Other Current Assets (1350)	
Non-Regulated Investments (1406)	\$45,596.00
Other Noncurrent Assets (1410)	\$12,287,471.00
Deferred Maintenance and Retirements (1438)	
Other Jurisdictional Assets - Net (1500)	
Total Current Assets	\$32,645,797.00

	Beg Bal (c)	Additions (d)	Retirements (e)	Transfer (f)	End Bal (g)
Telephone Plant					
Telephone Plant in Service (2001)	\$74,134,705.00	\$6,764,716.00	\$8,330,868.00	\$0.00	\$72,568,553.00
Property Held for Future Telephone Use (2002)					
Tele. Plant Under Construct Short Term (2003)	\$1,891,382.00	(\$283,080.00)	\$0.00	\$0.00	\$1,608,302.00
Tele. Plant Under Construct Long Term (2004)					
Telephone Plant Adjustment (2005)					
Nonoperating Plant (2006)					
Goodwill (2007)					
Total Telephone Plant	\$76,026,087.00	\$6,481,636.00	\$8,330,868.00	\$0.00	\$74,176,855.00
Land and Support Assets					
Land (2111)	\$2,009,760.00	\$0.00	\$0.00	\$0.00	\$2,009,760.00
Motor Vehicles (2112)	\$1,642,129.00	\$189,067.00	\$122,721.00	\$0.00	\$1,708,475.00
Aircraft (2113)					
Tools and Other Work Equipment (2114)	\$726,920.00	\$158,418.00	\$42,672.00	\$0.00	\$842,666.00
Buildings (2121)	\$2,037,708.00	\$84,893.00	\$0.00	\$0.00	\$2,122,601.00
Furniture (2122)	\$83,742.00	\$0.00	\$0.00	\$0.00	\$83,742.00
Office Equipment (2123)	\$300,575.00	(\$18,390.00)	\$0.00	\$0.00	\$282,185.00
General Purpose Computers (2124)	\$853,882.00	\$15,839.00	\$0.00	\$0.00	\$869,721.00
Total Land and Support Assets	\$7,654,716.00	\$429,827.00	\$165,393.00	\$0.00	\$7,919,150.00
Central Office - Switching					
Non-Digital Switching (2211)					

				-	
	Beg Bal (c)	Additions (d)	Retirements (e)	Transfer (f)	End Bal (g)
Digital Electronic Switching (2212)	\$23,309,774.00	\$5,269,170.00	\$7,949,704.00	\$0.00	\$20,629,240.00
Total Central Office - Switching	\$23,309,774.00	\$5,269,170.00	\$7,949,704.00	\$0.00	\$20,629,240.00
Total Operator Systems (2220)					
Central Office - Transmission					
Radio Systems (2231)	\$248,916.00	\$0.00	\$0.00	\$0.00	\$248,916.00
Circuit Equipment (2232)	\$1,778,761.00	(\$441.00)	\$0.00	\$0.00	\$1,778,320.00
Total Central Office Tranmission	\$2,027,677.00	(\$441.00)	\$0.00	\$0.00	\$2,027,236.00
Information Origination Termination					
Station Apparatus (2311)	\$130,402.00	\$0.00	\$0.00	\$0.00	\$130,402.00
Customer Premise Wire (2321)					
Large PBX (2341)					
Public Telephone Terminal Equipment (2351)					
Other Terminal Equipment (2362)					
Total Information Origin Termination	\$130,402.00	\$0.00	\$0.00	\$0.00	\$130,402.00
Cable and Wire Facilities Assets					
Poles (2411)	\$5,063,472.00	\$251,763.00	\$42,099.00	\$0.00	\$5,273,136.00
Aerial Cable (2421)	\$17,968,679.00	\$335,952.00	\$95,433.00	\$0.00	\$18,209,198.00
Underground Cable (2422)	\$11,000.00	\$2,201.00	\$0.00	\$0.00	\$13,201.00
Buried Cable (2423)	\$15,678,189.00	\$280,263.00	\$43,913.00	\$0.00	\$15,914,539.00
Submarine and Deep Sea Cable (2424)					
Intrabuilding Network Cable (2426)					

	Beg Bal (c)	Additions (d)	Retirements (e)	Transfer (f)	End Bal (g)
Aerial Wire (2431)	\$2,174,605.00	\$195,981.00	\$34,326.00	\$0.00	\$2,336,260.00
Conduit Systems (2441)	\$113,757.00	\$0.00	\$0.00	\$0.00	\$113,757.00
Total Cable and Wire Facilities Assets	\$41,009,702.00	\$1,066,160.00	\$215,771.00	\$0.00	\$41,860,091.00
Amortizable Assets					
Amortizable Tangible Assets (2680)					
Capital Leases (2681)					
Leasonhold Improvements (2682)					
Total Amortizable Assets					
Intangibles (2690)	\$2,434.00	\$0.00	\$0.00	\$0.00	\$2,434.00
Total Tele. Plant in Service 2001	\$74,134,705.00	\$6,764,716.00	\$8,330,868.00	\$0.00	\$72,568,553.00

	Amount
Depreciation and Amortization	
Accumulated Depreciation (3100)	\$34,090,048.00
Accumulated Depreciations - Held for Future Telecom. Use (3200)	
Accumulated Depreciation - Nonoperating (3300)	
Accumulated Amortization - Capitalized Leases (3410)	
Total Depreciation and Amortization	\$34,090,048.00
Net Telephone Plant	\$40,086,807.00
Total Assets	\$72,732,604.00

Current Accounts and Notes Payable (4000) \$213,865.00 Custemer's Deposits (4040) \$777,120.00 Income Taxes - Accured (4070) \$780,000.00 Other Taxes - Accured (4000) \$122,877,00 Net Current Deferred Operating Income Taxes (4100) \$122,877,00 Net Current Labilities (4130) \$1,845,279,00 Total Current Liabilities (4130) \$1,845,279,00 Total Current Liabilities (4130) \$1,845,279,00 Total Current Liabilities (4130) \$2,739,231,00 Long Term Debt and Funded Debt (4200) \$8,406,546,00 Other Current Liabilities and Deferred Credits (4300) \$2,632,804,00 Umamotized Nonoperating Invostment Tax Credits - Net (4320) \$2,632,804,00 Umamotized Nonoperating Invostment Tax Credits - Net (4320) \$2,632,804,00 Unamotized Nonoperating Income Taxes (4340) \$2,632,804,00 Net Noncurrent Deferred Operating Income Taxes (4340) \$2,632,604,00 Net Noncurrent Coredits - Net (4320) \$2,632,604,00 Unamotized Nonoparating Income Taxes (4340) \$2,632,604,00 Net Noncurrent Deferred Operating Income Taxes (4350) \$2,632,604,00 Other Liabilities and Deferred Credits \$2,632,604,00		Amount
Catomer's Deposits (4040) \$77,20.00 Income Taxes - Accured (4070) \$780,000.00 Other Taxes - Accured (4070) \$122,867,00 Net Current Deferred Operating Income Taxes (4100) \$122,867,00 Net Current Deferred Noncoer Taxes (4100) \$1,26,279,00 Other Current Labilities (4130) \$1,545,279,00 Catal Current Labilities (4130) \$2,739,231,00 Cang Term Def and Funded Detr (4200) \$6,406,546,00 Other Labilities and Deferred Credits \$2,739,231,00 Other Labilities and Deferred Credits (4300) \$2,239,240,00 Unamotized Operating Invostment Tax Credits - Net (4320) \$2,632,804,00 Unamotized Nonoperating Invostment Tax Credits - Net (4320) \$2,632,804,00 Unamotized Nonoperating Invostment Tax Credits - Net (4320) \$2,632,804,00 Unamotized Nonoperating Income Taxes (4340) \$2,632,804,00 Net Noncurrent Deferred Operating Income Taxes (430) \$2,632,804,00 Other Labilities Cability Adjuste	Current Liabilities	
neome Taxes - Accured (4070) \$780.000.0 Other Taxes - Accured (4080) \$122,867.00 Net Current Deferred Operating Income Taxes (4100) \$1,545,279.00 Net Current Liabilities (130) \$1,545,279.00 Other Current Liabilities (130) \$1,545,279.00 Total Current Liabilities (4130) \$1,545,279.00 Other Current Liabilities (4130) \$2,739.231.00 Cong Term Debt dan Funded Debt (4200) \$8,406.546.00 Other Liabilities and Debtered Credits \$2,632.604.00 Unamotized Operating Investment Tax Credits - Net (4320) \$2,632.604.00 Unamotized Operating Investment Tax Credits - Net (4320) \$2,632.604.00 Unamotized Nonoparating Income Taxes (4340) \$2,632.604.00 Net Noncurrent Deferred Operating Income Taxes (4350) \$2,632.604.00 Net Noncurrent Deferred Operating Income Taxes (4350) \$2,632.604.00 Net Noncurrent Deferred Operating Income Taxes (4350) \$2,632.604.00 Net Noncurrent Deferred Oreganing Income Taxes (4350) \$2,632.604.00 Deferred Tax Regulatory Liability Adgutments (4371) \$2,632.604.00 Other Liabilities and Deferred Credits \$2,632.604.00 Calo Oher Liabilities and Deferred Credits<	Current Accounts and Notes Payable (4000)	\$213,965.00
Oher Taxes - Accrued (4080) \$122,867.00 Net Current Deferred Operating Income Taxes (4100) \$1,846.279.00 Net Current Labilities (4130) \$1,846.279.00 Total Current Labilities (4130) \$1,846.279.00 Total Current Labilities (4130) \$1,846.279.00 Total Current Labilities (4130) \$1,846.279.00 Comer Det and Funded Debt (4200) \$6,406.540.00 Other Labilities and Deferred Credits (4200) \$2,832.640.00 Other Labilities and Deferred Credits (4300) \$2,832.640.00 Unamotized Deparating Investment Tax Credits - Net (4320) \$2,832.640.00 Unamotized Deparating Investment Tax Credits - Net (4320) \$2,832.640.00 Net Noncurrent Deferred Operating Income Taxes (4340) \$2,832.640.00 Net Noncurrent Deferred Nonoperating Income Taxes (4350) \$2,832.640.00 Net Noncurrent Deferred Nonoperating Income Taxes (4350) \$2,832.640.00 Other Labilities and Deferred Credits - Net (4370) \$2,832.640.00 Other Labilities And Deferred Credits - Net (4370) \$2,832.640.00 Other Labilities And Deferred Credits - Net (4370) \$2,832.640.00 Other Labilities and Deferred Credits - Net (4370) \$2,632.640.00 Cap	Customer`s Deposits (4040)	\$77,120.00
Net Current Deferred Operating Income Taxes (4100) Net Current Liabilities (4130) \$1,545,279,00 Total Current Liabilities (4130) \$1,545,279,00 Total Current Liabilities (4130) \$1,545,279,00 Cong Tam Debt and Funded Debt (4200) \$6,406,546,00 Cher Liabilities and Deferred Credits Other Long Tam Liabilities and Deferred Credits (4300) Unamorized Operating Investment Tax Credits Net (4320) Unamorized Operating Investment Tax Credits - Net (4330) Net Noncurrent Deferred Operating Investment Tax Credits - Net (4330) Net Noncurrent Deferred Operating Investment Tax Credits - Net (4330) Net Noncurrent Deferred Nonoperating Investment Tax Credits - Net (4330) Net Noncurrent Deferred Nonoperating Investment Tax Credits - Net (4330) Net Noncurrent Deferred Nonoperating Investment Tax Credits - Net (4330) Net Noncurrent Deferred Nonoperating Investment Tax Credits - Net (4330) Net Noncurrent Deferred Nonoperating Investment Tax Credits - Net (4330) Net Noncurrent Deferred Nonoperating Investment Tax Credits - Net (4370) Total Other Liabilities Deferred Credits - Net (4370) Total Other Liabilities Deferred Credits - Net (4370) Total Other Liabilities and Deferred Credits - Net (4370) Cher Jurisdictional Liabilities Notered Credits - Net (4370) Cher Liabilities and Deferred Credits - Net (4370) Total Other Liabilities and Deferred Credits - Net (4370) Cher Liabilities Notered Credits - Net (4370) Cher Liabilities Notered Credits - Net (4370) Cher Liabilities and Deferred Credits - Net (4370) Cher Capital (4520) Total Other Liabilities Notered Credits - Net (4370) Cher Capital (4520) Cher Capital (4520) C	Income Taxes - Accured (4070)	\$780,000.00
Net Current Deferred Nonoperating Income Taxes (4100) \$1,545,279.00 Other Current Liabilities (4130) \$1,545,279.00 Total Current Liabilities (4130) \$2,739,231.00 Long Term Debt and Funded Debt (4200) \$6,406,546.00 Other Liabilities and Deferred Credits \$2,632,604.00 Unamorized Operating Investment Tax Credits - Net (4320) \$2,632,604.00 Unamorized Nonoperating Investment Tax Credits - Net (4330) \$2,632,604.00 Net Noncurrent Deferred Operating Income Taxes (4340) \$2,632,604.00 Net Noncurrent Deferred Operating Income Taxes (4340) \$2,632,604.00 Net Noncurrent Deferred Operating Income Taxes (4340) \$2,632,604.00 Net Noncurrent Deferred Nonoperating Income Taxes (4350) \$2,632,604.00 Other Jubility Adjustments (4311) \$2,632,604.00 Net Noncurrent Deferred Credits - Net (4370) \$2,632,604.00 Other Jubilities and Deferred Credits - Net (4370) \$2,632,604.00 Capital Stock (4510) \$2,632,604.00 Capital Stock (4510) \$2,632,604.00 Capital Stock (4510) \$2,632,604.00 Additional Paid-In Capital (4520) \$2,632,604.00 Treasury Stock (4530) \$2,632,604.00	Other Taxes - Accrued (4080)	\$122,867.00
Oher Current Liabilities (4130) \$1,545,279.00 Total Current Liabilities \$2,739,231.00 Long Tern Debt and Funded Debt (4200) \$6,406,546.00 Other Liabilities and Deferred Credits \$2,632,604.00 Uhamortized Operating Investment Tax Credits - Net (4330) \$2,632,604.00 Unamortized Operating Investment Tax Credits - Net (4330) \$2,632,604.00 Unamortized Nonoperating Investment Tax Credits - Net (4330) \$2,632,604.00 Net Noncurrent Deferred Operating Income Taxes (4340) \$2,632,604.00 Net Noncurrent Deferred Operating Income Taxes (4340) \$2,632,604.00 Net Noncurrent Deferred Nonoperating Income Taxes (4340) \$2,632,604.00 Other Jurisdictional Liability Adjustments (4341) \$2,632,604.00 Net Noncurrent Deferred Nonoperating Income Taxes (4350) \$2,632,604.00 Deferred Tax Regulatory Liability (4361) \$2,632,604.00 Other Jurisdictional Liabilities/Deferred Credits - Net (4370) \$2,632,604.00 Capital Stock (4510) \$2,632,604.00 Capital Stock (4530) \$2,632,604.00 Capital Stock (4530) \$4,976,400.00 Treasury Stock (4530) \$4,976,400.00 Retined Earnings (4550) \$65	Net Current Deferred Operating Income Taxes (4100)	
Tala Current Liabilities \$2,739,231.00 Long Term Debt and Funded Debt (4200) \$6,406,546.00 Other Liabilities and Deferred Credits \$2,632,604.00 Uhanortized Operating Investment Tax Credits - Net (4320) \$2,632,604.00 Unamortized Operating Investment Tax Credits - Net (4320) \$2,632,604.00 Unamortized Operating Investment Tax Credits - Net (4320) \$2,632,604.00 Net Noncurrent Deferred Operating Income Taxes (4340) \$2,632,604.00 Net Deferred Tax Liability Adjustments (4341) \$2,632,604.00 Net Noncurrent Deferred Nonoperating Income Taxes (4350) \$2,632,604.00 Other Jurisdictional Liabilities/Deferred Credits - Net (4370) \$2,632,604.00 Other Jurisdictional Liabilities/Deferred Credits - Net (4370) \$2,632,604.00 Other Liabilities and Deferred Credits - Net (4370) \$2,632,604.00 Capital Stock (4510) \$2,632,604.00 Capital Stock (4510) \$2,632,604.00 Capital Stock (4510) \$2,632,604.00 Capital Stock (4510) \$2,632,604.00 Capital Stock (4530) \$2,632,604.00 Treasury Stock (4530) \$4,076,000.00 Other Capital (4540) \$4,976,400.00	Net Current Deferred Nonoperating Income Taxes (4110)	
Long Term Debt and Funded Debt (4200) \$6,406,54.00 Other Liabilities and Deferred Credits \$2,632,604.00 Unamortized Operating Investment Tax Credits - Net (4320) \$2,632,604.00 Unamortized Nonoperating Investment Tax Credits - Net (4330) \$ Net Noncurrent Deferred Operating Income Taxes (4340) \$ Net Noncurrent Deferred Operating Income Taxes (4340) \$ Net Noncurrent Deferred Nonoperating Income Taxes (4350) \$ Deferred Tax Liability Adjustments (4341) \$ Net Noncurrent Deferred Nonoperating Income Taxes (4350) \$ Deferred Tax Regulatory Liability (4361) \$ Other Luisdities and Deferred Credits - Net (4370) \$ Total Other Liabilities and Deferred Credits - Net (4370) \$ Capital Stock (4510) \$ \$ Additional Liabilities and Deferred Credits - Net (4370) \$ \$ Treasury Stock (4530) \$ \$ \$ Other Capital (4520) \$	Other Current Liabilities (4130)	\$1,545,279.00
Oher Labilities and Deferred Credits \$2,632,604.00 Oher Labilities and Deferred Credits (4300) \$2,632,604.00 Unamortized Operating Investment Tax Credits - Net (4320) Inamortized Nonoperating Investment Tax Credits - Net (4330) Net Noncurrent Deferred Operating Income Taxes (4340) Inamortized Nonoperating Income Taxes (4340) Net Noncurrent Deferred Operating Income Taxes (4340) Inamortized Nonoperating Income Taxes (4340) Net Deferred Tax Liability Adjustments (4341) Inamortized Nonoperating Income Taxes (4350) Deferred Tax Regulatory Liability (4361) Inamortized Nonoperating Income Taxes (4350) Other Labilities and Deferred Credits - Net (4370) \$2,632,604.00 Capital Stock (4510) \$2,632,604.00 Capital Stock (4510) \$140,056.00 Additional Paid-In Capital (4520) \$140,056.00 Treasury Stock (4530) \$6,790,567.00 Oher Capital (4540) \$6,790,567.00 Retiand Earnings (4550) \$60,954,223.00	Total Current Liabilities	\$2,739,231.00
Other Long Term Liabilities and Deferred Credits (4300)\$2,632,604.00Unamortized Operating Investment Tax Credits - Net (4320)Unamortized Nonoperating Investment Tax Credits - Net (4330)Net Noncurrent Deferred Operating Income Taxes (4340)Net Deferred Tax Liability Adjustments (4341)Net Noncurrent Deferred Nonoperating Income Taxes (4350)Deferred Tax Regulatory Liability (4361)Other Jurisdictional Liabilities/Deferred Credits - Net (4370)\$2,632,604.00Capital Stock (4510)\$2,632,604.00Additional Paid-In Capital (4520)\$140,056.00Treasury Stock (4530)\$4,976,400.00)Retained Earnings (4550)\$65,790,567.00Total Other Lapital (4520)\$65,790,567.00Teasing (4550)\$65,790,567.00Stockholders' Equity\$60,954,223.00	Long Term Debt and Funded Debt (4200)	\$6,406,546.00
Unamortized Operating Investment Tax Credits - Net (4320) Unamortized Nonoperating Investment Tax Credits - Net (4330) Net Noncurrent Deferred Operating Income Taxes (4340) Net Deferred Tax Liability Adjustments (4341) Net Noncurrent Deferred Nonoperating Income Taxes (4350) Deferred Tax Regulatory Liability (4361) Other Jurisdictional Liabilities/Deferred Credits - Net (4370) Total Other Liabilities/Deferred Credits - Net (4370) Total Other Liabilities/Deferred Credits - Net (4370) Capital Stock (4510) Additional Paid-In Capital (4520) Treasury Stock (4530) Other Capital (4540) Retained Earnings (4550) Total Stockholders' Equity Stockholders' Equity	Other Liabilities and Deferred Credits	
Unamortized Nonoperating Investment Tax Credits - Net (4330) Net Noncurrent Deferred Operating Income Taxes (4340) Net Deferred Tax Liability Adjustments (4341) Net Noncurrent Deferred Nonoperating Income Taxes (4350) Deferred Tax Regulatory Liability (4361) Other Jurisdictional Liabilities/Deferred Credits - Net (4370) Total Other Liabilities and Deferred Credits - Net (4370) Total Other Liabilities and Deferred Credits - Net (4370) Capital Stock (4510) Additional Paid-In Capital (4520) Treasury Stock (4530) Other Capital (4540) Retained Earnings (4550) Total Stockholders' Equity Stockholders' Equity	Other Long Term Liabilities and Deferred Credits (4300)	\$2,632,604.00
Net Noncurrent Deferred Tax Liability Adjustments (4340) Net Deferred Tax Liability Adjustments (4341) Net Noncurrent Deferred Nonoperating Income Taxes (4350) Deferred Tax Regulatory Liability (4361) Other Jurisdictional Liabilities/Deferred Credits - Net (4370) Total Other Liabilities and Deferred Credits - Net (4370) Total Other Liabilities and Deferred Credits - Net (4370) Capital Stock (4510) Additional Paid-In Capital (4520) Treasury Stock (4530) Other Capital (4540) Retained Earnings (4550) Total Stockholders' Equity	Unamortized Operating Investment Tax Credits - Net (4320)	
Net Deferred Tax Liability Adjustments (4341) Net Noncurrent Deferred Nonoperating Income Taxes (4350) Deferred Tax Regulatory Liability (4361) Other Jurisdictional Liabilities/Deferred Credits - Net (4370) Total Other Liabilities and Deferred Credits - Net (4370) Total Stock (4510) \$2,632,604.00 (2apital Stock (4510) \$140,056.00 Additional Paid-In Capital (4520) Treasury Stock (4530) Other Capital (4540) (\$4,976,400.00) Retained Earnings (4550) Total Stockholders` Equity \$60,954,223.00	Unamortized Nonoperating Investment Tax Credits - Net (4330)	
Net Noncurrent Deferred Nonoperating Income Taxes (4350) Deferred Tax Regulatory Liability (4361) Other Jurisdictional Liabilities/Deferred Credits - Net (4370) Total Other Liabilities and Deferred Credits Capital Stock (4510) Additional Paid-In Capital (4520) Treasury Stock (4530) Other Capital (4540) Retained Earnings (4550) Total Stockholders` Equity	Net Noncurrent Deferred Operating Income Taxes (4340)	
Deferred Tax Regulatory Liability (4361)Other Jurisdictional Liabilities/Deferred Credits - Net (4370)Total Other Liabilities and Deferred CreditsTotal Other Liabilities and Deferred CreditsCapital Stock (4510)Additional Paid-In Capital (4520)Treasury Stock (4530)Other Capital (4540)Retained Earnings (4550)Total Stockholders' EquityStockholders' Equity	Net Deferred Tax Liability Adjustments (4341)	
Other Jurisdictional Liabilities/Deferred Credits - Net (4370)Total Other Liabilities and Deferred Credits\$2,632,604.00Capital Stock (4510)\$140,056.00Additional Paid-In Capital (4520)\$140,056.00Treasury Stock (4530)\$140,056.00Other Capital (4540)\$4,976,400.00)Retained Earnings (4550)\$65,790,567.00Total Stockholders` Equity\$60,954,223.00	Net Noncurrent Deferred Nonoperating Income Taxes (4350)	
Total Other Liabilities and Deferred Credits\$2,632,604.00Capital Stock (4510)\$140,056.00Additional Paid-In Capital (4520)\$140,056.00Treasury Stock (4530)\$140,050.00Other Capital (4540)\$(\$4,976,400.00)Retained Earnings (4550)\$65,790,567.00Total Stockholders' Equity\$60,954,223.00	Deferred Tax Regulatory Liability (4361)	
Capital Stock (4510) \$140,056.00 Additional Paid-In Capital (4520) Treasury Stock (4530) Other Capital (4540) (\$4,976,400.00) Retained Earnings (4550) \$65,790,567.00 Total Stockholders` Equity \$60,954,223.00	Other Jurisdictional Liabilities/Deferred Credits - Net (4370)	
Additional Paid-In Capital (4520) Treasury Stock (4530) Other Capital (4540) Retained Earnings (4550) Total Stockholders` Equity	Total Other Liabilities and Deferred Credits	\$2,632,604.00
Treasury Stock (4530) Other Capital (4540) Retained Earnings (4550) Total Stockholders` Equity	Capital Stock (4510)	\$140,056.00
Other Capital (4540) (\$4,976,400.00) Retained Earnings (4550) \$65,790,567.00 Total Stockholders` Equity \$60,954,223.00	Additional Paid-In Capital (4520)	
Retained Earnings (4550) \$65,790,567.00 Total Stockholders` Equity \$60,954,223.00	Treasury Stock (4530)	
Total Stockholders` Equity \$60,954,223.00	Other Capital (4540)	(\$4,976,400.00)
	Retained Earnings (4550)	\$65,790,567.00
Total Liabilities and Stockholder's Equity \$72,732,604.00	Total Stockholders` Equity	\$60,954,223.00
	Total Liabilities and Stockholder`s Equity	\$72,732,604.00

Balance Sheet Accts - Retained Earnings Sched III pg 5 (Ref Page: 6)

	Amount
Retained Earnings (Beg of Yr)	\$60,699,769.00
Net Income	\$6,555,934.00
Dividends Declared	
Capital Credit Rotations	(\$1,465,136.00)
Miscellaneous Debits*	
Miscellaneous Credits*	
Retained Earnings (End of Year)	\$65,790,567.00
* Explain any individual item over \$10,000	

Income Statement Accounts - Sched VI pg 1 (Ref Page: 1)

	Amount (c)
Local Network Servcie	
Basic Area Revenue (5001)	\$3,329,961.00
Private Line Revenue (5040)	\$16,708.00
Other Basic Area Revenue (5060)	\$544,832.00
Total Local Network Service Revenues	\$3,891,501.00
Network Access Service Revenues	
End User Revenue (5081)	\$1,255,777.00
Switched Access Revenue (5182)	\$7,782,839.00
Special Access Revenue (5083)	\$1,860,302.00
Total Network Access Revenue	\$10,898,918.00
Long Distance Message Revenue (5100)	
Miscellaneous Revenue (5200)	\$445,969.00
Directory Revenue (5230)	\$134,284.00
Non-Regulated Operating Revenue (5280)	
Uncollectible Revenue (5300)	\$194.00
TOTAL OPERATING REVENUE	\$15,370,478.00

Income Statement - Operating Exp - Plant Specfic - Sched VI pg 2 (Ref Page: 2)

	Total (c)
Plant Specific Operation Expense	
Motor Vehicle Expense (6112)	\$10,355.00
Aircraft Expense (6113)	
Tools and Other Work Equipment Expense (6114)	\$33,629.00
Total Network Support Expenses	\$43,984.00
Land and Building Expense (6121)	\$427,289.00
Furniture and Artworks Expense (6122)	\$1,474.00
Office Equipment Expense (6123)	\$23,263.00
General Purpose Computers Expense (6124)	\$183,555.00
Total Support Expense	\$635,581.00
Non-Digital Switching Expense (6211)	
Digital Electronic Expense (6212)	\$800,532.00
Total Central Off. Switch. Exp	\$800,532.00
Operator System Expense (6220)	
Radio System Expense (6231)	
Circuit Equipment Expense (6232)	\$44,267.00
Total Central Off. Trans. Exp.	\$44,267.00
Station Apparatus Expense (6311)	
Large PBX Expense (6341)	
Public Tele. Terminal Equipment (6351)	
Other Terminal Equipment Expense (6362)	\$2,064.00
Total Info. Org. Term. Equip	\$2,064.00
Poles Expense (6411)	\$176,012.00
Aerial Cable Expense (6421)	\$710,703.00
Underground Cable Expense (6422)	
Buried Cable Expense (6423)	\$634,934.00
Submarine and Deep Sea Cable (6424)	

Income Statement - Operating Exp - Plant Specfic - Sched VI pg 2 (Ref Page: 2)

	Total (c)
Intrabuilding Network Cable Expense (6426)	
Aerial Wire Expense (6431)	\$76,159.00
Conduit Systems Expense (6441)	
Total Cable and Wire Expense	\$1,597,808.00
Total Plant Spc. Expense	\$3,124,236.00

Income Statement - Operating Exp - Plant NonSpecfic - Sched VI pg 3 (Ref Page: 3)

	Total (c)
Plant NonSpecific Operating Expense	
Plant held for future Telephone use (6511)	
Provisioning Expense (6512)	
Total other PPE Expense	
Power Expense (6531)	\$264,492.00
Network Administration Expense (6532)	
Testing Expense (6533)	\$21,575.00
Plant Operations Administration Expense (6534)	\$365,708.00
Engineering Expense (6535)	\$33,495.00
Total Network Ops Expense	\$685,270.00
Access Expense (6540)	\$222,337.00
Depreciation Expense - Telecomm Plant in Service (6561)	\$4,834,883.00
Depreciation Expense - Property Held for Future Telecom Use (6562)	
Amortization - Tangible (6563)	
Amortization - Intangible (6564)	
Amortization - Other	
Total Depreciation and Amortization Epx	\$4,834,883.00
Total Plant NonSpecific Expense	\$5,742,490.00
Customer Operations Expense	
Product Management and Sales (6611)	\$124,986.00
Product Advertising (6613)	\$114,323.00
Total Marketing Expense	\$239,309.00
Call Completion Services (6621)	
Number Services (6622)	\$25,447.00
Customer Services (6623)	\$1,269,137.00
Total Services Expense	\$1,294,584.00
General and Administrative (6720)	\$1,554,087.00

Income Statement - Operating Exp - Plant NonSpecfic - Sched VI pg 3 (Ref Page: 3)

	Total (c)	
Provision for Uncollectible Notes Receivable (6790)		
Total Corp. Oper. Expense	:	\$1,554,087.00
Net Operating Revenue	:	\$3,415,772.00

Income Statement - Operating Exp - Sched VI pg 4 (Ref Page: 7)

	Amount
Other Operating Income and Expense (7100)	
Operating Taxes	
Operating Investment Tax Credits Net (7210)	
Operating Federal Income Taxes (7220)	
Operating State and Local Income Taxes (7230)	
Operating Other Taxes (7240)	\$478,252.00
Provision for Deferred Operating Income Tax - Net (7250)	
Total Operating Taxes	\$478,252.00
Nonoperating Income and Expense (7300)	\$2,124,824.00
Nonoperating Taxes (7400)	
Interest and Related Items (7500)	\$364,742.00
Extraordinary Items (7600)	
Jurisdictional Differences and NonRegulated Income	
Income Effect of Jurisdictional Differences - Net (7910)	
Nonregulated Net Income (7990)	\$1,858,332.00
Net Income	\$6,555,934.00

	Amount (c)
Current Assets	
Cash and Equivalents (1120)	\$19,769,722.00
Receivables (1170)	\$1,118,806.00
Allowance for Doubtful Accounts (1171)	(\$205,120.00)
Inventories (1220)	\$162,322.00
Prepayments (1280)	\$68,460.00
Other Current Assets (1350)	
Non-Regulated Investments (1406)	\$75,186.00
Other Noncurrent Assets (1410)	\$14,438,940.00
Deferred Maintenance and Retirements (1438)	
Other Jurisdictional Assets - Net (1500)	
Total Current Assets	\$35,428,316.00

	Beg Bal (c)	Additions (d)	Retirements (e)	Transfer (f)	End Bal (g)
Telephone Plant					
Telephone Plant in Service (2001)	\$72,568,553.00	\$4,845,746.00	\$1,549,139.00	\$0.00	\$75,865,160.00
Property Held for Future Telephone Use (2002)					
Tele. Plant Under Construct Short Term (2003)	\$1,608,302.00	\$360,231.00	\$0.00	\$0.00	\$1,968,533.00
Tele. Plant Under Construct Long Term (2004)					
Telephone Plant Adjustment (2005)					
Nonoperating Plant (2006)					
Goodwill (2007)					
Total Telephone Plant	\$74,176,855.00	\$5,205,977.00	\$1,549,139.00	\$0.00	\$77,833,693.00
Land and Support Assets					
Land (2111)	\$2,009,760.00	\$0.00	\$0.00	\$0.00	\$2,009,760.00
Motor Vehicles (2112)	\$1,708,475.00	\$161,320.00	\$93,811.00	\$0.00	\$1,775,984.00
Aircraft (2113)					
Tools and Other Work Equipment (2114)	\$842,666.00	\$374.00	\$0.00	\$0.00	\$843,040.00
Buildings (2121)	\$2,122,601.00	\$227,196.00	\$0.00	\$0.00	\$2,349,797.00
Furniture (2122)	\$83,742.00	\$0.00	\$0.00	\$0.00	\$83,742.00
Office Equipment (2123)	\$282,185.00	\$1,642.00	\$0.00	\$0.00	\$283,827.00
General Purpose Computers (2124)	\$869,721.00	\$17,380.00	\$0.00	\$0.00	\$887,101.00
Total Land and Support Assets	\$7,919,150.00	\$407,912.00	\$93,811.00	\$0.00	\$8,233,251.00
Central Office - Switching					
Non-Digital Switching (2211)					

			_ , U		
	Beg Bal (c)	Additions (d)	Retirements (e)	Transfer (f)	End Bal (g)
Digital Electronic Switching (2212)	\$20,629,240.00	\$3,685,456.00	\$1,084,456.00	\$0.00	\$23,230,240.00
Total Central Office - Switching	\$20,629,240.00	\$3,685,456.00	\$1,084,456.00	\$0.00	\$23,230,240.00
Total Operator Systems (2220)					
Central Office - Transmission					
Radio Systems (2231)	\$248,916.00	\$0.00	\$0.00	\$0.00	\$248,916.00
Circuit Equipment (2232)	\$1,778,320.00	\$0.00	\$0.00	\$0.00	\$1,778,320.00
Total Central Office Tranmission	\$2,027,236.00	\$0.00	\$0.00	\$0.00	\$2,027,236.00
Information Origination Termination					
Station Apparatus (2311)	\$130,402.00	\$0.00	\$0.00	\$0.00	\$130,402.00
Customer Premise Wire (2321)					
Large PBX (2341)					
Public Telephone Terminal Equipment (2351)					
Other Terminal Equipment (2362)					
Total Information Origin Termination	\$130,402.00	\$0.00	\$0.00	\$0.00	\$130,402.00
Cable and Wire Facilities Assets					
Poles (2411)	\$5,273,136.00	\$149,696.00	\$89,015.00	\$0.00	\$5,333,817.00
Aerial Cable (2421)	\$18,209,198.00	\$203,597.00	\$166,379.00	\$0.00	\$18,246,416.00
Underground Cable (2422)	\$13,201.00	\$0.00	\$0.00	\$0.00	\$13,201.00
Buried Cable (2423)	\$15,914,539.00	\$142,168.00	\$61,054.00	\$0.00	\$15,995,653.00
Submarine and Deep Sea Cable (2424)					
Intrabuilding Network Cable (2426)					

	Beg Bal (c)	Additions (d)	Retirements (e)	Transfer (f)	End Bal (g)
Aerial Wire (2431)	\$2,336,260.00	\$256,917.00	\$54,424.00	\$0.00	\$2,538,753.00
Conduit Systems (2441)	\$113,757.00	\$0.00	\$0.00	\$0.00	\$113,757.00
Total Cable and Wire Facilities Assets	\$41,860,091.00	\$752,378.00	\$370,872.00	\$0.00	\$42,241,597.00
Amortizable Assets					
Amortizable Tangible Assets (2680)					
Capital Leases (2681)					
Leasonhold Improvements (2682)					
Total Amortizable Assets					
Intangibles (2690)	\$2,434.00	\$0.00	\$0.00	\$0.00	\$2,434.00
Total Tele. Plant in Service 2001	\$72,568,553.00	\$4,845,746.00	\$1,549,139.00	\$0.00	\$75,865,160.00

	Amount
Depreciation and Amortization	
Accumulated Depreciation (3100)	\$37,194,681
Accumulated Depreciations - Held for Future Telecom. Use (3200)	
Accumulated Depreciation - Nonoperating (3300)	
Accumulated Amortization - Capitalized Leases (3410)	
Total Depreciation and Amortization	\$37,194,681
Net Telephone Plant	\$40,639,012
Total Assets	\$76,067,328

Balance Sheet Accounts - Sched III Pages 5-6 (Ref Page: 5)

	Amount
Current Liabilities	
Current Accounts and Notes Payable (4000)	\$439,240.00
Customer`s Deposits (4040)	\$81,325.00
Income Taxes - Accured (4070)	\$780,000.00
Other Taxes - Accrued (4080)	\$1,682.00
Net Current Deferred Operating Income Taxes (4100)	
Net Current Deferred Nonoperating Income Taxes (4110)	
Other Current Liabilities (4130)	\$1,609,547.00
Total Current Liabilities	\$2,911,794.00
Long Term Debt and Funded Debt (4200)	\$5,509,824.00
Other Liabilities and Deferred Credits	
Other Long Term Liabilities and Deferred Credits (4300)	
Unamortized Operating Investment Tax Credits - Net (4320)	\$2,978,282.00
Unamortized Nonoperating Investment Tax Credits - Net (4330)	
Net Noncurrent Deferred Operating Income Taxes (4340)	
Net Deferred Tax Liability Adjustments (4341)	
Net Noncurrent Deferred Nonoperating Income Taxes (4350)	
Deferred Tax Regulatory Liability (4361)	
Other Jurisdictional Liabilities/Deferred Credits - Net (4370)	
Total Other Liabilities and Deferred Credits	\$2,978,282.00
Capital Stock (4510)	\$140,621.00
Additional Paid-In Capital (4520)	
Treasury Stock (4530)	
Other Capital (4540)	(\$5,239,642.00)
Retained Earnings (4550)	\$69,766,449.00
Total Stockholders` Equity	\$64,667,428.00
Total Liabilities and Stockholder's Equity	\$76,067,328.00

Balance Sheet Accts - Retained Earnings Sched III pg 5 (Ref Page: 6)

	Amount
Retained Earnings (Beg of Yr)	\$65,790,567.00
Net Income	\$5,441,590.00
Dividends Declared	
Capital Credit Rotations	(\$1,465,708.00)
Miscellaneous Debits*	
Miscellaneous Credits*	
Retained Earnings (End of Year)	\$69,766,449.00
* Explain any individual item over \$10,000	

Income Statement Accounts - Sched VI pg 1 (Ref Page: 1)

	Amount (c)
Local Network Servcie	
Basic Area Revenue (5001)	\$3,276,379.00
Private Line Revenue (5040)	\$9,442.00
Other Basic Area Revenue (5060)	\$639,833.00
Total Local Network Service Revenues	\$3,925,654.00
Network Access Service Revenues	
End User Revenue (5081)	\$1,232,598.00
Switched Access Revenue (5182)	\$6,551,726.00
Special Access Revenue (5083)	\$1,858,036.00
Total Network Access Revenue	\$9,642,360.00
Long Distance Message Revenue (5100)	
Miscellaneous Revenue (5200)	\$469,619.00
Directory Revenue (5230)	\$128,273.00
Non-Regulated Operating Revenue (5280)	
Uncollectible Revenue (5300)	\$7,876.00
TOTAL OPERATING REVENUE	\$14,158,030.00

Income Statement - Operating Exp - Plant Specfic - Sched VI pg 2 (Ref Page: 2)

	Total (c)
Plant Specific Operation Expense	
Motor Vehicle Expense (6112)	\$378.00
Aircraft Expense (6113)	
Tools and Other Work Equipment Expense (6114)	(\$277.00)
Total Network Support Expenses	\$101.00
Land and Building Expense (6121)	\$449,573.00
Furniture and Artworks Expense (6122)	\$2,995.00
Office Equipment Expense (6123)	\$31,676.00
General Purpose Computers Expense (6124)	\$202,218.00
Total Support Expense	\$686,462.00
Non-Digital Switching Expense (6211)	
Digital Electronic Expense (6212)	\$880,570.00
Total Central Off. Switch. Exp	\$880,570.00
Operator System Expense (6220)	
Radio System Expense (6231)	\$767.00
Circuit Equipment Expense (6232)	\$33,909.00
Total Central Off. Trans. Exp.	\$34,676.00
Station Apparatus Expense (6311)	
Large PBX Expense (6341)	
Public Tele. Terminal Equipment (6351)	
Other Terminal Equipment Expense (6362)	
Total Info. Org. Term. Equip	
Poles Expense (6411)	\$258,104.00
Aerial Cable Expense (6421)	\$1,004,599.00
Underground Cable Expense (6422)	
Buried Cable Expense (6423)	\$663,199.00
Submarine and Deep Sea Cable (6424)	

Income Statement - Operating Exp - Plant Specfic - Sched VI pg 2 (Ref Page: 2)

	Total (c)
Intrabuilding Network Cable Expense (6426)	
Aerial Wire Expense (6431)	\$101,344.00
Conduit Systems Expense (6441)	\$1,941.00
Total Cable and Wire Expense	\$2,029,187.00
Total Plant Spc. Expense	\$3,630,996.00

Income Statement - Operating Exp - Plant NonSpecfic - Sched VI pg 3 (Ref Page: 3)

	Total (c)
Plant NonSpecific Operating Expense	
Plant held for future Telephone use (6511)	
Provisioning Expense (6512)	
Total other PPE Expense	
Power Expense (6531)	\$181,625.00
Network Administration Expense (6532)	
Testing Expense (6533)	\$21,231.00
Plant Operations Administration Expense (6534)	\$328,241.00
Engineering Expense (6535)	
Total Network Ops Expense	\$531,097.00
Access Expense (6540)	\$201,871.00
Depreciation Expense - Telecomm Plant in Service (6561)	\$4,682,985.00
Depreciation Expense - Property Held for Future Telecom Use (6562)	
Amortization - Tangible (6563)	
Amortization - Intangible (6564)	
Amortization - Other	
Total Depreciation and Amortization Epx	\$4,682,985.00
Total Plant NonSpecific Expense	\$5,415,953.00
Customer Operations Expense	
Product Management and Sales (6611)	\$136,993.00
Product Advertising (6613)	\$114,910.00
Total Marketing Expense	\$251,903.00
Call Completion Services (6621)	
Number Services (6622)	\$23,763.00
Customer Services (6623)	\$1,298,455.00
Total Services Expense	\$1,322,218.00
General and Administrative (6720)	\$1,583,058.00

Income Statement - Operating Exp - Plant NonSpecfic - Sched VI pg 3 (Ref Page: 3)

	Total (c)
Provision for Uncollectible Notes Receivable (6790)	
Total Corp. Oper. Expense	\$1,583,058.00
Net Operating Revenue	\$1,953,902.00

Income Statement - Operating Exp - Sched VI pg 4 (Ref Page: 7)

	Amount
Other Operating Income and Expense (7100)	
Operating Taxes	
Operating Investment Tax Credits Net (7210)	
Operating Federal Income Taxes (7220)	
Operating State and Local Income Taxes (7230)	
Operating Other Taxes (7240)	\$628,287.00
Provision for Deferred Operating Income Tax - Net (7250)	
Total Operating Taxes	\$628,287.00
Nonoperating Income and Expense (7300)	\$2,634,511.00
Nonoperating Taxes (7400)	
Interest and Related Items (7500)	\$337,011.00
Extraordinary Items (7600)	
Jurisdictional Differences and NonRegulated Income	
Income Effect of Jurisdictional Differences - Net (7910)	
Nonregulated Net Income (7990)	\$1,818,475.00
Net Income	\$5,441,590.00

Balance Sheet Accounts - Sched III Page 1 (Ref Page: 1)

	Amount (c)
Current Assets	
Cash and Equivalents (1120)	\$13,861,977.00
Receivables (1170)	\$249,786.00
Allowance for Doubtful Accounts (1171)	(\$155,364.00)
Inventories (1220)	\$202,199.00
Prepayments (1280)	\$68,755.00
Other Current Assets (1350)	
Non-Regulated Investments (1406)	\$2,311,149.00
Other Noncurrent Assets (1410)	\$17,817,631.00
Deferred Maintenance and Retirements (1438)	
Other Jurisdictional Assets - Net (1500)	
Total Current Assets	\$34,356,133.00

Balance Sheet Accounts - Sched III Page 2-4 (Ref Page: 2)

	Beg Bal (c)	Additions (d)	Retirements (e)	Transfer (f)	End Bal (g)
Telephone Plant					
Telephone Plant in Service (2001)	\$75,865,160.00	\$1,587,197.00	\$5,612,011.00	(\$286,857.00)	\$71,553,489.00
Property Held for Future Telephone Use (2002)					
Tele. Plant Under Construct Short Term (2003)	\$1,968,533.00	\$6,932,888.00	\$0.00	\$0.00	\$8,901,421.00
Tele. Plant Under Construct Long Term (2004)					
Telephone Plant Adjustment (2005)					
Nonoperating Plant (2006)					
Goodwill (2007)					
Total Telephone Plant	\$77,833,693.00	\$8,520,085.00	\$5,612,011.00	(\$286,857.00)	\$80,454,910.00
Land and Support Assets					
Land (2111)	\$2,009,760.00	\$0.00	\$0.00	(\$17,719.00)	\$1,992,041.00
Motor Vehicles (2112)	\$1,775,984.00	\$400,174.00	\$74,135.00	\$0.00	\$2,102,023.00
Aircraft (2113)					
Tools and Other Work Equipment (2114)	\$843,040.00	\$17,602.00	\$5,353.00	(\$36,364.00)	\$818,925.00
Buildings (2121)	\$2,349,797.00	\$474,239.00	\$0.00	\$456,357.00	\$3,280,393.00
Furniture (2122)	\$83,742.00	(\$34.00)	\$0.00	\$0.00	\$83,708.00
Office Equipment (2123)	\$283,827.00	\$0.00	\$20,490.00	(\$21,461.00)	\$241,876.00
General Purpose Computers (2124)	\$887,101.00	\$17,350.00	\$282,301.00	(\$97,960.00)	\$524,190.00
Total Land and Support Assets	\$8,233,251.00	\$909,331.00	\$382,279.00	\$282,853.00	\$9,043,156.00
Central Office - Switching					
Non-Digital Switching (2211)					

Balance Sheet Accounts - Sched III Page 2-4 (Ref Page: 2)

			<u> </u>	-	
	Beg Bal (c)	Additions (d)	Retirements (e)	Transfer (f)	End Bal (g)
Digital Electronic Switching (2212)	\$23,230,240.00	\$141,765.00	\$4,874,598.00	(\$6,999,002.00)	\$11,498,405.00
Total Central Office - Switching	\$23,230,240.00	\$141,765.00	\$4,874,598.00	(\$6,999,002.00)	\$11,498,405.00
Total Operator Systems (2220)					
Central Office - Transmission					
Radio Systems (2231)	\$248,916.00	\$0.00	\$154,088.00	(\$744.00)	\$94,084.00
Circuit Equipment (2232)	\$1,778,320.00	\$3,235.00	\$32,951.00	\$6,429,292.00	\$8,177,896.00
Total Central Office Tranmission	\$2,027,236.00	\$3,235.00	\$187,039.00	\$6,428,548.00	\$8,271,980.00
Information Origination Termination					
Station Apparatus (2311)	\$130,402.00	\$0.00	\$0.00	\$744.00	\$131,146.00
Customer Premise Wire (2321)					
Large PBX (2341)					
Public Telephone Terminal Equipment (2351)					
Other Terminal Equipment (2362)					
Total Information Origin Termination	\$130,402.00	\$0.00	\$0.00	\$744.00	\$131,146.00
Cable and Wire Facilities Assets					
Poles (2411)	\$5,333,817.00	\$86,331.00	\$45,812.00	\$0.00	\$5,374,336.00
Aerial Cable (2421)	\$18,246,416.00	\$136,010.00	\$25,926.00	(\$9,888.00)	\$18,346,612.00
Underground Cable (2422)	\$13,201.00	\$0.00	\$0.00	\$0.00	\$13,201.00
Buried Cable (2423)	\$15,995,653.00	\$166,518.00	\$78,366.00	\$339,958.00	\$16,423,763.00
Submarine and Deep Sea Cable (2424)					
Intrabuilding Network Cable (2426)					

Balance Sheet Accounts - Sched III Page 2-4 (Ref Page: 2)

	Beg Bal (c)	Additions (d)	Retirements (e)	Transfer (f)	End Bal (g)
Aerial Wire (2431)	\$2,538,753.00	\$144,007.00	\$17,991.00	(\$330,070.00)	\$2,334,699.00
Conduit Systems (2441)	\$113,757.00	\$0.00	\$0.00	\$0.00	\$113,757.00
Total Cable and Wire Facilities Assets	\$42,241,597.00	\$532,866.00	\$168,095.00	\$0.00	\$42,606,368.00
Amortizable Assets					
Amortizable Tangible Assets (2680)					
Capital Leases (2681)					
Leasonhold Improvements (2682)					
Total Amortizable Assets					
Intangibles (2690)	\$2,434.00	\$0.00	\$0.00	\$0.00	\$2,434.00
Total Tele. Plant in Service 2001	\$75,865,160.00	\$1,587,197.00	\$5,612,011.00	(\$286,857.00)	\$71,553,489.00

Balance Sheet Accounts - Sched III Page 5a (Ref Page: 4)

	Amount	
Depreciation and Amortization		
Accumulated Depreciation (3100)	\$36,102,	2,444.00
Accumulated Depreciations - Held for Future Telecom. Use (3200)		
Accumulated Depreciation - Nonoperating (3300)		
Accumulated Amortization - Capitalized Leases (3410)		
Total Depreciation and Amortization	\$36,102,	2,444.00
Net Telephone Plant	\$44,352,	2,466.00
Total Assets	\$78,708,	3,599.00

Balance Sheet Accounts - Sched III Pages 5-6 (Ref Page: 5)

Current Labilities \$\$51,749.00 Current Accounts and Notes Payable (4000) \$\$551,749.00 Customer Takes - Accured (4070) \$\$83,926.00 Income Takes - Accured (4070) \$\$20,071.00 Other Takes - Accured (4070) \$\$20,071.00 Net Current Lobilities (4150) \$\$20,071.00 Other Current Lobilities (4150) \$\$1,746,524.00 Cong Term Debet and Puded Debt (4200) \$\$1,746,524.00 Cong Term Labilities and Deferred Credits \$\$1,746,524.00 Cong Term Labilities and Deferred Credits (4300) \$\$1,549,827.00 Charment Deferred Nonoperating Investment Tax Credits - Net (4320) \$\$1,499,827.00 Unamortized Operating Investment Tax Credits - Net (4320) \$\$1,499,827.00 Unamortized Nonoperating Income Taxes (4450) \$\$1,499,827.00 Unamortized Nonoperating Income Taxes (4530) \$\$1,499,827.00 Vancourent Deferred Credits - Net (4320) \$\$1,499,827.00 Deferred Tax Lability Adjustmerins (141) \$\$1,499,827.00 Colle Other		Amount
Clastemer's Deposits (4040) \$88.89.60 Income Taxes - Accured (4070) \$780.000.00 Other Taxes - Accured (4080) \$20.471.00 Net Current Deferred Operating Income Taxes (4110) \$17.463.240.00 Net Current Deferred Nonoperating Income Taxes (4110) \$1.746.324.00 Other Current Labilities (4130) \$1.746.324.00 Call Current Labilities (4130) \$1.746.324.00 Call Current Labilities and Deferred Credits (4300) \$1.746.324.00 Other Labilities and Deferred Credits (4300) \$1.746.324.00 Unamotized Operating Investment Tax Credits (4300) \$1.746.324.00 Unamotized Nonoperating Investment Tax Credits (4300) \$1.746.324.00 Net Noncurrent Deferred Operating Income Taxes (4340) \$1.746.324.00 Net Noncurrent Deferred Nonoperating Income Taxes (4350) \$1.746.324.00 Net Indered Tax Regulatory Liability Adjustments (4341) \$1.746.324.00 Other Jurisdictional Labilities and Deferred Credits \$1.746.324.00 <tr< td=""><td>Current Liabilities</td><td></td></tr<>	Current Liabilities	
ncome Taxes - Accured (4070) \$780,000.00 Other Taxes - Accured (4080) \$20,471.00 Net Current Deferred Operating Income Taxes (4100) \$100 Net Current Deferred Nonoperating Income Taxes (4100) \$1,746,324.00 Other Current Labilities (4130) \$1,746,324.00 Total Current Labilities (4130) \$1,746,324.00 Other Labilities and Deferred Credits (4200) \$3,167,470.00 Uramortized Operating Investment Tax Credits - Net (4300) \$1,169,827.00 Uramortized Operating Investment Tax Credits - Net (430) \$1,169,827.00 Unamortized Nonoperating Income Taxes (340) \$1,169,827.00 Net Noncurrent Deferred Operating Income Taxes (340) \$1,169,827.00 Net Noncurrent Deferred Operating Income Taxes (3430) \$1,169,827.00 Net Noncurrent Deferred Operating Income Taxes (340) \$1,169,827.00 Net Noncurrent Deferred Operating Income Taxes (340) \$1,169,827.00 Net Noncurrent Deferred Nonoperating Income Taxes (3450) \$1,169,827.00 Deferred Tax Regulatory Liability Adustiments (341) \$1,169,827.00 Other Jurisdictional Liabilities and Deferred Credits \$1,169,827.00 Capitar Capital (520) \$1,39,376.00 Cap	Current Accounts and Notes Payable (4000)	\$551,749.00
Other Taxee - Accrued (4080)S20.471.00Net Current Deferred Operating Income Taxes (4110)Other Current Liabilities (4130)\$1,746.324.00Total Current Liabilities (4130)\$1,746.324.00Come Taxes (4100)\$3,167.470.00Long Term Debt and Funded Debt (4200)\$4,568.464.00Other Labilities and Deferred Credits (4000)\$1,169.827.00Other Labilities and Deferred Credits (4000)\$1,169.827.00Unamorized Operating Investment Tax Credits - Net (4320)\$1,169.827.00Unamorized Operating Investment Tax Credits - Net (4320)\$1,169.827.00Net Noncurrent Deferred Operating Income Taxes (4340)\$1,169.827.00Net Noncurrent Deferred Operating Income Taxes (4340)\$1,169.827.00Net Noncurrent Deferred Credits - Net (4370)\$1,169.827.00Other Liabilities and Deferred Credits - Net (4370)\$1,169.827.00Other Liabilities Deferred Credits - Net (4370)\$1,169.827.00Other Liabilities and Deferred Credits - Net (4370)\$1,169.827.00Other Liabilities and Deferred Credits - Net (4370)\$1,169.827.00Othe	Customer`s Deposits (4040)	\$88,926.00
Net Current Deferred Operating Income Taxes (4100) Net Current Labilities (4130) \$1,746,324.00 Other Current Labilities (4130) \$1,746,324.00 Total Current Labilities (4130) \$1,746,324.00 Comp Debt and Funded Debt (4200) \$4,568,464.00 Other Labilities and Deferred Credits \$1,169,827.00 Other Lang Term Liabilities and Deferred Credits (4300) \$1,169,827.00 Unamortized Operating Investment Tax Credits + Net (4330) \$1,169,827.00 Unamortized Nonoperating Investment Tax Credits + Net (4330) Net Noncurrent Deferred Nonoperating Investment Tax Scredits + Net (4330) Net Noncurrent Deferred Nonoperating Investment Tax Credits + Net (4330) Net Noncurrent Deferred Nonoperating Investment Tax Credits + Net (4330) Net Noncurrent Deferred Nonoperating Investment Tax Credits + Net (4330) Net Noncurrent Deferred Nonoperating Investment Tax Credits + Net (4330) Net Noncurrent Deferred Nonoperating Investment Tax Credits + Net (4370) Net Noncurrent Deferred Nonoperating Investment Tax Credits + Net (4370) Other Labilities and Deferred Credits - Net (4370) Net Noncurrent Deferred Nonoperating Investment Tax Credits + Net (4370) Other Labilities and Deferred Credits - Net (4370) \$1,169,827.00 Capital Stock (4510) \$1,39,376.00 Capital Stock (4510) \$1,39,376.00 <tr< td=""><td>Income Taxes - Accured (4070)</td><td>\$780,000.00</td></tr<>	Income Taxes - Accured (4070)	\$780,000.00
Net Current Deferred Nonoperating Income Taxes (410) \$1,746,324.00 Other Current Liabilities (4130) \$3,187,470.00 Long Term Debt and Funded Debt (4200) \$4,568,464.00 Other Liabilities and Deferred Credits \$1,169,827.00 Unamotized Operating Investment Tax Credits - Net (4320) \$1,169,827.00 Unamotized Nonoperating Investment Tax Credits - Net (4330) \$1,169,827.00 Net Deferred Operating Investment Tax Credits - Net (4330) \$1,169,827.00 Net Deferred Operating Income Taxes (4340) \$1,169,827.00 Net Noncurrent Deferred Operating Income Taxes (4350) \$1,169,827.00 Other Jurisdictional Liabilities/Deferred Credits - Net (4370) \$1,169,827.00 Other Jurisdictional Liabilities/Deferred Credits - Net (4370) \$1,169,827.00 Capital Stock (4510) \$1,169,827.00 Capital Stock (4510) \$1,169,827.00 Capital Stock (4510) \$1,169,827.00 Capital Stock (4510) \$1,309,801.00	Other Taxes - Accrued (4080)	\$20,471.00
Oher Current Liabilities (4130)\$1,746,324.0Total Current Liabilities\$3,197,470.00Long Term Debt and Funded Debt (4200)\$4,568,464.00Other Liabilities and Deferred Credits\$1,169,827.00Other Long Term Liabilities and Deferred Credits (4300)\$1,169,827.00Unamotrized Operating Investment Tax Credits - Net (4320)\$1,169,827.00Unamotrized Nonoperating Investment Tax Credits - Net (4320)\$1,169,827.00Unamotrized Nonoperating Investment Tax Credits - Net (4320)\$1,169,827.00Net Noncurrent Deferred Operating Income Taxes (4340)\$1,169,827.00Net Noncurrent Deferred Nonoperating Income Taxes (4340)\$1,169,827.00Net Noncurrent Deferred Nonoperating Income Taxes (4350)\$1,169,827.00Other Jurisdictional Liabilities Deferred Credits - Net (4370)\$1,169,827.00Other Jurisdictional Liabilities Deferred Credits - Net (4370)\$1,169,827.00Other Jurisdictional Liabilities Deferred Credits - Net (4370)\$1,169,827.00Capital Stock (4510)\$1,169,827.00Capital Stock (4510)\$1,169,827.00Capital Stock (4510)\$1,169,827.00Capital Stock (4520)\$1,169,827.00Treasury Stock (4530)\$3,369,342.00Retained Earnings (4560)\$7,36,13,304.00Retained Earnings (4560)\$7,36,13,304.00Total Stockholders' Equity\$89,762,838.00	Net Current Deferred Operating Income Taxes (4100)	
Total Current Liabilities\$3,187,470,00Long Term Debt and Funded Debt (4200)\$4,568,464,00Other Liabilities and Deferred Credits\$1,169,827,00Other Long Term Liabilities and Deferred Credits (4300)\$1,169,827,00Unamortized Operating Investment Tax Credits - Net (4320)Total Current LiabilitiesUnamortized Nonoperating Investment Tax Credits - Net (4330)Total Current Deferred Operating Income Taxes (4340)Net Noncurrent Deferred Operating Income Taxes (4340)Total Current Tax Credits - Net (4330)Net Deferred Tax Liability Adjustments (4341)Total Other Liabilities and Deferred Credits - Net (4370)Other Jurisdictional Liabilities/Deferred Credits - Net (4370)\$13,93,760Other Jurisdictional Liabilities and Deferred Credits - Net (4370)\$13,93,760Capital Stock (4510)\$13,93,760Capital Stock (4510)\$13,93,760Additional Paid-In Capital (4520)\$13,93,760Treasury Stock (4530)\$13,96,842,00Other Capital (4540)\$3,96,842,80Capital (4540)\$3,96,842,80Total Current Liabilities (4560)\$73,61,30,400Total Current Liabilities Current Liabilities (4560)\$73,61,30,400Total Current Liabilities Liabilities Liabilities Liabilities Lia	Net Current Deferred Nonoperating Income Taxes (4110)	
Long Term Debt and Funded Debt (4200)\$4,568,46.40Other Liabilities and Deferred Credits\$1,169,827.00Other Long Term Liabilities and Deferred Credits (4300)\$1,169,827.00Unamortized Operating Investment Tax Credits - Net (4320)\$1Unamortized Nonoperating Investment Tax Credits - Net (4330)\$1Net Noncurrent Deferred Operating Income Taxes (4340)\$1Net Deferred Tax Liability Adjustments (4341)\$1Net Noncurrent Deferred Nonoperating Income Taxes (4350)\$1Deferred Tax Regulatory Liability (4361)\$1Other Jurisdictional Liabilities/Deferred Credits - Net (4370)\$1,169,827.00Capital Stock (4510)\$1,169,827.00Capital Stock (4510)\$1,93,976.00Additional Paid-In Capital (4520)\$1,93,976.00Treasury Stock (4530)\$3,93,98,842.00Other Capital (4540)\$3,969,842.00Retained Earnings (4550)\$7,3,13,304.00Total Stockholders' Equity\$69,762,838.00	Other Current Liabilities (4130)	\$1,746,324.00
Other Liabilities and Deferred Credits\$1,169,827.00Other Long Term Liabilities and Deferred Credits (4300)\$1,169,827.00Unamortized Operating Investment Tax Credits - Net (4320)\$1Net Nonoperating Investment Tax Credits - Net (4330)\$1Net Noncurrent Deferred Operating Income Taxes (4340)\$1Net Noncurrent Deferred Operating Income Taxes (4340)\$1Net Deferred Tax Liability Adjustments (4341)\$1Net Noncurrent Deferred Nonoperating Income Taxes (4350)\$1Deferred Tax Regulatory Liability Suffered Credits - Net (4370)\$1Other Jurisdictional Liabilities/Deferred Credits - Net (4370)\$1,69,827.00Capital Stock (4510)\$1,69,827.00Capital Stock (4530)\$13,93.76.00Cher Lapital (4520)\$13,93.76.00Treasury Stock (4530)\$3,99,842.00Other Capital (4540)\$3,99,842.00Retained Earnings (4550)\$7,3,13,34.00Total Stockholders' Equity\$69,782,83.80	Total Current Liabilities	\$3,187,470.00
Other Long Term Liabilities and Deferred Credits (4300)\$1,169,827.00Unamortized Operating Investment Tax Credits - Net (4320)Unamortized Nonoperating Investment Tax Credits - Net (4330)Net Noncurrent Deferred Operating Income Taxes (4340)Net Deferred Tax Liability Adjustments (4341)Net Noncurrent Deferred Nonoperating Income Taxes (4350)Deferred Tax Regulatory Liability (4361)Other Jurisdictional Liabilities/Deferred Credits - Net (4370)Total Other Liabilities and Deferred Credits - Net (4370)Total Other Liabilities and Deferred CreditsCapital Stock (4510)Additional Paid-In Capital (4520)Treasury Stock (4530)Other Capital (4540)Retained Earnings (4550)Total Other Seried S	Long Term Debt and Funded Debt (4200)	\$4,568,464.00
Unamorized Operating Investment Tax Credits - Net (4320) Unamorized Nonoperating Investment Tax Credits - Net (4330) Net Noncurrent Deferred Operating Income Taxes (4340) Net Deferred Tax Liability Adjustments (4341) Net Noncurrent Deferred Nonoperating Income Taxes (4350) Deferred Tax Regulatory Liability (4361) Other Jurisdictional Liabilities/Deferred Credits - Net (4370) Total Other Liabilities/Deferred Credits - Net (4370) Capital Stock (4510) Additional Paid-In Capital (4520) Treasury Stock (4530) Other Capital (4540) Retained Earnings (4550) Total Stockholders' Equity	Other Liabilities and Deferred Credits	
Unamortized Nonoperating Investment Tax Credits - Net (4330) Net Noncurrent Deferred Operating Income Taxes (4340) Net Deferred Tax Liability Adjustments (4341) Net Noncurrent Deferred Nonoperating Income Taxes (4350) Deferred Tax Regulatory Liability (4361) Other Jurisdictional Liabilities/Deferred Credits - Net (4370) Total Other Liabilities and Deferred Credits - Net (4370) Total Other Liabilities (4510) Additional Paid-In Capital (4520) Treasury Stock (4530) Other Capital (4540) Retained Earnings (4550) Total Stockholders' Equity	Other Long Term Liabilities and Deferred Credits (4300)	\$1,169,827.00
Net Noncurrent Deferred Operating Income Taxes (4340) Net Deferred Tax Liability Adjustments (4341) Net Noncurrent Deferred Nonoperating Income Taxes (4350) Deferred Tax Regulatory Liability (4361) Other Jurisdictional Liabilities/Deferred Credits - Net (4370) Total Other Liabilities and Deferred Credits - Net (4370) Capital Stock (4510) \$1,169,827.00 Additional Paid-In Capital (4520) Treasury Stock (4530) Other Capital (4540) (\$3,969,842.00) Retained Earnings (4550) \$73,613,304.00 Total Stockholders' Equity \$69,782,838.00	Unamortized Operating Investment Tax Credits - Net (4320)	
Net Deferred Tax Liability Adjustments (4341)Net Noncurrent Deferred Nonoperating Income Taxes (4350)Deferred Tax Regulatory Liability (4361)Other Jurisdictional Liabilities/Deferred Credits - Net (4370)Total Other Liabilities and Deferred Credits\$1,169,827.00Capital Stock (4510)\$139,376.00Additional Paid-In Capital (4520)Treasury Stock (4530)Other Capital (4540)\$3,969,842.00)Retained Earnings (4550)\$73,613,304.00Total Stockholders` Equity\$69,782,838.00	Unamortized Nonoperating Investment Tax Credits - Net (4330)	
Net Noncurrent Deferred Nonoperating Income Taxes (4350) Deferred Tax Regulatory Liability (4361) Other Jurisdictional Liabilities/Deferred Credits - Net (4370) Total Other Liabilities and Deferred Credits Capital Stock (4510) Additional Paid-In Capital (4520) Treasury Stock (4530) Other Capital (4540) Retained Earnings (4550) Total Stockholders` Equity	Net Noncurrent Deferred Operating Income Taxes (4340)	
Deferred Tax Regulatory Liability (4361)Other Jurisdictional Liabilities/Deferred Credits - Net (4370)Total Other Liabilities and Deferred CreditsCapital Stock (4510)Additional Paid-In Capital (4520)Treasury Stock (4530)Other Capital (4540)Retained Earnings (4550)Total Stockholders' EquityStockholders' Equity	Net Deferred Tax Liability Adjustments (4341)	
Other Jurisdictional Liabilities/Deferred Credits - Net (4370)Total Other Liabilities and Deferred Credits\$1,169,827.00Capital Stock (4510)\$139,376.00Additional Paid-In Capital (4520)\$139,376.00Treasury Stock (4530)\$139,376.00Other Capital (4540)\$3,969,842.00)Retained Earnings (4550)\$73,613,304.00Total Stockholders' Equity\$69,782,838.00	Net Noncurrent Deferred Nonoperating Income Taxes (4350)	
Total Other Liabilities and Deferred Credits\$1,169,827.00Capital Stock (4510)\$139,376.00Additional Paid-In Capital (4520)Treasury Stock (4530)Treasury Stock (4530)(\$3,969,842.00)Other Capital (4540)\$73,613,304.00Retained Earnings (4550)\$73,613,304.00Total Stockholders' Equity\$69,782,838.00	Deferred Tax Regulatory Liability (4361)	
Capital Stock (4510)\$139,376.00Additional Paid-In Capital (4520)Treasury Stock (4530)Other Capital (4540)(\$3,969,842.00)Retained Earnings (4550)\$73,613,304.00Total Stockholders` Equity\$69,782,838.00	Other Jurisdictional Liabilities/Deferred Credits - Net (4370)	
Additional Paid-In Capital (4520) Treasury Stock (4530) Other Capital (4540) Retained Earnings (4550) Total Stockholders` Equity	Total Other Liabilities and Deferred Credits	\$1,169,827.00
Treasury Stock (4530) Other Capital (4540) Retained Earnings (4550) Total Stockholders` Equity	Capital Stock (4510)	\$139,376.00
Other Capital (4540) (\$3,969,842.00) Retained Earnings (4550) \$73,613,304.00 Total Stockholders` Equity \$69,782,838.00	Additional Paid-In Capital (4520)	
Retained Earnings (4550) \$73,613,304.00 Total Stockholders` Equity \$69,782,838.00	Treasury Stock (4530)	
Total Stockholders` Equity \$69,782,838.00	Other Capital (4540)	(\$3,969,842.00)
	Retained Earnings (4550)	\$73,613,304.00
Total Liabilities and Stockholder's Equity \$78,708,599.00	Total Stockholders` Equity	\$69,782,838.00
	Total Liabilities and Stockholder's Equity	\$78,708,599.00

Balance Sheet Accts - Retained Earnings Sched III pg 5 (Ref Page: 6)

	Amount
Retained Earnings (Beg of Yr)	\$69,766,449.00
Net Income	\$5,141,627.00
Dividends Declared	
Capital Credit Rotations	(\$1,294,772.00)
Miscellaneous Debits*	
Miscellaneous Credits*	
Retained Earnings (End of Year)	\$73,613,304.00
* Explain any individual item over \$10,000	

Income Statement Accounts - Sched VI pg 1 (Ref Page: 1)

	Amount (c)
Local Network Servcie	
Basic Area Revenue (5001)	\$3,276,390.00
Private Line Revenue (5040)	\$11,793.00
Other Basic Area Revenue (5060)	\$794,547.00
Total Local Network Service Revenues	\$4,082,730.00
Network Access Service Revenues	
End User Revenue (5081)	\$1,215,850.00
Switched Access Revenue (5182)	\$6,258,509.00
Special Access Revenue (5083)	\$1,846,882.00
Total Network Access Revenue	\$9,321,241.00
Long Distance Message Revenue (5100)	
Miscellaneous Revenue (5200)	\$501,486.00
Directory Revenue (5230)	\$124,431.00
Non-Regulated Operating Revenue (5280)	
Uncollectible Revenue (5300)	\$9,144.00
TOTAL OPERATING REVENUE	\$14,020,744.00

Income Statement - Operating Exp - Plant Specfic - Sched VI pg 2 (Ref Page: 2)

	Total (c)
Plant Specific Operation Expense	
Motor Vehicle Expense (6112)	\$4,902.00
Aircraft Expense (6113)	
Tools and Other Work Equipment Expense (6114)	\$3,090.00
Total Network Support Expenses	\$7,992.00
Land and Building Expense (6121)	\$489,600.00
Furniture and Artworks Expense (6122)	\$3,368.00
Office Equipment Expense (6123)	\$53,733.00
General Purpose Computers Expense (6124)	\$327,131.00
Total Support Expense	\$873,832.00
Non-Digital Switching Expense (6211)	
Digital Electronic Expense (6212)	\$861,687.00
Total Central Off. Switch. Exp	\$861,687.00
Operator System Expense (6220)	
Radio System Expense (6231)	\$2,172.00
Circuit Equipment Expense (6232)	\$32,840.00
Total Central Off. Trans. Exp.	\$35,012.00
Station Apparatus Expense (6311)	
Large PBX Expense (6341)	
Public Tele. Terminal Equipment (6351)	
Other Terminal Equipment Expense (6362)	
Total Info. Org. Term. Equip	
Poles Expense (6411)	\$245,208.00
Aerial Cable Expense (6421)	\$861,100.00
Underground Cable Expense (6422)	
Buried Cable Expense (6423)	\$666,550.00
Submarine and Deep Sea Cable (6424)	

Income Statement - Operating Exp - Plant Specfic - Sched VI pg 2 (Ref Page: 2)

	Total (c)
Intrabuilding Network Cable Expense (6426)	
Aerial Wire Expense (6431)	\$86,935.00
Conduit Systems Expense (6441)	
Total Cable and Wire Expense	\$1,859,793.00
Total Plant Spc. Expense	\$3,638,316.00

Income Statement - Operating Exp - Plant NonSpecfic - Sched VI pg 3 (Ref Page: 3)

Plant NonSpecific Operating Expense Plant held for future Telephone use (6511) Provisioning Expense (6512) Total other PPE Expense Power Expense (6531) Network Administration Expense (6532) Testing Expense (6533) Plant Operations Administration Expense (6534) Engineering Expense (6536) Total other VPE Excense Plant Operations Administration Expense (6534) Engineering Expense (6536) Total Network Ops Expense Access Expense (6540) Depreciation Expense - Telecomm Plant in Service (6561) Depreciation Expense - Telecomm Plant in Service (6562) Amortization - Tangible (6563) Amortization - Intangible (6564) Amortization - Intangible (6564) Total Depreciation and Amortization Exp Total Plant NonSpecific Expense Total Plant NonSpecific Expense	\$237,406.00 \$24,122.00 \$351,356.00 \$20,536.00 \$633,420.00 \$266,256.00 \$4,575,688.00
Provisioning Expense (6512) Total other PPE Expense Power Expense (6531) Network Administration Expense (6532) Testing Expense (6533) Plant Operations Administration Expense (6534) Engineering Expense (6535) Total Network Ops Expense Access Expense (6540) Operaciation Expense (6561) Depreciation Expense - Property Held for Future Telecom Use (6562) Anortization - Tangible (6563) Anortization - Intangible (6564) Anortization - Other Total Depreciation and Amortization Exp Total Network Ops Expense	\$24,122.00 \$351,356.00 \$20,536.00 \$633,420.00 \$266,256.00
Total other PPE ExpensePower Expense (6531)Network Administration Expense (6532)Testing Expense (6533)Plant Operations Administration Expense (6534)Engineering Expense (6535)Total Network Ops ExpenseAccess Expense (6540)Depreciation Expense - Telecom Plant in Service (6561)Depreciation Expense - Property Held for Future Telecom Use (6562)Amortization - Tangible (6563)Amortization - Intangible (6564)Amortization - Intangible (6563)Total Network Ops ExpenseAmortization - Intangible (6564)Amortization - OtherTotal Depreciation and Amortization ExpTotal Plant NonSpecific Expense	\$24,122.00 \$351,356.00 \$20,536.00 \$633,420.00 \$266,256.00
Power Expense (6531)Network Administration Expense (6532)Testing Expense (6533)Plant Operations Administration Expense (6534)Engineering Expense (6535)Total Network Ops ExpenseAccess Expense (6540)Depreciation Expense - Telecomm Plant in Service (6561)Depreciation Expense - Property Held for Future Telecom Use (6562)Amortization - Tangible (6563)Amortization - Intangible (6564)Amortization - OtherTotal Depreciation and Amortization EpxTotal NosSpecific Expense	\$24,122.00 \$351,356.00 \$20,536.00 \$633,420.00 \$266,256.00
Network Administration Expense (6532) Testing Expense (6533) Plant Operations Administration Expense (6534) Engineering Expense (6535) Total Network Ops Expense Access Expense (6540) Depreciation Expense - Telecomm Plant in Service (6561) Depreciation Expense - Property Held for Future Telecom Use (6562) Amortization - Tangible (6563) Amortization - Intangible (6564) Amortization - Other Total Depreciation and Amortization Epx	\$24,122.00 \$351,356.00 \$20,536.00 \$633,420.00 \$266,256.00
Testing Expense (6533) Plant Operations Administration Expense (6534) Engineering Expense (6535) Total Network Ops Expense Access Expense (6540) Depreciation Expense - Telecomm Plant in Service (6561) Depreciation Expense - Property Held for Future Telecom Use (6562) Amortization - Tangible (6563) Amortization - Intangible (6564) Amortization - Other Total Depreciation and Amortization Epx	\$351,356.00 \$20,536.00 \$633,420.00 \$266,256.00
Plant Operations Administration Expense (6534) Engineering Expense (6535) Total Network Ops Expense Access Expense (6540) Depreciation Expense - Telecomm Plant in Service (6561) Depreciation Expense - Property Held for Future Telecom Use (6562) Amortization - Tangible (6563) Amortization - Intangible (6564) Amortization - Other Total Depreciation and Amortization Epx Total Plant NonSpecific Expense	\$351,356.00 \$20,536.00 \$633,420.00 \$266,256.00
Engineering Expense (6535) Total Network Ops Expense Access Expense (6540) Depreciation Expense - Telecomm Plant in Service (6561) Depreciation Expense - Property Held for Future Telecom Use (6562) Amortization - Tangible (6563) Amortization - Intangible (6564) Amortization - Other Total Depreciation and Amortization Epx Total Plant NonSpecific Expense	\$20,536.00 \$633,420.00 \$266,256.00
Total Network Ops Expense Access Expense (6540) Depreciation Expense - Telecomm Plant in Service (6561) Depreciation Expense - Property Held for Future Telecom Use (6562) Amortization - Tangible (6563) Amortization - Intangible (6564) Amortization - Other Total Depreciation and Amortization Epx Total Plant NonSpecific Expense	\$633,420.00 \$266,256.00
Access Expense (6540) Depreciation Expense - Telecomm Plant in Service (6561) Depreciation Expense - Property Held for Future Telecom Use (6562) Amortization - Tangible (6563) Amortization - Intangible (6564) Amortization - Other Total Depreciation and Amortization Epx Total Plant NonSpecific Expense	\$266,256.00
Depreciation Expense - Telecomm Plant in Service (6561) Depreciation Expense - Property Held for Future Telecom Use (6562) Amortization - Tangible (6563) Amortization - Intangible (6564) Amortization - Other Total Depreciation and Amortization Epx Total Plant NonSpecific Expense	
Depreciation Expense - Property Held for Future Telecom Use (6562) Amortization - Tangible (6563) Amortization - Intangible (6564) Amortization - Other Total Depreciation and Amortization Epx Total Plant NonSpecific Expense	\$4,575,688.00
Amortization - Tangible (6563) Amortization - Intangible (6564) Amortization - Other Total Depreciation and Amortization Epx Total Plant NonSpecific Expense	
Amortization - Intangible (6564) Amortization - Other Total Depreciation and Amortization Epx Total Plant NonSpecific Expense	
Amortization - Other Total Depreciation and Amortization Epx Total Plant NonSpecific Expense	
Total Depreciation and Amortization Epx Total Plant NonSpecific Expense	
Total Plant NonSpecific Expense	
	\$4,575,688.00
Customer Operations Expense	\$5,475,364.00
Product Management and Sales (6611)	\$127,608.00
Product Advertising (6613)	\$119,246.00
Total Marketing Expense	\$246,854.00
Call Completion Services (6621)	
Number Services (6622)	\$19,848.00
Customer Services (6623)	\$1,268,754.00
Total Services Expense	\$1,288,602.00
General and Administrative (6720)	

Income Statement - Operating Exp - Plant NonSpecfic - Sched VI pg 3 (Ref Page: 3)

	Total (c)	
Provision for Uncollectible Notes Receivable (6790)		
Total Corp. Oper. Expense		\$1,691,530.00
Net Operating Revenue		\$1,680,078.00

Income Statement - Operating Exp - Sched VI pg 4 (Ref Page: 7)

	Amount
Other Operating Income and Expense (7100)	
Operating Taxes	
Operating Investment Tax Credits Net (7210)	
Operating Federal Income Taxes (7220)	
Operating State and Local Income Taxes (7230)	
Operating Other Taxes (7240)	\$609,462.00
Provision for Deferred Operating Income Tax - Net (7250)	
Total Operating Taxes	\$609,462.00
Nonoperating Income and Expense (7300)	\$2,904,713.00
Nonoperating Taxes (7400)	
Interest and Related Items (7500)	\$291,586.00
Extraordinary Items (7600)	
Jurisdictional Differences and NonRegulated Income	
Income Effect of Jurisdictional Differences - Net (7910)	
Nonregulated Net Income (7990)	\$1,457,884.00
Net Income	\$5,141,627.00

<u>REQUESTNO.8:</u> Provide the return on equity and return on rate base – total company and Kentucky intrastateonly–foreachyear for the past five years.

OBJECTION:This request is overly broad, unduly burdensome, and is not reasonably
calculated to lead to the discovery of admissible evidence. The phrase
"return on equity and return on rate base – total company and Kentucky
intrastate only" is vague and ambiguous. This information is not kepting
the ordinary course of business, and it is not readily available
the ordinary course of business, and it is competitively sensitive and
d HIGHLY CONFIDENTIAL. Without waiving these objections, the
RLECsrespondas follows.

Respondent: Angela Pennington, Office Manager, Mountain Rural T elephone CooperativeCorporation

Response: Returnonequity-totalcompany:

2006	
2007	
2008	2
2009	1
2010	1

Returnonratebase-totalcompany:

2006	1
2007	1
2008	1
2009	1
2010	1

Returnonequity–Kentuckyintrastate:

2006	3
2007	3
2008	2
2009	1
2010	1

Returnonratebase–Kentuckyintrastate:

2006	1
2007	1
2008	1

 2009
 1

 2010
 1

<u>REQUESTNO.9:</u>	service (that is, without a	lines subscribing to stand-alone basic any additional optional features or ser foreachofthepastfiveyears.	local vices,
<u>OBJECTION:</u>	calculated to lead to the d sought is competitively	, unduly burdensome, and is not reasonab iscovery of admissible evidence. The sensitive and HIGHLY CONFIDEN actions, the RLECs respondas follows.	data
Respondent:	Angela Pennington, Off CooperativeCorporation	8	elephone
Response:	asofDecember31,2006 asofDecember31,2007 asofDecember31,2008 asofDecember31,2009 asofDecember31,2010 Current	notavailable. notavailable. notavailable. notavailable. notavailable.	

REQUESTNO.10:	Does your company or an affiliate provide DSL? If the answer is yes, provide:
	a. The number of residential and business lines that subscribe to DS L service;
	b. TheaveragemonthlypriceforDSLfor2011;and
	c. If an affiliate provides DSL, how the ILEC company is compens (including structure and level) for the use of the local loop to provide DSL.
<u>OBJECTION:</u>	Thisrequestisoverlybroadandisnotreasonablycalculatedtole adtothe discoveryofadmissibleevidence;DSLservicesarenotdirectly atissuein this proceeding. The RLECs also object to the extent that this r equest seeks information regarding any affiliates that are not a part y to this proceeding. The data sought is competitively sensitive and HIGHLY CONFIDENTIAL. Withoutwaivingtheseobjections, the RLECs respond asfollows.
Respondent:	Angela Pennington, Office Manager, Mountain Rural Te lephone CooperativeCorporation
Response:	Yes.
	a. Residential 5

- Residential5Business4
- **b.** \$
- c. NECATariffF.C.C.No.5

- **<u>REQUESTNO.11:</u>** What is the monthly recurring price (at year-end 2010) and number o f units sold (during calendar year 2010) for each bundle or package that includesbasiclocalservice?
- **<u>OBJECTION:</u>** This request is vague and ambiguous because "units" and "number of unitssold" arenotdefined. The datasought is competitively sensiti ve and HIGHLY CONFIDENTIAL. Without waiving these objections, the RLECs respondes follows.
- Respondent: Angela Pennington, Office Manager, Mountain Rural Te lephone CooperativeCorporation

Response:	\$99.95	2
-	\$134.95	9
	\$164.95	3
	\$204.95	9

- **<u>REQUESTNO.12</u>**: State the current level of basic local service and the correspondint enterstate SLC, assuming no additional features are purchased by the customer.
- **OBJECTION:** Thisrequestisoverlybroadandisnotreasonablycalculatedtole adtothe discoveryof admissible evidence. The phrase "current level of bas iclocal service" is vague and ambiguous. To the extent that this request se eks information regarding the RLECs' interstate rates, such request is irrelevant to the subject of this proceeding. This request seeks publicly availableinformationcontainedinCommissionordersortariffsfi ledwith and approved by the Commission. This request further seeks publicly available information contained in tariffs filed with and approved b ythe FCC.Withoutwaivingtheseobjections,theRLECsrespondasfollows.
- Respondent: Angela Pennington, Office Manager, Mountain Rural Te lephone CooperativeCorporation
- Response: Residentialandsingle-linebusinessSLC:\$6.50 Multi-linebusinessSLC:\$9.20

REQUESTNO.13:	Provide your average revenue per residential and switched access line for each of the past five years, including all revenues for optional ret ail services in the numerator. Identify all additional features and se rvices for which revenues we recollected in each year.
<u>OBJECTION:</u>	This request is overly broad, unduly burdensome, and not reasonably calculated to lead to the discovery of admissible evidence. This request is vague and ambiguous because the meaning of "average revenue per residential and switched access line" is unclear; this type of data is not kept by the RLEC sin the ordinary course of business and even if it were it would be HIGHLY CONFIDENTIAL. Without waiving these objections, the RLEC srespond as follows.
Respondent:	Angela Pennington, Office Manager, Mountain Rural Te lephone CooperativeCorporation
Response:	Seeobjectionaboveandseebelow.
	2LINECALLERID 3WAYCALLTRANSFER 8LINECALLERIDMODULE CALLFORWARD/BUSYRING/NOANSWER CALLERIDNAME/NUMBER CALLERIDNAME/NUMBERDELIVERY CALLERIDPLUS CALLERID/CALLWAIT/CALLERID+ CCF-CALLFORWARDING-BUSINESS CCF-CALLFORWARDING-RESIDENCE CCF-CALLWAIT&CALLFORWARD CCF-CALLWAIT&SPEEDCALL8 CCF-CALLWAIT&SPEEDCALL8 CCF-CALLWAIT,FORWARDANDSPEEDDIAL CCF-CALLWAIT,FORWARDANDSPEEDDIAL CCF-CALLWAITING-BUSINESS CCF-CALLWAITING-BUSINESS CCF-CONFERENCECALL-BUSINESS CCF-CONFERENCECALL-BUSINESS CCF-CONFERENCECALL-RESIDENCE CCF-DISTINCTIVERINGING CCF-REMOTECALLFRWD-BUS CCF-REMOTECALLFRWD-BUS CCF-SPEEDCALL8-BUSINESS CCF-SPEEDCALL8-BUSINESS CCF-SPEEDCALL8-RESIDENCE CLS-ANONYMOUSCALLREJECTION CLS-AUTOMATICCALLBACK

CLS-AUTOMATICRECALL CLS-DIST.RINGING/CALLWAITING CLS-LDB-PERCALLRESTRICTION CLS-SELECTIVECALLACCEPTANCE CLS-SELECTIVECALLFORWARDING CLS-SELECTIVECALLREJECTION CUSTOMERORIGTRACE VOICEMAIL-GOLDPLAN VOICEMAIL-SILVERPLAN

REQUESTNO.14:	With respect to the access revenue shift estimate and number s you filed with the Commission on or about April 15,2011, provide all workpapers
	for each such estimate or number, including spreadsheets, calculations , and input data.
<u>OBJECTION:</u>	This request seeks the production of documents and information that is subject to the attorney-client privilege and attorney work product doctr This request is overly broad, unduly burden some, and is not reasonably
	calculated to lead to the discovery of admissible evidence. The data sought is competitively sensitive and HIGHLY CONFIDENTIAL. Withoutwaivingtheseobjections, the RLECs respondes follows.
Respondent:	Angela Pennington, Office Manager, Mountain Rural Te lephone CooperativeCorporation
Response:	Seetheobjectionaboveandtheattacheddocumentation.

270/856 0-9999 AA AB BA BC DA DD GC GD GH GL GN HB HD IC ID II OE RC RD SA SH SM SP SQ T3 TJ TZ	FOLSOMDALE FLDLKY0100T GB	270/345 0-9999 AA AB BA BC DA DD GC GD GH GL GM GN HD IC ID II RC RD SA SM SP SQ TJ	270/623 0-9999 AA AB BA BC DA DD GC GD GH GL GN HB HD IC ID II RC RD SA SH SM SP SQ TJ	270/354 0-9999 AA AB BA BC DA DD GC GD GH GL GN HB HD IC ID II RC RD SA SH SM SP SQ TJ	270/642 0-9999 AA AB BA BC DA DD GC GD GH GL GN HB HD IC ID II RC RD SA SH SM SP SQ TJ	NPA/NXX Range Leasing Company/Locality Office Type	Page 1 of 3 Wort Wire Center Report - Effective Locality CLL Host Switch LRN WCV
						Serving Company LATA Presence	onal Exchange Carr Wire Center Report - Host Switch L
							rier Assoc - Effective LRN
07025	07025	07056	07052	86690	07039	Serving Locality/State NPA/NXX Range State Locality	e WCV
03079	03079	03034	03088	03006	03114	/State State Loca	WCH
0421	0421	0421	0421	0421	0421	ulity	ASEC R
464	464	464	464	464	464		ASEC Residing Lata
09/01/2008	09/01/2008	06/01/2005	07/01/2004	07/01/2004	07/01/2004	Tandem	03/28/2011 Effective From Thru

Page 2 of 3		National E	onal Exchange Carr Wire Center Report -	Carrier / port - Effe	National Exchange Carrier Association Wire Center Report - Effective				03/28/2011
Locality	CLLI	Host	Host Switch	LRN	WCV	WCH	ASEC R	ASEC Residing Lata	From Thru
NPA/NXX Range Leasing Company/Locality	y/Locality	Office Type	Serving LATA	Company Presence	Serving Locality/State NPA/NXX Range State Locality	y/State e State Loc	ality		Tandem
					07020	03008	0421	464	07/01/2004
270/437 0-9999		AA AB BA BC DA DD GC GD GH GL GN HB HD IC ID II RC RD SA SH SM SP SQ TJ							
					07072	02986	0421	464	07/01/2004
270/492 0-9999 731/498 0-9999		AA AB BA BC DA DD GC GD GH GL GM GN HB HD IC ID II RC RD SA SH SM SP SQ TJ							
					07040) 03017	0421	464	07/01/2004
270/489 0-9999		AA AB BA BC DA DD GC GD GH GL GN HB HD IC ID II RC RD SA SH SM SP SQ TJ							
					07034	1 03094	0421	464	07/01/2004
270/674 0-9999		AA AB BA BC DA DD GC GD GH GL GN HB HD IC ID II RC RD SA SH SM SP SQ TJ							
					07063	3 03013	0421	464	07/01/2004
270/435 0-9999		AA AB BA BC DA DD GC GD GH GL GN HB HD IC ID II RC RD SA SH SM SP SQ TJ							

Page 3 of 3	Natio V	National Exchange Carrier Association Wire Center Report - Effective	je Carrier / leport - Effe	er Association Effective				03/28/2011
Locality	CLLI	Host Switch	LRN	WCV	WCH	ASEC R	ASEC Residing Lata	From Thru
NPA/NXX Range Leasing Company/Locality	pany/Locality Office Type	pe Serving LATA	g Company Presence	Serving Locality/State NPA/NXX Range State Locality	y/State e State Loc	ality		Tandem
				07080	03030	0421	464	06/01/2005
270/382 0-9999	AA AB BA BC DA DD GC GD GH GL GM GN HD IC ID II RC RD SA SH SM SP SQ TJ	Z S S S S						
				07038	02968	0421	464	07/01/2004
270/436 0-9999	AA AB BA BC DA DD GC GD GH GL GN HB HD IC ID II RC RD SA SH SM SP SQ TJ	IN THE REPORT						
				07067	03043	0421	464	07/01/2004
270/328 0-9999	AA AB BA BC DA DD GC GD GH GL GN HB HD IC ID II RC RD SA SM SP SQ TJ	A SM B D						
				07034	4 03059	0421	464	06/01/2005
270/658 0-9999	AA AB BA BC DA DD GC GD GH GL GM GN HD IC ID II RC RD SA SH SM SP SQ TJ							
				07077	7 03065	0421	464	07/01/2004
270/376 0-9999	AA AB BA BC DA DD GC GD GH GL GN HB HD IC ID II RC RD SA SH SM SP SQ TJ							
Search Criteria: ASEC = 0421, ASEC Name =		0421						

Bob Ragsdale

From: Sent: To: Subject: Attachments:	Dave Crawford [dave@highlandtel.net] Wednesday, April 06, 2011 4:45 PM Bob Ragsdale Re: Access Template HTC KY Price Out.xls
Importance:	High
HTC input NTSR Rate the per line Lines = the per month Requirement per month Requirement annually	
	(NKYXARSØ Host Oneida TN ONEDTNXADS1 12 miles RNKYXARSØ Host Oneida TN ONEDTNXADS1 15 miles TKYXAØ2T (Windstream) Host-Tandem 41 miles @ 64%
Interstate Rate Bands LS = 1 . 0 //049 LT = 7 インデ TST = 2 000スラフ	7557 TB 001232 003117 Corrected TST TSF TS for
David Crawford Access Services Manag Highland Telephone Co 423 628-2750 x 280 <u>dave@highlandtel.net</u>	NECA NECA
To: dave@highlandtel	< <u>bragsdale@isitel.com</u> > <u>.net</u> il 6, 2011 12:58:01 PM
Dave,	

Please give me a call when you receive the attached.

Bob Ragsdale

Manager - Regulatory Affairs

ACCESS SERVICE

17. <u>Rates and Charges</u> (Cont'd)

17.6 Rate Tables

17.6.1 Transport Interconnection Charge (TIC) and Local Switching (LS) Rate Bands

Area	LS
Company Name State Number TIC	
Ballard Rural Tel. Coop. Corp., Inc. KY 260396 4	6
Brandenburg Telephone Company KY 260398 1	5
Duo County Tel. Coop., Inc. KY 260401 4	4
Foothills Rural Telephone Coop. Corp. KY 260406 3	4
Gearheart Communications Company, Inc.	_
dba Coalfields Telephone Co., Inc. KY 260408 4	7
Highland Telephone Cooperative, Inc. TN 290565 2	6
Logan Telephone Coop., Inc. KY 260413 3	6
Mountain Rural Tel. Coop. Corp., Inc. KY 260414 4	4
North Central Telephone Cooperative,	
Inc. TN 290573 1	1
Peoples Rural Telephone Cooperative	
Corp. KY 260415 4	5
South Central Rural Tel. Coop. Corp.,	
Inc. KY 260418 4	6
Thacker/Grigsby Telephone Company KY 260419 4	5
West Kentucky Rural Telephone	
Cooperative KY 260421 4	5

PUBLIC SERVICE COMMISSION OF KENTUCKY EFFECTIVE

NOV 0 1 1999

PURSUANT TO 807 KAR 5:011, SECTION 9 (1) BY: Stephan Buy

_

. .

LocalityCLL1Host SwitchLRNWCVWCVASEC Residing LataFrom ThrNPANXX Range Leasing Company/LocalityOffice TypeServingCompanyServing Locality/StateFrom ThrRUSSELL SPRINGSRSSPKYXA01TLT0669802545040146204/01/1997RUSSELL SPRINGSRSSPKYXA01TBA GB II PNE0669802545040146204/01/1997270/33 0-9999AA BA D1 DA 270/33 0-9999AA BA D1 DA GB GC GD HD 270/33 0-9999AA BA D1 DA GB GC GD HD 270/33 0-99990669802545040146202/01/2010270/33 0-9999AA BA D1 DA GB GC GD HD 270/33 0-9999MA BA D1 DA GB GC GD HD 270/33 0-999902545040146202/01/2010270/33 0-9999AA BA D1 DA CO RA RT TJTO AA	Page 1 of 1		National Wire	National Exchange Carrier Associat Wire Center Report - Effective	Vire Center Report - Effective	Association ective				US/28/2011 Effective
Inge Leasing Company/LocalityOffice TypeServing Locality/StatePRINGSRSSPKYXA01T0669802545040146204/01/1997BA GB II PNBA GB II PN0669802545040146204/01/1997ABA D1 DA BI GE PN RD TZ UM XEABA D1 DA BI GE PN RD TZ UM XE0669802545040146202/01/2010	Locality	CLLI	Ho	st Switch	LRN	WCV	WCH	ASEC	Residing Lata	From Thru
PRINGS RSSPKYXA01T 06698 02545 0401 462 BA GB II PN Image: Comparison of the comparison of	NPA/NXX Range Leasing Compa	ny/Locality	Office Type	Serving LATA		Serving Locali NPA/NXX Rang	y/State le State Lo	cality		Tandem
BA GB II PN A BA D1 DA GB GC GD HD II OE PN RP RQ SR T3 TJ TZ UM XE B GB GC GD HD II OE PN RP	RUSSELL SPRINGS	RSSPKYX	A01T			36990	02545	0401	462	04/01/1997
AA BA D1 DA GB GC GD HD II OE PN RP RQ SR T3 TJ TZ UM XE			BA GB II PN							
						36990	02545	0401	462	02/01/2010
	270/343 0-9999 270/378 0-9999		AA BA D1 DA GB GC GD HD							
	270/379 0-9999 270/430 0-9999 270/433 0-9999 270/858 0-9999		RQ SR T3 TJ TZ UM XE							

.

L

Page 1 of 2	Georgeont d/0/a	National E	onal Exchange Carr Wire Center Report -	Carrier / port - Effe	National Exchange Carrier Association Wire Center Report - Effective				03/28/2011
Locality	CLLI	Host	Host Switch	LRN	WCV	WCH	ASEC R	ASEC Residing Lata	From Thru
NPA/NXX Range	NPA/NXX Range Leasing Company/Locality	Office Type	Serving LATA	Company Presence	Serving Locality/State NPA/NXX Range State Locality	/State State Loc	ality		Tandem
BIG MUD	BGMDKYXARS0	RSO			06409	02224	0408	466	06/01/2005
		DA							
					06409	02224	0408	466	08/01/2001
606/587 0-9999		AA BA DA DD HB HD RA RC RD RF RG RH SQ T3 T9 TK							
HAROLD	HRLDKYXE1GT	GT			06393	02228	0408	466	08/01/2001
		D1 DA GB HB HD T3 T9 TK							
					06393	02228	0408	466	08/01/2001
606/478 0-9999 606/479 0-9999		AA BA DA DD HB HD RA RC RD RF RG RH SQ T3 T9 TK							
HURRICANE CREEK	REEK HURRKYXARSO	RSO			06393	02228	0408	466	06/01/2005
		DA							
IVEL	IVELKYXARSO	SO			06393	02228	0408	466	06/01/2005
		DA							
JACKS CREEK	JKCRKYXARSO	S 0			06433	02220	0408	466	03/01/2007
		DA							
LITTLE MUD	LTMDKYXARS0	0Sb			06393	02228	0408	466	06/01/2005
		DA							
MARE CREEK	MRCRKYXARS0	RSO			06393	02228	0408	466	06/01/2005
		DA							

Page 2 of 2		National I Wire	onal Exchange Carrier Assoc Wire Center Report - Effective	port - Eff	National Exchange Carrier Association Wire Center Report - Effective				03/28/2011
Locality	CLLI	Hos	Host Switch	LRN	WCV	WCH	ASEC R	ASEC Residing Lata	From Thru
NPA/NXX Range Leasing Company/Locality	any/Locality	Office Type	Serving LATA	Company Presence	Serving Locality/State NPA/NXX Range State Locality	//State State Loc	ality		Tandem
PRATER	PRATKYXARS0	ARS0			06393	02228	0408	466	06/01/2005
		DA							
STANVILLE	STVLKYXARSO	ARS0			06393	02228	0408	466	03/01/2007
		DA							
TOLER CREEK	TOCRKYXARS0	ARSO			06393	02228	0408	466	06/01/2005
		DA							
WEEKSBURY	WEKSKYXARS0	(ARSO			06433	02220	0408	466	03/01/2007
		DA							
					06433	02220	0408	466	08/01/2001
606/452 0-9999		AA BA DA DD HB HD RA RC							
Search Criteria: ASEC = 0408, ASEC Name =		SQ T3 T9 TK							

Page 1 of 1	Z	lational Exch Wire Cente	onal Exchange Carrier Assoc Wire Center Report - Effective	National Exchange Carrier Association Wire Center Report - Effective				03/28/2011
Locality	CLLI	Host Switch	tch LRN	N WCV	WCH	ASEC R	ASEC Residing Lata	From Thru
NPA/NXX Range Leasing Company/Locality		Office Type Se	Serving Company LATA Presence	Serving Locality/State NPA/NXX Range State	//State > State Locality	ality		Tandem
ADAIRVILLE	AIVLKYXEDSO			06919	02774	0413	464	11/01/2010
	DA							
AUBURN	AUBNKYXA1GT			06870	02773	0413	464	04/01/2002
	BA D T3	BA DA GB GC T3						
				06870	02773	0413	464	11/01/2010
270/539 0-9999 270/542 0-9999 270/657 0-9999 270/728 0-9999 270/725 0-9999 270/755 0-9999 270/934 0-9999	AA B HB C	AA BA DA GM HB OE TJ TZ						
DUNMOR	DNMRKYXARSO			06854	02838	0413	464	11/01/2010
	DA							
LEWISBURG	LWBGKYXLDS0			06867	02822	0413	464	11/01/2010
	DA							
LOGANSPORT	LGPTKYXARS0			06797	02821	0413	464	11/01/2010
	DA							
ROCHESTER	ROCHKYXARSO			06819	02836	0413	464	11/01/2010
	DA							
Search Criteria: ASEC = 0413, ASEC Name =		-0413						

Page T of 5 Thacken (Trigsby Locality CLLI		Vational Exchant Wire Center F Host Switch	ge Ca Report	rier Asso - Effective LRN		WCH	ASEC R	ASEC Residing 1 ata	03/28/2011 Effective
NPA/NXX Range Leasing Company/Locality		Office Type	Serving Company LATA Presence		Serving Locality/State	ocality/State Range State Locality			From Inru
AMBURGEY	AMBGKYXARS0				06481	0224R	N410	188	
	DA						-	ě	
ARNOLD FORK	ARNDKYXARSO				06440	02233	0419	466	05/01/2005
	DA								
CANEY	CANYKYXARSO				06450	02242	0419	466	05/01/2005
	DA							1	
CARRIE	CARRKYXARSO				06458	02259	0419	466	05/01/2005
	DA								
CLEAR FORK	CLFKKYXARSO				06458	02259	0419	466	05/01/2005
	DA								
CODY	CODYKYXA00T				06481	02246	0419	466	04/01/2005
	GB								
					06481	02246	0419	488	04/04/0005
606/642 0-9999	DA HC TJ	C TJ						ł	C007/1 0/40
CORDIA	CRDAKYXARSO				06458	02259	0419	466	05/01/2005
	DA							i	
CUTOFF	CTFFKYXARS0				06471	02275	0419	466	05/01/2005
	DA						1		
DECOY	DECOKYXARS0				02450	つつつたつ		2	
							0419	466	05/01/2005

Page 2 of 5		National Exchange Carrier Association	onal Exchange Carri	Carrier /	ler Association				03/28/2011
Locality	CLLI	Host Switch	witch	LRN	WCV	WCH	ASEC Re	ASEC Residing Lata	From Thru
NPA/NXX Range Leasing Company/Locality		Office Type	Serving (LATA F	Company Presence	Serving Locality/State NPA/NXX Range State Locality	State State Loca	ality		Tandem
DEMA	DEMAKYXARS0	0			06440	02233	0419	466	05/01/2005
	DA	A							
ELM ROCK	EMRKKYXARS0	0			06458	02259	0419	466	05/01/2005
	DA	Ä							
					06471	02275	0419	466	10/01/2004
606/251 0-9999		DA HC TJ							
GARNER	GRNRKYXARSO	0	-		06458	02259	0419	466	05/01/2005
	-	DA							
HANDSHOE	HDSHKYXARSO	0			06458	02259	0419	466	05/01/2005
					06458	02259	0419	466	10/01/2004
606/438 0-9999 606/785 0-9999		DA HC T3 TJ							
HINDMAN	HNMNKYXARSO	ö			06458	02259	0419	466	05/01/2005
	-	DA							
HOLLY BUSH	HLBUKYXARSO	0			06450	02242	0419	466	05/01/2005
	_	DA							
IRISHMAN	IRSHKYXARS0				06481	02246	0419	466	05/01/2005
	_	DA							
KELLY FORK	KLFKKYXARS0	0			06458	02259	0419	466	05/01/2005
	_	DA							

Page 3 of 5 Locality CLI NPA/NXX Range Leasing Company/Locality KITE KITE KIT	EKYXARS0	National Exchange Carrier Association Wire Center Report - Effective Host Switch LRN WCV Fice Type Serving Company Serving Local LATA Presence NPA/NXX Ran 0644	O ge	WCH State State Loc: 02233	ASEC Residing Lata ality 0419 466	466	ata a
LIBRARY	LIBRKYXARS0 DA		06458	02259	0419	466	
LITTLE CARR	LTCRKYXARS0 DA		06481	02246	0419	466	
MALLIE	MLLEKYXARS0 DA		06458	02259	0419	466	
MEADOW	MEDWKYXARS0 DA		06458	02259	0419	466	
MOTTS BR	MTBRKYXARS0 DA		06437	02251	0419	466	
606/946 0-9999	DA HC TJ		06437	02251	0419	466	
OMAHA	OMAHKYXARS0 DA		06458	02259	0419	466	
PINETOP	PNTPKYXARS0 DA		06458	02259	0419	466	
606/368 0-9999	DA HC TJ		06450	02242	0419	466	

Page 4 of 5	National Wire	Exchange Center Re	onal Exchange Carrier Assoc Wire Center Report - Effective	National Exchange Carrier Association Wire Center Report - Effective				03/28/2011
Locality	CLLI Ho:	Host Switch	LRN	WCV	WCH	ASEC R	ASEC Residing Lata	From Thru
NPA/NXX Range Leasing Company/Locality	cality Office Type	Serving LATA	Company Presence	Serving Locality/State NPA/NXX Range State Locality	State State Loc	ality		Tandem
RAVEN	RAVNKYXARSO			06440	02233	0419	466	05/01/2005
	DA							
RED FOX	RDFXKYXARS0			06481	02246	0419	466	05/01/2005
	DA							
REYNOLDS FORK	RYFKKYXARSO			06458	02259	0419	466	05/01/2005
	DA							
RITCHIE	RTCHKYXARS0			06471	02275	0419	466	05/01/2005
	DA							
SASSAFRAS	SASSKYXARSO			06481	02246	0419	466	05/01/2005
	DA							
SOFTSHELL	SFSHKYXARS0			06458	02259	0419	466	05/01/2005
	DA							
STARFIRE	STFRKYXARS0			06471	02275	0419	466	05/01/2005
	DA							
STEER FORK	STFKKYXARS0		-	06458	02259	0419	466	05/01/2005
	DA							
TALCUM	TALCKYXARS0			06471	02275	0419	466	05/01/2005
	DA							
				06440	02233	0419	466	10/01/2004
000/444/ 0-3333								

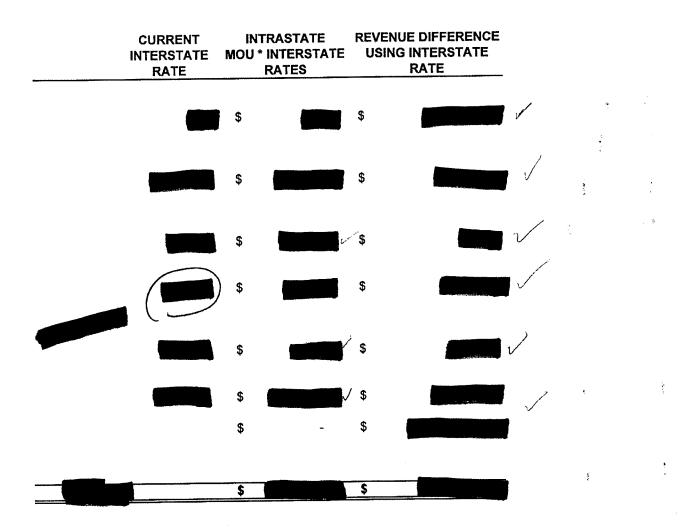
Page 5 of 5		National Ex Wire C	xchange enter Re	ional Exchange Carrier Assoc Wire Center Report - Effective	National Exchange Carrier Association Wire Center Report - Effective				03/28/2011
Locality	CLLI	Host	Host Switch	LRN	WCV	WCH	ASEC R	ASEC Residing Lata	From Thru
NPA/NXX Range Leasing Company/Locality	ocality	Office Type	Serving Company LATA Presence		Serving Locality/State NPA/NXX Range State Locality	/State State Loc	ality		Tandem
VEST	VESTKYXARS0	S			06458	02259 0419	0419	466	05/01/2005
		DA							
WHITE OAK	WHOKKYXARS0	ŝ			06437	02251 0419	0419	466	05/01/2005
		DA							
WOLFPEN	WFPNKYXARS0	SO			06481	02246 0419	0419	466	05/01/2005
		DA							
Search Criteria: ASEC = 0419, ASEC Name = 14464		-0419	19						

I.T.G. NTSR RATE DEVELOPMENT PER MINUTE RATE METHOD PSC KY NO. 2A ACCESS TARIFF SECTION 3.9.3(B) 2010

THE FRIENDE COMPANY	AMOUNT
COMPANY: DUO COUNTY TELEPHONE COMPANY	
NTS REVENUE REQUIREMENT:	
Line 1 NTSR RATE PER ACCESS LINE PER MONTH	
2 ACCESS LINES (AS OF 12/31/04)	
3 MONTHLY NTS REVENUE REQUIREMENT	
4 ANNUAL NTS REVENUE REQUIREMENT	
TERMINATING RATED MOU:	
5 2009 TERMINATED RATED MOU PER TRUE-UP CALCULATION	
6 GROWTH FACTOR	
7 FORECASTED 2010 TERMINATED RATED MOU	
NTSR RATE FOR CABS:	
8 2010 NTSR RATE PER TERMINATING RATED MOU	

8 2010 NTSR RATE PER TERMIN

E ACCESS CHARGES ES FOR 2010




1533, 108

.

ESTIMATED ANNUAL INTRASTATE USING INTERSTATE RATE

RESIDUAL INTERCONNECTION \$ TANDEM SWITCHING \$ 800 DATA BASE QUERY PER MESSAGE \$ DA INFO SURCHARGE \$ DATABASE QUERY ANI PER MESSAGE \$ DATABASE QUERY ANI PER MESSAGE \$ LOCAL SWITCHING \$ NTSR N/A	RATE ELEMENT	2010 INTRAS MOU	TATE	CURR INTRAS RAT	TATE	NTRASTATE
800 DATA BASE QUERY PER MESSAGE \$ DA INFO SURCHARGE \$ DATABASE QUERY ANI PER MESSAGE \$ LOCAL SWITCHING \$	RESIDUAL INTERCONNECTION					\$
PER MESSAGE \$	TANDEM SWITCHING					\$
DATABASE QUERY ANI PER MESSAGE		ų				\$
PER MEŠSAGE \$	DA INFO SURCHARGE					\$
						\$
NTSR N/A N/A \$	LOCAL SWITCHING			1.00000-000		\$
	NTSR	N/A	8. 8	N/A		\$ Refer Liberturen
	TOTAL				:	\$



900.15

a 1833,85 2603,85 5222.85

بېرىنى	,	F24 ▼ (*	er politik konstruktiva Natural I. data	SUM(F8:F23)			Salamana an
å	A	································	C	D	E	F	<u> Andrea</u>
1			n 1 1 ann thair an	I.T.G. 2010 NTS	SR TRUE-UP CALC	ULATION	
2		n en	: 		· · · · · · · · · · · · · · · · · · ·		- -
3	Con	pany Name: Duo County	Telephon				
4		······································			Minutes of Use	Total	Dina
5		Access Customer		Originating	Terminating	NTSR	Distri
6		Name	CIC	BILLED AT TERM RAT	e 👔 a se	MOU	
	Ln	(a)	(b)	(c)	(d)	(e)	(
8		BELL SOUTH	0				
9		MCI	222				
0		ATT	288				
		SPRINT	333				
23		QWEST GLOBAL	432				
3		ALLNET	6963			,	
7 5	_	ALLTEL	5253				
<u>0</u> 6		LEVEL 3	5158				
7		T MOBILE	365C				
8		BELLSOUTH MOBILITY	6214				1
9		VERIZON WIRELESS	6500				
Ō		SPRINT NEXTEL	6664				
	14						
2	15						
23	16						
4		TOTAL					
25		: 	•	÷			
		R Revenue Requirement	Calculati	on:	· · · · · · · · · · · · · · · · · · ·		/
26		ECTIVE PERIOD			All and D		1/1/09-1
		1/04 Access lines Reported		· · · · · · ·			
		R Monthly Rate per Access					
		thly NTSR Reveue Requirem	rent				
		ctive Period ctive Period NTSR Reven	·				

a ŝ	A	B C D E	F
		I.T.G. NTSR RATE DEVELOP	MENT
		PER MINUTE RATE METHOD	
		PSC KY NO. 2A ACCESS TARIFF SECTION	N 3.9.3(B)
		2010	
C	:0	MPANY: DUO COUNTY TELEPHONE COMPANY	AMOUNT
_		4	
		NTS REVENUE REQUIREMENT:	
	ine 1	NTSR RATE PER ACCESS LINE PER MONTH	
	2	ACCESS LINES (AS OF 12/31/04)	· · · · · · · · · · · · · · · · · · ·
	3	MONTHLY NTS REVENUE REQUIREMENT	
	4	ANNUAL NTS REVENUE REQUIREMENT	
		TERMINATING RATED MOU:	· · ·
	5	2009 TERMINATED RATED MOU PER TRUE-UP CALCULATI	0
	6	GROWTH FACTOR	
	7	FORECASTED 2010 TERMINATED RATED MOU	
N	ITS	R RATE FOR CABS:	
	8	2010 NTSR RATE PER TERMINATING RATED MOU	
N			

Daryl L. Hammond, Vice President/Chief Financial Officer Duo County Telephone Cooperative P O Box 80, 2150 North Main Street

TARIFF F.C.C. NO. 5 36th Revised Page 17.10.1

Cancels 35th Revised Page 17-10.1

ACCESS SERVICE

17. <u>Rates and Charges</u> (Cont'd)

17.2 Switched Access Service (Cont'd)

17.2.2 Local Transport

Premium Access

Entrance Facility, Per Termination

							Rate		Synchronous		Synchronous	3	
	Voice		Voice		High		High		Optical		Optical		
Rate	Grade		Grade		Capacity		Capacity		Channel		Channel		
Band	2-Wire		4-Wire		DS1		<u>DS3</u>		0C3		<u>0C12</u>		`
1	\$20.42	(R)	\$32.68	(R)	\$99.96	(R)	\$912.72	(R)	\$928.36	(R)	\$969.03	(R)	
2	\$22.77	Ϊ	\$36.44	Ĩ.	\$111.45		\$1,017.60		\$1,035.04		\$1,080.38		
3	\$27.39		\$43.83		\$134.07	1	\$1,224.11		\$1,245.08		\$1,299.62		÷
4	\$29.78		\$47.65	1	\$145.75		\$1,330.77		\$1,353.58		\$1,412.87		
5	\$30.49		\$48.78		\$149.21		\$1,362.33		\$1,385.68		\$1,446.38		
6	\$34.10		\$54.56		\$166.89		\$1,523.76		\$1,549.87		\$1,617.76		,
7	\$47.64		\$76.23	1	\$233.16		\$2,128.88		\$2,165.36		\$2,260.21		4
8	\$57.17	(R)	\$91.48	(R)	\$279.79	(R)	\$2,554.66	(R)	\$2,598.43	(Ŗ)	\$2,712.25	(Ŕ)	
9	\$70.03	(I)	\$112.06	(I)	\$342.75	(I)	\$3,129.45	(I)	\$3,183.08	(I)	\$3,322.51	(I)	
10	\$74.79	(1)	\$119.68	(I)	\$366.06	(I)	\$3,342.34	(I)	\$3,399.62	(I)	\$3,548.53	(I)	2

Tariff Section <u>Reference</u> 6.1.3(A)(2)

Tariff Section

 $\frac{\text{Reference}}{6.1.3(A)(1)}$

Direct Trunked Transport Direct Trunked Facility, Per Mile

					Mont	hly	Rate						
Rate <u>Band</u>	Voice Grade 2-Wire		Voice Grade <u>4-Wire</u>		High Capacity <u>DS1</u>		High Capacity <u>DS3</u>		Synchronous Optical Channel <u>OC3</u>	\$	Synchronou Optical Channel <u>OC12</u>	s	
1 2 3 4 5 6 7 8 9 10	\$1.46 \$1.63 \$1.96 \$2.13 \$2.43 \$3.40 \$4.08 \$5.00 \$5.34	(R) (R) (I) (I)	\$1.46 \$1.63 \$1.96 \$2.13 \$2.18 \$2.43 \$3.40 \$4.08 \$5.00 \$5.34	(R) (R) (I) (I)	\$6.85 \$7.63 \$9.18 \$9.98 \$10.22 \$11.43 \$15.97 \$19.16 \$23.48 \$25.07	(R) (R) (I) (I)	\$59.66 \$66.51 \$80.01 \$86.98 \$89.05 \$99.60 \$139.15 \$166.98 \$204.55 \$218.47	(R) (R) (I) (I)	\$63.70 \$71.02 \$85.43 \$92.88 \$95.08 \$106.35 \$148.58 \$178.30 \$218.41 \$233.27	(R) (R) (R) (I) (I)	\$79.95 \$89.14 \$107.23 \$116.58 \$119.34 \$133.48 \$186.49 \$223.79 \$274.14 \$292.79	(R) (R) (R) (I) (I)	a a a a a a a a a a a a a a a a a a a

Refer to the Local Transport/Special Access Rate Band Table in Section 17.5.1, following, to view company specific rate band assignments.

Transmittal No. 1278

Issued: June 16, 2010

Effective: July 1, 2010

TARIFF F.C.C. NO. 5

NATIONAL EXCHANGE CARRIER ASSOCIATION, INC.

3rd Revised Page 17-10.1.1 Cancels 2nd Revised Page 17-10.1.1

ACCESS SERVICE

17. Rates and Charges (Cont'd)

17.2 Switched Access Service (Cont'd)

17.2.2 Local Transport (Cont'd)

Premium Access (Cont'd)	Premium	Access	(Cont'd)	
-------------------------	---------	--------	----------	--

Section <u>Reference</u> 6.1.3(A)(2)

Tariff

Direct Trunked Transport (Cont'd) Direct Trunked Termination, Per Termination

					Mo	nthl	y Rate					
Rate Band	Voice Grade 2-Wire		Voice Grade 4-Wire		High Capacity <u>DS1</u>		High Capacity <u>DS3</u>		Synchronous Optical Channel <u>OC3</u>		Synchronous Optical Channel <u>OC12</u>	
1 2 3 4 5 6	\$14.62 \$16.30 \$19.61 \$21.32 \$21.82 \$24.41	(R)	\$14.62 \$16.30 \$19.61 \$21.32 \$21.82 \$24.41	(R)	\$35.53 \$39.62 \$47.66 \$51.81 \$53.04 \$59.32	(R)	\$228.18 \$254.40 \$306.02 \$332.69 \$340.58 \$380.93	(R)	\$236.98 \$264.21 \$317.83 \$345.53 \$353.72 \$395.64 \$552.75	(R)	\$515.98 \$575.27 \$692.01 \$752.31 \$770.16 \$861.42 \$1,203.50	(R)
7 8 9	\$34.10 \$40.92 \$50.13	 (R) (I)	\$34.10 \$40.92 \$50.13	(R) (I)	\$82.88 \$99.46 \$121.83 \$130 12	(R) (I) (T)	\$532.21 \$638.65 \$782.35 \$835.57	 (R) (I) (I)	\$552.75 \$663.30 \$812.54 \$867.82	 (R) (I) (I)	\$1,203.30 \$1,444.20 \$1,769.15 \$1,889.50	(R) (I) (I)
10	\$53.54	(I)	\$53.54	(I)	\$130.12	(I)	\$835.57	(T)	\$867.82	(1)	91,009.DU	(

Refer to the Local Transport/Special Access Rate Band Table in Section 17.5.1, following, to view company specific rate band assignments.

Transmittal No. 1278

Issued: June 16, 2010

Effective: July 1, 2010

ACCESS SERVICE

- 17. Rates and Charges (Cont'd)
 - 17.2 Switched Access Service (Cont'd)
 - 17.2.2 Local Transport (Cont'd)

Premium Access (Cont'd)

Multiplexing, Per Arrangement

	Monthl	y Rate	
Rate Band	DS3 to DS1	DS1 to Void	ce
1	\$207.66 (R)	\$80.17	(R)
2	\$231.52	\$89.39	
3	\$278.51	\$107.53	
4	\$302.78	\$116.89	
5	\$309.96	\$119.67	
6	\$346.68	\$133.85	
7	\$484.36	\$187.00	
8	\$581.23 (R)	\$224.40	(R)
9	\$712.01 (I)	\$274.89	(I)
10	\$760.45 (I)	\$293.59	(I)

Customer Node, Per Node

	Mont	hly Rate			
Rate	OC3	0C12	Nonrecurring Charge		
Band	155.52 Mbps	622.08 Mbps	<u>A11</u>		
1	\$215.57 (R)	\$622.76 (R)	\$640.00		
2	\$240.34	\$694.32	\$640.00		
3	\$289.11	\$835.22	\$640.00		
4	\$314.30	\$908.00	\$640.00		
5	\$321.76	\$929.53	\$640.00		
6	\$359.88	\$1,039.67	\$640.00		
7	\$502.80	\$1,452.55	\$640.00		
8	\$603.36 (R)	\$1,743.06 (R)	\$640.00		
9	\$739.12 (I)	\$2,135.25 (I)	\$640.00		
10	\$789.40 (I)	\$2,280.50 (I)	\$640.00		

Refer to the Local Transport/Special Access Rate Band Table in Section 17.5.1, following, to view company specific rate band assignments.

Transmittal No. 1278

Issued: June 16, 2010

Effective: July 1, 2010

Director - Access Tariffs 80 So. Jefferson Road, Whippany, NJ 07981 Tariff Section <u>Reference</u> 6.1.3(A)(7)

Tariff

Section <u>Reference</u> 6.1.3(A)(5)

d)

INC. TARIFF F.C.C. NO. 5 21st Revised Page 17-10.2.1 Cancels 20th Revised Page 17-10.2.1

ACCESS SERVICE

17. Rates and Charges (Cont'd)

17.2 Switched Access Service (Cont'd)

17.2.2 Local Transport (Cont'd)

Premium Access (Cont'd)

Customer Premises Port, Per Port

Tariff Section <u>Reference</u> 6.1.3(A)(7)

OC3 155.52 Mbps	Monthly Ra	te	Nonrecurring Charge
	455 02	(7)	None
Rate Band 1	\$66.03 \$73.61	(R) 1	None
Rate Band 2	\$88.55		None
Rate Band 3	\$96.27		None
Rate Band 4	\$98.55	1	None
Rate Band 5	\$110.23		None
Rate Band 6	\$154.00		None
Rate Band 7	\$184.80	(R)	None
Rate Band 8	\$226.38	(I)	None
Rate Band 9	\$241.78	(I)	None
Rate Band 10	Ş241.70	(1)	none
and 1 F1 04 Mbma			
STS-1 51.84 Mbps			
Rate Band 1	\$84.92	(R)	\$640.00
Rate Band 2	\$94.68	T	\$640.00
Rate Band 3	\$113.90	1	\$640.00
Rate Band 4	\$123.82		\$640.00
Rate Band 5	\$126.76		\$640.00
Rate Band 6	\$141.78		\$640.00
Rate Band 7	\$198.08		\$640.00
Rate Band 8	\$237.70	(R)	\$640.00
Rate Band 9	\$291.18	(I)	\$640.00
Rate Band 10	\$310.99	(I)	\$640.00
Rate Band 10	4		·
DS3 44.736 Mbps			
D33 44.750 Mapb			
Rate Band 1	\$84.92	(R)	\$640.00
Rate Band 2	\$94.68	i l'	\$640.00
Rate Band 3	\$113.90		\$640.00
Rate Band 4	\$123.82		\$640.00
Rate Band 5	\$126.76		\$640.00
Rate Band 6	\$141.78	[\$640.00
Rate Band 7	\$198.08		\$640.00
Rate Band 8	\$237.70	(R)	\$640.00
Rate Band 9	\$291.18	(I)	\$640.00
Rate Band 10	\$310.99	(I)	\$640.00
Rate Banu IV	4010.00	/	,

Refer to the Local Transport/Special Access Rate Band Table in Section 17.5.1, following, to view company specific rate band assignments.

Transmittal No. 1278

Issued: June 16, 2010

Effective: July 1, 2010

INC. TARIFF F.C.C. NO. 5 4th Revised Page 17-10.2.1.1 Cancels 3rd Revised Page 17-10.2.1.1

ACCESS SERVICE

17. Rates and Charges (Cont'd)

17.2 Switched Access Service (Cont'd)

17.2.2 Local Transport (Cont'd)

Premium Access (Cont'd)

Tariff Section <u>Reference</u> 6.1.3(A)(7)

Customer Premises Port, Per Port (Cont'd)

DS1 1.544 Mbps	Monthly Rat	<u>e</u>	Nonrecurring Charge		
Rate Band 1	\$21.77	(R)	\$640.00		
Rate Band 2	\$24.27		\$640.00		
Rate Band 3	\$29.20		\$640.00		
Rate Band 4	\$31.74		\$640.00		
Rate Band 5	\$32.50		\$640.00		
Rate Band 6	\$36.35		\$640.00		
Rate Band 7	\$50.78		\$640.00		
Rate Band 8	\$60.94	(R)	\$640.00		
Rate Band 9	\$74,65	(I)	\$640.00		
Rate Band 10	\$79.72	(I)	\$640.00		

Add/Drop Multiplexing Central Office Port, Per Port

6.1.3(A)(6)

Monthly	Rate	
DS	22	
D2	55	

Rate Band	OC3 155.52 Mbps	1	DS3 44.736 Mbps		DS1 1.544 Mbps	
1	\$66.03	(R)	\$43.55	(R)	\$17.42	(R)
2	\$73.61		\$48.55	1	\$19.42	
3	\$88.55		\$58.40	1	\$23.36	
4	\$96.27		\$63.49	1	\$25.40	1
5	\$98.55		\$65.00		\$26.00	
6	\$110.23	1	\$72.70		\$29.08	
7	\$154.00		\$101.57		\$40.63	
8	\$184.80	(R)	\$121.88	(R)	\$48.76	(R)
9	\$226.38	(I)	\$149.31	(I)	\$59.73	(I)
10	\$241.78	(I)	\$159.46	(I)	\$63.79	(I)

Refer to the Local Transport/Special Access Rate Band Table in Section 17.5.1, following, to view company specific rate band assignments.

Transmittal No. 1278

Issued: June 16, 2010

Effective: July 1, 2010

ACCESS SERVICE

17. Rates and Charges (Cont'd)

17.5 Rate Tables (Cont'd)

17.5.1	Multiline Business End User Common Line (MLB EUCL),
	Local Switching (LS), Local Transport/Special Access
	and Tandem Switched Transport (TST) Rate Bands (Cont'd)

				R	ate Band		
Company Name	State	Study Area Number	MLB EUCL	LS	Local Transport/ Special <u>Access</u>	TST	
	WV	200267	15	1	9	2	(C)
Armstrong Tel. Co.	NY	150071	15	2	ē	ī	Ĩ
Armstrong Tel. Co NY	PA	170189	15	7	ē	2	
Armstrong Tel. Co PA	WV	200256	15	2	6	ī	(ċ)
Armstrong Tel. Co. of West Virginia	PA	170195	15	8	7	2	• - •
Armstrong Telephone Company North	MD	180216	15	3	7	2	(Ç)
Armstrong Telephone Company of MD	MN	361374	15	8	5	1	<u> </u>
Arrowhead Communications Corporation	OH	300586	15	7	7	2	(ċ)
Arthur Mutual Telephone Company	MN	361350	15	í	5	ī	\ - /
Arvig Tel. Co.	WA	522404	15	ź	5	2	(C)
Asotin Telephone Company	OR	532404	15	ī	10	2	(C)
Asotin Telephone Company	IA	351101	15	8	7	2	
Atkins Telephone Company, Inc.	NC	230468	15	N/A	N/A	N/A	
Atlantic Tel. Membership Corp.		431966	15	8	9	2	(C)
Atlas Telephone Company	OK OH	300588	15	6	9	2	(Ĉ)
Ayersville Telephone Company	0H	300360	1.7	v	2	-	(-)
Ayshire Farmers Mutual Telephone	IA	351105	15	8	7	2	(C)
Company	NM	492259	15	8	9	2	• - •
Baca Valley Telephone Company	WI	330844	15	ĩ	5	1	
Badger Telecom, Inc.	WI	330044	10	*	-	-	
Baldwin Nashville Telephone Company,	IA	351107	15	8	7	2	
Inc.	MI	330846	15	ž	1	2	(C)
Baldwin Telecom, Inc.							
		510075	15	, A	Ţ	<u> </u>	
Baraga Terephone company	NC	230469	15	ĩ	4	1	(Ċ)
Barnardsville Telephone Company	IA	351108	15	8	9	2	
Barnes City Coop. Telephone Company	MI	310676	15	3	7	2	(C)
Barry County Telephone Company	OH	300589	15	8	9	2	
Bascom Mutual Telephone Company	MS	280446	15	3	9	2	
Bay Springs Telephone Company, Inc.	WI	330925	15	6	7	2	
Bayland Telephone, LLC	UT	503032	15	8	9	2	
Bear Lake Communications	OR	532359	15	7	7	2	(ċ)
Beaver Creek Coop. Tel. Co.	OR	004000	10	•			
Beaver Creek Telephone Company d/b/a Timberline Telecom	WA	520581	15	8	10	2	
a/b/a Timberiine Terecom	UT	502284	15	8	7	2	(C)
Beehive Telephone Company, Inc.	NV	552284	15	8	5	2	1
Beehive Telephone Co., Inc., Nevada	OK	431968	15	6	7	2	
Beggs Telephone Company	ND	381604	15	5	9	2	(Ċ)
BEK Communications Cooperative	WI	330847	15	8	7	2	
Belmont Telephone Co.							
Ben Lomand Rural Telephone	TN	290553	15	1	7	2	
Cooperative, Inc.	NE	372455	15	8	7	2	
Benkelman Telephone Company, Inc.	1412	5/2455	±	~			

Transmittal No. 1278

Issued: June 16, 2010

Effective: July 1, 2010

ACCESS SERVICE

17. Rates and Charges (Cont'd)

17.5 Rate Tables (Cont'd)

17.5.1	Multiline Business End User Common Line (MLB EUCL),
	Local Switching (LS), Local Transport/Special Access
	and Tandem Switched Transport (TST) Rate Bands (Cont'd)

				I	Rate Band		
Company Name	State	Study Area <u>Number</u>	MLB EUCL	LS	Local Transport/ Special <u>Access</u>	TST	
	WI	330875	15	6	7	2	(C)
Dickeyville Telephone Corp.	NE	371540	15	8	9	2	•••
Diller Telephone Co.	UT	500758	15	8	4	2	(C)
Direct Communications Cedar Valley, LLC	ID	472232	15	8	10	2	
Direct Communications Rockland, Inc.	ID	351150	15	8	9	2	
Dixon Telephone Company	NH	120042	15	8	9	2	
Dixville Telephone Company	OK	431988	15	Ğ	6	2	(C)
Dobson Tel. Co.	OR	300609	15	4	7	2	(C)
Doylestown Telephone Company	MI	310692	15	8	, 9	2	
Drenthe Telephone Company	MI WY	512291	15	8	9	2	(C)
Dubois Telephone Exchange, Inc.	CA	542313	15	8	9	2	• • •
Ducor Tel. Co.		351152	15	8	7	2	
Dumont Telephone Company	IA	120043	15	6		2	(C)
Dunbarton Telephone Company	NH		15	8	7	2	
Dunkerton Telephone Cooperative	IA	351153	15	7	8	2	(C)
Dunkirk & Fredonia Telephone Company	NY	150091	15 15	8	9	2	(•)
Dunnell Telephone Company	MIN	361381		Å	Á	Ä	(C)
						Ţ.	ĩ
L. ALCELI ICL. CO.	PILK	401722	15	3	5	2	
E.N.M.R. Tel. Cooperative, Inc.	TX	442262	11	1 3	7	2	(c)
E.N.M.R. Tel. Cooperative, Inc.	NM	492262	15		, 9	2	(0)
Eagle Telephone System, Inc.	OR	532369	15	8	5	2	(C)
Eagle Valley Telephone Company	MN	361383	15	7	5	1	1
East Buchanan Telephone Coop.	IA	351156	15	3	7	2	
East Otter Tail Telephone Company	MN	361385	15	2	7	2	
Eastcoast Telecom, Inc.	WI	330914	15	5		2	
Eastern Nebraska Tel. Co.	NE	371542	15	1	7 6	1	
Eastern Slope Rural Telephone Assn., Inc.	CO	462186	15	8		2	
Eastex Telephone Cooperative, Inc.	TX	442068	15	6	6	1	
Easton Telephone Company	MN	361384	15	8	6		(C)
Eckles Telephone Company	MN	361386	15	8	4	2	(C)
Edwards Telephone Company, Inc.	NY	150092	15	2	6	1	(0)
El Paso Telephone Company	IL	341004	15	1	3	2	(C)
Electra Telephone Company	TX	442069	15	8	7	2	
Elizabeth Telephone Company	LA	270430	15	8	9	1	
Elkhart Telephone Co., Inc.	KS	411764	15	8	9	2	
Ellensburg Telephone Company	WA	522412	15	1	1	2	()
Ellerbe Telephone Company, Inc.	NC	230478	15	6	7	2	(C)
PITCING IGNOBULAR CONTINUES CONT							

Transmittal No. 1278

Issued: June 16, 2010

Effective: July 1, 2010

ACCESS SERVICE

17. Rates and Charges (Cont'd)

17.5 <u>Rate Tables</u> (Cont'd)

17.5.1 Multiline Business End User Common Line (MLB EUCL), Local Switching (LS), Local Transport/Special Access and Tandem Switched Transport (TST) Rate Bands (Cont'd)

				Rate	Band		
	Stata	Study Area Number	MLB EUCL	LS	Local Transport/ Special Access	' TST	
Company Name	<u>State</u>	Number	EUCH	10	<u>Access</u>		
Helix Telephone Company Hemingford Cooperative Telephone	OR	532376	15	8	9	2	
Company	NE	371558	15	8	8	2	(C)
Henderson Co-Op Telephone Company	NE	371559	15	8	7	2	(C)
Henry County Telephone Company	IL	341029	15	8	7	2	
Hershey Cooperative Telephone Company	NE	371561	15	8	7	1	(C)
Hiawatha Telephone Company	MI	310713	15	2	6	1	(C)
Hickory Telephone Company	PA	170171	15	8	7	2	
Highland Telephone Company, Inc.	TN	290565	15	1	7	2	
HIII Country Telephone Co-Operative,						0	
Inc.	тx	442086	15	6	9	2	(C)
Hills Telephone Company, Inc.	IA	351405	15	7	7	2	(C)
Hills Telephone Company, Inc.	MN	361405	15	8	9	2	
Hills Telephone Company, Inc.	SD	391405	15	8	9	2	
Hillsboro Telephone Company, Inc.	WI	330892	15	7	7	2	(Ç)
Hinton Tel. Co. of Hinton OK, Inc.	OK	431995	15	4	7	2	
Hollis Telephone Company, Inc.	NH	123321	15	1	5	1	
Holway Telephone Company	MO	421929	15	8	3	2	(Ċ)
Home Tel. Co.	MN	361408	15	8	7	2	
Home Tel. Co. Inc.	SC	240527	15	N/A	N/A	N/A	
Home Tel. Co. of Pittsboro	IN	320777	15	4	7	2	(Ç)
Home Telephone Co.	IL	341032	15	8	8	2	
Home Telephone Company	OR	532377	15	3	2	2	(Ċ)
Home Telephone Company, Inc.	IN	320778	15	8	7	2	
Home Telephone Company, Inc.	KS	411782	15	8	9	2	(C)
Hood Canal Telephone Co.	WA	522419	15	8	9	2	(C)
Hooper Tel. Co.	NE	371563	15	8	7	2	
Hopi Telecommunications, Inc.	AZ	450815	15	8	9	2	(Ç)
Hopper Telecommunications Co., Inc.	AL	250300	15	8	7	1	
Hornitos Tel. Co.	CA	542322	15	5	3	1	(Ċ)
Horry Tel. Coop. Inc.	SC	240528	15	N/A	N/A	N/A	
	IA	351202	15	8	9	2	(C)
Hospers Telephone Exchange, Inc. Hot Springs Telephone Company	MT	482241	15	4	9	2	(C)
Hot Springs Telephone Company Hubbard Cooperative Telephone Association	IA	351203	15	8	7	2	
Hubbard Cooperative receptions Association	NV	553304	15	8	7	2	
Humboldt Telephone Company Humphrey's County Telephone Company	TN	290566	15	1	6	1	

Transmittal No. 1278

Issued: June 16, 2010

Effective: July 1, 2010

Rate Band

ACCESS SERVICE

Rates and Charges (Cont'd) 17.

17.5 Rate Tables (Cont'd)

17.5.1 Multiline Business End User Common Line (MLB EUCL), Local Switching (LS), Local Transport/Special Access and Tandem Switched Transport (TST) Rate Bands (Cont'd)

	Company Name	State	Study Area <u>Number</u>	MLB EUCL	LS	Local Transport/ Special <u>Access</u>	TST	
	Lennon Telephone Company	MI	310708	15	1	6	1	(C)
	Leonore Mutual Telephone Company	IL	341046	15	8	2	2	
X								
- (Lewis River Telephone Company, Inc.	WA	522427	15	I	7	I	
X							- 6	(C)
$\boldsymbol{\Lambda}$	Higonier Telephone company, Inc.	LIN	320783	15	4	9	Z	(C)
	Lincoln County Telephone System, Inc.	NV	552351	15	8	9	2	
	Lincoln Telephone Company, Inc.	MT	482244	15	8	9	2	(C)
	Lincolnville Networks, Inc.	ME	100003	15	4	7	2	
	Lipan Telephone Company	TX	442105	15	8	7	1	
	Lismore Cooperative Telephone Company	MIN	361419	15	8	10	1	
	Little Miami Communications Corp.	OH	300613	15	2	8	1	<u> </u>
	Livingston Telephone Company	TX	442107	15	N/A	N/A	N/A	(Ċ)
	Lockhart Tel. Co., Inc.	SC	240532	15	8	2	1	(0)
				- 63			9	(C)
	Lone ROCK Cooperative Telephone Company	IA	351228	12	ਡ	ষ	Z	(0)
	Lonsdale Telephone Company	MN	361422	15	5	9	1	(C)
	Loretel Systems, Inc.	MN	361443	15	3	7	2 2	(C)
	Loretto Telephone Company, Inc.	TN	290570	15	4	7	-	(0)
	Lost Nation-Elwood Telephone Company	IA	351229	15	8	7	2 2	(C)
	Luck Telephone Company	WI	330902	15	4	7		(0)
	Ludlow Telephone Company	VT	140058	15	3	3	2 2	(C)
	Lynnville Telephone Company	IA	351232	15	2	7	2	
	Mabel Cooperative Telephone Company	IA	351424	15	8	9	2 2	(C)
	Mabel Cooperative Telephone	MN	361424	15	8	8	1	(C)
	Madison County Tel. Co., Inc.	AR	401709	15	3	8	2	
	Madison Telephone Company	IL	341049	15	8	9	∠ 1	(C)
	Madison Telephone, LLC	KS	411801	15	6	9	2	
	Magazine Telephone Company	AR	401710	15	8	7	1	
	Mahanoy & Mahantango Telephone Company	PA	170183	15	1	8	T	(D)
	Manawa Tel. Co., Inc.	WI	330905	15	6	7	2	(2)

Transmittal No. 1278

Issued: June 16, 2010

Effective: July 1, 2010

ACCESS SERVICE

17. <u>Rates and Charges</u> (Cont'd)

17.5 Rate Tables (Cont'd)

17.5.1 <u>Multiline Business End User Common Line (MLB EUCL)</u>, Local Switching (LS), Local Transport/Special Access and Tandem Switched Transport (TST) Rate Bands (Cont'd)

				Ra	te Band		
		Study Area	MLB		Local Transport/ Special		
Company Name	State	Number	EUCL	\underline{LS}	Access	TST	
		102020	15	1	2	2	
New Castle Tel. Co.	VA	193029	15	Ŧ	2	~	
New Florence Telephone Company,	мо	421927	15	8	5	1	(C)
Inc. New Hope Telephone Cooperative	VA	190239	15	8	7	2	
New Hope Telephone Cooperative	AL	250308	15	6	8	1	(C)
New Knoxville Telephone Company	OH	300639	15	8	9	2	
New Lisbon Telephone Company, Inc.	IN	320796	15	8	7	2	
New London Telephone Company	MO	421928	15	1	4	2	
New Paris Telephone, Inc.	IN	320797	15	1	7	2	(C)
New Ulm Telecom, Inc.	MIN	361442	15	4	9	2	(C)
New Windsor Telephone Company	TL	341062	15	8	7	2	
Newport Telephone Company, Inc.	NY	150107	15	6	7	2	
Niagara Telephone Company	WI	330920	15	1	9	2	
Nicholville Telephone Company, Inc.	NY	150108	15	8	9	2	(C)
						_	
						1	(C)
North Country Telephone Company	AK	613026	15	8	9	I	
North Dakota Telephone Co.	ND	381447	15	4	9	2	(C)
North English Cooperative Telephone							
Company	IA	351257	15	8	7	2	
North Penn Telephone Company	PA	170192	15	3	8	2	(C)
North State Telephone Company							
d/b/a North State Communications	NC	230491	15	2	7	2	
North-State Telephone Company	OR	532388	15	8	9	2	
North Texas Telephone Company	тх	442043	15	8	7	2	
Northeast Florida Telephone							
Company, Inc.	\mathbf{FL}	210335	15	4	7	2	(C)
Northeast Iowa Telephone Company,							
Inc.	IA	351230	15	8	7	2	
Northeast Louisiana Telephone							
Company, Inc.	LA	270435	15	5	10	2	(C)
Northeast Missouri Rural Telephone							
Company	MO	421931	15	4	9	1	(C)

Transmittal No. 1278

Issued: June 16, 2010

Effective: July 1, 2010

Rate Band

ACCESS SERVICE

17. Rates and Charges (Cont'd)

17.5 Rate Tables (Cont'd)

17.5.1 <u>Multiline Business End User Common Line (MLB EUCL)</u>, Local Switching (LS), Local Transport/Special Access and Tandem Switched Transport (TST) Rate Bands (Cont'd)

				•			
Company Name	State	Study Area Number	MLB EUCL	LS	Local Transport/ Special <u>Access</u>	TST	
Peninsula Telephone Company	MI	310720	15	5	7	2	(C)
Pennsylvania Tel. Co.	PA	170197	15	8	7	2	
Peoples Mutual Telephone Company, Inc.	VA	190244	15	2	3	1	(C)
Peoples Tel. Co., Inc.	IN	290576		ļ		P	(C)
Peoples Telecommunications, LLC	KS	411814	15	8	7	1	(C)
Peoples Telephone Company	IA	351273	15	8	9	2	(
Peoples Telephone Company	MN	361453	15	3	7	1	(Ç)
Peoples Telephone Company	OR	532391	15	8	8	1	
Peoples Telephone Company, Inc.	AL	250314	15	1	5	1	
Peoples Telephone Cooperative	TX	442130	15	4	2	1	
Perkinsville Telephone Company	VT	140062	9	1	10	1	(Ċ)
Perry-Spencer Rural Telephone							(0)
Cooperative Inc. d/b/a PSC	IN	320807	15	6	8	1	(C)
Phillips County Telephone Company	CO	462197	15	6	5	1	(C)
Piedmont Rural Telephone Cooperative,					_	-	()
Inc.	SC	240538	15	3	7	1	(C)
Piedmont Telephone Membership				-	-	~	
Corporation	NC	230497	15	5	7	2	
Pierce Telephone Company	NÉ	371581	15	8	7	2	
Pigeon Telephone Company	MI	310721	15	8	7	2	(C)
Pine Belt Telephone Company, Inc.	AL	250315	15	2	9	2	
Pine Drive Telephone Company	CO	462198	15	8	7	2	(0)
Pine Island Telephone Company	MN	361454	15	1	9	1	(C)
Pine Tel. Co.	OK	432017	15	8	10	2	
Pine Telephone System	OR	532392	15	1	10	2	
Pine Tree Tel. & Tel. Company	ME	100020	15	4	7	2	(C)
Pineland Telephone Cooperative, Inc.	GA	220377	15	1	9	2	
Pineville Telephone Company	NC	230494	15	5	7	2	(Ċ)
Pinnacles Tel. Co.	CA	542346	15	8	9	2	
Pioneer Telephone Association, Inc.	KS	411817	15	6	9	2	(C)
Pioneer Telephone Company	WA	522437	15	2	7	2	
Pioneer Telephone Cooperative	OR	532393	15	1	9	1	
• -							

Transmittal No. 1278

Issued: June 16, 2010

Effective: July 1, 2010

ACCESS SERVICE

17. Rates and Charges (Cont'd)

17.5 Rate Tables (Cont'd)

17.5.1 <u>Multiline Business End User Common Line (MLB EUCL)</u>, Local Switching (LS), Local Transport/Special Access and Tandem Switched Transport (TST) Rate Bands (Cont'd)

				Ra	te Band		
<u>Company Name</u>	State	Study Area Number	MLB EUCL	LS	Local Transport/ Special <u>Access</u>	TST	
Somerset Telephone Company, Inc.	WI	330951	15	3	7	2	(C)
South Arkansas Tel. Co., Inc.	AR	401702	15	6	7	2	
South Canaan Telephone Company	PA	170204	15	6	7	2	
South Central Communications, Inc.	IA	351888	15	2	7	1	
South Central Telephone Association, Inc.		411651		P	()	(P)	(C)
South Central Telephone Association, Inc.	OK	431831	15	8	5	2	
South Central Utah Tel. Assn., Inc.	UT	502286	15	2	7	1	
South Park Telephone Company	co	462195	15	8	9	2	
South Plains Tel. Coop., Inc.	ŤX	442143	15	8	9	1	
South Slope Coop. Tel., Inc.	IA	351298	15	3	7	1	
Southeast Mississippi Telephone Co.	MS	283301	15	1	5	1	
Southeast Mississippi Telephone of Southeast Nebraska Communications, Inc.	NE	371591	15	8	9	1	(Ċ)
Southeast Telephone Company of							
Wisconsin	WI	330952	15	1	7	1	
Southeastern Indiana Rural Telephone							
Cooperative, Inc.	IN	320819	15	5	3	2	(C)
Southern Kansas Telephone Co., Inc.	KS	411833	15	1	9	1	
Southern Montana Telephone Company	MT	482254	15	8	9	2	
Southwest Arkansas Telephone							
Cooperative, Inc.	AR	401724	15	3	7	2	(C)
Southwest Oklahoma Telephone Company	OK	432025	15	8	4	2	(C)
Southwest Telephone Exchange, Inc.	IA	351301	15	8	8	2	()
Southwest Texas Telephone Company	TX	442135	15	5	7	2	(C)
Southwestern Telephone Company	AZ	452174	15	3	2	2	(
Splitrock Properties, Inc.	SD	391657	15	4	7	2	(C)
Spring Grove Communications	MN	361485	15	8	7	2	
Spring Valley Telephone Company, Inc.	WI	330953	15	8	9	1	()
Springport Telephone Company	MI	310728	15	3	6	1	(C)
Springville Coop. Tel. Assn., Inc.	IA	351302	15	8	7	2	
Spruce Knob Seneca Rocks Telephone					_	_	(7)
Company	WV	200257	15	8	7	1	(C)
SRT Communications, Inc.	ND	383303	15	1	7	2	
St. John Telephone Company	WA	522442	15	6	5	2	(C)
St. Paul Cooperative Telephone					_	<u>^</u>	
Association	OR	532396	15	8	7	2	
St. Stephen Telephone Company	SC	240544	15	1	3	1	

Transmittal No. 1278

Issued: June 16, 2010

Effective: July 1, 2010

ACCESS SERVICE

17. Rates and Charges (Cont'd)

17.5 Rate Tables (Cont'd)

17.5.1 <u>Multiline Business End User Common Line (MLB EUCL)</u>, Local Switching (LS), Local Transport/Special Access and Tandem Switched Transport (TST) Rate Bands (Cont'd)

				Ra	te Band		
Company Name	State	Study Area Number	MLB EUCL	LS	Local Transport/ Special Access	TST	
company Name							
West Central Telephone					•	-	
Association	MN	361501	15	3	9	1	
West Iowa Telephone Company	IA	351331	15	7	7	2	(C)
d/b/a WesTel Systems	IM	331331	10	,	-	-	(-)
							(C)
West Kencucky Kural Terephone		000500	1.5	_	7	2	
Cooperative Corporation, Inc.	TN IA	290598 351332	15 15	8 8	7	1	(C)
West Liberty Telephone Company	TA	351334	15	0	'	-	(0)
West Penobscot Telephone	ME	100034	15	1	9	1	
& Telegraph Company West Plains Telecommunications,	1113	10000.					
Inc.	TX	442071	15	8	6	2	(C)
West Point Telephone Company,						_	
Inc.	IN	320837	15	8	7	2	
West River Cooperative Telephone				_		~	
Company	SD	391689	15	1	9	2	(C) (N)
West River Telecommunications		201625	10	-	7	2	(N)
Cooperative	ND	381637	15	1	/	4	(14)
West River Telecommunications	SD	391671	15	3	7	2	(C)
Cooperative (Mobridge)	PA	170277	15	8	, 9	ĩ	ìĨ
West Side Telephone Company	ŴV	200277	15	8	7	ī	(ċ)
West Side Telephone Company West Tennessee Tel. Co., Inc.	TN	290583	15	3	9	1	
West Texas Rural Tel. Coop., Inc.	TX	442166	15	8	8	2	(C)
West Wisconsin Telcom Coop., Inc.	WI	330971	15	4	5	2	(C)
Western Iowa Telephone						_	()
Association	IA	351334	15	8	7	2	(C)
Western New Mexico Telephone				-	•	<u>^</u>	(\mathbf{C})
Company, Inc.	NM	492268	15	2	9 7	2 2	(C)
Western Telephone Company	MN	361502	15	5 8	9	2	(c)
Western Telephone Company	SD	391688	15	8	9	2	(0)
Western Wahkiakum County	WA	522451	15	8	7	2	(C)
Telephone Company Westgate Communications LLC	1011	522152	10	-			
d/b/a WeavTel	WA	520580	15	6	9	2	(C)
Westphalia Telephone Company	MI	310735	15	8	7	2	
Westside Independent Telephone							
Company	IA	351335	15	8	9	2	
Wheat State Telephone Company	KS	411847	15	8	4	2	$\langle \alpha \rangle$
Whidbey Telephone Company	WA	522452	15	4	9	1	(C)
Wiggins Telephone Association	CO	462209	15	2	9	1 2	(C)
Wikstrom Telephone Company, Inc.	MN	361505	15	5	9	2	
Wilderness Valley Telephone Company,	MN	361348	15	8	9	2	
Inc. Wilkes Telephone & Flectric Company	1.174	201240	±-2	v	-	-	
Wilkes Telephone & Electric Company,	GA	220394	15	4	7	2	(C)
Inc. Wilkes Telephone Membership Corp.	NC	230510	15	2	9	1	(C)
Willard Telephone Company	co	462210	15	8	9	2	
utteret topologie eenterit							
Transmi	ttal No.	1278					

Transmittal No. 1278

Issued: June 16, 2010

Effective: July 1, 2010

Director - Access Tariffs

80 o. Jefferson Road, Whippany, NJ 07981

Page 1 of 3 Branden Jam		National Exchange Carrier Association Wire Center Report - Effective	Dort - Effe	sctive				03/28/2011
Locality	CLU	Host Switch	LRN	WCV	WCH	ASEC R	ASEC Residing Lata	From Thru
NPA/NXX Range Leasing Company/Locality	ocality Office Type	Serving LATA	Company Presence	Serving Locality/State NPA/NXX Range State Locality	State State Loci	ality		Tandem
				06607	02834	0398	462	06/01/2005
270/497 0-9999	AA DA DD GM HD RC RD T9 TK	0 GM 0 T9						
BERRYTOWN	BETOKYXARS0			06629	02759	0398	462	06/01/2005
	DA							
BIG SPRINGS	BGSPKYXARS0			06623	02791	0398	462	06/01/2005
	DA							
				06610	02808	0398	462	06/01/2005
270/422 0-9999	AA DA DD GM HD RC RD T9 TK ZZ	D GM D T9						
BUSINESS OFFICE	BUOFKYXARS0			06610	02808	0398	462	06/01/2005
	DA							
CONSTANTINE	CONSKYXARS0			06666	02794	0398	462	06/01/2005
	DA							
				06666	02794	0398	462	06/01/2005
270/536 0-9999	AA DA DD GM HD RC RD T9 TK ZZ	10 GM 10 T9						
DECKER SCHOOL RD	DESCKYXARS0			06629	02759	0398	462	06/01/2005
	DA							
DOE VALLEY	DOVLKYXARS0			06610	02808	0398	462	06/01/2005
	DA							
FLAT	FLATKYXARSO			06623	02791	0398	462	06/01/2005
	DA							

						D1 DA GB		
09/01/1993	462	0398	02757	06621		RDCLKYXA1GT	RADCLIFF RD	RAL
						AA DA DD GM HD RC RD T9 TK	270/496 0-9999	270/
06/01/2005	462	0398	02832	06627				
						AA DA DD GM HD RC RD T9 TK	270/828 0-9999	270/8
06/01/2005	462	0398	02791	06623				
						DA		NC
06/01/2005	462	0398	02757	06621		NRTHKYXARS0	NORTH	
						DA		
06/01/2005	462	0398	02808	06610		MIDWKYXARSO	MIDWAY MIC	MID
						AA DA DD GM HD RC RD T9 TK	270/547 0-9999 270/668 0-9999 270/863 0-9999	270/5 270/6 270/8
06/01/2005	462	0398	02813	06641				
						DA		
06/01/2005	462	0398	02813	06641		IHDTKYXARS0		НОТ
						DA		
06/01/2005	462	0398	02791	06623		HOWAKYXARS0	HOG WALLOW HOV	НОС
						DA		
06/01/2005	462	0398	02813	06641		HENSKYXARS0	HENSLEY HEN	HEN
Tandem		ulity	State State Loca	Serving Locality/State NPA/NXX Range State Locality	Serving Company LATA Presence	Office Type	NPA/NXX Range Leasing Company/Locality	NPA
From Thru	ASEC Residing Lata	ASEC R	WCH	WCV	Host Switch LRN		ality CLLI	Locality
03/28/2011 Effective				ssociation	National Exchange Carrier Association Wire Center Report - Effective	National Ex Wire Co	Page 2 of 3	Page

	Wire C	enter Rep	oort - Effe	ective				
CLLI	Host	Switch	LRN	WCV	WCH	ASEC R	esiding Lata	From Thru
ıny/Locality	Office Type	Serving LATA	Company Presence	Serving Locality NPA/NXX Range	/State State Loc	ality		Tandem
				06621	02757	0398	462	08/01/2005
	AA DA DD HB HD RC RD SJ T3 T9 TK ZZ							
RHODKYX/	RSO			06627	02832	0398	462	06/01/2005
	DA							
RKHVKYXA	RSO			06623	02791	0398	462	06/01/2005
	DA							
SOTHKYX	RSO			06621	02757	0398	462	06/01/2005
	DA							
UNSTKYX	RSO			06641	1	0398	462	06/01/2005
	DA							
				06629		0398	462	06/01/2005
	AA DA DD GM HD RC RD T9 TK							
WESTKYX	ARS0			06621		0398	462	06/01/2005
	DA							
	age 3 of 3 ocality CLLI NPA/NXX Range Leasing Company/Locality 70/219 0-9999 70/252 0-909 70/252 0-900 70/252 0-900 70/2	LI of CDKYXARS0 CDKYXARS0 DA HB T3 CD CDKYXARS0 CD	LI of ODKYXARS0 ODKYXARS0 ISTKYXARS0 ISTKYXARS0 DD DD DD DD DD DD DD DD DD DD DD DD DD	LI ODKYXARS0 ISTKYXARS0 ISTKYXARS0 D ISTKYXARS0 D ISTKYXARS0 D ISTKYXARS0 D ISTKYXARS0 D	Wire Center Report - Effe Host Switch LRN office Type Serving Company AA DA DD DB B HD RC RD SJ Fresence HD RC RD SJ T3 T9 TK ZZ Fresence ODKYXARS0 DA DA DA DA DA </td <td>Wire Center Report - Effe Host Switch LRN office Type Serving Company AA DA DD DB B HD RC RD SJ Fresence HD RC RD SJ T3 T9 TK ZZ Fresence ODKYXARS0 DA DA DA DA DA <!--</td--><td>Wire Center Report - Effective Wore LIN WCV WCV WCH office Type Serving Company Serving Locality/State NPAUXX Range State Locality/State An DA DDHB HD RC RD SJ Fresence 06621 02757 An DA DDHB HD RC RD SJ 13 9 TK ZZ 66627 02832 DA DA DA 06623 02791 DA DA ISTKYXARS0 66621 02757 DA DA DD GM ISTKYXARS0 66641 02813 DA DA DD DGM ISTKYXARS0 66629 02759 An DA DD GM ISTKYXARS0 06629 02759 AN DA DD GM ISTKYXARS0 06629 02759 AN DA DD GM ISTKYXARS0 06629 02759 AN DA DD GM ISTKYXARS0 ISTKYXARS0 12757 MD ISTKYXARS0 ISTKYXARS0 12757</td><td>Wire Center Report - Effective Host Switch LRN WCV WCH ASEC Residence office Type Serving Company An DA DD DBHB HD RC RD SJ 13 T9 TK ZZ Serving Company RMNXX Range State Locality STATA 06621 02757 0398 - ODKYXARS0 Serving Locality/State BA Serving Company RMNXX Range State Locality 06622 02751 0398 - INTKYXARS0 Serving Locality State BA Serving Locality State RADAD BA Serving Locality State RADAD BA 06621 02751 0398 - INTKYXARS0 Serving Locality State BA Serving Locality State RADAD BA Serving Locality State RADAD State</td></td>	Wire Center Report - Effe Host Switch LRN office Type Serving Company AA DA DD DB B HD RC RD SJ Fresence HD RC RD SJ T3 T9 TK ZZ Fresence ODKYXARS0 DA DA DA DA DA </td <td>Wire Center Report - Effective Wore LIN WCV WCV WCH office Type Serving Company Serving Locality/State NPAUXX Range State Locality/State An DA DDHB HD RC RD SJ Fresence 06621 02757 An DA DDHB HD RC RD SJ 13 9 TK ZZ 66627 02832 DA DA DA 06623 02791 DA DA ISTKYXARS0 66621 02757 DA DA DD GM ISTKYXARS0 66641 02813 DA DA DD DGM ISTKYXARS0 66629 02759 An DA DD GM ISTKYXARS0 06629 02759 AN DA DD GM ISTKYXARS0 06629 02759 AN DA DD GM ISTKYXARS0 06629 02759 AN DA DD GM ISTKYXARS0 ISTKYXARS0 12757 MD ISTKYXARS0 ISTKYXARS0 12757</td> <td>Wire Center Report - Effective Host Switch LRN WCV WCH ASEC Residence office Type Serving Company An DA DD DBHB HD RC RD SJ 13 T9 TK ZZ Serving Company RMNXX Range State Locality STATA 06621 02757 0398 - ODKYXARS0 Serving Locality/State BA Serving Company RMNXX Range State Locality 06622 02751 0398 - INTKYXARS0 Serving Locality State BA Serving Locality State RADAD BA Serving Locality State RADAD BA 06621 02751 0398 - INTKYXARS0 Serving Locality State BA Serving Locality State RADAD BA Serving Locality State RADAD State</td>	Wire Center Report - Effective Wore LIN WCV WCV WCH office Type Serving Company Serving Locality/State NPAUXX Range State Locality/State An DA DDHB HD RC RD SJ Fresence 06621 02757 An DA DDHB HD RC RD SJ 13 9 TK ZZ 66627 02832 DA DA DA 06623 02791 DA DA ISTKYXARS0 66621 02757 DA DA DD GM ISTKYXARS0 66641 02813 DA DA DD DGM ISTKYXARS0 66629 02759 An DA DD GM ISTKYXARS0 06629 02759 AN DA DD GM ISTKYXARS0 06629 02759 AN DA DD GM ISTKYXARS0 06629 02759 AN DA DD GM ISTKYXARS0 ISTKYXARS0 12757 MD ISTKYXARS0 ISTKYXARS0 12757	Wire Center Report - Effective Host Switch LRN WCV WCH ASEC Residence office Type Serving Company An DA DD DBHB HD RC RD SJ 13 T9 TK ZZ Serving Company RMNXX Range State Locality STATA 06621 02757 0398 - ODKYXARS0 Serving Locality/State BA Serving Company RMNXX Range State Locality 06622 02751 0398 - INTKYXARS0 Serving Locality State BA Serving Locality State RADAD BA Serving Locality State RADAD BA 06621 02751 0398 - INTKYXARS0 Serving Locality State BA Serving Locality State RADAD BA Serving Locality State RADAD State

.

Page 1 of 1			onal Exchange Carri	Carrier A	National Exchange Carrier Association				03/28/2011
Locality	CLLI	Hos	Host Switch	LRN	WCV	WCH	ASEC R	ASEC Residing Lata	From Thru
NPA/NXX Range Leasing Company/Locality	ny/Locality	Office Type	Serving LATA	Company Presence	Serving Locality/State NPA/NXX Range State Locality	/State State Loc	ality		Tandem
					06319	02314	0406	466	01/01/2005
606/652 0-9999		AA DA DD GM HD TJ							
					06305	02286	0406	466	01/01/2005
606/673 0-9999		aa da dd gm Hd tj							
					06277	02307	0406	466	01/01/2005
606/636 0-9999		aa da dd gm Hd tj							
					06345	02310	0406	466	01/01/2005
606/265 0-9999		aa da dd gm Hd tj							
					06401	02303	0406	466	01/01/2005
606/884 0-9999		aa da dd gm Hd tj							
					06390	02318	0406	466	01/01/2005
606/349 0-9999		aa da dd gm Hd tj							
					06358	02294	0406	466	04/01/2003
606/228 0-9999 606/297 0-9999		aa da dd Hb Hd							
STAFFORDSVILLE	SFVLKY0101T	101T			06358	02294	0406	466	01/01/2005
		bà da dd gb gc hd t3 tj							
Search Criteria: ASEC = 0406, ASEC Name =		-0406	90						

•

							DA		
07/01/2005	466 0	4002	02404	06716			HAYCKYXARS0	HAYC	HAYES CREEK
07/01/2005	466 0	4002	02404	06716			FDPRKYXARS0 DA	FDPR	FEDERAL PRISON
07/01/2005	466 0	4002	02416	06710			EAPPKYXARS0 DA	EAPP	EAST APPLE TREE
07/01/2005	466 0	4002	02416	06710			DAYRKYXARS0 DA	DAYR	DAY RIDGE
07/01/2005	466 0	4002	02416	06710			BHERKYXARS0 DA	BHER	BLUE HERON
07/01/2005	466 0	4002 4	02416	06710			BEULKYXARS0 DA	BEULK	BEULAH HEIGHTS
07/01/2005	466 0.	4002 4	02404	06716			BETHKYXARS0 DA	ВЕТНИ	BETHEL
07/01/2005	466 01	4002 4	02416	06710			ANGEKYXARS0 DA	ANGE	ANGEL FALLS
Tandem		lity	State State Loca	Serving Locality/State NPA/NXX Range State Locality	Company Presence	Serving LATA	Office Type	mpany/Locality	NPA/NXX Range Leasing Company/Locality
03/28/2011 Effective From Thru	ling Lata	ASEC Residing Lata	WCH	iation	port - Effe	onal Exchange Carrier Assoc Wire Center Report - Effective Host Switch LRN	National Wire Hc	Highland	Page 1 of 3

Fage 2 of 3	Nati	National Exchange Carrier Association Wire Center Report - Effective	bort - Effe	Association ective				03/28/2011	
Locality	CLLI	Host Switch	LRN	WCV	WCH	ASEC R	ASEC Residing Lata	From Thru	'n
NPA/NXX Range Leasing Company/Locality	ocality Office Type	Serving LATA	Company Presence	Serving Locality/State NPA/NXX Range State Locality	/State State Loca	ality			Tandem
LICK CREEK	LICKKYXARS0			06710	02416	4002	466	07/01/2005	
	DA								
MCCREARY COURT HOUSE	MCCTKYXARS0			06710	02416	4002	466	07/01/2005	
	DA								
MCCREARY HIGH SCHOOL	MCHSKYXARS0			06710	02416	4002	466	07/01/2005	
	DA								
NATURAL ARCH	NTARKYXARS0			06710	02416	4002	466	07/01/2005	
	DA								
NOAHS BOAT DOCK	NOAHKYXARSO			06710	02416	4002	466	07/01/2005	
	DA								
ONEIDA	PRLKKYAAJ00			06751	02399	4002	466	09/01/2004	
	GM TJ								SMRTKYXA02T
		ONEDTNXADS1	S1	06716	02404	4002	466	09/01/2004	
606/354 0-9999	AA BA DA GM TJ	DA GM							
ROSS GROVE	ROSSKYXARSO			06710	02416	4002	466	07/01/2005	
	DA								
SAND HILL	SANHKYXARSO			06710	02416	4002	466	07/01/2005	
	DA								
SHERMAN RICHARDSON	SHERKYXARSO			06716	02404	4002	466	07/01/2005	
	DA								

Page 3 of 3	7	National Exchange Carrier Association Wire Center Report - Effective	ige Carrier / Report - Effe	Association ective				03/28/2011	
Locality	CLLI	Host Switch	h LRN	WCV	WCH	ASEC R	ASEC Residing Lata	From Thru	
NPA/NXX Range Leasing Company/Locality		Office Type Serving LATA	ng Company Presence	Serving Locality/State NPA/NXX Range State Locality	State State Loc	ality		Tandem	1
SOMERSET COLLEGE	SMSCKYXARS0			06710	06710 02416 4002	4002	466	07/01/2005	1
	DA								
		ONEDTNXADS1	DS1	06710	06710 02416	4002	466	09/01/2004	
606/376 0-9999	TJ TJ	AA BA DA GM TJ							
TUCKER BROTHERS	TUCKKYXARSO			06710	02416	4002	466	07/01/2005	
	DA								
WILLIAMSBURG ST.	WILLKYXARSO			06710	02416	4002	466	07/01/2005	1
	DA								
YAMACRAW	YAMAKYXARSO			06710	02416	4002	466	07/01/2005	
	DA								
Search Criteria: ASEC = 4002, ASEC Name =		4002							

Locality	CLLI	Host Switch LRN	LRN	WCV	WCH	ASEC F	ASEC Residing Lata	Effective
NPA/NXX Range Leasing Company/Locality		Office Type Serving LATA	Company S Presence N	Serving Locality/State NPA/NXX Range State Locality	//State ≯ State Loc	ality		Tandom
AMOS RIDGE	AMOSKYXARS0			06403	02422	0414	466	06/01/2005
	DA							
AULT	AULTKYXARS0			06333	02363	0414	466	08/01/2005
	DA						ě	
BALDWIN BRANCH	BLDWKYXARSO			06401	02390	0414	466	04/01/2007
	DA							
BAPTIST	BPSTKYXARS0			06437	02387	0414	466	04/01/2007
	DA							
BASCOM	BSCMKYXARSO			06333	02363	0414	466	06/01/2005
BEAR PEN	BPRNKYXARS0 DA			06437	02387	0414	466	04/01/2007
BEAVER CREEK	BRVRKYXARSO			06403	02422	0414	466	04/01/2007
	DA							
BELKNAP	BLNPKYXARS0			06412	02374	0414	466	N4/N1/2007
	DA							
BETHANY	BTHNKYXARSO			06437	02387	0414	466	06/01/2005
	DA							
BETTY GAP	BTGPKYXARS0			06403	02422	0414	466	06/01/2005
	DA							

Page 2 of 13		Wire Center Report - Effective	eport - Eff	ective				
Locality	CLLI	Host Switch	LRN	WCV	WCH	ASEC R	ASEC Residing Lata	From Thru
NPA/NXX Range Leasing Company/Locality	/Locality Office Type	be Serving LATA	Company Presence	Serving Locality/State NPA/NXX Range State	/State State Locality	ality		Tandem
BIGWOODS	BGWDKYXARS0			06403	02422	0414	466	06/01/2005
	DA							
BLAINES TRACE	BLTRKYXARSO			06333	02363	0414	466	04/01/2007
	DA							
BLAIRS MILL	BMRLKYXARSO			06377	02364	0414	466	04/01/2007
	DA							
BONNY	BONYKYXARSO			06401	02390	0414	466	04/01/2007
	DA							
BOOTH RIDGE	BTRGKYXARSO			06437	02387	0414	466	04/01/2007
	DA							
BROWN RIDGE	BNRGKYXARSO			06333	02363	0414	466	06/01/2005
	DA							
BRUIN	BRUNKYXARSO			06333	02363	0414	466	06/01/2005
	DA							
BRUSHY	BRSYKYXARSO			06333	02363	0414	466	04/01/2007
	DA							
BURKE	BRKEKYXARSO			06333	02363	0414	466	06/01/2005
	DA							
BUSKIRK	BKRKKYXARSO			06377	02364	0414	466	04/01/2007
	DA							

Page 3 of 13		National E	Exchange	Carrier A	National Exchange Carrier Association				03/28/2011
		Wire (Wire Center Report - Effective	bort - Effe	ctive				Effective
Locality	CLLI	Hos	Host Switch	LRN	WCV	WCH	ASEC Re	ASEC Residing Lata	From Thru
NPA/NXX Range Leasing Company/Locality	y/Locality	Office Type	Serving LATA	Company Presence	Serving Locality/State NPA/NXX Range State Locality	State State Loc	ality		Tandem
CALABOOSE	CALBKYXARSO	2S0			06437	02387	0414	466	04/01/2007
		DA							
					06437	02387	0414	466	03/01/2002
606/668 0-9999		aa ba da hd Rn Ro Tj							
CANNEL CITY	CANLKYXARSO	RSO			06377	02364	0414	466	04/01/2007
		DA							
CASKEY FORK	CSKYKYXARSO	RSO			06412	02374	0414	466	04/01/2007
		DA						-	
CORNOR RIDGE	CNRGKYXARSO	ARS0			06403	02422	0414	466	06/01/2005
		DA							
COTTLE	CTOLKYXARS0	RSO			06377	02364	0414	466	04/01/2007
		DA							
CROCKETT	CROKKYXARS0	ARS0			06361	02342	0414	466	04/01/2007
		DA							
CULVER	CLVRKYXARS0	NRS0			06333	02363	0414	466	06/01/2005
		DA							
DEHART	DHRTKYXARSO	ARSO			06377	02364	0414	466	06/01/2005
		DA							
DITNEY RIDGE	DTRGKYXARSO	ARS0			06377	02364	0414	466	04/01/2007
		DA							

Page 4 of 13	N	National Exchange Carrier Association Wire Center Report - Effective	onal Exchange Carrier Assoc Wire Center Report - Effective	Association ective				03/28/2011
Locality	CLLI	Host Switch	ch LRN	WCV	WCH	ASEC Re	ASEC Residing Lata	From Thru
NPA/NXX Range Leasing Company/Locality		Office Type Serving LATA	A Presence	Serving Locality/State NPA/NXX Range State	/State State Locality	ality		Tandem
DOG TROT	DGTRKYXARS0			06403	02422	0414	466	06/01/2007
	DA							
EAST FORK	ESFKKYXARS0			06403	02422	0414	466	04/01/2007
	DA							
ELAMTON	ELAMKYXARS0			06361	02342	0414	466	04/01/2007
	DA							
Eldridge	ELDGKYXARS0			06333	02363	0414	466	04/01/2007
	DA							
				06401	02390	0414	466	04/01/2007
606/725 0-9999	AA DA TJ	νī						
				06403	02422	0414	466	03/01/2002
606/768 0-9999	AA BA RN R	aa ba da hd RN RO TJ						
GILMORE	GLMRKYXARS0			06412	02374	0414	466	06/01/2005
	DA					-		
GIMLETT	GMLTKYXARS0			06333	02363	0414	466	06/01/2005
	DA				. ,			
GLEN KAREN	GLCNKYXARSO			06437	02387	0414	466	04/01/2007
	DA							
GRASSY CREEK	GSCKKYXARS0			06377	02364	0414	466	01/01/2008
	DA							

Page 5 of 13		National I Wire	National Exchange Carrier Association Wire Center Report - Effective	Carrier A ort - Effe	ssociation ctive				03/28/2011
Locality	CLLI	Hos	Host Switch	LRN	WCV	WCH	ASEC Re	ASEC Residing Lata	Effective From Thru
NPA/NXX Range Leasing Company/Locality	Locality	Office Type	Serving C LATA P	Company Presence	Serving Locality/State NPA/NXX Range State Locality	/State State Loc	ality		Tandem
GREASY	GRZYKYXARS0	ö			06401	02390	0414	466	04/01/2007
		DA							
GREEN	GRENKYXARSO	ö			06333	02363	0414	466	06/01/2005
		DA							
HAWKINS BRANCH	HWBRKYXARSO	S			06403	02422	0414	466	04/01/2007
		DA							
					06412	02374	0414	466	04/01/2007
606/662 0-9999		aa da tj							
HAZIER HILL	HZHLKYXARS0	õ			06403	02422	0414	466	10/01/2005
		DA							
HELECHAWA	HLCHKYXARS0	ŏ			06412	02374	0414	466	04/01/2007
		DA							
HICKORY GROVE	HKGVKYXARSO	SO			06377	02364	0414	466	06/01/2005
		DA							
HOLIDAY FORK	HDFKKYXARSO	ö			06377	02364	0414	466	06/01/2005
		DA							
INDEX	INDXKYXARSO	0			06377	02364	0414	466	06/01/2005
		DA							
INDIAN CREEK	INCKKYXARSO	0			06377	02364	0414	466	06/01/2005
		DA							

Page 6 of 13		National Exchange Carrier Association Wire Center Report - Effective	onal Exchange Carrier Assoc Wire Center Report - Effective	Carrier A port - Effe	ssociation				03/28/2011
Locality	CLLI	Host	Host Switch	LRN	WCV	WCH	ASEC R	ASEC Residing Lata	Effective From Thru
NPA/NXX Range Leasing Company/Locality		Office Type	Serving (LATA F	Company Presence	Serving Locality/State NPA/NXX Range State Locality	IState State Loca	ality		Tandem
ISONVILLE	INVLKYXARSO				06333	02363	0414	466	06/01/2005
	DA	-							
					06361	02342	0414	466	04/01/2007
606/522 0-9999	٨	AA DA TJ							
JEPTHA UE9K	JEPUKYXARS0				06361	02342	0414	466	06/01/2005
	DA	1							
KELLACY	KLCYKYXARSO				06401	02390	0414	466	06/01/2005
	DA	1							
KOREA	KORAKYXARS0				06403	02422	0414	466	04/01/2007
	DA	r							
LACY CREEK	LYCKKYXARSO				06412	02374	0414	466	06/01/2005
	DA	~							
LANDSAW	LANDKYXARSO	:			06437	02387	0414	466	04/01/2007
	DA								
LEATHERWOOD	LEATKYXARS0				06403	02422	0414	466	06/01/2005
	DA	4							
LEISURE	LSURKYXARSO				06377	02364	0414	466	04/01/2007
	DA	L.							
LIBERTY ROAD	LBRDKYXARS0				06377	02364	0414	466	06/01/2005
	DA	22							

Page 7 of 13		National E Wire (onal Exchange Carr Wire Center Report -	Carrier A	National Exchange Carrier Association Wire Center Report - Effective				03/28/2011	<u>د</u>
Locality	CLLI	Hos	Host Switch	LRN	WCV	WCH	ASEC R	ASEC Residing Lata	From Thru	'hru
NPA/NXX Range Leasing Company/Locality	/Locality	Office Type	Serving LATA	Company Presence	Serving Locality/State NPA/NXX Range State Locality	/State State Loc	ality			Tandem
LICKFORK	LKFKKYXARSO	2S0			06333	02363	0414	466	06/01/2005	
		DA								
LITTLE AMOS	LTAMKYXARSO	RSO			06403	02422	0414	466	04/01/2007	
		DA								
LITTLE SANDY	LTSDKYXARSO	RSO			06333	02363	0414	466	06/01/2005	
		DA								
LYTTEN	LYTNKYXARSO	RS0			06333	02363	0414	466	04/01/2007	
		DA								
MARBIA	MRBAKYXARSO	NRSO			06403	02422	0414	466	06/01/2005	
		DA								
MARY	MARYKYXARSO	ARS0			06437	02387	0414	466	06/01/2005	
		DA								
MAUK RIDGE	MALKKYXARSO	\RS0			06333	02363	0414	466	06/01/2007	
		DA								
MAYTOWN	MTWNKYXARSO	ARSO			06401	02390	0414	466	04/01/2007	
		DA								
MEANS	MEANKYXARSO	ARSO			06403	02422	0414	466	04/01/2007	
		DA								
MIDDLE FORK	MDFKKYXARS0	ARS0			06333	02363	0414	466	06/01/2005	
		DA								

Page 8 of 13	Nati	National Exchange Carrier Association Wire Center Report - Effective	Carrier Assoc	ssociation ctive				03/28/2011
Locality	CLLI	Host Switch	LRN	WCV	WCH	ASEC R	ASEC Residing Lata	From Thru
NPA/NXX Range Leasing Company/Locality	ocality Office Type	Serving LATA	Company Presence	Serving Locality/State NPA/NXX Range State Locality	State State Loca	ality		Tandem
MIDDLE FORK	MIFKKYXARS0			06361	02342	0414	466	06/01/2005
	DA							
MIMA	MIMAKYXARS0			06361	02342	0414	466	06/01/2005
	DA							
MOON	MOONKYXARS0			06361	02342	0414	466	06/01/2005
	DA							
MUDLICK	MDLKKYXARS0			06403	02422	0414	466	06/01/2005
	DA							
MURPHY FORK	MRFKKYXARS0			06401	02390	0414	466	04/01/2007
	DA							
NORTH RUIN	NRUNKYXARS0			06333	02363	0414	466	09/01/2009
	DA							
ORDINARY	ONRYKYXARS0			06333	02363	0414	466	11/01/2009
	DA							
PAINT CREEK	PTCKKYXARS0			06361	02342	0414	466	06/01/2005
	DA							
PANAMA	PNMAKYXARS0			06377	02364	0414	466	04/01/2007
	DA							
PEKIN	PKINKYXARS0			06401	02390	0414	466	06/01/2005
	DA							

Page 9 of 13		National Wire	onal Exchange Carrier Assoc Wire Center Report - Effective	port - Effe	National Exchange Carrier Association Wire Center Report - Effective				03/28/2011
Locality	CLLI	Hos	Host Switch	LRN	WCV	WCH	ASEC R	ASEC Residing Lata	From Thru
NPA/NXX Range Leasing Company/Locality	pany/Locality	Office Type	Serving LATA	Company Presence	Serving Locality/State NPA/NXX Range State Locality	/State State Loc	ality		Tandem
PINE BRANCH	PNBRKYXARSO	rso			06403	02422	0414	466	04/01/2007
		DA							
PINE BRANCH	PNCEKYXARSO	RSO			06437	02387	0414	466	04/01/2007
		DA							
PINE GROVE	PNGVKYXARSO	RSO			06401	02390	0414	466	06/01/2005
		DA							
PINE RIDGE	PNRGKYXARSO	2S0			06437	02387	0414	466	04/01/2007
		DA							
PLEASANT RUN	PLRNKYXARSO	RSO			06377	02364	0414	466	04/01/2007
		DA					×		
POMP	POMPKYXARS0	RSO			06377	02364	0414	466	04/01/2007
		DA							
POMROYTON	PMTNKYXARSO	RSO			06403	02422	0414	466	06/01/2005
		DA							
QUILLENS CHAPEL	QUILKYXARS0	SO			06437	02387	0414	466	04/01/2007
		DA							
REDWINE	RDWNKYXARSO	RS0			06377	02364	0414	466	06/01/2005
		DA							
ROCKHOUSE	RKHSKYXARSO	RSO			06377	02364	0414	466	06/01/2005
		ΠA							

Page 10 of 13	Natio V	National Exchange Carrier Association Wire Center Report - Effective	r rier Asso t - Effective	ciation				03/28/2011
Locality	CLLI	Host Switch	LRN	WCV	WCH	ASEC Re	ASEC Residing Lata	From Thru
NPA/NXX Range Leasing Company/Locality	ocality Office Type	Serving LATA	Company Serv Presence NPA	Serving Locality/State NPA/NXX Range State Locality	State State Loca	liity		Tandem
ROGERS	ROGRKYXARS0			06437	02387	0414	466	04/01/2007
	DA							
ROSE FORK	RSFKKYXARS0			06412	02374	0414	466	06/01/2005
	DA							
SANDY	SNDYKYXARSO			06333	02363	0414	466	06/01/2005
	DA							
				06333	02363	0414	466	03/01/2002
606/738 0-9999	AA BA DA HD RN RO TJ	Ð						
SANDY RIDGE	SDRGKYXARS0 DA		,	06437	02387	0414	466	06/01/2005
SCRANTON	SCRNKYXARS0 DA			06403	02422	0414	466	06/01/2007
SILVERHILL	SVHLKYXARS0 DA		·	06361	02342	0414	466	06/01/2005
SKAGGS FLAT	SGFTKYXARS0 DA			06333	02363	0414	466	06/01/2005
SMITH HILL	SMHLKYXARS0 DA	-		06333	02363	0414	466	09/01/2009
SOUTH RUIN	SRUNKYXARSO DA			06333	02363	0414	466	09/01/2009

								DA		
	04/01/2007	466	0414	02390	06401			/XARS0	TMZBKYXARSO	TOMS BRANCH
								DA		
	06/01/2005	466	0414	02374	06412			XARSO	TLVRKYXARSO	TOLLIVER
								DA		
	04/01/2007	466	0414	02422	06403			/XARS0	TARGKYXARSO	TARR RIDGE
								DA		
	04/01/2007	466	0414	02422	06403			'XARS0	SUDTKYXARSO	SUDITH
								DA		
	06/01/2005	466	0414	02342	06361			(XARSO	SGCKKYXARS0	STRAIGHT CREEK
								DA		
	04/01/2007	466	0414	02387	06437			'XARSO	SLWTKYXARS0	STILLWATER
								DA		
	06/01/2005	466	0414	02363	06333			'XARS0	SPHNKYXARSO	STEPHENS
								DA		
	04/01/2007	466	0414	02363	06333			XARS0	STRGKYXARSO	STARK RIDGE
								DA		
	06/01/2005	466	0414	02364	06377			XARSO	STFUKYXARSO	STACY FORK UE9K
								DA		
	04/01/2007	466	0414	02364	06377			XARSO	STCYKYXARSO	STACY FORK
Tandem			ality	State State Loca	Serving Locality/State NPA/NXX Range State Locality	Company Presence	Serving LATA	Office Type	g Company/Locality	NPA/NXX Range Leasing Company/Locality
Thru	From Thru	ASEC Residing Lata	ASEC R	WCH	WCV	LRN	Host Switch	н	CLLI	Locality
tive	Effective				octive	Wire Center Report - Effective	e Center R	Wir		i i i i i i i i i i i i i i i i i i i
11	03/28/2011				National Exchange Carrier Association	je Carrier A	ll Exchang	Nationa		Page 11 of 13

								DA		
04/01/2007	04	466	0414	02364	06377			WDSBKYXARSO	WDSB	WOODSBEND
		Ş	-					DA		
04/01/2007	04	466	0414	02342	06361			WMCKKYXARSO	WMCK	WILLIAMS CREEK
								DA		
06/01/2005	,90	466	0414	02364	06377			WLDRKYXARS0	WLDR	WILDER
			•					DA		
06/01/2005	06,	466	0414	02374	06412			WLRMKYXARS0	WLRMI	WHEELRIM
								GB SK XE		
01/01/2006	01/	466	0414	02364	06377			WLBTKYXA01T	WLBTK	WEST LIBERTY
								AA BA DA HD RP RQ T3 T7 TJ TU		606/743 0-9999
09/01/2004	/60	466	0414	02364	06377					
								DA		
06/01/2007	06/	466	0414	02364	06377			WSCHKYXARSO	WSCH	WELLS CHAPEL
								DA		
04/01/2007	04/	466	0414	02422	06403			WELLKYXARS0	WELLK	WELLINGTON
								DA		
06/01/2005	/90	466	0414	02390	06401			/XARS0	VLRAKYXARSO	VALERIA
								DA		
06/01/2005	06/0	466	0414	02374	06412			/XARS0	TRNTKYXARSO	TRENT
Tandem			ality	State State Loc:	Serving Locality/State NPA/NXX Range State Locality	Company Presence	Serving LATA	Office Type	ng Company/Locality	NPA/NXX Range Leasing Company/Locality
From Thru	ata	ASEC Residing Lata	ASEC R	WCH	WCV	LRN	Host Switch	н	CLLI	Locality
03/28/2011 Effective	-				ssociation ctive	port - Effec	National Exchange Carrier Association Wire Center Report - Effective	National Wire		Page 12 of 13
			·							

Page 13 of 13		National E Wire (≘xchang e Center Re	ional Exchange Carrier Assoc Wire Center Report - Effective	National Exchange Carrier Association Wire Center Report - Effective				03/28/2011 Effective
Locality	CLLI	Hos	Host Switch	LRN	WCV	WCH	ASEC I	ASEC Residing Lata	From Thru
NPA/NXX Range Leasing Company/Locality	Locality	Office Type	Serving LATA	Serving Company LATA Presence	Serving Locality/State NPA/NXX Range State Locality	/State State Loc	ality		Tandem
ZACHARIAH	ZACHKYXARS0	\RS0			06437	02387	02387 0414	466	04/01/2007
		DA							
ZAG	ZAGGKYXARSO	ARSO			06377	02364	02364 0414	466	04/01/2007
		DA							
Search Criteria: ASEC = 0414, ASEC Name =									

Page 1 of 1		National E Wire (Exchange Center Re	onal Exchange Carrier Assoc Wire Center Report - Effective	National Exchange Carrier Association Wire Center Report - Effective				03/28/2011 Effective
Locality	CLLI	Host	Host Switch	LRN	WCV	WCH	ASEC F	ASEC Residing Lata	From Thru
NPA/NXX Range Leasing Company/Locality	ıpany/Locality	Office Type	Serving LATA	Serving Company LATA Presence	Serving Locality/State NPA/NXX Range State Locality	/State State Loc	ality		Tandem
					06848	06848 02681 4001	4001	462	10/01/2008
270/618 0-9999 270/622 0-9999		aa ba da hd Oe tj				2			
Search Criteria: ASEC = 4001, ASEC Name = th	ne =	-4001							

Page 1 of 1		National E Wire C	xchange enter Rep	onal Exchange Carrier Assoc Wire Center Report - Effective	National Exchange Carrier Association Wire Center Report - Effective				03/28/2011
Locality	CLLI	Host	Host Switch	LRN	WCV	WCH	ASEC R	ASEC Residing Lata	From Thru
NPA/NXX Range Leasing Company/Locality	/Locality	Office Type	Serving LATA	Company Presence	Serving Locality/State NPA/NXX Range State	/State State Locality	ality		Tandem
					06537	02380 0415	0415	466	02/01/2011
606/364 0-9999		AA DA RA RC T9 TJ TK							
					06496	02377	0415	466	02/01/2011
606/593 0-9999		AA DA RA RC T9 TJ TK							
MCKEE	MCKEKYXA00T	Ţ			06532	02421	0415	466	02/01/2011
		BA GB T9 TK							
					06532	02421	0415	466	02/01/2011
606/287 0-9999		AA DA RA RC RD RE RF RG RH RJ RK SC SD SE SF SH SM SN SQ T9 TJ TK XF							
					06532	02442	0415	466	02/01/2011
606/965 0-9999		AA DA RA RC T9 TJ TK							
Search Criteria: ASEC = 0415, ASEC Name =		0415	5						

Page 1 of 1		National Exchange Carrier Association Wire Center Report - Effective	Exchange Carr Center Report -	Carrier A bort - Effe	er Associati Effective	ion				03/28/2011
Locality	CLLI	Host (Host Switch	LRN	WCV		WCH	ASEC Re	ASEC Residing Lata	Errective From Thru
NPA/NXX Range Leasing Company/Locality		Office Type	Serving (LATA H	Company Presence	Serving Locality/State NPA/NXX Range State		State State Locality	ality		Tandem
GLASGOW	GLSGKYXR01T	•			8	06779	02664	0418	462	06/01/2009
	Q	GB								
GLASGOW	GLSGKYXR02T	•			8	06779	02664	0418	462	06/01/2009
	Q	GB								
					0	06779	02664	0418	462	06/01/2009
270/427 0-9999 270/428 0-9999		AA BA D1 DA DD GC GD GJ								
270/434 0-9999 270/453 0-9999	70 77 (7	HD HJ II RP RQ SK SR T1								
270/457 0-9999 270/614 0-9999	C -1	T3 T8 TJ TU UG UM VF ZW								
270/646 0-9999 270/670 0-9999 270/678 0-9999										
HORSE CAVE	HRCVKYXA01T				0	06743	02683	0418	464	09/01/1995
	0	GB								
HORSE CAVE	HRCVKYXA02T	-			0	06743	02683	0418	464	04/01/2002
	0	GB								
					0	06743	02683	0418	464	07/01/2008
270/324 0-9999 270/325 0-9999 270/524 0-9999 270/524 0-9999		AA BA D1 DA DD GC GD GJ GL GM GN HB								
270/528 0-9999 270/531 0-7999 270/531 9000-9999 270/537 0-9999 270/755 0-9999 270/756 0-9999 270/786 8-000-9999 270/786 8-000-9999		HD HJ II RP RQ SK SR T1 T3 TJ UG UM VF ZW								
Search Criteria:										
ASEC = 0418, ASEC Name =				-0418	118					

IV.

MAY2,2011DATAREQUESTSFROMAT&T

<u>REQUESTNO.1:</u>	•	m2001through2010,andfor2011mostrecentdata eprovidethetotalnumberofrevenue-producing <i>retail</i> hefollowing:
	KRS 278.54	standalone basic local exchange service (as defi 41) access lines, including "lines" being provided onalmeanssuchasvoiceoverInternetprotocol(VoIP).
	278.541) ad	ndalone basic local exchange service (as defined in KRS ccess lines, including "lines" being provided via a non- neanssuchasvoiceoverInternetprotocol(VoIP).
	in KRS 27 traditional	non-basic local exchange service access line s (as defined 8.541), including "lines" being provided <i>via</i> a non- means such as voice over Internet protocol (VoIP), and equivalentlinesforISDN-BRI.
	KRS 278.54 means such equivalent l activated B	n-basic local exchange service access lines (as defined in 41), including "lines" being provided <i>via</i> a non-traditional as voice over Internet protocol (VoIP), and voice grade ines to which intrastate switched access applies (<i>e.g.</i> , all -channels in an ISDN-PRI or ISDN-BRI to the extent the sproviding connectivity to the PSTN).
	• •	iestowhichintrastateswitchedaccessa pplies, if any, not a) through (d) above.
OBJECTION:	datafor11years is competitivel	verly broad and unduly burdensome insofar as it see ks ,mostof which is not readily available. Th edata sought y sensitive and HIGHLY CONFIDENTIAL. Without bjections, the RLECs respondes follows.
Respondent:	Angela Pennin CooperativeC	gton, Office Manager, Mountain Rural Te lephone orporation
Response:	(a) 2006 2007 2008 2009 2010 YTD2011	notavailable. notavailable. notavailable. notavailable. 2,
	(b)2006 2007	notavailable. notavailable.

2008	notavailable.
2009	notavailable.
2010	notavailable.
YTD2011	14
(c) 2006	notavailable.
2007	notavailable.
2008	notavailable.
2009	notavailable.
2010	notavailable.
YTD2011	9,
(d)2006	notavailable.
2007	notavailable.
2008	notavailable.
2009	notavailable.
2010	notavailable.
YTD2011	2,
(e) 2006	notapplicable.
2007	notapplicable.
2008	notapplicable.
2009	notapplicable.
2010	notapplicable.
YTD2011	notapplicable.

Response:

- **REQUESTNO.2:** For each year from 2001 through 2010, and for 2011 most recent data available, please provide the average monthly revenue per line identified in Data Request 1(a), 1(b), 1(c), 1(d) and 1(e). If the average monthly y revenue figures are not available in the format requested for each of these types of lines, provide the total annual revenue for the years requested, for all lines identified in Data Request 1, presented at the greate st level of disaggregation the ILEC maintains in its historical revenue records.
- OBJECTION:This request is overly broad and unduly burdensome insofar as it seeks
datafor 11 years, mostof which is not readily available. Th
edatasought
is competitively sensitive and HIGHLY CONFIDENTIAL. Without
waiving these objections, the RLEC srespond as follows.
- Respondent: Angela Pennington, Office Manager, Mountain Rural Te lephone CooperativeCorporation

(a) 2006	notavailable.
2007	notavailable.
2008	notavailable.
2009	notavailable.
2010	notavailable.
YTD2011	notavailable.
(b)2006	notavailable.
2007	notavailable.
2008	notavailable.
2009	notavailable.
2010	notavailable.
YTD2011	notavailable.
(c) 2006	notavailable.
2007	notavailable.
2008	notavailable.
2009	notavailable.
2010	notavailable.
YTD2011	notavailable.
(d)2006	notavailable.
2007	notavailable.
2008	notavailable.
2000	notavailable.
2009	notavailable.
2010 YTD2011	notavailable.

(e) 2006	notapplicable.
2007	notapplicable.
2008	notapplicable.
2009	notapplicable.
2010	notapplicable.
YTD2011	notapplicable.

<u>REQUESTNO.3:</u>	For each year from 2001 through 2010, and for 2011 most recent data available, please provide the total number of all revenue-producing <i>wholesale</i> accesslines(<i>i.e.</i> ,resale,UNEloops,andfacilitiesthathavethe capabilitytoprovidevoicegradeequivalentservice)forthefollowing:
	(a) Residential standalone basic local exchange service (as defined in KRS278.541)
	(b) Business standalone basic local exchange service (as defined in KRS 278.541)
	(c) Residential non-basic local exchange service access li nes, including voicegradeequivalentlinesforISDNBRI.
	(d)Business non-basic local exchange service access lines, includi ng voicegradeequivalentlines(<i>e.g.</i> ,allactivatedB-channelsinanISDN-PRI or ISDN-BRI to the extent the ISDN-PRI or ISDN-BRI is providingconnectivitytothePSTN).
	(e) Otherfacilities to which intrastates witched accessa pplies, if any, not included in (a) through (d) above.
<u>OBJECTION:</u>	This request is overly broad and unduly burdensome insofar as it seeks datafor 11 years, most of which is not readily available. T hed at a sought is competitively sensitive and HIGHLY CONFIDENTIAL. Without waiving these objections, the RLECs respondes follows.
Respondent:	Angela Pennington, Office Manager, Mountain Rural Te lephone CooperativeCorporation
Response:	Notapplicable.

<u>REQUESTNO.4:</u>	ForeachoftheretailtypesoflinesidentifiedinDataRe quest1(a)through (e), for 2010, and for 2011 most recent data available, provide the calculatedweightedaveragelocalrateperlinepermonth, and all back-up informationandworksheetsthatsupportthesecalculations.
<u>OBJECTION:</u>	This request is vague and ambiguous insofar as the phrase "calculat ed weighted average local rate per line per month" is not defined. Mor eover, this request is overly broad and unduly burden some as the RLECs do not routinely calculate average rates per line, per month, and the data i s therefore not readily available. The data sought is competitively sensitive and HIGHLY CONFIDENTIAL. Without waiving these objections, the RLECs respond as follows.
Respondent:	Angela Pennington, Office Manager, Mountain Rural Te lephone CooperativeCorporation
Response:	SeeresponsetoAT&TRequestNo.2.

REQUESTNO.5:	ForeachofthewholesaletypesoflinesinDataRequest3(a) through the second se	ough(e),
	for 2010, and for 2011 most recent data available, provide the calculate	ed
	weighted average local rate per line per month, and all back-	up
	information and work sheets that support the secal culations.	-
OBJECTION:	This request is vague and ambiguous insofar as the phrase "calcula	ted
	weightedaveragelocalrateperlinepermonth" is not defined. Mor	eover,
	this request is overly broad and unduly burden some as the RLECs do not	ot
	routinely calculate average rates per line, per month, and the data	is
	thereforenotreadilyavailable. The data sought is competitively	sensitive
	and HIGHLY CONFIDENTIAL. Without waiving these objections	, the
	RLECsrespondasfollows.	
Respondent:	Angela Pennington, Office Manager, Mountain Rural Te	lephone

- Respondent:Angela Pennington, Office Manager, Mountain Rural TeCooperativeCorporation
- Response: Notapplicable.

<u>REQUESTNO.6</u>: For2010,and2011mostcurrentdataavailable,pleaseseparatelyidentify:

- (a) Allsupportreceived from each of the Federal Universal Service Fund(s);
- (b) Allpayments into the Federal Universal Service Fund(s).
- OBJECTION:This request is overly broad and is not reasonably calculated to le
discovery of admissible evidence. To the extent that this request
information regarding the federal Universal Service Fund ("USF"), such
request is irrelevant to the subject of this proceeding. The datas
ought is
competitively sensitive and HIGHLY CONFIDENTIAL. Without
waiving the seobjections, the RLEC srespond as follows.

Respondent: Angela Pennington, Office Manager, Mountain Rural Te lephone CooperativeCorporation

 Response:
 (a) 2010
 \$1

 YTD2011
 \$5

 (b) 2010
 \$5

 YTD2011
 \$6

<u>REQUESTNO.7</u>: For2010,and2011mostcurrentdataavailable,providethefollowing:

- (a) Volumes of intraMTA minutes terminated by you on behalf of a ll wireless carriers, and dollars billed for such terminating intr minutesbrokenoutby
 - 1. IntraLATAintrastate,
 - 2. InterLATAintrastate, and
 - 3. InterLATAinterstate.
- (b) Volume of intrastate, interMTA minutes terminated by you on beha lf of wireless carriers, and dollars billed for such intrastate, interMTA minutes.
- (c) Volume of local minutes terminated by you and dollars billed f or wirelesstrafficasreciprocalcompensationforsuchtraffic;
- (d) Volumeoflocalminutesterminated by you and dollars billed for nonwireless traffic as reciprocal compensation for such traffic.
- OBJECTION:This request is overly broad, unduly burdensome, and is not reasonably
calculated to lead to the discovery of admissible evidence. The volum
es
and classifications of CMRS traffic terminated by the RLECs
is not
readily ascertainable, as the traffic exchanged with CMRS providers is
typicallybilled on a traffic factor basis. Moreover, volumes a
ndbillings
related to local traffic are irrelevant to the subject matt
er of this
proceeding. The data sought is competitively sensitive and HIGHLY
CONFIDENTIAL. Without waiving these objections, the RLECs respond
asfollows.
- Respondent: Angela Pennington, Office Manager, Mountain Rural Te lephone CooperativeCorporation

Response: (a) VolumeofintraMTAminutes terminationfromwirelesscarriers 2010 **YTD2011** Non-jurisdictionalized Notavailable **IntraLATAintrastate** Notavailable Notavailable Notavailable **InterLATAintrastate InterLATAinterstate** Notavailable Notavailable

DollarsbilledforintraMTA		
minutesterminationfromwireless		
carriers	2010	YTD2011

Non-jurisdictionalized		
IntraLATAintrastate	Notavailable	Notavailable
InterLATAintrastate	Notavailable	Notavailable
InterLATAinterstate	Notavailable	Notavailable
(b)		
Volumeofintrastate,interMTA minutesterminationfromwireless		
carriers	2010	YTD2011
Minutes	Notavailable	Notavailable
Revenues	Notavailable	Notavailable
(c)		
Volumeoflocalminutes terminatedforwirelesscarriers	2010	YTD2011
Minutes	See(a)	See(a)
Revenues	See(a)	See(a)
(d)		
Volumeoflocalminutes terminatedfornon-wireless carriers	2010	YTD2011
Minutes	2010 Notapplicable	Notapplicable
Revenues	Notapplicable	Notapplicable

REQUESTNO.8:	What rate(s) do you charge for termination of intraMTA wireles	s calls?
	Provide the sources howing the basis for each such rate (s).	

- **OBJECTION:** This request is overly broad and unduly burdensome, and it seeks information that is not reasonably calculated to lead to the discovery of admissible evidence, insofar as intraMTA wireless traffic i s jurisdictionalized as local traffic. The interconnection agre ements setting out the reciprocal compensation rates applied to this traffic are filed with and approved by the Commission. Moreover, volumes and billings related to local traffic are irrelevant to the subject matter of this proceeding. Without waiving these objections, the RLEC srespond as follows.
- Respondent: Angela Pennington, Office Manager, Mountain Rural Te lephone CooperativeCorporation
- Response: Seetheattacheddocumentation.

		RLEC MOUNTAIN RURAL	2
		Carrier	Recip. Comp.
1.	ACC of KY, LLC	Type 1	N/A
		Type 2A	\$0.01212/MOU
		3 rd Party	\$0.004/MOU
2.	Cingular Wireless	Type 1	N/A
		Type 2A	\$0.0198/MOU
		Type 2B	\$0.0198/MOU
		3 rd Party	\$0.004/MOU
3.	E. KY Network		\$0.0150/MOU
			(switched usage rate)
4.	Sprint Communications		Bill & Keep
5.	Sprint Spectrum		\$0.008393/MOU
6.	T-Mobile		\$0.008393/MOU
7.	VZW		\$0.008393/MOU

AGREEMENT

for

FACILITIES-BASED NETWORK INTERCONNECTION FOR TRANSPORT AND TERMINATION OF TELECOMMUNICATIONS TRAFFIC

CMRS-LEC AGREEMENT

Between

ACC of Kentucky LLC

and

Mountain Rural Telephone Cooperative

Appendix B

Schedule of Charges Pursuant to the Agreement for Facilities-Based Network Interconnection for Transport and Termination of Telecommunications Traffic CMRS-LEC AGREEMENT

This Exhibit specifies the rates for the transport and termination of specific traffic delivered by one Party to the network of the other Party and the charges for other services pursuant to the Agreement for Facilities-Based Network Interconnection for Transport and Termination of Telecommunications Traffic (CMRS-LEC Agreement) between MRTC and ACC of Kentucky as follows:

1. TYPE 1 DIRECT INWARD DIAL SERVICE ("DID") RATES AND CHARGES

		Non	-recurring	Monthly	
a.	Charges for Type 1 DID Service per 24 digital trunks	\$	n/a	\$	n/a
b.	Charges for Type 1 DID Service per block of 100 numbers per 1 st block assign per occasion	\$	n/a	\$	n/a

2. CHARGES FOR TRANSPORT, TERMINATION AND SWITCHING of Telecommunications Traffic:

a.	Type 1 (per terminating minute of use):	\$	n/a
b.	Type 2A (per terminating minute of use): Mobile to Land Terminating rate: Land to Mobile Terminating rate:	\$0.0121 \$0.0000	

c. Dedicated facilities and services

- per applicable MRTC tariff and discounted pursuant to the land to mobile factors set forth in Appendix A or as otherwise modified pursuant to this Agreement

3. THIRD PARTY TRAFFIC TRANSIT (billed to originating party)

a. Per minute \$0.004 transiting MRTC's tandem facilities for origination by and termination to a non-MRTC end user but excluding interexchange carrier traffic.

AGREEMENT

for

FACILITIES-BASED NETWORK INTERCONNECTION AND RECIPROCAL COMPENSATION AGREEMENT FOR TRANSPORT AND TERMINATION OF TELECOMMUNICATIONS TRAFFIC

CMRS-LEC AGREEMENT

Between

Bellsouth Mobility, LLC dba Cingular Wireless

and

Mountain Rural Telephone Cooperative Corporation

Appendix B

Schedule of Charges Pursuant to the Agreement for Facilities-Based Network Interconnection for Transport and Termination of Telecommunications Traffic CMRS-LEC AGREEMENT

This Exhibit specifies the rates for the transport and termination of specific traffic delivered by one Party to the network of the other Party and the charges for other services pursuant to the Agreement for Facilities-Based Network Interconnection for Transport and Termination of Telecommunications Traffic (CMRS-LEC Agreement) between MRTC and CINGULAR as follows:

1. TYPE 1 DIRECT INWARD DIAL SERVICE ("DID") RATES AND CHARGES

		Non	-recurring	Monthly	
a.	Charges for Type 1 DID Service per 24 digital trunks	\$	n/a	\$	n/a
b.	Charges for Type 1 DID Service per block of 100 numbers per 1 st block assign per occasion	\$	n/a	\$	n/a

2. CHARGES FOR TRANSPORT, TERMINATION AND SWITCHING of Telecommunications Traffic:

a.	Type 1 (per terminating minute of use):	\$ n/a	
b.	Type 2A (per terminating minute of use):	\$ 0.0198	
c.	Type 2B (per terminating minute of use):	\$	0.0198

d. Dedicated facilities and services

- per applicable MRTC tariff and discounted pursuant to the land to mobile factors set forth in Appendix A or as otherwise modified pursuant to this Agreement

3. THIRD PARTY TRAFFIC TRANSIT (billed to originating party)

a. Transit per minute \$ 0.004
 - per minute transiting MRTC's tandem facilities for origination by and termination to a non- MRTC end user but excluding interexchange carrier traffic.

EAST KENTUCKY NETWORK 101 TECHNOLOGY TRAIL IVEL, KY 41642 PHONE: (606) 874-7550 FAX: (606) 874-7551 EMAIL: INFO@EKN.COM WEBSITE: WWW.EKN COM



November 1, 2006

Elizabeth O'Donnell, Executive Director Kentucky Public Service Commission 211 Sower Blvd. PO Box 615 Frankfort, KY 40602 RECEIVED

NOV 0 2 2006 PUBLIC SERVICE COMMISSION

Re: Interconnection Agreement Between East Kentucky Network, LLC, d/b/a Appalachian Wireless, and Thacker-Grigsby Telephone Company, Gearheart Communications d/b/a Coalfields Telephone Company, Mountain Rural Telephone Cooperative, Peoples Rural Telephone Cooperative, and Foothills Rural Telephone Cooperative (Collectively, "Partners")

By Overnight Delivery

Dear Ms. O'Donnell:

I became aware that interconnection agreements negotiated between Appalachian Wireless and the Partners (identified above) had inadvertently failed to be filed with this Commission. Appalachian Wireless and the Partners entered into these Agreements effective August 2004 and the Agreements have been unchanged since that time. These agreements reflect the voluntary negotiations between Appalachian Wireless and each of the Partners, pursuant to §252(a) of the Telecommunications Act of 1996 ("Act"), and are being submitted to the Kentucky Public Service Commission pursuant to § 252(e) of the Act.

Please contact me at 800-438-2355 with any questions.

Sincerely,

Gerald Robinette General Manager/CEO

Enclosures

RECEIVED

AGREEMENT FOR FACILITIES-BASED NETWORK INTERCONNECTION AND 0 2 2006 RECIPROCAL COMPENSATION FOR TRANSPORT AND TERMINATION OF TELECOMMUNICATIONS TRAFFIC (CMRS-LEC AGREEMENT)

This Agreement, effective this <u>l</u> day of <u>August</u>, 2004, is made and entered into by and between East Kentucky Network, LLC d/b/a Appalachian Wireless, a limited liability company organized under the laws of the Commonwealth of Kentucky (hereinafter referred to as EKN) and Mountain Rural Telephone Cooperative Corporation, Inc. a corporation organized under the laws of the Commonwealth of Kentucky (hereinafter referred to as MRTC), as follows:

WITNESSETH:

WHEREAS, EKN is a Commercial Mobile Radio Services ("CMRS") provider licensed by the Federal Communications Commission ("FCC") to provide CMRS; and

WHEREAS, MRTC is a local exchange carrier ("LEC") providing telecommunications services in the Commonwealth of Kentucky; and

WHEREAS, EKN desires to connect its facilities to those of MRTC in accordance with the terms and conditions of this Agreement and interchange traffic for the provision of telecommunications service, and

WHEREAS, MRTC is willing to provide such connection and interchange traffic for the provision of telecommunications service as provided herein;

NOW, THEREFORE, in consideration of the premises hereinafter contained, MRTC and EKN hereby agree as follows:

- 1. DESCRIPTION OF SERVICE
- 1.1 This Agreement provides MRTC equipment, facilities and services (referred to as "Service") for the interconnection and interchange of domestic public cellular radio telecommunications trafficked between EKN and MRTC.
- 1.2 Service will be provided by an end office Type 1 interconnection arrangement as defined in Bell Communications Research publication TR-NPL-00145.
- 1.3 This Type 1 interconnection provides for the termination of EKN originated calls to directory numbers in the local calling area (including EAS) of the specific MRTC exchange(s) and for the origination of calls from directory numbers in the local calling area (including EAS) of the specific MRTC

exchange(s) that can be terminated directly to EKN customers via the connecting trunks provided pursuant to this Agreement.

1.4 Directory listings of EKN customers in MRTC directories are not included in the Service provided pursuant to this Agreement.

2. SERVICE PROVISION

- 2.1 Connecting trunks between any MRTC central office and the EKN Mobile Telephone Switching Office (MTSO) will be provided as mutually agreed to by the Parties.
- 2.2 Service will be provided by EKN placing an order to MRTC using the normal MRTC ordering procedures for connecting trunks between the MRTC central office and the EKN MTSO.
- 2.3 Signaling arrangements, digit out pulsing, answer and disconnect supervisory signaling and other equipment interconnection features will be as mutually agreed to by the Parties.

3. TROUBLE REPORTING, TESTING AND PROTECTION

- 3.1 In order to facilitate reporting of troubles and interruptions and to coordinate the restoration of Service provided to EKN by MRTC under this Agreement, MRTC will designate a Trouble Reporting Control Office (TRCO) and furnish to EKN a telephone number for such TRCO. Where possible, MRTC will provide EKN a seventy-two (72) hour advance notice of scheduled service interruptions affecting EKN operations.
- 3.2 When EKN reports a trouble or interrupted condition, it will first have used its best efforts to isolate the problem to the facilities of MRTC.
- 3.3 EKN and MRTC will make cooperative tests, as appropriate, to minimize trouble and interrupted conditions.
- 3.4 The characteristics and methods of operation of any circuits, facilities or equipment of EKN connected with circuits, facilities or equipment of MRTC pursuant to this Agreement shall not interfere with or impair other services of MRTC or its connecting and concurring carriers involved in such services, cause damage to their plant, impair the privacy of any communications carried over their facilities or create hazards to the employees of any of them or to the public.

3.5 If such characteristics or methods of operation are not in accordance with Paragraph 3.4 above, MRTC will notify EKN of such discrepancy and noncompliance. EKN shall work diligently to correct any discrepancy or noncompliance. EKN shall immediately cease and desist any operation that interferes with or impairs the normal provisioning of telephone service to MRTC customers.

4. RATES AND CHARGES

- 4.1 EKN is responsible for the payment of all rates, charges and deposits due to MRTC under the terms of this Agreement.
- 4.2 Charges for Service provided pursuant to this Agreement shall consist of:
- (a.) switched usage charges for terminating EKN traffic on the local exchange network,
- (b.) monthly recurring charges for connecting trunks between MRTC central offices and the EKN MTSO at the approved tariff rates in the intrastate access tariff of MRTC, and
- (c.) non-recurring and/or special construction charges as may be applicable to services or facilities requested by EKN.
- 4.3 Switched usage charges for the termination of EKN originated traffic interchanged with MRTC and destined to points on the local exchange network will be on an access minutes of use basis. Such traffic destined to points within the local calling scope of the MRTC central offices serving EKN will be at the rate of:

Switched Usage Rate: \$0.0150

- 4.4 In the event that terminating access minutes cannot be measured, either on a temporary or permanent basis, the Parties will negotiate an assumed monthly minutes of use for purposes of Paragraph 4.2.
- 4.5 Monthly recurring charges, non-recurring charges and special construction charges for connecting trunks, special construction and other services and facilities as requested by EKN, will be invoiced to EKN at tariff or other applicable rates in accordance with normal MRTC billing procedures. The charges for connecting trunks between West Liberty cell site and West Liberty Central Office are as shown on Exhibit No. 1, attached hereto and made a part hereof.

4.6 Exhibits to the Agreement may be added, deleted or modified as necessary to reflect changes in facilities requested, central office connections or changes in approved tariff rates.

5. DEPOSIT

Since EKN has established a satisfactory credit rating with MRTC, no deposit will be required for Service provided pursuant to this Agreement.

6. BILLING AND PAYMENT

- 6.1 MRTC will submit to EKN, no later than the tenth (10th) day of each month an invoice for the Service provided hereunder for the proceeding month pursuant to the rates and charges contained in Paragraph 4.
- 6.2 Payment is due upon receipt of invoice and considered past due in not received within thirty (30) days of the invoice date.
- 6.3 A delinquent charge of twelve percent (12%) per annum will be imposed on undisputed amounts past due.

7. MISCELLANEOUS

- 7.1 The performance of the Parties under this Agreement shall be excused by labor difficulties, governmental orders, civil commotions, acts of God and other circumstances beyond the reasonable control of the Parties.
- 7.2 Each Party agrees to indemnify and hold harmless the other Party for libel, slander, copyright, trademark or patent infringement arising from the provision of Service hereunder and claims for injuries or damages for the negligent or willful actions of the employees, agents, contractors or representatives of the indemnifying Party.
- 7.3 All information furnished by one Party to the other and identified as confidential by the furnishing Party, will not be distributed, provided or disclosed by the other Party except by order of a court or regulatory body of competent jurisdiction.
- 7.4 This Agreement may not be assigned by either Party without the written permission of the other Party, which shall not be unreasonably withheld.
- 7.5 All notices, demands, or requests which may be given by one Party to the other under this Contract (other than trouble reports and notice of interruption

pursuant to Paragraph 3) shall be in writing and shall be deemed to have been duly given on the date delivered in person or deposited, postage, prepaid, in the United States Mail via certified mail return receipt requested, or sent via telex, telefax or cable, and addressed as follows:

> Mountain Rural Telephone Cooperative Corp, Inc. Main Street **P.O. Box 399** West Liberty, KY 41472

And to EKN, addressed as follows:

East Kentucky Network, LLC d/b/a Appalachian Wireless P.O. Box 405 Prestonsburg, KY 41653

8. TERMINATION

- 8.1 The initial term of this Agreement shall be for one (1) year beginning with the effective date shown above and shall automatically renew for successive one (1) year terms unless terminated by either party upon sixty (60) days written notice prior to the expiration of any term, or as otherwise provided herein.
- 8.2 This Agreement shall terminate immediately upon the suspension, revocation or termination of the license or other authorization of EKN to provide Commercial Mobile Radio Services in the geographic area of MRTC.
- 8.3 This Agreement may be terminated by MRTC upon not less than thirty (30) days written notice to EKN, for failure to pay undisputed amounts past due MRTC pursuant to the provisions of this Agreement.
- 8.4 This Agreement may be terminated at any time mutual consent of both Parties and written notification thereof.

IN WITNESS WHEREOF, the Parties hereto execute this Agreement on this <u>23rd</u> day of <u>July</u>, 2004.

East Kentucky Network, LLC d/b/a Appalachian Wireless

Ву: 💆 Kama Magy

Printed: Laura Phipps


Title: _____ General Manager____

Mountain Rural Telephone Cooperative Corporation, Inc.

By: WA Gillum

Printed: W.A. Gillum

Title: <u>Heneral Manager</u>



RECEIVED

APR 1 6 2007 PUBLIC SERVICE COMMISSION RECEIVED

÷.

APR 1 6 2017 PUBLIC SERVICE COMMISSION

INTERCONNECTION AGREEMENT

1.59

BY AND BETWEEN

MOUNTAIN RURAL TELEPHONE COOPERATIVE CORPORATION, INC.

AND

SPRINT COMMUNICATIONS COMPANY L.P.

Attachment A

1. POINT OF INTERCONNECTION ("POI")

The Parties will establish a POI with respect to connection to the Mountain Rural tandem office pursuant to this Agreement. Parties may mutually agree to add or modify the POI.

Initial POI: V=6414 and H=2444

2. PRICING SCHEDULE

SERVICE

c.

CHARGE

- a. Reciprocal Compensation Tandem Interconnection Bill and Keep * End Office Termination Bill and Keep *
- b. Service Orders

When a Party (the "requesting Party") receives a Customer request to change service from the other Party but retain the Customer's same telephone number(s), the Requesting Party will submit a Local Service Request ("LSR") to the other Party to commence the process to effect the service change. The LSR charge will be billed to and paid by the Requesting Party as follows:

Local Service Request	\$20.00
Customer Service Request (CSR)	No charge
Directory Distribution - per book delivered	\$ 6.00

* Subject to revision pursuant to the terms of the Interconnection Agreement.

INTERCONNECTION AGREEMENT FOR TRANSPORT AND TERMINATION OF TRAFFIC

("CMRS-LEC AGREEMENT")

NOV 14 2008 PUBLIC SERVICE COMMISSION

•

Between

Mountain Rural Telephone Cooperative Corporation, inc.

and

Sprint Spectrum, L.P.

Page 1 of 1

Appendix B Schedule of Charges Pursuant to the Interconnection Agreement for Transport and Termination of Telecommunications Traffic (CMRS-LEC Agreement)

This Appendix specifies the rates for the Transport and Termination of traffic delivered by one Party to the network of the other Party pursuant to the Agreement as follows:

1. CHARGES FOR TRANSPORT, TERMINATION AND TANDEM SWITCHING for Subject Traffic: \$0.008393 / MOU

2. Charges for Access Transport, Access Termination and Access Tandem Switching for Inter-MTA Traffic:

Current LEC access tariffs in the proper jurisdiction apply.

3. Special Access Connecting Facilities:

Pursuant to Sections 5.2-5.3 of the Agreement, LEC will charge CMRS Provider special access rates pursuant to LEC's effective intrastate access tariff for the connecting facilities.

LEC will credit CMRS Provider for its portion of special access transport as provided in this Agreement.

Approved and executed this 5th day of November, 2008.

Mountain Rural Telephone Cooperative Corporation, Inc.

WA Sillum

Printed: W. A. G: Ilum

General Manager

Sprint Spectrum, L.P.

Printed: Gary B. Lindsey

Title: Director, Access Solutions

128347_1

Title:

Bv:



INTERCONNECTION AGREEMENT FOR TRANSPORT AND TERMINATION OF TRAFFIC

("CMRS-LEC AGREEMENT")

Between

Mountain Rural Telephone Cooperative Corporation, Inc.

and

Powertel/Memphis, Inc. and T-Mobile Central LLC

.

Pursuant to the Interconnection Agreement for Transport and Termination of Telecommunications Traffic (CMRS-LEC Agreement) Appendix B Schedule of Charges

This Appendix specifies the rates for the Transport and Termination of traffic delivered by one Party to the network of the other Party pursuant to the Agreement as follows:

1. CHARGES FOR TRANSPORT, TERMINATION AND TANDEM SWITCHING for Subject Traffic: \$0.008393 / MOU

2. Charges for Access Transport, Access Termination and Access Tandem Switching for Inter-MTA Traffic:

Current LEC access tariffs in the proper jurisdiction apply.

3. Special Access Connecting Facilities:

Pursuant to Sections 5.2-5.3 of the Agreement, LEC will charge CMRS Provider special access rates pursuant to LEC's effective intrastate access tariff for the connecting facilities.

LEC will credit CMRS Provider for its portion of special access transport as provided in this Agreement.

2008 rox day of ___ Approved and executed this 215°

Powertel/Memphis, Inc. and T-Mobile Central

By:_

Printed: Dave Mayo

Title: Vice President – Engineering Finance, Strategy & Development

Mountain Rural Telephone Cooperative Corporation No. By: Printed:

21.2

attor ner

T-Mobile Legal Approva

2106318v1 132907_1

Title:

INTERCONNECTION AGREEMENT FOR TRANSPORT AND TERMINATION OF TRAFFIC

("CMRS-LEC AGREEMENT")

Between

Mountain Rural Telephone Cooperative Corporation, Inc.

and

Verizon Wireless

Page 1 of 1

Appendix B Schedule of Charges Pursuant to the Interconnection Agreement for Transport and Termination of Telecommunications Traffic (CMRS-LEC Agreement)

This Appendix specifies the rates for the Transport and Termination of traffic delivered by one Party to the network of the other Party pursuant to the Agreement as follows:

1. CHARGES FOR TRANSPORT, TERMINATION AND TANDEM SWITCHING for Subject Traffic: \$0.008393 / MOU

2. Charges for Access Transport, Access Termination and Access Tandem Switching for Inter-MTA Traffic:

Current LEC access tariffs in the proper jurisdiction apply.

3. Special Access Connecting Facilities:

Pursuant to sections 5.2-5.3 of the Agreement, LEC will charge CMRS Provider special access rates pursuant to LEC's effective intrastate access tariff for the connecting facilities.

LEC will credit CMRS Provider for its portion of special access transport as provided in this Agreement.

St day of January, 2007.8 Approved and executed this

Cellco Partnership d/b/a Verizon Wireless, GTE Wireless of the Midwest Incorporated, and Kontucky PSA No. 1 Partnership Mountain Rural Telephone Cooperative Corporation, Inc.

and Kentucky RSA No. 1 Partnership hz_By: By: Selent 5. Oha Printed: Printed: Beth Ann Drohan Title: Area Vice President - Network Title:

2106279v1

<u>REQUESTNO.9</u>: Whatrate(s)doyouchargeforterminationofVolPcallsoriginatedby VolPproviders?

- OBJECTION:This request is overbroad and unduly burdensome, and seeks information
that is not reasonably calculated to lead to the discovery of admiss ible
evidence. The RLECs are not always aware when other carriers maybe
sending them VoIP calls originated by VoIP providers. Local traible
is typically addressed by an interconnection agreement, and any such
interconnection agreements are filed with and approved by the
Commission. Moreover, volumes and billings related to local traffic are
irrelevantto the subject matter of this proceeding. Without waiving these
objections, the RLECs respondas follows.
- Respondent: Angela Pennington, Office Manager, Mountain Rural Te lephone CooperativeCorporation
- Response: Traffic is billed as access to the Company resp onsible for the trunk group, with the exception of AT&Tfor which MOUs are adjuste dfor CMRS traffic.

<u>REQUESTNO.10</u> : HowmanyLifelineaccesslineswereprovidedbyyoufor	
	2011mostrecentdataavailable?

OBJECTION:This request is overly broad, unduly burdensome, and is not reasonably
calculatedtoleadtothediscoveryofadmissibleevidence. Moreover, the
numberofLifelinelinesprovidedbyanRLECisirrelevanttothes ubject
matterofthis proceeding. Thedatasought is competitively sensiti ve and
HIGHLY CONFIDENTIAL. Without waiving these objections, the
RLECsrespondasfollows.

Respondent: Angela Pennington, Office Manager, Mountain Rural Te lephone CooperativeCorporation

Response: 2010 2 2011 2

- **REQUESTNO.11:**For each year from 2001 through 2010, and for 2011 most recent data
available, provide, and in (a) thru (d) specifically identify and g
revenues inamatrix by (1) type of provider (CLEC/ILEC, mobilew
ireless
services provider, cable VolP services provider, and non-cable VolP
services provider), and by (2) each rate element billed. Plea
services identify
separately (if any) revenues from your non-ILEC affiliates.
 - (a) Total *intrastate,terminating* switchedaccessrevenuesbilled (includingnon-trafficsensitiverevenues)andMOUs;
 - (b) Total *intrastate, originating* switchedaccessrevenues billed (including non-traffic sensitive revenues) and MOUs;
 - (c) Total *interstate,terminating* switchedaccessrevenuesbilled (includingnon-trafficsensitiverevenues)andMOUs;
 - (d)Total *interstate,originating* switchedaccessrevenuesbilled (includingnon-trafficsensitiverevenues)andMOUs;
 - (e) Please provide the work papers for the rate elements, volumes, revenues and associated calculations for (a) through (d) above in electronic/Excel format. Please specify the unit of measure for each rate element (*e.g.*, MOU, circuit/month, line message, *etc.*). If the billing basis is not MOU, please provide the relevant quantities associated with each rate element.
- **OBJECTION:** This request is overly broad and unduly burdensome insofar as it see ks data for 11 years (most of which is not readily available), seeks segregation of data in a manner not kept by the RLECs in the ordina ry course of business, and relates to information that is publicly fil ed with and approved by the Commission and/or the FCC. Moreover, this request seeks information not reasonably calculated to lead to the discovery of admissible evidence insofar as it seeks information regarding int erstate revenues. The RLECs also object to the extent that this reques t seeks informationregardinganyaffiliatesthatarenotapartytot hisproceeding. The data sought is competitively sensitive and HIGHLY CONFIDENTIAL. Without waiving these objections, the RLECs respond asfollows.
- Respondent: Angela Pennington, Office Manager, Mountain Rural Te lephone CooperativeCorporation
- **Response:** (a) Datanotreadilyavailable.

- (b)Datanotreadilyavailable.
- (c) Datanotreadilyavailable.
- (d)Datanotreadilyavailable.
- (e) Datanotreadilyavailable.

REQUESTNO.12: For 2010, and for 2011 most recent data available, for you and your non- ILEC affiliates (if any), please provide the following:		
	(a) TotalKentucky <i>intrastate</i> originatingandterminatingswitchedMOUs and access expenditures paid to other providers (<i>i.e.</i> , ILECs and CLECs,excludingpaymentstoanyofyouraffiliates).Please provide paymentstoeachcarrierandgroupbyILECsandCLECsseparately;	
	(b) TotalKentucky <i>interstate</i> originatingandterminatingswitchedMOUs and access expenditures paid to other providers (<i>i.e.</i> , ILECs, and CLECs, excluding any of your affiliates). Please provide payme ntsto each carrier and group by ILECs and CLECs separately.	
	(c)Pleaserespondto(a)and(b)forthetraffic(excluded above) between youandyourKentuckyaffiliates.	
<u>OBJECTION:</u>	This request is overly broad and unduly burdensome insofar as it see ks data in a manner not kept by the RLECs in the ordinary course of business. Moreover, this request seeks information not reasonably calculated to lead to the discovery of admissible evidence insofar as it seeks information regarding interstate traffic. The RLECs a lso object to the extent that this request seeks information regarding any aff iliates that are not a party to this proceeding. The data sought is competiti vely sensitive and HIGHLY CONFIDENTIAL. Without waiving these objections, the RLECs respondas follows.	
Respondent:	Angela Pennington, Office Manager, Mountain Rural Te lephone CooperativeCorporation	
Response:	Notapplicable.	

- **REQUESTNO.13:** Please provide separate estimates of the percentage of termina ting intercarrier traffic you and your parent companies and affiliates receive both in Kentucky and nationwide that lacks sufficient call detail or signaling information to either (a) identify the carrier fina ncially responsible for intercarrier charges or (b) apply the proper compe nsation regime for interstate access, intrastate access, and reciprocal compensation (suchtrafficisgenerally and collectively knownas "phantom traffic".)
- OBJECTION:This request is overly broad and unduly burdensome insofar as it seeksdata in a manner not kept by the RLECs in the ordinary course of
business. The RLECs also object to the extent that this request seeksinformationregardinganyaffiliatesthatarenotapartytothisproceeding.The data sought is competitively sensitive and HIGHLY
CONFIDENTIAL. Withoutwaivingtheseobjections, the RLECs respond
asfollows.
- Respondent: Angela Pennington, Office Manager, Mountain Rural Te lephone CooperativeCorporation
- Response: Noestimate.

REQUESTNO.14:	What is your practice for determining the intercarrier compe nsation applicable to traffic that lacks sufficient information to otherwi seidentify
	the traffic's proper intercarrier compensation regime? Cite all your
	intrastate and interstate tariffs, interconnection agreements, or other
	relevant sources that determine what intercarrier compensation sc heme shouldapplytosuchtraffic.
OBJECTION:	This request is unduly burdensome, as well as vague and ambiguous,
	insofarasitdoesnotspecifythemannerinwhichunidentifiabletra ffichas
	beendeliveredtotheRLECs, and given the multitude of manners in which
	traffic of this nature could be delivered (including, perhaps, without the
	RLECs even knowing it is being delivered), it is impossible to desc ribe
	howthetrafficmaybejurisdictionalized, as each instance woul dlikelybe
	reviewed by the RLECs on a case-by-case basis to determine the
	appropriate and consistent categorization of such traffic. Without waiving
	theseobjections, the RLECs respondes follows.
Respondent:	Angela Pennington, Office Manager, Mountain Rural Te lephone CooperativeCorporation
Response:	TheCompanybillseverythingtothefacilityowner withtheexception of wireless traffic, which is billed by wireless carrier.

- **<u>REQUESTNO.15</u>**: Please provide your estimate of the percentage of your termina ting intercarriertraffic,bothfortrafficsentorreceivedby youinKentucky,for which the compensation regime (interstate access, intrastate access, or reciprocalcompensation)ismischaracterized.
- OBJECTION:This request is unduly burdensome, as well as vague and ambiguous,
insofarasitdoesnotspecifythemannerinwhichunidentifiabletraffichas
been delivered to the RLECs or mischaracterized by the originat
ing or
deliveringcarrier. Giventhemultitudeofmannersinwhichtraffi
cofthis
nature could be delivered (including, perhaps, without the RLECs even
knowing it is being delivered) or mischaracterized, it is imposs
ible to
formulate a response to this request. The data sought is competit
ively
sensitive and HIGHLY CONFIDENTIAL. Without waiving these
objections,theRLECsrespondasfollows.
- Respondent: Angela Pennington, Office Manager, Mountain Rural Te lephone CooperativeCorporation
- Response: Noestimate.

REQUESTNO.16:	Have you, your parent companies and/or affiliates filed any appea	ls of
	FCCOrdersthatestablishedyourinterstateswitchedaccessrates?	

- Moreover, this requests eeks information not reasonably calculated tolead **OBJECTION:** to the discovery of admissible evidence insofar as it seeks informa tion regarding interstate traffic. This request is overly broad and unduly burdensome insofar as the RLECs may not have kept detailed records of theappellateactionsofthevariousnationalorganizationswithwhic hthey are associated. This request is also unduly burdensome because, in the eventthereareany such appeals, those appeals would be matters of public record. The RLECs also object to the extent that this request se eks informationregardinganyaffiliatesthatarenotapartytot hisproceeding. Withoutwaivingtheseobjections, the RLECs respondas follows.
- Respondent: Angela Pennington, Office Manager, Mountain Rural Te lephone CooperativeCorporation

Response:	No.
-----------	-----

REQUESTNO.17:	Have you ever made a claim or appeal in any forum that your ex isting	
	interstateswitchedaccessratesarenotcompensatoryorare confiscatory?	
	Please list every instance where such claim or appeal was made, provide	
	all evidence supporting such claim, and indicate the result of the related challengeorappeal (ifany)?	
<u>OBJECTION:</u>		
Degnandante	objections, the RLEC srespond as follows.	
Respondent:	Angela Pennington, Office Manager, Mountain Rural TelephoneCooperativeCorporation	
Response:	No.	

REQUESTNO.18:	Regarding the origination and termination of landlin	ne toll traffi	c in
	Kentucky:		

- (a) Does the function provided by you for interstate originating and terminating switched access service materially differ from functionality provided for your intrastate originating and terminat switched access service? If so, identify and describe each ma difference in detail, and quantify the cost difference caused by purportedmaterial difference.
- (b) Doesthe functionality you use to provide terminating switched a ccess services, either for interstate or intrastate toll calls, m aterially differ from the functionality you use to provide local call termination for which either the FCC adopted reciprocal compensation charge or loc al interconnection charge applies? If so, identify and describe each material difference indetail, and quantify the cost difference aused by each purported material difference.
- (c) Doesthefunction you perform to provide terminating switched a ccess services, either for interstate or intrastate calls, mater ially differ from the function you use to terminate VOIP originated calls? If so, identify and describe each material difference, and quantify the cost difference caused by each purported material difference.
- (d) Doesthefunction you perform to provide terminating switched acc ess services, either for interstate or intrastate calls, mater ially differ from the function you use to terminate intraMTA wireless calls, eithe r interstate or intrastate? If so, identify and describe each ma difference, and quantify the cost difference caused by each purpor ted material difference.

OBJECTION: Thisrequestisoverlybroadandisnotreasonablycalculatedtole adtothe discovery of admissible evidence. This request seeks information regarding the RLECs interstate access rates, which are i rrelevant to the subject matter of this proceeding. Moreover, inter- and intrastat e access rates are not comparable because interstate services involve expl icitcost recovery mechanisms outside of the rate, while intrastate servi cesinclude cost recovery within the rate itself. This request is also vague and ambiguous insofar as the meanings of the different phrases "function provided by you,""functionality you use to provide," and "function you perform" are unclear. Without waiving these objections, the RLECs respondasfollows.

Respondent: Angela Pennington, Office Manager, Mountain Rural Te lephone CooperativeCorporation

Response:	(a) No.
_	(b)No.
	(c) No.
	(d)No.

REQUESTNO.19:	Do you or any of your parent companies or affiliates in any oth er state mirror your interstate and intrastate access rates or any i ndividual rate elements? Also, are you subject to any future mirroring (<i>e.g.</i> , by an order that requires phased-in mirroring)?	
	(a) Please list all states where you or an affiliate compa ny mirror these ratesorrateelements;	
	(b)Please describe and identify (by docket number, relevant statute section, or other similar type of identifier) the proceedings or legislation that led you or an affiliate entity to mirror thes list the applicable docket numbers or codecitations;	
	(c) Please state whether you or your affected affiliate entity appealed any order of any state commission or challenged any statute involved in (a) or (b) above. If yes, identify each appeal or challenge.	
	(d) If the answer to (c) indicates "yes," what was the result of the related appeal or challenge?	
<u>OBJECTION:</u>	TION: This request is overly broad, unduly burdensome, and seeks information that is not reasonably calculated to lead to the discovery of admiss ib evidence insofar as it seeks information related to other states. The RLECs also object to the extent that this request seeks information regarding any affiliates that are not a party to this proce eding. Moreover the word "mirror" is unduly vague and ambiguous in the context of complicated access reform plans. Moreover, any appeals sought in subsection (c) are matters of public record, for which it would be undul burdensome for the RLECs to respond. This request is overly broad and unduly burdensome insofar as the RLECs may not have kept detailed records of the appellate actions of the various national organizations with which they are associated. Without waiving these objections, the RL respondas follows.	
Respondent:	Angela Pennington, Office Manager, Mountain Rural Te lephone CooperativeCorporation	
Response:	No. No. (a) Notapplicable. (b) Notapplicable. (c) Notapplicable. (d) Notapplicable.	

REQUESTNO.20:	Haveyoueverfiledapleading with the FCC indicating your support for a
	unified interstate and intrastate rate? If yes, provide such fil ingoracite to
	obtainthedocumentifpubliclyavailable.
OBJECTION:	This request seeks information not reasonably calculated to le ad to the discoveryof admissible evidence insofarasits eeks information egarding interstate traffic. This request is overly bread and unduly burden some
	interstate traffic. This request is overly broad and unduly burdensome insofar as the RLECs may not have kept detailed records of the F CC actions of the various national organizations with which they are
	associated. This request is also unduly burden some because, in thee vent there are any such FCC actions, those claims or appeals would be matters
	ofpublicrecord.Withoutwaivingtheseobjections,theRLECsrespondas follows.
Respondent:	Angela Pennington, Office Manager, Mountain Rural Te lephone CooperativeCorporation
Response:	No.

REQUESTNO.21:	Do you provide intrastate toll and interstate toll services in K entucky? If not, do you have an affiliate that provides those services? If so, provi de then a mesof the affiliate and the type of service they provide.
<u>OBJECTION:</u>	This request seeks information not reasonably calculated to le discoveryof admissible evidence insofarasits eeks information egarding interstate traffic. The RLECs also object to the extent tha t this request seeks information regarding any affiliates that are not a part y to this proceeding. Without waiving these objections, the RLECs respond as follows.
Respondent:	Angela Pennington, Office Manager, Mountain Rural Te lephone CooperativeCorporation
Response:	No.
	Mountain Rural Telephone Cooperative Corporationd/b/a Mountain RuralLongDistance.

REQUESTNO.22:	For each year from 2001 through 2010, and for 2011 most recent data available, for you and your affiliate (if any), please provide the following :		
	(a) TotalKentucky	intrastate tollMOUsand	revenues;
	(b)TotalKentucky	<i>interstate</i> tollMOUsandr	revenues
OBJECTION:	This request is overly broad and unduly burdensome insofar as it see ks data for 11 years, most of which is not readily available. This request is also not reasonably calculated to lead to the discovery of admissible evidence insofar as it seeks data related to interstate traf fic, which is irrelevantto the subject matter of this proceeding. The RLECs a lso object to the extent that this request seeks information regarding any affiliates that are not a party to this proceeding. The data sought is compet itively sensitive and HIGHLY CONFIDENTIAL. Without waiving these objections, the RLECs respondas follows.		
Respondent:	Angela Pennington, Office Manager, Mountain Rural Te lephone CooperativeCorporation		
Response:	(a)	IntrastatetollMOUs	Intrastaterevenues
	2006 2007 2008 2009 2010 YTD2011	notavailable notavailable 1 1 1 9 9	notavailable notavailable \$1 \$9 \$9 \$9 \$3
	(b)	InterstatetollMOUs	Interstaterevenues
	2006 2007 2008 2009 2010 YTD2011	notavailable notavailable 2 2 2 2 2	notavailable notavailable \$3 \$2 \$2

REQUESTNO.23:	Doyouhaveanyelasticitystudiesforlocalortollservices?Ifso,pl ease producecopiesofthose.
<u>OBJECTION:</u>	This request is overly broad and unduly burdensome insofar as it see ks datarelated to local or interstate traffic. The phrase "el asticity studies for local or toll services" is also vague and ambiguous. The RLECs also object to the extent that this request seeks information regarding any affiliates that are not a party to this proceeding. The data sought is competitively sensitive and HIGHLY CONFIDENTIAL. Without waiving these objections, the RLECs respondes follows.
Respondent:	Angela Pennington, Office Manager, Mountain Rural Te lephone CooperativeCorporation
Response:	No.

- **<u>REQUESTNO.24</u>**: Provide the total amount of revenues and volumes for retail vertical services for each year from 2001 through 2010, and for 2011 most recent dataavailable.
- OBJECTION:This request is overly broad and unduly burdensome insofar as it seeksdatafor 11 years, most of which is not readily available, andinsofar as itseeks data related to local or interstate traffic. The term"retail verticalservices" is also vague and ambiguous. The data sought is competitivelysensitive and HIGHLY CONFIDENTIAL.Without waiving theseobjections, the RLEC srespond as follows.

Respondent: Angela Pennington, Office Manager, Mountain Rural T elephone CooperativeCorporation

Response:	2006	\$
_	2007	5
	2008	5
	2009	5
	2010	5
	YTD2011	\$

REQUESTNO.25:	Provide a schedule reflecting your local rates for residential and business customers by rategroup from 1985 to the present.
<u>OBJECTION:</u>	This request is overly broad, unduly burdensome, and is not reasonably calculated to lead to the discovery of admissible evidence insofar as it seeks 26 years of data regarding local service. The RLECs f urther object that their local rates are filed with and approved by the Commi ssion. Without waiving these objections, the RLECs respondes follows.
Respondent:	Angela Pennington, Office Manager, Mountain Rural Te lephone CooperativeCorporation
Response:	Residential–1985-2008–allexchanges \$9.38
	Business–1985-2008–allexchanges \$16.38
	Residential–2009-present–allexchanges \$10.63
	Business–2009-present–allexchanges \$17.63
	Rate increase due to inclusion of Touch Tone service into b asic local rate.

Respectfullysubmitted,

JohnE.Selent EdwardT.Depp StephenD.Thompson **DINSMORE&SHOHLLLP** 101SouthFifthStreet 2500NationalCityTower Louisville,Kentucky40202 (502)540-2300(Telephone) (502)585-2207(Facsimile) *CounseltotheRLECs*

VERIFICATIONPAGETOFOLLOW

CERTIFICATEOFSERVICE

In accordance with Ordering Paragraph No. 5 of the Commission's March 10, 2011 Order, this is to certify that Mountain Rural's June 10, 2011 elect ronic filing is a true and accurate copy of the documents to be filed in paper medium; that he electronic filing has been transmitted to the Commission on June 10, 2011; that an original and one copy of the filing will be delivered to the Commission on June 10, 2011; and that, on June 10, 2011, electronic mail notification of the electronic filing will be provided through the Comm system.

CounseltotheRLECs

856869v1