COMMONWEALTHOFKENTUCKY BEFORETHEPUBLICSERVICECOMMISSION

IntheMatterof:

ANINVESTIGATIONINTOTHE)INTRASTATESWITCHEDACCESSRATES)OFALLKENTUCKYINCUMBENTAND)COMPETITIVELOCALEXCHANGE)CARRIERS)

ADMINISTRATIVE CASENO. 2010-00398

BALLARDRURAL'SRESPONSESTOMAY2,2011DATAREQUESTS

Ballard Rural Telephone Cooperative Corporation, Inc., by counsel, and pursuant to the March 10, 2011 procedural order (the "Order") entered by the Public Service Commission of the Common wealth of Kentucky (the "Commission") in this matter, here by responds to the following initial data requests propounded upon it by Verizon, ¹ Windstream, ² TWTC/Level 3/PAETEC, ³ and AT&T. ⁴

Responses to these data requests are contained in the following sec tions of this document,

with each section being numbered in accordance with these rved requests.

- SectionI:May2,2011DataRequestsfromVerizon ;
- SectionII:May2,2011DataRequestsfromWindstream ;
- SectionIII:May2,2011DataRequestsfromTWTC/Level3/PAETEC ;and
- SectionIV:May2,2011DataRequestsfromAT&T.

Services(collectively, "TWTC/Level3/PAETEC"). ⁴BellSouthTelecommunications, Inc.d/b/aAT&TKent

ucky,AT&TCommunicationsoftheSouthCentralStat es, DistanceService,andTCGOhio(collectively,"AT&T ").

¹MCImetro Transmission Access Transmission Services LLC d/b/a Verizon Access Transmission Services, MC I Communications Services, Inc. d/b/a Verizon Busines sServices, Bell Atlantic Communications, Inc. d/b/ a Verizon Long Distance, NYNEX Long Distance Company d/b/a Verizon Enterprise solutions, TTI National, Inc., TeleconnectLongDistanceService&Systemsd/b/aT elecom*USA and VerizonSelectServices, Inc. (colle ctively, "Verizon").

²WindstreamKentuckyEast,LLCandWindstreamKentu ³ tw telecom, llc, Level 3 Communications, LLC, and

LLC,BellSouthLongDistance,Inc.d/b/aAT&TLong

ckyWest,LLC(collectively,"Windstream"). U.S. LEC of Tennessee L.L.C. d/b/a PAETEC Business

I.

MAY2,2011DATAREQUESTSFROMVERIZON

- **REQUESTNO.1:** Please identify the last time your Kentucky intrastates witch edaccess rates were changed and the proceeding in which they were changed. If the change was pursuant to a tarifffiling and not a formal procee ding, please identify the tarifffiling. If your Kentucky intrastates witch edaccess rates have remained constant since initially being established, please i dentify the date and the proceeding in which they were established.
- OBJECTION:This request is overly broad, unduly burdensome, and is not reasonably
calculated to lead to the discovery of admissible evidence. This request
seeks publicly available information contained in Commission orders or
tariffs filed with and approved by the Commission. Such information
speaksforitself.Withoutwaivingtheseobjections,theRLECsrespondas
follows.

<u>RESPONDENT:</u> Stephen Jones, Regulatory & Marketing Manager, Ballard Rural TelephoneCooperativeCorporation,Inc.

<u>RESPONSE</u>: TheCompany'sintrastateswitchedaccessrateswerelas tchangedon November1,1999pursuanttotarifffilingTFS1999-01105.

<u>REQUESTNO.2:</u>	Please identify all of the rate elements in your current Kentucky intrastate switched access rates, including but not limited to any Carrier Common Line ("CCL") rate element.
<u>OBJECTION:</u>	The RLECs object that this request seeks publicly available information contained in Commission orders or tariffs filed with and approved by the Commission. Such information speaks for itself. Without waiving the objections, the RLECs respondes follows.
<u>RESPONDENT:</u>	Stephen Jones, Regulatory & Marketing Manager, Ballard Rural TelephoneCooperativeCorporation,Inc.
RESPONSE:	NTSR(Non-TrafficSensitiveRevenue) InfoSurcharge(per100MOU)-Originating+Terminating LocalSwitching-Originating+Terminating 800DBQBasic 800DBQVerticalFeatures RIC-TandemOriginating+Terminating TandemSwitchedFacility TandemSwitchedTermination TandemSwitchingOriginating+Terminating DirectTrunkedFacility(VGTwo-Wire) DirectTrunkedFacility(VGTwo-Wire) DirectTrunkedTermination(VGFwo-Wire) DirectTrunkedTermination(VGFour-Wire) DirectTrunkedTermination(VGFour-Wire) DirectTrunkedTermination(VGFour-Wire) EntranceFacility(VGFour-Wire) DirectTrunkedTermination(DS1) EntranceFacility(DS1) DirectTrunkedFacility(DS3) DirectTrunkedFacility(OC3) DirectTrunkedFacility(OC3) DirectTrunkedFacility(OC3) DirectTrunkedFacility(OC12) DirectTrunkedFacility(OC12) MultiplexingDS3toDS1 MultiplexingDS1toVoice CustomerNodeOC12 CustomerNodeOC12 CustomerNodeOC12
	CustomerPremisesPortOC3

CustomerPremisesPortSTS-1 CustomerPremisesPortDS3 CustomerPremisesPortDS1 Add/DropMultiplexing-PerPortOC3 Add/DropMultiplexing-PerPortDS3 Add/DropMultiplexing-PerPortDS1

<u>REQUESTNO.3:</u> Please identify your intrastate and interstate rate associa ted with each rate elementidentified in Request No.2.

OBJECTION:This request is overly broad, unduly burdensome, and is not reasonably
calculated to lead to the discovery of admissible evidence. To the e xtent
that this request seeks information regarding the RLECs inters
such request is irrelevant to the subject of this proceeding. This request
seeks publicly available information contained in Commission orders or
tariffs filed with and approved by the Commission. This request fur
ther seeks publicly available information contained in tariffs filed with and
approved by the FederalCommunicationsCommission("FCC"). Without
waiving the seebjections, the RLECs respondas follows.

<u>RESPONDENT:</u> Stephen Jones, Regulatory & Marketing Manager, Ballard Rural TelephoneCooperativeCorporation,Inc.

- . . .

- . . .

RESPONSE:		<u>Intrastate</u>	Interstate
	NTSR(Non-TrafficSensitiveRevenue)	\$6.31	N/A
	InfoSurcharge(per100MOU)-Originatin	ng+Terminating	<u>r</u>
		\$0.016100	\$0.038000
	LocalSwitching-Originating+Terminati	ng	
		\$0.021178	\$0.022139
	800DBQBasic	\$0.005400	\$0.005400
	800DBQVerticalFeatures	\$0.005900	\$0.006000
	RIC-TandemOriginating+Terminating	\$0.012515	N/A
	TandemSwitchedFacility	\$0.000189	\$0.000237
	TandemSwitchedTermination	\$0.000933	\$0.001232
	TandemSwitchingOriginating+Termina	nting	
		\$0.003507	\$0.003117
	DirectTrunkedFacility(VGTwo-Wire)	\$2.70	\$3.40
	DirectTrunkedTermination(VGTwo-W	ire)	
		\$27.08	\$34.10
	EntranceFacility(VGTwo-Wire)	\$37.83	\$47.64
	DirectTrunkedFacility(VGFour-Wire)	\$2.70	\$3.40
	DirectTrunkedTermination(VGFour-W	/ire)	
		\$27.08	\$34.10
	EntranceFacility(VGFour-Wire)	\$60.53	\$76.23
	DirectTrunkedFacility(DS1)	\$19.14	\$15.97
	DirectTrunkedTermination(DS1)	\$94.38	\$82.88
	EntranceFacility(DS1)	\$176.82	\$233.16
	DirectTrunkedFacility(DS3)	\$131.77	\$139.15
	DirectTrunkedTermination(DS3)	\$525.64	\$532.21
	EntranceFacility(DS3)	\$2,051.19	\$2,128.88

DirectTrunkedFacility(OC3)	\$140.00	\$148.58
DirectTrunkedTermination(OC3)	\$484.49	\$552.75
EntranceFacility(OC3)	\$1,361.19	\$2,165.36
DirectTrunkedFacility(OC12)	\$280.00	\$186.49
DirectTrunkedTermination(OC12)	\$1,807.00	\$1,203.50
EntranceFacility(OC12)	\$2,656.80	\$2,260.21
MultiplexingDS3toDS1	\$474.31	\$484.36
MultiplexingDS1toVoice	\$183.12	\$187.00
CustomerNodeOC3	\$495.00	\$502.80
CustomerNodeOC12	\$1,430.00	\$1,452.55
CustomerPremisesPortOC3	\$150.00	\$154.00
CustomerPremisesPortSTS-1	\$195.00	\$198.08
CustomerPremisesPortDS3	\$195.00	\$198.08
CustomerPremisesPortDS1	\$50.00	\$50.78
Add/DropMultiplexing-PerPortOC3	\$150.00	\$154.00
Add/DropMultiplexing-PerPortDS3	\$100.00	\$101.57
Add/DropMultiplexing-PerPortDS1	\$40.00	\$40.63

<u>REQUESTNO.4</u>: Please identify the interstate and intrastate tariffs support ing the rates identifiedinRequestNo.2.

- **<u>OBJECTION:</u>** TheRLECsobjectthatthisrequestisundulyburdensomebecauseit seeks publicly available information contained in Commission orders or tariff s filed with and approved by the Commission. Without waiving these objections, theRLECs respondas follows.
- **<u>RESPONDENT:</u>** Stephen Jones, Regulatory & Marketing Manager, Ballard Rural TelephoneCooperativeCorporation,Inc.
- RESPONSE:The Company is an Issuing Carrier of the F.C.C No. 5 InterstateAccess Service Tariff filed by the National Exchange Carrier
Association("NECA"),Inc.effectiveJuly1,2010.e

The Company is an Issuing Carrier of the PSCKYNo.2A IntrastateAccess Service Tariff filed by Duo County Telephone CooperativeCorporation, Inc.effectiveNovember1, 1999.ve

- **REQUESTNO.5:** Please identify whether your Kentucky intrastate switched ac cess rates contain any charges or other recovery for any Non-Traffic Sensi tive Revenue Requirement ("NTSRR"). If so, please identify the rat e or amount of your NTSRR charges, fully describe how they are assesse d (*e.g.*, on a monthly or per minute basis), and identify the intrastate switched access rate elements containing or reflecting any NTSRR chargesorrecovery.
- **<u>OBJECTION:</u>** TheRLECsobjectthatthisrequestisundulyburdensomebecausei tseeks publicly available information contained in Commission orders or tariff s filed with and approved by the Commission. Without waiving these objections,theRLECsrespondasfollows.

<u>RESPONDENT:</u> Stephen Jones, Regulatory & Marketing Manager, Ballard Rural TelephoneCooperativeCorporation,Inc.

<u>RESPONSE:</u> TheCompanydevelopedanNTSRrateperterminatingratedac cessminute by dividing its annual NTS Revenue Requirement by the tota l terminating ratedaccessminutesforallcustomers.

The monthly NTSR charge for each customer is determined bymultiplyingthe NTSR rate per terminating rated access minute by each customer'smonthly terminating rated access minutes.h

The annual total of the monthly NTSR billing to each customer is adjustedto an amount that is equal to the Company's annual NTSRevenueRequirementmultiplied by the customer's annual percent distribution.

- **REQUESTNO.6:** Please identify what percentage of your total Kentucky intrast at eswitched access revenues for each of 2008, 2009 and 2010 were derived from NTSSR charges or recovery.
- **<u>OBJECTION:</u>** The data sought is competitively sensitive and HIGHLY CONFIDENTIAL. Withoutwaivingtheseobjections, the RLEC srespond as follows.
- **<u>RESPONDENT:</u>** Stephen Jones, Regulatory & Marketing Manager, Ballard Rural TelephoneCooperativeCorporation,Inc.
- RESPONSE:
 2008
 1

 2009
 6

 2010
 6

- **<u>REQUESTNO.7:</u>** Please identify what percentage of your total Kentucky intrastate switched for each of 2008, 2009 and 2010 were derived from intrastate switched access charges.
- **<u>OBJECTION:</u>** This request is overly broad and is not reasonably calculated to le adto the discovery of admissible evidence. The data sought is competitively sensitive and HIGHLY CONFIDENTIAL. Without waiving these objections, the RLECs respondes follows.
- **<u>RESPONDENT:</u>** Stephen Jones, Regulatory & Marketing Manager, Ballard Rural TelephoneCooperativeCorporation,Inc.

RESPONSE:	2008	1
	2009	2
	2010	2

- **<u>REQUESTNO.8:</u>** Please identify what percentage of your total revenues for e ach of 2008, 2009 and 2010 were derived from (i) intrastate switched access charg es and(ii) interstates witched access charges.
- **<u>OBJECTION:</u>** This request is overly broad and is not reasonably calculated to le adto the discovery of admissible evidence. To the extent that this request seeks information regarding the RLECs' interstate rates, such request is irrelevant to the subject of this proceeding. The data sought is competitively sensitive and HIGHLY CONFIDENTIAL. Without waiving these objections, the RLECs respond as follows.

<u>RESPONDENT:</u> Stephen Jones, Regulatory & Marketing Manager, Ballard Rural TelephoneCooperativeCorporation,Inc.

RESPONSE:	2008	(i)	6.	(ii)	9
	2009	(i)	1	(ii)	7
	2010	(i)	1	(ii)	5

REQUESTNO.9: Please identify what percentage of your total revenues for e ach of 2008, 2009and2010werederived from the federal universal service fund.

OBJECTION:This request is overly broad and is not reasonably calculated to le
discovery of admissible evidence. To the extent that this request
seeks
information regarding the federal Universal Service Fund ("USF"), such
request is irrelevant to the subject of this proceeding. The datas
ought is
competitively sensitive and HIGHLY CONFIDENTIAL. Without
waiving the seobjections, the RLEC srespond as follows.

<u>RESPONDENT:</u> Stephen Jones, Regulatory & Marketing Manager, Ballard Rural TelephoneCooperativeCorporation,Inc.

RESPONSE:	2008	2
	2009	2
	2010	2

REQUESTNO.10:	Please identify the rate(s) you charge for basic local ex that term is defined by KRS 278.541(1).	change service, as
<u>OBJECTION:</u>	This request seeks publicly available information Commission or dersor tariffsfiled with and approved by the Such information speaks for itself. Without waiving the RLECs respondes follows.	theCommis sion.
<u>RESPONDENT:</u>	Stephen Jones, Regulatory & Marketing Manager TelephoneCooperativeCorporation,Inc.	r, Ballard Rural
RESPONSE:		
	Servicetype	Rate
	<u>Residential-Bandana,Barlow,Gage,LaCenter</u> <u>&Wickliffe(rotary)</u>	
	LifelineSurcharge	\$0.08
	TRS/TAPSurcharge	\$0.04
	BasicService	\$4.90
	EUCL	<u>\$6.50</u>
		\$11.52
	<u>Residential-Bandana,Barlow,Gage,LaCenter</u> <u>&Wickliffe</u>	
	LifelineSurcharge	\$0.08
	TRS/TAPSurcharge	\$0.04
	BasicService	\$7.40
	EUCL	<u>\$6.50</u>
		\$14.02
	<u>Residential-Heath(rotary)</u>	* • • • •
	LifelineSurcharge	\$0.08
	TRS/TAPSurcharge BasicService	\$0.04 \$6.25
	EUCL	
		<u>\$6.50</u> \$12.87
	Residential-Heath	φ12.07
	LifelineSurcharge	\$0.08
	TRS/TAPSurcharge	\$0.04
	BasicService	\$8.75
	EUCL	<u>\$6.50</u>
		\$15.37

<u>Residential-Kevil(rotary)</u>	
LifelineSurcharge	\$0.08
TRS/TAPSurcharge	\$0.04
BasicService	\$6.65
EUCL	\$6.50
	\$13.27
<u>Residential-Kevil</u>	·
LifelineSurcharge	\$0.08
TRS/TAPSurcharge	\$0.04
BasicService	\$9.15
EUCL	\$6.50
	\$15.77
Residential-(rotary)	
LifelineSurcharge	\$0.08
TRS/TAPSurcharge	\$0.04
BasicService	\$4.90
EUCL	<u>\$6.50</u>
	\$11.52
Residential-	
LifelineSurcharge	\$0.08
TRS/TAPSurcharge	\$0.04
BasicService	\$7.40
EUCL	<u>\$6.50</u>
	\$14.02
Business(Single-Line)(rotary)	
LifelineSurcharge	\$0.08
TRS/TAPSurcharge	\$0.04
BasicService	\$7.30
EUCL	<u>\$6.50</u>
	\$13.92
Business(Multi-Line)(rotary)	
LifelineSurcharge	\$0.08
TRS/TAPSurcharge	\$0.04
BasicService	\$7.30
EUCL	<u>\$9.20</u>
	\$16.62
Business(Single-Line)	40.00
LifelineSurcharge	\$0.08
TRS/TAPSurcharge BasicService	\$0.04
BasicService	\$9.80

EUCL	
EUCL	<u>\$6.50</u>
	\$16.42
Business(Multi-Line)	
LifelineSurcharge	\$0.08
TRS/TAPSurcharge	\$0.04
BasicService	\$9.80
EUCL	\$9.20
	\$19.12
Business(Single-Line)-Heath	
LifelineSurcharge	\$0.08
TRS/TAPSurcharge	\$0.04
BasicService	\$13.50
EUCL	<u>\$6.50</u>
	\$20.12
Business(Multi-Line)-Heath	
LifelineSurcharge	\$0.08
TRS/TAPSurcharge	\$0.04
BasicService	\$13.50
EUCL	\$9.20
	\$22.82
Business(Single-Line)-Kevil	
LifelineSurcharge	\$0.08
TRS/TAPSurcharge	\$0.04
BasicService	\$13.75
EUCL	<u>\$6.50</u>
	\$20.37
Business(Multi-Line)-Kevil	
LifelineSurcharge	\$0.08
TRS/TAPSurcharge	\$0.04
BasicService	\$13.75
EUCL	\$9.20
	\$23.07
	,

- **<u>REQUESTNO.11:</u>** Please identify the total number of access lines you had in Kentuc ky as of December 31,2008, December 31,2009 and December 31,2010.
- **<u>OBJECTION:</u>** The data sought is competitively sensitive and HIGHLY CONFIDENTIAL. Withoutwaivingtheseobjections, the RLEC srespond as follows.
- **<u>RESPONDENT:</u>** Stephen Jones, Regulatory & Marketing Manager, Ballard Rural TelephoneCooperativeCorporation,Inc.

<u>RESPONSE:</u> asofDecember31,2008 asofDecember31,2009 asofDecember31,2010



MAY2,2011DATAREQUESTSFROM WINDSTREAMKENTUCKYEASTANDWINDSTREAMKENTUCKYWEST

II.

WINDSTREAM

<u>REQUESTNO.1</u> :	PleaseprovideunredactedcopiesofExhibits1-14toyourcommentsfi lea inthisdocketonApril15,2011.	1
<u>OBJECTION:</u>	The data sought has already been filed with the Commission. The data sought is competitively sensitive and HIGHLY CONFIDENTIAL. Withoutwaiving these objections, the RLECs respondes follows.	a
RESPONDENT:	Stephen Jones, Regulatory & Marketing Manager, Ballard Rural TelephoneCooperativeCorporation,Inc.	
RESPONSE:	Seeobjectionabove.	

III.

MAY2,2011DATAREQUESTSFROMTWTC, LEVEL3COMMUNICATIONS,ANDPAETEC

<u>REQUESTNO.1:</u> Stateyourswitchedaccessminutes,bymonth,forthepastfiveyears.

- **OBJECTION:**This request is overly broad, unduly burdensome, and is not reasonably
calculatedtoleadtothediscoveryofadmissibleevidence. Itisalsovague
salsovague
and ambiguous in that it states no federal or state jurisdiction for
the
switched access minutes. The data sought is competitively sensitive and
HIGHLY CONFIDENTIAL.HIGHLY CONFIDENTIAL.Without waiving these objections, the
RLECsrespondasfollows.
- **<u>RESPONDENT:</u>** Stephen Jones, Regulatory & Marketing Manager, Ballard Rural TelephoneCooperativeCorporation,Inc.

<u>RESPONSE:</u> Intrastate switched access minutes not available by month. T otal switchedaccessminutesprovidedbyyear.

 2006
 3

 2007
 2

 2008
 2

 2009
 2

 2010
 1

<u>REQUESTNO.2:</u> Provide your average interstate and intrastate switched access charges per minute, by month for the past five years.

OBJECTION:This request is overly broad, unduly burdensome, and is not reasonably
calculated to lead to the discovery of admissible evidence. To the e xtent
that this request seeks information regarding the RLECs inters
such request is irrelevant to the subject of this proceeding. The data
sought is competitively sensitive and HIGHLY CONFIDENTIAL.
Without waiving the seobjections, the RLECs respondas follows.

<u>RESPONDENT:</u> Stephen Jones, Regulatory & Marketing Manager, Ballard Rural TelephoneCooperativeCorporation,Inc.

	2006	2007	2008	2009	2010
Jan					
Feb					
Mar					
Apr					
May					
Jun					
Jul					
Aug					
Sep					
Oct					
Nov					
Dec					

<u>RESPONSE:</u> Averageinterstateswitchedaccesschargesperminutebymonth:

Average intrastate switched access charges per minute by mon th not available. Total average intrastate switched access charges per minute by year provided.



<u>REQUESTNO.3:</u> For 2010, what was your company's total intrastate switched access revenue, by rate element, from all recurring switched access state elements billed (including switched dedicated elements that are priced on a for a lat-rate basis)?

- **<u>OBJECTION:</u>** This request is overly broad and is not reasonably calculated to le adto the discovery of admissible evidence. The data sought is competitively sensitive and HIGHLY CONFIDENTIAL. Without waiving these objections, the RLECs respondes follows.
- **<u>RESPONDENT:</u>** Stephen Jones, Regulatory & Marketing Manager, Ballard Rural TelephoneCooperativeCorporation,Inc.
- RESPONSE:NTSR(Non-TrafficSensitiveRevenue)
InfoSurcharge(per100MOU)-Orig+Term
LocalSwitching-Orig+Term
RIC-TandemOriginating+Terminating
TandemSwitchingOrig+Term
DirectTrunkedFacility(DS1)
DirectTrunkedTermination(DS1)
DirectTrunkedFacility(DS3)
DirectTrunkedTermination(DS3)
MultiplexingDS3toDS1



<u>REQUESTNO.4:</u> For each rate element identified in Request #3 above, provide the intrastatebilleddemandforeachrateelementfor2010.

OBJECTION:This request is overly broad and is not reasonably calculated to le
discovery of admissible evidence. This request is vague and ambig
uous
insofar as the meaning of the term "billed demand" is not certai
n. The
data sought is competitively sensitive and HIGHLY CONFIDENTIAL
Without waiving the seobjections, the RLEC srespond as follows.

<u>RESPONDENT:</u> Stephen Jones, Regulatory & Marketing Manager, Ballard Rural TelephoneCooperativeCorporation,Inc.

Response:NTSR(Non-TrafficSensitiveRevenue)
InfoSurcharge(per100MOU)-Orig+Term
LocalSwitching-Orig+Term
RIC-TandemOriginating+Terminating
TandemSwitchingOrig+Term
DirectTrunkedFacility(DS1)
DirectTrunkedTermination(DS1)
DirectTrunkedFacility(DS3)
DirectTrunkedTermination(DS3)
MultiplexingDS3toDS1



Directtrunkquantitiescannotbederivedduetojurisdictionalan d/or billingpercentagefactorswhichvarybycarrierandtrunkgroup.

<u>REQUESTNO.5:</u> Identify any differences in rate structure between your interstate and intrastateswitchedaccesstariffs.

OBJECTION: This request is overly broad and is not reasonably calculated to le adto the discovery of admissible evidence. This request seeks information regarding the RLECs interstate access rates, which are i rrelevant to the subject of this proceeding. Moreover, inter-and intrastate access states are not comparable because interstate services involve explicit cost recovery mechanisms outside of the rate, while intrastate services include cost recovery within the rate itself. Without waiving these objections, the RLECs responds follows.

<u>RESPONDENT:</u> Stephen Jones, Regulatory & Marketing Manager, Ballard Rural TelephoneCooperativeCorporation,Inc.

<u>RESPONSE:</u> DuoCountyAccessTariff&NECAhavethesameratestructure.

DuoCountyAccessTariffincludesachargeforNon-TrafficS ensitive Revenue.ThisrateisnotincludedintheCompany'sInterstateTariff .

<u>REQUESTNO.6:</u> Provide a comparison of your interstate and intrastate switched access ratesbyrateelementfor2009and2010.

OBJECTION: This request is overly broad, unduly burdensome, and is not reasonably calculatedtoleadtothediscoveryofadmissibleevidence. Thisre questis vagueand ambiguous because the scope of the requested "comparison" i S unstated. This request seeks publicly available information contained in tariffs filed with the Commission and the FCC. To the extent t hat this request seeks information regarding the RLECs' interstate acce ss rates. such request is irrelevant to the subject matter of this proce eding. Moreover, inter- and intrastate access rates are not comparable because interstate services involve explicit cost recovery mechanisms outside of the rate, while intrastate services include cost recovery withi n the rate itself.Withoutwaivingtheseobjections,theRLECsrespondasfollows.

<u>RESPONDENT:</u> Stephen Jones, Regulatory & Marketing Manager, Ballard Rural TelephoneCooperativeCorporation,Inc.

<u>RESPONSE:</u> Seeresponsebelow.

	Jan1,2009-Jun30,	Jun30,	Jul1,2009-Jun30,	-Jun30,	Jul1,2010-Dec31,	-Dec31,
	2009	60	20	2010	20	2010
	Intrastate	Interstate	Intrastate	Interstate	Intrastate	Interstate
NTSR(Non-TrafficSensitiveRevenue)	\$6.31 \$-		\$6.31 \$-		\$6.31 \$-	
InfoSurcharge(per100MOU)-Orig+Term	\$0.016100 \$0.027100	7100	\$0.016100	\$0.032100	\$0.016100	\$0.038000
LocalSwitching-Orig+Term	\$0.021178 \$0.0	\$0.016851	\$0.021178	\$0.013218	\$0.021178	\$0.022139
800DBQBasic	\$0.005400 \$0	\$0.005600	0.005400	\$0.005400	0.005400	\$0.005400
800DBQVerticalFeatures	\$0.005900 \$0	\$0.006100	\$0.005900	\$0.006000	\$0.005900	\$0.006000
RIC-TandemOriginating+Terminating	\$0.012515 \$-		\$0.012515	\$-	\$0.012515	\$-
TandemSwitchedFacility	\$0.000189 \$0	\$0.000182	0.000189	\$0.000203	\$0.000189	\$0.000237
TandemSwitchedTermination	\$0.000933 \$0	\$0.000946	\$0.000933	\$0.001055	\$0.000933	\$0.001232
TandemSwitchingOrig+Term	\$0.003507 \$0.	\$0.002315	\$0.003507	\$0.002744	\$0.003507	\$0.003117
DirectTrunkedFacility(VGTwo-Wire)	\$2.70 \$3.13		\$2.70 \$3.53	3	\$2.70 \$3.40	0
DirectTrunkedTermination(VGTwo-Wire)	\$27.08 \$31.46		\$27.08 \$3!	\$35.48	\$27.08 \$34	\$34.10
EntranceFacility(VGTwo-Wire)	\$37.83 \$43.95	10	\$37.83 \$49	\$49.56	\$37.83 \$47	\$47.64
DirectTrunkedFacility(VGFour-Wire)	\$2.70 \$3.13		\$2.70 \$3.53	3	\$2.70 \$3.40	0
DirectTrunkedTermination(VGFour-Wire)	\$27.08 \$31.46		\$27.08 \$3!	\$35.48	\$27.08 \$34	\$34.10
EntranceFacility(VGFour-Wire)	\$60.53 \$70.32	2	\$60.53 \$79	\$79.30	\$60.53 \$70	\$76.23
DirectTrunkedFacility(DS1)	\$19.14 \$15.75	10	\$19.14 \$10	\$16.70	\$19.14 \$15	\$15.97
DirectTrunkedTermination(DS1)	\$94.38 \$81.75	10	\$94.38 \$80	\$86.69	\$94.38 \$82	\$82.88
EntranceFacility(DS1)	\$176.82 \$23	\$230.00	\$176.82 \$	\$243.89	\$176.82 \$2	\$233.16
DirectTrunkedFacility(DS3)	\$131.77 \$137.26	.26	\$131.77 \$	\$145.55	\$131.77 \$1	\$139.15
DirectTrunkedTermination(DS3)	\$525.64 \$525.00	.00	\$525.64 \$	\$\$56.71	\$525.64 \$5	\$532.21
EntranceFacility(DS3)	\$2,051.19 \$2	\$2,100.00	\$2,051.19	\$2,226.86	\$2,051.19	\$2,128.88
DirectTrunkedFacility(OC3)	\$140.00 \$146.50	.50	\$140.00 \$	\$155.35	\$140.00 \$1	\$148.58
DirectTrunkedTermination(OC3)	\$484.49 \$545.00	.00	\$484.49 \$	\$\$77.92	\$484.49 \$5	\$\$52.75
EntranceFacility(OC3)	\$1,361.19 \$2	\$2,135.00	\$1,361.19	\$2,263.97	\$1,361.19	\$2,165.36
DirectTrunkedFacility(OC12)	\$280.00 \$293.00	00.	\$280.00 \$	\$194.98	\$280.00 \$1	\$186.49
DirectTrunkedTermination(OC12)	\$1,807.00 \$1	\$1,890.91	\$1,807.00	\$1,258.31	\$1,807.00	\$1,203.50

EntranceFacility(OC12)	\$2,656.8	2,656.80 $$2,780.16$	\$2,656.80	\$2,656.80 \$2,363.14	\$2,656.80	\$2,656.80 \$2,260.21
MultiplexingDS3toDS1	\$474.31	174.31 \$477.57	\$474.31 \$506.42	\$\$06.42	\$474.31 \$484.36	\$484.36
MultiplexingDS1toVoice	\$183.12	83.12 \$184.38	\$183.12 \$195.52	\$195.52	\$183.12 \$187.00	\$187.00
CustomerNodeOC3	\$495.00	495.00 \$495.75	\$495.00 \$525.70	\$\$25.70	\$495.00 \$\$02.80	\$\$02.80
CustomerNodeOC12	\$1,430.0	1,430.00 \$1,432.18	\$1,430.00	1,430.00 $1,518.70$	\$1,430.00	1,430.00 $1,452.55$
CustomerPremisesPortOC3	\$150.00	50.00 \$150.22	\$150.00 \$159.29	\$159.29	\$150.00 \$154.00	\$154.00
CustomerPremisesPortSTS-1	\$195.00	[95.00 \$19 \$.30	\$195.00 \$207.10	\$207.10	\$195.00 \$198.08	\$198.08
CustomerPremisesPortDS3	\$195.00	[95.00 \$19 \$.30	\$195.00 \$207.10	\$207.10	\$195.00 \$198.08	\$198.08
CustomerPremisesPortDS1	\$50.00 \$50.07	\$50.07	\$50.00 \$53.09	\$53.09	\$50.00 \$50.78	\$50.78
Add/DropMultiplexing-PerPortOC3	\$150.00 \$150.22	\$150.22	\$150.00 \$159.29	\$159.29	\$150.00 \$154.00	\$154.00
Add/DropMultiplexing-PerPortDS3	\$100.00	00.00 ± 100.15	\$100.00 \$106.20	\$106.20	\$100.00 \$101.57	\$101.57
Add/DropMultiplexing-PerPortDS1	\$40.00 \$40.06	540.06	\$40.00 \$42.48	\$42.48	\$40.00 \$40.63	\$40.63

REQUESTNO.7:	Provideayear-endincomestatementandbalancesheetforyourcom forthepastfiveyears.	pany
OBJECTION:	This request is overly broad, unduly burdensome, and is not reasonably calculated to lead to the discovery of admissible evidence. This information is publicly available at the Commission. Without waiving theseobjections, the RLECs respondes follows.	r >
<u>RESPONDENT:</u>	Stephen Jones, Regulatory & Marketing Manager, Ballard Rura TelephoneCooperativeCorporation,Inc.	l
RESPONSE:	Seeresponseattached.	

Balance Sheet Accounts - Sched III Page 1 (Ref Page: 1)

	Amount (c)
Current Assets	
Cash and Equivalents (1120)	\$7,515,315.49
Receivables (1170)	\$2,335,080.11
Allowance for Doubtful Accounts (1171)	\$0.00
Inventories (1220)	\$383,557.83
Prepayments (1280)	\$285,509.93
Other Current Assets (1350)	\$0.00
Non-Regulated Investments (1406)	\$235,532.14
Other Noncurrent Assets (1410)	\$3,194,723.24
Deferred Maintenance and Retirements (1438)	\$0.00
Other Jurisdictional Assets - Net (1500)	\$0.00
Total Current Assets	\$13,949,718.74

Balance Sheet Accounts - Sched III Page 2-4 (Ref Page: 2)

	Beg Bal (c)	Additions (d)	Retirements (e)	Transfer (f)	End Bal (g)
Telephone Plant					
Telephone Plant in Service (2001)	\$26,128,024.22	\$218,050.38	\$114,494.86	\$0.00	\$26,233,302.42
Property Held for Future Telephone Use (2002)	\$0.00				
Tele. Plant Under Construct Short Term (2003)	\$3,151,535.04	\$1,963,171.58	\$84,201.35	\$0.00	\$5,030,505.27
Tele. Plant Under Construct Long Term (2004)	\$0.00				
Telephone Plant Adjustment (2005)	\$0.00				
Nonoperating Plant (2006)	\$0.00				
Goodwill (2007)	\$0.00				
Total Telephone Plant	\$29,279,559.26	\$2,181,221.96	\$198,696.21	\$0.00	\$31,263,807.69
Land and Support Assets					
Land (2111)	\$88,508.91	\$0.00	\$0.00	\$0.00	\$88,508.91
Motor Vehicles (2112)	\$514,556.61	\$108,584.23	\$90,104.23	\$0.00	\$533,036.61
Aircraft (2113)	\$0.00				
Tools and Other Work Equipment (2114)	\$367,259.43	\$13,837.84	\$0.00	\$0.00	\$381,097.27
Buildings (2121)	\$1,883,469.55	\$19,399.38	\$0.00	\$0.00	\$1,902,868.93
Furniture (2122)	\$167,166.43	\$5,837.42	\$0.00	\$0.00	\$173,003.85
Office Equipment (2123)	\$219,385.54	\$11,406.63	\$0.00	\$0.00	\$230,792.17
General Purpose Computers (2124)	\$1,059,139.93	\$7,766.14	\$0.00	\$0.00	\$1,066,906.07
Total Land and Support Assets	\$4,299,486.40	\$166,831.64	\$90,104.23	\$0.00	\$4,376,213.81
Central Office - Switching					
Non-Digital Switching (2211)	\$0.00				

Balance Sheet Accounts - Sched III Page 2-4 (Ref Page: 2)

	Beg Bal (c)	Additions (d)	Retirements (e)	Transfer (f)	End Bal (g)
Digital Electronic Switching 2212)	\$5,797,613.58	\$0.00	\$0.00	\$0.00	\$5,797,613.58
otal Central Office - Switching	\$5,797,613.58	\$0.00	\$0.00	\$0.00	\$5,797,613.58
otal Operator Systems (2220)	\$0.00				
Central Office - Transmission					
Radio Systems (2231)	\$0.00				
Circuit Equipment (2232)	\$3,057,546.51	\$0.00	\$0.00	\$0.00	\$3,057,546.51
otal Central Office ranmission	\$3,057,546.51	\$0.00	\$0.00	\$0.00	\$3,057,546.51
nformation Origination ermination					
Station Apparatus (2311)	\$38,477.14	\$0.00	\$0.00	\$0.00	\$38,477.14
Customer Premise Wire (2321)	\$0.00				
arge PBX (2341)	\$0.00				
Public Telephone Terminal Equipment (2351)	\$0.00				
Other Terminal Equipment 2362)	\$0.00				
otal Information Origin ermination	\$38,477.14	\$0.00	\$0.00	\$0.00	\$38,477.14
Cable and Wire Facilities					
Poles (2411)	\$553,395.14	\$1,995.91	\$400.59	\$0.00	\$554,990.46
verial Cable (2421)	\$2,320,632.54	\$7,056.98	\$6,368.09	\$0.00	\$2,321,321.43
Inderground Cable (2422)	\$19,121.22	\$0.00	\$0.00	\$0.00	\$19,121.22
Buried Cable (2423)	\$9,907,726.26	\$37,651.11	\$15,899.27	\$0.00	\$9,929,478.10
Submarine and Deep Sea Cable (2424)	\$0.00				
ntrabuilding Network Cable 2426)	\$0.00				

Balance Sheet Accounts - Sched III Page 2-4 (Ref Page: 2)

	Beg Bal (c)	Additions (d)	Retirements (e)	Transfer (f)	End Bal (g)
Aerial Wire (2431)	\$125,533.21	\$4,514.74	\$0.00	\$0.00	\$130,047.95
Conduit Systems (2441)	\$0.00				
Total Cable and Wire Facilities Assets	\$12,926,408.37	\$51,218.74	\$22,667.95	\$0.00	\$12,954,959.16
Amortizable Assets					
Amortizable Tangible Assets (2680)	\$0.00				
Capital Leases (2681)	\$0.00				
Leasonhold Improvements (2682)	\$0.00				
Total Amortizable Assets	\$0.00				
Intangibles (2690)	\$8,492.22	\$0.00	\$0.00	\$0.00	\$8,492.22
Total Tele. Plant in Service 2001	\$26,128,024.22	\$218,050.38	\$112,772.18	\$0.00	\$26,233,302.42

Balance Sheet Accounts - Sched III Page 5a (Ref Page: 4)

	Amount
Depreciation and Amortization	
Accumulated Depreciation (3100)	\$15,336,161
Accumulated Depreciations - Held for Future Telecom. Use (3200)	
Accumulated Depreciation - Nonoperating (3300)	
Accumulated Amortization - Capitalized Leases (3410)	
Total Depreciation and Amortization	\$15,336,161
Net Telephone Plant	\$15,927,645
Total Assets	\$29,877,364

Balance Sheet Accounts - Sched III Pages 5-6 (Ref Page: 5)

	Amount
Current Liabilities	
Current Accounts and Notes Payable (4000)	\$44,627.96
Customer's Deposits (4040)	\$52,909.00
Income Taxes - Accured (4070)	
Other Taxes - Accrued (4080)	\$69,035.88
Net Current Deferred Operating Income Taxes (4100)	\$0.00
Net Current Deferred Nonoperating Income Taxes (4110)	\$0.00
Other Current Liabilities (4130)	\$276,954.15
Total Current Liabilities	\$443,526.99
Long Term Debt and Funded Debt (4200)	\$11,692,698.60
Other Liabilities and Deferred Credits	
Other Long Term Liabilities and Deferred Credits (4300)	\$398,732.28
Unamortized Operating Investment Tax Credits - Net (4320)	\$0.00
Unamortized Nonoperating Investment Tax Credits - Net (4330)	\$0.00
Net Noncurrent Deferred Operating Income Taxes (4340)	\$0.00
Net Deferred Tax Liability Adjustments (4341)	
Net Noncurrent Deferred Nonoperating Income Taxes (4350)	
Deferred Tax Regulatory Liability (4361)	
Other Jurisdictional Liabilities/Deferred Credits - Net (4370)	
Total Other Liabilities and Deferred Credits	\$398,732.28
Capital Stock (4510)	\$70,868.00
Additional Paid-In Capital (4520)	
Treasury Stock (4530)	
Other Capital (4540)	\$4,579,949.57
Retained Earnings (4550)	\$12,691,589.11
Total Stockholders` Equity	\$17,342,406.68
Total Liabilities and Stockholder`s Equity	\$29,877,364.55

Balance Sheet Accts - Retained Earnings Sched III pg 5 (Ref Page: 6)

	Amount	
Retained Earnings (Beg of Yr)		\$16,012,516.99
Net Income		\$1,926,977.91
Dividends Declared		
Capital Credit Rotations		(\$5,247,905.79)
Miscellaneous Debits*		
Miscellaneous Credits*		
Retained Earnings (End of Year)		\$12,691,589.11
* Explain any individual item over \$10,000		

Income Statement Accounts - Sched VI pg 1 (Ref Page: 1)

	Amount (c)
Local Network Servcie	
Basic Area Revenue (5001)	\$927,296.32
Private Line Revenue (5040)	
Other Basic Area Revenue (5060)	
Total Local Network Service Revenues	\$927,296.32
Network Access Service Revenues	
End User Revenue (5081)	\$499,948.94
Switched Access Revenue (5182)	\$2,522,288.92
Special Access Revenue (5083)	\$337,162.14
Total Network Access Revenue	\$3,359,400.00
Long Distance Message Revenue (5100)	\$14,747.81
Miscellaneous Revenue (5200)	\$518,104.71
Directory Revenue (5230)	\$61,774.04
Non-Regulated Operating Revenue (5280)	\$0.00
Uncollectible Revenue (5300)	\$23,176.57
TOTAL OPERATING REVENUE	\$4,858,146.31

Income Statement - Operating Exp - Plant Specfic - Sched VI pg 2 (Ref Page: 2)

	Total (c)
Plant Specific Operation Expense	
Motor Vehicle Expense (6112)	\$1,095.06
Aircraft Expense (6113)	\$0.00
Tools and Other Work Equipment Expense (6114)	\$0.00
Total Network Support Expenses	\$1,095.06
Land and Building Expense (6121)	\$89,956.52
Furniture and Artworks Expense (6122)	\$0.00
Office Equipment Expense (6123)	\$4,513.41
General Purpose Computers Expense (6124)	\$6,934.94
Total Support Expense	\$101,404.87
Non-Digital Switching Expense (6211)	\$0.00
Digital Electronic Expense (6212)	\$253,580.12
Total Central Off. Switch. Exp	\$253,580.12
Operator System Expense (6220)	\$0.00
Radio System Expense (6231)	\$0.00
Circuit Equipment Expense (6232)	\$2,767.90
Total Central Off. Trans. Exp.	\$2,767.90
Station Apparatus Expense (6311)	\$0.00
Large PBX Expense (6341)	\$0.00
Public Tele. Terminal Equipment (6351)	\$0.00
Other Terminal Equipment Expense (6362)	\$0.00
Total Info. Org. Term. Equip	\$0.00
Poles Expense (6411)	\$25,032.69
Aerial Cable Expense (6421)	\$147,432.17
Underground Cable Expense (6422)	\$0.00
Buried Cable Expense (6423)	\$191,381.30
Submarine and Deep Sea Cable (6424)	\$0.00

Income Statement - Operating Exp - Plant Specfic - Sched VI pg 2 (Ref Page: 2)

	Total (c)
Intrabuilding Network Cable Expense (6426)	\$0.00
Aerial Wire Expense (6431)	\$902.68
Conduit Systems Expense (6441)	\$0.00
Total Cable and Wire Expense	\$364,748.84
Total Plant Spc. Expense	\$723,596.79

Income Statement - Operating Exp - Plant NonSpecfic - Sched VI pg 3 (Ref Page: 3)

Pant held for hture Telephone use (6611)S0.00Provisioning Expense (6512)\$1.993.45Total other PPE Expense\$1.993.45Power Expense (6531)\$22.591.95Network Administration Expense (6532)\$12.365.65Plant Operations Administration Expense (6534)\$12.365.65Total Network Ops Expense (6535)\$13.162.49Total Network Ops Expense (6561)\$15.42.305.96Depreciations Expense (6562)\$15.42.305.90Depreciation Expense - Telecomm Plant in Service (6561)\$1.542.305.90Depreciation Expense - Telecomm Plant in Service (6562)\$0.00Anoritzation - Tangbibe (6563)\$1.542.305.90Total Depreciation Administration Expense\$1.542.305.90Depreciation Expense - Telecomm Plant in Service (6562)\$0.00Anoritzation - Tangbibe (6564)\$0.00Anoritzation - Tangbibe (6564)\$0.00Total Depreciation ad Amonitzation Expense\$1.542.303.90Total Depreciation ad Amonitzation Expense\$1.542.303.90Total Depreciation ad Amonitzation Expense\$1.542.303.90Total Depreciation ad Amonitzation Expense\$1.542.303.90Total Depreciation Expense\$1.542.303.90Total Markeng		Total (c)
Provisioning Expanse (6512)\$1,993,45Total other PPE Expanse\$1,993,45Power Expanse (6531)\$62,691,05Network Administration Expanse (6532)\$12,365,876Tasting Expanse (6533)\$12,365,877,88Plant Operations Administration Expanse (6534)\$14,240,217Expanses (6535)\$13,162,49Total Network Ops Expanse\$167,687,68Access Expanse (6540)\$70,434,58Depreciation Expanse, Folgont Plant in Service (6561)\$14,642,303,90Depreciation Expanse - Property Held for Future Telecom Use (6562)\$10,024Anorization - Tangbie (6563)\$10,024Anorization - Intangbie (6564)\$10,024Total Depreciation ad Amorization Expanse\$1,542,303,90Total Depreciation adses (6611)\$10,024Product Adventising (6613)\$3,021,102,101Customer Operation Services (6621)\$10,024Customer Operation Services (6621)\$10,024Nother Services (6622)\$10,024,171,102Customer Services (6623)\$10,024,171,102Customer Services (6623)\$10,024,171,102Customer Services (6621)\$10,024,171,102Customer Services (6622)\$10,024,171,102Customer Services (6623)\$32,784,671,102Customer Services (6623)\$32,784,671,102Customer Services (6623)\$32,784,671,102Customer Services (6623)\$32,784,671,102Customer Services (6623)\$32,784,671,102Customer Services (6623)\$32,784,671,102Customer Services (6623)\$32,784,671,102<	Plant NonSpecific Operating Expense	
Total other PPE Expense\$1,993,45Power Expense (6531)\$62,597,68Testing Expense (6532)\$25,357,68Testing Expense (6533)\$12,365,65Pant Operations Administration Expense (6534)\$74,209,71Engineering Expense (6535)\$13,162,40Total Network Ope Expense\$167,667,68Access Expense (6540)\$1,542,303,99Depreciation Expense (6561)\$1,542,303,99Depreciation Expense - Property Held for Future Telecom Use (6562)\$0,00Anorization - Tangble (6563)\$1,00Anorization - Tangble (6563)\$1,00Anorization - Other\$0,00Call Depreciation advancization Expense\$1,542,303,99Dotal Depreciation - Manugble (6563)\$0,00Anorization - Other\$0,00Call Depreciation - Manugble (6564)\$1,00,20Call Depreciation - Spense\$1,00,20Total Park MonSpecific Expense\$1,00,20Call Depreciation - Spense\$1,00,20Call Depreciation - Spense\$1,00,20Call Depreciation - Spense\$1,00,20Total Park MonSpecific Expense\$1,00,20Call Depreciation - Spense\$1,00,20Call Compresion Spense\$1,00,20Product Advertising (6613)\$2,00Nuture Spense\$1,00,27Call Compresion Spenses (662)\$100,27,115Cult Compresion Spenses (662)\$100,27,115Cult Compresion Spenses (662)\$100,27,115Cult Compresion Spenses (662)\$100,27,115Cult Compresion Spenses (662)\$100,27,115 <td>Plant held for future Telephone use (6511)</td> <td>\$0.00</td>	Plant held for future Telephone use (6511)	\$0.00
Power Expanse (6531)\$62,591 /98Network Administration Expense (6532)\$25,357.68Teating Expense (6533)\$12,365.85Piant Operations Administration Expense (6534)\$74,208.71Engineering Expense (6535)\$13,162.49Total Network Ops Expense\$167,687.68Access Expense (6540)\$70,434.58Depreciation Expense - Property Held for Future Tolecom Use (6562)\$10,000Amortization - Expense - Property Held for Future Tolecom Use (6562)\$000Amortization - Other\$000Total Depreciation Expense\$1,642,303.99Total Plent NonSpecific Expense\$1,642,303.99Total Completion Services (6621)\$2,021,401Total Marketing Expense\$3,022,401,501	Provisioning Expense (6512)	\$1,993.45
NetworkSeparationsSeparationsTesting Expense (6532)S12,365,85Plant Operations Administration Expense (6534)S74,200,71Engineering Expense (6535)S13,162,49Total Network Ops ExpenseS187,687,687Access Expense (6540)S70,434,58Depreciation Expense - Telecomm Plant in Service (6561)S1,542,303,39Depreciation Expense - Property Held for Future Telecom Use (6562)S1000Anortization - Tangbile (6563)S000Anortization - Tangbile (5564)S000Total Depreciation and Amortization ExpS1,542,303,99Total Plant NonSpecific ExpenseS1,802,419,70Product Management and Sales (6611)S000Product Management and Sales (6611)S000Product Management and Sales (6621)S000Customer Operation Services (6621)S000Number Services (6621)S102,671,55Customer Services (6623)S127,846,57Tatal Services (5623)S127,846,57Tatal Services (5623)S1237,846,57Tatal Services (5623)S1237,846,57Tatal Services (5623)S1237,846,57Tatal Services (5623)S1237,846,57Tatal Services (5	Total other PPE Expense	\$1,993.45
Testing Expense (653) \$12,265.85 Plant Operations Administration Expense (6534) \$74,209,71 Engineering Expense (6535) \$13,162.49 Total Network Ops Expense \$187,687.68 Access Expense (6540) \$70,434.58 Depreciation Expense - Telecomm Plant in Service (6561) \$1,542,303.99 Depreciation Expense - Property Held for Future Telecom Use (6562) \$0.00 Amoritzation - Tangible (6563) \$0.00 Amoritzation - Intangible (6564) \$0.00 Amoritzation - Other \$0.00 Total Pereciation Expense - Property Held For Future Telecom Use (655.2) \$1,542,303.99 Cols Depreciation and Amoritzation Expense - Property Held For Future Telecom Use (656.2) \$0.00 Amoritzation - Intangible (656.3) \$1,002.00 Amoritzation - Other \$1,002.00 Total Depreciation and Amoritzation Expense \$1,002.419.00 Customer Operations Expense \$1,002.00 Product Advertising (6f13) \$3,212.41 Total Marketing Expense \$3,002.01 Product Advertising (6f21) \$0.00 Number Services (6621) \$102.671.55 Customer Services (6623)	Power Expense (6531)	\$62,591.95
Part Operations Administration Expense (6534)574.209.71Engineering Expense (6535)\$13.162.40Total Network Ops Expense\$187.667.68Access Expense (6540)\$70.434.58Depreciation Expense - Telecomm Plant in Service (6561)\$1.542.303.99Depreciation Expense - Trelecom Use (6562)\$0.00Amorization - Tangble (6563)\$0.00Amorization - Tangble (6563)\$0.00Amorization - Intangble (6563)\$0.00Amorization - Other\$0.00Total Depreciation Expense\$1.542.303.99Total Depreciation and Amorization Epx\$1.542.303.90Total Parent NonSpecific Expense\$1.542.303.90Total Parent Seles (6611)\$0.00Product Advertising (6613)\$3.212.41Total Marketing Expense\$3.212.41Call Completion Services (6621)\$0.00Nutber Services (6622)\$1.02.671.55Customer Services (6623)\$32.74.85.75Total Services (5623)\$32.74.85.75Total Services (5623)\$32.74.85.75Total Services (5623)\$32.74.85.75Total Services (5623)\$32.74.85.75Total Services (5623)\$32.74.85.75Total Services (5623)\$340.617.25Total Services (5623)\$340.617.25 <tr <td="">\$340.</tr>	Network Administration Expense (6532)	\$25,357.68
Engineering Expense (6535) \$131,62,49 Total Network Ops Expense \$167,687,687 Access Expense (6540) \$70,434,58 Depreciation Expense - Telecomm Plant in Service (6551) \$1,542,303.99 Depreciation Expense - Property Held for Future Telecom Use (6562) \$000 Anortization - Tangible (6563) \$000 Anortization - Intangible (6564) \$000 Anortization - Other \$000 Total Depreciation and Amortization Epx \$1,542,303.99 Total Plant NonSpecific Expense \$1,842,303.99 Total Plant NonSpecific Expense \$1,842,303.99 Total Plant NonSpecific Expense \$1,842,303.99 Product Management and Sales (6611) \$000 Product Advertising (6613) \$3,212.41 Total Marketing Expense \$3,212.41 Call Completion Services (6621) \$000 Number Services (6621) \$3,000 Number Services (6622) \$102,671.65 Customer Services (6623) \$227,48.67 Total Services (6623) \$232,48.67	Testing Expense (6533)	\$12,365.85
Total Network Ops Expense\$187,687,687Access Expense (6640)\$70,434.68Depreciation Expense - Telecomm Plant in Service (6661)\$1,542,303.99Depreciation Expense - Property Held for Future Telecom Use (6662)\$0.00Amortization - Tangible (6563)\$0.00Amortization - Intangible (6564)\$0.00Amortization - Other\$0.00Total Depreciation ad Montization Epx\$1,542,303.99Total NonSpecific Expense\$1,542,303.99Product Management and Sales (6611)\$1,542,303.99Product Advertising (6613)\$3,212,41Total Marketing Expense\$3,212,41Cal Completion Services (6621)\$0.00Number Services (6622)\$1,02,671,15Customer Services (6623)\$3,274,845,77Total Services (6623)\$3,274,845,77Total Services (5623)\$3,274,845,77Total Services (5623)\$3,274,845,77Total Services (5623)\$3,274,845,77Total Services (5623)\$4,30,577,27	Plant Operations Administration Expense (6534)	\$74,209.71
Access Expense (6540)\$70,434.58Depreciation Expense - Telecomm Plant in Service (6561)\$1,542,303.99Depreciation Expense - Property Held for Future Telecom Use (6562)\$0.00Amoritzation - Tangible (6563)\$0.00Amoritzation - Itangible (6564)\$0.00Amoritzation - Other\$0.00Total Depreciation and Amoritzation Epx\$1,542,303.99Total Plant NonSpecific Expense\$1,642,303.99Product Management and Sales (6611)\$0.00Product Management and Sales (6611)\$3,212.41Call Completion Services (6621)\$0.00Number Services (6622)\$102.671.55Customer Services (6623)\$32.784.67Total Services (6623)\$32.784.67	Engineering Expense (6535)	\$13,162.49
Depreciation Expense - Telecomm Plant in Service (6561)\$1,542,303.99Depreciation Expense - Property Held for Future Telecom Use (6562)\$0.00Amortization - Tangible (6563)\$0.00Amortization - Intangible (6564)\$0.00Amortization - Other\$1,542,303.99Total Depreciation and Amortization Exp\$1,542,303.99Total Plant NonSpecific Expense\$1,642,303.99Total Plant NonSpecific Expense\$1,642,303.99Product Management and Sales (6611)\$0.00Product Advertising (6613)\$3,212.41Total Marketing Expense\$3,212.41Call Completion Services (6621)\$0.00Number Services (6622)\$102,671.55Customer Services (6623)\$327,845.67Total Services (6623)\$327,845.67Total Services Expense\$430,617.25Total Services Expense\$430,617.25	Total Network Ops Expense	\$187,687.68
Depreciation Expense - Property Held for Future Telecom Use (6562)60.00Amortization - Tangible (6563)\$0.00Amortization - Intangible (6564)\$0.00Amortization - Other\$0.00Total Depreciation and Amortization Epx\$1,542,303.90Total Plant NonSpecific Expense\$1,642,403.70Customer Operations Expense\$1,602,419.70Product Management and Sales (6611)\$0.00Product Advertising (6613)\$3,212.41Total Marketing Expense\$3,212.41Call Completion Services (6621)\$0.00Number Services (6623)\$102,671.52Customer Services (6623)\$327,845.67Total Services (6623)\$327,845.67Total Services (6623)\$327,845.67Total Services (6623)\$430,617.20	Access Expense (6540)	\$70,434.58
Amortization - Tangible (6563)\$0.00Amortization - Intangible (6564)\$0.00Amortization - Other\$0.00Amortization - Other\$1.542,303.99Total Depreciation and Amortization Epx\$1.542,303.99Total Plant NonSpecific Expense\$1.802,419.70Customer Operations Expense\$1.802,419.70Product Management and Sales (6611)\$0.00Product Advertising (6613)\$3.212.41Total Marketing Expense\$3.212.41Call Completion Services (6621)\$0.00Number Services (6622)\$102,671.55Customer Services (6623)\$327,845.67Total Services (6623)\$327,845.67Total Services (6623)\$330,717.22	Depreciation Expense - Telecomm Plant in Service (6561)	\$1,542,303.99
Amortization - Intangible (6564)\$0.00Amortization - Other\$0.00Total Depreciation and Amortization Epx\$1,542,303.99Total Plant NonSpecific Expense\$1,802,419.70Customer Operations Expense\$0.00Product Management and Sales (661)\$0.00Product Advertising (6613)\$3,212.41Total Marketing Expense\$3,212.41Call Completion Services (6621)\$0.00Number Services (6623)\$102,671.55Customer Services (6623)\$327,845.67Total Dervices Kepense\$327,845.67Total Dervices Kepense\$430,517.22	Depreciation Expense - Property Held for Future Telecom Use (6562)	\$0.00
Amortization - Other\$0.00Total Depreciation and Amortization Epx\$1,542,303.99Total Plant NonSpecific Expense\$1,802,419.70Customer Operations Expense\$0.00Product Management and Sales (6611)\$0.00Product Advertising (6613)\$3,212.41Total Marketing Expense\$3,212.41Call Completion Services (6621)\$0.00Number Services (6621)\$0.00Number Services (6622)\$102,671.55Customer Services (6623)\$327,845.67Total Dervices Expense\$430,517.22	Amortization - Tangible (6563)	\$0.00
Total Depreciation and Amortization Epx\$1,542,303.99Total Plant NonSpecific Expense\$1,802,419.70Customer Operations Expense\$0.00Product Management and Sales (661)\$0.00Product Advertising (6613)\$3,212.41Total Marketing Expense\$3,212.41Call Completion Services (662)\$0.00Number Services (662)\$102,671.55Customer Services (6623)\$327,845.67Total Services (6623)\$327,845.67Total Services (6623)\$327,845.67Total Services (6623)\$430,517.22	Amortization - Intangible (6564)	\$0.00
Total Plant NonSpecific Expense\$1,802,419.70Customer Operations Expense\$0.00Product Management and Sales (6611)\$0.00Product Advertising (6613)\$3,212.41Total Marketing Expense\$3,212.41Call Completion Services (6621)\$0.00Number Services (6622)\$102,671.55Customer Services (6623)\$327,845.67Total Services Expense\$430,517.22	Amortization - Other	\$0.00
Customer Operations ExpenseProduct Management and Sales (6611)\$0.00Product Advertising (6613)\$3,212.41Total Marketing Expense\$3,212.41Call Completion Services (6621)\$0.00Number Services (6622)\$102,671.55Customer Services (6623)\$327,845.67Total Services Expense\$430,517.22	Total Depreciation and Amortization Epx	\$1,542,303.99
Product Management and Sales (6611)\$0.00Product Advertising (6613)\$3,212.41Total Marketing Expense\$3,212.41Call Completion Services (6621)\$0.00Number Services (6622)\$102,671.55Customer Services (6623)\$327,845.67Total Services Expense\$430,517.22	Total Plant NonSpecific Expense	\$1,802,419.70
Product Advertising (6613)\$3,212.41Total Marketing Expense\$3,212.41Call Completion Services (6621)\$0.00Number Services (6622)\$102,671.55Customer Services (6623)\$327,845.67Total Services Expense\$430,517.22	Customer Operations Expense	
Total Marketing Expense\$3,212.41Call Completion Services (6621)\$0.00Number Services (6622)\$102,671.55Customer Services (6623)\$327,845.67Total Services Expense\$430,517.22	Product Management and Sales (6611)	\$0.00
Call Completion Services (6621)\$0.00Number Services (6622)\$102,671.55Customer Services (6623)\$327,845.67Total Services Expense\$430,517.22	Product Advertising (6613)	\$3,212.41
Number Services (6622) \$102,671.55 Customer Services (6623) \$327,845.67 Total Services Expense \$430,517.22	Total Marketing Expense	\$3,212.41
Customer Services (6623) \$327,845.67 Total Services Expense \$430,517.22	Call Completion Services (6621)	\$0.00
Total Services Expense \$430,517.22	Number Services (6622)	\$102,671.55
	Customer Services (6623)	\$327,845.67
General and Administrative (6720) \$624,884.77	Total Services Expense	\$430,517.22
	General and Administrative (6720)	\$624,884.77

Income Statement - Operating Exp - Plant NonSpecfic - Sched VI pg 3 (Ref Page: 3)

	Total (c)
Provision for Uncollectible Notes Receivable (6790)	\$0.00
Total Corp. Oper. Expense	\$624,884.77
Net Operating Revenue	\$1,273,515.42

Income Statement - Operating Exp - Sched VI pg 4 (Ref Page: 7)

	Amount
Other Operating Income and Expense (7100)	\$125,775.58
Operating Taxes	
Operating Investment Tax Credits Net (7210)	\$0.00
Operating Federal Income Taxes (7220)	\$373,201.28
Operating State and Local Income Taxes (7230)	\$0.00
Operating Other Taxes (7240)	\$303,250.39
Provision for Deferred Operating Income Tax - Net (7250)	\$0.00
Total Operating Taxes	\$676,451.67
Nonoperating Income and Expense (7300)	\$2,039,778.44
Nonoperating Taxes (7400)	\$0.00
Interest and Related Items (7500)	\$652,336.86
Extraordinary Items (7600)	\$0.00
Jurisdictional Differences and NonRegulated Income	
Income Effect of Jurisdictional Differences - Net (7910)	\$0.00
Nonregulated Net Income (7990)	(\$183,303.00)
Net Income	\$1,926,977.91

	Amount (c)
Current Assets	
Cash and Equivalents (1120)	\$2,053,805.65
Receivables (1170)	\$1,318,395.80
Allowance for Doubtful Accounts (1171)	\$0.00
Inventories (1220)	\$426,297.95
Prepayments (1280)	\$78,515.29
Other Current Assets (1350)	\$0.00
Non-Regulated Investments (1406)	\$249,196.14
Other Noncurrent Assets (1410)	\$8,050,647.26
Deferred Maintenance and Retirements (1438)	\$0.00
Other Jurisdictional Assets - Net (1500)	\$0.00
Total Current Assets	\$12,176,858.09

	Beg Bal (c)	Additions (d)	Retirements (e)	Transfer (f)	End Bal (g)
Telephone Plant					
Telephone Plant in Service (2001)	\$26,233,302.42	\$625,532.66	\$0.00	\$0.00	\$26,858,835.08
Property Held for Future Telephone Use (2002)					
Tele. Plant Under Construct Short Term (2003)	\$5,030,505.27	\$2,919,505.59	\$0.00	\$1,025,572.59	\$6,924,438.27
Tele. Plant Under Construct Long Term (2004)					
Telephone Plant Adjustment (2005)					
Nonoperating Plant (2006)					
Goodwill (2007)					
Total Telephone Plant	\$31,263,807.69	\$3,545,038.25	\$0.00	\$1,025,572.59	\$33,783,273.35
Land and Support Assets					
Land (2111)	\$88,508.91	\$0.00	\$0.00	\$0.00	\$88,508.91
Motor Vehicles (2112)	\$533,036.61	\$0.00	\$0.00	\$11,740.96	\$521,295.65
Aircraft (2113)					
Tools and Other Work Equipment (2114)	\$381,097.27	\$2,966.94	\$14,387.17	\$0.00	\$369,677.04
Buildings (2121)	\$1,902,868.93	\$124,306.48	\$0.00	\$0.00	\$2,027,175.41
Furniture (2122)	\$173,003.85	\$0.00	\$0.00	\$0.00	\$173,003.85
Office Equipment (2123)	\$230,792.17	\$8,370.97	\$0.00	\$0.00	\$239,163.14
General Purpose Computers (2124)	\$1,066,906.07	\$236,018.00	\$0.00	\$0.00	\$1,302,924.07
Total Land and Support Assets	\$4,376,213.81	\$371,662.39	\$14,387.17	\$11,740.96	\$4,721,748.07
Central Office - Switching					
Non-Digital Switching (2211)					

				-	
	Beg Bal (c)	Additions (d)	Retirements (e)	Transfer (f)	End Bal (g)
Digital Electronic Switching (2212)	\$5,797,613.58	\$144,082.27	\$0.00	\$0.00	\$5,941,695.85
Total Central Office - Switching	\$5,797,613.58	\$144,082.27	\$0.00	\$0.00	\$5,941,695.85
Total Operator Systems (2220)					
Central Office - Transmission					
Radio Systems (2231)					
Circuit Equipment (2232)	\$3,057,546.51	\$15,586.78	\$5,296.48	\$0.00	\$3,067,836.81
Total Central Office Tranmission	\$3,057,546.51	\$15,586.78	\$5,296.48	\$0.00	\$3,067,836.81
Information Origination Termination					
Station Apparatus (2311)	\$38,477.14	\$0.00	\$0.00	\$0.00	\$38,477.14
Customer Premise Wire (2321)					
Large PBX (2341)					
Public Telephone Terminal Equipment (2351)					
Other Terminal Equipment (2362)					
Total Information Origin Termination	\$38,477.14	\$0.00	\$0.00	\$0.00	\$38,477.14
Cable and Wire Facilities Assets					
Poles (2411)	\$554,990.46	\$2,947.79	\$0.00	\$0.00	\$557,088.19
Aerial Cable (2421)	\$2,321,321.43	\$22,174.67	\$1,192.01	\$0.00	\$2,342,304.09
Underground Cable (2422)	\$19,121.22	\$0.00	\$0.00	\$0.00	\$19,121.22
Buried Cable (2423)	\$9,929,478.10	\$116,209.67	\$15,317.28	\$0.00	\$10,030,020.31
Submarine and Deep Sea Cable (2424)					
Intrabuilding Network Cable (2426)					

	Beg Bal (c)	Additions (d)	Retirements (e)	Transfer (f)	End Bal (g)
Aerial Wire (2431)	\$130,047.95	\$2,500.18	\$496.95	\$0.00	\$132,051.18
Conduit Systems (2441)					
Total Cable and Wire Facilities Assets	\$12,954,959.16	\$143,832.31	\$17,006.24	\$0.00	\$13,080,584.99
Amortizable Assets					
Amortizable Tangible Assets (2680)					
Capital Leases (2681)					
Leasonhold Improvements (2682)					
Total Amortizable Assets					
Intangibles (2690)	\$8,492.22	\$0.00	\$0.00	\$0.00	\$8,492.22
Total Tele. Plant in Service 2001	\$26,233,302.42	\$675,163.75	\$36,689.89	\$11,740.96	\$26,858,835.08

	Amount	
Depreciation and Amortization		
Accumulated Depreciation (3100)		\$16,850,370.31
Accumulated Depreciations - Held for Future Telecom. Use (3200)		
Accumulated Depreciation - Nonoperating (3300)		
Accumulated Amortization - Capitalized Leases (3410)		
Total Depreciation and Amortization		\$16,850,370.31
Net Telephone Plant		\$16,932,903.04
Total Assets		\$29,109,761.13

	Amount
Current Liabilities	
Current Accounts and Notes Payable (4000)	\$168,805.67
Customer`s Deposits (4040)	\$39,934.00
Income Taxes - Accured (4070)	\$0.00
Other Taxes - Accrued (4080)	\$213,992.84
Net Current Deferred Operating Income Taxes (4100)	
Net Current Deferred Nonoperating Income Taxes (4110)	
Other Current Liabilities (4130)	\$362,151.00
Total Current Liabilities	\$784,883.51
Long Term Debt and Funded Debt (4200)	\$12,808,452.86
Other Liabilities and Deferred Credits	
Other Long Term Liabilities and Deferred Credits (4300)	\$308,270.85
Unamortized Operating Investment Tax Credits - Net (4320)	
Unamortized Nonoperating Investment Tax Credits - Net (4330)	
Net Noncurrent Deferred Operating Income Taxes (4340)	
Net Deferred Tax Liability Adjustments (4341)	
Net Noncurrent Deferred Nonoperating Income Taxes (4350)	
Deferred Tax Regulatory Liability (4361)	
Other Jurisdictional Liabilities/Deferred Credits - Net (4370)	
Total Other Liabilities and Deferred Credits	\$308,270.85
Capital Stock (4510)	\$69,202.00
Additional Paid-In Capital (4520)	
Treasury Stock (4530)	
Other Capital (4540)	\$3,713,989.73
Retained Earnings (4550)	\$11,424,962.18
Total Stockholders` Equity	\$15,208,153.91
Total Liabilities and Stockholder`s Equity	\$29,109,761.13

Balance Sheet Accts - Retained Earnings Sched III pg 5 (Ref Page: 6)

	Amount
Retained Earnings (Beg of Yr)	\$12,691,589.11
Net Income	(\$1,125,806.81)
Dividends Declared	\$0.00
Capital Credit Rotations	\$0.00
Miscellaneous Debits*	\$140,820.12
Miscellaneous Credits*	\$0.00
Retained Earnings (End of Year)	\$11,424,962.18
* Explain any individual item over \$10,000	

Note:

We had a prior year audit adjustment to retained earnings that was posted to December 2008 int he amounts of \$80,622.57 and \$60,197.55.

Income Statement Accounts - Sched VI pg 1 (Ref Page: 1)

	Amount (c)
Local Network Servcie	
Basic Area Revenue (5001)	\$933,553.19
Private Line Revenue (5040)	
Other Basic Area Revenue (5060)	
Total Local Network Service Revenues	\$933,553.19
Network Access Service Revenues	
End User Revenue (5081)	\$480,569.60
Switched Access Revenue (5182)	\$1,596,166.76
Special Access Revenue (5083)	\$403,676.75
Total Network Access Revenue	\$2,480,413.11
Long Distance Message Revenue (5100)	(\$11,536.55)
Miscellaneous Revenue (5200)	\$493,301.39
Directory Revenue (5230)	\$0.00
Non-Regulated Operating Revenue (5280)	
Uncollectible Revenue (5300)	\$66,117.06
TOTAL OPERATING REVENUE	\$3,829,614.08

Income Statement - Operating Exp - Plant Specfic - Sched VI pg 2 (Ref Page: 2)

	Total (c)
Plant Specific Operation Expense	
Motor Vehicle Expense (6112)	\$13,037.21
Aircraft Expense (6113)	\$0.00
Tools and Other Work Equipment Expense (6114)	(\$143.12)
Total Network Support Expenses	\$12,894.09
Land and Building Expense (6121)	\$142,710.67
Furniture and Artworks Expense (6122)	
Office Equipment Expense (6123)	\$6,510.32
General Purpose Computers Expense (6124)	\$8,431.27
Total Support Expense	\$157,652.26
Non-Digital Switching Expense (6211)	
Digital Electronic Expense (6212)	\$313,195.52
Total Central Off. Switch. Exp	\$313,195.52
Operator System Expense (6220)	
Radio System Expense (6231)	
Circuit Equipment Expense (6232)	\$4,768.11
Total Central Off. Trans. Exp.	\$4,768.11
Station Apparatus Expense (6311)	
Large PBX Expense (6341)	
Public Tele. Terminal Equipment (6351)	
Other Terminal Equipment Expense (6362)	
Total Info. Org. Term. Equip	\$0.00
Poles Expense (6411)	\$15,177.87
Aerial Cable Expense (6421)	\$170,666.74
Underground Cable Expense (6422)	
Buried Cable Expense (6423)	\$166,575.48
Submarine and Deep Sea Cable (6424)	

Income Statement - Operating Exp - Plant Specfic - Sched VI pg 2 (Ref Page: 2)

	Total (c)
Intrabuilding Network Cable Expense (6426)	
Aerial Wire Expense (6431)	\$426.33
Conduit Systems Expense (6441)	
Total Cable and Wire Expense	\$352,846.42
Total Plant Spc. Expense	\$841,356.40

Income Statement - Operating Exp - Plant NonSpecfic - Sched VI pg 3 (Ref Page: 3)

Plant held for future Telephone use (651) \$8,488.00 Toil offer PPE Expense \$8,488.00 Powie Spense (653) \$112,182.71 Network Administration Expense (6532) \$27,236.10 Toting Expense (6533) \$31,562.35 Plant Oparations Administration Expense (6534) \$84,800.01 Engineering Expense (6533) \$31,562.35 Plant Oparations Administration Expense (6534) \$84,800.01 Engineering Expense (6533) \$34,827.47 Total Network Opa Expense \$272,353.33 Access Expense (6540) \$82,822.82 Depreciation Expense - Telecom Plant in Service (6561) \$1,860.93.12 Access Expense (6540) \$1,860.93.12 Anortzation - Tangible (6564) \$1,860.93.12 Anortzation - Tangible (6564) \$1,860.93.13 Anortzation - Other \$1,860.93.13 Total Depreciation advancetization Expense \$1,860.93.14 Catomer Operations Expense \$1,800.93.14 Anortzation - Mancylication Expense \$1,800.93.14 Catomer Operations Expense \$1,800.93.14 Catomer Operations Expense \$3,180.94 Total		Total (c)
Provisioning Expense (6512) \$8,48.00 Total other PPE Expense \$8,48.00 Power Expense (6531) \$112,126.71 Network Administration Expense (6532) \$27,236.19 Teating Expense (6533) \$13,662.35 Plant Operations Administration Expense (6534) \$84,600.01 Expinsering Expense (6534) \$84,600.01 Engineering Expense (6534) \$84,600.01 Depreciation Expense - Felocomm Plant in Service (6561) \$84,600.01 Depreciation Expense - Property Held for Future Telecom Use (6582) \$84,700.01 Anorization - Tanglab (6683) \$1,500.057.74 Total Depreciation Expense \$1,500.057.74 Total Depreciation and Anorization Epx \$1,500.057.74 Total Depreciation Expense \$1,500.057.74 Total Depreciation Expense \$1,500.057.74 Total Depreciation Expense \$1,500.057.74 Total Depreciation Expense \$1,500.057.74	Plant NonSpecific Operating Expense	
Total other PPE Expense \$8,486,00 Power Expense (6531) \$112,126,71 Network Administration Expense (6532) \$27,236,19 Testing Expense (6533) \$31,562,35 Plant Operations Administration Expense (6534) \$34,827,47 Engineering Expense (6535) \$34,827,47 Total Network Ope Expense \$27,238,33 Access Expense (6540) \$22,222,26 Depreciation Expense (6563) \$1,560,035,74 Depreciation Expense - Telecomm Plant in Service (6561) \$1,560,035,74 Amortization - Tangble (6663) \$1,560,035,74 Amortization - Intangble (6564) \$1,560,035,74 Total Plant NonSpecific Expense \$1,560,035,74 Total Plant NonSpecific Expense \$1,560,035,74 Total Plant NonSpecific Expense \$1,520,035,74 Total Plant NonSpecific Expense \$1,620,051,74	Plant held for future Telephone use (6511)	
Power Expense (6531) \$112,126,11 Network Administration Expense (6532) \$27,236,19 Testing Expense (6533) \$13,562,36 Plant Operations Administration Expense (6534) \$84,600,61 Engineering Expense (6535) \$34,827,47 Total Network Ops Expense \$272,236,33 Access Expense (6540) \$82,922,26 Depreciation Expense - Property Held for Future Telecom Use (6562) \$1560,037,44 Amortization - Expense - Property Held for Future Telecom Use (6562) \$1,860,037,44 Amortization - Inangible (6564) \$1,860,037,44 Total Depreciation and Amortization Exp \$1,860,037,44 Total Plant NonSpecific Expense \$1,860,037,44 Total Depreciation and Amortization Epx \$1,860,037,44 Total Depreciation and Amortization Epx \$1,860,037,44 Total Depreciation Expense \$1,860,030,00 Product Advertisi	Provisioning Expense (6512)	\$8,488.00
Network Administration Expense (6532) \$27,281.19 Testing Expense (6533) \$13,562.35 Plant Operations Administration Expense (6534) \$84,600.61 Engineering Expense (6535) \$34,827.47 Total Network Ops Expense \$272,353.33 Access Expense (6540) \$82,922.35 Depreciation Expense - Tolecomm Plant in Service (6561) \$82,922.35 Depreciation Expense - Tolecomm Plant in Service (6562) \$1,560,035.74 Anortization - Tangible (5564) \$1,560,035.74 Total Depreciation and Amortization Exp \$1,560,035.74 Total Depreciation and Amortization Expense \$1,560,035.74 Total Depreciation and Amortization Exp \$1,560,035.74 Total Depreciation and Amortization Expense \$1,560,035.74 Total Depreciation and Amortization Expense \$1,560,035.74 Total Depreciation Expense \$1,560,035.74 Total Depreciation Expense \$1,560,035.74 Total Depreciation Expense \$1,560,035.74<	Total other PPE Expense	\$8,488.00
Testing Expense (653) \$13.662.95 Plant Operations Administration Expense (6534) \$84.600.61 Engineering Expense (6535) \$34.827.47 Total Network Ops Expense \$272,363.33 Access Expense (6540) \$82,922.62 Depreciation Expense - Telecomm Plant in Service (6561) \$1.560.035.74 Depreciation Expense - Property Held for Future Telecom Use (6562) \$1.560.035.74 Amoritzation - Inangible (6563) \$1.560.035.74 Amoritzation - Other \$1.560.035.74 Total Depreciation and Amoritzation Expense \$1.560.035.74 Total Pareviants Expense \$1.560.035.74 Total Depreciation and Amoritzation Expense \$1.560.035.74 Total Depreciation Expense \$1.560.035.74 Total Depreciation Expense \$1.560.035.74 Total Depreciation Expense \$1.560.035.74 Total Management and Sales (6611) \$0.00 Product Management and Sales (6611) \$0.00 <	Power Expense (6531)	\$112,126.71
Plant Operations Administration Expense (6534) \$844.600.61 Engineering Expense (6535) \$344.827.47 Total Network Ops Expense \$272.35.33 Access Expense (6404) \$82.922.26 Depreciation Expense - Telecomm Plant in Service (6561) \$1.560.035.74 Depreciation Expense - Property Held for Future Telecom Use (6562) Amortization - Tangible (6564) Amortization - Intangible (6564) \$1.560.035.74 Total Depreciation and Amortization Expense \$1.560.035.74 Total Depreciation and Amortization Expense \$1.560.035.74 Total Depreciation and Amortization Expense \$1.560.035.74 Total Plant NonSpecific Expense \$1.500.035.74 Total Plant NonSpecific Expense \$1.560.035.74 Total Plant NonSpecific Expense \$1.500.035.74 Total Plant NonSpecific Expense \$1.500.035.74 Total Plant NonSpecific Expense \$3.189.34 Total Markeing Expense \$3.189.34 Total M	Network Administration Expense (6532)	\$27,236.19
Engineering Expense (653) \$34.827.47 Total Network Ops Expense \$272,35.33 Access Expense (6540) \$62.922.26 Depreciation Expense - Telecom Plant in Service (6561) \$1,560.035.74 Depreciation Expense - Property Held for Future Telecom Use (6562) Total Depreciation Expense - Property Held for Future Telecom Use (6562) Amortization - Intrangible (6563) Total Depreciation and Amortization Epx \$1,560.035.74 Total Depreciation and Amortization Epx \$1,560.035.74 \$1,920.93.93 Customer Operations Expense \$1,920.97.93 \$1,920.97.93 Customer Operations Expense \$1,920.99.93 \$1,920.99.93 Customer Operations Expense \$1,920.99.93 \$3,189.94 Total Markeing Expense \$3,189.94 \$3,189.94 Call Compleion Services (6621) \$26,38.83 \$3,189.94 Call Compleion Services (6622) \$34,59.05 \$34,59.05 Customer Services (6623) \$34,59.05	Testing Expense (6533)	\$13,562.35
Total Network Ops Expense\$272,353.33Access Expense (6540)\$82,922.26Depreciation Expense - Telecomm Plant in Service (6561)\$1,560,035.74Depreciation Expense - Property Held for Future Telecom Use (6562)Amortization - Tangible (6563)Amortization - Other\$1,560,035.74Total Depreciation Expense\$1,560,035.74Total Depreciation and Amortization Epx\$1,560,035.74Total Depreciation and Amortization Epx\$1,560,035.74Total Depreciation and Amortization Epx\$1,560,035.74Total Parenciation Serpense\$1,923,799.33Customer Operations Expense\$1,923,799.33Customer Operations Expense\$0,000Product Advertising (6613)\$0,000Cold Completion Services (6621)\$26.388.63Number Services (6622)\$134,599.05Customer Services (6622)\$134,599.05Customer Services (6623)\$36,710.11Total Services Expense\$547,696.79	Plant Operations Administration Expense (6534)	\$84,600.61
Access Expense (6540)\$82,922,02Depreciation Expense - Telecomm Plant in Service (6561)\$1,560,035,74Depreciation Expense - Property Held for Future Telecom Use (6562)Amortization - Tangible (6563)Amortization - Intangible (6564)\$1,560,035,74Amortization - Other\$1,560,035,74Total Depreciation game of the Maximum Service (561)\$1,923,799,33Customer Operations Expense\$1,923,799,33Product Management and Sales (6611)\$0,00Product Advertising (6613)\$3,189,44Total Depreciation Services (6621)\$26,338,63Number Services (6622)\$134,599,05Customer Services (6623)\$36,710,11Total Services (5623)\$36,710,11Total Services (5623)\$37,697,79	Engineering Expense (6535)	\$34,827.47
Depreciation Expense - Telecomm Plant in Service (6561) \$1,560,035.74 Depreciation Expense - Property Held for Future Telecom Use (6562) Amortization - Tangible (6563) Amortization - Intangible (6564) Amortization - Other \$1,560,035.74 Total Depreciation and Amortization Epx \$1,560,035.74 Total Depreciation and Amortization Epx \$1,560,035.74 Total Depreciation and Amortization Epx \$1,560,035.74 Total Plant NonSpecific Expense \$1,923,799.33 Customer Operations Expense \$1,923,799.33 Product Management and Sales (6611) \$0.00 Product Advertising (6613) \$3,189.94 Total Marketing Expense \$3,189.94 Call Completion Services (6621) \$26,388.63 Number Services (6622) \$13,459.80 Customer Services (6623) \$386,710.11 Total Services Expense \$547,696.79	Total Network Ops Expense	\$272,353.33
Deprediation Expense - Property Held for Future Telecom Use (6662) Amortization - Tangible (6563) Amortization - Intangible (6564) Amortization - Other Total Deprediation and Amortization Epx fs. 560,035.74 Total Plant NonSpecific Expense fs. Customer Operations Expense Product Management and Sales (661) Product Advertising (6613) Total Marketing Expense fs. Sales (6621) Customer Services (6621) Number Services (6623) Customer Services (6623) Customer Services (6623) Total Marketing Expense Customer Services (6623) Total Marketing Expense Customer Services (6623) Total Marketing Expense Customer Services (6623) Total Marketing Expense	Access Expense (6540)	\$82,922.26
Amortization - Tangible (6563) Amortization - Intangible (6564) Amortization - Other Total Depreciation and Amortization Epx \$1,560,035.74 Total Plant NonSpecific Expense \$1,923,799.33 Customer Operations Expense Product Management and Sales (6611) \$\$0.00 Product Advertising (6613) \$\$0.00 Product Advertising (6613) \$\$0.00 Product Advertising (6613) \$\$0.00 Product Advertising (6613) \$\$0.00 Product Advertising (6621) \$\$0.00 Customer Services (6622) \$\$0.00 Customer Services (6623) \$\$0.00 Customer Services (6	Depreciation Expense - Telecomm Plant in Service (6561)	\$1,560,035.74
Amortization - Intangible (6564) Amortization - Other Total Depreciation and Amortization Epx \$1,560,035.74 Total Plant NonSpecific Expense \$1,923,799.33 Customer Operations Expense Product Management and Sales (661) \$0.00 Product Advertising (6613) \$0.00 Product Advertising (6613) \$3,189.94 Total Marketing Expense \$3,189.94 Call Completion Services (6621) \$26,388.63 Number Services (6622) \$134,598.05 Customer Services (6623) \$336,710.11 Tota Services (6623) \$336,710.11	Depreciation Expense - Property Held for Future Telecom Use (6562)	
Amortization - OtherTotal Depreciation and Amortization Epx\$1,560.035.74Total Plant NonSpecific Expense\$1,923,799.33Customer Operations Expense\$0.00Product Management and Sales (6611)\$0.00Product Advertising (6613)\$3,189.94Total Marketing Expense\$3,189.94Call Completion Services (6621)\$26,388.63Number Services (6622)\$134,598.05Customer Services (6623)\$366,710.11Total Dervices Expense\$547,666.79	Amortization - Tangible (6563)	
Total Depreciation and Amortization Epx\$1,560,035.74Total Plant NonSpecific Expense\$1,923,799.33Customer Operations Expense\$1,923,799.33Product Management and Sales (661)\$0.00Product Advertising (6613)\$3,189.94Total Marketing Expense\$3,189.94Call Completion Services (6621)\$26,388.63Number Services (6622)\$134,598.05Customer Services (6623)\$386,710.11Total Services Expense\$547,696.79	Amortization - Intangible (6564)	
Total Plant NonSpecific Expense\$1,923,799.33Customer Operations Expense\$0.00Product Management and Sales (661)\$0.00Product Advertising (6613)\$3,189.94Total Marketing Expense\$3,189.94Call Completion Services (6621)\$26,388.63Number Services (6622)\$134,598.05Customer Services (6623)\$386,710.11Total Services Expense\$547,696.79	Amortization - Other	
Customer Operations ExpenseProduct Management and Sales (661)\$0.00Product Advertising (6613)\$3,189.94Total Marketing Expense\$3,189.94Call Completion Services (6621)\$26,388.63Number Services (6622)\$134,598.05Customer Services (6623)\$386,710.11Total Services Expense\$547,696.79	Total Depreciation and Amortization Epx	\$1,560,035.74
Product Management and Sales (6611)\$0.00Product Advertising (6613)\$3,189.94Total Marketing Expense\$3,189.94Call Completion Services (6621)\$26,388.63Number Services (6622)\$134,598.05Customer Services (6623)\$386,710.11Total Services Expense\$547,696.79	Total Plant NonSpecific Expense	\$1,923,799.33
Product Advertising (6613)\$3,189.94Total Marketing Expense\$3,189.94Call Completion Services (6621)\$26,388.63Number Services (6622)\$134,598.05Customer Services (6623)\$386,710.11Total Services Expense\$547,696.79	Customer Operations Expense	
Total Marketing Expense\$3,189.94Call Completion Services (6621)\$26,388.63Number Services (6622)\$134,598.05Customer Services (6623)\$386,710.11Total Services Expense\$547,696.79	Product Management and Sales (6611)	\$0.00
Call Completion Services (6621)\$26,388.63Number Services (6622)\$134,598.05Customer Services (6623)\$386,710.11Total Services Expense\$547,696.79	Product Advertising (6613)	\$3,189.94
Number Services (6622) \$134,598.05 Customer Services (6623) \$386,710.11 Total Services Expense \$547,696.79	Total Marketing Expense	\$3,189.94
Customer Services (6623) \$386,710.11 Total Services Expense \$547,696.79	Call Completion Services (6621)	\$26,388.63
Total Services Expense \$547,696.79	Number Services (6622)	\$134,598.05
	Customer Services (6623)	\$386,710.11
General and Administrative (6720) \$767,512.15	Total Services Expense	\$547,696.79
	General and Administrative (6720)	\$767,512.15

Income Statement - Operating Exp - Plant NonSpecfic - Sched VI pg 3 (Ref Page: 3)

	Total (c)
Provision for Uncollectible Notes Receivable (6790)	
Total Corp. Oper. Expense	\$767,512.15
Net Operating Revenue	(\$253,940.53)

Income Statement - Operating Exp - Sched VI pg 4 (Ref Page: 7)

	Amount
Other Operating Income and Expense (7100)	\$57,488.06
Operating Taxes	
Operating Investment Tax Credits Net (7210)	
Operating Federal Income Taxes (7220)	\$1,307,771.52
Operating State and Local Income Taxes (7230)	
Operating Other Taxes (7240)	\$280,410.34
Provision for Deferred Operating Income Tax - Net (7250)	
Total Operating Taxes	\$1,588,181.86
Nonoperating Income and Expense (7300)	\$1,825,256.28
Nonoperating Taxes (7400)	
Interest and Related Items (7500)	\$504,090.58
Extraordinary Items (7600)	
Jurisdictional Differences and NonRegulated Income	
Income Effect of Jurisdictional Differences - Net (7910)	
Nonregulated Net Income (7990)	(\$662,338.18)
Net Income	(\$1,125,806.81)

	Amount (c)
Current Assets	
Cash and Equivalents (1120)	\$2,883,889.77
Receivables (1170)	\$478,524.92
Allowance for Doubtful Accounts (1171)	\$0.00
Inventories (1220)	\$273,440.33
Prepayments (1280)	\$258,779.19
Other Current Assets (1350)	\$0.00
Non-Regulated Investments (1406)	\$577,101.47
Other Noncurrent Assets (1410)	\$11,574,483.58
Deferred Maintenance and Retirements (1438)	\$0.00
Other Jurisdictional Assets - Net (1500)	\$0.00
Total Current Assets	\$16,046,219.26

	Beg Bal (c)	Additions (d)	Retirements (e)	Transfer (f)	End Bal (g)
Telephone Plant					
Telephone Plant in Service (2001)	\$26,858,835.08	\$0.00	\$0.00	\$0.00	\$32,714,841.30
Property Held for Future Telephone Use (2002)					
Tele. Plant Under Construct Short Term (2003)	\$6,924,438.27	\$1,333,732.22	\$0.00	(\$7,498,510.38)	\$759,660.11
Tele. Plant Under Construct Long Term (2004)					
Telephone Plant Adjustment (2005)					
Nonoperating Plant (2006)					
Goodwill (2007)					
Total Telephone Plant	\$33,783,273.35	\$1,333,732.22	\$0.00	(\$7,498,510.38)	\$33,474,501.41
Land and Support Assets					
Land (2111)	\$88,508.91	\$0.00	\$0.00	\$0.00	\$88,508.91
Motor Vehicles (2112)	\$521,295.65	\$111,598.41	\$84,132.46	\$0.00	\$548,761.60
Aircraft (2113)					
Tools and Other Work Equipment (2114)	\$369,677.04	\$15,328.07	\$0.00	\$0.00	\$385,005.11
Buildings (2121)	\$2,027,175.41	\$247,841.48	\$0.00	\$6,171.49	\$2,268,845.40
Furniture (2122)	\$173,003.85	\$847.21	\$0.00	\$0.00	\$173,851.06
Office Equipment (2123)	\$239,163.14	\$0.00	\$0.00	\$0.00	\$239,163.14
General Purpose Computers (2124)	\$1,302,924.07	\$195,355.27	\$0.00	\$0.00	\$1,498,279.34
Total Land and Support Assets	\$4,721,748.07	\$570,970.44	\$84,132.46	\$6,171.49	\$5,202,414.56
Central Office - Switching					
Non-Digital Switching (2211)					

		A della se della		T arawa (a. a. (0)	
	Beg Bal (c)	Additions (d)	Retirements (e)	Transfer (f)	End Bal (g)
Digital Electronic Switching (2212)	\$5,941,695.85	\$367,783.62	\$0.00	(\$31,069.79)	\$6,278,409.68
Total Central Office - Switching	\$5,941,695.85	\$367,783.62	\$0.00	(\$31,069.79)	\$6,278,409.68
Total Operator Systems (2220)					
Central Office - Transmission					
Radio Systems (2231)					
Circuit Equipment (2232)	\$3,067,836.81	\$3,127,148.42	\$0.00	(\$9,411.08)	\$6,185,574.15
Total Central Office Tranmission	\$3,067,836.81	\$3,127,148.42	\$0.00	(\$9,411.08)	\$6,185,574.15
Information Origination Termination					
Station Apparatus (2311)	\$38,477.14	\$0.00	\$0.00	\$0.00	\$38,477.14
Customer Premise Wire (2321)					
Large PBX (2341)					
Public Telephone Terminal Equipment (2351)					
Other Terminal Equipment (2362)					
Total Information Origin Termination	\$38,477.14	\$0.00	\$0.00	\$0.00	\$38,477.14
Cable and Wire Facilities Assets					
Poles (2411)	\$557,088.19	\$0.00	\$0.00	\$0.00	\$558,594.82
Aerial Cable (2421)	\$2,342,304.09	\$9,702.04	\$922.74	\$604.04	\$2,351,687.43
Underground Cable (2422)	\$19,121.22	\$0.00	\$0.00	\$0.00	\$19,121.22
Buried Cable (2423)	\$10,030,020.31	\$1,907,788.94	\$0.00	\$3,322.26	\$11,941,131.51
Submarine and Deep Sea Cable (2424)					
Intrabuilding Network Cable (2426)					

	Beg Bal (c)	Additions (d)	Retirements (e)	Transfer (f)	End Bal (g)
Aerial Wire (2431)	\$132,051.18	\$0.00	\$0.00	\$0.00	\$130,938.57
Conduit Systems (2441)					
Total Cable and Wire Facilities Assets	\$13,080,584.99	\$1,917,490.98	\$922.74	\$3,926.30	\$15,001,473.55
Amortizable Assets					
Amortizable Tangible Assets (2680)					
Capital Leases (2681)					
Leasonhold Improvements (2682)					
Total Amortizable Assets					
Intangibles (2690)	\$8,492.22	\$0.00	\$0.00	\$0.00	\$8,492.22
Total Tele. Plant in Service 2001	\$26,858,835.08	\$5,983,393.46	\$85,055.20	(\$30,383.08)	\$32,714,841.30

	Amount
Depreciation and Amortization	
Accumulated Depreciation (3100)	\$18,776,491.43
Accumulated Depreciations - Held for Future Telecom. Use (3200)	\$0.00
Accumulated Depreciation - Nonoperating (3300)	\$0.00
Accumulated Amortization - Capitalized Leases (3410)	\$0.00
Total Depreciation and Amortization	\$18,776,491.43
Net Telephone Plant	\$14,698,009.98
Total Assets	\$30,744,229.24

Classme's Deposits (4040) \$36,54.50 Income Taxes - Accured (4070) (\$53,155.76) Net Current Deferred Operating Income Taxes (4100) (\$53,155.76) Net Current Deferred Operating Income Taxes (4100) \$386,37.71 Taila Current Liabilities (4130) \$386,37.71 Taila Current Liabilities (4130) \$387,618.73 Taila Current Liabilities (4130) \$317,747.5968 Other Long Term Liabilities and Deferred Credits (4300) \$12,734,759.68 Other Liabilities and Deferred Credits (4300) \$42,031.81 Uramotized Operating Investment Tax Credits - Net (4320) \$42,031.81 Uramotized Nonoperating Income Taxes (4300) \$42,031.81 Net Noncurrent Deferred Oreating Income Taxes (430) \$42,031.81 Uramotized Nonoperating Income Taxes (430) \$42,031.81 Net Noncurrent Deferred Oreating Income Taxes (430) \$42,031.81 Net Noncurrent Deferred Oreating Income Taxes (430) \$42,031.81 Deferred Tax Liability Adjustments (4311) \$42,031.81 Net Noncurrent Deferred Nonoperating Income Taxes (4300) \$42,031.81 Deferred Tax Liability Adjustments (4310) \$42,031.81 Capilar Un Capital (4520) \$42,031.81		Amount
Classer - S Depolts (4040) \$38.545.00 Income Taxes - Accured (4070) (\$53.135.76) Net Current Deferred Operating Income Taxes (4100) (\$53.135.76) Net Current Deferred Nonoperating Income Taxes (4100) \$386.307.71 Other Current Labilities (430) \$386.307.71 Total Current Liabilities (4100) \$12.734.759.88 Other Long Term Debt and Funded Debt (4200) \$12.734.759.88 Other Labilities and Deberred Credits \$200.00 Other Labilities and Deberred Credits (4300) \$42.031.81 Unamotized Operating Income Taxes (430) \$42.031.81 Unamotized Nonoperating Income Taxes (430) \$42.031.81 Unamotized Nonoperating Income Taxes (430) \$42.031.81 Net Noncurrent Deferred Operating Income Taxes (430) \$42.031.81 Net Noncurrent Deferred Nonoperating Income Taxes (430) \$42.031.81 Net Noncurrent Deferred Nonoperating Income Taxes (430) \$42.031.81 Other Labilities and Deferred Credits - Net (4320) \$42.031.81 Deferred Tax Regulatory Liability (4361) \$42.031.81 Capital Cherred Tordits - Net (4370) \$60.77 Other Labilities and Defered Credits - Net (4370) \$60.77	Current Liabilities	
nome Taxes - Accured (4070) (\$53.135.76) Other Taxes - Accured (4080) (\$53.135.76) Net Current Deferred Deprating Income Taxes (4100) \$386.37.71 Total Current Liabilities (4130) \$386.37.71 Total Current Liabilities (4130) \$386.37.71 Total Current Liabilities (4130) \$387.616.36 Cong Term Debt and Funded Debt (4200) \$12.72.47.89.68 Char Liabilities and Deferred Credits (4300) \$42.031.81 Unamotized Operating Investment Tax Credits - Net (4320) \$42.031.81 Unamotized Nonoperating Investment Tax Credits - Net (4330) \$42.031.81 Vet Noncurrent Deferred Operating Income Taxes (4340) \$42.031.81 Net Noncurrent Deferred Operating Income Taxes (4350) \$42.031.81 Net Noncurrent Deferred Operating Income Taxes (4350) \$42.031.81 Deferred Tax Regulatory Liability Adjustments (341) \$42.031.81 Net Noncurrent Deferred Oredits \$42.031.81 Capita Stock (4510) \$66.178.00 Other Liabilities and Deferred Credits \$42.031.81 Capita Stock (4510) \$66.178.00 Capita Stock (4510) \$66.178.00 Capita Stock (4510) \$3.697.7	Current Accounts and Notes Payable (4000)	\$17,809.42
Oher Taxes - Accrued (4080) (\$53.135.78) Net Current Deferred Operating Income Taxes (4100) S886.397.74 Net Current Liabilities (4130) \$286.397.74 Total Current Liabilities (4130) \$386.397.74 Total Current Liabilities (4130) \$386.397.74 Other Current Liabilities (4130) \$386.397.74 Other Load Funded Debt (4200) \$42.031.81 Umamotized Operating Investment Tax Credits - Net (4320) \$42.031.81 Umamotized Operating Investment Tax Credits - Net (4320) Samotized Nonoperating Investment Tax Credits - Net (4320) Net Noncurrent Deferred Operating Income Taxes (4340) Samotized Nonoperating Income Taxes (4340) Net Noncurrent Deferred Nonoperating Income Taxes (4340) Samotized Nonoperating Income Taxes (4350) Deferred Tax Regulatory Liability Adjustments (4341) Samotized Nonoperating Locadits - Net (4370) Total Other Liabilities and Deferred Credits - Net (4370) Samotized Nonoperating Locadits - Net (4370) Other Liabilities and Deferred Credits - Net (4370) Samotized Nonoperating Locadits - Net (4370) Samo	Customer`s Deposits (4040)	\$36,545.00
Net Current Deferred Operating Income Taxes (4100) Net Current Labilities (4130) \$386,397,71 Total Current Labilities (4200) \$387,616,35 Long Tam Debt and Funded Debt (4200) \$12,734,759,68 Other Labilities and Deferred Credits \$42,031,81 Unamorized Operating Investment Tax Credits - Net (4330) \$42,031,81 Unamorized Nonoperating Investment Tax Credits - Net (4330) S42,031,81 Net Noncurrent Deferred Operating Income Taxes (4340) S42,031,81 Net Noncurrent Deferred Nonoperating Income Taxes (4350) S42,031,81 Deferred Tax Regulatory Lability (4361) \$42,031,81 Other Labilities and Deferred Credits - Net (4370) \$42,031,81 Capital Gradits - Net (4370) \$42,031,81 Capital Capital (4520) \$66,178.00 Capital Stock (4530) \$36,897,794,64 Capital Gradits - Net (4550) \$13,815,848,76 Total Oher Capital (4540) \$3,897,794,6	Income Taxes - Accured (4070)	
Net Current Deferred Nonoperating Income Taxes (4100) \$386,397.71 Other Current Liabilities (4130) \$386,397.71 Total Current Liabilities (4130) \$387,616.35 Long Term Debt and Funded Debt (4200) \$12,734,759.88 Other Liabilities and Deferred Credits \$12,734,759.88 Other Liabilities and Deferred Credits (4300) \$42,031.81 Unamorized Operating Investment Tax Credits - Net (4330) \$42,031.81 Unamorized Nonoperating Income Taxes (4340) \$42,031.81 Net Noncurrent Deferred Operating Income Taxes (4340) \$42,031.81 Net Noncurrent Deferred Operating Income Taxes (4340) \$42,031.81 Net Noncurrent Deferred Nonoperating Income Taxes (4350) \$42,031.81 Deferred Tax Regulatory Liability (4361) \$61,770.00 Other Liabilities and Deferred Credits - Net (4370) \$66,178.00 Other Liabilities and Deferred Credits - Net (4370) \$0.00 Total Other Liabilities (4520) \$3,697.794.64 Retained Earning (4550) \$3,697.794.64 Retained Earning (4550) \$3,897.794.64 Retained Earning (4550) \$3,897.794.64 Tal Stockholers' Equity \$17,579,821.40	Other Taxes - Accrued (4080)	(\$53,135.78)
Oher Current Liabilities (4130) \$386,397,71 Total Current Liabilities \$387,616.35 Long Term Debt and Funded Debt (4200) \$12,734,759,68 Other Liabilities and Deferred Credits \$42,031,81 Unamortized Operating Investment Tax Credits - Net (4330) \$42,031,81 Unamortized Operating Investment Tax Credits - Net (4330) \$42,031,81 Unamortized Nonoperating Investment Tax Credits - Net (4330) \$42,031,81 Net Noncurrent Deferred Operating Income Taxes (4340) \$42,031,81 Net Noncurrent Deferred Nonoperating Income Taxes (4340) \$42,031,81 Other Jurisdictional Liabilities/Deferred Credits - Net (4370) \$42,031,81 Other Jurisdictional Liabilities/Deferred Credits - Net (4370) \$42,031,81 Capital Other Liabilities/Deferred Credits - Net (4370) \$42,031,81 Capital Stock (4510) \$42,031,81 Capital Stock (4510) \$42,031,81 Capital Stock (4530) \$3,69,794,84 Retained Earnings (4550) \$3,83,754,84 Retained Earnings (4550) \$3,83,754,84 Task Stock (4530) \$3,83,774,84 Retained Earnings (4550) \$3,83,774,84 Task Stock holders' Equity <td>Net Current Deferred Operating Income Taxes (4100)</td> <td></td>	Net Current Deferred Operating Income Taxes (4100)	
Tala Current Liabilities \$387,616.35 Long Term Debt and Funded Debt (4200) \$12,734,759,68 Other Liabilities and Deferred Credits \$42,031.81 Other Long Term Liabilities and Deferred Credits (4300) \$42,031.81 Unamortized Operating Investment Tax Credits - Net (4320) \$42,031.81 Unamortized Nonoperating Investment Tax Credits - Net (4320) \$42,031.81 Net Noncurrent Deferred Operating Income Taxes (4340) \$42,031.81 Net Noncurrent Deferred Nonoperating Income Taxes (4350) \$42,031.81 Other Jurisdictional Liabilities/Deferred Credits - Net (4370) \$42,031.81 Other Jurisdictional Liabilities/Deferred Credits - Net (4370) \$42,031.81 Capital Other Liabilities and Deferred Credits - Net (4370) \$42,031.81 Capital Stock (4510) \$42,031.81 Capital Stock (4510) \$42,031.81 Capital Stock (4530) \$0.00 Treasury Stock (4530) \$3,687,784.64 Capital (4540) \$3,687,784.64 Reined Earing (4550) \$3,687,784.64 Capital Gradits Capital (4520) \$3,687,784.64 Capital Gradits Capital (4550) \$3,687,784.64 Capital Gradits Capital (4540)	Net Current Deferred Nonoperating Income Taxes (4110)	
Long Term Debt and Funded Debt (4200)\$12,734,759.68Other Liabilities and Deferred Credits\$42,031.81Unamortized Operating Investment Tax Credits - Net (4320)\$42,031.81Unamortized Nonoperating Investment Tax Credits - Net (4320)\$42,031.81Unamortized Nonoperating Investment Tax Credits - Net (4320)\$42,031.81Net Noncurrent Deferred Operating Income Taxes (4340)\$42,031.81Net Noncurrent Deferred Operating Income Taxes (4340)\$42,031.81Net Noncurrent Deferred Nonoperating Income Taxes (4350)\$42,031.81Deferred Tax Liability Adjustments (4341)\$42,031.81Net Noncurrent Deferred Nonoperating Income Taxes (4350)\$42,031.81Deferred Tax Regulatory Liability (4361)\$42,031.81Coher Jurisdictional Liabilities.Deferred Credits - Net (4370)\$42,031.81Capital Stock (4510)\$66,178.00Additional Paid-In Capital (4520)\$0.00Treasury Stock (4530)\$3,697,794.64Cher Capital (4540)\$3,697,794.64Retained Earnings (4550)\$13,815,848.76Tala Stockholders' Equity\$17,579,821.40	Other Current Liabilities (4130)	\$386,397.71
Oher Labilities and Deferred Credits \$42,031.81 Oher Long Term Liabilities and Deferred Credits (4300) \$42,031.81 Unamortized Operating Investment Tax Credits - Net (4320) Inamortized Nonoperating Investment Tax Credits - Net (4330) Net Noncurrent Deferred Operating Income Taxes (4340) Inamortized Nonoperating Income Taxes (4340) Net Noncurrent Deferred Operating Income Taxes (4340) Inamortized Nonoperating Income Taxes (4340) Net Noncurrent Deferred Nonoperating Income Taxes (4350) Inamortized Nonoperating Income Taxes (4350) Deferred Tax Regulatory Liability Adjustments (4371) Inamortized Nonoperating Income Taxes (4350) Other Jurisdictional Liabilities/Deferred Credits - Net (4370) Inamortized Nonoperating Income Taxes (4350) Other Liabilities and Deferred Credits - Net (4370) Inamortized Nonoperating Income Taxes (4510) Capital Stock (4510) Inamortized Sectore Additional Paid-In Capital (4520) Inamortized Sectore Treasury Stock (4530) Inagent Sectore Oher Capital (4540) Inagent Sectore Retained Earnings (4550) Inagent Sectore Total Stockholders' Equity Inagent Sectore	Total Current Liabilities	\$387,616.35
Oher Long Term Liabilities and Deferred Credits (4300) \$42,031.81 Unamortized Operating Investment Tax Credits - Net (4320) Unamortized Nonoperating Investment Tax Credits - Net (4330) Net Noncurrent Deferred Operating Income Taxes (4340) Net Deferred Tax Liability Adjustments (4341) Net Noncurrent Deferred Nonoperating Income Taxes (4350) Deferred Tax Regulatory Liability (4361) Other Jurisdictional Liabilities/Deferred Credits - Net (4370) Total Other Liabilities and Deferred Credits \$42,031.81 Capital Stock (4510) \$66,178.00 Additional Paid-In Capital (4520) \$0.00 Treasury Stock (4530) \$3,697,794.64 Retained Earnings (4550) \$3,897,794.64 Total Stockholdres' Equity \$17,579,821.40	Long Term Debt and Funded Debt (4200)	\$12,734,759.68
Unamortized Operating Investment Tax Credits - Net (4320) Unamortized Nonoperating Investment Tax Credits - Net (4330) Net Noncurrent Deferred Operating Income Taxes (4340) Net Deferred Tax Liability Adjustments (4341) Net Noncurrent Deferred Nonoperating Income Taxes (4350) Deferred Tax Regulatory Liability (4361) Other Jurisdictional Liabilities/Deferred Credits - Net (4370) Total Other Liabilities/Deferred Credits - Net (4370) Total Other Liabilities and Deferred Credits - Net (4370) Coher Capital (4520) Treasury Stock (4530) Other Capital (4520) Treasury Stock (4530) Other Capital (4540) Retained Earnings (4550) Total Stockholders' Equity Stockholders' Equity	Other Liabilities and Deferred Credits	
Unamortized Nonoperating Investment Tax Credits - Net (4330) Net Noncurrent Deferred Operating Income Taxes (4340) Net Deferred Tax Liability Adjustments (4341) Net Noncurrent Deferred Nonoperating Income Taxes (4350) Deferred Tax Regulatory Liability (4361) Other Jurisdictional Liabilities/Deferred Credits - Net (4370) Total Other Liabilities and Deferred Credits - Net (4370) Total Other Liabilities and Deferred Credits - Net (4370) Total Other Liabilities (4510) Additional Paid-In Capital (4520) Treasury Stock (4530) Other Capital (4540) Retained Earnings (4550) Total Stockholders' Equity Stockholders' Equity	Other Long Term Liabilities and Deferred Credits (4300)	\$42,031.81
Net Noncurrent Deferred Operating Income Taxes (4340) Net Deferred Tax Liability Adjustments (4341) Net Noncurrent Deferred Nonoperating Income Taxes (4350) Deferred Tax Regulatory Liability (4361) Other Jurisdictional Liabilities/Deferred Credits - Net (4370) Total Other Liabilities and Deferred Credits - Net (4370) Total Other Liabilities and Deferred Credits - Net (4370) Capital Stock (4510) Additional Paid-In Capital (4520) Treasury Stock (4530) Other Capital (4540) Retained Earnings (4550) Total Capital (4540) Retained Earnings (4550) Treasury Stock (4530) Cher Capital (4540) Retained Earnings (4550) Treasury Stock (4530) Cher Capital (4540) Retained Earnings (4550) Treasury Stock (4530)	Unamortized Operating Investment Tax Credits - Net (4320)	
Net Deferred Tax Liability Adjustments (4341) Net Noncurrent Deferred Nonoperating Income Taxes (4350) Deferred Tax Regulatory Liability (4361) Other Jurisdictional Liabilities/Deferred Credits - Net (4370) Total Other Liabilities and Deferred Credits - Net (4370) Total Stock (4510) \$42,031.81 Capital Stock (4510) \$66,178.00 Additional Paid-In Capital (4520) Treasury Stock (4530) Other Capital (4540) Retained Earnings (4550) Total Stockholders' Equity	Unamortized Nonoperating Investment Tax Credits - Net (4330)	
Net Noncurrent Deferred Nonoperating Income Taxes (4350) Deferred Tax Regulatory Liability (4361) Other Jurisdictional Liabilities/Deferred Credits - Net (4370) Total Other Liabilities and Deferred Credits Capital Stock (4510) Additional Paid-In Capital (4520) Treasury Stock (4530) Other Capital (4540) Retained Earnings (4550) Total Stockholders' Equity	Net Noncurrent Deferred Operating Income Taxes (4340)	
Deferred Tax Regulatory Liability (4361)Other Jurisdictional Liabilities/Deferred Credits - Net (4370)Total Other Liabilities and Deferred CreditsCapital Stock (4510)Additional Paid-In Capital (4520)Additional Paid-In Capital (4520)Treasury Stock (4530)Other Capital (4540)Retained Earnings (4550)Total Stockholders' EquityStockholders' Equity	Net Deferred Tax Liability Adjustments (4341)	
Other Jurisdictional Liabilities/Deferred Credits - Net (4370)Total Other Liabilities and Deferred Credits\$42,031.81Capital Stock (4510)\$66,178.00Additional Paid-In Capital (4520)\$0.00Treasury Stock (4530)\$3,697,794.64Other Capital (4540)\$3,697,794.64Retained Earnings (4550)\$13,815,848.76Total Stockholders' Equity\$17,579,821.40	Net Noncurrent Deferred Nonoperating Income Taxes (4350)	
Total Other Liabilities and Deferred Credits\$42,031.81Capital Stock (4510)\$66,178.00Additional Paid-In Capital (4520)\$0.00Treasury Stock (4530)\$0.00Other Capital (4540)\$3,697,794.64Retained Earnings (4550)\$13,815,848.76Total Stockholders` Equity\$17,579,821.40	Deferred Tax Regulatory Liability (4361)	
Capital Stock (4510)\$66,178.00Additional Paid-In Capital (4520)\$0.00Treasury Stock (4530)\$3,697,794.64Other Capital (4540)\$3,697,794.64Retained Earnings (4550)\$13,815,848.76Total Stockholders` Equity\$17,579,821.40	Other Jurisdictional Liabilities/Deferred Credits - Net (4370)	
Additional Paid-In Capital (4520) Treasury Stock (4530) Other Capital (4540) Retained Earnings (4550) Total Stockholders` Equity	Total Other Liabilities and Deferred Credits	\$42,031.81
Treasury Stock (4530) Other Capital (4540) Retained Earnings (4550) Total Stockholders` Equity	Capital Stock (4510)	\$66,178.00
Other Capital (4540) \$3,697,794.64 Retained Earnings (4550) \$13,815,848.76 Total Stockholders` Equity \$17,579,821.40	Additional Paid-In Capital (4520)	\$0.00
Retained Earnings (4550) \$13,815,848.76 Total Stockholders` Equity \$17,579,821.40	Treasury Stock (4530)	
Total Stockholders` Equity \$17,579,821.40	Other Capital (4540)	\$3,697,794.64
	Retained Earnings (4550)	\$13,815,848.76
Total Liabilities and Stockholder's Equity \$30,744,229.24	Total Stockholders` Equity	\$17,579,821.40
	Total Liabilities and Stockholder`s Equity	\$30,744,229.24

Balance Sheet Accts - Retained Earnings Sched III pg 5 (Ref Page: 6)

	Amount	
Retained Earnings (Beg of Yr)	\$11,4	424,962.18
Net Income	\$2,3	390,886.58
Dividends Declared		
Capital Credit Rotations		
Miscellaneous Debits*		
Miscellaneous Credits*		
Retained Earnings (End of Year)	\$13,8	815,848.76
* Explain any individual item over \$10,000		

Income Statement Accounts - Sched VI pg 1 (Ref Page: 1)

	Amount (c)
Local Network Servcie	
Basic Area Revenue (5001)	\$845,625.75
Private Line Revenue (5040)	\$1,464.00
Other Basic Area Revenue (5060)	\$47,965.61
Total Local Network Service Revenues	\$895,055.36
Network Access Service Revenues	
End User Revenue (5081)	\$458,263.22
Switched Access Revenue (5182)	\$1,752,363.08
Special Access Revenue (5083)	\$1,183,867.81
Total Network Access Revenue	\$3,394,494.11
Long Distance Message Revenue (5100)	\$3,139.17
Miscellaneous Revenue (5200)	\$333,747.49
Directory Revenue (5230)	\$51,544.05
Non-Regulated Operating Revenue (5280)	
Uncollectible Revenue (5300)	(\$27,753.40)
TOTAL OPERATING REVENUE	\$4,705,733.58

Income Statement - Operating Exp - Plant Specfic - Sched VI pg 2 (Ref Page: 2)

	T _(-) (-)
	Total (c)
Plant Specific Operation Expense	
Motor Vehicle Expense (6112)	\$2,978.50
Aircraft Expense (6113)	
Tools and Other Work Equipment Expense (6114)	
Total Network Support Expenses	\$2,978.50
Land and Building Expense (6121)	\$98,192.50
Furniture and Artworks Expense (6122)	\$0.00
Office Equipment Expense (6123)	\$11,379.73
General Purpose Computers Expense (6124)	\$5,678.74
Total Support Expense	\$115,250.97
Non-Digital Switching Expense (6211)	
Digital Electronic Expense (6212)	\$278,439.93
Total Central Off. Switch. Exp	\$278,439.93
Operator System Expense (6220)	
Radio System Expense (6231)	
Circuit Equipment Expense (6232)	\$3,139.48
Total Central Off. Trans. Exp.	\$3,139.48
Station Apparatus Expense (6311)	
Large PBX Expense (6341)	
Public Tele. Terminal Equipment (6351)	
Other Terminal Equipment Expense (6362)	
Total Info. Org. Term. Equip	\$0.00
Poles Expense (6411)	\$25,245.07
Aerial Cable Expense (6421)	\$192,380.49
Underground Cable Expense (6422)	
Buried Cable Expense (6423)	\$213,599.11
Submarine and Deep Sea Cable (6424)	

Income Statement - Operating Exp - Plant Specfic - Sched VI pg 2 (Ref Page: 2)

	Total (c)
Intrabuilding Network Cable Expense (6426)	
Aerial Wire Expense (6431)	\$381.52
Conduit Systems Expense (6441)	
Total Cable and Wire Expense	\$431,606.19
Total Plant Spc. Expense	\$831,415.07

Income Statement - Operating Exp - Plant NonSpecfic - Sched VI pg 3 (Ref Page: 3)

	Total (c)
Plant NonSpecific Operating Expense	
Plant held for future Telephone use (6511)	
Provisioning Expense (6512)	\$25,245.97
Total other PPE Expense	\$25,245.97
Power Expense (6531)	\$17,578.80
Network Administration Expense (6532)	\$25,518.82
Testing Expense (6533)	\$12,666.47
Plant Operations Administration Expense (6534)	\$157,921.43
Engineering Expense (6535)	\$57,185.49
Total Network Ops Expense	\$270,871.01
Access Expense (6540)	\$103,613.08
Depreciation Expense - Telecomm Plant in Service (6561)	\$1,632,906.99
Depreciation Expense - Property Held for Future Telecom Use (6562)	
Amortization - Tangible (6563)	
Amortization - Intangible (6564)	
Amortization - Other	
Total Depreciation and Amortization Epx	\$1,632,906.99
Total Plant NonSpecific Expense	\$2,032,637.05
Customer Operations Expense	
Product Management and Sales (6611)	\$72.78
Product Advertising (6613)	
Total Marketing Expense	\$72.78
Call Completion Services (6621)	\$9,221.23
Number Services (6622)	\$93,115.16
Customer Services (6623)	\$282,055.67
Total Services Expense	\$384,392.06
General and Administrative (6720)	\$795,188.58

Income Statement - Operating Exp - Plant NonSpecfic - Sched VI pg 3 (Ref Page: 3)

	Total (c)
Provision for Uncollectible Notes Receivable (6790)	
Total Corp. Oper. Expense	\$795,188.58
Net Operating Revenue	\$662,028.04

Income Statement - Operating Exp - Sched VI pg 4 (Ref Page: 7)

	Amount
Other Operating Income and Expense (7100)	(\$269,426.54)
Operating Taxes	
Operating Investment Tax Credits Net (7210)	
Operating Federal Income Taxes (7220)	(\$105,359.79)
Operating State and Local Income Taxes (7230)	
Operating Other Taxes (7240)	\$443,950.91
Provision for Deferred Operating Income Tax - Net (7250)	
Total Operating Taxes	\$338,591.12
Nonoperating Income and Expense (7300)	\$4,096,690.37
Nonoperating Taxes (7400)	
Interest and Related Items (7500)	\$583,064.97
Extraordinary Items (7600)	
Jurisdictional Differences and NonRegulated Income	
Income Effect of Jurisdictional Differences - Net (7910)	
Nonregulated Net Income (7990)	(\$1,199,911.48)
Net Income	\$2,367,724.30

	Amount (c)
Current Assets	
Cash and Equivalents (1120)	\$5,054,468.50
Receivables (1170)	\$531,970.60
Allowance for Doubtful Accounts (1171)	\$0.00
Inventories (1220)	\$1,189,563.41
Prepayments (1280)	\$448,836.29
Other Current Assets (1350)	
Non-Regulated Investments (1406)	\$1,048,320.17
Other Noncurrent Assets (1410)	\$9,431,413.57
Deferred Maintenance and Retirements (1438)	
Other Jurisdictional Assets - Net (1500)	
Total Current Assets	\$17,704,572.54

	Beg Bal (c)	Additions (d)	Retirements (e)	Transfer (f)	End Bal (g)
Telephone Plant					
Telephone Plant in Service (2001)	\$32,714,841.30	\$2,628,809.90	\$0.00	\$0.00	\$35,343,651.20
Property Held for Future Telephone Use (2002)					
Tele. Plant Under Construct Short Term (2003)	\$759,660.11	\$2,729,079.11	\$0.00	\$2,539,101.31	\$949,637.91
Tele. Plant Under Construct Long Term (2004)					
Telephone Plant Adjustment (2005)					
Nonoperating Plant (2006)					
Goodwill (2007)					
Total Telephone Plant	\$33,474,501.41	\$5,357,889.01	\$0.00	\$2,539,101.31	\$36,293,289.11
Land and Support Assets					
Land (2111)	\$88,508.91	\$0.00	\$0.00	\$0.00	\$88,508.91
Motor Vehicles (2112)	\$548,761.60	\$43,938.00	\$0.00	\$0.00	\$592,699.60
Aircraft (2113)					
Tools and Other Work Equipment (2114)	\$385,005.11	\$6,508.41	\$0.00	\$0.00	\$391,513.52
Buildings (2121)	\$2,268,845.40	\$0.00	\$0.00	\$0.00	\$2,268,845.40
Furniture (2122)	\$173,851.06	\$3,107.88	\$0.00	\$0.00	\$176,958.94
Office Equipment (2123)	\$239,163.14	\$643.50	\$0.00	\$0.00	\$239,806.64
General Purpose Computers (2124)	\$1,498,279.34	\$72,027.08	\$0.00	\$0.00	\$1,570,306.42
Total Land and Support Assets	\$5,202,414.56	\$126,224.87	\$0.00	\$0.00	\$5,328,639.43
Central Office - Switching					
Non-Digital Switching (2211)					

				-	
	Beg Bal (c)	Additions (d)	Retirements (e)	Transfer (f)	End Bal (g)
Digital Electronic Switching (2212)	\$6,278,409.68	\$0.00	\$0.00	\$3,361,926.00	\$2,916,483.68
Total Central Office - Switching	\$6,278,409.68	\$0.00	\$0.00	\$3,361,926.00	\$2,916,483.68
Total Operator Systems (2220)					
Central Office - Transmission					
Radio Systems (2231)					
Circuit Equipment (2232)	\$6,185,574.15	\$313,051.38	\$0.00	\$3,361,926.00	\$9,860,551.53
Total Central Office Tranmission	\$6,185,574.15	\$313,051.38	\$0.00	\$3,361,926.00	\$9,860,551.53
Information Origination Termination					
Station Apparatus (2311)	\$38,477.14	\$0.00	\$0.00	\$0.00	\$38,477.14
Customer Premise Wire (2321)					
Large PBX (2341)					
Public Telephone Terminal Equipment (2351)					
Other Terminal Equipment (2362)					
Total Information Origin Termination	\$38,477.14	\$0.00	\$0.00	\$0.00	\$38,477.14
Cable and Wire Facilities Assets					
Poles (2411)	\$558,594.82	\$0.00	\$0.00	\$0.00	\$558,594.82
Aerial Cable (2421)	\$2,351,687.43	\$9,868.13	\$0.00	\$0.00	\$2,361,555.56
Underground Cable (2422)	\$19,121.22	\$0.00	\$0.00	\$0.00	\$19,121.22
Buried Cable (2423)	\$11,941,131.51	\$2,178,664.88	\$0.00	\$1,000.64	\$14,120,797.03
Submarine and Deep Sea Cable (2424)					
Intrabuilding Network Cable (2426)					

	Beg Bal (c)	Additions (d)	Retirements (e)	Transfer (f)	End Bal (g)
Aerial Wire (2431)	\$130,938.57	\$0.00	\$0.00	\$0.00	\$130,938.57
Conduit Systems (2441)					
Total Cable and Wire Facilities Assets	\$15,001,473.55	\$2,188,533.01	\$0.00	\$1,000.64	\$17,191,007.20
Amortizable Assets					
Amortizable Tangible Assets (2680)					
Capital Leases (2681)					
Leasonhold Improvements (2682)					
Total Amortizable Assets					
Intangibles (2690)	\$8,492.22	\$0.00	\$0.00	\$0.00	\$8,492.22
Total Tele. Plant in Service 2001	\$32,714,841.30	\$2,627,809.26	\$0.00	\$6,724,852.64	\$35,343,651.20

Balance Sheet Accounts - Sched III Page 5a (Ref Page: 4)

	Amount	
Depreciation and Amortization		
Accumulated Depreciation (3100)	\$21,0	,036,611.78
Accumulated Depreciations - Held for Future Telecom. Use (3200)		
Accumulated Depreciation - Nonoperating (3300)		
Accumulated Amortization - Capitalized Leases (3410)		
Total Depreciation and Amortization	\$21,0	,036,611.78
Net Telephone Plant	\$15,2	,256,677.33
Total Assets	\$32,9	,961,249.87

Balance Sheet Accounts - Sched III Pages 5-6 (Ref Page: 5)

nt Liabilities nt Accounts and Notes Payable (4000) mer's Deposits (4040) ne Taxes - Accured (4070) Taxes - Accrued (4080) urrent Deferred Operating Income Taxes (4100) urrent Deferred Nonoperating Income Taxes (4110)	\$17,914.87 \$33,641.00 (\$34,726.92) \$409,988.73 \$426,817.68 \$14,481,596.52
mer's Deposits (4040) ne Taxes - Accured (4070) Taxes - Accrued (4080) urrent Deferred Operating Income Taxes (4100)	\$33,641.00 (\$34,726.92) \$409,988.73 \$426,817.68
ie Taxes - Accured (4070) Taxes - Accrued (4080) urrent Deferred Operating Income Taxes (4100)	(\$34,726.92) \$409,988.73 \$426,817.68
Taxes - Accrued (4080) urrent Deferred Operating Income Taxes (4100)	\$409,988.73 \$426,817.68
urrent Deferred Operating Income Taxes (4100)	\$426,817.68
	\$426,817.68
urrent Deferred Nonoperating Income Taxes (4110)	\$426,817.68
	\$426,817.68
Current Liabilities (4130)	
Current Liabilities	\$14,481,596.52
Term Debt and Funded Debt (4200)	
Liabilities and Deferred Credits	
Long Term Liabilities and Deferred Credits (4300)	(\$315,856.00)
ortized Operating Investment Tax Credits - Net (4320)	
ortized Nonoperating Investment Tax Credits - Net (4330)	
oncurrent Deferred Operating Income Taxes (4340)	
eferred Tax Liability Adjustments (4341)	
oncurrent Deferred Nonoperating Income Taxes (4350)	
red Tax Regulatory Liability (4361)	
Jurisdictional Liabilities/Deferred Credits - Net (4370)	
Other Liabilities and Deferred Credits	(\$315,856.00)
al Stock (4510)	\$63,742.00
onal Paid-In Capital (4520)	
ury Stock (4530)	
Capital (4540)	\$3,676,038.65
ned Earnings (4550)	\$14,628,911.02
Stockholders` Equity	\$18,368,691.67
Liabilities and Stockholder's Equity	\$32,961,249.87

Balance Sheet Accts - Retained Earnings Sched III pg 5 (Ref Page: 6)

	Amount
Retained Earnings (Beg of Yr)	\$13,815,848.76
Net Income	\$924,480.73
Dividends Declared	
Capital Credit Rotations	\$0.00
Miscellaneous Debits*	\$618,091.47
Miscellaneous Credits*	\$506,673.00
Retained Earnings (End of Year)	\$14,628,911.02
* Explain any individual item over \$10,000	

Note:

The credit and debit adjustments to retained earnings are for audit adjustments, for incorrect entry.

Income Statement Accounts - Sched VI pg 1 (Ref Page: 1)

	Amount (c)
Local Network Servcie	
Basic Area Revenue (5001)	\$812,555.78
Private Line Revenue (5040)	\$402.00
Other Basic Area Revenue (5060)	\$50,239.80
Total Local Network Service Revenues	\$863,197.58
Network Access Service Revenues	
End User Revenue (5081)	\$439,519.22
Switched Access Revenue (5182)	\$2,063,200.53
Special Access Revenue (5083)	\$1,292,773.58
Total Network Access Revenue	\$3,795,493.33
Long Distance Message Revenue (5100)	\$1,983.91
Miscellaneous Revenue (5200)	\$496,795.42
Directory Revenue (5230)	\$48,951.11
Non-Regulated Operating Revenue (5280)	
Uncollectible Revenue (5300)	\$26,446.79
TOTAL OPERATING REVENUE	\$5,179,974.56

Income Statement - Operating Exp - Plant Specfic - Sched VI pg 2 (Ref Page: 2)

	Total (c)
Plant Specific Operation Expense	
Motor Vehicle Expense (6112)	\$2,905.36
Aircraft Expense (6113)	\$0.00
Tools and Other Work Equipment Expense (6114)	\$0.00
Total Network Support Expenses	\$2,905.36
Land and Building Expense (6121)	\$107,095.63
Furniture and Artworks Expense (6122)	\$0.00
Office Equipment Expense (6123)	\$8,018.10
General Purpose Computers Expense (6124)	\$6,254.10
Total Support Expense	\$121,367.83
Non-Digital Switching Expense (6211)	\$0.00
Digital Electronic Expense (6212)	\$344,225.66
Total Central Off. Switch. Exp	\$344,225.66
Operator System Expense (6220)	\$0.00
Radio System Expense (6231)	\$0.00
Circuit Equipment Expense (6232)	\$52,384.70
Total Central Off. Trans. Exp.	\$52,384.70
Station Apparatus Expense (6311)	\$0.00
Large PBX Expense (6341)	\$0.00
Public Tele. Terminal Equipment (6351)	\$0.00
Other Terminal Equipment Expense (6362)	\$0.00
Total Info. Org. Term. Equip	\$0.00
Poles Expense (6411)	\$102,330.74
Aerial Cable Expense (6421)	\$81,339.30
Underground Cable Expense (6422)	\$0.00
Buried Cable Expense (6423)	\$167,221.34
Submarine and Deep Sea Cable (6424)	\$0.00

Income Statement - Operating Exp - Plant Specfic - Sched VI pg 2 (Ref Page: 2)

	Total (c)
Intrabuilding Network Cable Expense (6426)	\$0.00
Aerial Wire Expense (6431)	\$1,198.63
Conduit Systems Expense (6441)	\$0.00
Total Cable and Wire Expense	\$352,090.01
Total Plant Spc. Expense	\$872,973.56

Income Statement - Operating Exp - Plant NonSpecfic - Sched VI pg 3 (Ref Page: 3)

	Total (c)
Plant NonSpecific Operating Expense	
Plant held for future Telephone use (6511)	\$0.00
Provisioning Expense (6512)	\$26,955.63
Total other PPE Expense	\$26,955.63
Power Expense (6531)	\$108,586.28
Network Administration Expense (6532)	\$27,969.28
Testing Expense (6533)	\$22,075.74
Plant Operations Administration Expense (6534)	\$113,869.41
Engineering Expense (6535)	\$45,864.76
Total Network Ops Expense	\$318,365.47
Access Expense (6540)	\$81,718.15
Depreciation Expense - Telecomm Plant in Service (6561)	\$2,082,952.28
Depreciation Expense - Property Held for Future Telecom Use (6562)	\$0.00
Amortization - Tangible (6563)	\$0.00
Amortization - Intangible (6564)	\$0.00
Amortization - Other	\$0.00
Total Depreciation and Amortization Epx	\$2,082,952.28
Total Plant NonSpecific Expense	\$2,509,991.53
Customer Operations Expense	
Product Management and Sales (6611)	\$12,742.59
Product Advertising (6613)	\$1,034.92
Total Marketing Expense	\$13,777.51
Call Completion Services (6621)	\$8,628.93
Number Services (6622)	\$105,400.60
Customer Services (6623)	\$268,935.59
Total Services Expense	\$382,965.12
General and Administrative (6720)	\$916,888.45

Income Statement - Operating Exp - Plant NonSpecfic - Sched VI pg 3 (Ref Page: 3)

	Total (c)
Provision for Uncollectible Notes Receivable (6790)	\$0.00
Total Corp. Oper. Expense	\$916,888.45
Net Operating Revenue	\$483,379.00

Income Statement - Operating Exp - Sched VI pg 4 (Ref Page: 7)

	Amount
Other Operating Income and Expense (7100)	\$359,072.73
Operating Taxes	
Operating Investment Tax Credits Net (7210)	\$0.00
Operating Federal Income Taxes (7220)	\$906,395.87
Operating State and Local Income Taxes (7230)	\$73,244.25
Operating Other Taxes (7240)	\$344,759.47
Provision for Deferred Operating Income Tax - Net (7250)	
Total Operating Taxes	\$1,324,399.59
Nonoperating Income and Expense (7300)	\$2,686,837.90
Nonoperating Taxes (7400)	\$0.00
Interest and Related Items (7500)	\$576,508.93
Extraordinary Items (7600)	\$0.00
Jurisdictional Differences and NonRegulated Income	
Income Effect of Jurisdictional Differences - Net (7910)	\$0.00
Nonregulated Net Income (7990)	(\$703,900.38)
Net Income	\$924,480.73

<u>REQUESTNO.8:</u> Provide the return on equity and return on rate base – total company and Kentucky intrastateonly–foreachyear for the past five years.

OBJECTION:This request is overly broad, unduly burdensome, and is not reasonably
calculated to lead to the discovery of admissible evidence. The phrase
"return on equity and return on rate base – total company and Kentucky
intrastate only" is vague and ambiguous. This information is not kept in
the ordinary course of business, and it is not readily available to average
schedule companies. The data sought is competitively sensitive and
d HIGHLY CONFIDENTIAL. Without waiving these objections, the
RLECsrespondasfollows.

<u>RESPONDENT:</u> Stephen Jones, Regulatory & Marketing Manager, Ballard Rural TelephoneCooperativeCorporation,Inc.

<u>RESPONSE:</u> Returnonequity-totalcompany:



Returnonratebase-totalcompany:

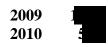


Returnonequity–Kentuckyintrastate:



Returnonratebase–Kentuckyintrastate:





REQUESTNO.9:	State the number of access lines subscribing to stand-alone basic service (that is, without any additional optional features or ser includingDSL)atyearend,foreachofthepastfiveyears.	local vices,
OBJECTION:	This request is overly broad, unduly burdensome, and is not reasonably calculated to lead to the discovery of admissible evidence. The sought is competitively sensitive and HIGHLY CONFIDENTIA Withoutwaivingtheseobjections, the RLECs respondes follows.	data .L.
RESPONDENT:	Stephen Jones, Regulatory & Marketing Manager, Ballard Rura TelephoneCooperativeCorporation,Inc.	ıl
RESPONSE:	asofDecember31.2006 notavailable	

<u>RESPONSE:</u>	asonDecember 51,2000	notavanable
	asofDecember31,2007	notavailable
	asofDecember31,2008	notavailable
	asofDecember31,2009	notavailable
	asofDecember31,2010	notavailable
	Current	1

REQUESTNO.10:	Does your company or an affiliate provide DSL? If the answer provide:	is yes,
	a. The number of residential and business lines that subscribe to DS service;	L
	b. TheaveragemonthlypriceforDSLfor2011;and	
	c. If an affiliate provides DSL, how the ILEC company is compens (including structure and level) for the use of the local loop to provide DSL.	ated
<u>OBJECTION:</u>	discoveryof admissible evidence; DSL services are not directly at is this proceeding. The RLECs also object to the extent that this r	

<u>RESPONDENT:</u> Stephen Jones, Regulatory & Marketing Manager, Ballard Rural TelephoneCooperativeCorporation,Inc.

<u>RESPONSE:</u> Yes.

- a. Residential 2 Business 1
- **b.** \$
- c. NECATariffF.C.C.No.5

<u>REQUESTNO.11:</u>	What is the monthly recurring price (at year-end 2010) and number o units sold (during calendar year 2010) for each bundle or package that includesbasiclocalservice?	f
OBJECTION:	This request is vague and ambiguous because "units" and "number of unitssold" arenotdefined. The datasought is competitively sensiti ve and HIGHLY CONFIDENTIAL. Without waiving these objections, the RLECs respondes follows.	
<u>RESPONDENT:</u>	Stephen Jones, Regulatory & Marketing Manager, Ballard Rural TelephoneCooperativeCorporation,Inc.	

<u>RESPONSE:</u> Notapplicable.TheCompanydoesnotofferbundles.

- **<u>REQUESTNO.12</u>**: State the current level of basic local service and the correspondint enterstate SLC, assuming no additional features are purchased by the customer.
- **OBJECTION:** Thisrequestisoverlybroadandisnotreasonablycalculatedtole adtothe discoveryofadmissibleevidence. The phrase "current level of ba siclocal service" is vague and ambiguous. To the extent that this request se eks information regarding the RLECs' interstate rates, such request is irrelevant to the subject of this proceeding. This request seeks publicly availableinformationcontainedinCommissionordersortariffsfi ledwith and approved by the Commission. This request further seeks publicly available information contained in tariffs filed with and approved b ythe FCC.Withoutwaivingtheseobjections,theRLECsrespondasfollows.

<u>RESPONDENT:</u> Stephen Jones, Regulatory & Marketing Manager, Ballard Rural TelephoneCooperativeCorporation,Inc.

<u>RESPONSE:</u>Residentialandsingle-linebusinessSLC:\$6.50Multi-linebusinessSLC:\$9.20

- **<u>REQUESTNO.13</u>**: Provide your average revenue per residential and switched access line for each of the past five years, including all revenues for optional ret ail services in the numerator. Identify all additional features and se rvices for which revenues we recollected in each year.
- **<u>OBJECTION:</u>** This request is overly broad, unduly burdensome, and not reasonably calculated to lead to the discovery of admissible evidence. This request is vague and ambiguous because the meaning of "average revenue per residential and switched access line" is unclear; this type of data is not kept by the RLECs in the ordinary course of business, and even if it would be HIGHLY CONFIDENTIAL. Without waiving these objections, the RLECs respondes follows.
- **<u>RESPONDENT:</u>** Stephen Jones, Regulatory & Marketing Manager, Ballard Rural TelephoneCooperativeCorporation,Inc.
- **<u>RESPONSE:</u>** Seeobjectionaboveandseebelow.

AnonymousCallRejection **BusinessTollDenial00-Dialing** BusinessTollRestriction011Internatio **BusinessTollDenial411Dialing BusinessTollDenial976Dialing BusinessTollDenial0-Dialing BusinessTollDenial0+Dialing BusinessTollDenial1+Dialing BusinessTollDenial BusinessTollDenial0+&1+Dialing BusinessTollDenialByExchange BusinessTollDenialBvAreaCode AutomaticCallDiverter CallerID CallerIDW/name CallerIDOnCallWaiting** CallTrace **MusicOnHoldOneLine MusicOnHoldTwoLine MusicOnHoldThreeLine MusicOnHoldFourLine** NonListNumber NonPublishedNumber Residence30ListSpeedCalling Residence3WayConferenceCalling Residence8ListSpeedCalling

ResidenceCallForwarding ResidenceCallReturn **Residence**CallWaiting **ResidenceRepeatDialing ResidenceTollDenial00-Dialing ResidenceTollRestriction011Internati ResidenceTollDenial411 ResidenceTollDenial976 ResidenceTollDenial0-ResidenceTollDenial0+ ResidenceTollDenial1+ ResidenceTollDenialByTelephoneNumbe ResidenceTollDenial0+&1+** ResidenceTollDenialByAreaCode ResidenceTollDenialByExchange SelCallAcceptance **PreferredCallForwarding** CallScreening **IdentifiedRing IdentifiedRing IdentifiedRing IdentifiedRing** 900Blocking **VoiceMail** AdditionalVoiceMailBox **VoiceMailPlus**

REQUESTNO.14:	With respect to the access revenue shift estimate and number	s you filed
	with the Commission on or about April 15, 2011, provide all workpa	apers
	for each such estimate or number, including spreadsheets, calcul	ations ,
	andinputdata.	

OBJECTION:This request seeks the production of documents and information that is
subject to the attorney-client privilege and attorney work product doctrThis request is overly broad, unduly burdensome, and is not reasonably
calculated to lead to the discovery of admissible evidence. Thedata
sought is competitively sensitive and HIGHLY CONFIDENTIAL.
Without waiving these objections, the RLEC srespond as follows.

<u>RESPONDENT:</u> Stephen Jones, Regulatory & Marketing Manager, Ballard Rural TelephoneCooperativeCorporation,Inc.

<u>RESPONSE:</u> Seeobjectionaboveandtheattacheddocumentation.

270/856 0-9999 AA AB BA BC DA DD GC GD GH GL GN HB HD IC ID II OE RC RD SA SH SM SP SQ T3 TJ TZ	FOLSOMDALE FLDLKY0100T GB	270/345 0-9999 AA AB BA BC DA DD GC GD GH GL GM GN HD IC ID II RC RD SA SM SP SQ TJ	270/623 0-9999 AA AB BA BC DA DD GC GD GH GL GN HB HD IC ID II RC RD SA SH SM SP SQ TJ	270/354 0-9999 AA AB BA BC DA DD GC GD GH GL GN HB HD IC ID II RC RD SA SH SM SP SQ TJ	270/642 0-9999 AA AB BA BC DA DD GC GD GH GL GN HB HD IC ID II RC RD SA SH SM SP SQ TJ	NPA/NXX Range Leasing Company/Locality Office Type	Page 1 of 3 Wort Wire Center Report - Effective Locality CLL Host Switch LRN WCV
						Serving Company LATA Presence	onal Exchange Carr Wire Center Report - Host Switch L
							rier Assoc - Effective LRN
07025	07025	07056	07052	86690	07039	Serving Locality/State NPA/NXX Range State Locality	e WCV
03079	03079	03034	03088	03006	03114	/State State Loca	WCH
0421	0421	0421	0421	0421	0421	ulity	ASEC R
464	464	464	464	464	464		ASEC Residing Lata
09/01/2008	09/01/2008	06/01/2005	07/01/2004	07/01/2004	07/01/2004	Tandem	03/28/2011 Effective From Thru

Page 2 of 3		National E	onal Exchange Carr Wire Center Report -	Carrier / port - Effe	National Exchange Carrier Association Wire Center Report - Effective				03/28/2011
Locality	CLLI	Host	Host Switch	LRN	WCV	WCH	ASEC R	ASEC Residing Lata	From Thru
NPA/NXX Range Leasing Company/Locality	y/Locality	Office Type	Serving LATA	Company Presence	Serving Locality/State NPA/NXX Range State Locality	y/State e State Loc	ality		Tandem
					07020	03008	0421	464	07/01/2004
270/437 0-9999		AA AB BA BC DA DD GC GD GH GL GN HB HD IC ID II RC RD SA SH SM SP SQ TJ							
					07072	02986	0421	464	07/01/2004
270/492 0-9999 731/498 0-9999		AA AB BA BC DA DD GC GD GH GL GM GN HB HD IC ID II RC RD SA SH SM SP SQ TJ							
					07040) 03017	0421	464	07/01/2004
270/489 0-9999		AA AB BA BC DA DD GC GD GH GL GN HB HD IC ID II RC RD SA SH SM SP SQ TJ							
					07034	1 03094	0421	464	07/01/2004
270/674 0-9999		AA AB BA BC DA DD GC GD GH GL GN HB HD IC ID II RC RD SA SH SM SP SQ TJ							
					07063	3 03013	0421	464	07/01/2004
270/435 0-9999		AA AB BA BC DA DD GC GD GH GL GN HB HD IC ID II RC RD SA SH SM SP SQ TJ							

Page 3 of 3	Natio V	National Exchange Carrier Association Wire Center Report - Effective	je Carrier / leport - Effe	er Association Effective				03/28/2011
Locality	CLLI	Host Switch	LRN	WCV	WCH	ASEC R	ASEC Residing Lata	From Thru
NPA/NXX Range Leasing Company/Locality	pany/Locality Office Type	pe Serving LATA	g Company Presence	Serving Locality/State NPA/NXX Range State Locality	y/State e State Loc	ality		Tandem
				07080	03030	0421	464	06/01/2005
270/382 0-9999	AA AB BA BC DA DD GC GD GH GL GM GN HD IC ID II RC RD SA SH SM SP SQ TJ	Z S S S S						
				07038	02968	0421	464	07/01/2004
270/436 0-9999	AA AB BA BC DA DD GC GD GH GL GN HB HD IC ID II RC RD SA SH SM SP SQ TJ	IN THE REPORT						
				07067	03043	0421	464	07/01/2004
270/328 0-9999	AA AB BA BC DA DD GC GD GH GL GN HB HD IC ID II RC RD SA SM SP SQ TJ	A SM B D						
				07034	4 03059	0421	464	06/01/2005
270/658 0-9999	AA AB BA BC DA DD GC GD GH GL GM GN HD IC ID II RC RD SA SH SM SP SQ TJ							
				07077	7 03065	0421	464	07/01/2004
270/376 0-9999	AA AB BA BC DA DD GC GD GH GL GN HB HD IC ID II RC RD SA SH SM SP SQ TJ							
Search Criteria: ASEC = 0421, ASEC Name =		0421						

Bob Ragsdale

From: Sent: To: Subject: Attachments:	Dave Crawford [dave@highlandtel.net] Wednesday, April 06, 2011 4:45 PM Bob Ragsdale Re: Access Template HTC KY Price Out.xls
Importance:	High
HTC input NTSR Rate the per line Lines = the per month Requirement per month Requirement annually	
	(NKYXARSØ Host Oneida TN ONEDTNXADS1 12 miles RNKYXARSØ Host Oneida TN ONEDTNXADS1 15 miles TKYXAØ2T (Windstream) Host-Tandem 41 miles @ 64%
Interstate Rate Bands LS = 1 の川の49 LT = 7 インデ TST = 2 ののみろフ	7557 TB 001232 003117 Corrected TST TSF TS for
David Crawford Access Services Manag Highland Telephone Co 423 628-2750 x 280 <u>dave@highlandtel.net</u>	NECA NECA
To: dave@highlandtel	< <u>bragsdale@isitel.com</u> > <u>.net</u> il 6, 2011 12:58:01 PM
Dave,	

Please give me a call when you receive the attached.

Bob Ragsdale

Manager - Regulatory Affairs

ACCESS SERVICE

17. <u>Rates and Charges</u> (Cont'd)

17.6 Rate Tables

17.6.1 Transport Interconnection Charge (TIC) and Local Switching (LS) Rate Bands

Area	LS
Company Name State Number TIC	
Ballard Rural Tel. Coop. Corp., Inc. KY 260396 4	6
Brandenburg Telephone Company KY 260398 1	5
Duo County Tel. Coop., Inc. KY 260401 4	4
Foothills Rural Telephone Coop. Corp. KY 260406 3	4
Gearheart Communications Company, Inc.	_
dba Coalfields Telephone Co., Inc. KY 260408 4	7
Highland Telephone Cooperative, Inc. TN 290565 2	6
Logan Telephone Coop., Inc. KY 260413 3	6
Mountain Rural Tel. Coop. Corp., Inc. KY 260414 4	4
North Central Telephone Cooperative,	
Inc. TN 290573 1	1
Peoples Rural Telephone Cooperative	
Corp. KY 260415 4	5
South Central Rural Tel. Coop. Corp.,	
Inc. KY 260418 4	6
Thacker/Grigsby Telephone Company KY 260419 4	5
West Kentucky Rural Telephone	
Cooperative KY 260421 4	5

PUBLIC SERVICE COMMISSION OF KENTUCKY EFFECTIVE

NOV 0 1 1999

PURSUANT TO 807 KAR 5:011, SECTION 9 (1) BY: Stephan Buy

_

. .

LocalityCLL1Host SwitchLRNWCVWCVASEC Residing LataFrom ThrNPANXX Range Leasing Company/LocalityOffice TypeServingCompanyServing Locality/StateFrom ThrRUSSELL SPRINGSRSSPKYXA01TLT0669802545040146204/01/1997RUSSELL SPRINGSRSSPKYXA01TBA GB II PNE0669802545040146204/01/1997270/33 0-9999AA BA D1 DA 270/33 0-9999AA BA D1 DA GB GC GD HD 270/33 0-9999AA BA D1 DA GB GC GD HD 270/33 0-99990669802545040146202/01/2010270/33 0-9999AA BA D1 DA GB GC GD HD 270/33 0-9999MA BA D1 DA GB GC GD HD 270/33 0-999902545040146202/01/2010270/33 0-9999AA BA D1 DA CO RA RT TJTO AA	Page 1 of 1		National Wire	National Exchange Carrier Associat Wire Center Report - Effective	Vire Center Report - Effective	Association ective				US/28/2011 Effective
Inge Leasing Company/LocalityOffice TypeServing Locality/StatePRINGSRSSPKYXA01T0669802545040146204/01/1997BA GB II PNBA GB II PN0669802545040146204/01/1997ABA D1 DA BI GE PN RD TZ JM XEABA D1 DA RO SR T3 TJ0669802545040146202/01/2010	Locality	CLLI	Ho	st Switch	LRN	WCV	WCH	ASEC	Residing Lata	From Thru
PRINGS RSSPKYXA01T 06698 02545 0401 462 BA GB II PN Image: Comparison of the comparison of	NPA/NXX Range Leasing Compa	ny/Locality	Office Type	Serving LATA		Serving Locali NPA/NXX Rang	y/State le State Lo	cality		Tandem
BA GB II PN A BA D1 DA GB GC GD HD II OE PN RP RQ SR T3 TJ TZ UM XE B GB GC GD HD II OE PN RP	RUSSELL SPRINGS	RSSPKYX	A01T			36990	02545	0401	462	04/01/1997
AA BA D1 DA GB GC GD HD II OE PN RP RQ SR T3 TJ TZ UM XE			BA GB II PN							
						36990	02545	0401	462	02/01/2010
	270/343 0-9999 270/378 0-9999		AA BA D1 DA GB GC GD HD							
	270/379 0-9999 270/430 0-9999 270/433 0-9999 270/858 0-9999		RQ SR T3 TJ TZ UM XE							

.

L

Page 1 of 2	Georgeont d/0/a	National E	onal Exchange Carr Wire Center Report -	Carrier / port - Effe	National Exchange Carrier Association Wire Center Report - Effective				03/28/2011
Locality	CLLI	Host	Host Switch	LRN	WCV	WCH	ASEC R	ASEC Residing Lata	From Thru
NPA/NXX Range	NPA/NXX Range Leasing Company/Locality	Office Type	Serving LATA	Company Presence	Serving Locality/State NPA/NXX Range State Locality	/State State Loc	ality		Tandem
BIG MUD	BGMDKYXARS0	RSO			06409	02224	0408	466	06/01/2005
		DA							
					06409	02224	0408	466	08/01/2001
606/587 0-9999		AA BA DA DD HB HD RA RC RD RF RG RH SQ T3 T9 TK							
HAROLD	HRLDKYXE1GT	GT			06393	02228	0408	466	08/01/2001
		D1 DA GB HB HD T3 T9 TK							
					06393	02228	0408	466	08/01/2001
606/478 0-9999 606/479 0-9999		AA BA DA DD HB HD RA RC RD RF RG RH SQ T3 T9 TK							
HURRICANE CREEK	REEK HURRKYXARSO	RSO			06393	02228	0408	466	06/01/2005
		DA							
IVEL	IVELKYXARSO	SO			06393	02228	0408	466	06/01/2005
		DA							
JACKS CREEK	JKCRKYXARSO	S 0			06433	02220	0408	466	03/01/2007
		DA							
LITTLE MUD	LTMDKYXARS0	0Sb			06393	02228	0408	466	06/01/2005
		DA							
MARE CREEK	MRCRKYXARS0	RSO			06393	02228	0408	466	06/01/2005
		DA							

Page 2 of 2		National I Wire	onal Exchange Carrier Assoc Wire Center Report - Effective	port - Eff	National Exchange Carrier Association Wire Center Report - Effective				03/28/2011
Locality	CLLI	Hos	Host Switch	LRN	WCV	WCH	ASEC R	ASEC Residing Lata	From Thru
NPA/NXX Range Leasing Company/Locality	any/Locality	Office Type	Serving LATA	Company Presence	Serving Locality/State NPA/NXX Range State Locality	//State State Loc	ality		Tandem
PRATER	PRATKYXARSO	ARS0			06393	02228	0408	466	06/01/2005
		DA							
STANVILLE	STVLKYXARSO	ARS0			06393	02228	0408	466	03/01/2007
		DA							
TOLER CREEK	TOCRKYXARS0	ARSO			06393	02228	0408	466	06/01/2005
		DA							
WEEKSBURY	WEKSKYXARS0	(ARSO			06433	02220	0408	466	03/01/2007
		DA							
					06433	02220	0408	466	08/01/2001
606/452 0-9999		AA BA DA DD HB HD RA RC							
Search Criteria: ASEC = 0408, ASEC Name =		SQ T3 T9 TK							

Page 1 of 1	Z	lational Exch Wire Cente	onal Exchange Carrier Assoc Wire Center Report - Effective	National Exchange Carrier Association Wire Center Report - Effective				03/28/2011
Locality	CLLI	Host Switch	tch LRN	N WCV	WCH	ASEC R	ASEC Residing Lata	From Thru
NPA/NXX Range Leasing Company/Locality		Office Type Se	Serving Company LATA Presence	Serving Locality/State NPA/NXX Range State	//State > State Locality	ality		Tandem
ADAIRVILLE	AIVLKYXEDSO			06919	02774	0413	464	11/01/2010
	DA							
AUBURN	AUBNKYXA1GT			06870	02773	0413	464	04/01/2002
	BA D T3	BA DA GB GC T3						
				06870	02773	0413	464	11/01/2010
270/539 0-9999 270/542 0-9999 270/657 0-9999 270/728 0-9999 270/725 0-9999 270/755 0-9999 270/934 0-9999	AA B HB C	AA BA DA GM HB OE TJ TZ						
DUNMOR	DNMRKYXARSO			06854	02838	0413	464	11/01/2010
	DA							
LEWISBURG	LWBGKYXLDS0			06867	02822	0413	464	11/01/2010
	DA							
LOGANSPORT	LGPTKYXARS0			06797	02821	0413	464	11/01/2010
	DA							
ROCHESTER	ROCHKYXARSO			06819	02836	0413	464	11/01/2010
	DA							
Search Criteria: ASEC = 0413, ASEC Name =		-0413						

Locality CLLI		Vational E Wire C Host	National Exchange Carrier Association Wire Center Report - Effective Host Switch LRN WCV	t - Effect	sociation ive WCV	WCH	ASEC	ASEC Residing Lata	03/28/2011 Effective
NPA/NXX Range Leasing Company/Locality		Office Type	Serving Corr LATA Pres	Company Se Presence NF	Serving Locality/State NPA/NXX Range State	ocality/State Range State Locality	ality	¢	rrom Inru Tandem
AMBURGEY	AMBGKYXARS0 DA				06481	02246	0419	466	05/01/2005
ARNOLD FORK	ARNDKYXARSO				06440	02233	0419	466	05/01/2005
CANEY	CANYKYXARSO				06450	02242	0419	466	05/01/2005
	DA								
CARRIE	CARRKYXARSO				06458	02259	0419	466	05/01/2005
	DA								
CLEAR FORK	CLFKKYXARS0				06458	02259	0419	466	05/01/2005
	DA								
CODY	CODYKYXA00T				06481	02246	0419	466	04/01/2005
	GB								
					06481	02246	0419	466	04/04/0005
606/642 0-9999	DA HC TJ	C TJ							0002/1 01/F0
CORDIA	CRDAKYXARSO				06458	02259	0419	466	05/01/2005
	DA								
CUTOFF	CTFFKYXARSO				06471	02275	0419	466	05/01/2005
	DA						I		
DECOY	DECOKYXARS0				06458	~~~~	0440	100	
						60770	24 2	455	05/01/2005

Page 2 of 5		National Exchange Carrier Association	onal Exchange Carri	Carrier /	ler Association				03/28/2011
Locality	CLLI	Host Switch	witch	LRN	WCV	WCH	ASEC Re	ASEC Residing Lata	From Thru
NPA/NXX Range Leasing Company/Locality		Office Type	Serving (LATA F	Company Presence	Serving Locality/State NPA/NXX Range State Locality	State State Loca	ality		Tandem
DEMA	DEMAKYXARS0	0			06440	02233	0419	466	05/01/2005
	DA	Þ							
ELM ROCK	EMRKKYXARS0	0			06458	02259	0419	466	05/01/2005
	DA	Ä							
					06471	02275	0419	466	10/01/2004
606/251 0-9999		DA HC TJ							
GARNER	GRNRKYXARSO	0			06458	02259	0419	466	05/01/2005
		DA							
HANDSHOE	HDSHKYXARSO	D			06458	02259	0419	466	05/01/2005
	- 「「「「「「」」」」				06458	02259	0419	466	10/01/2004
606/438 0-9999 606/785 0-9999	щ	DA HC T3 TJ							
HINDMAN	HNMNKYXARSO	ö			06458	02259	0419	466	05/01/2005
	-	DA							
HOLLY BUSH	HLBUKYXARS0	0			06450	02242	0419	466	05/01/2005
	_	DA							
IRISHMAN	IRSHKYXARS0				06481	02246	0419	466	05/01/2005
	_	DA							
KELLY FORK	KLFKKYXARS0	0			06458	02259	0419	466	05/01/2005
	_	DA							

OA OC4203 OC419 OC4419 OC4419	Page 3 of 5 Locality CLI NPA/NXX Range Leasing Company/Locality KITE KITE KIT	EKYXARSO O	National Exchange Carrier Association Wire Center Report - Effective Host Switch LRN WCV Fice Type Serving Company Serving Local ILATA Presence NPA/NXX Ran 0644 0644	° 0 ge	WCH State State Loc: 02233	ASEC Residing Lata ality 0419 466	Africa Af	2 2 2
06458 02259 0419 466 0 06458 02259 0419 466 0 06437 02251 0419 466 0 06437 02251 0419 466 0 06437 02251 0419 466 0 06438 02259 0419 466 0 06458 02259 0419 466 0 06458 02259 0419 466 0 06458 02259 0419 466 0 06458 02259 0419 466 0 06459 02259 0419 466 0 06450 02259 0419 466 0	KITEKYXARS0 DA LIBRKYXARS0 LTCRKYXARS0				02233 02259 02246	0419 0419 0419	466 466	05/01/2005 05/01/2005 05/01/2005
06458 02259 0419 466 0 06437 02251 0419 466 0 HC TJ 06437 02251 0419 466 0 HC TJ 06458 02259 0419 466 0 06450 02242 0419 466 0 HC TJ 06450 02242 0419 466 0		DA EKYXARSO DA			02259	0419	466	05/01/2005
06437 02251 0419 466 NHCTJ 06437 02251 0419 466 NHCTJ 06458 02259 0419 466 06458 02259 0419 466 466 06458 02259 0419 466 466 06450 02242 0419 466 466		DWKYXARS0 DA		06458	02259	0419	466	06/01/2009
HC TJ HC TJ 06437 02251 0419 466 06458 02259 0419 466 06458 02259 0419 466 06450 02242 0419 466 06450 02242 0419 466	<u>> </u>	TBRKYXARSO DA		06437	02251	0419	466	05/01/2005
06458 02259 0419 466 06458 02259 0419 466 06450 02242 0419 466		DA HC TJ		06437	02251	0419	466	10/01/2004
A A A HC TJ		MAHKYXARS0 DA		06458	02259	0419	466	05/01/2005
р 06450 02242 0419 466 А НС ТЈ	U I	NTPKYXARS0 DA		06458	02259	0419	466	05/01/2005
		DA HC TJ		06450	02242	1	466	10/01/2004

Page 4 of 5	National Wire	onal Exchange Carrier Assoc Wire Center Report - Effective	∍ Carrier / ∍port - Effe	National Exchange Carrier Association Wire Center Report - Effective				03/28/2011
Locality	CLLI Ho	Host Switch	LRN	WCV	WCH	ASEC F	ASEC Residing Lata	From Thru
NPA/NXX Range Leasing Company/Locality	ocality Office Type	Serving LATA	Company Presence	Serving Locality/State NPA/NXX Range State Locality	/State State Loc	ality		Tandem
RAVEN	RAVNKYXARS0			06440	02233	0419	466	05/01/2005
	DA							
RED FOX	RDFXKYXARSO			06481	02246	0419	466	05/01/2005
	DA							
REYNOLDS FORK	RYFKKYXARS0			06458	02259	0419	466	05/01/2005
	DA							
RITCHIE	RTCHKYXARS0			06471	02275	0419	466	05/01/2005
	DA							
SASSAFRAS	SASSKYXARS0			06481	02246	0419	466	05/01/2005
	DA							
SOFTSHELL	SFSHKYXARS0			06458	02259	0419	466	05/01/2005
	DA							
STARFIRE	STFRKYXARS0			06471	02275	0419	466	05/01/2005
	DA							
STEER FORK	STFKKYXARS0			06458	02259	0419	466	05/01/2005
	DA							
TALCUM	TALCKYXARS0			06471	02275	0419	466	05/01/2005
	DA							
				06440	02233	0419	466	10/01/2004
0001+++1 0-3333								

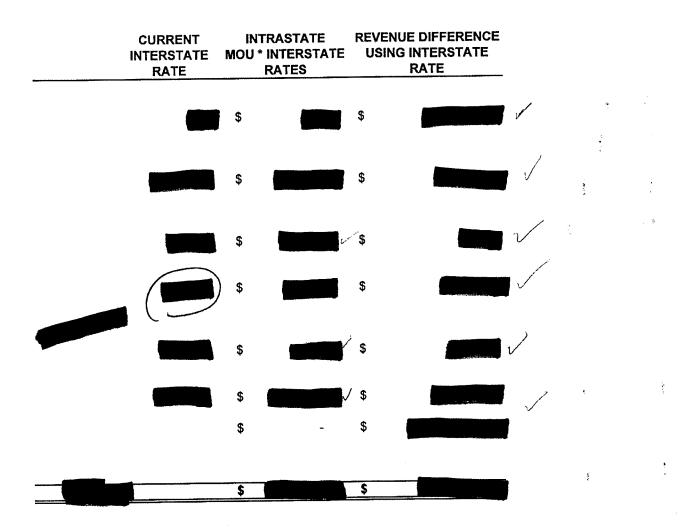
Page 5 of 5		National Ex Wire C	xchange enter Re	ional Exchange Carrier Assoc Wire Center Report - Effective	National Exchange Carrier Association Wire Center Report - Effective				03/28/2011
Locality	CLLI	Host	Host Switch	LRN	WCV	WCH	ASEC R	ASEC Residing Lata	From Thru
NPA/NXX Range Leasing Company/Locality	ocality	Office Type	Serving Company LATA Presence		Serving Locality/State NPA/NXX Range State Locality	/State State Loc	ality		Tandem
VEST	VESTKYXARS0	ö			06458	02259 0419	0419	466	05/01/2005
		DA							
WHITE OAK	WHOKKYXARS0	SO			06437	02251 0419	0419	466	05/01/2005
		DA							
WOLFPEN	WFPNKYXARS0	SO			06481	02246 0419	0419	466	05/01/2005
		DA							
Search Criteria: ASEC = 0419, ASEC Name = 14464		-0419	19						

I.T.G. NTSR RATE DEVELOPMENT PER MINUTE RATE METHOD PSC KY NO. 2A ACCESS TARIFF SECTION 3.9.3(B) 2010

THE FRIENDE COMPANY	AMOUNT
COMPANY: DUO COUNTY TELEPHONE COMPANY	
NTS REVENUE REQUIREMENT:	
Line 1 NTSR RATE PER ACCESS LINE PER MONTH	
2 ACCESS LINES (AS OF 12/31/04)	
3 MONTHLY NTS REVENUE REQUIREMENT	
4 ANNUAL NTS REVENUE REQUIREMENT	
TERMINATING RATED MOU:	
5 2009 TERMINATED RATED MOU PER TRUE-UP CALCULATION	
6 GROWTH FACTOR	
7 FORECASTED 2010 TERMINATED RATED MOU	
NTSR RATE FOR CABS:	
8 2010 NTSR RATE PER TERMINATING RATED MOU	

8 2010 NTSR RATE PER TERMIN

E ACCESS CHARGES ES FOR 2010




1533, 108

.

ESTIMATED ANNUAL INTRASTATE USING INTERSTATE RATE

RESIDUAL INTERCONNECTION \$ TANDEM SWITCHING \$ 800 DATA BASE QUERY PER MESSAGE \$ DA INFO SURCHARGE \$ DATABASE QUERY ANI PER MESSAGE \$ DATABASE QUERY ANI PER MESSAGE \$ LOCAL SWITCHING \$ NTSR N/A	RATE ELEMENT	2010 INTRAS MOU	TATE	CURR INTRAS RAT	TATE	NTRASTATE
800 DATA BASE QUERY PER MESSAGE \$ DA INFO SURCHARGE \$ DATABASE QUERY ANI PER MESSAGE \$ LOCAL SWITCHING \$	RESIDUAL INTERCONNECTION					\$
PER MESSAGE \$	TANDEM SWITCHING					\$
DATABASE QUERY ANI PER MESSAGE		ų				\$
PER MEŠSAGE \$	DA INFO SURCHARGE					\$
						\$
NTSR N/A N/A \$	LOCAL SWITCHING			-1 ef =2120 - 24		\$
	NTSR	N/A	4. ************************************	N/A	3 2 2	\$ a the fact the country
	TOTAL				:	\$



900.15

a 1833,85 2603,85 5222.85

بېرىنى	,	F24 ▼ (*	er politik konstrukter i k Natur i och	SUM(F8:F23)			Salamana an
å	A	································	C	D	E	F	<u> Andrea</u>
1			n 1 1 ann thair an	I.T.G. 2010 NTS	SR TRUE-UP CALC	ULATION	
2		n en	: 		· · · · · · · · · · · · · · · · · · ·		- -
3	Con	pany Name: Duo County	Telephon				
4		······································			Minutes of Use	Total	Dina
5		Access Customer		Originating	Terminating	NTSR	Distri
6		Name	CIC	BILLED AT TERM RAT	e 👔 a se	MOU	
	Ln	(a)	(b)	(c)	(d)	(e)	(
8		BELL SOUTH	0				
9		MCI	222				
0		ATT	288				
		SPRINT	333				
23		QWEST GLOBAL	432				
3		ALLNET	6963			,	
7 5	_	ALLTEL	5253				
<u>0</u> 6		LEVEL 3	5158				
7		T MOBILE	365C				
8		BELLSOUTH MOBILITY	6214				1
9		VERIZON WIRELESS	6500				
Ō		SPRINT NEXTEL	6664				
	14						
2	15						
23	16						
4		TOTAL					
25		: 	•	÷			
		R Revenue Requirement	Calculati	on:	· · · · · · · · · · · · · · · · · · ·		/
26		ECTIVE PERIOD			All and D		1/1/09-1
		1/04 Access lines Reported		· · · · · · ·			
		R Monthly Rate per Access					
		thly NTSR Reveue Requirem	rent				
		ctive Period ctive Period NTSR Reven	·				

a ŝ	A	B C D E	F
		I.T.G. NTSR RATE DEVELOP	MENT
		PER MINUTE RATE METHOD	
		PSC KY NO. 2A ACCESS TARIFF SECTION	N 3.9.3(B)
		2010	
C	:0	MPANY: DUO COUNTY TELEPHONE COMPANY	AMOUNT
_		4	
		NTS REVENUE REQUIREMENT:	
	ine 1	NTSR RATE PER ACCESS LINE PER MONTH	
	2	ACCESS LINES (AS OF 12/31/04)	· · · · · · · · · · · · · · · · · · ·
	3	MONTHLY NTS REVENUE REQUIREMENT	
	4	ANNUAL NTS REVENUE REQUIREMENT	
		TERMINATING RATED MOU:	· · · ·
	5	2009 TERMINATED RATED MOU PER TRUE-UP CALCULATI	0
	6	GROWTH FACTOR	
	7	FORECASTED 2010 TERMINATED RATED MOU	
N	ITS	R RATE FOR CABS:	
	8	2010 NTSR RATE PER TERMINATING RATED MOU	
N			

Daryl L. Hammond, Vice President/Chief Financial Officer Duo County Telephone Cooperative P O Box 80, 2150 North Main Street

TARIFF F.C.C. NO. 5 36th Revised Page 17.10.1

Cancels 35th Revised Page 17-10.1

ACCESS SERVICE

17. <u>Rates and Charges</u> (Cont'd)

17.2 Switched Access Service (Cont'd)

17.2.2 Local Transport

Premium Access

Entrance Facility, Per Termination

							Rate		Synchronous		Synchronous	3	
	Voice		Voice		High		High		Optical		Optical		
Rate	Grade		Grade		Capacity		Capacity		Channel		Channel		
Band	2-Wire		4-Wire		DS1		<u>DS3</u>		0C3		<u>0C12</u>		`
1	\$20.42	(R)	\$32.68	(R)	\$99.96	(R)	\$912.72	(R)	\$928.36	(R)	\$969.03	(R)	
2	\$22.77	Ϊ	\$36.44	Ĩ.	\$111.45		\$1,017.60		\$1,035.04		\$1,080.38		
3	\$27.39		\$43.83		\$134.07	1	\$1,224.11		\$1,245.08		\$1,299.62		÷
4	\$29.78		\$47.65	1	\$145.75		\$1,330.77		\$1,353.58		\$1,412.87		
5	\$30.49		\$48.78		\$149.21		\$1,362.33		\$1,385.68		\$1,446.38		
6	\$34.10		\$54.56		\$166.89		\$1,523.76		\$1,549.87		\$1,617.76		,
7	\$47.64		\$76.23	1	\$233.16		\$2,128.88		\$2,165.36		\$2,260.21		4
8	\$57.17	(R)	\$91.48	(R)	\$279.79	(R)	\$2,554.66	(R)	\$2,598.43	(Ŗ)	\$2,712.25	(Ŕ)	
9	\$70.03	(I)	\$112.06	(I)	\$342.75	(I)	\$3,129.45	(I)	\$3,183.08	(I)	\$3,322.51	(I)	
10	\$74.79	(1)	\$119.68	(I)	\$366.06	(I)	\$3,342.34	(I)	\$3,399.62	(I)	\$3,548.53	(I)	2

Tariff Section <u>Reference</u> 6.1.3(A)(2)

Tariff Section

 $\frac{\text{Reference}}{6.1.3(A)(1)}$

Direct Trunked Transport Direct Trunked Facility, Per Mile

					Mont	hly	Rate						
Rate <u>Band</u>	Voice Grade 2-Wire		Voice Grade <u>4-Wire</u>		High Capacity <u>DS1</u>		High Capacity <u>DS3</u>		Synchronous Optical Channel <u>OC3</u>	\$	Synchronou Optical Channel <u>OC12</u>	s	
1 2 3 4 5 6 7 8 9 10	\$1.46 \$1.63 \$1.96 \$2.13 \$2.43 \$3.40 \$4.08 \$5.00 \$5.34	(R) (R) (I) (I)	\$1.46 \$1.63 \$1.96 \$2.13 \$2.18 \$2.43 \$3.40 \$4.08 \$5.00 \$5.34	(R) (R) (I) (I)	\$6.85 \$7.63 \$9.18 \$9.98 \$10.22 \$11.43 \$15.97 \$19.16 \$23.48 \$25.07	(R) (R) (I) (I)	\$59.66 \$66.51 \$80.01 \$86.98 \$89.05 \$99.60 \$139.15 \$166.98 \$204.55 \$218.47	(R) (R) (I) (I)	\$63.70 \$71.02 \$85.43 \$92.88 \$95.08 \$106.35 \$148.58 \$178.30 \$218.41 \$233.27	(R) (R) (R) (I) (I)	\$79.95 \$89.14 \$107.23 \$116.58 \$119.34 \$133.48 \$186.49 \$223.79 \$274.14 \$292.79	(R) (R) (R) (I) (I)	a a a a a a a a a a a a a a a a a a a

Refer to the Local Transport/Special Access Rate Band Table in Section 17.5.1, following, to view company specific rate band assignments.

Transmittal No. 1278

Issued: June 16, 2010

Effective: July 1, 2010

TARIFF F.C.C. NO. 5

NATIONAL EXCHANGE CARRIER ASSOCIATION, INC.

3rd Revised Page 17-10.1.1 Cancels 2nd Revised Page 17-10.1.1

ACCESS SERVICE

17. Rates and Charges (Cont'd)

17.2 Switched Access Service (Cont'd)

17.2.2 Local Transport (Cont'd)

Premium Access (Cont'd)	Premium	Access	(Cont'd)	
-------------------------	---------	--------	----------	--

Section <u>Reference</u> 6.1.3(A)(2)

Tariff

Direct Trunked Transport (Cont'd) Direct Trunked Termination, Per Termination

					Mo	nthl	y Rate					
Rate Band	Voice Grade 2-Wire		Voice Grade 4-Wire		High Capacity <u>DS1</u>		High Capacity <u>DS3</u>		Synchronous Optical Channel <u>OC3</u>		Synchronous Optical Channel <u>OC12</u>	
1 2 3 4 5 6	\$14.62 \$16.30 \$19.61 \$21.32 \$21.82 \$24.41	(R)	\$14.62 \$16.30 \$19.61 \$21.32 \$21.82 \$24.41	(R)	\$35.53 \$39.62 \$47.66 \$51.81 \$53.04 \$59.32	(R)	\$228.18 \$254.40 \$306.02 \$332.69 \$340.58 \$380.93	(R)	\$236.98 \$264.21 \$317.83 \$345.53 \$353.72 \$395.64 \$552.75	(R)	\$515.98 \$575.27 \$692.01 \$752.31 \$770.16 \$861.42 \$1,203.50	(R)
7 8 9	\$34.10 \$40.92 \$50.13	 (R) (I)	\$34.10 \$40.92 \$50.13	(R) (I)	\$82.88 \$99.46 \$121.83 \$130 12	(R) (I) (T)	\$532.21 \$638.65 \$782.35 \$835.57	 (R) (I) (I)	\$552.75 \$663.30 \$812.54 \$867.82	 (R) (I) (I)	\$1,203.30 \$1,444.20 \$1,769.15 \$1,889.50	(R) (I) (I)
10	\$53.54	(I)	\$53.54	(I)	\$130.12	(I)	\$835.57	(T)	\$867.82	(1)	91,009.DU	(

Refer to the Local Transport/Special Access Rate Band Table in Section 17.5.1, following, to view company specific rate band assignments.

Transmittal No. 1278

Issued: June 16, 2010

Effective: July 1, 2010

ACCESS SERVICE

- 17. Rates and Charges (Cont'd)
 - 17.2 Switched Access Service (Cont'd)
 - 17.2.2 Local Transport (Cont'd)

Premium Access (Cont'd)

Multiplexing, Per Arrangement

	Monthl	y Rate	
Rate Band	DS3 to DS1	DS1 to Void	ce
1	\$207.66 (R)	\$80.17	(R)
2	\$231.52	\$89.39	
3	\$278.51	\$107.53	
4	\$302.78	\$116.89	
5	\$309.96	\$119.67	
6	\$346.68	\$133.85	
7	\$484.36	\$187.00	
8	\$581.23 (R)	\$224.40	(R)
9	\$712.01 (I)	\$274.89	(I)
10	\$760.45 (I)	\$293.59	(I)

Customer Node, Per Node

	Mont	hly Rate				
Rate	OC3	0C12	Nonrecurring Charge			
Band	155.52 Mbps	622.08 Mbps	<u>A11</u>			
1	\$215.57 (R)	\$622.76 (R)	\$640.00			
2	\$240.34	\$694.32	\$640.00			
3	\$289.11	\$835.22	\$640.00			
4	\$314.30	\$908.00	\$640.00			
5	\$321.76	\$929.53	\$640.00			
6	\$359.88	\$1,039.67	\$640.00			
7	\$502.80	\$1,452.55	\$640.00			
8	\$603.36 (R)	\$1,743.06 (R)	\$640.00			
9	\$739.12 (I)	\$2,135.25 (I)	\$640.00			
10	\$789.40 (I)	\$2,280.50 (I)	\$640.00			

Refer to the Local Transport/Special Access Rate Band Table in Section 17.5.1, following, to view company specific rate band assignments.

Transmittal No. 1278

Issued: June 16, 2010

Effective: July 1, 2010

Director - Access Tariffs 80 So. Jefferson Road, Whippany, NJ 07981 Tariff Section <u>Reference</u> 6.1.3(A)(7)

Tariff

Section <u>Reference</u> 6.1.3(A)(5)

d)

INC. TARIFF F.C.C. NO. 5 21st Revised Page 17-10.2.1 Cancels 20th Revised Page 17-10.2.1

ACCESS SERVICE

17. Rates and Charges (Cont'd)

17.2 Switched Access Service (Cont'd)

17.2.2 Local Transport (Cont'd)

Premium Access (Cont'd)

Customer Premises Port, Per Port

Tariff Section <u>Reference</u> 6.1.3(A)(7)

OC3 155.52 Mbps	Monthly Ra	te	Nonrecurring Charge
	455 02	(7)	None
Rate Band 1	\$66.03 \$73.61	(R) 1	None
Rate Band 2	\$88.55		None
Rate Band 3	\$96.27		None
Rate Band 4	\$98.55	1	None
Rate Band 5	\$110.23		None
Rate Band 6	\$154.00		None
Rate Band 7	\$184.80	(R)	None
Rate Band 8	\$226.38	(I)	None
Rate Band 9	\$241.78	(I)	None
Rate Band 10	Ş241.70	(1)	none
and 1 F1 04 Mbma			
STS-1 51.84 Mbps			
Rate Band 1	\$84.92	(R)	\$640.00
Rate Band 2	\$94.68	T	\$640.00
Rate Band 3	\$113.90	1	\$640.00
Rate Band 4	\$123.82		\$640.00
Rate Band 5	\$126.76		\$640.00
Rate Band 6	\$141.78		\$640.00
Rate Band 7	\$198.08		\$640.00
Rate Band 8	\$237.70	(R)	\$640.00
Rate Band 9	\$291.18	(I)	\$640.00
Rate Band 10	\$310.99	(I)	\$640.00
Rate Band 10	4		·
DS3 44.736 Mbps			
D33 44.750 Mapb			
Rate Band 1	\$84.92	(R)	\$640.00
Rate Band 2	\$94.68	i l'	\$640.00
Rate Band 3	\$113.90		\$640.00
Rate Band 4	\$123.82		\$640.00
Rate Band 5	\$126.76		\$640.00
Rate Band 6	\$141.78	1	\$640.00
Rate Band 7	\$198.08		\$640.00
Rate Band 8	\$237.70	(R)	\$640.00
Rate Band 9	\$291.18	(I)	\$640.00
Rate Band 10	\$310.99	(I)	\$640.00
Rate Band IV	4010.00	/	,

Refer to the Local Transport/Special Access Rate Band Table in Section 17.5.1, following, to view company specific rate band assignments.

Transmittal No. 1278

Issued: June 16, 2010

Effective: July 1, 2010

INC. TARIFF F.C.C. NO. 5 4th Revised Page 17-10.2.1.1 Cancels 3rd Revised Page 17-10.2.1.1

ACCESS SERVICE

17. Rates and Charges (Cont'd)

17.2 Switched Access Service (Cont'd)

17.2.2 Local Transport (Cont'd)

Premium Access (Cont'd)

Tariff Section <u>Reference</u> 6.1.3(A)(7)

Customer Premises Port, Per Port (Cont'd)

DS1 1.544 Mbps	Monthly Rat	<u>e</u>	Nonrecurring Charge
Rate Band 1	\$21.77	(R)	\$640.00
Rate Band 2	\$24.27		\$640.00
Rate Band 3	\$29.20		\$640.00
Rate Band 4	\$31.74		\$640.00
Rate Band 5	\$32.50		\$640.00
Rate Band 6	\$36.35		\$640.00
Rate Band 7	\$50.78		\$640.00
Rate Band 8	\$60.94	(R)	\$640.00
Rate Band 9	\$74,65	(I)	\$640.00
Rate Band 10	\$79.72	(I)	\$640.00

Add/Drop Multiplexing Central Office Port, Per Port

6.1.3(A)(6)

Monthly	Rate	
DS	22	
D2	55	

Rate Band	OC3 155.52 Mbps	1	DS3 44.736 Mbps		DS1 1.544 Mbps	
1	\$66.03	(R)	\$43.55	(R)	\$17.42	(R)
2	\$73.61		\$48.55	1	\$19.42	
3	\$88.55		\$58.40	1	\$23.36	
4	\$96.27		\$63.49	1	\$25.40	1
5	\$98.55		\$65.00		\$26.00	
6	\$110.23	1	\$72.70		\$29.08	
7	\$154.00		\$101.57		\$40.63	
8	\$184.80	(R)	\$121.88	(R)	\$48.76	(R)
9	\$226.38	(I)	\$149.31	(I)	\$59.73	(I)
10	\$241.78	(I)	\$159.46	(I)	\$63.79	(I)

Refer to the Local Transport/Special Access Rate Band Table in Section 17.5.1, following, to view company specific rate band assignments.

Transmittal No. 1278

Issued: June 16, 2010

Effective: July 1, 2010

ACCESS SERVICE

17. Rates and Charges (Cont'd)

17.5 Rate Tables (Cont'd)

17.5.1	Multiline Business End User Common Line (MLB EUCL),
	Local Switching (LS), Local Transport/Special Access
	and Tandem Switched Transport (TST) Rate Bands (Cont'd)

				R	ate Band		
Company Name	State	Study Area Number	MLB EUCL	LS	Local Transport/ Special <u>Access</u>	TST	
	WV	200267	15	1	9	2	(C)
Armstrong Tel. Co.	NY	150071	15	2	ē	ī	Ĩ
Armstrong Tel. Co NY	PA	170189	15	7	ē	2	
Armstrong Tel. Co PA	WV	200256	15	2	6	ī	(ċ)
Armstrong Tel. Co. of West Virginia	PA	170195	15	8	7	2	• - •
Armstrong Telephone Company North	MD	180216	15	3	7	2	(Ç)
Armstrong Telephone Company of MD	MN	361374	15	8	5	1	<u> </u>
Arrowhead Communications Corporation	OH	300586	15	7	7	2	(ċ)
Arthur Mutual Telephone Company	MN	361350	15	í	5	ī	\ - /
Arvig Tel. Co.	WA	522404	15	2	5	2	(C)
Asotin Telephone Company	OR	532404	15	ī	10	2	(C)
Asotin Telephone Company	IA	351101	15	8	7	2	
Atkins Telephone Company, Inc.	NC	230468	15	N/A	N/A	N/A	
Atlantic Tel. Membership Corp.		431966	15	8	9	2	(C)
Atlas Telephone Company	OK OH	300588	15	6	9	2	(Ĉ)
Ayersville Telephone Company	0H	300360	1.7	v	2	-	(-)
Ayshire Farmers Mutual Telephone	IA	351105	15	8	7	2	(C)
Company	NM	492259	15	8	9	2	• - •
Baca Valley Telephone Company	WI	330844	15	ĩ	5	1	
Badger Telecom, Inc.	WI	330044	10	*	-	-	
Baldwin Nashville Telephone Company,	IA	351107	15	8	7	2	
Inc.	MI	330846	15	ž	1	2	(C)
Baldwin Telecom, Inc.							
		510075	15	, A	Ţ	<u> </u>	
Baraga Terephone company	NC	230469	15	ĩ	4	1	(Ċ)
Barnardsville Telephone Company	IA	351108	15	8	9	2	
Barnes City Coop. Telephone Company	MI	310676	15	3	7	2	(C)
Barry County Telephone Company	OH	300589	15	8	9	2	
Bascom Mutual Telephone Company	MS	280446	15	3	9	2	
Bay Springs Telephone Company, Inc.	WI	330925	15	6	7	2	
Bayland Telephone, LLC	UT	503032	15	8	9	2	
Bear Lake Communications	OR	532359	15	7	7	2	(ċ)
Beaver Creek Coop. Tel. Co.	OR	004000	10	•			
Beaver Creek Telephone Company d/b/a Timberline Telecom	WA	520581	15	8	10	2	
a/b/a Timberiine Terecom	UT	502284	15	8	7	2	(C)
Beehive Telephone Company, Inc.	NV	552284	15	8	5	2	1
Beehive Telephone Co., Inc., Nevada	OK	431968	15	6	7	2	
Beggs Telephone Company	ND	381604	15	5	9	2	(Ċ)
BEK Communications Cooperative	WI	330847	15	8	7	2	
Belmont Telephone Co.							
Ben Lomand Rural Telephone	TN	290553	15	1	7	2	
Cooperative, Inc.	NE	372455	15	8	7	2	
Benkelman Telephone Company, Inc.	1412	5/2455	±	~			

Transmittal No. 1278

Issued: June 16, 2010

Effective: July 1, 2010

ACCESS SERVICE

17. Rates and Charges (Cont'd)

17.5 Rate Tables (Cont'd)

17.5.1	Multiline Business End User Common Line (MLB EUCL),
	Local Switching (LS), Local Transport/Special Access
	and Tandem Switched Transport (TST) Rate Bands (Cont'd)

				I	Rate Band		
Company Name	State	Study Area <u>Number</u>	MLB EUCL	LS	Local Transport/ Special <u>Access</u>	TST	
	WI	330875	15	6	7	2	(C)
Dickeyville Telephone Corp.	NE	371540	15	8	9	2	
Diller Telephone Co.	UT	500758	15	8	4	2	(C)
Direct Communications Cedar Valley, LLC	ID	472232	15	8	10	2	
Direct Communications Rockland, Inc.	ID	351150	15	8	9	2	
Dixon Telephone Company	NH	120042	15	8	9	2	
Dixville Telephone Company	OK	431988	15	Ğ	6	2	(C)
Dobson Tel. Co.	OR	300609	15	4	7	2	(C)
Doylestown Telephone Company	MI	310692	15	8	, 9	2	
Drenthe Telephone Company	MI WY	512291	15	8	9	2	(C)
Dubois Telephone Exchange, Inc.	CA	542313	15	8	9	2	• • •
Ducor Tel. Co.		351152	15	8	7	2	
Dumont Telephone Company	IA	120043	15	6		2	(C)
Dunbarton Telephone Company	NH		15	8	7	2	
Dunkerton Telephone Cooperative	IA	351153	15	7	8	2	(C)
Dunkirk & Fredonia Telephone Company	NY	150091	15 15	8	9	2	(•)
Dunnell Telephone Company	MIN	361381		Å	Á	Ä	(C)
						Ţ.	ĩ
L. ALCELI ICL. CO.	PILK	401722	15	3	5	2	
E.N.M.R. Tel. Cooperative, Inc.	TX	442262	11	1 3	7	2	(c)
E.N.M.R. Tel. Cooperative, Inc.	NM	492262	15		, 9	2	(0)
Eagle Telephone System, Inc.	OR	532369	15	8	5	2	(C)
Eagle Valley Telephone Company	MN	361383	15	7	5	1	1
East Buchanan Telephone Coop.	IA	351156	15	3	7	2	
East Otter Tail Telephone Company	MN	361385	15	2	7	2	
Eastcoast Telecom, Inc.	WI	330914	15	5		2	
Eastern Nebraska Tel. Co.	NE	371542	15	1	7 6	1	
Eastern Slope Rural Telephone Assn., Inc.	CO	462186	15	8		2	
Eastex Telephone Cooperative, Inc.	TX	442068	15	6	6	1	
Easton Telephone Company	MN	361384	15	8	6		(C)
Eckles Telephone Company	MN	361386	15	8	4	2	(C)
Edwards Telephone Company, Inc.	NY	150092	15	2	6	1	(0)
El Paso Telephone Company	IL	341004	15	1	3	2	(C)
Electra Telephone Company	TX	442069	15	8	7	2	
Elizabeth Telephone Company	LA	270430	15	8	9	1	
Elkhart Telephone Co., Inc.	KS	411764	15	8	9	2	
Ellensburg Telephone Company	WA	522412	15	1	1	2	()
Ellerbe Telephone Company, Inc.	NC	230478	15	6	7	2	(C)
PITCING IGNOBULAR CONTINUES CONT							

Transmittal No. 1278

Issued: June 16, 2010

Effective: July 1, 2010

ACCESS SERVICE

17. Rates and Charges (Cont'd)

17.5 <u>Rate Tables</u> (Cont'd)

17.5.1 Multiline Business End User Common Line (MLB EUCL), Local Switching (LS), Local Transport/Special Access and Tandem Switched Transport (TST) Rate Bands (Cont'd)

				Rate	Band		
	Stata	Study Area Number	MLB EUCL	LS	Local Transport/ Special Access	' TST	
Company Name	<u>State</u>	Number	EUCH	10	<u>Access</u>		
Helix Telephone Company Hemingford Cooperative Telephone	OR	532376	15	8	9	2	
Company	NE	371558	15	8	8	2	(C)
Henderson Co-Op Telephone Company	NE	371559	15	8	7	2	(C)
Henry County Telephone Company	IL	341029	15	8	7	2	
Hershey Cooperative Telephone Company	NE	371561	15	8	7	1	(C)
Hiawatha Telephone Company	MI	310713	15	2	6	1	(C)
Hickory Telephone Company	PA	170171	15	8	7	2	
Highland Telephone Company, Inc.	TN	290565	15	1	7	2	
HIII Country Telephone Co-Operative,						0	
Inc.	тx	442086	15	6	9	2	(C)
Hills Telephone Company, Inc.	IA	351405	15	7	7	2	(C)
Hills Telephone Company, Inc.	MN	361405	15	8	9	2	
Hills Telephone Company, Inc.	SD	391405	15	8	9	2	
Hillsboro Telephone Company, Inc.	WI	330892	15	7	7	2	(Ç)
Hinton Tel. Co. of Hinton OK, Inc.	OK	431995	15	4	7	2	
Hollis Telephone Company, Inc.	NH	123321	15	1	5	1	
Holway Telephone Company	MO	421929	15	8	3	2	(Ċ)
Home Tel. Co.	MN	361408	15	8	7	2	
Home Tel. Co. Inc.	SC	240527	15	N/A	N/A	N/A	
Home Tel. Co. of Pittsboro	IN	320777	15	4	7	2	(Ç)
Home Telephone Co.	IL	341032	15	8	8	2	
Home Telephone Company	OR	532377	15	3	2	2	(Ċ)
Home Telephone Company, Inc.	IN	320778	15	8	7	2	
Home Telephone Company, Inc.	KS	411782	15	8	9	2	(C)
Hood Canal Telephone Co.	WA	522419	15	8	9	2	(C)
Hooper Tel. Co.	NE	371563	15	8	7	2	
Hopi Telecommunications, Inc.	AZ	450815	15	8	9	2	(Ç)
Hopper Telecommunications Co., Inc.	AL	250300	15	8	7	1	
Hornitos Tel. Co.	CA	542322	15	5	3	1	(Ċ)
Horry Tel. Coop. Inc.	SC	240528	15	N/A	N/A	N/A	
	IA	351202	15	8	9	2	(C)
Hospers Telephone Exchange, Inc. Hot Springs Telephone Company	MT	482241	15	4	9	2	(C)
Hot Springs Telephone Company Hubbard Cooperative Telephone Association	IA	351203	15	8	7	2	
Hubbard Cooperative receptions Association	NV	553304	15	8	7	2	
Humboldt Telephone Company Humphrey's County Telephone Company	TN	290566	15	1	6	1	

Transmittal No. 1278

Issued: June 16, 2010

Effective: July 1, 2010

Rate Band

ACCESS SERVICE

Rates and Charges (Cont'd) 17.

17.5 Rate Tables (Cont'd)

17.5.1 Multiline Business End User Common Line (MLB EUCL), Local Switching (LS), Local Transport/Special Access and Tandem Switched Transport (TST) Rate Bands (Cont'd)

	Company Name	State	Study Area <u>Number</u>	MLB EUCL	LS	Local Transport/ Special <u>Access</u>	TST	
	Lennon Telephone Company	MI	310708	15	1	6	1	(C)
	Leonore Mutual Telephone Company	IL	341046	15	8	2	2	
X								
- (Lewis River Telephone Company, Inc.	WA	522427	15	I	7	I	
X							- 6	(C)
$\boldsymbol{\Lambda}$	Higonier Telephone company, Inc.	LIN	320783	15	4	9	Z	(C)
	Lincoln County Telephone System, Inc.	NV	552351	15	8	9	2	
	Lincoln Telephone Company, Inc.	MT	482244	15	8	9	2	(C)
	Lincolnville Networks, Inc.	ME	100003	15	4	7	2	
	Lipan Telephone Company	TX	442105	15	8	7	1	
	Lismore Cooperative Telephone Company	MIN	361419	15	8	10	1	
	Little Miami Communications Corp.	OH	300613	15	2	8	1	<u> </u>
	Livingston Telephone Company	TX	442107	15	N/A	N/A	N/A	(Ċ)
	Lockhart Tel. Co., Inc.	SC	240532	15	8	2	1	(0)
				- 63		•	9	(C)
	Lone ROCK Cooperative Telephone Company	IA	351228	15	ਡ	ষ	Z	(0)
	Lonsdale Telephone Company	MN	361422	15	5	9	1	(C)
	Loretel Systems, Inc.	MN	361443	15	3	7	2 2	(C)
	Loretto Telephone Company, Inc.	TN	290570	15	4	7	-	(0)
	Lost Nation-Elwood Telephone Company	IA	351229	15	8	7	2 2	(C)
	Luck Telephone Company	WI	330902	15	4	7		(0)
	Ludlow Telephone Company	VT	140058	15	3	3	2 2	(C)
	Lynnville Telephone Company	IA	351232	15	2	7	2	
	Mabel Cooperative Telephone Company	IA	351424	15	8	9	2 2	(C)
	Mabel Cooperative Telephone	MN	361424	15	8	8	1	(C)
	Madison County Tel. Co., Inc.	AR	401709	15	3	8	2	
	Madison Telephone Company	IL	341049	15	8	9	∠ 1	(C)
	Madison Telephone, LLC	KS	411801	15	6	9	2	
	Magazine Telephone Company	AR	401710	15	8	7	1	
	Mahanoy & Mahantango Telephone Company	PA	170183	15	1	8	T	(D)
	Manawa Tel. Co., Inc.	WI	330905	15	6	7	2	(2)

Transmittal No. 1278

Issued: June 16, 2010

Effective: July 1, 2010

ACCESS SERVICE

17. <u>Rates and Charges</u> (Cont'd)

17.5 Rate Tables (Cont'd)

17.5.1 <u>Multiline Business End User Common Line (MLB EUCL)</u>, Local Switching (LS), Local Transport/Special Access and Tandem Switched Transport (TST) Rate Bands (Cont'd)

				Ra	te Band		
		Study Area	MLB		Local Transport/ Special		
Company Name	State	Number	EUCL	\underline{LS}	Access	TST	
		102020	15	1	2	2	
New Castle Tel. Co.	VA	193029	15	Ŧ	2	~	
New Florence Telephone Company,	мо	421927	15	8	5	1	(C)
Inc. New Hope Telephone Cooperative	VA	190239	15	8	7	2	
New Hope Telephone Cooperative	AL	250308	15	6	8	1	(C)
New Knoxville Telephone Company	OH	300639	15	8	9	2	
New Lisbon Telephone Company, Inc.	IN	320796	15	8	7	2	
New London Telephone Company	MO	421928	15	1	4	2	
New Paris Telephone, Inc.	IN	320797	15	1	7	2	(C)
New Ulm Telecom, Inc.	MIN	361442	15	4	9	2	(C)
New Windsor Telephone Company	TL	341062	15	8	7	2	
Newport Telephone Company, Inc.	NY	150107	15	6	7	2	
Niagara Telephone Company	WI	330920	15	1	9	2	
Nicholville Telephone Company, Inc.	NY	150108	15	8	9	2	(C)
						_	
						1	(C)
North Country Telephone Company	AK	613026	15	8	9	I	
North Dakota Telephone Co.	ND	381447	15	4	9	2	(C)
North English Cooperative Telephone							
Company	IA	351257	15	8	7	2	
North Penn Telephone Company	PA	170192	15	3	8	2	(C)
North State Telephone Company							
d/b/a North State Communications	NC	230491	15	2	7	2	
North-State Telephone Company	OR	532388	15	8	9	2	
North Texas Telephone Company	тх	442043	15	8	7	2	
Northeast Florida Telephone							
Company, Inc.	\mathbf{FL}	210335	15	4	7	2	(C)
Northeast Iowa Telephone Company,							
Inc.	IA	351230	15	8	7	2	
Northeast Louisiana Telephone							
Company, Inc.	LA	270435	15	5	10	2	(C)
Northeast Missouri Rural Telephone							
Company	MO	421931	15	4	9	1	(C)

Transmittal No. 1278

Issued: June 16, 2010

Effective: July 1, 2010

Rate Band

ACCESS SERVICE

17. Rates and Charges (Cont'd)

17.5 Rate Tables (Cont'd)

17.5.1 <u>Multiline Business End User Common Line (MLB EUCL)</u>, Local Switching (LS), Local Transport/Special Access and Tandem Switched Transport (TST) Rate Bands (Cont'd)

				•			
Company Name	State	Study Area Number	MLB EUCL	LS	Local Transport/ Special <u>Access</u>	TST	
Peninsula Telephone Company	MI	310720	15	5	7	2	(C)
Pennsylvania Tel. Co.	PA	170197	15	8	7	2	
Peoples Mutual Telephone Company, Inc.	VA	190244	15	2	3	1	(C)
Peoples Tel. Co., Inc.	IN	290576		ļ		P	(C)
Peoples Telecommunications, LLC	KS	411814	15	8	7	1	(C)
Peoples Telephone Company	IA	351273	15	8	9	2	(
Peoples Telephone Company	MN	361453	15	3	7	1	(Ç)
Peoples Telephone Company	OR	532391	15	8	8	1	
Peoples Telephone Company, Inc.	AL	250314	15	1	5	1	
Peoples Telephone Cooperative	TX	442130	15	4	2	1	
Perkinsville Telephone Company	VT	140062	9	1	10	1	(Ċ)
Perry-Spencer Rural Telephone							(0)
Cooperative Inc. d/b/a PSC	IN	320807	15	6	8	1	(C)
Phillips County Telephone Company	CO	462197	15	6	5	1	(C)
Piedmont Rural Telephone Cooperative,					_	-	()
Inc.	SC	240538	15	3	7	1	(C)
Piedmont Telephone Membership				-	-	~	
Corporation	NC	230497	15	5	7	2	
Pierce Telephone Company	NÉ	371581	15	8	7	2	
Pigeon Telephone Company	MI	310721	15	8	7	2	(C)
Pine Belt Telephone Company, Inc.	AL	250315	15	2	9	2	
Pine Drive Telephone Company	CO	462198	15	8	7	2	(0)
Pine Island Telephone Company	MN	361454	15	1	9	1	(C)
Pine Tel. Co.	OK	432017	15	8	10	2	
Pine Telephone System	OR	532392	15	1	10	2	
Pine Tree Tel. & Tel. Company	ME	100020	15	4	7	2	(C)
Pineland Telephone Cooperative, Inc.	GA	220377	15	1	9	2	
Pineville Telephone Company	NC	230494	15	5	7	2	(Ċ)
Pinnacles Tel. Co.	CA	542346	15	8	9	2	
Pioneer Telephone Association, Inc.	KS	411817	15	6	9	2	(C)
Pioneer Telephone Company	WA	522437	15	2	7	2	
Pioneer Telephone Cooperative	OR	532393	15	1	9	1	
• -							

Transmittal No. 1278

Issued: June 16, 2010

Effective: July 1, 2010

ACCESS SERVICE

17. Rates and Charges (Cont'd)

17.5 Rate Tables (Cont'd)

17.5.1 <u>Multiline Business End User Common Line (MLB EUCL)</u>, Local Switching (LS), Local Transport/Special Access and Tandem Switched Transport (TST) Rate Bands (Cont'd)

				Ra	te Band		
<u>Company Name</u>	State	Study Area Number	MLB EUCL	LS	Local Transport/ Special <u>Access</u>	TST	
Somerset Telephone Company, Inc.	WI	330951	15	3	7	2	(C)
South Arkansas Tel. Co., Inc.	AR	401702	15	6	7	2	
South Canaan Telephone Company	PA	170204	15	6	7	2	
South Central Communications, Inc.	IA	351888	15	2	7	1	
South Central Telephone Association, Inc.		411651		P	()	Ę	(C)
South Central Telephone Association, Inc.	OK	431831	15	8	5	2	
South Central Utah Tel. Assn., Inc.	UT	502286	15	2	7	1	
South Park Telephone Company	co	462195	15	8	9	2	
South Plains Tel. Coop., Inc.	ŤX	442143	15	8	9	1	
South Slope Coop. Tel., Inc.	IA	351298	15	3	7	1	
Southeast Mississippi Telephone Co.	MS	283301	15	1	5	1	
Southeast Mississippi Telephone of Southeast Nebraska Communications, Inc.	NE	371591	15	8	9	1	(Ċ)
Southeast Telephone Company of							
Wisconsin	WI	330952	15	1	7	1	
Southeastern Indiana Rural Telephone							
Cooperative, Inc.	IN	320819	15	5	3	2	(C)
Southern Kansas Telephone Co., Inc.	KS	411833	15	1	9	1	
Southern Montana Telephone Company	MT	482254	15	8	9	2	
Southwest Arkansas Telephone							
Cooperative, Inc.	AR	401724	15	3	7	2	(C)
Southwest Oklahoma Telephone Company	OK	432025	15	8	4	2	(C)
Southwest Telephone Exchange, Inc.	IA	351301	15	8	8	2	()
Southwest Texas Telephone Company	TX	442135	15	5	7	2	(C)
Southwestern Telephone Company	AZ	452174	15	3	2	2	(
Splitrock Properties, Inc.	SD	391657	15	4	7	2	(C)
Spring Grove Communications	MN	361485	15	8	7	2	
Spring Valley Telephone Company, Inc.	WI	330953	15	8	9	1	()
Springport Telephone Company	MI	310728	15	3	6	1	(C)
Springville Coop. Tel. Assn., Inc.	IA	351302	15	8	7	2	
Spruce Knob Seneca Rocks Telephone					_	_	(7)
Company	WV	200257	15	8	7	1	(C)
SRT Communications, Inc.	ND	383303	15	1	7	2	
St. John Telephone Company	WA	522442	15	6	5	2	(C)
St. Paul Cooperative Telephone					_	<u>^</u>	
Association	OR	532396	15	8	7	2	
St. Stephen Telephone Company	SC	240544	15	1	3	1	

Transmittal No. 1278

Issued: June 16, 2010

Effective: July 1, 2010

ACCESS SERVICE

17. Rates and Charges (Cont'd)

17.5 Rate Tables (Cont'd)

17.5.1 <u>Multiline Business End User Common Line (MLB EUCL)</u>, Local Switching (LS), Local Transport/Special Access and Tandem Switched Transport (TST) Rate Bands (Cont'd)

				Ra	te Band		
Company Name	State	Study Area Number	MLB EUCL	LS	Local Transport/ Special Access	TST	
company Name							
West Central Telephone					•	-	
Association	MN	361501	15	3	9	1	
West Iowa Telephone Company	IA	351331	15	7	7	2	(C)
d/b/a WesTel Systems	IM	331331	10	,	-	-	(-)
							(C)
West Kencucky Kural Terephone		000500	1.5	_	7	2	
Cooperative Corporation, Inc.	TN IA	290598 351332	15 15	8 8	7	1	(C)
West Liberty Telephone Company	TA	351334	15	0	'	-	(0)
West Penobscot Telephone	ME	100034	15	1	9	1	
& Telegraph Company West Plains Telecommunications,	1113	10000.					
Inc.	TX	442071	15	8	6	2	(C)
West Point Telephone Company,						_	
Inc.	IN	320837	15	8	7	2	
West River Cooperative Telephone				_		~	
Company	SD	391689	15	1	9	2	(C) (N)
West River Telecommunications		201625	10	-	7	2	(N)
Cooperative	ND	381637	15	1	/	4	(14)
West River Telecommunications	SD	391671	15	3	7	2	(C)
Cooperative (Mobridge)	PA	170277	15	8	, 9	ĩ	ìĨ
West Side Telephone Company	ŴV	200277	15	8	7	ī	(ċ)
West Side Telephone Company West Tennessee Tel. Co., Inc.	TN	290583	15	3	9	1	
West Texas Rural Tel. Coop., Inc.	TX	442166	15	8	8	2	(C)
West Wisconsin Telcom Coop., Inc.	WI	330971	15	4	5	2	(C)
Western Iowa Telephone						_	()
Association	IA	351334	15	8	7	2	(C)
Western New Mexico Telephone				-	•	<u>^</u>	(\mathbf{C})
Company, Inc.	NM	492268	15	2	9 7	2 2	(C)
Western Telephone Company	MN	361502	15	5 8	9	2	(c)
Western Telephone Company	SD	391688	15	8	9	2	(0)
Western Wahkiakum County	WA	522451	15	8	7	2	(C)
Telephone Company Westgate Communications LLC	1011	522152	10	-			
d/b/a WeavTel	WA	520580	15	6	9	2	(C)
Westphalia Telephone Company	MI	310735	15	8	7	2	
Westside Independent Telephone							
Company	IA	351335	15	8	9	2	
Wheat State Telephone Company	KS	411847	15	8	4	2	$\langle \alpha \rangle$
Whidbey Telephone Company	WA	522452	15	4	9	1	(C)
Wiggins Telephone Association	CO	462209	15	2	9	1 2	(C)
Wikstrom Telephone Company, Inc.	MN	361505	15	5	9	2	
Wilderness Valley Telephone Company,	MN	361348	15	8	9	2	
Inc. Wilkes Telephone & Flectric Company	1.174	201240	±-2	v	-	-	
Wilkes Telephone & Electric Company,	GA	220394	15	4	7	2	(C)
Inc. Wilkes Telephone Membership Corp.	NC	230510	15	2	9	1	(C)
Willard Telephone Company	co	462210	15	8	9	2	
utteret topologie eenterit							
Transmi	ttal No.	1278					

Transmittal No. 1278

Issued: June 16, 2010

Effective: July 1, 2010

Director - Access Tariffs

80 o. Jefferson Road, Whippany, NJ 07981

Page 1 of 3 Branden Jam		National Exchange Carrier Association Wire Center Report - Effective	Dort - Effe	sctive				03/28/2011
Locality	CLU	Host Switch	LRN	WCV	WCH	ASEC R	ASEC Residing Lata	From Thru
NPA/NXX Range Leasing Company/Locality	ocality Office Type	Serving LATA	Company Presence	Serving Locality/State NPA/NXX Range State Locality	State State Loci	ality		Tandem
				06607	02834	0398	462	06/01/2005
270/497 0-9999	AA DA DD GM HD RC RD T9 TK	0 GM 0 T9						
BERRYTOWN	BETOKYXARS0			06629	02759	0398	462	06/01/2005
	DA							
BIG SPRINGS	BGSPKYXARS0			06623	02791	0398	462	06/01/2005
	DA							
				06610	02808	0398	462	06/01/2005
270/422 0-9999	AA DA DD GM HD RC RD T9 TK ZZ	D GM D T9						
BUSINESS OFFICE	BUOFKYXARS0			06610	02808	0398	462	06/01/2005
	DA							
CONSTANTINE	CONSKYXARS0			06666	02794	0398	462	06/01/2005
	DA							
				06666	02794	0398	462	06/01/2005
270/536 0-9999	AA DA DD GM HD RC RD T9 TK ZZ	10 GM 10 T9						
DECKER SCHOOL RD	DESCKYXARS0			06629	02759	0398	462	06/01/2005
	DA							
DOE VALLEY	DOVLKYXARS0			06610	02808	0398	462	06/01/2005
	DA							
FLAT	FLATKYXARSO			06623	02791	0398	462	06/01/2005
	DA							

						D1 DA GB		
09/01/1993	462	0398	02757	06621		RDCLKYXA1GT	RADCLIFF RD	RAL
						AA DA DD GM HD RC RD T9 TK	270/496 0-9999	270/
06/01/2005	462	0398	02832	06627				
						AA DA DD GM HD RC RD T9 TK	270/828 0-9999	270/8
06/01/2005	462	0398	02791	06623				
						DA		NC
06/01/2005	462	0398	02757	06621		NRTHKYXARS0	NORTH	
						DA		
06/01/2005	462	0398	02808	06610		MIDWKYXARSO	MIDWAY MIC	MID
						AA DA DD GM HD RC RD T9 TK	270/547 0-9999 270/668 0-9999 270/863 0-9999	270/5 270/6 270/8
06/01/2005	462	0398	02813	06641				
						DA		
06/01/2005	462	0398	02813	06641		IHDTKYXARS0		НОТ
						DA		
06/01/2005	462	0398	02791	06623		HOWAKYXARS0	HOG WALLOW HOV	НОС
						DA		
06/01/2005	462	0398	02813	06641		HENSKYXARS0	HENSLEY HEN	HEN
Tandem		ulity	State State Loca	Serving Locality/State NPA/NXX Range State Locality	Serving Company LATA Presence	Office Type	NPA/NXX Range Leasing Company/Locality	NPA
From Thru	ASEC Residing Lata	ASEC R	WCH	WCV	Host Switch LRN		ality CLLI	Locality
03/28/2011 Effective				ssociation	National Exchange Carrier Association Wire Center Report - Effective	National Ex Wire Co	Page 2 of 3	Page

	Wire C	enter Rep	oort - Effe	ective				
CLLI	Host	Switch	LRN	WCV	WCH	ASEC R	esiding Lata	From Thru
ıny/Locality	Office Type	Serving LATA	Company Presence	Serving Locality NPA/NXX Range	/State State Loc	ality		Tandem
				06621	02757	0398	462	08/01/2005
	AA DA DD HB HD RC RD SJ T3 T9 TK ZZ							
RHODKYX/	RSO			06627	02832	0398	462	06/01/2005
	DA							
RKHVKYXA	RSO			06623	02791	0398	462	06/01/2005
	DA							
SOTHKYX	RSO			06621	02757	0398	462	06/01/2005
	DA							
UNSTKYX	RSO			06641	1	0398	462	06/01/2005
	DA							
				06629		0398	462	06/01/2005
	AA DA DD GM HD RC RD T9 TK							
WESTKYX	ARS0			06621		0398	462	06/01/2005
	DA							
	age 3 of 3 ocality CLLI NPA/NXX Range Leasing Company/Locality 70/219 0-9999 70/252 0-909 70/252 0-900 70/252 0-900 70/2	LI of CDKYXARS0 CDKYXARS0 DA HB T3 CD CDKYXARS0 CD	LI of ODKYXARS0 ODKYXARS0 ISTKYXARS0 ISTKYXARS0 DD DD DD DD DD DD DD DD DD DD DD DD DD	LI ODKYXARS0 ISTKYXARS0 ISTKYXARS0 D ISTKYXARS0 D ISTKYXARS0 D ISTKYXARS0 D ISTKYXARS0 D	Wire Center Report - Effe Host Switch LRN office Type Serving Company AA DA DD DB B HD RC RD SJ Fresence HD RC RD SJ T3 T9 TK ZZ Fresence ODKYXARS0 DA DA DA DA DA </td <td>Wire Center Report - Effe Host Switch LRN office Type Serving Company AA DA DD DB B HD RC RD SJ Fresence HD RC RD SJ T3 T9 TK ZZ Fresence ODKYXARS0 DA DA DA DA DA <!--</td--><td>Wire Center Report - Effective Wore LIN WCV WCV WCH office Type Serving Company Serving Locality/State NPAUXX Range State Locality/State An DA DDHB HD RC RD SJ Fresence 06621 02757 An DA DDHB HD RC RD SJ 13 9 TK ZZ 66627 02832 DA DA DA 06623 02791 DA DA ISTKYXARS0 66621 02757 DA DA DD GM ISTKYXARS0 66641 02813 DA DA DD DGM ISTKYXARS0 66629 02759 An DA DD GM ISTKYXARS0 06629 02759 AN DA DD GM ISTKYXARS0 06629 02759 AN DA DD GM ISTKYXARS0 06629 02759 AN DA DD GM ISTKYXARS0 ISTKYXARS0 12757 MD ISTKYXARS0 ISTKYXARS0 12757</td><td>Wire Center Report - Effective Host Switch LRN WCV WCH ASEC Residence office Type Serving Company An DA DD DBHB HD RC RD SJ 13 T9 TK ZZ Serving Company RMNXX Range State Locality STATA 06621 02757 0398 - ODKYXARS0 Serving Locality/State BA Serving Company RMNXX Range State Locality 06622 02751 0398 - INTKYXARS0 Serving Locality State BA Serving Locality State RADAD BA Serving Locality State RADAD BA 06621 02751 0398 - INTKYXARS0 Serving Locality State BA Serving Locality State RADAD BA Serving Locality State RADAD State</td></td>	Wire Center Report - Effe Host Switch LRN office Type Serving Company AA DA DD DB B HD RC RD SJ Fresence HD RC RD SJ T3 T9 TK ZZ Fresence ODKYXARS0 DA DA DA DA DA </td <td>Wire Center Report - Effective Wore LIN WCV WCV WCH office Type Serving Company Serving Locality/State NPAUXX Range State Locality/State An DA DDHB HD RC RD SJ Fresence 06621 02757 An DA DDHB HD RC RD SJ 13 9 TK ZZ 66627 02832 DA DA DA 06623 02791 DA DA ISTKYXARS0 66621 02757 DA DA DD GM ISTKYXARS0 66641 02813 DA DA DD DGM ISTKYXARS0 66629 02759 An DA DD GM ISTKYXARS0 06629 02759 AN DA DD GM ISTKYXARS0 06629 02759 AN DA DD GM ISTKYXARS0 06629 02759 AN DA DD GM ISTKYXARS0 ISTKYXARS0 12757 MD ISTKYXARS0 ISTKYXARS0 12757</td> <td>Wire Center Report - Effective Host Switch LRN WCV WCH ASEC Residence office Type Serving Company An DA DD DBHB HD RC RD SJ 13 T9 TK ZZ Serving Company RMNXX Range State Locality STATA 06621 02757 0398 - ODKYXARS0 Serving Locality/State BA Serving Company RMNXX Range State Locality 06622 02751 0398 - INTKYXARS0 Serving Locality State BA Serving Locality State RADAD BA Serving Locality State RADAD BA 06621 02751 0398 - INTKYXARS0 Serving Locality State BA Serving Locality State RADAD BA Serving Locality State RADAD State</td>	Wire Center Report - Effective Wore LIN WCV WCV WCH office Type Serving Company Serving Locality/State NPAUXX Range State Locality/State An DA DDHB HD RC RD SJ Fresence 06621 02757 An DA DDHB HD RC RD SJ 13 9 TK ZZ 66627 02832 DA DA DA 06623 02791 DA DA ISTKYXARS0 66621 02757 DA DA DD GM ISTKYXARS0 66641 02813 DA DA DD DGM ISTKYXARS0 66629 02759 An DA DD GM ISTKYXARS0 06629 02759 AN DA DD GM ISTKYXARS0 06629 02759 AN DA DD GM ISTKYXARS0 06629 02759 AN DA DD GM ISTKYXARS0 ISTKYXARS0 12757 MD ISTKYXARS0 ISTKYXARS0 12757	Wire Center Report - Effective Host Switch LRN WCV WCH ASEC Residence office Type Serving Company An DA DD DBHB HD RC RD SJ 13 T9 TK ZZ Serving Company RMNXX Range State Locality STATA 06621 02757 0398 - ODKYXARS0 Serving Locality/State BA Serving Company RMNXX Range State Locality 06622 02751 0398 - INTKYXARS0 Serving Locality State BA Serving Locality State RADAD BA Serving Locality State RADAD BA 06621 02751 0398 - INTKYXARS0 Serving Locality State BA Serving Locality State RADAD BA Serving Locality State RADAD State

.

Page 1 of 1			onal Exchange Carri	Carrier A	National Exchange Carrier Association				03/28/2011
Locality	CLLI	Hos	Host Switch	LRN	WCV	WCH	ASEC R	ASEC Residing Lata	From Thru
NPA/NXX Range Leasing Company/Locality	ny/Locality	Office Type	Serving LATA	Company Presence	Serving Locality/State NPA/NXX Range State Locality	/State State Loc	ality		Tandem
					06319	02314	0406	466	01/01/2005
606/652 0-9999		AA DA DD GM HD TJ							
					06305	02286	0406	466	01/01/2005
606/673 0-9999		aa da dd gm Hd tj							
					06277	02307	0406	466	01/01/2005
606/636 0-9999		aa da dd gm Hd tj							
					06345	02310	0406	466	01/01/2005
606/265 0-9999		aa da dd gm Hd tj							
					06401	02303	0406	466	01/01/2005
606/884 0-9999		aa da dd gm Hd tj							
					06390	02318	0406	466	01/01/2005
606/349 0-9999		aa da dd gm Hd tj							
					06358	02294	0406	466	04/01/2003
606/228 0-9999 606/297 0-9999		aa da dd Hb Hd							
STAFFORDSVILLE	SFVLKY0101T	101T			06358	02294	0406	466	01/01/2005
		bà da dd gb gc hd t3 tj							
Search Criteria: ASEC = 0406, ASEC Name =		-0-	-0406						

•

							DA		
07/01/2005	466	4002	02404	06716			HAYCKYXARS0	HAYC	HAYES CREEK
		-					DA		
07/01/2005	466	4002	02404	06716			FDPRKYXARS0	FDPR	FEDERAL PRISON
			、				DA		
07/01/2005	466	4002	02416	06710			EAPPKYXARS0	EAPP	EAST APPLE TREE
							DA		
07/01/2005	466	4002	02416	06710		-	DAYRKYXARS0	DAYR	DAY RIDGE
							DA		
07/01/2005	466	4002	02416	06710			BHERKYXARS0	BHER	BLUE HERON
							DA		
07/01/2005	466	4002	02416	06710			BEULKYXARS0	BEULK	BEULAH HEIGHTS
							DA		
07/01/2005	466	4002	02404	06716			BETHKYXARS0	BETHK	BETHEL
							DA		
07/01/2005	466	4002	02416	06710			ANGEKYXARSO	ANGE	ANGEL FALLS
Tandem		lity	State State Loca	Serving Locality/State NPA/NXX Range State Locality	Company Presence	Serving LATA	Office Type	mpany/Locality	NPA/NXX Range Leasing Company/Locality
From Thru	ASEC Residing Lata	ASEC Re	WCH	WCV	LRN	Host Switch	Но	CLLI	Locality
03/28/2011 Effective				National Exchange Carrier Association Wire Center Report - Effective	port - Effe	onal Exchange Carrier Assoc Wire Center Report - Effective	National Wire	Highland	Page 1 of 3
					1			-	•

Fage 2 of 3	Nati	National Exchange Carrier Association Wire Center Report - Effective	bort - Effe	Association ective				03/28/2011	
Locality	CLLI	Host Switch	LRN	WCV	WCH	ASEC R	ASEC Residing Lata	From Thru	ıru
NPA/NXX Range Leasing Company/Locality	ocality Office Type	Serving LATA	Company Presence	Serving Locality/State NPA/NXX Range State Locality	/State State Loca	ality			Tandem
LICK CREEK	LICKKYXARS0			06710	02416	4002	466	07/01/2005	
	DA								
MCCREARY COURT HOUSE	MCCTKYXARS0			06710	02416	4002	466	07/01/2005	
	DA								
MCCREARY HIGH SCHOOL	MCHSKYXARS0			06710	02416	4002	466	07/01/2005	
	DA								
NATURAL ARCH	NTARKYXARS0			06710	02416	4002	466	07/01/2005	
	DA								
NOAHS BOAT DOCK	NOAHKYXARSO			06710	02416	4002	466	07/01/2005	
	DA								
ONEIDA	PRLKKYAAJ00			06751	02399	4002	466	09/01/2004	
	GM TJ								SMRTKYXA02T
		ONEDTNXADS1	S1	06716	02404	4002	466	09/01/2004	
606/354 0-9999	AA BA DA GM TJ	DA GM							
ROSS GROVE	ROSSKYXARSO			06710	02416	4002	466	07/01/2005	
	DA								
SAND HILL	SANHKYXARSO			06710	02416	4002	466	07/01/2005	
	DA								
SHERMAN RICHARDSON	SHERKYXARSO			06716	02404	4002	466	07/01/2005	
	DA								

Page 3 of 3	7	National Exchange Carrier Association Wire Center Report - Effective	ige Carrier / Report - Effe	Association ective				03/28/2011	
Locality	CLLI	Host Switch	h LRN	WCV	WCH	ASEC R	ASEC Residing Lata	From Thru	
NPA/NXX Range Leasing Company/Locality		Office Type Serving LATA	ng Company Presence	Serving Locality/State NPA/NXX Range State Locality	State State Loc	ality		Tandem	1
SOMERSET COLLEGE	SMSCKYXARS0			06710	06710 02416 4002	4002	466	07/01/2005	1
	DA								
		ONEDTNXADS1	DS1	06710	06710 02416	4002	466	09/01/2004	
606/376 0-9999	TJ TJ	AA BA DA GM TJ							
TUCKER BROTHERS	TUCKKYXARSO			06710	02416	4002	466	07/01/2005	
	DA								
WILLIAMSBURG ST.	WILLKYXARSO			06710	02416	4002	466	07/01/2005	1
	DA								
YAMACRAW	YAMAKYXARSO			06710	02416	4002	466	07/01/2005	
	DA								
Search Criteria: ASEC = 4002, ASEC Name =		4002							

Locality	CLLI	Host Switch LRN	LRN	WCV	WCH	ASEC R	ASEC Residing Lata	Effective
NPA/NXX Range Leasing Company/Locality		Office Type Serving LATA	Company Su Presence N	Serving Locality/State NPA/NXX Range State Locality	/State State Loc	ality		Tandom
AMOS RIDGE	AMOSKYXARS0			06403	02422	0414	466	06/01/2005
	DA							
AULT	AULTKYXARS0			06333	02363	0414	466	08/01/20005
	DA						ē	
BALDWIN BRANCH	BLDWKYXARSO			06401	02390	0414	466	04/01/2007
	DA							
BAPTIST	BPSTKYXARS0			06437	02387	0414	466	04/01/2007
	DA							
BASCOM	BSCMKYXARSO			06333	02363	0414	466	06/01/2005
BEAR PEN	BPRNKYXARS0 DA			06437	02387	0414	466	04/01/2007
BEAVER CREEK	BRVRKYXARSO			06403	02422	0414	466	04/01/2007
	DA							
BELKNAP	BLNPKYXARS0			06412	02374	0414	466	N4/N1/2007
	DA						i	
BETHANY	BTHNKYXARSO			06437	02387	0414	466	06/01/2005
	DA							
BETTY GAP	BTGPKYXARS0			06403	02422	0414	466	06/01/2005
	DA							

Page 2 of 13		Wire Center Report - Effective	eport - Eff	ective				
Locality	CLLI	Host Switch	LRN	WCV	WCH	ASEC R	ASEC Residing Lata	From Thru
NPA/NXX Range Leasing Company/Locality	/Locality Office Type	be Serving LATA	Company Presence	Serving Locality/State NPA/NXX Range State	/State State Locality	ality		Tandem
BIGWOODS	BGWDKYXARS0			06403	02422	0414	466	06/01/2005
	DA							
BLAINES TRACE	BLTRKYXARSO			06333	02363	0414	466	04/01/2007
	DA							
BLAIRS MILL	BMRLKYXARSO			06377	02364	0414	466	04/01/2007
	DA							
BONNY	BONYKYXARSO			06401	02390	0414	466	04/01/2007
	DA							
BOOTH RIDGE	BTRGKYXARSO			06437	02387	0414	466	04/01/2007
	DA							
BROWN RIDGE	BNRGKYXARSO			06333	02363	0414	466	06/01/2005
	DA							
BRUIN	BRUNKYXARSO			06333	02363	0414	466	06/01/2005
	DA							
BRUSHY	BRSYKYXARSO			06333	02363	0414	466	04/01/2007
	DA							
BURKE	BRKEKYXARSO			06333	02363	0414	466	06/01/2005
	DA							
BUSKIRK	BKRKKYXARSO			06377	02364	0414	466	04/01/2007
	DA							

Page 3 of 13		National E	Exchange	Carrier A	National Exchange Carrier Association				03/28/2011
		Wire (Wire Center Report - Effective	bort - Effe	ctive				Effective
Locality	CLLI	Hos	Host Switch	LRN	WCV	WCH	ASEC Re	ASEC Residing Lata	From Thru
NPA/NXX Range Leasing Company/Locality	y/Locality	Office Type	Serving LATA	Company Presence	Serving Locality/State NPA/NXX Range State Locality	State State Loc	ality		Tandem
CALABOOSE	CALBKYXARSO	2S0			06437	02387	0414	466	04/01/2007
		DA							
					06437	02387	0414	466	03/01/2002
606/668 0-9999		aa ba da hd Rn Ro Tj							
CANNEL CITY	CANLKYXARSO	RSO			06377	02364	0414	466	04/01/2007
		DA							
CASKEY FORK	CSKYKYXARSO	RSO			06412	02374	0414	466	04/01/2007
		DA						-	
CORNOR RIDGE	CNRGKYXARSO	ARS0			06403	02422	0414	466	06/01/2005
		DA							
COTTLE	CTOLKYXARS0	RSO			06377	02364	0414	466	04/01/2007
		DA							
CROCKETT	CROKKYXARS0	ARS0			06361	02342	0414	466	04/01/2007
		DA							
CULVER	CLVRKYXARS0	NRS0			06333	02363	0414	466	06/01/2005
		DA							
DEHART	DHRTKYXARSO	ARSO			06377	02364	0414	466	06/01/2005
		DA							
DITNEY RIDGE	DTRGKYXARSO	ARS0			06377	02364	0414	466	04/01/2007
		DA							

Page 4 of 13	N	National Exchange Carrier Association Wire Center Report - Effective	onal Exchange Carrier Assoc Wire Center Report - Effective	Association ective				03/28/2011
Locality	CLLI	Host Switch	ch LRN	WCV	WCH	ASEC Re	ASEC Residing Lata	From Thru
NPA/NXX Range Leasing Company/Locality		Office Type Serving LATA	A Presence	Serving Locality/State NPA/NXX Range State	/State State Locality	ality		Tandem
DOG TROT	DGTRKYXARS0			06403	02422	0414	466	06/01/2007
	DA							
EAST FORK	ESFKKYXARS0			06403	02422	0414	466	04/01/2007
	DA							
ELAMTON	ELAMKYXARS0			06361	02342	0414	466	04/01/2007
	DA							
Eldridge	ELDGKYXARS0			06333	02363	0414	466	04/01/2007
	DA							
				06401	02390	0414	466	04/01/2007
606/725 0-9999	AA DA TJ	νī						
				06403	02422	0414	466	03/01/2002
606/768 0-9999	AA BA RN R	aa ba da hd RN RO TJ						
GILMORE	GLMRKYXARS0			06412	02374	0414	466	06/01/2005
	DA					-		
GIMLETT	GMLTKYXARS0			06333	02363	0414	466	06/01/2005
	DA				. ,			
GLEN KAREN	GLCNKYXARSO			06437	02387	0414	466	04/01/2007
	DA							
GRASSY CREEK	GSCKKYXARS0			06377	02364	0414	466	01/01/2008
	DA							

Page 5 of 13		National I Wire	National Exchange Carrier Association Wire Center Report - Effective	Carrier A ort - Effe	ssociation ctive				03/28/2011
Locality	CLLI	Hos	Host Switch	LRN	WCV	WCH	ASEC Re	ASEC Residing Lata	Effective From Thru
NPA/NXX Range Leasing Company/Locality	Locality	Office Type	Serving C LATA P	Company Presence	Serving Locality/State NPA/NXX Range State Locality	/State State Loc	ality		Tandem
GREASY	GRZYKYXARS0	ö			06401	02390	0414	466	04/01/2007
		DA							
GREEN	GRENKYXARSO	ö			06333	02363	0414	466	06/01/2005
		DA							
HAWKINS BRANCH	HWBRKYXARSO	S			06403	02422	0414	466	04/01/2007
		DA							
					06412	02374	0414	466	04/01/2007
606/662 0-9999		aa da tj							
HAZIER HILL	HZHLKYXARS0	õ			06403	02422	0414	466	10/01/2005
		DA							
HELECHAWA	HLCHKYXARS0	ŏ			06412	02374	0414	466	04/01/2007
		DA							
HICKORY GROVE	HKGVKYXARSO	SO			06377	02364	0414	466	06/01/2005
		DA							
HOLIDAY FORK	HDFKKYXARSO	ö			06377	02364	0414	466	06/01/2005
		DA							
INDEX	INDXKYXARSO	0			06377	02364	0414	466	06/01/2005
		DA							
INDIAN CREEK	INCKKYXARSO	0			06377	02364	0414	466	06/01/2005
		DA							

Page 6 of 13		National Exchange Carrier Association Wire Center Report - Effective	onal Exchange Carrier Assoc Wire Center Report - Effective	Carrier A port - Effe	ssociation				03/28/2011
Locality	CLLI	Host	Host Switch	LRN	WCV	WCH	ASEC R	ASEC Residing Lata	Effective From Thru
NPA/NXX Range Leasing Company/Locality		Office Type	Serving (LATA F	Company Presence	Serving Locality/State NPA/NXX Range State Locality	IState State Loca	ality		Tandem
ISONVILLE	INVLKYXARSO				06333	02363	0414	466	06/01/2005
	DA	-							
					06361	02342	0414	466	04/01/2007
606/522 0-9999	٨	AA DA TJ							
JEPTHA UE9K	JEPUKYXARS0				06361	02342	0414	466	06/01/2005
	DA	1							
KELLACY	KLCYKYXARSO				06401	02390	0414	466	06/01/2005
	DA	1							
KOREA	KORAKYXARS0				06403	02422	0414	466	04/01/2007
	DA	r							
LACY CREEK	LYCKKYXARSO				06412	02374	0414	466	06/01/2005
	DA	~							
LANDSAW	LANDKYXARSO	:			06437	02387	0414	466	04/01/2007
	DA								
LEATHERWOOD	LEATKYXARS0				06403	02422	0414	466	06/01/2005
	DA	4							
LEISURE	LSURKYXARSO				06377	02364	0414	466	04/01/2007
	DA	L.							
LIBERTY ROAD	LBRDKYXARS0				06377	02364	0414	466	06/01/2005
	DA	22							

Page 7 of 13		National E Wire (onal Exchange Carr Wire Center Report -	Carrier A	National Exchange Carrier Association Wire Center Report - Effective				03/28/2011	<u>د</u>
Locality	CLLI	Hos	Host Switch	LRN	WCV	WCH	ASEC R	ASEC Residing Lata	From Thru	'hru
NPA/NXX Range Leasing Company/Locality	/Locality	Office Type	Serving LATA	Company Presence	Serving Locality/State NPA/NXX Range State Locality	/State State Loc	ality			Tandem
LICKFORK	LKFKKYXARSO	2S0			06333	02363	0414	466	06/01/2005	
		DA								
LITTLE AMOS	LTAMKYXARSO	RSO			06403	02422	0414	466	04/01/2007	
		DA								
LITTLE SANDY	LTSDKYXARSO	RSO			06333	02363	0414	466	06/01/2005	
		DA								
LYTTEN	LYTNKYXARSO	RS0			06333	02363	0414	466	04/01/2007	
		DA								
MARBIA	MRBAKYXARSO	NRSO			06403	02422	0414	466	06/01/2005	
		DA								
MARY	MARYKYXARSO	ARS0			06437	02387	0414	466	06/01/2005	
		DA								
MAUK RIDGE	MALKKYXARSO	\RS0			06333	02363	0414	466	06/01/2007	
		DA								
MAYTOWN	MTWNKYXARSO	ARSO			06401	02390	0414	466	04/01/2007	
		DA								
MEANS	MEANKYXARSO	ARSO			06403	02422	0414	466	04/01/2007	
		DA								
MIDDLE FORK	MDFKKYXARS0	ARS0			06333	02363	0414	466	06/01/2005	
		DA								

Page 8 of 13	Nati	National Exchange Carrier Association Wire Center Report - Effective	Carrier Assoc	ssociation ctive				03/28/2011
Locality	CLLI	Host Switch	LRN	WCV	WCH	ASEC R	ASEC Residing Lata	From Thru
NPA/NXX Range Leasing Company/Locality	ocality Office Type	Serving LATA	Company Presence	Serving Locality/State NPA/NXX Range State Locality	State State Loca	ality		Tandem
MIDDLE FORK	MIFKKYXARS0			06361	02342	0414	466	06/01/2005
	DA							
MIMA	MIMAKYXARS0			06361	02342	0414	466	06/01/2005
	DA							
MOON	MOONKYXARS0			06361	02342	0414	466	06/01/2005
	DA							
MUDLICK	MDLKKYXARS0			06403	02422	0414	466	06/01/2005
	DA							
MURPHY FORK	MRFKKYXARS0			06401	02390	0414	466	04/01/2007
	DA							
NORTH RUIN	NRUNKYXARS0			06333	02363	0414	466	09/01/2009
	DA							
ORDINARY	ONRYKYXARS0			06333	02363	0414	466	11/01/2009
	DA							
PAINT CREEK	PTCKKYXARS0			06361	02342	0414	466	06/01/2005
	DA							
PANAMA	PNMAKYXARS0			06377	02364	0414	466	04/01/2007
	DA							
PEKIN	PKINKYXARS0			06401	02390	0414	466	06/01/2005
	DA							

Page 9 of 13		National Wire	onal Exchange Carrier Assoc Wire Center Report - Effective	port - Effe	National Exchange Carrier Association Wire Center Report - Effective				03/28/2011
Locality	CLLI	Hos	Host Switch	LRN	WCV	WCH	ASEC R	ASEC Residing Lata	From Thru
NPA/NXX Range Leasing Company/Locality	pany/Locality	Office Type	Serving LATA	Company Presence	Serving Locality/State NPA/NXX Range State Locality	/State State Loc	ality		Tandem
PINE BRANCH	PNBRKYXARSO	RSO			06403	02422	0414	466	04/01/2007
		DA							
PINE BRANCH	PNCEKYXARSO	RSO			06437	02387	0414	466	04/01/2007
		DA							
PINE GROVE	PNGVKYXARSO	3S			06401	02390	0414	466	06/01/2005
		DA							
PINE RIDGE	PNRGKYXARSO	RSO			06437	02387	0414	466	04/01/2007
		DA							
PLEASANT RUN	PLRNKYXARS0	RSO			06377	02364	0414	466	04/01/2007
		DA							
POMP	POMPKYXARS0	RSO			06377	02364	0414	466	04/01/2007
		DA							
POMROYTON	PMTNKYXARSO	RSO			06403	02422	0414	466	06/01/2005
		DA							
QUILLENS CHAPEL	QUILKYXARSO	SO			06437	02387	0414	466	04/01/2007
		DA							
REDWINE	RDWNKYXARSO	VRS0			06377	02364	0414	466	06/01/2005
		DA							
ROCKHOUSE	RKHSKYXARSO	RSO			06377	02364	0414	466	06/01/2005

Page 10 of 13	Nati	National Exchange Carrier Association Wire Center Report - Effective	e Carrier A sport - Effe	ssociation				03/28/2011
Locality	CLLI	Host Switch	LRN	WCV	WCH	ASEC R	ASEC Residing Lata	From Thru
NPA/NXX Range Leasing Company/Locality	ocality Office Type	Serving LATA	Company Presence	Serving Locality/State NPA/NXX Range State Locality	//State State Loc	ality		Tandem
ROGERS	ROGRKYXARS0			06437	02387	0414	466	04/01/2007
	DA							
ROSE FORK	RSFKKYXARS0			06412	02374	0414	466	06/01/2005
	DA							
SANDY	SNDYKYXARS0			06333	02363	0414	466	06/01/2005
	DA							
				06333	02363	0414	466	03/01/2002
606/738 0-9999	AA BA DA HD RN RO TJ							
SANDY RIDGE	SDRGKYXARS0 DA			06437	02387	0414	466	06/01/2005
SCRANTON	SCRNKYXARS0 DA			06403	02422	0414	466	06/01/2007
SILVERHILL	SVHLKYXARS0 DA			06361	02342	0414	466	06/01/2005
SKAGGS FLAT	SGFTKYXARS0 DA			06333	02363	0414	466	06/01/2005
SMITH HILL	SMHLKYXARS0 DA			06333	02363	0414	466	09/01/2009
SOUTH RUIN	SRUNKYXARSO DA			06333	02363	0414	466	09/01/2009

								DA		
7	04/01/2007	466	0414	02390	06401			TMZBKYXARSO	TMZBK	TOMS BRANCH
								DA		
01	06/01/2005	466	0414	02374	06412			TLVRKYXARS0	TLVRK	TOLLIVER
								DA		
•	04/01/2007	466	0414	02422	06403			TARGKYXARSO	TARGK	TARR RIDGE
								DA		
	04/01/2007	466	0414	02422	06403			SUDTKYXARS0	SUDTK	SUDITH
								DA		
	06/01/2005	466	0414	02342	06361			SGCKKYXARSO	SGCKK	STRAIGHT CREEK
								DA		
	04/01/2007	466	0414	02387	06437			YXARS0	SLWTKYXARS0	STILLWATER
								DA		
	06/01/2005	466	0414	02363	06333			(XARS0	SPHNKYXARS0	STEPHENS
								DA		
-	04/01/2007	466	0414	02363	06333		3	/XARS0	STRGKYXARS0	STARK RIDGE
								DA		
	06/01/2005	466	0414	02364	06377			'XARSO	STFUKYXARSO	STACY FORK UE9K
								DA		
	04/01/2007	466	0414	02364	06377			'XARSO	STCYKYXARSO	STACY FORK
Tandem			ality	State State Loca	Serving Locality/State NPA/NXX Range State Locality	g Company Presence	Serving LATA	Office Type	g Company/Locality	NPA/NXX Range Leasing Company/Locality
From Thru	From	ASEC Residing Lata	ASEC R	WCH	WCV	LRN	Host Switch	т	CLLI	Locality
Effective	Effec				octive	Wire Center Report - Effective	e Center R	Wir		
011	03/28/2011				ssociation	National Exchange Carrier Association	al Exchanç	Nationa		Page 11 of 13

								DA		
04/01/2007	04/	466	0414	02364	06377		- - 	WDSBKYXARSO	WDSB	WOODSBEND
	(ł						DA		
04/01/2007	04/	466	0414	02342	06361			WMCKKYXARSO	WMCK	WILLIAMS CREEK
								DA		
06/01/2005	06/	466	0414	02364	06377			WLDRKYXARSO	WLDRH	WILDER
			•					DA		
06/01/2005	06/	466	0414	02374	06412			WLRMKYXARS0	WLRMH	WHEELRIM
								GB SK XE		
01/01/2006	01/	466	0414	02364	06377			YXA01T	WLBTKYXA01T	WEST LIBERTY
								AA BA DA HD RP RQ T3 T7 TJ TU		606/743 0-9999
09/01/2004	/60	466	0414	02364	06377					
								DA		
06/01/2007	06/	466	0414	02364	06377			WSCHKYXARS0	WSCHK	WELLS CHAPEL
								DA		
04/01/2007	04/(466	0414	02422	06403			/XARS0	WELLKYXARSO	WELLINGTON
								DA		
06/01/2005	06/0	466	0414	02390	06401			XARS0	VLRAKYXARSO	VALERIA
								DA		
06/01/2005	06/0	466	0414	02374	06412			XARS0	TRNTKYXARSO	TRENT
Tandem			lity	State State Loca	Serving Locality/State NPA/NXX Range State Locality	Company Presence	Serving LATA	Office Type	ng Company/Locality	NPA/NXX Range Leasing Company/Locality
From Thru	121	ASEC Residing Lata	ASEC R	WCH	WCV	LRN	Host Switch	Но	CLLI	Locality
03/28/2011 Effective	0				ssociation ctive	Carrier As port - Effec	National Exchange Carrier Association Wire Center Report - Effective	National Wire		Page 12 of 13
			ı							

Page 13 of 13		National E Wire (≘xchang e Center Re	ional Exchange Carrier Assoc Wire Center Report - Effective	National Exchange Carrier Association Wire Center Report - Effective				03/28/2011 Effective
Locality	CLLI	Hos	Host Switch	LRN	WCV	WCH	ASEC I	ASEC Residing Lata	From Thru
NPA/NXX Range Leasing Company/Locality	llocality	Office Type	Serving LATA	Serving Company LATA Presence	Serving Locality/State NPA/NXX Range State Locality	/State State Loc	cality		Tandem
ZACHARIAH	ZACHKYXARSO	\RS0			06437	02387	02387 0414	466	04/01/2007
		DA							
ZAG	ZAGGKYXARSO	ARSO			06377	02364	02364 0414	466	04/01/2007
		DA							
Search Criteria: ASEC = 0414, ASEC Name =									

Page 1 of 1		National E Wire (Exchange Center Re	onal Exchange Carrier Assoc Wire Center Report - Effective	National Exchange Carrier Association Wire Center Report - Effective				03/28/2011 Effective
Locality	CLLI	Host	Host Switch	LRN	WCV	WCH	ASEC I	ASEC Residing Lata	From Thru
NPA/NXX Range Leasing Company/Locality	ıpany/Locality	Office Type	Serving LATA	Serving Company LATA Presence	Serving Locality/State NPA/NXX Range State Locality	/State State Loc	ality		Tandem
					06848	06848 02681 4001	4001	462	10/01/2008
270/618 0-9999 270/622 0-9999		aa ba da hd Oe tj							
Search Criteria: ASEC = 4001, ASEC Name = 1	ne = http://www.	-4001							

Page 1 of 1		National E Wire C	ixchange ienter Rep	onal Exchange Carrier Assoc Wire Center Report - Effective	National Exchange Carrier Association Wire Center Report - Effective				03/28/2011
Locality	CLLI	Host	Host Switch	LRN	WCV	WCH	ASEC R	ASEC Residing Lata	From Thru
NPA/NXX Range Leasing Company/Locality	/Locality	Office Type	Serving LATA	Company Presence	Serving Locality/State NPA/NXX Range State	/State State Locality	ality		Tandem
					06537	02380 0415	0415	466	02/01/2011
606/364 0-9999		AA DA RA RC T9 TJ TK							
					06496	02377	0415	466	02/01/2011
606/593 0-9999		AA DA RA RC T9 TJ TK							
MCKEE	MCKEKYXA00T	Ĭ			06532	02421	0415	466	02/01/2011
		BA GB T9 TK							
					06532	02421	0415	466	02/01/2011
606/287 0-9999		AA DA RA RC RD RE RF RG RH RJ RK SC SD SE SF SH SM SN SQ T9 TJ TK XF							
					06532	02442	0415	466	02/01/2011
606/965 0-9999		AA DA RA RC T9 TJ TK							
Search Criteria: ASEC = 0415, ASEC Name =		0415	15						

Page 1 of 1		National Exchange Carrier Association Wire Center Report - Effective	Exchange Carr Center Report -	Carrier / ort - Eff	er Associat Effective	ion				03/28/2011
Locality	CLLI	Host Switch	Switch	LRN	WCV		WCH	ASEC Re	ASEC Residing Lata	Effective From Thru
NPA/NXX Range Leasing Company/Locality		Office Type	Serving LATA 1	Company Presence	Serving Locality/State NPA/NXX Range State		State State Locality	ality		Tandem
GLASGOW	GLSGKYXR01T				0	06779	02664	0418	462	06/01/2009
	o	GB								
GLASGOW	GLSGKYXR02T				0	06779	02664	0418	462	06/01/2009
	0	GB								
					0	06779	02664	0418	462	06/01/2009
270/427 0-9999 270/428 0-9999) П >	AA BA D1 DA DD GC GD GJ								
270/434 0-9999 270/435 0-9999		HD HJ II RP RQ SK SR T1								
270/457 0-9999 270/614 0-9999	C -	T3 T8 TJ TU UG UM VF ZW								
270/646 0-9999 270/670 0-9999 270/678 0-9999										
HORSE CAVE	HRCVKYXA01T				0	06743	02683	0418	464	09/01/1995
	0	GB								
HORSE CAVE	HRCVKYXA02T				0	06743	02683	0418	464	04/01/2002
	0	GB								
					0	06743	02683	0418	464	07/01/2008
270/324 0-9999 270/325 0-9999		AA BA D1 DA DD GC GD GJ								
270/524 0-9999 270/528 0-9999 270/531 0-7999 270/531 0-7999 270/537 0-9999 270/535 0-9999 270/73 0-9999		GL GM GN HB HD HJ II RP RQ SK SR T1 T3 TJ UG UM VF ZW								
Search Criteria:					5					
ASEC = 0418, ASEC Name =			11日本 第二年の第二年の第二日の第二日の第二日の第二日の第二日の第二日の第二日の第二日の第二日の第二日	-0418	118					

IV.

MAY2,2011DATAREQUESTSFROMAT&T

<u>REQUESTNO.1:</u>	Foreachyearfrom2001through2010,andfor2011mostrecentdata available,pleaseprovidethetotalnumberofrevenue-producing <i>retail</i> accesslinesforthefollowing:				
	(a) Residential standalone basic local exchange service (as defi KRS 278.541) access lines, including "lines" being provided non-traditionalmeanssuchasvoiceoverInternetprotocol(VoIP).				
	(b) Business standalone basic local exchange service (as defined 278.541) access lines, including "lines" being provided traditionalmeanssuchasvoiceoverInternetprotocol(VoIP).				
	(c) Residential non-basic local exchange service access line s (as defined in KRS 278.541), including "lines" being provided <i>via</i> a non- traditional means such as voice over Internet protocol (VoIP), and voicegradeequivalentlinesforISDN-BRI.				
	(d) Business non-basic local exchange service access lines (as defined in KRS 278.541), including "lines" being provided <i>via</i> a non-traditional means such as voice over Internet protocol (VoIP), and voice grade equivalent lines to which intrastate switched access applies (<i>e.g.</i> , all activated B-channels in an ISDN-PRI or ISDN-BRI to the extent the ISDN-PRI is providing connectivity to the PSTN).				
	(e) Otherfacilities to which intrastates witched accessa pplies, if any, not included in (a) through (d) above.				
OBJECTION:	This request is overly broad and unduly burdensome insofar as it see ks datafor 11 years, most of which is not readily available. T hedatasought is competitively sensitive and HIGHLY CONFIDENTIAL. Without waiving these objections, the RLEC srespond as follows.				
RESPONDENT:	Stephen Jones, Regulatory & Marketing Manager, Ballard Rural TelephoneCooperativeCorporation,Inc.				
RESPONSE:	(a)Datafor2001-2010notavailable YTD2011 42				
	(b)Datafor2001-2010notavailable YTD2011 63				
	(c) Datafor2001-2010notavailable YTD2011 0				

(d)Datafor2001-2010notavailable YTD2011 0

(e) Datafor2001-2010notavailable YTD2011 0

- **REQUESTNO.2:** For each year from 2001 through 2010, and for 2011 most recent data available, please provide the average monthly revenue per line identified in Data Request 1(a), 1(b), 1(c), 1(d) and 1(e). If the average monthly revenue figures are not available in the format requested for each of these types of lines, provide the total annual revenue for the years requested, for all lines identified in Data Request 1, presented at the greate st level of disaggregation the ILEC maintains in its historical revenue records.
- OBJECTION:This request is overly broad and unduly burdensome insofar as it seeks
datafor 11 years, mostof which is not readily available. Th
edatasought
is competitively sensitive and HIGHLY CONFIDENTIAL. Without
waiving these objections, the RLEC srespond as follows.
- **<u>RESPONDENT:</u>** Stephen Jones, Regulatory & Marketing Manager, Ballard Rural TelephoneCooperativeCorporation,Inc.
- **<u>RESPONSE:</u>** (a) Datafor 2001-2010 not available YTD 2011 \$8
 - (b)Datafor2001-2010notavailable YTD2011 \$1
 - (c) Datafor2001-2010notavailable YTD2011 notapplicable
 - (d)Datafor2001-2010notavailable YTD2011 notapplicable
 - (e) Datafor2001-2010notavailable YTD2011 notapplicable

- **REQUESTNO.3:** For each year from 2001 through 2010, and for 2011 most recent data available, please provide the total number of all revenue-producing *wholesale* accesslines(*i.e.*,resale,UNEloops,andfacilitiesthathavethe capabilitytoprovidevoicegradeequivalentservice)forthefollowing:
 - (a) Residential standalone basic local exchange service (as defined in KRS278.541)
 - (b)Business standalone basic local exchange service (as defined in KRS 278.541)
 - (c) Residential non-basic local exchange service access li nes, including voicegradeequivalentlinesforISDNBRI.
 - (d)Business non-basic local exchange service access lines, includi ng voicegradeequivalentlines(*e.g.*,allactivatedB-channelsinanISDN-PRI or ISDN-BRI to the extent the ISDN-PRI or ISDN-BRI is providingconnectivitytothePSTN).
 - (e) Otherfacilities to which intrastates witched accessa pplies, if any, not included in (a) through (d) above.
- OBJECTION:This request is overly broad and unduly burdensome insofar as it seeks
datafor 11 years, mostof which is not readily available. Th
edatasought
is competitively sensitive and HIGHLY CONFIDENTIAL. Without
waiving these objections, the RLEC srespond as follows.
- **<u>RESPONDENT:</u>** Stephen Jones, Regulatory & Marketing Manager, Ballard Rural TelephoneCooperativeCorporation,Inc.
- **<u>RESPONSE:</u>** Notapplicable.

<u>REQUESTNO.4:</u> ForeachoftheretailtypesoflinesidentifiedinDataRe quest1(a)through (e), for 2010, and for 2011 most recent data available, provide the calculatedweightedaveragelocalrateperlinepermonth, and all back-up information and work sheets that support the secalculations.

<u>OBJECTION:</u> This request is vague and ambiguous insofar as the phrase "calculat ed weighted average local rate per line per month" is not defined. Mor eover, this request is overly broad and unduly burden some as the RLECs do not routinely calculate average rates per line, per month, and the data i s therefore not readily available. The data sought is competitively sensitive and HIGHLY CONFIDENTIAL. Without waiving these objections, the RLECs responds follows.

<u>RESPONDENT:</u> Stephen Jones, Regulatory & Marketing Manager, Ballard Rural TelephoneCooperativeCorporation,Inc.

<u>RESPONSE:</u> SecresponsetoAT&TRequestNo.2.

- **<u>REQUESTNO.5:</u>** ForeachofthewholesaletypesoflinesinDataRequest3(a) through(e), for 2010, and for 2011 most recent data available, provide the calculated weighted average local rate per line per month, and all back-up information and work sheets that support the secal culations.
- **<u>OBJECTION:</u>** This request is vague and ambiguous insofar as the phrase "calcula ted weighted average local rate per line per month" is not defined. Mor eover, this request is overly broad and unduly burden some as the RLECs do not routinely calculate average rates per line, per month, and the data is therefore not readily available. The data sought is competitively sensitive and HIGHLY CONFIDENTIAL. Without waiving these objections, the RLECs responds follows.

<u>RESPONDENT:</u> Stephen Jones, Regulatory & Marketing Manager, Ballard Rural TelephoneCooperativeCorporation,Inc.

<u>RESPONSE:</u> Notapplicable.

<u>REQUESTNO.6</u>: For2010,and2011mostcurrentdataavailable,pleaseseparatelyidentify:

- (a) Allsupportreceived from each of the Federal Universal Service Fund(s);
- (b) Allpayments into the Federal Universal Service Fund(s).
- OBJECTION:This request is overly broad and is not reasonably calculated to le
discovery of admissible evidence. To the extent that this request
seeks
information regarding the federal Universal Service Fund ("USF"), such
request is irrelevant to the subject of this proceeding. The datas
ought is
competitively sensitive and HIGHLY CONFIDENTIAL. Without
waiving the seobjections, the RLEC srespond as follows.

<u>RESPONDENT:</u> Stephen Jones, Regulatory & Marketing Manager, Ballard Rural TelephoneCooperativeCorporation,Inc.

 RESPONSE:
 (a) 2010
 \$1

 YTD2011
 \$2

 (b) 2010
 \$

 YTD2011
 \$4

<u>REQUESTNO.7</u>: For2010,and2011mostcurrentdataavailable,providethefollowing:

- (a) Volumes of intraMTA minutes terminated by you on behalf of a ll wireless carriers, and dollars billed for such terminating intr aMTA minutesbrokenoutby
 - 1. IntraLATAintrastate,
 - 2. InterLATAintrastate, and
 - 3. InterLATAinterstate.
- (b) Volume of intrastate, interMTA minutes terminated by you on beha lf of wireless carriers, and dollars billed for such intrastate, interMTA minutes.
- (c) Volume of local minutes terminated by you and dollars billed f or wirelesstrafficasreciprocalcompensationforsuchtraffic;
- (d) Volumeoflocalminutesterminated by you and dollars billed for nonwireless traffic as reciprocal compensation for such traffic.
- OBJECTION:This request is overly broad, unduly burdensome, and is not reasonably
calculated to lead to the discovery of admissible evidence. The volumand classifications of CMRS traffic terminated by the RLECsis not
readily ascertainable, as the traffic exchanged with CMRS provitypically billed on a traffic factor basis. Moreover, volumesand billings
related to local traffic are irrelevant to the subject matter of this
proceeding. The data sought is competitively sensitive and HIGHLY
CONFIDENTIAL. Without waiving these objections, the RLECs respond
asfollows.

<u>RESPONDENT:</u> Stephen Jones, Regulatory & Marketing Manager, Ballard Rural TelephoneCooperativeCorporation,Inc.

Response:

(a)

VolumeofintraMTAminutes terminationfromwirelesscarriers	2010	YTD2011
Non-jurisdictionalized		
IntraLATAintrastate	Notavailable	Notavailable
InterLATAintrastate	Notavailable	Notavailable
InterLATAinterstate	Notavailable	Notavailable

DollarsbilledforintraMTA		
minutesterminationfromwireless		
carriers	2010	YTD2011

Non-jurisdictionalized		
IntraLATAintrastate	Notavailable	Notavailable
InterLATAintrastate	Notavailable	Notavailable
InterLATAinterstate	Notavailable	Notavailable
(b)		
Volumeofintrastate,interMTA minutesterminationfromwireless carriers	2010	YTD2011
Minutes		
Revenues		
(c)		
Volumeoflocalminutes terminatedforwirelesscarriers	2010	YTD2011
Minutes	See(a)	See(a)
Revenues	See(a)	See(a)
(d)		
Volumeoflocalminutes terminatedfornon-wireless carriers	2010	YTD2011
Minutes	Notapplicable	Notapplicable
Revenues	Notapplicable	Notapplicable

- **<u>REQUESTNO.8:</u>** What rate(s) do you charge for termination of intraMTA wireles s calls? Provide the sources howing the basis for each such rate(s).
- **OBJECTION:** This request is overly broad and unduly burdensome, and it seeks information that is not reasonably calculated to lead to the discovery of admissible evidence, insofar as intraMTA wireless traffic i s jurisdicitonalized as local traffic. The interconnection agree ments setting out the reciprocal compensation rates applied to this traffic are filed with and approved by the Commission. Moreover, volumes and billings related to local traffic are irrelevant to the subject matter of this proceeding. Without waiving these objections, the RLEC srespond as follows.

<u>RESPONDENT:</u> Stephen Jones, Regulatory & Marketing Manager, Ballard Rural TelephoneCooperativeCorporation,Inc.

<u>RESPONSE:</u> See the attached documentation.

	RLEC <u>BALLARD RURAL</u>	<u>-</u>
	Carrier	Recip. Comp.
1.	Alltel	\$0.005547/MOU
2.	Comscape	\$0.005547/MOU
3.	New Cingular	\$0.005547/MOU
4.	NTCH-West	\$0.005547/MOU
5.	Sprint Spectrum	\$0.005547/MOU
6.	T-Mobile	\$0.005547/MOU
7.	VZW	\$0.005547/MOU

("CMRS-LEC AGREEMENT")

Between

Ballard Rural Telephone Cooperative Corporation, Inc.

and

Alltel Communications, LLC.

Page 1 of 1

Appendix B Schedule of Charges Pursuant to the Interconnection Agreement for Transport and Termination of Telecommunications Traffic (CMRS-LEC Agreement)

This Appendix specifies the rates for the Transport and Termination of traffic delivered by one Party to the network of the other Party pursuant to the Agreement as follows:

1. CHARGES FOR TRANSPORT, TERMINATION AND TANDEM SWITCHING for Subject Traffic: \$0.005547 / MOU

2. Charges for Access Transport, Access Termination and Access Tandem Switching for Inter-MTA Traffic:

Current LEC access tariffs in the proper jurisdiction apply.

3. Special Access Connecting Facilities:

Pursuant to Sections 5.2-5.3 of the Agreement, LEC will charge CMRS Provider special access rates pursuant to LEC's effective intrastate access tariff for the connecting facilities.

LEC will credit CMRS Provider for its portion of special access transport as provided in this Agreement.

Approved and executed this 20th day of <u>My</u>, 2008.

Ballard Rural Telephone Cooperative

Corporation, By: Printed: Title:

Alltel Communications, LLC.

By: Printed: Title:

132825_1

("CMRS-LEC AGREEMENT")

Between

Ballard Rural Telephone Cooperative Corporation, Inc.

and

ComScape Telecommunications, Inc.

Pursuant to the Interconnection Agreement for Transport and Termination of Telecommunications Traffic (CMRS-LEC Agreement) Appendix B Schedule of Charges

This Appendix specifies the rates for the Transport and Termination of traffic delivered by one Party to the network of the other Party pursuant to the Agreement as follows:

1. CHARGES FOR TRANSPORT, TERMINATION AND TANDEM SWITCHING for Subject Traffic: \$0.005547 / MOU

2. Charges for Access Transport, Access Termination and Access Tandem Switching for Inter-MTA Traffic:

Current LEC access tariffs in the proper jurisdiction apply.

3. Special Access Connecting Facilities:

Pursuant to Sections 5.2-5.3 of the Agreement, LEC will charge CMRS Provider special access rates pursuant to LEC's effective intrastate access tariff for the connecting facilities.

LEC will credit CMRS Provider for its portion of special access transport as provided in this Agreement.

2008 Approved and executed this $\frac{275t}{2}$ day of $\frac{M}{2}$

Ballard Rural Telephone Cooperative Corporation m By: By: Printed: Dhv E. Seleu Title: <u>Aforacy in-fact</u>

ComScape Telecommunications, Inc.

Title:

133274_1

Page 1 of 1

.

("CMRS-LEC AGREEMENT")

Between

Ballard Rural Cooperative Corporation

and

New Cingular Wireless PCS, LLC d/b/a AT&T Mobility, Cincinnati SMSA Limited Partnership d/b/a AT&T Mobility-Cincinnati SMSA, and American Cellular, LLC d/b/a AT&T Mobility-American Cellular

torney-in-tac Title: Appendix B

Title: Director - SCM - Network

Page 1 of 1

Schedule of Charges Pursuant to the Interconnection Agreement for Transport and Termination of Telecommunications Traffic (CMRS-LEC Agreement)

This Appendix specifies the rates for the Transport and Termination of traffic delivered by one Party to the network of the other Party pursuant to the Agreement as follows:

1. CHARGES FOR TRANSPORT, TERMINATION AND TANDEM SWITCHING for Subject Traffic: \$0.005547/ MOU

2. Charges for Access Transport, Access Termination and Access Tandem Switching for Inter-MTA Traffic:

Current LEC access tariffs in the proper jurisdiction apply.

3. Special Access Connecting Facilities:

Pursuant to Sections 5.2-5.3 of the Agreement, LEC will charge CMRS Provider special access rates pursuant to LEC's effective intrastate access tariff for the connecting facilities.

LEC will credit CMRS Provider for its portion of special access transport as provided in this Agreement.

MAAn , 2008. dav of Approved and executed this

Ballard Rural Telephone Cooperative Corporation, Inc.

By: hne Printed Title

New Cingular Wireless PCS, LLC d/b/a AT&T Mobility, Cincinnati SMSA Limited Partnership d/b/a AT&T Mobility-Cincinnati SMSA, and American Cellular, LLC d/b/a AT&T Mobility-American Cellular

Printed: Michael F. Van Weelden

Title: Director – SCM – Network



("CMRS-LEC AGREEMENT")

Between

Ballard Rural Telephone Cooperative Corporation, Inc.

and

NTCH-West, Inc.

Pursuant to the Interconnection Agreement for Transport and Termination of Telecommunications Traffic (CMRS-LEC Agreement) Schedule of Charges Appendix B

This Appendix specifies the rates for the Transport and Termination of traffic delivered by one Party to the network of the other Party pursuant to the Agreement as follows:

1. CHARGES FOR TRANSPORT, TERMINATION AND TANDEM SWITCHING for Subject Traffic: \$0.005547 / MOU

2. Charges for Access Transport, Access Termination and Access Tandem Switching for Inter-MTA Traffic:

Current LEC access tariffs in the proper jurisdiction apply.

3. Special Access Connecting Facilities:

Pursuant to Sections 5.2-5.3 of the Agreement, LEC will charge CMRS Provider special access rates pursuant to LEC's effective intrastate access tariff for the connecting facilities.

LEC will credit CMRS Provider for its portion of special access transport as provided in this Agreement.

2008 NTCH-West, Inc. Printed: Title: BY: I Approved and executed this 215T day of 140 Ballard Rural Telephone Cooperative うしくしょ ρ Ś Corporati Printed: Title: By:_

133281_1

. .

("CMRS-LEC AGREEMENT")

Between

NEC 17 2007 PUBLIC SERVICE

COMMISSION

Ballard Rural Telephone Cooperative Corporation, Inc.

and

Sprint Spectrum, L.P.

This Appendix specifies the rates for the Transport and Termination of traffic delivered by one Party to the network of the other Party pursuant to the Agreement as follows:

1. CHARGES FOR TRANSPORT, TERMINATION AND TANDEM SWITCHING for Subject Traffic: \$0.005547 / MOU

2. Charges for Access Transport, Access Termination and Access Tandem Switching for Inter-MTA Traffic:

Current LEC access tariffs in the proper jurisdiction apply.

3. Special Access Connecting Facilities:

Pursuant to Sections 5.2-5.3 of the Agreement, LEC will charge CMRS Provider special access rates pursuant to LEC's effective intrastate access tariff for the connecting facilities.

LEC will credit CMRS Provider for its portion of special access transport as provided in this Agreement.

Approved and executed this 13 day of <u>December</u>, 2007.

Ballard Rural Telephone Cooperative Corporation, Inc.

By

Printed: HARLONE PARKE

Title: <u>C.E.O. + GENERALMER</u>

Sprint Spegtrum, L.P.

Printed: Gary B. Lindsey

Title: Director, Access Solutions

127072_1



("CMRS-LEC AGREEMENT")

Between

Ballard Rural Telephone Cooperative Corporation, Inc.

and

Powertel/Memphis, Inc. and T-Mobile Central LLC

٣ Page 1 of

> Pursuant to the Interconnection Agreement for Transport and Termination of Telecommunications Traffic (CMRS-LEC Agreement) Appendix B Schedule of Charges

This Appendix specifies the rates for the Transport and Termination of traffic delivered by one Party to the network of the other Party pursuant to the Agreement as follows:

1. CHARGES FOR TRANSPORT, TERMINATION AND TANDEM SWITCHING for Subject Traffic: \$0.005547 / MOU

Charges for Access Transport, Access Termination and Access Tandem Switching for Inter-MTA Traffic: Current LEC access tariffs in the proper jurisdiction apply ก่

Special Access Connecting Facilities: ų

Pursuant to Sections 5.2-5.3 of the Agreement, LEC will charge CMRS Provider special access rates pursuant to LEC's effective intrastate access tariff for the connecting facilities.

LEC will credit CMRS Provider for its portion of special access transport as provided in this Agreement

, 2008 day of May Approved and executed this $\mathcal{A}^{\mathcal{N}}$

Ballard Rural Telephone Cooperative Corporation, Inc

ż AUNRY. Ĉ Printed: Title:_ By: .

132898_1

Powertel/Memphis, Inc. and T-Mobile Central

Printed: Dave Mayo В<u>У</u>.

Finance, Strategy & Dévelopment Title: Vice President – Engineering

T-Mobile Legal Approvaj

("CMRS-LEC AGREEMENT")

Between

Ballard Rural Telephone Cooperative Corporation, Inc.

and

Verizon Wireless

Appendix B Schedule of Charges Pursuant to the Interconnection Agreement for Transport and Termination of Telecommunications Traffic (CMRS-LEC Agreement)

This Appendix specifies the rates for the Transport and Termination of traffic delivered by one Party to the network of the other Party pursuant to the Agreement as follows:

1. CHARGES FOR TRANSPORT, TERMINATION AND TANDEM SWITCHING for Subject Traffic: \$0.005547 / MOU

2. Charges for Access Transport, Access Termination and Access Tandem Switching for Inter-MTA Traffic:

Current LEC access tariffs in the proper jurisdiction apply.

3. Special Access Connecting Facilities:

Pursuant to Sections 5.2-5.3 of the Agreement, LEC will charge CMRS Provider special access rates pursuant to LEC's effective intrastate access tariff for the connecting facilities.

LEC will credit CMRS Provider for its portion of special access transport as provided in this Agreement.

Approved and executed this 29th day of _____ 2008.

Ballard Rural Telephone Cooperative Corporation, Inc.

·	6		
By:		YY	λ
Printed:	John	Æ.S	selent
- Title:			-in-fact

Cellco Partnership d/b/a Verizon Wireless, GTE Wireless of the Midwest Incorporated, and Kentucky RSA No. 1 Partnership

By

Printed: Beth Ann Drohan

Title: Area Vice President Network

132881_1

- **<u>REQUESTNO.9</u>**: Whatrate(s)doyouchargeforterminationofVolPcallsoriginatedby VolPproviders?
- OBJECTION:This request is overbroad and unduly burdensome, and seeks information
that is not reasonably calculated to lead to the discovery of admiss ible
evidence. The RLECs are not always aware when other carriers maybe
sending them VoIP calls originated by VoIP providers. Local tra
ffic is
typically addressed by an interconnection agreement, and any such
interconnection agreements are filed with and approved by the
Commission. Moreover, volumes and billings related to local traffic are
irrelevantto the subject matter of this proceeding. Without waiving these
objections, the RLECs respondas follows.
- **<u>RESPONDENT:</u>** Stephen Jones, Regulatory & Marketing Manager, Ballard Rural TelephoneCooperativeCorporation,Inc.
- RESPONSE:Traffic is billed as access to the Company responsible for
group, with the exception of AT&Tfor which MOUs are adjust
CMRS traffic.the trunk
edfor

<u>REQUESTNO.10</u>: HowmanyLifelineaccesslineswereprovidedbyyoufor2010andfor 2011mostrecentdataavailable?

OBJECTION:This request is overly broad, unduly burdensome, and is not reasonably
calculated to lead to the discovery of admissible evidence. Moreover, the
number of Lifeline lines provided by an RLEC is irrelevant to thes
ubject
matter of this proceeding. The data sought is competitively sensiti
ve and
HIGHLY CONFIDENTIAL. Without waiving these objections, the
RLEC srespond as follows.

<u>RESPONDENT:</u> Stephen Jones, Regulatory & Marketing Manager, Ballard Rural TelephoneCooperativeCorporation,Inc.

RESPONSE:	2010	2	
	2011	2	

- **REQUESTNO.11:**For each year from 2001 through 2010, and for 2011 most recent data
available, provide, and in (a) thru (d) specifically identify and g
revenues inamatrix by (1) type of provider (CLEC/ILEC, mobilew
ireless
services provider, cable VolP services provider, and non-cable VolP
services provider), and by (2) each rate element billed. Plea
services identify
separately (if any) revenues from your non-ILEC affiliates.
 - (a) Total *intrastate,terminating* switchedaccessrevenuesbilled (includingnon-trafficsensitiverevenues)andMOUs;
 - (b) Total *intrastate, originating* switchedaccessrevenues billed (including non-traffic sensitive revenues) and MOUs;
 - (c) Total *interstate,terminating* switchedaccessrevenuesbilled (includingnon-trafficsensitiverevenues)andMOUs;
 - (d)Total *interstate,originating* switchedaccessrevenuesbilled (includingnon-trafficsensitiverevenues)andMOUs;
 - (e) Please provide the work papers for the rate elements, volumes, revenues and associated calculations for (a) through (d) above in electronic/Excel format. Please specify the unit of measure for each rate element (*e.g.*, MOU, circuit/month, line message, *etc.*). If the billing basis is not MOU, please provide the relevant quantities associated with each rate element.
- **OBJECTION:** This request is overly broad and unduly burdensome insofar as it see ks data for 11 years (most of which is not readily available), seeks segregation of data in a manner not kept by the RLECs in the ordina ry course of business, and relates to information that is publicly fil ed with and approved by the Commission and/or the FCC. Moreover, this request seeks information not reasonably calculated to lead to the discovery of admissible evidence insofar as it seeks information regarding i nterstate revenues. The RLECs also object to the extent that this reques t seeks informationregardinganyaffiliatesthatarenotapartytot hisproceeding. The data sought is competitively sensitive and HIGHLY CONFIDENTIAL. Without waiving these objections, the RLECs respond asfollows.

<u>RESPONDENT:</u> Stephen Jones, Regulatory & Marketing Manager, Ballard Rural TelephoneCooperativeCorporation,Inc.

<u>RESPONSE:</u> (a) Datanotreadilyavailable.

- (b)Datanotreadilyavailable.
- (c) Datanotreadilyavailable.
- (d)Datanotreadilyavailable.
- (e) Datanotreadilyavailable.

REQUESTNO.12:	For 2010, and for 2011 most recent data available, for you and your non- ILEC affiliates (if any), please provide the following:
	(a) TotalKentucky <i>intrastate</i> originatingandterminatingswitchedMOUs and access expenditures paid to other providers (<i>i.e.</i> , ILECs and CLECs, excluding payments to any of your affiliates). Please provide payments to each carrier and group by ILECs and CLECs separately;
	(b) TotalKentucky <i>interstate</i> originatingandterminatingswitchedMOUs and access expenditures paid to other providers (<i>i.e.</i> , ILECs, and CLECs, excluding any of your affiliates). Please provide payme ntsto each carrier and group by ILECs and CLECs separately.
	(c)Pleaserespondto(a)and(b)forthetraffic(excluded above) between youandyourKentuckyaffiliates.
<u>OBJECTION:</u>	This request is overly broad and unduly burdensome insofar as it see ks data in a manner not kept by the RLECs in the ordinary course of business. Moreover, this request seeks information not reasonably calculated to lead to the discovery of admissible evidence insofar as it seeks information regarding interstate traffic. The RLECs a lso object to the extent that this request seeks information regarding any af filiates that are not a party to this proceeding. The data sought is competiti vely sensitive and HIGHLY CONFIDENTIAL. Without waiving these objections, the RLECs respondas follows.
RESPONDENT:	Stephen Jones, Regulatory & Marketing Manager, Ballard Rural TelephoneCooperativeCorporation,Inc.

<u>RESPONSE:</u> Notapplicable.

- **REQUESTNO.13:** Please provide separate estimates of the percentage of termina ting intercarrier traffic you and your parent companies and affiliates receive both in Kentucky and nationwide that lacks sufficient call detail or signaling information to either (a) identify the carrier fina ncially responsible for intercarrier charges or (b) apply the proper compe nsation regime for interstate access, intrastate access, and reciprocal compensation (suchtrafficisgenerally and collectively knownas "phantom traffic".)
- OBJECTION:This request is overly broad and unduly burdensome insofar as it seeksdata in a manner not kept by the RLECs in the ordinary course of
business. The RLECs also object to the extent that this request seeksinformationregardinganyaffiliatesthatarenotapartytothisproceeding.The data sought is competitively sensitive and HIGHLY
CONFIDENTIAL. Withoutwaivingtheseobjections, the RLECs respond
asfollows.
- **<u>RESPONDENT:</u>** Stephen Jones, Regulatory & Marketing Manager, Ballard Rural TelephoneCooperativeCorporation,Inc.
- **<u>RESPONSE:</u>** Noestimate.

- **REQUESTNO.14:** What is your practice for determining the intercarrier compensation applicable to traffic that lacks sufficient information to otherwing the traffic's proper intercarrier compensation regime? Cite all your intrastate and interstate tariffs, interconnection agreements, or other relevant sources that determine what intercarrier compensation scheme should apply to such traffic.
- **OBJECTION:** This request is unduly burdensome, as well as vague and ambiguous, insofarasitdoesnotspecifythemannerinwhichunidentifiabletra ffichas been delivered to the RLECs, and given the multitude of manners in whichtraffic of this nature could be delivered (including, perhaps, without the RLECs even knowing it is being delivered), it is impossible to desc ribe howthetrafficmaybejurisdictionalized, as each instance woul dlikelybe reviewed by the RLECs on a case-by-case basis to determine the appropriate and consistent categorization of such traffic. Without w aiving these objections, the RLECs respondas follows.
- **<u>RESPONDENT:</u>** Stephen Jones, Regulatory & Marketing Manager, Ballard Rural TelephoneCooperativeCorporation,Inc.
- **<u>RESPONSE:</u>** Currently we bill the traffic to the specific trunk gr oup on which the traffic originates. If the traffic is delivered *via* trunk group 'X', we would bill trunk group 'X' for that usage.

- **<u>REQUESTNO.15</u>**: Please provide your estimate of the percentage of your termina ting intercarriertraffic,bothfortrafficsentorreceivedbyy ouinKentucky,for which the compensation regime (interstate access, intrastate access, or reciprocalcompensation)ismischaracterized.
- OBJECTION:This request is unduly burdensome, as well as vague and ambiguous,
insofarasitdoesnotspecifythemannerinwhichunidentifiabletraffichas
been delivered to the RLECs or mischaracterized by the originat
ing or
deliveringcarrier. Giventhemultitudeofmannersinwhichtraffi
cofthis
nature could be delivered (including, perhaps, without the RLECs even
knowing it is being delivered) or mischaracterized, it is imposs
ible to
formulate a response to this request. The data sought is competit
ively
sensitive and HIGHLY CONFIDENTIAL. Without waiving these
objections,theRLECsrespondasfollows.
- **<u>RESPONDENT:</u>** Stephen Jones, Regulatory & Marketing Manager, Ballard Rural TelephoneCooperativeCorporation,Inc.
- **<u>RESPONSE:</u>** Wearenotawareifitismischaracterized;therefore,wed onothave anestimate.

REQUESTNO.16:	Have you, your parent companies and/or affiliates filed any appea	ls of
	FCCOrdersthatestablishedyourinterstateswitchedaccessrates?	

Moreover, this requests eeks information not reasonably calculated tolead **OBJECTION:** to the discovery of admissible evidence insofar as it seeks informa tion regarding interstate traffic. This request is overly broad and unduly burdensome insofar as the RLECs may not have kept detailed records of theappellateactionsofthevariousnationalorganizationswithwhi chthey are associated. This request is also unduly burdensome because, in the eventthereareany such appeals, those appeals would be matters of public record. The RLECs also object to the extent that this request se eks informationregardinganyaffiliatesthatarenotapartyto thisproceeding. Withoutwaivingtheseobjections, the RLECs respondas follows.

<u>RESPONDENT:</u> Stephen Jones, Regulatory & Marketing Manager, Ballard Rural TelephoneCooperativeCorporation,Inc.

RESPONSE: No.

REQUESTNO.17:	Have you ever made a claim or appeal in any forum that your ex isting
	interstateswitchedaccessratesarenotcompensatoryorare confiscatory?
	Please list every instance where such claim or appeal was made, provide
	all evidence supporting such claim, and indicate the result of the related challengeorappeal (ifany)?
<u>OBJECTION:</u>	This request seeks information not reasonably calculated to le discoveryof admissible evidence insofarasit seeks information egarding interstate traffic. This request is overly broad and unduly burdensome insofaras the RLECs may not have kept detailed records of the various national organizations with which they are associated. This request is also unduly burdensome because, in the equations or appeals, those claims or appeals w ould be
	matters of public record. It would be unduly burdensome to require the production of "all evidence supporting such claim," in any event, even if there have been any such claims/appeals. Without waiving these objections, the RLECs respondes follows.
<u>RESPONDENT:</u>	Stephen Jones, Regulatory & Marketing Manager, Ballard Rural TelephoneCooperativeCorporation,Inc.

RESPONSE: No.

REQUESTNO.18:	Regarding the o	origination a	and termination	of landline	toll traffi	c in
	Kentucky:					

- (a) Does the function provided by you for interstate originating and terminating switched access service materially differ from functionality provided for your intrastate originating and terminat switched access service? If so, identify and describe each ma difference in detail, and quantify the cost difference caused by purportedmaterial difference.
- (b) Doesthe functionality you use to provide terminating switched a ccess services, either for interstate or intrastate toll calls, m aterially differ from the functionality you use to provide local call termination for which either the FCC adopted reciprocal compensation charge or loc al interconnection charge applies? If so, identify and describe each material difference indetail, and quantify the cost difference aused by each purported material difference.
- (c) Doesthefunction you perform to provide terminating switched ac cess services, either for interstate or intrastate calls, mater ially differ from the function you use to terminate VOIP originated calls? If so, identify and describe each material difference, and quantify the cost difference caused by each purported material difference.
- (d) Doesthefunction you perform to provide terminating switched acc ess services, either for interstate or intrastate calls, mater ially differ from the function you use to terminate intraMTA wireless calls, eithe r interstate or intrastate? If so, identify and describe each ma difference, and quantify the cost difference caused by each purpor ted material difference.

OBJECTION: Thisrequestisoverlybroadandisnotreasonablycalculatedtole adtothe discovery of admissible evidence. This request seeks information regarding the RLECs interstate access rates, which are i rrelevant to the subject matter of this proceeding. Moreover, inter- and intrastat e access rates are not comparable because interstate services involve expl *icit* cost recovery mechanisms outside of the rate, while intrastate servi cesinclude cost recovery within the rate itself. This request is also vague and ambiguous insofar as the meanings of the different phrases "function provided by you,""functionality you use to provide," and "function you perform" are unclear. Without waiving these objections, the RLECs respondasfollows.

<u>RESPONDENT:</u> Stephen Jones, Regulatory & Marketing Manager, Ballard Rural TelephoneCooperativeCorporation,Inc.

<u>RESPONSE:</u> (a) No. (b) No. (c) No. (d) No.

<u>REQUESTNO.19:</u>	Do you or any of your parent companies or affiliates in any ot mirror your interstate and intrastate access rates or any i elements? Also, are you subject to any future mirroring (that requires phased-in mirroring)?
	(a) Please list all states where you or an affiliate compa ny mirror these ratesorrateelements;
	(b) Please describe and identify (by docket number, relevant statute section, or other similar type of identifier) the proceedings or legislation that led you or an affiliate entity to mirror thes erates and list the applicable docket numbers or codecitations;
	(c) Please state whether you or your affected affiliate entity appealed any order of any state commission or challenged any statute involved in (a) or (b) above. If yes, identify each appeal or challenge.
	(d)If the answer to (c) indicates "yes," what was the result of the related appeal or challenge?
<u>OBJECTION:</u>	This request is overly broad, unduly burdensome, and seeks information that is not reasonably calculated to lead to the discovery of admiss ible evidence insofar as it seeks information related to other states. The RLECs also object to the extent that this request seeks information regarding any affiliates that are not a party to this proce eding. Moreover, the word "mirror" is unduly vague and ambiguous in the context of complicated access reform plans. Moreover, any appeals sought in subsection (c) are matters of public record, for which it would be unduly burdensome for the RLECs to respond. This request is overly broad a unduly burdensome insofar as the RLECs may not have kept detailed
	records of the appellate actions of the various national organizations with which they are associated. Without waiving these objections, the RL respondas follows.
<u>RESPONDENT:</u>	Stephen Jones, Regulatory & Marketing Manager, Ballard Rural TelephoneCooperativeCorporation,Inc.

RESPONSE:No.No.(a) Notapplicable.(b) Notapplicable.(c) Notapplicable.(d) Notapplicable.(d) Notapplicable.

REQUESTNO.20:	Haveyoueverfiledapleading with the FCC indicating your support f or a
	unified interstate and intrastate rate? If yes, provide such fil ingoracite to
	obtainthedocumentifpubliclyavailable.
OBJECTION:	This request seeks information not reasonably calculated to le ad to the discovery of admissible evidence insofarasit seeks information egarding interstate traffic. This request is overly broad and unduly burdensome insofar as the RLECs may not have kept detailed records of the F CC actions of the various national organizations with which they are associated. This request is also unduly burdensome because, in the vent there are any such FCC actions, those claims or appeals would bem atters of public record. Without waiving the seobjections, the RLECs respondes follows.
RESPONDENT:	Stephen Jones, Regulatory & Marketing Manager, Ballard Rural TelephoneCooperativeCorporation,Inc.
RESPONSE:	No.

REQUESTNO.21:	Doyouprovide intrastate toll and interstate toll services in K	entucky? If
	not, do you have an affiliate that provides those services? If so, pro	ovi de
	thenamesoftheaffiliateandthetypeofservicetheyprovide.	

- OBJECTION:This request seeks information not reasonably calculated to le
discoveryofadmissibleevidenceinsofarasitseeksinformationad to the
egarding
interstate traffic. The RLECs also object to the extent tha
t this request
seeks information regarding any affiliates that are not a part
y to this
proceeding. Without waiving these objections, the RLECs respond as
follows.
- **<u>RESPONDENT:</u>** Stephen Jones, Regulatory & Marketing Manager, Ballard Rural TelephoneCooperativeCorporation,Inc.
- RESPONSE:Ballard Telephone does not provide intrastate toll or interstate tollservicesinKentucky.TheaffiliateforBallardTelephoneCooperativethatprovidesare-saleserviceforintrastateandinterstatetollservicesiscalledBallardLongDistance.tollservices

REQUESTNO.22: For each year from 2001 through 2010, and for 2011 most recent data available,foryouandyouraffiliate(ifany),pleaseprovidethefollowing : (a) TotalKentucky *intrastate* tollMOUsandrevenues; (b)TotalKentucky *interstate*tollMOUsandrevenues **OBJECTION:** This request is overly broad and unduly burdensome insofar as it see ks data for 11 years, most of which is not readily available. This requestis also not reasonably calculated to lead to the discovery of admissible evidence insofar as it seeks data related to interstate traff ic, which is irrelevanttothesubjectmatterofthisproceeding. TheRLECs alsoobject to the extent that this request seeks information regarding any affiliates that are not a party to this proceeding. The data sought is compet itively sensitive and HIGHLY CONFIDENTIAL. Without waiving these objections,theRLECsrespondasfollows. Stephen Jones, Regulatory & Marketing Manager, Ballard Rural **RESPONDENT:** TelephoneCooperativeCorporation,Inc. **Response: (a) IntrastatetollMOUs Intrastaterevenues** 2001-2006 notavailable notavailable 2007 \$1 1 1 \$ 2008 2009 1 \$ 2010 **YTD2011 (b) InterstatetollMOUs** Interstaterevenues 2001-2006 notavailable notavailable 2007 \$1 1 1 \$1 2008 \$ 2009

2010 YTD2011

REQUESTNO.23:	Doyouhaveanyelasticitystudiesforlocalortollservices?Ifso,pl	ease
	producecopiesofthose.	

OBJECTION: This request is overly broad and unduly burdensome insofar as it se eks datarelated to local or interstate traffic. The phrase "el asticity studies for local or toll services" is also vague and ambiguous. The RLECs a lso object to the extent that this request seeks information regarding any affiliates that are not a party to this proceeding. The data sought is competitively sensitive and HIGHLY CONFIDENTIAL. Without waiving these objections, the RLECs respondas follows.

<u>RESPONDENT:</u> Stephen Jones, Regulatory & Marketing Manager, Ballard Rural TelephoneCooperativeCorporation,Inc.

RESPONSE:	No.
	1101

- **<u>REQUESTNO.24</u>**: Provide the total amount of revenues and volumes for retail vertical services for each year from 2001 through 2010, and for 2011 most recent data available.
- OBJECTION:This request is overly broad and unduly burdensome insofar as it seeksdatafor 11 years, most of which is not readily available, andinsofar as itseeks data related to local or interstate traffic. The term"retail verticalservices" is also vague and ambiguous. The data sought is competitivelysensitive and HIGHLY CONFIDENTIAL.Without waiving theseobjections, the RLEC srespond as follows.

<u>RESPONDENT:</u> Stephen Jones, Regulatory & Marketing Manager, Ballard Rural TelephoneCooperativeCorporation,Inc.

RESPONSE:	2006	\$
	2007	9
	2008	9
	2009	5
	2010	9
	YTD2011	\$

REQUESTNO.25:	Provide a schedule reflecting your local rates for residential and business customers by rate group from 1985 to the present.
OBJECTION:	This request is overly broad, unduly burdensome, and is not reasonably calculated to lead to the discovery of admissible evidence insofar as it seeks 26 years of data regarding local service. The RLECsf urther object that their local rates are filed with and approved by the Commi ssion. Without waiving these objections, the RLECs respondes follows.
RESPONDENT:	Stephen Jones, Regulatory & Marketing Manager, Ballard Rural TelephoneCooperativeCorporation,Inc.
<u>RESPONSE:</u>	Residential–1985-present Bandana,Barlow,Gage,LaCenter,Wickliffeexchanges \$7.40 Heathexchange \$8.75 Kevilexchange \$9.15
	Business–1985-present Bandana,Barlow,Gage,LaCenter,Wickliffeexchanges \$9.80 Heathexchange \$13.50 Kevilexchange \$13.75

Respectfullysubmitted,

JohnE.Selent EdwardT.Depp StephenD.Thompson **DINSMORE&SHOHLLLP** 101SouthFifthStreet 2500NationalCityTower Louisville,Kentucky40202 (502)540-2300(Telephone) (502)585-2207(Facsimile) *Counsel to Ballard Rural Telephone Cooperative Corporation,Inc.* VerificationPagetoFollow

CERTIFICATEOFSERVICE

In accordance with Ordering Paragraph No. 5 of the Commission's March 10, 2011 Order, this is to certify that Ballard Rural Telephone Coopera 2011 electronic filing is a true and accurate copy of the documents that the electronic filing has been transmitted to the Commission on June 10, 2011; that an original and one copy of the filing will be delivered to the Commi that, on June 10, 2011, electronic mail notification of the electronic filing will be provided through the Commission's March 10, 2011 March 10, 2011 tive Corporation, Inc.'s June 10, to be filed in paper medium; on June 10, 2011; that an ssion on June 10, 2011; and ling will be provided

Counsel to Ballard Rural Telephone CooperativeCorporation,Inc.

856916v1