KENTUCKY-AMERICAN WATER COMPANY Case No. 2004-00103 Forecasted Test Period Ending November 30,2005

TABLE OF CONTENTS - WORKPAPERS FOR GENERAL TAXES

<u>Description</u>	Reference
Property Taxes	W/P = 5-1
PSC Fees	W/P – 5-2
Pavroll Taxes	W/P - 5-3

KENTUCKY-AMERICAN WATER COMPANY FORECASTED TEST YEAR GENERAL TAXES CASE NO: 2004-00103

Payroll Taxes \$ 410,283

Property Taxes 2,223,671

PSC Fees 78,504

\$ 2,712,458

KENTUCKY-AMERICAN WATER COMPANY FORECASTED PERIOD PROPERTY TAX EXPENSE CASE NO: 2004-00103

	TAX BASE 	TAX BASE @ 12/31/2003 @	TAX BASE (2) 12/31/2004
Utility Plant in Service	\$ 253,132,491	\$ 264,462,309 \$	277,767,713
Construction Work in Progress (50%)	3,604,146	2,208,583	2,441,737
Acquisition Adjustment	449,752	95,706	82,655
Materials 8 Supplies	464,909	464,909	462,149
Accumulated Depreciation	(54,166,151)	(59,283,171)	(64,643,321)
TOTAL TAX BASE	\$ 203,485,147	\$ 207,948,336 \$	216,110,933
Property Tax Payments Paid in 2003	\$ 2,100,400		
Rate Per \$ 100	1.0322		
Property Tax for the Forecasted Portion of 2004		\$ 178,870	
Property Tax for the Forecasted Portion of 2005	Monthly Amt	\$ 178,870 \$	2,044,806
Property Tax for the Forecasted Period ended 11/30/05	\$ 2,223,676	Monthly Amt \$	185,891

PROPERTY TAXES **PAID**

	2003 Tax
Taxing Authority	Amount
Bourbon County	25,165
Fayette County	1,156,135
L. F. U. C. G.	154,847
Harrison County	4,808
Jessamine County	32,002
Scott County	124,791
City of Georgetown	1,196
City of Sadieville	937
Woodford County	7,697
Clark County	12,466
Kentucky	535,420
Owen	44,935
Total	\$ 2,100,400

D-1-	Description	A		Cnli+	Charged to
Date	Description	Amount of Invoice	^	Split	Charged to
611112003	KY-State Treasurer	79,531.93	PSC Ke	39,765.97	120205.236151
6/11/2003	104.0	•		39,765.96	120205.165100
9/2/2003	KY-State Treasurer	535,419.64		356,946.42	120205.236151
9/2/2003				178,473.22	120205.165100
10/3/2003	Owen County Prop Tax	44,934.86		24,804.18	120205.236151
10/3/2003				20,130.68	120205.165100
10/16/2003	Woodford County Sheriff	7,697.24		5,889.20	120205.236151
10/16/2003	<u> </u>			1,808.04	120205.165100
10/16/2003	Sheriff John R Randell	25,164.86		13,839.70	120205.236151
10/16/2003				11,325.16	120205.165100
10/16/2003	Lexington-Fayette Prop Tax	1,156,134.85		831,091.90	120205.236151
10/16/2003				325,042.95	120205.165100
10/16/2003	Lexington-Fayette Govt Ctr	154,847.44		103,503.50	120205.236151
10/16/2003				51,343.94	120205.165100
12/11/2003	Jessamine County Sheriff	32,002.43		32,002.43	120205.236151
	Elk Lake Owner Prop Assos				120205.685200
	Scott County Sheriff				120205.236151
	City of Sadieville				120205.685200
		+			120205.236151
	City of Georgetown				120205.685200
12/1/2003	Harrison Cnty-PSC Prop Tax	4,808.26		4,808.26	120205.236151
	Clark County Sheriff				120205.236151
Total Prop Ta	xes Paid during 2003	2,040,541.51	- 2	2,040,541.51	
112912004	Clark County	12,465.62			
Total Prop Ta	xes Paidfor 2003	2,053,007.13			

						KENT	UCKY	TAX	ES					-		
						,					2002				<u></u>	
					A	nont I	Real	Estate		P	roperty		F	ayment		Notes
					Assessr				City	County	School	City	Check	Check	Check	
		Vendor			Real Estate	Property	Rate		Rate	Rate	Rate	Rate	Amount	Number	Date	· · · · · · · · · · · · · · · · · · ·
unty	City	#	G/L Account	G/L Account	Real Estate	Property	Ituto									
				40000F 40F400	3,127,076	240,521	0,1110	0.4530	1	0.1110	0.4530		\$22,559.05	62005630	11/11/2002	
ourbon		50055884	120205.236151	120205,165100	1,331,352	469,004	0.0760	0.4180		0.1050	0,4190		\$10,853.67	62005614	11/11/2002	
ark		50055881	120205.236151	120205.165100	90,293,466	54,861,312	0.0790	0.5280		0.0940	0.5360		\$893,707.60	62005612	11/11/2002	full/Partial Service Tax
ayette	ļ		120205.236151	120205.165100 120205.165100	90,295,400	04,001,012							\$124,394.78	62005615		-ull/Partial Service Tax
iyette		50037944	120205.236151	120205,165100	580,970	24,174	0.0950	0,3640		0.1290	0.3920		\$3,397.88	62005613	11/11/2002	
arrison	ļ. —	50055882	120205.236151 120205.236151	120205.165100	3,630,159	7,503	0.0680	0.5380		0.0900	0.5380		\$27,053.24	62005632	11/11/2002	
essamine	<u> </u>	12004164	120205.685200	120203.103100	3,542,737	539,337	0.2700	0.5160		0.3769	0.5920		\$33,071.55	62006787	12/31/2002	
wen	 	40001903	120205.885200		15,937,270	2,196,692	0,0660	0.3310		0.1110	0.3590		\$93,852.28	62006269	11/13/2002	
cott	·	12000428 12004112	120205.236151	120205.165100	813,024	112,495	0.0760	0.5020		0.0760	0.5050		\$6,362.30	62005672 62006711	12/26/2002	
loodford	0	12004112	120205.236151	120205.685200	487,469	693,327			0.0520	<u> </u>		0.1170	\$1,064.67	62006711	12/12/2002	
cott	Georgetown	50060895	120205.236151	120205.685200	427,092	21,945			0.1770			0.4235	\$848.89 \$764.19	62005906	11/21/2002	
cott	Sadieville	50038983	123005.685200	,20200,000200	179,406	64,786	0.2700	0.5160		0.3769	0.5920			62003906	9/3/2002	
)wen *	Elk Lake	12001072	120205.236151	120205.165100	Public Service C	Commission Ass		1/1/02 - 12/		ļ			\$460,605.11 \$78.185.70	62002839	6/18/2002	
Centucky State Centucky State		12001072	120205.236151	120205.165100	Public Service C	Commission Ass	essment	7/1/02 - 6/3	0/03	-			\$70,100.70	62002033	0,10,202	
ептиску 5та	T Teasurer	12001012	TEORGO.EGO IO,							<u> </u>			\$1,756,720.91			
OTAL		····								<u> </u>			\$1,750,720.51		ļ	
UIAL																
	-											L		ļ.—. ·—-		
			ļ							<u> </u>					+	
										.	· · · · · · · · · · · · · · · · · · ·			 		
											 			 		
· · · · · · · · · · · · · · · · · · ·															······	
											200	3				
					Anna	sment	R	eal Estate			Property			Payment		Notes
					ASSES	Tangible	County	School	City	County	School	City	Check	Check	Check	
		Vendor		0.0	Real Estate	Property	Rate	Rate	Rate		Rate	Rate	Amount	Number	Date	
County	City	#	G/L Account	G/L Account	Real Estate	Property	- itulo	1							10147/0000	
				100005 105100	3,410,879	272,110	0.1130	0.4610		0.1130	0.4610)	\$25,164.86		10/17/2003	Due 1/29/04
Bourbon		50055884	120205,236151	120205.165100	1,555,152		0,0730			0.1050			\$12,465.62		40/47/0000	Due 1/29/04
Clark		50055881	120205.236151	40000E 40E400	122,533,146		0.8000			0.099	0.0538	3	\$1,156,134.8		10/17/2003	Full/Partial Service Ta
Fayette		3015093	120205.236151	120205.165100 120205.165100	122,000,140	02,010,120	 						\$154,847.4			
Fayette		50055883	120205.236151		765,065	26,312	0.0990	0.3730)	0,129			\$4,808.2			
Harrison_		50055882	120205.236151		3,981,451		0.0660			0.100	0 0.592	<u> </u>	\$32,002.4		10/3/2003	-
Jessamine		12004164	120205.236151 120205.236151		4,580,377		1						\$44,934.8	0	10/3/2003	Bill not yet issued
Owen *		40001903	120205,230151	120200, 100 100	18,857,035								67.007.0	4 62012079	10/20/2003	
Scott		40004440	120205,236151	120205.165100	1,032,063		0.0700	0,465)	0.070	0.492	0	\$7,697.2	4 02012073	10/20/2000	Bill not yet issued
Woodford	0	12004112	120203.230131	120200.100100	530,621						_		-			Bill not yet issued
Scott	Georgetown	 			482,907	39,896							\$535,419.6	4 6201130	8 9/3/2003	
0 4	Sadieville	12001072	120205.236151	120205.165100	Public Service	Commission A	ssessment	1/1/03 - 1				+	\$79,531.9			
Scott	THE TRASULEY	12001072			Public Service	e Commission A	ssessment	7/1/03 - 6	/30/04				Ψ, σ, σ, σ, τ,	5252501		
Kentucky S				, , ,			I	1	١				 			
Kentucky S	tate Treasurer	12001012			· l							1		1	i i	
Kentucky S		12001012			 								\$2,053,007.5	3		
Kentucky S Kentucky S		12001012											\$2,053,007.1	13		
Kentucky S		12001012											\$2,053,007.1	13		
Kentucky S Kentucky S	state Treasurer			eparate property ir								mont	\$2,053,007.1	13		

Check # 62011878

© [04105] - Voucher Entry		
POSTED Supplier Number Invoice Number 99029989 " Amount 92/25/04 G/L Date 02/26/04 Tax Amount Taxable Amount	1,196.43 Payment Terms DUR Protinstr Company 08012	
Remaining Amount	Batch Number 3255316	
Pay Gross Amount Itm 1,196.43 F4=Details F9=Name Srch F11=A	Discount Payment Remark Disc Due P Date S Scott Co. 2003 Property Tax 02/25/04 P 11 2 4 5 5 6 6 6 6 6 6 6 6 6 6 6 6 6 6 6 6 6	

(194105) - Youcher Entry				
POSTED Supplier Number 90028762 9002876	12,465.62	Voucher/Type/Co Sheriff Business Unit Payment Terms Company Tax Expl Code Tax Area Serv/Tax Date	Prev Voucher 40674886 PS 90812 120205 DUB Pmt Instr 90012 92/19/04	
Remaining Amount	D	Batch Number	3246203	
Pay Gross Amount Itm 12,465.62 F4=Details F9=Name Srch F11=A	Discount Rvailable	Payment Rem Clark County'83 P	roperty Tax 02/10/04	R P

Rachel S. Cole Kentucky American Water Company Email: rcole@kawc.com

Ph: 859-268-6307 Fax: 859-335-3307

"People You Know, People You Trust"



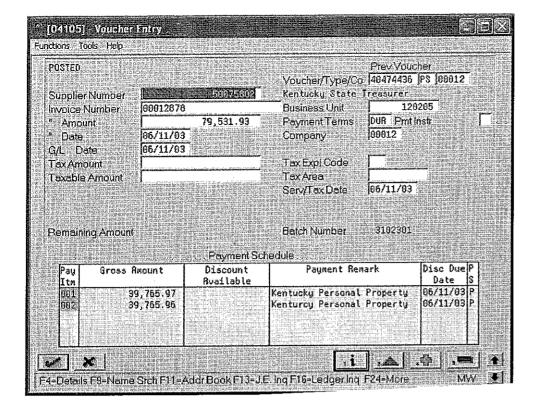
To: Crystal **Sanders** cc:

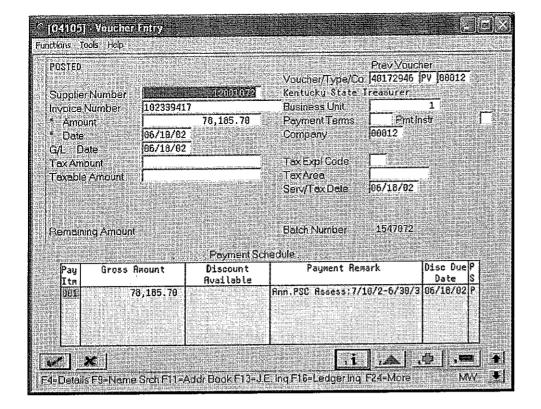
Subject: prop txs

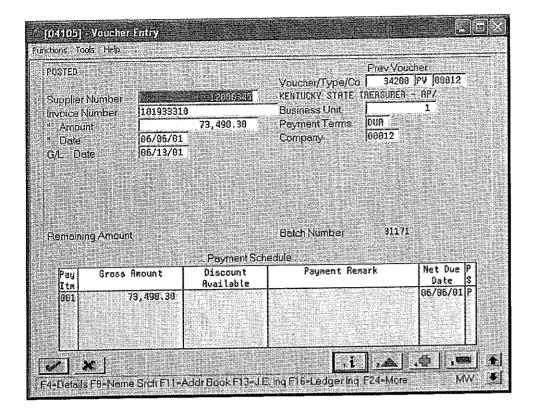
OSTED	A CONTRACTOR OF THE PROPERTY O		Prev Voucher Prev Voucher
			Voucher/Type/Co 48688722 PS 00012
Supplier Numb		\$00608 <u>95</u>	Sadieville City of (Prop taxes
nvoice Numbe	er 0002 9 990	The state of the s	Business Unit 120205
Amount	######################################	935.61	Payment Terms DUR Pmt Instr
Date	02/26/04	tracket	Company 00012
i/L Date	02/26/04		guinessannee
ax Amount			Tax Expl Code January
axable Amou	nt I		Tax Area
		•	Serv/Tex Date 02/26/04
emaining Am	ount	Pavment Sc	Batch Number 3255316
		PaymentSc	chedule
Pay Gro	 oss Amount		chedule Payment Remark Disc Due P Date S
Pay Gro		Discount	chedule Payment Remark Disc Due P
Pay Gro	 oss Amount	Discount	chedule Payment Remark Disc Due P Date S

KENTUCKY-AMERICAN WATER COMPANY FORECASTED PERIOD PSC FEES CASE NO: 2004-00103

TOTAL FORECASTED REVENUES (excluding AFUDC) \$42,000,418										
MULTIPLIED BY: AVERAGE PSC FEE										
FORECASTED PSC FEE -ANNUAL										
FORECASTED PSC FEE - MONTHL	Y			=	\$6,542					
PSC FEE ASSESSMENT										
		2003 Expense	2002 Expense	2001 Expense	AVERAGE					
KENTUCKYSTATETREASURER		\$79,532	\$78,186	\$73,490						
OPERATING REVENUES:	2002 2001 2000	\$43,626,950	\$41,477,827	\$38,719,864						
PSC Average Rate		0.182300%	0.188500%	0.189800%	0.1869%					







KENTUCKY-AMERICANWATER COMPANY FORECASTEDTESTYEARPAYROLLTAXES CASE NO: 2004.00103

LINE 39-169A													
	Jan-2005	Feb-2005	Mar-2005	Apr-2006	May-2005	Jun-2006	Jul-2005	Aug-2005	Sep-2005	Oct-2005	Nov-2005	Dec-2004	TOTAL
TOTAL O & M LABOR	352,813	381,710	479,959	387,779	396,718	484,608	393,493	398,888	486,113	392,351	416,511	569.495	5.140.435
TOTAL CAPITAL	84,045	93,744	121,873	99,428	99,401	124,112	99,382	99,931	125,629	100,980	102,023	146,180	1,297,018
													0
													0
TOTAL COMPANY LABOR	436,856	475,454	601,833	487.206	496,208	608,720	492,875	486,818	611,942	493,331	518.534	715,675	6,437,453
PAYROLL SUBJECT TO FUTA (BASE \$7,000)	422 262	450.000	456.050	107 101	40.601	21 (52	01 104	10.050	0.015				
FUT @ 8%	433,363 3,467	459,288 3,674	476,050 3,808	185,626 1,485	49,621 397	31,653 253	21.194 170	12,969 104	2,815 23	2,121 17	1.607 13	0	1,676,307 13,411
TOTAL CAPITAL	(672)	3,674 (750)	(975)	(795)	397 (796)					(808)		-	
TOTALOAITTAL	(0,2)	(130)	(9/0)	(130)	(730)	(993) O	(795) 0	(799) 0	(1.007)	(008)	(816) O	(1,169) ()	(10.375)
	ō	0	ŏ	ő	ō	0	0	o	0	0	0	0	Õ
NET FUTA	2,795	2,924	2,833	690	(399)	(740)	(625)	(695)	(984)	(791)	(803)	(1,169)	3,036
	101.050				101.001		40= 040						
PAYROLL SUBJECT TO FICA	436,858	475,454	601,833	487,206	496,206	608,720	485.049	485,405	595.176	479,917	505,120	693,110	6,350,054
Social Security @ 6.2% (Base \$76,200) Medicare Tax @ 1.45%	27,085 6.334	29,478 6,894	37,314 8,727	30,207 7.064	30,765 7,195	37,741	30,073 7,147	30,095	36,901	29,755	31.317 7,519	42,973 10.377	393,704
FICA	33,419	36,372	46,041	37,271	37,960	8,826 46,567	37,220	7,233 37,328	8,873 45,774	7 . 153 36 . 908	38,836	53,350	93,343 487,047
TOTAL CAPITAL	(6,429)	(7,171)	(9,323)	(7,606)	(7,611)	(9,495)	(7,603)	(7,645)	(9,626)	(7,725)	(7,805)	(11,183)	(99,222)
TOTALOAFTIAL	0	(.,)	(0,020,	(1,000)	0,5.17	(0,100)	(7,003)	(0.00, 1)	(9,020) D	(7,723)	(7,003)	(11,103)	(<i>99,</i> 222)
	0	ō	Õ	Ŏ	0	0	ō	ŏ	ŏ	ŏ	ŏ	0	Ö
<u> </u>													0
NET FICA	26.990	29,201	36.718	29,665	30,349	37.072	29,617	29.683	36,148	29.183	31.031	42.167	387,825
PAYROLL SUBJECT TO SUTA (BASE \$8,000)	434,674	473.077	529,613	296,221	81.378	61.481	22,672	15,463	3,488	4.341	2,282	3.292	1,927,982
SUT @ 5%	2.173	2,365	2,648	1,461	407	307	113	77	17	22	11	16	9,637
TOTAL CAPITAL	(420)	(469)	(609)	(497)	(497)	(621)	(497)	(500)	(629)	(505)	(510)	(731)	(6,485)
	0	0	0	0	0	0	0	0	0	0	0	0	0
<u> </u>	0	0	0	0	0	0	0	0	0	0	0	0	0_
NET SUTA	1.753	1,896	2,039	984	(90)	(314)	(384)	(423)	(612)	(483)	(499)	(715)	3,152
TOTAL P/R TAXES. LINE 39-169A	31.536	34,021	41.590	31.339	29,860	36.018	28,808	26,565	34,552	27,909	29,729	40.283	394,012

KENTUCKY-AMERICAN W	ATER COMPA	NV.										
CASE NO: 2004-00103	IATER COMPA	N 1										***************************************
PAYROLL SUBJECT TO F	ICA			1			<u> </u>					
												, , , , , , , , , , , , , , , , , , , ,
	Jan-2005	Feb-2005	Mar-2005	Apr-2005	May-2005	Jun-2005	Jul-2005	Aug.2005	Sen.2005	Oct-2005	Nov-2005	Dec-2004
GROSS WAGES:						VAIL EGGS	2012-040	COMP CONTR	Orp koos	DOL-EGOO	(HOS-EGGO	17C2-7004
PRESIDENT	11,070	12,370	16,278	13,414	13,414	16,766	13,414	13,414	16,766	13,414	13,414	19,534
OPR SUPT	6,499	7,359	8,334	7,100	6,704	8,343	6,632	6,589	10,137	6,618	6,784	9,414
DIR GOVT AFFAIRS	5,770	6,449	8,485	6,992	6,992	8,740	6,992	6,992	8,740	6,992	6,992	10,182
0	0	0	0	0	0	0	0	0	0	0	0	, 0
0	0	. 0	0	0	0	0	0	0	. 0	0	0	0
0	υ	0	0	0	0	0	0	0	0	0	0	0
0	0	0	0	0	0	0	0	0	0	0	0	. 0
0	0	0	0	0	o	0	0	0	. 0	0	0	0
10000												
10.1												
									77700			
FICA DAGE	00.000											
FICA BASE PRESIDENT	88,900	40.070	40.070	40.44.4	40.444	40 700	10 m = -					
OPR SUPT	11,070 6,499	12,370	16,278	13,414	13,414	16,766	5,588	0	0	0	0	0
DIR GOVT AFFAIRS	5,770	7,359 6,449	8,334	7,100 6,992	6,704	8,343	6,632	6,589	10,137	6,618	6,784	7,801
0	5,770	0,449	8,485 0	0,992	6,992	8,740	6,992	6,992	8,740	6,992	6,992	8,764
0	0	0	0	0	0	0	0	0	0	0	0	0
0	0	0	0	0	0	0	0	0	0	0	0	0
0	0	0	0	0	0	0	0	0	0	0	0	. 0
0	0	0	0	0	0	0	0	0	0	0	0	<u>0</u>
								V		U	U	<u>U</u>
7.0.0	ļ	10-01.			******							
***	· ·								_			
			7-100	,								
WAGES IN EXCESS						737/0						
OF FICA BASE								-				
PRESIDENT	0	0	0	0	0	0	7,826	13,414	16,766	13,414	13,414	19,534
OPR SUPT	0	0	0	0	0	0	0	0	0	0	0	1,613
DIR GOVT AFFAIRS	0	0	0	0	0	0	0	0	0	0	0	1,418
0	0	0	0	0	0	0	0	0	0	0	0	0
0	0	0	0	0	0	0	0	0	0	0	0	0
0	0	0	0	.0	0	0	0	0	0	0	0	0
n	n T	0		0	0	0	0	0	0	0	0	0
0	0	0	0	0	0	0	0	0	0	0	0	0
,,	0	0	U_	0 ,	0	0	7,826	13,414	40.700	13,414	13,414	22,565
									1			***************************************
Additional Fica Calculatio												
MUNDY	0	0	0	0	0	0			_	_	_	
STOCKTON	0	0	0	0	٥	0	5,588	0	0	0	0	0
WHITEHOUSE	0	0	0	0	0	0	0	0	0	0	0	7,801
	0	0	0	0	0	0	0	i———	0	0	0	8,764
V-1741/L	0		0	0	. 0	0	0	0	0	0	0	0
-	0	0	0	0	0	0	0	0	. 0	0	0	0
	0	0	0	0	. 0	0	0	0	0	0	0	0
			ı v	. 0					. 13	. (1		B

	7
	$\stackrel{<}{\sim}$
	짓
	PERCENTION
	\vdash
	\exists
	$\stackrel{\mathcal{P}}{\sim}$
U	TAXES
ğ	S
age 3 α	5
ယ	t
으	6
4	P-5-3

							,			
										•
Fica Historical Base	2000	76,200	Į.			i				
	2001	80,400	5.5100%							
	2002	84,900	5.6000%							
	2003	87,000	2.4700%	 	(
	2004	87,900	1.0300%						·	
				}						
	Forecasted	88,900	1.1400%					1		
Forecast based on rev	view of historica	l increases -	used							

Kentucky-American W																		
Forecasted General Ta CASE NO: 2004-0010:		pense Data Base											!					
		TO THE PARTY OF TH		<u> </u>	***************************************													
Object.Sub	au .	JDE Object Description	Aww Acc	F1	F2	F3	FA	EK	E6	E7	E0.	EQ.	E10	F11	F12	1.468	L169	Forecast
Central	1									4.4	L .	1.2	12			maxx.	344.44	
		Utility Reg Assessment Fee	408030	0	0		0	0	0	0	0	0	0	0				0
		Property Taxes	408100	0	0		0	0		0	0	0	0	0			ļ	0
		Other General Tax Sales Mtr	408131	0	0		. 0	0		0	0	0	0	0		29		0
		FUTA Capitalized	408150		(672)		(975)	(795)	(796)	(993)	(795)	(799)	(1,007)	(808)	(816)	29	ļ	(10,375)
		FUTA Oper AG FICA Capitalized	408140 408170	(11,183)	3,467 (6,429)	3,674	3,808 (9,323)	1,485	397	253	170 (7,603)	104	(0.000)	(7.705)	(7.005)	29	 	13,411
		FICA Capitalized FICA Oper AG	408160		33,419	(7,171) 36,372	46.041	37,271	(7,611) 37,960	(9,495) 46,567	37,220	(7,645) 37,328	(9,626) 45,774	(7,725) 36,908	(7,805) 38,836	29 29		(99,222) 487,046
		SUTA Capitalized	408190		(420)		(609)	(497)	(497)	(621)	(497)	(500)	(629)	(505)	(510)			(6,485)
		SUTA Oper AG	408180	· ` `	2,173	2.365	2.648	1.481	407	307	113	77	17	22	11			9,637
***		Capital Stock Tax	408120		2,170	2,000	2,040	1,401	01	007	0	0	. 0	0				0,007
		Enviromental Tax	408220	0	0		0	0	0	0	Ö	0	ŏ	0		1		0
685430.0 12	20200	Other Taxes and Licenses	408030		0		0	0	0	0	0	0	0	0		29		0
685440,0 12	20200	Gross Receipts Tax	408110	6,542	6,542	6,542	6,542	6,542	6,542	6,542	6,542	6,542	6,542	6,542	6,542	29		78,504
		Utility Reg Assessment Fee	408030		0		0	0	0	0_	. 0	0	0	0	0	29		0
		Property Taxes	408100		185,891	185,891	185,891	185,891	185,891	185,891	185,891	185,891	185,891	185,891		29		2,223,671
		Other General Tax Sales Mtr	408131	0	0			0	0	0	0	0	0	0		29	ļ	0
		FUTA Capitalized	408150		0		0	0	0		0	0		0		29		0
		FUTA Oper AG FICA Capitalized	408140			• -	0	0	0	0	0	0		0				0
		FICA Capitalized	408170 408160				0	0	0	0	0	0		0		29 29		0
		SUTA Capitalized	408190				0	0	<u>0</u>	0	0	0		0				0
		SUTA Oper AG	408180				0	0	0	0	ő	0		0				0
		Capital Stock Tax	408120		0		0	0	0	0	0	0		- 0				0
		Enviromental Tax	408220			_	0	ō	0	0	0	0		0				0
		Other Taxes and Licenses	408030				0	ō	0	0	ŏ	ō		0				0
685440.0 12	20300	Gross Receipts Tax	408110	0	0		0	0	0	0		0		0				ō
	25000	Utility Reg Assessment Fee	408030	0	0	0	0	0	0	0	0	0	0	0	0			0
		Property Taxes	408100				0		0	0	0	0		0	0	29		0
		Other General Tax Sales Mtr	408131	0			0		0	0	0	0		0				0
		FUTA Capitalized	408150		0		0	0	0	0	0	0		0				0
		FUTA Oper AG	408140	0				0	0	0	0	0		0				0
		FICA Capitalized	408170		0				0	0	0	0		0			1	0
		FICA Oper AG SUTA Capitalized	408160 408190		_		0	. 0	0	0	0	0		0				0
		SUTA Oper AG	408180				Į U	0				0						
		Capital Stock Tax	400100	1 0	•	0	Δ.	η.				0						
			408120				0		0	0	0	0	0	0	0	29		0
			408120	0	0	0	0	0	0	0	0	0	0	0	0	29 29		0
	25000	Enviromental Tax	408220	0	0	0	0	0	0 0 0	0 0 0	0 0 0	0	0	0 0 0	0 0	29 29 29	m on the property of the	0 0 0
685430.0 12	25000 25000			0 0	0	0 0 0	0	0	0	0	0 0 0	0	0 0 0	0	0 0	29 29 29 29	W - 1 Mar No. 1 Mar 1 Ma	0
685430.0 12 685440.0 12	25000 25000 25000	Enviromental Tax Other Taxes and Licenses Gross Receipts Tax	408220 408030 408110	0 0 0	0 0 0	0 0 0 0	0 0 0	0 0 0	0 0 0 0	0 0 0 0	0 0 0 0	0 0 0	0 0 0 0	0 0 0 0	0 0 0 0	29 29 29 29 29 29	TO THE STATE OF TH	0 0 0 0 0 2,696,187
685430.0 12 685440.0 12 Object.Sub	25000 25000	Enviromental Tax Other Taxes and Licenses	408220 408030	0 0 0	0 0 0	0 0 0	0 0 0	0 0 0	0 0 0 0	0 0 0 0	0 0 0 0	0 0 0	0 0 0 0	0 0 0 0	0 0 0	29 29 29 29	L169	0 0 0 0 0 2,696,187
685430.0 12 685440.0 12 Object:Sub Tri Village	25000 25000 25000	Enviromental Tax Other Taxes and Licenses Gross Receipts Tax	408220 408030 408110	0 0 0 0	0 0 0	0 0 0 0	0 0 0	0 0 0 0	0 0 0 0 0	0 0 0 0 0	0 0 0 0 0	0 0 0 0	0 0 0 0	0 0 0 0	0 0 0 0 0	29 29 29 29 29 29	E169	0 0 0 0 0 2,696,187
685430.0 12 685440.0 12 Object.Sub Tri Village 685318.0 12	25000 25000 25000 25000	Enviromental Tax Other Taxes and Licenses Gross Receipts Tax	408220 408030 408110	0 0 0 0	0 0 0 0 0	0 0 0 0	0 0 0	0 0 0	0 0 0 0	0 0 0 0	0 0 0 0	0 0 0	0 0 0 0 0	0 0 0 0	0 0 0 0 0	29 29 29 29 29 29 29	21) L169	0 0 0 0 0 2,696,187
685430.0 12 685440.0 12 Object.Sub Tri Village 685318.0 12 685320.0 12 685333.0 12	25000 25000 25000 BU 20200 20200 20200	Enviromental Tax Other Taxes and Licenses Gross Receipts Tax JDE Object Description FUTA Capitalized FUTA Oper AG FICA Capitalized	408220 408030 408110 Aww Acc 408150	0 0 0 0 0	0 0 0 0 0 0	0 0 0 0 0	0 0 0 0	0 0 0 0	0 0 0 0 0	0 0 0 0 0	0 0 0 0 0	0 0 0 0	0 0 0 0 0 0	0 0 0 0 0 0	0 0 0 0 0 0	29 29 29 29 29 29 29 29 29	L169	0 0 0 0 0 2,696,187
685430.0 12 685440.0 12 Object.Sub Tri Village 685318.0 12 685320.0 12 685333.0 12 685333.0 12	25000 25000 25000 25000 20200 20200 20200 20200	Enviromental Tax Other Taxes and Licenses Gross Receipts Tax FUTA Capitalized FUTA Oper AG FICA Capitalized FICA Oper AG	408220 408030 408110 408150 408150 408140 408170 408160	0 0 0 0 0 61 0 0 0 0 0	0 0 0 0 0 0 F2 0 89 0	0 0 0 0 0 0 0 88 0 88	0 0 0 0 0 F4	0 0 0 0 0 0 F6	0 0 0 0 0 0	0 0	0 0 0 0 0 0	0 0 0 0 0	0 0 0 0 0 0	0 0 0 0 0 0	0 0 0 0 0 0	29 29 29 29 29 29 29 29 29	101.169	0 0 0 0 0 0 2,696,187
685430.0 12 685440.0 12 Object:Sub Ob	25000 25000 25000 25000 20200 20200 20200 20200 20200	Enviromental Tax Other Taxes and Licenses Gross Receipts Tax FUTA Capitalized FUTA Oper AG FICA Capitalized FICA Oper AG SUTA Capitalized SUTA Capitalized SUTA Capitalized	408220 408030 408110 408150 408150 408140 408170 408160 408190	0 0 0 0 0 0 0 0 0 0 1,319	0 0 0 0 0 F2 0 89 0 854	0 0 0 0 0 0 88 0 866	0 0 0 0 0 0 0 0 0 0 0 0 1,120	0 0 0 0 0 0 38 0 955	0 0 0 0 0 0 10 10 970	0 0 0 0 0 0 0 0 6 0 1,161	0 0 0 0 0 0 0 4 0 941	0 0 0 0 0 0 3 0 937 0	0 0 0 0 0 0 0 1 1 0 1,139	0 0 0 0 0 0	0 0 0 0 0 0 0 0 0 0 0 0 0 0 0 0 0 0 0	29 29 29 29 29 29 29 29 29 29 29 29	12168	0 0 0 0 2,896,187 29 Foredast 0 332 0 12,149
685430.0 12 685440.0 12 Object:Sub Sub Color	25000 25000 25000 25000 20200 20200 20200 20200 20200	Enviromental Tax Other Taxes and Licenses Gross Receipts Tax FUTA Capitalized FUTA Oper AG FICA Capitalized FICA Oper AG	408220 408030 408110 408150 408150 408140 408170 408160	0 0 0 0 0 0 0 0 0 0 1,319	0 0 0 0 0 0 F2 0 89 0	0 0 0 0 0 0 88 0 866	0 0 0 0 0 0 F4	0 0 0 0 0 0 F6	0 0 0 0 0 0 0 10 0 970	0 0 0 0 0 0 0 0 6 6 0 1,161	0 0 0 0 0 0 0 4 4 0 941	0 0 0 0 0 0 73 0 3 0 937	0 0 0 0 0 0 0 1 1 0 1,139	0 0 0 0 0 0 0	0 0 0 0 0 0 0 0 0 0 0 0 0 0 0 0 0 0 0	29 29 29 29 29 29 29 29 29 29 29 29	101.169.01	0 0 0 0 2,\$95,187 Foreiast 332 0 12,149 0 238
685430.0 12 685440.0 12 Object.Sub Tri Village 685318.0 12 685320.0 12 685333.0 12 685348.0 12 685348.0 12 685350.0 12	25000 25000 25000 25000 20200 20200 20200 20200 20200 20200 20200	Environmental Tax Other Taxes and Licenses Gross Receipts Tax FUTA Capitalized FUTA Oper AG FICA Capitalized FICA Oper AG SUTA Capitalized SUTA Capitalized SUTA Oper AG	408220 408030 408110 408150 408140 408170 408160 408180	0 0 0 0 0 0 0 0 0 0 0 1,319	0 0 0 0 0 89 0 854 0 56	0 0 0 0 0 88 0 866 0 56	0 0 0 0 0 93 0 1,120 0 64	0 0 0 0 38 0 955 0	0 0 0 0 0 0 0 0 10 0 970	0 0 0 0 0 0 0 57 6 6 0 1,161 0 8	0 0 0 0 0 0 4 0 941 0 3	0 0 0 0 0 3 0 937 0	0 0 0 0 0 0 0 1 1 0 1,139	0 0 0 0 0 0 0 0 0 0 0 0 0 0 0 0 0 0 0	0 0 0 0 0 0 0 0 0 0 0 0 0 0 0 0 0 0 0	29 29 29 29 29 29 29 29 29 29 29 29		0 0 0 0 2,696,187 0 12,149 0 238 12,719
685430.0 12 685440.0 12 Object.Sub Tri Village 685318.0 12 685333.0 12 685335.0 12 685348.0 12 685350.0 12	25000 25000 25000 25000 20200 20200 20200 20200 20200	Enviromental Tax Other Taxes and Licenses Gross Receipts Tax FUTA Capitalized FUTA Oper AG FICA Capitalized FICA Oper AG SUTA Capitalized SUTA Capitalized SUTA Capitalized	408220 408030 408110 408150 408150 408140 408170 408160 408190	0 0 0 0 0 0 0 0 0 0 0 1,319	0 0 0 0 0 F2 0 89 0 854	0 0 0 0 0 88 0 866 0 56	0 0 0 0 0 93 0 1,120 0 64	0 0 0 0 0 0 38 0 955	0 0 0 0 0 0 0 0 10 0 970	0 0 0 0 0 0 0 0 6 0 1,161	0 0 0 0 0 0 4 0 941 0 3	0 0 0 0 0 0 3 0 937 0	0 0 0 0 0 0 0 1 1 0 1,139 0	0 0 0 0 0 0 0 0 0 0 0 0 0 0 0 0 0 0 0	0 0 0 0 0 0 0 0 0 0 0 0 0 0 0 0 0 0 0	29 29 29 29 29 29 29 29 29 29 29 29	11.169	0 0 0 0 2,696,187 0 12,149 0 238 12,719
685430.0 12 685440.0 12 Object.Sub Tri Village 685318.0 12 685320.0 12 685333.0 12 685348.0 12 685350.0 12 685350.0 12 685360.0 12	25000 25000 25000 25000 20200 20200 20200 20200 20200 20200 20200	Environmental Tax Other Taxes and Licenses Gross Receipts Tax FUTA Capitalized FUTA Oper AG FICA Capitalized FICA Oper AG SUTA Capitalized SUTA Capitalized SUTA Oper AG	408220 408030 408110 408150 408140 408170 408160 408180	0 0 0 0 0 0 0 0 0 1,319 0	0 0 0 0 0 89 0 854 0 56	0 0 0 0 0 88 0 866 0 56	0 0 0 0 93 0 1,120 0 64	0 0 0 0 38 0 955 0 38	0 0 0 0 0 0 10 0 970 0	0 0 0 0 0 0 0 57 6 6 0 1,161 0 8	0 0 0 0 0 0 4 0 941 0 3	0 0 0 0 3 3 0 937 0 2	0 0 0 0 0 0 1 1 0 1,139 0	0 0 0 0 0 0 0 0 0 0 0 0 0 0 0 0 0 0 0	0 0 0 0 0 0 0 0 0 0 0 0 0 0 0 0 0 0 0	29 29 29 29 29 29 29 29 29 29 29 29 29		0 0 0 0 2,696,187 0 12,149 0 238 12,719
685430.0 12 685440.0 12 Object:Sub Tri Village 685318.0 12 685333.0 12 685335.0 12 685348.0 12 685350.0 12 685360.0 12 Object:Sub Elik Lake 685318.0 12 685320.0 12	25000 25000 25000 25000 20200 20200 20200 20200 20200 20200 20200 20200	Environmental Tax Other Taxes and Licenses Gross Receipts Tax FUTA Capitalized FUTA Oper AG FICA Oper AG SUTA Capitalized SUTA Capitalized SUTA Capitalized SUTA Oper AG	408220 408030 408110 Aww Ace 408150 408140 408160 408190 408180	0 0 0 0 0 0 0 0 0 0 1,319 0 0	0 0 0 0 89 0 854 0 56	0 0 0 0 0 0 88 0 0 866 0 56	0 0 0 0 93 0 1,120 0 64	0 0 0 0 38 0 955 0 38	0 0 0 0 0 0 10 0 970 0	0 0 0 0 0 0 0 6 0 1,161 0 8	0 0 0 0 0 0 0 4 0 941 0 3	0 0 0 0 3 3 0 937 0 2	0 0 0 0 0 0 1 1,139 0 0	0 0 0 0 0 0 0 0 0 0 0 0 928 0 1	0 0 0 0 0 0 0 0 0 0 0 0 0 0 0 0 0 0 0	29 29 29 29 29 29 29 29 29 29 29 29 29		0 0 0 0 0 2,\$96,187 Forecast 0 332 0 12,149 0 238 12,719
685430.0 12 685440.0 12 Object:Sub	25000 25000 25000 25000 20200 20200 20200 20200 20200 20200 20200 20200 20200 20200 20200	Environmental Tax Other Taxes and Licenses Gross Receipts Tax FUTA Capitalized FUTA Oper AG FICA Capitalized FICA Oper AG SUTA Capitalized SUTA Oper AG FUTA Oper AG	408220 408030 408110 AWW Ass 408150 408140 408160 408190 408180 AWW Ass 408180	0 0 0 0 0 0 0 0 0 1,319 0 0	0 0 0 0 89 0 854 0 56	0 0 0 0 0 88 0 866 0 56	0 0 0 0 93 93 0 1,120 0 64	0 0 0 0 38 0 955 0 38	0 0 0 0 0 10 10 970 0 10	0 0 0 0 0 0 0 6 0 1,161 0 8	0 0 0 0 0 0 4 0 941 0 3	0 0 0 0 3 3 0 937 0 2	0 0 0 0 0 0 1 1,139 0 0	0 0 0 0 0 0 0 0 0 0 928 0 1	0 0 0 0 0 0 0 0 0 0 0 0 0 0 0 0 0 0 0	29 29 29 29 29 29 29 29 29 29 29 29 29 2		0 0 0 0 2,596,187 Forecast 0 332 0 12,149 12,719 Forecast
685430.0 12 685440.0 12 685440.0 12 685440.0 12 685318.0 12 685320.0 12 685333.0 12 685348.0 12 685350.0 12 685348.0 12 685350.0 12 685348.0 12 685350.0 12 685335.0 12 685335.0 12 685335.0 12	25000 25000 25000 25000 20200 20200 20200 20200 20200 20200 20200 20200 20200 20200 20200 20200 20200	Enviromental Tax Other Taxes and Licenses Gross Receipts Tax FUTA Capitalized FUTA Oper AG FICA Capitalized FICA Oper AG SUTA Capitalized SUTA Oper AG FUTA Capitalized FUTA Capitalized FUTA Capitalized FUTA Capitalized FUTA Capitalized FUTA Oper AG FUTA Oper AG FICA Capitalized FICA Oper AG FICA Capitalized FICA Oper AG	408220 408030 408110 408150 408140 408170 408160 408180 408180 408180 408180 408180 408180 408180	0 0 0 0 0 0 0 0 0 1,319 0 0 0 0 0 0 0 0 0 0 0 0 0 0 0 0 0 0 0	0 0 0 0 89 0 854 0 56	0 0 0 0 0 88 0 866 0 56	0 0 0 0 93 0 1,120 0 64	0 0 0 0 38 0 955 0 38 0 0 955 0 0 38	0 0 0 0 0 10 970 0 10 58	0 0 0 0 0 0 0 6 0 1,161 0 8	0 0 0 0 0 0 4 0 941 0 3 3	0 0 0 0 3 0 937 0 2 0 1 1 0 260	0 0 0 0 0 1 1,139 0 0 0 1,139 0 0 0	0 0 0 0 0 0 0 0 0 928 0 1 1	0 0 0 0 0 0 0 0 0 0 959 0 0 0 0	29 29 29 29 29 29 29 29 29 29 29 29 29 2		0 0 0 0 0 2,896,187 Forerast 0 332 0 12,149 0 238 12,719 0 92 92 0 0 3,393
685430.0 12 685440.0 12 685440.0 12 685540.0 12 685318.0 12 685333.0 12 685335.0 12 685348.0 12 685348.0 12 685350.0 12 685350.0 12 685360.0 12 685360.0 12 685360.0 12 685360.0 12 685360.0 12	25000 25000 25000 25000 20200 20200 20200 20200 20200 20200 20200 20200 20200 20200 20200 20200	Environmental Tax Other Taxes and Licenses Gross Receipts Tax FUTA Capitalized FUTA Oper AG FICA Capitalized FICA Oper AG SUTA Capitalized SUTA Oper AG FUTA Oper AG FUTA Oper AG SUTA Capitalized FUTA Oper AG FUTA Oper AG FUTA Capitalized FUTA Oper AG SUTA Capitalized FUTA Oper AG SUTA Capitalized	408220 408030 408110 Avw Ass 408150 408140 408190 408180 Avw Ass 408180 408180 408180 408180 408180 408180 408180	0 0 0 0 0 0 0 0 0 1,319 0 0 0	0 0 0 0 0 89 0 854 0 56 23 0	0 0 0 0 0 88 0 866 0 56	0 0 0 0 93 0 1,120 0 64 27 0 323	0 0 0 0 0 38 0 955 0 10 10 0	0 0 0 0 0 10 10 970 0 10	0 0 0 0 0 0 0 6 0 1,161 0 8	0 0 0 0 0 4 0 941 0 3 3	0 0 0 0 0 3 3 0 937 0 2 2 1 1 0 0	0 0 0 0 0 1 1,139 0 0 0 0 0 323 0	0 0 0 0 0 0 0 0 928 0 1 1	0 0 0 0 0 0 0 0 0 959 0 0 0 0 0	29 29 29 29 29 29 29 29 29 29 29 29 29 2		0 0 0 0 2,896,187 0 12,149 0 12,149 0 238 12,719 0 92 0 3,393
685430.0 12 685440.0 12 Object.Sub Tri Village 685318.0 12 685320.0 12 685333.0 12 685335.0 12 685348.0 12 685348.0 12 685350.0 12 Object.Sub Elik Lake 685318.0 12 685330.0 12 685330.0 12 685330.0 12	25000 25000 25000 25000 20200 20200 20200 20200 20200 20200 20200 20200 20200 20200 20200 20200	Enviromental Tax Other Taxes and Licenses Gross Receipts Tax FUTA Capitalized FUTA Oper AG FICA Capitalized FICA Oper AG SUTA Capitalized SUTA Oper AG FUTA Capitalized FUTA Capitalized FUTA Capitalized FUTA Capitalized FUTA Capitalized FUTA Oper AG FUTA Oper AG FICA Capitalized FICA Oper AG FICA Capitalized FICA Oper AG	408220 408030 408110 408150 408140 408170 408160 408180 408180 408180 408180 408180 408180 408180	0 0 0 0 0 0 0 0 0 1,319 0 0 0	0 0 0 0 0 89 0 854 0 56 23 0	0 0 0 0 0 88 0 866 0 56	0 0 0 0 93 0 1,120 0 64	0 0 0 0 38 0 955 0 38 0 0 955 0 0 38	0 0 0 0 0 10 970 0 10 58	0 0 0 0 0 0 0 6 0 1,161 0 8	0 0 0 0 0 0 4 0 941 0 3 3	0 0 0 0 3 0 937 0 2 0 1 1 0 260	0 0 0 0 0 1 1,139 0 0 0 0 0 323 0	0 0 0 0 0 0 0 0 0 928 0 1 1	0 0 0 0 0 0 0 0 0 959 0 0 0 0 0	29 29 29 29 29 29 29 29 29 29 29 29 29 2		0 0 0 2,596,187 Forecast 0 332 0 12,149 12,719 Forecast 0 92 0 3,393 0
685430.0 12 685440.0 12 685440.0 12 685540.0 12 685318.0 12 685333.0 12 685335.0 12 685348.0 12 685350.0 12 685350.0 12 685350.0 12 685350.0 12 685350.0 12 685350.0 12 685350.0 12	25000 25000 25000 25000 20200 20200 20200 20200 20200 20200 20200 20200 20200 20200 20200 20200	Environmental Tax Other Taxes and Licenses Gross Receipts Tax FUTA Capitalized FUTA Oper AG FICA Capitalized FICA Oper AG SUTA Capitalized SUTA Oper AG FUTA Oper AG FUTA Oper AG SUTA Capitalized FUTA Oper AG FUTA Oper AG FUTA Capitalized FUTA Oper AG SUTA Capitalized FUTA Oper AG SUTA Capitalized	408220 408030 408110 Avw Ass 408150 408140 408190 408180 Avw Ass 408180 408180 408180 408180 408180 408180 408180	0 0 0 0 0 0 0 0 0 1,319 0 0 0	0 0 0 0 0 89 0 854 0 56 23 0	0 0 0 0 0 88 0 866 0 56	0 0 0 0 93 0 1,120 0 64 27 0 323	0 0 0 0 0 38 0 955 0 10 10 0	0 0 0 0 0 10 10 970 0 10	0 0 0 0 0 0 0 6 0 1,161 0 8	0 0 0 0 0 4 0 941 0 3 3	0 0 0 0 0 3 3 0 937 0 2 2 1 1 0 0	0 0 0 0 0 1 1,139 0 0 0 0 0 323 0	0 0 0 0 0 0 0 0 928 0 1 1	0 0 0 0 0 0 0 0 0 959 0 0 0 0 0	29 29 29 29 29 29 29 29 29 29 29 29 29 2		0 0 0 0 2,896,187 0 12,149 0 12,149 0 238 12,719 0 92 0 3,393