# BELLSOUTH® / CLEC Agreement

# Customer Name: TCG Ohio

TCG Ohio (KY-2001)	3
GTCs	4
GTC Ex. A	39
att 1	49
att 1 rates	68
Att 2	70
Att 2 Rates (1)	150
Att 2 Rates (2)	165
Att 2 Ex. B	177
Att 3	180
ATt 3 Rates	209
Att 3 Ex. B	211
Att 3 Ex. c-f	218
Att 4	222
Att 4 Rates	261
Att 5	263
Att 5 Ex. A	276
Att 5 Ex. A PDF	277
Att 5 rates	341
Att 6	342
Att 6 Rates	385
Att 7	386
Att 8	397
Att 9	436
Att 10	440
Att 11	445
Att 12	454

Note: This page is not part of the actual signed contract/amendment, but is present for record keeping purposes only.

# BELLSOUTH® / CLEC Agreement

Att 13	456
Att 13 BAPCO	457
First Amendment	469
TCG (Ohio) 2nd Amend (ISP, CLEC to CLEC Conversion, Collo)	
TCG KY - port amendment	556
TCG KY - amendment to add currently combined language	559

Note: This page is not part of the actual signed contract/amendment, but is present for record keeping purposes only.

# By and Between

**BellSouth Telecommunications, Inc.** 

And

TCG Ohio

# **AGREEMENT**

between

BellSouth Telecommunications, Inc.

and

TCG Ohio.

Effective Date:

**KENTUCKY** 

# **TABLE OF CONTENTS**

Sect	<u>tion</u>	<u>Page</u>
AGR	REEMENT	4
PRE	FACE	4
REC	CITALS	4
DEF	INITIONS and ACRONYMS	4
GEN	NERAL TERMS AND CONDITIONS	4
1.	Provision of Local Service and Unbundled Network Elements.	5
2.	Term of Agreement	6
3.	Termination of Agreement; Transitional Support	6
4.	Good Faith Performance	7
5. Ag	Option to Obtain Services and Elements and Combinations Ungreements	
6.	Responsibility of Each Party	7
7.	Governmental Compliance	8
8.	Responsibility For Environmental Contamination	9
9.	Regulatory Matters	11
10	). Liability and Indemnity	12
11	I. Intellectual Property Rights and Indemnification	14
12	2. Audits and Inspections	17
13	3. Performance Measurement	19
14	1. Force Majeure	19
15	5. Certain Federal, State and Local Taxes	20
16	5. Dispute Resolution Process	24
17	7 Notices	24

18. Confidentia	lity and Proprietary Information	25
19. Branding		27
20. Directory Li	stings Requirements2	27
21. Insurance R	equirements	30
22. Costs		30
23. Disaster Re	covery	30
24. Miscellaneo	us	30
25. Reservation	of Rights	35
ATTACHMENTS		
Attachment 1 Attachment 2 Attachment 3 Attachment 4 Attachment 5 Attachment 6 Attachment 7  Attachment 8 Attachment 9 Attachment 10	Resale Unbundled Network Elements Local Interconnection Collocation Access to Numbers and Number Portability Connectivity Billing and Recording Interface Requirements for Ordering and Provisioning, Maintenance and Repair, and Pre- Ordering Rights of Way (ROW), Conduits, and Pole Attachments Performance Measures Bona Fide Request/New Business Request Process	
Attachment 11 Attachment 12 Attachment 13 Exhibit A	Acronyms Network Security BAPCO Agreement Disaster Recovery	

#### **AGREEMENT**

#### **PREFACE**

This Agreement, which shall become effective as of the 20th day of July, 2000, is entered into by and between TCG Ohio, a Delaware corporation, ("TCG"), having an office at 1200 Peachtree Street, N.E., Atlanta, Georgia, 30309, and BellSouth Telecommunications, Inc. ("BellSouth"), a Georgia corporation, having an office at 675 West Peachtree Street, Atlanta, Georgia 30375, on behalf of itself and its successors and assigns.

# **RECITALS**

WHEREAS, The Telecommunications Act of 1996 (the "Act") was signed into law on February 8, 1996; and

WHEREAS, the Act places certain duties and obligations upon, and grants certain rights to Telecommunications Carriers; and

WHEREAS, BellSouth is an Incumbent Local Exchange Carrier; and

WHEREAS, TCG is a Telecommunications Carrier and has requested that BellSouth negotiate an Agreement pursuant to the Act,

NOW, THEREFORE, in consideration of the promises and the mutual covenants of this Agreement, TCG and BellSouth hereby agree as follows:

#### **DEFINITIONS and ACRONYMS**

For purposes of this Agreement, certain terms have been defined in the body of the Agreement to encompass meanings that may differ from, or be in addition to, the normal connotation of the defined word. Unless the context clearly indicates otherwise, any term defined or used in the singular shall include the plural. The words "shall" and "will" are used interchangeably throughout this Agreement and the use of either connotes a mandatory requirement. The use of one or the other shall not mean a different degree of right or obligation for either Party. A defined word intended to convey its special meaning is capitalized when used. Other terms that are capitalized, and not defined in this Agreement, shall have the meaning in the Act. For convenience of reference, Attachment 11 provides a list of acronyms used throughout this Agreement.

#### **GENERAL TERMS AND CONDITIONS**

#### 1. Provision of Local Service and Unbundled Network Elements

- 1.1 This Agreement sets forth the terms, conditions and prices under which BellSouth agrees to provide: (a) telecommunications services that BellSouth currently provides, or may offer hereafter for resale; (b) interconnection of BellSouth's network to TCG's network; (c) certain unbundled Network Elements ("Network Elements") and certain combinations of such unbundled Network Elements ("Combinations"): (d) access to poles, rights of way and conduits; and (e) collocation (resale, interconnection, Network Elements and Combinations, access to rights of way, poles and conduits, and collocation shall collectively be referred to as "Services and Elements"). BellSouth may fulfill the requirements imposed upon it by this Agreement by itself or, in the case of directory listings for white pages may cause BellSouth Advertising and Publishing Company ("BAPCO") to take such actions to fulfill BellSouth's responsibilities. This Agreement includes Attachments 1 – 13 and all accompanying Appendices and Exhibits. Unless otherwise provided in this Agreement, BellSouth will perform all of its obligations hereunder throughout its entire service area.
- 1.2 Subject to the requirements of this Agreement, TCG may, at any time add, relocate or modify any Services and Elements purchased hereunder. Requests for additions or other changes shall be handled pursuant to the process provided in Attachment 10. Terminations of any Services or Elements shall be handled pursuant to Section 3 of the General Terms and Conditions of this Agreement.
- 1.3 BellSouth shall not discontinue Services and Elements provided hereunder without the prior written consent of TCG. Such consent shall not be unreasonably withheld; provided, however, BellSouth may discontinue any telecommunications service available for resale as long as BellSouth provides TCG prior written notice of intent to discontinue any such service. BellSouth further agrees to make any such service available to TCG for resale to TCG's end users who are subscribers of such services from TCG until the date BellSouth discontinues any such service for BellSouth's customers. BellSouth also agrees to adopt a reasonable, nondiscriminatory transition schedule for BellSouth or TCG end users who may be purchasing any such service.
- 1.4 This Agreement may be amended from time to time as mutually agreed in writing between the Parties. The Parties agree that neither Party will take any action to proceed, nor shall either have any obligation to proceed on a requested change unless and until a modification to this Agreement is signed by authorized representatives of each Party.

# 2. Term of Agreement

- 2.1 When executed by authorized representatives of BellSouth and TCG, this Agreement shall become effective as of the Effective Date stated above, and shall expire three (3) years from the Effective Date unless terminated in accordance with the provisions of Section 3.2 of the General Terms and Conditions.
- 2.2 The Parties agree that by no later than one hundred and eighty (180) days prior to the expiration of this Agreement, they may commence negotiations for a subsequent agreement ("Subsequent Agreement") with regard to the terms, conditions and obligations contained in this Agreement.
- If, within one hundred and thirty-five (135) days of commencing the negotiation referred to in Section 2.2, above, the Parties are unable to satisfactorily negotiate the Subsequent Agreement, either Party may petition the Commission to establish appropriate terms and conditions for those unresolved issues pursuant to 47 U.S.C. 252. If the Commission fails to issue an order setting new terms and conditions prior to the expiration of this Agreement, the terms of this agreement shall continue in effect, on a month-to-month basis, at the same terms, conditions and prices as those in effect at the end of the then-current term, until resolved by the Commission.
- 2.4 The Parties must have commenced good faith negotiations within the time period set forth in Sections 2.2 and 2.3 of the Terms and Conditions of this Agreement in order for the Agreement to continue on a month-to-month basis. If such good faith negotiations have not commenced, unless the Parties agree otherwise, the Parties agree to submit the issue of having this Agreement continued on a month-to-month basis to the appropriate Commission. If such a request is made to the Commission, this Agreement will remain in effect on a month-to-month basis until the Commission has ruled.

#### 3. Termination of Agreement; Transitional Support

3.1 TCG may terminate any Services and Elements provided under this Agreement upon thirty (30) days written notice to BellSouth unless a different notice period or different conditions are specified for termination of such Services and Elements in this Agreement or pursuant to any applicable tariff, in which event such specific period or conditions shall apply, provided such period or condition is reasonable, nondiscriminatory and narrowly tailored. Where there is no such different notice period or different condition specified, TCG's liability shall be limited to payment of the amounts due for any terminated Services and Elements provided up to and including the

date of termination. Notwithstanding the foregoing, the provisions of Section 10, <u>infra</u>, shall still apply. Upon termination, BellSouth agrees to cooperate in an orderly and efficient transition to TCG or another vendor such that the level and quality of the Services and Elements is not degraded and to exercise its best efforts to effect an orderly and efficient transition. TCG agrees that it may not terminate the entire Agreement pursuant to this section.

3.2 If a Party is in breach of a material term or condition of this Agreement ("Defaulting Party"), the other Party shall provide written notice of such breach to the Defaulting Party. The Defaulting Party shall have ten (10) business days from receipt of notice to cure the breach. If the breach is not cured, the Parties shall follow the dispute resolution procedure set forth in Section 16 of the General Terms and Conditions of this Agreement.

#### 4. Good Faith Performance

4.1 In the performance of their obligations under this Agreement, the Parties shall act in good faith and consistently with the intent of the Act. Where notice, approval or similar action by a Party is permitted or required by any provision of this Agreement, (including, without limitation, the obligation of the Parties to further negotiate the resolution of new or open issues under this Agreement) such action shall not be unreasonably delayed, withheld or conditioned.

# 5. Option to Obtain Services and Elements and Combinations Under Other Agreements

- 5.1 BellSouth shall make available and TCG may elect to adopt pursuant to 47 U.S.C. § 252 and the FCC rules and regulations regarding such availability any interconnection, service, or network element provided under an agreement approved pursuant to 47 U.S.C. § 252. The adopted interconnection, service, or network element shall apply to the same states as such other agreement and for the identical term of such other agreement. TCG may exercise this option by delivering written notice to BellSouth, which may include a proposed amendment to this Agreement to incorporate the prices, terms and conditions, in whole or in part found in the other agreement.
- Any dispute between the Parties concerning any election or exercise of an option by TCG under this Section 5 shall be resolved pursuant to the dispute resolution procedure set forth in Section 16 of the General Terms and Conditions of this Agreement.

# 6. Responsibility of Each Party

6.1 Each Party is an independent contractor, and has and hereby retains the right to exercise full control of and supervision over its own performance of its obligations under this Agreement and retains full control over the employment, direction, compensation and discharge of all employees assisting in the performance of such obligations. Each Party will be solely responsible for all matters relating to payment of such employees, including compliance with social security taxes, withholding taxes and all other regulations governing such matters. Each Party will be solely responsible for proper handling, storage, transport and disposal at its own expense of all (i) substances or materials that it or its contractors or agents bring to, create or assume control over at Work Locations or, (ii) Waste resulting therefrom or otherwise generated in connection with its or its contractors' or agents' activities at the Work Locations. Subject to the limitations on liability and except as otherwise provided in this Agreement, each Party shall be responsible for (i) its own acts and performance of all obligations imposed by Applicable Law in connection with its activities, legal status and property, real or personal and, (ii) the acts of its own affiliates, employees, agents and contractors during the performance of that Party's obligations hereunder.

# 7. Governmental Compliance

7.1 TCG and BellSouth each shall comply at its own expense with all Applicable Law that relates to (i) its obligations under or activities in connection with this Agreement or (ii) its activities undertaken at, in connection with or relating to Work Locations. TCG and BellSouth each agree to indemnify, defend (at the other Party's request) and save harmless the other, each of its officers, directors and employees from and against any losses, damages, claims, demands, suits, liabilities, fines, penalties and expenses (including reasonable attorneys' fees) that arise out of or result from (i) its failure or the failure of its contractors or agents to so comply or (ii) any activity, duty or status of it or its contractors or agents that triggers any legal obligation to investigate or remediate environmental contamination. BellSouth, at its own expense, will be solely responsible for obtaining from governmental authorities, building owners, other carriers, and any other persons or entities, all rights and privileges (including, but not limited to, space and power), which are necessary for BellSouth to provide the Services and Elements pursuant to this Agreement. TCG, at its own expense, will be solely responsible for obtaining from governmental authorities, building owners, other carriers, and any other persons or entities, all rights and privileges which are TCG's obligation as a provider of telecommunications services to its end users pursuant to this Agreement.

# 8. Responsibility For Environmental Contamination

- 8.1 TCG shall in no event be liable to BellSouth for any costs whatsoever resulting from the presence or Release of any Environmental Hazard or Hazardous Materials that TCG did not introduce to the affected Work Location so long as TCG's actions do not cause or substantially contribute to the release of any Environmental Hazard or Hazardous Materials. BellSouth shall indemnify, defend (at TCG's request) and hold harmless TCG, each of its officers, directors and employees from and against any losses, damages, claims, demands, suits, liabilities, fines, penalties and expenses (including reasonable attorneys' fees) that arise out of or result from (i) any Environmental Hazard or Hazardous Materials that BellSouth, its contractors or agents introduce to the Work Locations or (ii) the presence or Release of any Environmental Hazard or Hazardous Materials for which BellSouth is responsible under Applicable Law, to the extent the release of any Environmental Hazard or Hazardous Materials is not caused or substantially contributed to by TCG's actions.
- 8.2 BellSouth shall in no event be liable to TCG for any costs whatsoever resulting from the presence or Release of any Environmental Hazard or Hazardous Materials that BellSouth did not introduce to the affected Work Location, so long as BellSouth's actions do not cause or substantially contribute to the release of any Environmental Hazards or Hazardous Materials. TCG shall indemnify, defend (at BellSouth's request) and hold harmless BellSouth, each of its officers, directors and employees from and against any losses, damages, claims, demands, suits, liabilities, fines, penalties and expenses (including reasonable attorneys' fees) that arise out of or result from (i) any Environmental Hazard or Hazardous Materials that TCG, its contractors or agents introduce to the Work Locations or (ii) the presence or Release of any Environmental Hazard or Hazardous Materials for which TCG is responsible under Applicable Law, to the extent the release of any Environmental Hazard or Hazardous Materials is not caused or substantially contributed to by BellSouth's actions.
- For purposes of this Section 8, the following terms shall have the following meaning:
- 8.3.1 "Environmental Hazard" means (1) a release, discharge, leak, spill or disposal (collectively referred to hereafter as "release") of HAZARDOUS MATERIALS has occurred on premises or property that is related to the performance of this Agreement and that such affected material or media is demonstrated through applicable or appropriate testing method to require remediation or removal as determined by all

laws, ordinances, statutes, codes, rules, regulations, orders and decrees of the United States, the state, county, city or any other political subdivision in which the release has occurred, and any other political subdivision, agency or instrumentality exercising jurisdiction over the release, including any applicable federal and state case law and common law interpreting any of the foregoing; or (2) any event involving, or exposure to, HAZARDOUS MATERIALS which poses risks to human health, safety or the environment (including, without limitation, indoor or outdoor environment(s) and is regulated under any applicable laws or regulations as described in (1);

- 8.3.2 "Hazardous Materials" means any hazardous or toxic substance. material or waste listed in the United States Department of Transportation HAZARDOUS MATERIALS Table at 49 CFR 172.101; any hazardous substance listed by the Environmental Protection Agency ("EPA") under the Comprehensive Environmental, Response, Compensation, and Liability Act ("CERCLA"), 42 U.S.C. §§ 9601, et seq., as amended, and found at 40 CFR Part 302; any hazardous waste listed under the Resource Conservation and Recovery Act ("RCRA"), 42 U.S.C. §§ 6901, et seq., as amended, and found at 40 CFR Part 261; any toxic substance regulated by the Toxic Substances Control Act, 15 U.S.C. §§ 2601, et seq., as amended; any insecticide, fungicide, or rodenticide regulated by the Federal Insecticide, Fungicide, and Rodenticide Act, 7 U.S.C. §§ 136, et seq.; and the following specified substances or materials, that may or may not be regulated by the above: (1) asbestos or asbestos-containing materials; (2) petroleum or petroleum-based or derived products or byproducts; (3) polychlorinated biphenyls ("PCBs"); and (4) radon.
- 8.3.3 "Release" means any release, spill, emission, leaking, pumping, injection, deposit, disposal, discharge, dispersal, leaching, or migration, including without limitation, the movement of Environmental Hazards through or in the air, soil, surface water or groundwater, or any action or omission that causes Environmental Hazards to spread or become more toxic or more expensive to investigate or remediate.
- 8.3.4 "Waste" means all hazardous and non-hazardous substances and materials which are intended to be discarded, scrapped, or recycled, associated with activities TCG or BellSouth or their respective contractors or agents perform at Work Locations. It shall be presumed that all substances or materials associated with such activities, that are not in use or incorporated into structures (including without limitation damaged components or tools, leftovers, containers, garbage, scrap, residues or byproducts), except for substances and materials that TCG, BellSouth or their respective contractors or agents intend to use in their original form in connection with similar activities,

are Waste. "Waste" shall not include substances, materials or components incorporated into structures (such as cable routes) even after such components or structure are no longer in current use.

# 9. **Regulatory Matters**

- 9.1 BellSouth shall be responsible for obtaining and keeping in effect all Federal Communications Commission, State Commissions, franchise authority and other regulatory approvals that may be required in connection with the performance of its obligations under this Agreement. TCG shall be responsible for obtaining and keeping in effect all Federal Communications Commission, State Commission, franchise authority and other regulatory approvals that may be required in connection with its offering of services to TCG end users contemplated by this Agreement. TCG shall reasonably cooperate with BellSouth in obtaining and maintaining any required approvals for which BellSouth TCG in obtaining and maintaining any required approvals for which TCG is responsible.
- 9.2 In the event that BellSouth is required by any governmental authority to file a tariff or make another similar filing ("Filing") in order to implement this Agreement, BellSouth shall (i) consult with TCG reasonably in advance of such Filing about the form and substance of such Filing, (ii) provide to TCG its proposed tariff and obtain TCG's agreement on the form and substance of such Filing, and (iii) take all steps reasonably necessary to ensure that such Filing imposes obligations upon BellSouth that are no less favorable than those provided in this Agreement and preserves for TCG the full benefit of the rights otherwise provided in this Agreement. In no event shall BellSouth file any tariff to implement this Agreement that purports to govern Services and Elements that is inconsistent with the rates and other terms and conditions set forth in this Agreement unless such rate or other terms and conditions are more favorable than those set forth in this Agreement.
- In the event that any final legislative, regulatory, judicial or other legal action materially affects any material terms of this Agreement, or the ability of TCG or BellSouth to perform any material terms of this Agreement, TCG or BellSouth may, on ninety (90) days' written notice (delivered not later than ninety (90) days following the date on which such action has become legally binding and has otherwise become final) require that such terms be renegotiated, and the Parties shall renegotiate in good faith such mutually acceptable new terms as may be required. In the event that such new terms are not renegotiated within ninety (90) days after such notice, the dispute shall follow the

dispute resolution procedures set forth in Section 16 of the General Terms and Conditions of this Agreement.

# 10. Liability and Indemnity

- 10.1 Liabilities of BellSouth Unless expressly stated otherwise in this Agreement, the financial liability of BellSouth to TCG during any Contract Year resulting from any and all causes of action arising under this Agreement shall not exceed the amount due and owing by TCG to BellSouth during the Contract Year in which such cause arises or accrues.
- 10.2 Liabilities of TCG Unless expressly stated otherwise in this Agreement, the financial liability of TCG to BellSouth during any Contract Year resulting from any and all causes of action arising under this Agreement shall not exceed the amount due and owing by TCG to BellSouth during the Contract Year in which such cause arises or accrues.
- 10.3 Each Party shall, to the greatest extent permitted by Applicable Law, include in its local switched service tariff (if it files one in a particular State) or in any State where it does not file a local service tariff, in an appropriate contract with its end users that relates to the Services and Elements provided under this Agreement, a limitation of liability (i) that covers the other Party to the same extent the first Party covers itself and (ii) that limits the amount of damages a customer may recover to the amount charged the applicable customer for the service that gave rise to such loss.
- 10.4 No Consequential Damages - NEITHER TCG NOR BELLSOUTH SHALL BE LIABLE TO THE OTHER PARTY FOR ANY INDIRECT. INCIDENTAL, CONSEQUENTIAL, RELIANCE, OR SPECIAL DAMAGES SUFFERED BY SUCH OTHER PARTY (INCLUDING WITHOUT LIMITATION DAMAGES FOR HARM TO BUSINESS, LOST REVENUES, LOST SAVINGS, OR LOST PROFITS SUFFERED BY SUCH OTHER PARTIES). REGARDLESS OF THE FORM OF ACTION, WHETHER IN CONTRACT, WARRANTY, STRICT LIABILITY, OR TORT, INCLUDING WITHOUT LIMITATION NEGLIGENCE OF ANY KIND WHETHER ACTIVE OR PASSIVE, AND REGARDLESS OF WHETHER THE PARTIES KNEW OF THE POSSIBILITY THAT SUCH DAMAGES COULD RESULT. EACH PARTY HEREBY RELEASES THE OTHER PARTY AND SUCH OTHER PARTY'S SUBSIDIARIES AND AFFILIATES. AND THEIR RESPECTIVE OFFICERS, DIRECTORS, EMPLOYEES AND AGENTS FROM ANY SUCH CLAIM. NOTHING CONTAINED IN THIS SECTION 10 SHALL LIMIT BELLSOUTH'S OR TCG'S LIABILITY TO THE OTHER FOR (i) WILLFUL OR INTENTIONAL

MISCONDUCT (INCLUDING GROSS NEGLIGENCE); (ii) BODILY INJURY, DEATH OR DAMAGE TO TANGIBLE REAL OR TANGIBLE PERSONAL PROPERTY PROXIMATELY CAUSED BY BELLSOUTH'S OR TCG'S NEGLIGENT ACT OR OMISSION OR THAT OF THEIR RESPECTIVE AGENTS, SUBCONTRACTORS OR EMPLOYEES, NOR SHALL ANYTHING CONTAINED IN THIS SECTION 10 LIMIT THE PARTIES' INDEMNIFICATION OBLIGATIONS AS SPECIFIED HEREIN. FOR PURPOSES OF THIS SECTION 10, BELLSOUTH'S FAILURE TO MEET PERFORMANCE STANDARDS OR MEASUREMENTS PURSUANT TO ATTACHMENT 9 OF THIS AGREEMENT, TO THE EXTENT APPLICABLE, SHALL NOT BE CONSIDERED TO BE INDIRECT, INCIDENTAL, CONSEQUENTIAL, RELIANCE, OR SPECIAL DAMAGES.

10.5

Obligation to Indemnify – Except as provided in Section 11 (Intellectual Property Rights and Indemnification), each Party shall, and hereby agrees to, defend at the other's request, indemnify and hold harmless the other Party and each of its officers, directors, employees and agents (each, an "Indemnitee") against and in respect of any loss, debt, liability, damage, obligation, claim, demand, judgment or settlement of any nature or kind, known or unknown, liquidated or unliquidated, including without limitation all reasonable costs and expenses incurred (legal, accounting or otherwise) (collectively, "Damages") arising out of, resulting from or based upon any pending or threatened claim, action, proceeding or suit by any third Party (a "Claim") (i) alleging any breach of any representation, warranty or covenant made by such indemnifying Party (the "Indemnifying Party") in this Agreement, or (ii) based upon injuries or damage to any person or property or the environment arising out of or in connection with this Agreement that are the result of the Indemnifying Party's actions, breach of Applicable Law, or status of its employees, agents and subcontractors.

10.6

Obligation to Defend; Notice; Cooperation - Whenever a Claim shall arise for indemnification under this Section 10, the relevant Indemnitee, as appropriate, shall promptly notify the Indemnifying Party and request the Indemnifying Party to defend the same. Failure to so notify the Indemnifying Party shall not relieve the Indemnifying Party of any liability that the Indemnifying Party might have, except to the extent that such failure prejudices the Indemnifying Party's ability to defend such Claim. The Indemnifying Party shall have the right to defend against such liability or assertion in which event the Indemnifying Party shall give written notice to the Indemnitee of acceptance of the defense of such Claim and the identity of counsel selected by the Indemnifying Party. Except as set forth below, such notice to the relevant Indemnitee shall give the Indemnifying Party full

authority to defend, adjust, compromise or settle such Claim with respect to which such notice shall have been given, except to the extent that any compromise or settlement shall prejudice the Intellectual Property Rights of the relevant Indemnitees. The Indemnifying Party shall consult with the relevant Indemnitee prior to any compromise or settlement that would affect the Intellectual Property Rights or other rights of any Indemnitee, and the relevant Indemnitee shall have the right to refuse such compromise or settlement and, at the refusing Party's or refusing Parties' cost, to take over such defense, provided that in such event the Indemnifying Party shall not be responsible for, nor shall it be obligated to indemnify the relevant Indemnitee against, any cost or liability in excess of such refused compromise or settlement. With respect to any defense accepted by the Indemnifying Party, the relevant Indemnitee shall be entitled to participate with the Indemnifying Party in such defense if the Claim requests equitable relief or other relief that could affect the rights of the Indemnitee and also shall be entitled to employ separate counsel for such defense at such Indemnitee's expense. In the event the Indemnifying Party does not accept the defense of any indemnified Claim as provided above, the relevant Indemnitee shall have the right to employ counsel for such defense at the expense of the Indemnifying Party. Each Party agrees to cooperate and to cause its employees and agents to cooperate with the other Party in the defense of any such Claim and the relevant records of each Party shall be available to the other Party with respect to any such defense.

# 11. Intellectual Property Rights and Indemnification

- 11.1 <u>Use of Mark</u>. Both Parties are strictly prohibited from any use, including but not limited to in sales and in marketing or advertising of telecommunications services of any name, trade name, service mark or trademark of the other Party.
- Ownership of Intellectual Property. Any intellectual property which originates from or is developed by a Party shall remain in the exclusive ownership of that Party. Except for limited licenses, to the extent necessary for the Parties to use any facilities or equipment (including software) or to receive any services solely as provided under this Agreement, no patent, copyright, trademark, trade name or other proprietary right is licensed, granted or otherwise transferred by this Agreement.
- 11.3 BellSouth and TCG (if and to the extent BellSouth uses TCG facilities or equipment, including software) warrants that each other may use any facilities or equipment, including software, provided hereunder that contains intellectual property owned or controlled by third parties

without being subject to any claims of infringement by such third parties. Each Party further warrants that it will not enter into any licensing agreements with respect to any facilities or equipment, including software, that contain provisions that would disqualify the other Party from using or interconnecting with such facilities or equipment, including software, pursuant to the terms of this Agreement. Each Party further warrants that it has not and will not intentionally modify any existing license agreements for any network facilities or equipment, including software, in whole or in part for the purpose of disqualifying the other Party from using or interconnecting with such facilities or equipment, including software, pursuant to the terms of this Agreement. To the extent that providers of facilities or equipment, including software, in either Party's network provide indemnities covering intellectual property liabilities and those indemnities allow a flow-through of protection to third parties, the indemnified party shall flow those indemnity protections through to the other Party. Finally each Party shall indemnify the other pursuant to the terms of this Agreement, with respect to the other Party's use of intellectual property associated with any new network facilities or equipment, including software, acquisitions.

- 11.4 <u>BellSouth Indemnification</u>. BellSouth will defend TCG against claims of infringement arising solely from the use by TCG of Services and Elements and will indemnify TCG for any damages awarded based solely on such claims in accordance with Section 11 of this Agreement.
- 11.4.1 For purposes of Section 11.4 of this Agreement, BellSouth's obligation to indemnify TCG shall include the obligation to indemnify and hold TCG harmless from and against any loss, cost, expense or liability arising out of a claim that TCG's use, pursuant to the terms of this Agreement, of BellSouth's facilities, equipment or software infringes the intellectual property rights of a third party. Should any such facilities, equipment or software, or any portion thereof, provided by BellSouth hereunder become, or, in BellSouth's reasonable opinion. be likely to become the subject of a claim of infringement, or should BellSouth's use thereof be finally enjoined, then BellSouth shall, at its expense, after consultation with TCG, (i) procure for TCG the right to continue using such facilities, equipment or software or portion thereof; or (ii) replace or modify such facilities, equipment or software or portion thereof to make it non-infringing, provided, however, that such replacement or modification shall be functionally equivalent to the facilities, equipment or software or portion thereof that is replaced or modified.

- 11.5 <u>TCG Indemnification</u>. TCG (if and only to the extent TCG provides BellSouth access to its facilities and equipment, including software) will defend BellSouth against claims of infringement arising solely from the use by BellSouth of TCG facilities or equipment, including software, and to the extent BellSouth uses TCG facilities or equipment, including software, and will indemnify BellSouth for any damages awarded based solely on such claims in accordance with Section 11 of this Agreement.
- 11.5.1 For purposes of Section 11.5 of this Agreement, TCG's obligation to indemnify BellSouth shall include the obligation to indemnify and hold BellSouth harmless from and against any loss, cost, expense or liability arising out of a claim that BellSouth's use, pursuant to the terms of this Agreement, of TCG facilities or equipment, including software, infringes the intellectual property rights of a third party. Should any such facilities or equipment, including software, or any portion thereof, provided by TCG hereunder become, or, in TCG's reasonable opinion, be likely to become the subject of a claim of infringement, or should TCG's use thereof be finally enjoined, then TCG shall, at its expense, after consultation with BellSouth, (i) procure for BellSouth the right to continue using such facilities, equipment or software or portion thereof; or (ii) replace or modify such facilities, equipment or software or portion thereof to make it non-infringing, provided, however, that such replacement or modification shall be functionally equivalent to the facilities, equipment or software or portion thereof that is replaced or modified.
- In the event that the provisions of Section 11.4.1 or Section 11.5.1 of this Agreement are unreasonable for the indemnifying party to perform, then the indemnified party shall have the right, in its sole discretion, to waive its indemnification rights under either Section 11.4 or Section 11.5 of this Agreement or to terminate the portion of the Agreement, upon thirty (30) days written notice, solely with respect to the facilities or equipment, including software, provided through the use of the infringing facilities or equipment, including software.
- 11.7 The Party providing access to its facilities or equipment, including software, will inform the other Party of any pending or threatened intellectual property claims of which it is aware and will provide to the other Party periodic and timely updates of such notification, as appropriate, so that the other Party receives maximum notice of any intellectual property risks that it may want to address.
- In no event shall either Party be responsible for obtaining any license or right to use agreement associated with any facilities or equipment, including software, by either Party.

- 11.9 Exception to Obligations. Both Parties' obligations under this Section shall not apply to the extent the infringement is caused by: (i) modification of the facilities or equipment (including software) by the indemnitee; (ii) use by the indemnitee of the facilities or equipment (including software) in combination with equipment or facilities (including software) not provided or authorized by the indemnitor provided the facilities or equipment (including software) would not be infringing if used alone; (iii) conformance to specifications of the indemnitee which would necessarily result in infringement; or (iv) continued use by the indemnitee of the affected facilities or equipment (including software) after being placed on notice to discontinue use as set forth herein.
- 11.10 <u>Exclusive Remedy</u>. The foregoing shall constitute the sole and exclusive remedies and obligations with respect to a third party claim of intellectual property infringement arising out of the conduct of business under this Agreement.

#### 12. Audits and Inspections

- 12.1 For carrier billing purposes, the Parties have agreed pursuant to Section 12 of Attachment 6, to create a process for pre-bill certification. Until such time as that process is in place, the audit process provided in this Section 12 shall apply.
- 12.1.1 Subject to BellSouth's reasonable security requirements and except as may be otherwise specifically provided in this Agreement, TCG may audit BellSouth's books, records and other documents once in each Contract Year for the purpose of evaluating the accuracy of BellSouth's billing and invoicing. TCG may employ other persons or firms for this purpose. Such audit shall take place at a time and place agreed on by the Parties no later than thirty (30) days after notice thereof to BellSouth.
- 12.1.2 BellSouth shall promptly correct any billing error that is revealed in an audit, including making refund of any overpayment by TCG in the form of a credit on the invoice for the first full billing cycle after the Parties have agreed upon the accuracy of the audit results. Any Disputes concerning audit results shall be resolved pursuant to the dispute resolution procedures described in Section 16 of the General Terms and Conditions of this Agreement.
- 12.1.3 BellSouth shall cooperate fully in any such audit, providing reasonable access to any and all appropriate BellSouth employees and books, records and other documents reasonably necessary to assess the accuracy of BellSouth's bills.

- TCG may audit BellSouth's books, records and documents more than once during any Contract Year if the previous audit found previously uncorrected net variances or errors in invoices in BellSouth's favor with an aggregate value of at least two percent (2%) of the amounts payable by TCG for Services and Elements or Combinations provided during the period covered by the audit.
- 12.1.5 Audits shall be at TCG's expense, subject to reimbursement by BellSouth in the event that an audit finds an adjustment in the charges or in any invoice paid or payable by TCG hereunder by an amount that is, on an annualized basis, greater than two percent (2%) of the aggregate charges for the Services and Elements during the period covered by the audit.
- 12.1.6 Upon (i) the discovery by BellSouth of overcharges not previously reimbursed to TCG or (ii) the resolution of disputed audits, BellSouth shall promptly reimburse TCG the amount of any overpayment times the highest interest rate (in decimal value) which may be levied by law for commercial transactions, compounded daily for the number of days from the date of overpayment to and including the date that payment is actually made. In no event, however, shall interest be assessed on any previously assessed or accrued late payment charges.
- Subject to reasonable security requirements, either Party may audit the books, records and other documents of the other for the purpose of evaluating usage pertaining to transport and termination of local traffic. Where such usage data is being transmitted through CABS, the audit shall be conducted in accordance with CABS or other applicable requirements approved by the appropriate State Commission. If data is not being transferred via CABS, either Party may request an audit for such purpose once each Contract Year. Either Party may employ other persons or firms for this purpose. Any such audit shall take place no later than thirty (30) days after notice thereof to the other Party.
- 12.2.1 Either Party shall promptly correct any reported usage error that is revealed in an audit, including making payment of any underpayment after the Parties have agreed upon the accuracy of the audit results. Any Disputes concerning audit results shall be resolved pursuant to the dispute resolution procedures described in Section 16 of the General Terms and Conditions of this Agreement.
- The Parties shall cooperate fully in any such audit, providing reasonable access to any and all appropriate employees and books, records and other documents reasonably necessary to assess the usage pertaining to transport and terminating of local traffic.

# 13. Service Quality Measurement

- 13.1 Service Quality Measurements shall be as set forth in Attachment 9, incorporated herein by this reference.
- 13.2 BellSouth shall provide telecommunications services pursuant to Attachment 1 to TCG for resale that are equal in quality, subject to the same conditions, and provided within the same provisioning time intervals that BellSouth provides these services to others, including end users.
- 13.3 BellSouth shall provide, for the facilities and equipment of TCG, interconnection with BellSouth's network that is at a level of quality that is equal to that which BellSouth provides itself, a subsidiary, an affiliate, or any other third party.
- To the extent technically feasible, the quality of a Network Element, as well as the quality of the access to such Network Element, provided to TCG by BellSouth shall be at least equal in quality to that which BellSouth provides to itself.

#### 14. Force Majeure

- 14.1 Neither Party shall be liable for any delay or failure in performance of any part of this Agreement caused by a Force Majeure condition. including acts of the United States of America or any state, territory or political subdivision thereof, acts of God or a public enemy, fires, floods, disputes, freight embargoes, strikes, labor disputes, earthquakes, volcanic actions, wars, civil disturbances, or other causes beyond the reasonable control of the Party claiming excusable delay or other failure to perform. Force Majeure shall not include acts of any Governmental Authority relating to environmental, health or safety conditions at Work Locations. If any Force Majeure condition occurs, the Party whose performance fails or is delayed because of such Force Majeure condition shall give prompt notice to the other Party, and upon cessation of such Force Majeure condition, shall give like notice and commence performance hereunder as promptly as reasonably practicable.
- 14.2 Notwithstanding Section 14.1 of this Agreement, no delay or other failure to perform shall be excused pursuant to this Section 14 by the acts or omission of a Party's subcontractors, material persons, suppliers or other third persons providing products or services to such Party unless: (i) there is a Force Majeure condition that affects the performance of said subcontractors, material persons, suppliers or other third persons, (ii) such acts or omissions do not relate to

environmental, health or safety conditions at Work Locations and, (iii) unless such delay or failure and the consequences thereof are beyond the control and without the fault or negligence of the Party claiming excusable delay or other failure to perform. Notwithstanding the foregoing, this Section 14 shall not excuse failure or delays where either Party is required to implement Disaster Recovery plans to avoid such failures and delays in performance.

#### 15. Certain Federal, State and Local Taxes

- Definition. For purposes of this Section 15, the terms "taxes" and "fees" shall include but not be limited to federal, state or local sales, use, excise, gross receipts or other taxes or tax-like fees of whatever nature and however designated (including tariff surcharges and any fees, charges or other payments, contractual or otherwise, for the use of public streets or rights of way, whether designated as franchise fees or otherwise) imposed on, or sought to be imposed, either of the Parties and measured by the charges or payments, for the services furnished hereunder, excluding any taxes levied on income.
- 15.2 Taxes And Fees Imposed Directly On Either Seller Or Purchaser
- 15.2.1 Taxes and fees imposed on the providing Party, which are neither permitted nor required to be passed on by the providing Party to its Customer, shall be borne and paid by the providing Party.
- Taxes and fees imposed on the purchasing Party, which are not required to be collected and/or remitted by the providing Party, shall be borne and paid by the purchasing Party.
- 15.3 Taxes And Fees Imposed On Purchaser But Collected And Remitted By Seller
- 15.3.1 Taxes and fees imposed on the purchasing Party shall be borne by the purchasing Party, even if the obligation to collect and/or remit such taxes or fees is placed on the providing Party.
- To the extent permitted by Applicable Law, any such taxes and/or fees shall be shown as separate items on applicable billing documents between the Parties. Notwithstanding the foregoing, the purchasing Party shall remain liable, to the extent permitted by Applicable law, for any such taxes and fees regardless of whether they are actually billed by the providing Party at the time that the respective service is billed.
- 15.3.3 If the purchasing Party determines that in its opinion any such taxes or fees are not lawfully due, the providing Party shall not bill such taxes or fees to the purchasing Party if the purchasing Party provides written

certification, reasonably satisfactory to the providing Party, stating that it is exempt or otherwise not subject to the tax or fee, setting forth the basis therefor, and satisfying any other requirements under Applicable Law. If any authority seeks to collect any such tax or fee that the purchasing Party has determined and certified not to be lawfully due, or any such tax or fee that was not billed by the providing Party, the purchasing Party may contest the same in good faith, at its own expense. In the event that such contest must be pursued in the name of the providing Party, the providing Party shall permit the purchasing Party to pursue and control the contest in the name of providing Party and providing Party shall have the opportunity to participate fully in the preparation of such contest. In any such contest, the purchasing Party shall promptly furnish the providing Party with copies of all filings in any proceeding, protest, or legal challenge, all rulings issued in connection therewith, and all correspondence between the purchasing Party and the taxing authority.

- In the event that all or any portion of an amount sought to be collected must be paid in order to contest the imposition of any such tax or fee, or to avoid the existence of a lien on the assets of the providing Party during the pendency or such contest, the purchasing Party shall be responsible for such payment and shall be entitled to the benefit of any refund or recovery.
- 15.3.5 If it is ultimately determined that any additional amount of such a tax or fee is due to the imposing authority, the purchasing Party shall pay such additional amount, including any interest and penalties thereon.
- 15.3.6 Notwithstanding any provision to the contrary, the purchasing Party shall protect, indemnify and hold harmless (and defend at the purchasing Party's expense) the providing Party from and against any such tax or fee, interest or penalties thereof, or other charges or payable expenses (including reasonable attorney fees) with respect thereto, which are reasonably and necessarily incurred by the providing Party in connection with any claim for or contest of any such tax or fee.
- 15.3.7 Each Party shall notify the other Party in writing of any assessment, proposed assessment or other claim for any additional amount of such a tax or fee by a taxing authority; such notice to be provided, if possible, at least ten (10) days prior to the date by which a response, protest or other appeal must be filed, but in no event later than thirty (30) days after receipt of such assessment, proposed assessment or claim.
- 15.4 Taxes And Fees Imposed On Seller But Passed On To Purchaser

- 15.4.1 Taxes and fees imposed on the providing Party, which are permitted or required to be passed on by the providing Party to its Customer, shall be borne by the purchasing Party.
- To the extent permitted by Applicable Law, any such taxes and/or fees shall be shown as separate items on applicable billing documents between the Parties. Notwithstanding the foregoing, to the extent permitted by Section 15 with respect to the billing of services provided hereunder, the purchasing Party shall remain liable for any such taxes and fees regardless of whether they are actually billed by the providing Party at the time that the respective service is billed.
- 15.4.3 If the purchasing Party disagrees with the providing Party's determination as to the application or basis for any such tax or fee, the Parties shall consult with respect to the imposition and billing of such tax or fee and with respect to whether to contest the imposition of such tax or fee. Notwithstanding the foregoing, the providing Party shall retain responsibility for determining whether and to what extent any such taxes or fees are applicable. The providing Party shall further retain responsibility for determining whether and how to contest the imposition of such taxes or fees, provided, however, the Parties agree to consult in good faith as to such contest and that any such contest undertaken at the request of the purchasing Party shall be at the purchasing Party's expense. In the event that such contest must be pursued in the name of the providing Party, providing Party shall permit purchasing Party to pursue the contest in the name of the providing Party and the providing Party shall have the opportunity to participate fully in the preparation of such contest.
- 15.4.4 If, after consultation in accordance with the preceding Section 15.4.3, the purchasing Party does not agree with the providing Party's final determination as to the application or basis of a particular tax or fee, and if the providing Party, after receipt of a written request by the purchasing Party to contest the imposition of such tax or fee with the imposing authority, fails or refuses to pursue such contest or to allow such contest by the purchasing Party, the purchasing Party may utilize the dispute resolution process outlined in Section 16 of the General Terms and Conditions of this Agreement. Utilization of the dispute resolution process shall not relieve the purchasing party from liability for any tax or fee billed by the providing Party pursuant to this subsection during the pendency of such dispute resolution proceeding. In the event that the purchasing Party prevails in such dispute resolution proceeding, it shall be entitled to a refund in accordance with the final decision therein. Notwithstanding the foregoing, if at any time prior to a final decision in such dispute resolution proceeding the providing Party initiates a contest with the

imposing authority with respect to any of the issues involved in such dispute resolution proceeding, the dispute resolution proceeding shall be dismissed as to such common issues and the final decision rendered in the contest with the imposing authority shall control as to such issues.

- In the event that all or any portion of an amount sought to be collected must be paid in order to contest the imposition of any such tax or fee with the imposing authority, or to avoid the existence of a lien on the assets of the providing Party during the pendency of such contest, the purchasing Party shall be responsible for such payment and shall be entitled to the benefit of any refund or recovery
- 15.4.6 If it is ultimately determined that any additional amount of such a tax or fee is due to the imposing authority, the purchasing Party shall pay such additional amount, including any interest and penalties thereon.
- 15.4.7 Notwithstanding any provision to the contrary, the purchasing Party shall protect, indemnify and hold harmless (and defend at the purchasing Party's expense) the providing Party from and against any such tax or fee, interest or penalties thereon, or other reasonable charges or payable expenses (including reasonable attorney fees) with respect thereto, which are incurred by the providing Party in connection with any claim for or contest of any such tax or fee which purchasing party elects to contest or which purchasing party provides written authorization for the providing party to undertake on behalf of the purchasing party.
- 15.4.8 Each Party shall notify the other Party in writing of any assessment, proposed assessment or other claim for any additional amount of such a tax or fee by a taxing authority, such notice to be provided, if possible, at least ten (10) days prior to the date by which a response, protest or other appeal must be filed, but in no event later than thirty (30) days after receipt of such assessment, proposed assessment or claim.

#### 15.5 Mutual Cooperation

15.5.1 In any contest of a tax or fee by one Party, the other Party shall cooperate fully by providing records, testimony and such additional information or assistance as may reasonably be necessary to pursue the contest. Further, the other Party shall be reimbursed for any reasonable and necessary out-of-pocket copying and travel expenses incurred in assisting in such contest. Each Party agrees to indemnify and hold harmless the other Party from and against any losses, damages, claims, demands, suits, liabilities, and expenses, including

reasonable attorney's fees, that arise out of its failure to perform its obligations under this section.

# 16. Dispute Resolution Process

Except as otherwise stated in this Agreement, i.e. the process for resolving billing disputes as described in Attachment 6, Section 1.15, the Parties agree that any other dispute that arises as to the interpretation of any provision of this Agreement or as to the proper implementation of this Agreement, may be taken to the Commission for resolution. The Parties may, by mutual agreement, agree to an alternative dispute resolution mechanism for any dispute, except billing disputes shall be resolved as described in Attachment 6, Section 1.15. Each Party reserves the rights it may have to seek judicial review of any ruling made by the Commission concerning this Agreement.

#### 17. Notices

17.1 Any notices or other communications required or permitted to be given or delivered under this Agreement shall be in hard-copy writing (unless otherwise specifically provided herein) and shall be sufficiently given if delivered personally or delivered by prepaid overnight express service to the following (unless otherwise specifically required by this Agreement to be delivered to another representative or point of contact):

If to TCG Ohio:

Bill Peacock TCG 1200 Peachtree St., N.E. Suite 12254 Atlanta, GA 30309

Chief Commercial Attorney TCG Legal Department 1200 Peachtree St., N.E. Suite 8100 Atlanta, GA 30309

If to BellSouth:

Assistant Vice President TCG Account Team

Interconnection Services Suite 410 1960 W. Exchange Place Tucker, GA 30064

General Attorney-Commercial Unit BellSouth Legal Department 675 W. Peachtree St., Suite 4300 Atlanta, GA 30375

17.2 Either Party may unilaterally change its designated representative and/or address for the receipt of notices by giving seven (7) days prior written notice to the other Party in compliance with this Section. Any notice or other communication shall be deemed given when received.

# 18. **Confidentiality and Proprietary Information**

- 18.1 For the purposes of this Agreement, "Confidential Information" means confidential or proprietary technical or business Information given by one Party (the "Discloser") to the other Party (the "Recipient") and identified by the Discloser as Confidential Information in accordance with this Section. All information which is to be treated as Confidential Information under this Agreement shall:
- 18.1.1 If in written, graphic, electromagnetic, or other tangible form, be marked as "Confidential Information"; and
- 18.1.2 If oral, (i) be identified by the Discloser at the time of disclosure to be "Confidential Information", and (ii) be set forth in a written summary which identifies the information as "Confidential Information" and which is delivered by the Discloser to the Recipient within ten (10) days after the oral disclosure.
- 18.1.3 Each Party shall have the right to correct an inadvertent failure to identify information as Confidential Information by giving written notification within thirty (30) days after the information is disclosed. The Recipient shall, from that time forward, treat such information as Confidential Information.
- In addition to any requirements imposed by 47 U.S.C. § 222, for a period of five (5) years from the receipt of Confidential Information from the Discloser, except as otherwise specified in this Agreement, the Recipient agrees (a) to use it only for the purpose of performing under this Agreement, (b) to hold it in confidence and disclose it to no one other than its employees having a need to know for the purpose of performing under this Agreement, and (c) to safeguard it from

unauthorized use or disclosure with at least the same degree of care with which the Recipient safeguards its own Confidential Information. If the Recipient wishes to disclose the Discloser's Confidential Information to a third Party agent or consultant, the agent or consultant must have executed a written agreement of non-disclosure and non-use comparable in scope to the terms of this Section.

- The Recipient may make copies of Confidential Information only as reasonably necessary to perform its obligations under this Agreement. All such copies shall bear the same copyright and proprietary rights notices as are contained on the original.
- The Recipient agrees to return all Confidential Information in tangible form received from the Discloser, including any copies made by the Recipient, within thirty (30) days after a written request is delivered to the Recipient, or to destroy all such Confidential Information, except for Confidential Information that the Recipient reasonably requires to perform its obligations under this Agreement. If either Party loses or makes an unauthorized disclosure of the other Party's Confidential Information, it shall notify such other Party immediately and use reasonable efforts to retrieve the lost or wrongfully disclosed information.
- 18.5 The Recipient shall have no obligation to safeguard Confidential Information: (a) which was in the possession of the Recipient free of restriction prior to its receipt from the Discloser; (b) after it becomes publicly known or available through no breach of this Agreement by the Recipient; (c) after it is rightfully acquired by the Recipient free of restrictions on its disclosure; or (d) after it is independently developed by personnel of the Recipient to whom the Discloser's Confidential Information had not been previously disclosed. In addition, either Party shall have the right to disclose Confidential Information to any mediator, arbitrator, state or federal regulatory body, the Department of Justice or any court in the conduct of any mediation, arbitration or approval of this Agreement or in any proceedings concerning the provision of interLATA services by BellSouth that are or may be required by the Act. Additionally, the Recipient may disclose Confidential Information if so required by law, a court, or governmental agency, so long as the Discloser has been notified of the requirement promptly after the Recipient becomes aware of the requirement. In all cases, the Recipient must undertake all lawful measures to avoid disclosing such information until Discloser has had reasonable time to seek and comply with a protective order that covers the Confidential Information to be disclosed.

- 18.6 Each Party's obligations to safeguard Confidential Information disclosed prior to expiration or termination of this Agreement shall survive such expiration or termination.
- 18.7 Except as otherwise expressly provided elsewhere in this Agreement, no license is hereby granted under any patent, trademark, or copyright, nor is any such license implied, solely by virtue of the disclosure of any Confidential Information.
- 18.8 Each Party agrees that the Discloser would be irreparably injured by a breach of this Agreement by the Recipient or its representatives and that the Discloser shall be entitled to seek equitable relief, including injunctive relief and specific performance, in the event of any breach of the provisions of this Agreement. Such remedies shall not be deemed to be the exclusive remedies for a breach of this Agreement, but shall be in addition to all other remedies available at law or in equity.

# 19. Branding

19.1 TCG shall provide the exclusive interface to TCG end users, except as TCG shall otherwise specify. In those instances where TCG requires BellSouth personnel or systems to interface with TCG end users, such personnel shall identify themselves as representing TCG, and shall not identify themselves as representing BellSouth. Except for material provided by TCG, all forms, business cards or other business materials furnished by BellSouth to TCG end users shall be subject to TCG's prior review and approval. In no event shall BellSouth, acting on behalf of TCG pursuant to this Agreement, provide information to TCG local service Customers about BellSouth products or services. BellSouth agrees to provide in sufficient time for TCG to review and provide comments, the methods and procedures, training and approaches, to be used by BellSouth to assure that BellSouth meets TCG's branding requirement. For installation and repair services, TCG agrees to provide BellSouth with branded material at no charge for use by BellSouth ("Leave Behind Material"). TCG will reimburse BellSouth for the reasonable and demonstrable costs BellSouth would otherwise incur as a result of the use of the generic leave behind material. BellSouth will notify TCG of material supply exhaust in sufficient time that material will always be available. BellSouth will not be liable for any error, mistake or omission, other than intentional acts or omissions or gross negligence, resulting from the requirements to distribute TCG's Leave Behind Material.

#### 20. Directory Listings Requirements

- 20.1 BellSouth shall make available to TCG, for TCG subscribers, non discriminatory access to its telephone number and address directory listings ("Directory Listings"), under the following terms and conditions. In no event shall TCG subscribers receive Directory Listings that are at less favorable rates, terms or conditions than the rates, terms or conditions that BellSouth provides its subscribers.
- 20.1.1 BellSouth has delegated certain authority to its affiliate, BellSouth Advertising & Publishing Corporation ("BAPCO"), and has required BAPCO to carry out certain BellSouth obligations imposed by the Act regarding the publication of directories. TCG and BAPCO have entered into an agreement, which is appended as Attachment 13 to this Agreement and incorporated herein by this reference, regarding BAPCO's treatment of TCG's end users' directory listing information in directories published by BAPCO. BellSouth shall maintain the Directory Listings database, which includes TCG's end users' directory listing information, used by BAPCO in publishing such directories in accordance with Section 20.2.1 below. Subject to execution of such agreement between TCG and BAPCO, BAPCO shall publish directory listings as follows:
- 20.1.1.1 White Pages Basic Directory Listings. BellSouth shall publish in all BellSouth's white pages Directories at no charge to TCG or any TCG Customer one white pages basic Directory Listing for each TCG Customer for all of such Customer's phone numbers located in the geographic region covered by any white pages Directory. Notwithstanding the foregoing, BellSouth shall not publish any white pages basic Directory Listing for any TCG Customer whose Directory Listing has been identified as non-published. TCG will be required to provide to BellSouth the names, addresses and telephone numbers of all TCG end users that wish to be omitted from directories.
- 20.1.1.2 Enhanced White Pages Listings. Where BellSouth offers to publish, at no charge, in its white pages directory Enhanced White Pages Listings to its retail customers, BellSouth shall publish such listings, at no charge and under the same terms and conditions, for TCG for its end users. Where BellSouth charges its retail customers for Enhanced White Pages Listings, BellSouth shall publish such listings under the same terms and conditions to TCG for its Customers at the applicable wholesale discount set forth in Attachment 1.
- 20.1.1.3 Yellow Pages Basic Directory Listings. Where BellSouth offers to publish in its Yellow Pages Directory free Yellow Pages listings to its retail end users, BellSouth shall publish such listings, at no charge and under the same terms and conditions to TCG for its end users. Where BellSouth charges business customers for Yellow Pages basic

Directory Listings, BellSouth shall provide one Yellow Pages basic Directory Listing for each TCG end user, who subscribes to business services, at BellSouth tariffed rates at the applicable wholesale discount set forth in Attachment 1. BellSouth shall not provide "lead" information on TCG end users to its Yellow Pages directory publishing Affiliate without written permission from TCG.

- 20.1.2 Treatment of Directory Listings. BellSouth shall treat all Directory Listings with the same level of confidentiality that BellSouth accords its own directory listing information, and BellSouth shall limit access to TCG's end user proprietary confidential directory information to those BellSouth employees who are involved in the preparation of listings. Directory Listings of TCG Customers shall be alphabetically commingled with the Directory Listings of all other telecommunications carriers, including BellSouth. All Directory Listings published by BellSouth will be as accurate and complete as BellSouth's own listings or those of its Affiliates.
- 20.1.3 Reserved Rights. TCG reserves the right to withhold Directory Listing information from BellSouth if BellSouth charges TCG a rate for inclusion of TCG's unlisted numbers in the BellSouth directory databases exceeding the BellSouth retail tariffed charge for unlisted numbers.
- 20.2 Directory Listings Database
- Maintenance. BellSouth shall maintain a Directory Listings database 20.2.1 that shall include the directory listings of BellSouth, TCG and any other carrier for whom BellSouth has agreed to publish Directory Listings. TCG and BellSouth shall cooperate to ensure that Directory Listing information relating to TCG end user is delivered to BellSouth and reflected in such database in a timely and accurate manner (and in no event in a manner that is less timely or accurate than the manner in which BellSouth's Directory Listings database is updated for information relating to BellSouth's end user). Data should be generated from the local service order process and other data feeds for facility-based carriers and should be subject to the same rigorous edits that are applied to BellSouth local service orders. BellSouth shall use all commercially reasonable efforts to maintain the Directory Listings database in good order. BellSouth shall advise TCG as soon as possible, but in no event fewer than six (6) months in advance, of any changes in the maintenance of the Directory Listings database or any mechanisms or interfaces, whether industry standard or not, pursuant to which BellSouth will provide Directory Listings to TCG.

- 20.2.2 Third Party Access to Directory Listings Database. TCG authorizes BellSouth to provide Directory Listings of TCG end user to third parties on terms and conditions that comport with the Communications Act and the relevant FCC rules and orders and on the same terms and conditions applicable to the release of Directory Listings of BellSouth end users to third parties. This data shall not be used for any other purpose than publishing a directory.
- 20.2.3 Co-operation. TCG and BellSouth agree to co-operate in good faith to resolve any issue regarding a Directory Listing raised by an TCG end user (e.g., publication of a nonpublished Directory Listing, etc.) Upon request by either party, TCG and BellSouth will in good faith mutually develop a process for escalating and resolving such issues.

#### 21. Insurance Requirements

At all times during the term of this Agreement, each Party shall maintain, at its own expense, (i) all insurance required by applicable Law including insurance and approved self insurance for statutory workers compensation coverage and (ii) commercial general liability coverage in the amount of not less than ten million dollars (\$10,000,000) or a combination of commercial general liability and excess/umbrella coverage totaling ten million dollars (\$10,000,000). Upon request from the other Party, each Party shall furnish the other Party with certificates of insurance which evidence the minimum levels of insurance set forth herein. Each Party may satisfy all or part of the coverage specified herein through self insurance. Each Party shall give the other Party at least thirty (30) days advance written notice of any cancellation or non-renewal of insurance required by this Section.

#### 22. Costs

22.1 Except as otherwise specified in this Agreement, the Act, or any Commission order, each Party shall be responsible for all costs and expenses that it incurs to comply with its obligations under this Agreement.

#### 23. Disaster Recovery

The Party's Disaster Recovery Plan is as set forth in Exhibit A of this Agreement.

#### 24. Miscellaneous

24.1 Delegation or Assignment

24.1.1 BellSouth may not assign any of its rights or delegate any of its obligations under this Agreement without the prior written consent of TCG which will not be unreasonably withheld. Notwithstanding the foregoing, BellSouth may assign its rights and benefits and delegate its duties and obligations under this Agreement without the consent of TCG to a 100 percent owned Affiliate company of BellSouth if such Affiliate provides wireline communications, provided that the performance of any such assignee is guaranteed by the assignor. Any prohibited assignment or delegations shall be null and void. In no event shall BellSouth require that this Agreement be assigned to an Affiliate to TCG in order for such Affiliate to order Interconnection, Network Elements or services hereunder.

### 24.1.2 Transfer of Exchanges

If BellSouth wishes to sell, exchange, or otherwise transfer ownership of any exchange in a portion of Kentucky served by BellSouth as an incumbent local exchange carrier ("Transfer") to a third party, BellSouth shall first provide written notice to TCG.

#### 24.2 **Subcontracting**

24.2.1 If any Party's obligation under this Agreement is performed by a subcontractor or Affiliate, the Party subcontracting the obligation nevertheless shall remain fully responsible for the performance of this Agreement in accordance with its terms, and shall be solely responsible for payments due its subcontractors or Affiliate. In entering into any contract, subcontract or other agreement for the performance of any obligation under this Agreement, the Party shall not enter into any agreement that it would not enter into if the supplier was performing services directly for said Party.

#### 24.3 **Nonexclusive Remedies**

24.3.1 Except as otherwise expressly provided in this Agreement, each of the remedies provided under this Agreement is cumulative and is in addition to any remedies that may be available at law or in equity.

#### 24.4 No Third-Party Beneficiaries

24.4.1 Except as may be specifically set forth in this Agreement, this Agreement does not provide and shall not be construed to provide third Parties with any remedy, claim, liability, reimbursement, cause of action, or other privilege.

#### 24.5 Referenced Documents

24.5.1 Whenever any provision of this Agreement refers to a technical reference, technical publication, TCG Practice, BellSouth Practice, any publication of telecommunications industry administrative or technical standards, or any other document specifically incorporated into this Agreement, it will be deemed to be a reference to the most recent version or edition (including any amendments, supplements, addenda, or successors) of such document that is in effect, and will include the most recent version or edition (including any amendments, supplements, addenda, or successors) of each document incorporated by reference in such a technical reference, technical publication, TCG Practice, BellSouth Practice, or publication of industry standards (unless TCG elects otherwise). Should there be an inconsistency between or among publications or standards, the Parties shall mutually agree upon which requirement shall apply. If the Parties cannot reach agreement, the matter shall be handled pursuant to Section 16 of the General Terms and Conditions of this Agreement.

# 24.6 Applicable Law

24.6.1 The validity of this Agreement, the construction and enforcement of its terms, and the interpretation of the rights and duties of the Parties shall be governed by the laws of the State of Georgia other than as to conflicts of laws, except insofar as federal law may control any aspect of this Agreement, in which case federal law shall govern such aspect. The Parties submit to personal jurisdiction in Atlanta, Georgia, and waive any objections to a Georgia venue.

#### 24.7 **Amendments or Waivers**

24.7.1 Except as otherwise provided in this Agreement, no amendment or waiver of any provision of this Agreement, and no consent to any default under this Agreement, shall be effective unless the same is in writing and signed by an officer of the Party against whom such amendment, waiver or consent is claimed. In addition, no course of dealing or failure of a Party strictly to enforce any term, right or condition of this Agreement shall be construed as a waiver of such term, right or condition. By entering into this Agreement, neither Party waives any rights granted to them pursuant to the Act.

#### 24.8 **Severability**

24.8.1 If any term, condition or provision of this Agreement is held to be invalid or unenforceable for any reason, such invalidity or unenforceability shall not invalidate the entire Agreement, unless such construction would be unreasonable. The Agreement shall be construed as if it did not contain the invalid or unenforceable provision

or provisions, and the rights and obligations of each Party shall be construed and enforced accordingly; provided, however, that in the event such invalid or unenforceable provision or provisions are essential elements of this Agreement and substantially impair the rights or obligations of either Party, the Parties shall promptly negotiate a replacement provision or provisions.

# 24.9 **Entire Agreement**

24.9.1 This Agreement, which shall include the Attachments, Appendices and other documents referenced herein, constitutes the entire Agreement between the Parties concerning the subject matter hereof and supersedes any prior agreements, representations, statements, negotiations, understandings, proposals or undertakings, oral or written, with respect to the subject matter expressly set forth herein.

# 24.10 Survival of Obligations

Any liabilities or obligations of a Party for acts or omissions prior to the cancellation or termination of this Agreement, any obligation of a Party under the provisions regarding indemnification, Confidential Information, limitations on liability, and any other provisions of this Agreement which, by their terms, are contemplated to survive (or to be performed after) termination of this Agreement, shall survive cancellation or termination thereof.

# 24.11 Executed in Counterparts

24.11.1 This Agreement may be executed in any number of counterparts, each of which shall be deemed an original, but such counterparts shall together constitute one and the same instrument.

#### 24.12 Headings of No Force or Effect

24.12.1 The headings of Articles and Sections of this Agreement are for convenience of reference only, and shall in no way define, modify or restrict the meaning or interpretation of the terms or provisions of this Agreement.

# 24.13 Notice of Network Changes

24.13.1 BellSouth shall comply with the requirements of 47 C.F.R. § 51.325, et seq., regarding notice to TCG of any network change that will affect TCG's performance or ability to provide service or that will affect BellSouth's interoperability with TCG. This section shall be construed in accordance with the obligations contained within 47 C.F.R. § 51.325, et seq.

# 24.14 Court Ordered Requests for Call Detail Records and Other Subscriber Information

- 24.14.1 To the extent technically feasible, BellSouth maintains call detail records for TCG end users for limited time periods and can respond to subpoenas and court ordered requests for this information. BellSouth shall maintain such information for TCG end users for the same length of time it maintains such information for its own end users.
- 24.14.2 TCG agrees that BellSouth will respond to subpoenas and court ordered requests delivered directly to BellSouth for the purpose of providing call detail records when the targeted telephone numbers belong to TCG end users. Billing for such requests will be generated by BellSouth and directed to the law enforcement agency initiating the request.
- Where BellSouth is providing to TCG telecommunications services for resale or providing to TCG the local switching function, then TCG agrees that in those cases where TCG receives subpoenas or court ordered requests regarding targeted telephone numbers belonging to TCG end users, if TCG does not have the requested information, TCG will advise the law enforcement agency initiating the request to redirect the subpoena or court ordered request to BellSouth. Where the request has been forwarded to BellSouth, billing for call detail information will be generated by BellSouth and directed to the law enforcement agency initiating the request.
- In all other instances, TCG will provide TCG end user and/or other customer information that is available to TCG in response to subpoenas and court orders for their own end user records. When BellSouth receives subpoenas or court ordered requests regarding targeted telephone numbers belonging to TCG end users, BellSouth will advise the law enforcement agency initiating the request to redirect the subpoena or court ordered request to TCG.

#### 24.15 Filing of Agreement

24.15.1 Upon execution of this Agreement, it shall be filed with the appropriate state regulatory agency pursuant to the requirements of Section 252 of the Act.

# 24.16 Other Proceedings

24.16.1 Upon written request by TCG, BellSouth agrees to negotiate rates, (if appropriate), terms and conditions to incorporate into this Agreement any obligation or commitment regarding interconnection, resale or

access to Network Elements made by BellSouth to any state or federal regulatory authority or the U.S. Department of Justice ("Governmental Body") in connection with any merger or regulatory proceeding regarding BellSouth's obligations under the Act, including 47 U.S.C.§ 271 thereunder. If the Parties cannot reach an agreement regarding the rates, terms and conditions, either Party may, within sixty (60) days after receipt of the request from TCG, petition the state regulatory commission for resolution of the issue(s). The language to be negotiated and incorporated within this Agreement will be effective consistent with the effective date of the commitment or obligation made by BellSouth to the Governmental Body. TCG's rights pursuant to this Section shall be cumulative with, and not in lieu of or in limitation of, any other rights provided to TCG under this Agreement.

# 25. **Reservation of Rights**

Execution of the Interconnection Agreement by either Party does not confirm or infer that the executing Party agrees with any decision(s) issued pursuant to the Telecommunications Act of 1996 and the consequences of those decisions on specific language in this Agreement. Neither Party waives its rights to appeal or otherwise challenge any such decision(s) and each Party reserves all of its rights to pursue any and all legal and/or equitable remedies, including appeals of any such decision(s). If such appeals or challenges result in changes in the decision(s), the Parties agree that appropriate modifications to this Agreement will be made promptly to make its terms consistent with those changed decision(s).

IN WITNESS WHEREOF, the Parties have executed this Agreement through their authorized representatives.

TCG OHIO	BELLSOUTH TELECOMMUNICATIONS, INC.
By: Gregory P. Terry Vice President Local Services and Access Management	By:  Jerry D. Hendrix  Exec.Sr. Director  Wholesale Pricing Operations
Date:	Date:

# **EXHIBIT A BellSouth Disaster Recovery Plan**

#### **CONTENTS PAGE** 1.0 Purpose 4 2.0 Single Point of Contact 4 3.0 Identifying the Problem 4 3.1 Site Control 5 3.2 **Environmental Concerns** 6 4.0 The Emergency Control Center (ECC) 6 5.0 Recovery Procedures 7 5.1 CLEC Outage 7 5.2 BellSouth Outage 7 8 5.2.1 Loss of Central Office 5.2.2 Loss of a Central Office with Serving Wire Center Functions 8 5.2.3 Loss of a Central Office with Tandem Functions 8 5.2.4 Loss of a Facility Hub 9 5.3 Combined Outage (CLEC and BellSouth Equipment 9 6.0 T1 Identification Procedures 9 10 7.0 Acronyms

#### 1.0 PURPOSE

In the unlikely event of a disaster occurring that affects BellSouth's long-term ability to deliver traffic to a Competitive Local Exchange Carrier (CLEC), general procedures have been developed to hasten the recovery process. Since each location is different and could be affected by an assortment of potential problems, a detailed recovery plan is impractical. However, in the process of reviewing recovery activities for specific locations, some basic procedures emerge that appear to be common in most cases.

These general procedures should apply to any disaster that affects the delivery of traffic for an extended time period. Each CLEC will be given the same consideration during an outage and service will be restored as quickly as possible.

This document will cover the basic recovery procedures that would apply to every CLEC.

#### 2.0 SINGLE POINT OF CONTACT

When a problem is experienced, regardless of the severity, the BellSouth Network Management Center (NMC) will observe traffic anomalies and begin monitoring the situation. Controls will be appropriately applied to insure the sanity of BellSouth's network; and, in the event that a switch or facility node is lost, the NMC will attempt to circumvent the failure using available reroutes.

BellSouth's NMC will remain in control of the restoration efforts until the problem has been identified as being a long-term outage. At that time, the NMC will contact BellSouth's Emergency Control Center (ECC) and relinquish control of the recovery efforts. Even though the ECC may take charge of the situation, the NMC will continue to monitor the circumstances and restore traffic as soon as damaged network elements are revitalized.

The telephone number for the BellSouth Network Management Center in Atlanta, as published in Telcordia's National Network Management Directory, is 404-321-2516.

#### 3.0 IDENTIFYING THE PROBLEM

During the early stages of problem detection, the NMC will be able to tell which CLECs are affected by the catastrophe. Further analysis and/or first hand observation will determine if the disaster has affected CLEC equipment only; BellSouth equipment only or a combination. The initial restoration activity will be largely determined by the equipment that is affected.

Once the nature of the disaster is determined and after verifying the cause of the problem, the NMC will initiate reroutes and/or transfers that are jointly agreed upon by the affected CLECs' Network Management Center and the BellSouth NMC. The type and percentage of controls used will depend upon available network capacity. Controls necessary to stabilize the situation will be invoked and the NMC will attempt to re-establish as much traffic as possible.

For long term outages, recovery efforts will be coordinated by the Emergency Control Center (ECC). Traffic controls will continue to be applied by the NMC until facilities are re-established.

As equipment is made available for service, the ECC will instruct the NMC to begin removing the controls and allow traffic to resume.

#### 3.1 SITE CONTROL

In the total loss of building use scenario, what likely exists will be a smoking pile of rubble. This rubble will contain many components that could be dangerous. It could also contain any personnel on the premises at the time of the disaster. For these reasons, the local fire marshal with the assistance of the police will control the site until the building is no longer a threat to surrounding properties and the companies have secured the site from the general public.

During this time, the majority owner of the building should be arranging for a demolition contractor to mobilize to the site with the primary objective of reaching the cable entrance facility for a damage assessment. The results of this assessment would then dictate immediate plans for restoration, both short term and permanent.

In a less catastrophic event, i.e., the building is still standing and the cable entrance facility is usable, the situation is more complex. The site will initially be controlled by local authorities until the threat to adjacent property has diminished. Once the site is returned to the control of the companies, the following events should occur.

An initial assessment of the main building infrastructure systems (mechanical, electrical, fire and life safety, elevators, and others) will establish building needs. Once these needs are determined, the majority owner should lead the building restoration efforts. There may be situations where the site will not be totally restored within the confines of the building. The companies must individually determine their needs and jointly assess the cost of permanent restoration to determine the overall plan of action.

Multiple restoration trailers from each company will result in the need for designated space and installation order. This layout and control is required to maximize the amount of restoration equipment that can be placed at the site, and the priority of placements.

Care must be taken in this planning to insure other restoration efforts have logistical access to the building. Major components of telephone and building equipment will need to be removed and replaced. A priority for this equipment must also be jointly established to facilitate overall site restoration. (Example: If the AC switchgear has sustained damage, this would be of the highest priority in order to regain power, lighting, and HVAC throughout the building.)

If the site will not accommodate the required restoration equipment, the companies would then need to quickly arrange with local authorities for street closures, rights of way or other possible options available.

#### 3.2 ENVIRONMENTAL CONCERNS

In the worse case scenario, many environmental concerns must be addressed. Along with the police and fire marshal, the state environmental protection department will be on site to monitor the situation.

Items to be concerned with in a large central office building could include:

- 1. Emergency engine fuel supply. Damage to the standby equipment and the fuel handling equipment could have created "spill" conditions that have to be handled within state and federal regulations.
- 2. Asbestos containing materials that may be spread throughout the wreckage. Asbestos could be in many components of building, electrical, mechanical, outside plant distribution, and telephone systems.
- 3. Lead and acid. These materials could be present in potentially large quantities depending upon the extent of damage to the power room.
- 4. Mercury and other regulated compounds resident in telephone equipment.
- 5. Other compounds produced by the fire or heat.

Once a total loss event occurs at a large site, local authorities will control immediate clean up (water placed on the wreckage by the fire department) and site access.

At some point, the companies will become involved with local authorities in the overall planning associated with site clean up and restoration. Depending on the clean up approach taken, delays in the restoration of several hours to several days may occur.

In a less severe disaster, items listed above are more defined and can be addressed individually depending on the damage.

In each case, the majority owner should coordinate building and environmental restoration as well as maintain proper planning and site control.

# 4.0 THE EMERGENCY CONTROL CENTER (ECC)

The ECC is located in the Colonnade Building in Birmingham, Alabama. During an emergency, the ECC staff will convene a group of pre-selected experts to inventory the damage and initiate corrective actions. These experts have regional access to BellSouth's personnel and equipment and will assume control of the restoration activity anywhere in the nine-state area.

In the past, the ECC has been involve with restoration activities resulting from hurricanes, ice storms and floods. They have demonstrated their capabilities during these calamities as well as

during outages caused by human error or equipment failures. This group has an excellent record of restoring service as quickly as possible.

During a major disaster, the ECC may move emergency equipment to the affected location, direct recovery efforts of local personnel and coordinate service restoration activities with the CLECs. The ECC will attempt to restore service as quickly as possible using whatever means is available; leaving permanent solutions, such as the replacement of damaged buildings or equipment, for local personnel to administer.

Part of the ECC's responsibility, after temporary equipment is in place, is to support the NMC efforts to return service to the CLECs. Once service has been restored, the ECC will return control of the network to normal operational organizations. Any long-term changes required after service is restored will be made in an orderly fashion and will be conducted as normal activity.

#### 5.0 RECOVERY PROCEDURES

The nature and severity of any disaster will influence the recovery procedures. One crucial factor in determining how BellSouth will proceed with restoration is whether or not BellSouth's equipment is incapacitated. Regardless of who's equipment is out of service, BellSouth will move as quickly as possible to aid with service recovery; however, the approach that will be taken may differ depending upon the location of the problem.

#### 5.1 CLEC OUTAGE

For a problem limited to one CLEC (or a building with multiple CLECs), BellSouth has several options available for restoring service quickly. For those CLECs that have agreements with other CLECs, BellSouth can immediately start directing traffic to a provisional CLEC for completion. This alternative is dependent upon BellSouth having concurrence from the affected CLECs.

Whether or not the affected CLECs have requested a traffic transfer to another CLEC will not impact BellSouth's resolve to re-establish traffic to the original destination as quickly as possible.

#### **5.2 BELLSOUTH OUTAGE**

Because BellSouth's equipment has varying degrees of impact on the service provided to the CLECs, restoring service from damaged BellSouth equipment is different. The outage will probably impact a number of Carriers simultaneously. However, the ECC will be able to initiate immediate actions to correct the problem.

A disaster involving any of BellSouth's equipment locations could impact the CLECs, some more than others. A disaster at a Central Office (CO) would only impact the delivery of traffic to and from that one location, but the incident could affect many Carriers. If the Central Office is a Serving Wire Center (SWC), then traffic from the entire area to those Carriers served from that switch would also be impacted. If the switch functions as an Access Tandem, or there is a tandem in the building, traffic from every CO to every CLEC could be interrupted. A disaster that destroys a facility hub could disrupt various traffic flows, even though the switching equipment may be unaffected.

The NMC would be the first group to observe a problem involving BellSouth's equipment. Shortly after a disaster, the NMC will begin applying controls and finding re-routes for the completion of as much traffic as possible. These reroutes may involve delivering traffic to alternate Carriers upon receiving approval from the CLECs involved. In some cases, changes in translations will be required. If the outage is caused by the destruction of equipment, then the ECC will assume control of the restoration.

#### 5.2.1 Loss of a Central Office

When BellSouth loses a Central Office, the ECC will

- a) Place specialists and emergency equipment on notice;
- b) Inventory the damage to determine what equipment and/or functions are lost;
- c) Move containerized emergency equipment and facility equipment to the stricken area, if necessary;
- d) Begin reconnecting service for Hospitals, Police and other emergency agencies; and
- e) Begin restoring service to CLECs and other customers.

# 5.2.2 Loss of a Central Office with Serving Wire Center Functions

The loss of a Central Office that also serves as a Serving Wire Center (SWC) will be restored as described in section 5.2.1.

#### 5.2.3 Loss of a Central Office with Tandem Functions

When BellSouth loses a Central Office building that serves as an Access Tandem and as a SWC, the ECC will

- a) Place specialists and emergency equipment on notice;
- b) Inventory the damage to determine what equipment and/or functions are lost;
- c) Move containerized emergency equipment and facility equipment to the stricken area, if necessary;
- d) Begin reconnecting service for Hospitals, Police and other emergency agencies;
- e) Re-direct as much traffic as possible to the alternate access tandem (if available) for delivery to those CLECs utilizing a different location as a SWC;
- f) Begin aggregating traffic to a location near the damaged building. From this location, begin re-establishing trunk groups to the CLECs for the delivery of traffic normally found on the direct trunk groups. (This aggregation point may be the alternate access tandem location or another CO on a primary facility route.)

g) Begin restoring service to CLECs and other customers.

### 5.2.4 Loss of a Facility Hub

In the event that BellSouth loses a facility hub, the recovery process is much the same as above. Once the NMC has observed the problem and administered the appropriate controls, the ECC will assume authority for the repairs. The recovery effort will include

- a) Placing specialists and emergency equipment on notice;
- b) Inventorying the damage to determine what equipment and/or functions are lost;
- c) Moving containerized emergency equipment to the stricken area, if necessary;
- d) Reconnecting service for Hospitals, Police and other emergency agencies; and
- e) Restoring service to CLECs and other customers. If necessary, BellSouth will aggregate the traffic at another location and build temporary facilities. This alternative would be viable for a location that is destroyed and building repairs are required.

#### 5.3 COMBINED OUTAGE (CLEC AND BELLSOUTH EQUIPMENT)

In some instances, a disaster may impact BellSouth's equipment as well as the CLECs'. This situation will be handled in much the same way as described in section 5.2.3. Since BellSouth and the CLECs will be utilizing temporary equipment, close coordination will be required.

#### 6.0 T1 IDENTIFICATION PROCEDURES

During the restoration of service after a disaster, BellSouth may be forced to aggregate traffic for delivery to a CLEC. During this process, T1 traffic may be consolidated onto DS3s and may become unidentifiable to the Carrier. Because resources will be limited, BellSouth may be forced to "package" this traffic entirely differently then normally received by the CLECs. Therefore, a method for identifying the T1 traffic on the DS3s and providing the information to the Carriers is required.

# 7.0 ACRONYMS

CO - Central Office (BellSouth)

DS3 - Facility that carries 28 T1s (672 circuits)

ECC - Emergency Control Center (BellSouth)

CLEC - Competitive Local Exchange Carrier

NMC - Network Management Center

SWC - Serving Wire Center (BellSouth switch)

T1 - Facility that carries 24 circuits

# **Hurricane Information**

During a hurricane, BellSouth will make every effort to keep CLECs updated on the status of our network. Information centers will be set up throughout BellSouth Telecommunications. These centers are not intended to be used for escalations, but rather to keep the CLEC informed of network related issues, area damages and dispatch conditions, etc.

Hurricane-related information can also be found on line at <a href="http://www.interconnection.bellsouth.com/network/disaster/dis\_resp.htm">http://www.interconnection.bellsouth.com/network/disaster/dis\_resp.htm</a>. Information concerning Mechanized Disaster Reports can also be found at this website by clicking on CURRENT MDR REPORTS or by going directly to <a href="http://www.interconnection.bellsouth.com/network/disaster/mdrs.htm">http://www.interconnection.bellsouth.com/network/disaster/mdrs.htm</a>.

# **BST Disaster Management Plan**

BellSouth maintenance centers have geographical and redundant communication capabilities. In the event of a disaster removing any maintenance center from service another geographical center would assume maintenance responsibilities. The contact numbers will not change and the transfer will be transparent to the CLEC.

Attachment 1 Page 1

**Attachment 1** 

Resale

# **TABLE OF CONTENTS**

1	DISCOUNT RATES	3
2	DEFINITION OF TERMS	3
3	GENERAL PROVISIONS	4
4	BELLSOUTH'S PROVISION OF SERVICES TO TCG	8
5	MAINTENANCE OF SERVICES	12
6	ANNOYANCE CALLS	13
7	LINE INFORMATION DATABASE ("LIDB")	13
8	RAO HOSTING	13
9	OPTIONAL DAILY USAGE FILE ("ODUF")	13
10	ENHANCED OPTIONAL DAILY USAGE FILE ("EODUF")	14
EX	(HIBIT A	15
EX	(HIBIT B	17
EX	(HIBIT C	19
FΧ	(HIRIT D	

#### **RESALE**

#### 1 Discount Rates

1.1 The discount applied to TCG's purchase of BellSouth's telecommunications services for purposes of resale shall be as set forth in Exhibit A, attached hereto and incorporated herein by this reference. The discount shall be applied to the retail rate for the telecommunications service purchased by TCG. Such discount shall reflect the costs attributable to any marketing, billing, collection and other costs avoided by BellSouth as specified in the Act, by the FCC and the appropriate state public service commission.

#### 2 Definition of Terms

- 2.1 COMPETITIVE LOCAL EXCHANGE COMPANY ("CLEC") means a telephone company certificated by the public service commission to provide local exchange service.
- 2.2 CUSTOMER OF RECORD means the entity responsible for placing application for service; requesting additions, rearrangements, maintenance or discontinuance of service; and payment in full of charges incurred.
- 2.3 DEPOSIT means assurance provided by a Customer of Record in the form of cash, surety bond or bank letter of credit to be held by BellSouth.
- 2.4 END USER means the ultimate user of the telecommunications services.
- 2.5 NEW SERVICES means functions, features or capabilities that are not currently offered by BellSouth. This includes packaging of existing services or combining a new function, feature or capability with an existing service.
- 2.6 RESALE means an activity wherein a CLEC, such as TCG, subscribes to the telecommunications services of BellSouth and then offers those telecommunications services to the public.

#### 3 General Provisions

- 3.1 At the request of TCG and pursuant to the requirements of the Act, TCG may resell the telecommunications services of BellSouth that BellSouth provides at retail to subscribers who are not telecommunications carriers, subject to the terms and conditions specifically set forth herein. Notwithstanding the foregoing, the exclusions and limitations on services available for resale will be as set forth in Exhibit B, attached hereto and incorporated herein by this reference. TCG may purchase resale services from BellSouth for its own use in operating its business. The resale discount will apply to those services under the following conditions:
- 3.1.1 TCG must resell services to other end users;
- 3.1.2 TCG must order services through resale interfaces, i. e., the Local Carrier Service Center ("LCSC") and/or appropriate Resale Account Teams pursuant to Attachment 7 of this Agreement, incorporated herein by this reference; and
- 3.1.3 TCG cannot be a CLEC for the single purpose of selling to itself.
- The provision of services by BellSouth to TCG does not constitute a joint undertaking for the furnishing of any service.
- 3.3 TCG will be the Customer of Record for all telecommunications services purchased from BellSouth for the purpose of resale. Except as specified herein, BellSouth will take orders from, bill and expect payment from TCG for said services.
- 3.4 TCG will be BellSouth's single point of contact for all services purchased pursuant to this Attachment 1. BellSouth shall have no contact with the end user except to the extent provided for herein.
- 3.5 BellSouth will continue to bill the end user for any services that the end user specifies it wishes to receive directly from BellSouth. BellSouth will continue to directly market its own telecommunications products and services and in doing so may establish independent relationships with end users of TCG.
- 3.6 Neither Party shall interfere with the right of any person or entity to obtain service directly from the other Party.

- 3.7 Current telephone numbers may normally be retained by end user. However, telephone numbers are the property of BellSouth and are assigned to the service furnished. TCG has no property right to the telephone number or any other call number designation associated with services furnished by BellSouth, and no right to the continuance of service through any particular central office. BellSouth reserves the right to change such numbers, or the central office designation associated with such numbers, or both, solely in accordance with BellSouth's practices and procedures and on a non-discriminatory basis.
- 3.8 For the purpose of the resale of BellSouth's telecommunications services by TCG, BellSouth will provide TCG with an on line access to telephone numbers pursuant to Attachment 5, Sections 1.2 and 1.3, incorporated herein by this reference.
- 3.9 Service is furnished subject to the condition that it will not be used for any unlawful purpose.
- 3.10 BellSouth can refuse service when it has grounds to believe that service will be used in violation of the law.
- 3.11 BellSouth accepts no responsibility to any person for any unlawful act committed by TCG or its end users as part of providing service to TCG for purposes of resale or otherwise.
- 3.12 The characteristics and methods of operation of any circuits, facilities or equipment provided by any person or entity other than BellSouth shall not:
- 3.12.1 Interfere with or impair service over any facilities of BellSouth, its affiliates, or its connecting and concurring carriers involved in its service; or
- 3.12.2 Impair the privacy of any communications.
- 3.13 If TCG utilizes a BellSouth resold telecommunications service in a manner other than which the service was originally intended as described in BellSouth's retail tariffs, TCG has the responsibility to notify BellSouth. BellSouth will only provision and maintain said service consistent with the terms and conditions of the tariff describing said service.

- 3.14 Facilities and/or equipment utilized by BellSouth to provide service to TCG remain the property of BellSouth.
- 3.15 White page directory listings will be provided in accordance with Section 20 of the General Terms and Conditions of this Agreement, incorporated herein by this reference.
- 3.16 BellSouth provides electronic access to customer record information pursuant to Section 2 of Attachment 6, incorporated herein by this reference. Customer record information includes customer specific information in the Customer Record Information System ("CRIS") and the Regional Street Address Guide ("RSAG"). TCG agrees not to view, copy, or otherwise obtain access to the customer record information of any end user without that end user's permission, and further agrees that TCG will obtain access to customer record information only in strict compliance with all applicable state and federal laws, rules and regulations.
- 3.17 All costs incurred by BellSouth to develop and implement the electronic interfaces shall be recovered from CLECs who utilize the services, unless otherwise ordered by the Commission. Charges for the electronic interfaces developed and implemented to access Operational Support Systems functions ("OSS") for accessing customer record information and placing local service requirements for resale shall be as set forth in Exhibit A, attached hereto and incorporated herein by this reference.
- 3.18 Where available to BellSouth's end users, BellSouth shall provide the following telecommunications services at a discount to allow for voice mail services:
  - Simplified Message Desk Interface Enhanced ("SMDI-E")
  - Simplified Message Desk Interface ("SMDI")
  - Message Waiting Indicator ("MWI") stutter dialtone and message waiting light feature capabilities
  - Call Forward on Busy/Don't Answer ("CF-B/DA")
  - Call Forward on Busy ("CF/B")
  - Call Forward Don't Answer ("CF/DA")

- 3.19 Further, BellSouth messaging services set forth in BellSouth's Messaging Service Information Package, available on BellSouth's website, shall be made available for resale without the wholesale discount.
- 3.20 BellSouth's Inside Wire Maintenance Service Plans may be made available for resale at rates, terms and conditions as set forth by BellSouth and without the wholesale discount.
- 3.21 If TCG requests a special assembly, TCG agrees to pay the costs incurred by BellSouth for providing the requested special assembly. The costs will be provided to TCG prior to providing the service. Such costs could include both recurring and non-recurring charges and shall exclude any costs attributable to any marketing, billing, collection or other costs that will be avoided by BellSouth in providing the service to TCG.
- 3.22 Recovery of charges associated with implementing Number Portability shall be as set forth in Section 2.5 of Attachment 5, incorporated herein by this reference.
- 3.23 BellSouth agrees to notify TCG electronically of any changes in the terms and conditions under which it offers telecommunications services to end users who are non-telecommunications carriers. including, but not limited to, the introduction or discontinuance of any features, functions, services or promotions, at least forty-five (45) days prior to the effective date of any such change, whichever is earlier. TCG recognizes that certain revisions may occur between the time BellSouth notifies TCG of a change pursuant to this Section and BellSouth's tariff filing of such change. BellSouth shall notify TCG of such revisions consistent with BellSouth's internal notification process but TCG accepts the consequences of such mid-stream changes as an uncertainty of doing business and, therefore, will not hold BellSouth responsible for any resulting inconvenience or cost incurred by TCG unless caused by the intentional misconduct of BellSouth for the purposes of this Section. The notification given pursuant to this Section will not be used by either Party to market its offering of such changed services externally in advance of BellSouth's filing of any such changes. Any change requiring modifications to BellSouth's electronic interface will be as set forth in Section 1.5 of Attachment 7. incorporated herein by this reference. The notification given pursuant to this Section will not be used by either Party to market its offering of

such changed services externally in advance of BellSouth's filing of any such changes.

- 3.24 BellSouth shall provide 911/E911 for TCG end users in the same manner that it is provided to BellSouth end users. BellSouth shall provide and validate TCG end users information to the PSAP. BellSouth shall use its service order process to update and maintain, on the same schedule that it uses for its end users, the TCG end users service information in the ALI/DMS data base (Automatic Location Identification/Database Management System) used to support 911/E911 services.
- 3.25 BellSouth and TCG shall provide local and toll dialing parity to each other with no unreasonable dialing delays. Dialing parity shall be provided for all originating telecommunications services that require dialing to route a call. BellSouth and TCG shall permit similarly situated telephone exchange service end users to dial the same number of digits to make a local telephone call notwithstanding the identity of the end user's or the called party's telecommunications service provider.
- 3.26 Pursuant to 47 CFR Section 51.617, BellSouth will bill TCG end user common line charges identical to the end user common line charges BellSouth bills its end users.
- 3.27 In general, BellSouth will not become involved in disputes between TCG and TCG's end users over resold services. If a dispute does arise that cannot be settled without the involvement of BellSouth, TCG shall contact the designated service center for resolution. BellSouth will make every effort to assist in the resolution of the dispute and will work with TCG to resolve the matter in as timely a manner as possible. TCG may be required to submit documentation to substantiate the claim.

#### 4 BellSouth's Provision of Services to TCG

- 4.1 TCG agrees that its resale of BellSouth services shall be as follows:
- 4.1.1 No terms and conditions, including use and user restrictions, shall be applicable to the resale of BellSouth's telecommunications services except for a restriction on the resale of cross-class selling and

reasonable, nondiscriminatory and narrowly tailored terms, conditions and limitations in the underlying BellSouth tariffs.

- 4.1.2 Hotel and Hospital PBX services are the only telecommunications services available for resale to Hotel/Motel and Hospital customers, respectively. Similarly, Access Line Service for Customer Provided Coin Telephones is the only local service available for resale to Independent Payphone Provider ("IPP") customers. Shared Tenant Service customers can only be sold those local exchange access services available in BellSouth's A23 Shared Tenant Service Tariff in the states of Florida, Georgia, North Carolina and South Carolina, and in A27 in the states of Alabama, Kentucky, Louisiana, Mississippi and Tennessee.
- 4.1.3 BellSouth reserves the right to periodically audit services purchased by TCG to establish compliance with the terms and conditions set forth above. Such audit shall not occur more than once in a calendar year. TCG shall make any and all records and data available to BellSouth or BellSouth's auditors on a reasonable basis. BellSouth shall bear the cost of said audit.
- 4.1.4 Resold services are subject to the same terms and conditions as are specified for such services when furnished to an individual end user of BellSouth in the appropriate section of BellSouth's tariffs. Specific tariff features (e.g., a usage allowance per month) shall not be aggregated across multiple resold services unless specifically provided for in BellSouth's retail tariffs.
- 4.1.5 Telephone numbers transmitted via any resold service feature are intended solely for the use of the end user of the feature.
- 4.1.6 BellSouth will provide TCG will at least the capability to provide an TCG end user the same experience as BellSouth provides its own end users with respect to all resold services. The capability provided to TCG by BellSouth shall be in accordance with standards or other measurements that are at least equal to the level that BellSouth provides or is required to provide by law or its own internal procedures.

#### 4.2 **CLASS** and Custom Features Requirements

4.2.1 TCG may purchase the entire set of CLASS and custom features and functions, or a subset of any one or any combination of such features,

on an end user-specific basis, without restriction on the minimum or maximum number of lines and features that may be purchased for any one level of service to the extent such restrictions do not apply to BellSouth's retail end users.

# 4.3 Voluntary Federal Customer Financial Assistance Programs

4.3.1 Local telecommunications services provided to low-income subscribers, pursuant to requirements established by the appropriate state regulatory body, include programs such as Voluntary Federal Customer Financial Assistance Program and Link-Up America ("Voluntary Federal Customer Financial Assistance Programs"). When a BellSouth end user eligible for the Voluntary Federal Customer Financial Assistance Program, or other similar state programs, chooses to obtain local service from TCG, BellSouth shall forward available information regarding such end user's eligibility to participate in such programs to TCG, in electronic format in accordance with procedures to be mutually established by the Parties and applicable state and federal law.

# 4.4 Hospitality Service

4.4.1 BellSouth shall provide all blocking, screening, and all other applicable functions available for hospitality lines.

# 4.5 **Blocking Service**

4.5.1 BellSouth shall provide call blocking of 700, 900, and 976 services individually or in any combination upon request, including bill to third party and collect calls from TCG on a line, trunk, or individual service basis at parity with what BellSouth provides its end users.

# 4.6 Routing to Directory Assistance, Operator and Repair Services

- 4.6.1 BellSouth shall make available to TCG the ability to route calls utilizing the customized or compatible signaling protocol:
- 4.6.1.1 Local Directory Assistance calls (411, (NPA) 555-1212) dialed by TCG end users directly to the TCG directory assistance services platform;

- 4.6.1.2 Local operator services calls (0+, 0-) dialed by TCG end users directly to the TCG local operator services platform. Such traffic shall be routed over trunk groups between BellSouth end offices and the TCG local operator services platform, using standard operator services dialing protocols of 0+ or 0-; and
- 4.6.1.3 Repair calls (e.g., 611) dialed by TCG end users directly to the TCG repair center.
- 4.6.2 All routing shall permit TCG end users to dial the same telephone numbers for TCG directory assistance, local operator service and repair that similarly situated BellSouth end users dial for reaching equivalent BellSouth services.
- 4.6.2.1 BellSouth branding is the default service level.
- 4.6.2.2 Unbranding, custom branding, and self branding require TCG to order customized routing for each originating BellSouth end office identified by TCG. Rates for customized routing are set forth in Exhibit C of this Attachment, incorporated herein by this reference.
- 4.6.2.3 Customer branding and self branding require TCG to order dedicated trunking from each BellSouth end office identified by TCG, to either the BellSouth Traffic Operator Position System ("TOPS") or TCG operator service provider. Rates for trunks are set forth in applicable BellSouth tariffs, or Exhibit A of Attachment 2, incorporated herein by this reference.
- 4.6.2.4 Unbranding Unbranded directory assistance and/or operator call processing calls ride common trunk groups provisioned by BellSouth from those end offices identified by TCG to the BellSouth TOPS. These calls are routed to "no announcement."

# 4.7 Busy Line Verification and Emergency Line Interrupt

- 4.7.1 Where BellSouth does not route operator services traffic to TCG's platform, BellSouth shall perform BLV/ELI for TCG on resold BellSouth lines. Where BellSouth routes operator services traffic to TCG's platform, BellSouth shall provide BLV/ELI services when requested by TCG operators.
- 4.8 **Directory Assistance and Operator Services**

- 4.8.1 Where BellSouth provides directory assistance service on behalf of TCG, it shall be at the same level of directory assistance service available to BellSouth end users. If requested by TCG, BellSouth will provide TCG directory assistance service under the TCG brand. Where not technically feasible, such calls will be unbranded.
- 4.8.2 Where BellSouth provides operator services on behalf of TCG, it shall be at the same level of service available to BellSouth end users.

  BellSouth will provide service in accordance with all applicable state requirements for operator services.
- 4.8.3 Upon request, BellSouth agrees to provide TCG operator services branded as an TCG call. Where not technically feasible, such calls will be unbranded.
- 4.8.4 Additionally, BellSouth warrants that such service will provide the following minimum capabilities to TCG end users:
- 4.8.4.1 Instant credit on calls, as provided to BellSouth end users; and
- 4.8.4.2 Routing of calls to TCG when requested via existing Operator Transfer Service ("OTS").

#### 5 Maintenance of Services

- TCG and BellSouth will adopt and adhere to the standards contained in the applicable CLEC Work Center Operational Understanding between TCG and BellSouth dated February 3, 1997, or as amended, incorporated herein by this reference, regarding maintenance and installation of service.
- 5.2 Services resold pursuant to this Attachment 1 shall be maintained by BellSouth.
- 5.3 TCG or its end users may not rearrange, move, disconnect, remove or attempt to repair any facilities owned by BellSouth, other than by connection or disconnection to any interface means used, except with the written consent of BellSouth.
- 5.4 BellSouth will bill TCG for handling troubles that are found not to be in BellSouth's network pursuant to its standard time and material

charges. The standard time and material charges will be no more than what BellSouth charges to its retail end users for the same services.

- 5.5 BellSouth reserves the right to contact TCG's end users on TCG's behalf, if deemed necessary, for maintenance purposes.
- 5.6 BellSouth shall ensure that all BellSouth representatives who receive inquiries regarding TCG services when providing services on behalf of TCG: (i) refer such inquiries to TCG at a telephone number provided by TCG; (ii) provide TCG supplied telephone numbers to callers who inquire about TCG services or products; (iii) do not in any way disparage or discriminate against TCG, or its products or services; and (iv) do not provide information about BellSouth products or services.

# 6 Annoyance Calls

6.1 BellSouth will continue to process calls made to the annoyance call center and will advise TCG when it is determined that annoyance calls are originated from one of its end user's locations. BellSouth shall be indemnified, defended and held harmless by TCG and/or the end user against any claim, loss or damage arising from providing this information to TCG. It is the responsibility of TCG to take the corrective action necessary with its end users who make annoying calls. Failure to do so will result in BellSouth's disconnecting the end user's service pursuant to Attachment 6 of this Agreement, incorporated herein by this reference.

# 7 Line Information Database ("LIDB")

7.1 The Parties' agreement relating to LIDB storage is included in Exhibit A to Attachment 6 of this Agreement, incorporated herein by this reference.

# 8 RAO Hosting

8.1 The Parties' agreement relating to RAO Hosting is included in Exhibit B to Attachment 6 of this Agreement, incorporated herein by this reference.

# 9 Optional Daily Usage File ("ODUF")

- 9.1 The Parties' agreement relating to ODUF is included in Exhibit C to Attachment 6 of this Agreement, incorporated herein by this reference.
- 10 Enhanced Optional Daily Usage File ("EODUF")
- 10.1 The Parties' agreement relating to EODUF is included in Exhibit D of Attachment 6 of this Agreement, incorporated herein by this reference.

#### APPLICABLE DISCOUNTS

The telecommunications services available for purchase by TCG for the purposes of resale to TCG end users shall be available at the following discount off of the retail rate. If TCG cancels an order for telecommunications services for the purposes of resale, any costs incurred by BellSouth in conjunction with the provisioning of that order will be recovered in accordance with the applicable sections of the General Subscriber Services Tariff and the Private Line Service Tariff.

#### **DISCOUNT\***

<u>STATE</u>	RESIDENCE	<b>BUSINESS</b>	CSAs***
ALABAMA	16.3%	16.3%	
FLORIDA	21.83%	16.81%	
GEORGIA	20.3%	17.3%	
KENTUCKY	16.79%	15.54%	
LOUISIANA	20.72%	20.72%	9.05%
MISSISSIPPI	15.75%	15.75%	
NORTH CAROLINA	21.5%	17.6%	
SOUTH CAROLINA	14.8%	14.8%	8.98%
TENNESSEE**	16%	16%	

- \* When TCG provides Resale service in a cross boundary area (areas that are part of the local serving area of another state's exchange) the rates, regulations and discounts for the tariffing state will apply. Billing will be from the serving state.
- \*\* In Tennessee, if TCG provides its own operator services and directory services, the discount shall be 21.56%. TCG must provide written notification to BellSouth within 30 days prior to providing its own operator services and directory services to qualify for the higher discount rate of 21.56%.
- \*\*\* Unless noted in this column, the discount for Business will be the applicable discount rate for CSAs.

# RATES FOR INTERFACE TO OPERATIONAL SUPPORT SYSTEMS

BellSouth has developed and made available the following mechanized systems by which TCG may submit LSRs electronically.

LENS Local Exchange Navigation System

EDI Electronic Data Interface

EDI-PC Electronic Data Interface – Personal Computer

TAG Telecommunications Access Gateway

LSRs submitted by means of one of these interactive interfaces will incur an electronic interface ordering charge as specified in the Table below. Such charges will not be refunded if the order is canceled. An individual LSR will be identified for billing purposes by its Purchase Order Number ("PON"). LSRs submitted by means other than one of these interactive interfaces (mail, fax, courier, etc.) will incur a manual order charge as specified in the table below:

INTERFACE RATES	<u>Electronic</u>	<u>Manual</u>
	Per LSR received from TCG by one	Per LSR received from TCG by
	of the interactive electronic interfaces	means other than one of the
		interactive electronic interfaces
Electronic Interface LSR		
Charge	\$10.89	\$22.00
USOC	SOMEC	SOMAN

Note: In addition to the electronic interface charges, applicable discounted service order and related discounted charges apply per the tariff.

#### DENIAL/RESTORAL ELECTRONIC INTERFACE CHARGE

In the event TCG provides a list of customers to be denied and restored, rather than an LSR, each location on the list will require a separate PON and therefore will be billed as one LSR per location.

Note: Supplements or clarifications to a previously billed LSR will not incur another electronic interface charge.

# EXCLUSIONS AND LIMITATIONS ON SERVICES AVAILABLE FOR RESALE

	Type of	1	AL		FL	(	GA	J	KY	LA		
	Service	Resale?	Discount?									
1	Grandfathered Services (Note 1)	Yes	Yes									
2	Contract Service Arrangements(Note 2)	Yes	Yes									
3	Promotions - > 90 Days(Note 3)	Yes	Yes									
4	Promotions - < 90 Days (Note 3)	Yes	No	Yes	No	Yes	No	No	No	Yes	No	
5	Lifeline/Link Up Services	Yes	Yes	Yes	Yes	Yes	Yes	Note 4	Note 4	Yes	Yes	
6	911/E911 Services	Yes	Yes	Yes	Yes	Yes	Yes	Yes	Yes	No	No	
7	N11 Services	Yes	Yes	Yes	Yes	Yes	Yes	No	No	No	No	
8	AdWatch <sup>SM</sup> Svc (See Note 5)	Yes	No									
9	MemoryCall <sup>®</sup> Service	Yes	No									
10	Mobile Services	Yes	No									
	Federal Subscriber Line Charges	Yes	No									
12	Non-Recurring Charges	Yes	Yes									
13	Customer Line Charge – Number Portability	Yes	No									

Type of		I	MS	]	NC	;	SC	TN		
	Service	Resale?	Discount?	Resale?	Discount?	Resale?	Discount?	Resale?	Discount?	
1	Grandfathered Services (Note 1)	Yes	Yes	Yes	Yes	Yes	Yes	Yes	Yes	
2	Contract Service Arrangements	Yes	Yes	Yes	Yes	Yes	Yes	Yes	Yes	
3	Promotions - > 90 Days(Note 3)	Yes	Yes	Yes	Yes	Yes	Yes	Yes	Note 6	
4	Promotions - < 90 Days (Note 3)	Yes	No	Yes	No	Yes	No	No	No	
5	Lifeline/Link Up Services	Yes	Yes	Yes	Yes	Yes	Yes	Yes	Note 4	
6	911/E911 Services	Yes	Yes	Yes	Yes	Yes	Yes	Yes	Yes	
7	N11 Services	No	No	No	No	Yes	Yes	Yes	Yes	
8	AdWatch <sup>SM</sup> Svc (See Note 5)	Yes	No	Yes	No	Yes	No	Yes	No	
9	MemoryCall <sup>®</sup> Service	Yes	No	Yes	No	Yes	No	Yes	No	
10	Mobile Services	Yes	No	Yes	No	Yes	No	Yes	No	
11	Federal Subscriber Line Charges	Yes	No	Yes	No	Yes	No	Yes	No	
12	Non-Recurring Charges	Yes	Yes	Yes	Yes	Yes	Yes	Yes	No	
13	Customer Line Charge – Number Portability	Yes	No	Yes	No	Yes	No	Yes	No	

#### **Applicable Notes:**

- 1 **Grandfathered services** can be resold only to existing subscribers of the grandfathered service.
- 2 (Georgia) CSAs are available for resale at the same terms and conditions offered to BellSouth's customers.

- 3 Where available for resale, **promotions** will be made available only to customers who would have qualified for the promotion had it been provided by BellSouth directly.
- 4 **Lifeline/Link Up** services may be offered only to those subscribers who meet the criteria that BellSouth currently applies to subscribers o these services. In Kentucky, TCG is responsible for funding its own Lifeline and Link Up benefit. In Tennessee, TCG shall purchase BellSouth's Message Rate Service at the stated tariff rate, less the wholesale discount. TCG must further discount the wholesale Message Rate Service to Lifeline customers with a discount which is no less than the minimum discount that BellSouth now provides. TCG is responsible for recovering the Subscriber Line Charge from the National Exchange Carriers Association interstate toll settlement pool just as BellSouth does today. The maximum rate that TCG may charge for Lifeline Service shall be capped at the flat retail rate offered by BellSouth.
- 5 AdWatch<sup>SM</sup> Service is tariffed as BellSouth<sup>®</sup> AIN Virtual Number Call Detail Service.
- 6 In Tennessee, long-term **promotions** (offered for more than ninety (90) days) may be obtained at one of the following rates:
  - (a) the stated tariff rate, less the wholesale discount;
    - (b) the promotional rate (the promotional rate offered by BellSouth will not be discounted further by the wholesale discount rate)

Customized routing, per unique line class code, per request, per switch	USOC	Kentucky
NRC	USRCR	\$229.65
NRC – Manual Service Order		

#### BELLSOUTH / TCG RATES ODUF/EODUF KENTUCKY

									RATES					OSS	RATES		
								Nonr	ecurring		ecurring connect	Svc Order Submitted Elec per LSR	Svc Order Submitted Manually per LSR	Incremental Charge - Manual Svc Order vs. Electronic-1st		Electronic-	Incremental Charge - Manual Svc Order vs. Electronic-Disc Add'I
CATEGORY	NOTES	RATE ELEMENT	Interim	Zone	BCS	USOC	Rec	First	Add'l	First	Add'l	SOMEC	SOMAN	SOMAN	SOMAN	SOMAN	SOMAN
DUF/EDOUF	/CMDS/CNAM	-Resale															
	ENHANCED C	PTION DAILY USAGE FILE (EODUF)*															
		EODUF: Message Processing, per message				N/A	\$0.253134										
	ORTIONAL DA	 AILY USAGE FILE (ODUF)*		-													
	OF HONAL DA	ODUF: Recording, per message		1		N/A	\$0.0000152			-	1		-				-
		ODUF: Message Processing, per message		+		N/A	\$0.0000132										
		ODUF: Message Processing, per Magnetic Tape provisioned				N/A	\$48.78										
		ODUF: Data Transmission (CONNECT:DIRECT), per message				N/A	\$0.00010785										
	It is the intent	I of the Parties that where applicable state commissions ha	ve approve	ed rates	s for netw	ork eleme	ents and other se	rvices set fo	orth in this Ag	reement as o	of the date he	reof, such rat	tes have bee	n included this	exhibit, unless	otherwise a	greed to by t
	*interim	1							1			1					Ī ,

Version 2Q01: 06/15/01

# **ATTACHMENT 2**

# **NETWORK ELEMENTS AND COMBINATIONS**

# **TABLE OF CONTENTS**

1.	INTRODUCTION	3							
2.	NETWORK ELEMENTS AND COMBINATIONS	3							
3.	LOCAL LOOPS	10							
294.	. NETWORK INTERFACE DEVICE ("NID")	32							
5.	SUBLOOPS	34							
6.	SWITCHING CAPABILITIES	43							
7.	OPERATOR SERVICE AND DIRECTORY ASSISTANCE SERVICE	49							
8.	INTEROFFICE TRANSMISSION FACILITIES	59							
9.	SIGNALING NETWORKS AND CALL-RELATED DATABASES	65							
10.	DIRECTORY ASSISTANCE DATABASE SERVICE	73							
11.	SERVICE MANAGEMENT SYSTEM	75							
12.	TRUNK INTERFACE REQUIREMENTS	76							
EXI	EXHIBIT A, RATES								
EYI	HIRIT R CALLING NAME DELIVERY (CNAM) DATARASE SERVICES								

### **NETWORK ELEMENTS AND COMBINATIONS**

#### 1. Introduction

- 1.1 This Attachment sets forth the Network Elements and Combinations that BellSouth agrees to offer to TCG in accordance with its obligations under Section 251(c)(3) of the Act. The specific terms and conditions that apply to the Network Elements and Combinations are described below in this Attachment 2. The prices for the Network Elements and Combinations are set forth in Exhibit A of this Attachment 2.
- 1.2 BellSouth agrees to provide to TCG access to and TCG agrees to utilize Network Elements and Combinations in accordance with effective rules and regulations of the FCC or Commission. The Parties further agree that should such rules and regulations become vacated or stayed, that the Parties shall conform this Attachment 2 accordingly.

#### 2. Network Elements and Combinations

- Network Element is defined to mean a facility or equipment used in the provision of a telecommunications service. Such term may include, but is not limited to, features, functions, and capabilities that are provided by means of such facility or equipment, including but not limited to, subscriber numbers, databases, signaling systems, and information sufficient for billing and collection or used in the transmission, routing, or other provision of a telecommunications service. BellSouth offers access to the following Network Elements: local loops; network interface devices; subloops; switching capabilities; interoffice transmission facilities; operations support systems functions; signaling networks; access to call-related databases; and service management systems, as set forth in this Attachment 2. BellSouth shall offer operator services and directory assistance pursuant to the rates, terms and conditions contained within this Attachment.
- 2.2 BellSouth shall provide to TCG for the provision of a telecommunications service, non-discriminatory access to Network Elements at any technically feasible point on terms and conditions that are just, reasonable, and non-discriminatory in accordance with the terms and conditions of the Agreement.
- 2.3 BellSouth will permit TCG to interconnect TCG's facilities or facilities provided to TCG by an ILEC or by third parties with each of BellSouth's Network Elements at any point designated by TCG that is technically feasible. Any request by TCG to interconnect at a point not previously

established (i) in accordance with the terms of the Agreement or (ii) under any arrangement BellSouth may have with another telecommunications carrier, shall be subject to the process set forth in Attachment 10 of this Agreement, incorporated herein by this reference.

- 2.4 BellSouth will provide Network Elements and Combinations to TCG via a standard interface that allows the Network Elements and Combinations to operate within the appropriate technical specification unless another technically feasible interface is agreed to by the Parties. TCG, at its option, may designate other interfaces using the process set forth in Attachment 10 of this Agreement, incorporated herein by this reference.
- 2.5 TCG may use one or more Network Elements and Combinations to provide to itself, its affiliates and to TCG end users any feature, function, capability or service option that such Network Elements and Combinations are technically capable of providing or any feature, function, capability or service option that is described in the Telcordia and other industry standard technical references.
- In addition to Combinations furnished by BellSouth to TCG hereunder, BellSouth shall permit TCG to combine any Network Element or Network Elements provided by BellSouth with another Network Element, other Network Elements or Access Services obtained from BellSouth or with compatible network components provided by TCG or provided by third parties to TCG to provide telecommunications services to TCG, its affiliates and to TCG end users.
- 2.7 Except upon request by TCG, BellSouth shall not separate requested Network Elements that BellSouth currently combines.
- 2.7.1 Currently Combined Network Elements are defined as Network Elements that BellSouth ordinarily combines in its own network in the manner in which they are typically combined even if the particular Network Elements being ordered are not actually physically connected at the time the order is placed. To the extent TCG orders combinations of network elements that are new, not actually physically connected in BellSouth's network at the time the order is being placed, BellSouth shall combine such network elements for TCG at the rates set forth in Exhibit A, incorporated herein by reference, and consistent with the Kentucky Commission's Order in Case 2000-465. To the extent TCG seeks to obtain other Combinations BellSouth ordinarily combines in its network which have not been specifically priced by the Commission when purchased in combined form, TCG may purchase such Combinations at the sum of the stand-alone rates. TCG may pursue

the bona fide request process set forth in Attachment 10 to seek a different rate.

- 2.8 For each Network Element, BellSouth shall provide a demarcation point (e.g., an interconnection point at a digital signal cross connect or light guide cross connect panel or a main distribution frame) and, if necessary, access to such demarcation point, which TCG agrees is suitable. However, where BellSouth provides Combinations to TCG, BellSouth may provide the existing interconnections and no demarcation point shall exist between the combined Network Elements.
- 2.9 The recurring and nonrecurring rates set forth in Exhibit A of this Attachment 2 are for Currently Combined Network Elements for new, which is defined as typically combined and not actually physically connected in BellSouth's network at the time the order is being placed, and those combinations that are actually physically connected at the time the order is placed. On an interim basis, for those Currently Combined Network Elements where the particular elements being ordered are not actually physically connected at the time the order is placed, the nonrecurring charge for such Currently Combined Network Elements shall be the sum of the stand-alone nonrecurring charges of the individual Network Elements which make up the combination, and the nonrecurring combining charge, consistent with the Kentucky Commission's Order in Case 2000-465. These rates are interim. subject to true-up, pursuant to the Commission's Order in Case No. 2000-465. Upon the Commission's determination of non-recurring rates, TCG and BellSouth will amend this agreement to incorporate said rates.

# 2.9.1 Combination Offerings

- 2.9.1.1 2-wire voice grade port, voice grade loop, unbundled end office switching, unbundled end office trunk port, common transport per mile per MOU, common transport facilities termination, tandem switching, and tandem trunk port.
- 2.9.1.2 2-wire voice grade Coin port, voice grade loop, unbundled end office switching, unbundled end office trunk port, common transport per mile per MOU, common transport facilities termination, tandem switching, and tandem trunk port.
- 2.9.1.3 2-wire voice grade DID port, voice grade loop, unbundled end office switching, unbundled end office trunk port, common transport per mile per MOU, common transport facilities termination, tandem switching, and tandem trunk port.

- 2.9.1.4 2-wire CENTREX port, voice grade loop, unbundled end office switching, unbundled end office trunk port, common transport per mile per MOU, common transport facilities termination, tandem switching, and tandem trunk port.
- 2.9.1.5 2-wire ISDN Basic Rate Interface, voice grade loop, unbundled end office switching, unbundled end office trunk port, common transport per mile per MOU, common transport facilities termination, tandem switching, and tandem trunk port.
- 2.9.1.6 4-wire ISDN Primary Rate Interface, DS1 loop, unbundled end office switching, unbundled end office trunk port, common transport per mile per MOU, common transport facilities termination, tandem switching, and tandem trunk port.
- 2.9.1.7 4-wire DS1 Trunk port, DS1 Loop, unbundled end office switching, unbundled end office trunk port, common transport per mile per MOU, common transport facilities termination, tandem switching, and tandem trunk port.
- 2.9.1.8 4-wire DS1 Loop with normal serving wire center channelization interface, 2-wire voice grade ports (PBX), 2-wire DID ports, unbundled end office switching, unbundled end office trunk port, common transport per mile per MOU, common transport facilities termination, tandem switching, and tandem trunk port.
- 2.10 Attachment 2 of this Agreement describes the Network Elements that TCG and BellSouth have identified as of the Effective Date of this Agreement and are not exclusive. Either Party may identify additional or revised Network Elements as necessary to improve services to end users, to improve network or service efficiencies or to accommodate changing technologies, or end user demand. Upon BellSouth's offering of a new or revised Network Element, BellSouth shall notify TCG of the existence of and the technical characteristics of the new or revised Network Element. Upon TCG's identification of a new or revised Network Element, it shall make a request pursuant to Attachment 10 of this Agreement, incorporated herein by this reference.

## 2.11 Special Access Conversions

2.11.1 TCG may not convert special access services to combinations of loop and transport network elements, whether or not TCG self-provides its

entrance facilities (or obtains entrance facilities from a third party), unless, TCG uses the combination to provide a significant amount of local exchange service, in addition to exchange access service, to a particular customer. To the extent TCG requests to convert any special access services to combinations of loop and transport network elements at UNE prices, TCG shall provide to BellSouth a written letter, pursuant to the notices requirement as set forth in Section 17of the General Terms and Conditions, certifying that TCG is providing a significant amount of local exchange service (as described in this Section) over such combinations.

- 2.11.2 The certification letter shall indicate under what local usage option TCG seeks to qualify for conversion of special access circuits. TCG shall be automatically deemed to be providing a significant amount of local exchange service over such combinations if it certifies that they are meeting one of the following options:
- 2.11.3 TCG certifies that it is the exclusive provider of an end user's local exchange service. The loop-transport combinations must terminate at TCG's collocation arrangement in at least one BellSouth central office. This option does not allow loop-transport combinations to be connected to BellSouth's tariffed services. Under this option, TCG is the end user's only local service provider, and thus, is providing more than a significant amount of local exchange service. TCG can then use the loop-transport combinations that serve the end user to carry any type of traffic, including using them to carry 100% interstate access traffic; or
- 2.11.4 TCG certifies that it provides local exchange and exchange access service to the end user customer's premises and handles at least one third of the end user customer's local traffic measured as a percent of total end user customer local dialtone lines; and for DS1 circuits and above, at least 50% of the activated channels on the loop portion of the loop-transport combination have at least 5% local voice traffic individually, and the entire loop facility has at least 10% local voice traffic. When a loop-transport combination includes multiplexing, each of the individual DS1 circuits must meet this criteria. The loop-transport combination must terminate at TCG's collocation arrangement in at least one BellSouth central office. This option does not allow loop-transport combinations to be connected to BellSouth tariffed services; or
- 2.11.5 The requesting carrier certifies that at least 50% of the activated channels on a circuit are used to provide originating and terminating local dialtone service and at least 50% of the traffic on each of these local dialtone channels is local voice traffic, and that the entire loop

facility has at least 33% local voice traffic. When a loop-transport combination includes multiplexing, each of the individual DS1 circuits must meet this criteria. This option does not allow loop-transport combinations to be connected to BellSouth's tariffed services. Under this option, collocation is not required. TCG does not need to provide a defined portion of the end user's local service, but the active channels on any loop-transport combination, and the entire facility, must carry the amount of local exchange traffic specified in this option.

- 2.11.6 In addition, there may be extraordinary circumstances where TCG is providing a significant amount of local exchange service, but does not qualify under any of the three options set forth in Section 2.11. In such case, TCG may petition the FCC for a waiver of the local usage options set forth herein. If a waiver is granted, then upon TCG's request the Parties shall amend this Agreement to the extent necessary to incorporate the terms of such waiver for such extraordinary circumstance.
- 2.11.7 BellSouth may, at its sole expense, audit TCG records in order to determine TCGs compliance with the local usage options set forth above. All audits shall be conducted by a third party independent auditor, and TCG and the FCC shall be given thirty (30) days written notice of scheduled audit. Such audit shall occur no more than one time in a calendar year, unless results of an audit find noncompliance with the significant amount of local exchange service requirement. In the event of noncompliance, TCG shall reimburse BellSouth for the cost of the audit. If, based on its audits, BellSouth concludes that TCG is not providing a significant amount of local exchange traffic over the combinations of loop and transport network elements. BellSouth may file a complaint with the appropriate Commission, pursuant to the dispute resolution process as set forth in the Interconnection Agreement. In the event that BellSouth prevails, BellSouth may convert such combinations of loop and transport network elements to special access services and may seek appropriate retroactive reimbursement from TCG.
- 2.11.8 The Parties further acknowledge that on a going forward basis, TCG may purchase additional special access service under BellSouth's applicable tariffs and convert such special access circuits to EELs, pursuant to the terms of this Agreement, subject to such circuits meeting the local usage options of this Section 2.11.
- 2.11.9 When an existing special access service circuit employed by TCG is converted to Network Elements and/or Combination, BellSouth shall not disconnect and re-connect the elements. When combinations of

loop and transport network elements include multiplexing, each of the individual DS1 circuits must meet the above criteria.

#### 2.11.10 Conversion of Service As Is

2.11.10.1 TCG may request conversion of existing retail services to non-switched combinations of unbundled network elements by submitting an LSR or a conversion spreadsheet, provided by BellSouth, to the LCSC for record changes. For the conversion of retail services to switched combinations, TCG may request such conversions on a single LSR for all services billed under the same Account Telephone Number or master billing account. TCG may consolidate onto a single LSR, up to four end user accounts to a single Account Telephone Number where the accounts are for the same end user and are the same type and end user location. BellSouth will project manage conversions of fifteen (15) or more lines.

#### 2.12 Standards for Network Elements

- 2.12.1 BellSouth shall comply with the requirements set forth in the technical references, as well as any performance or other requirements identified in this Agreement, to the extent that they are consistent with the greater of BellSouth's actual performance or applicable industry standards.
- 2.12.2 If one or more of the requirements set forth in this Agreement are in conflict, the parties shall mutually agree on which requirement shall apply. If the parties cannot reach agreement, the dispute resolution process set forth in Section 16 of the General Terms and Conditions of this Agreement, incorporated herein by this reference, shall apply.
- 2.12.3 The quality of the Network Elements as well as the quality of the access to said Network Elements that BellSouth provides to TCG shall be, to the extent technically feasible, at least equal to that which BellSouth provides to itself. Detailed performance standards and measurements for Network Elements are set forth in Attachment 9 of this Agreement, incorporated herein by this reference.
- 2.12.4 Except as otherwise specified by law, BellSouth shall not impose any limitations, restrictions or requirements on requests for or use of Network Elements or Combinations that would impair the ability of TCG to offer a telecommunications service in the manner TCG intends, provided such use does not impede or impair the use of BellSouth's network by BellSouth or any other telecommunications carrier utilizing said network.

## 3. Local Loops

### 3.1 Definition

- 3.1.1 The local loop network element ("Loop(s)") is defined as a transmission facility between a distribution frame (or its equivalent) in BellSouth's central office and the loop Demarcation Point at an end user's premises, including inside wire owned by BellSouth. The local loop network element includes all features, functions, and capabilities of such transmission facilities, including dark fiber and attached electronics (except those used for the provision of advanced services, such as Digital Subscriber Line Access Multiplexers) and line conditioning.
- The provisioning of service to TCG will require cross-office cabling and cross-connections within the central office to connect the loop to a local switch or to other transmission equipment in Collocation Space. These cross-connects are not considered part of the loop. The purchase of such cross-connects shall be pursuant to Attachment 4, incorporated herein by this reference.
- 3.3 Line Conditioning. The rates for line conditioning shall be as set forth in Exhibit A of this Attachment 2 incorporated herein by this reference. BellSouth shall condition lines required to be unbundled wherever TCG requests, whether or not BellSouth offers advanced services to the end user on that loop.
- 3.3.1 Line conditioning is defined as the removal from the loop of any devices that may diminish the capability of the loop to deliver high-speed switched wireline telecommunications capability, including xDSL service. Such devices include, but are not limited to, bridge taps, low pass filters, and range extenders.
- 3.3.2 In so far as it is technically feasible, BellSouth shall test and report trouble for all the features, functions and capabilities of conditioned lines, and may not restrict testing to voice-transmission only.
- 3.3.3 If an TCG order for a local loop is cancelled or modified by TCG or an TCG end-user, and the cancellation or modification is not caused by BellSouth, TCG will compensate BellSouth costs incurred by BellSouth for provisioning or accommodating the modification of the local loop, unless such costs are already being recovered through approved rates. TCG may charge BellSouth order modification or cancellation charges using the same rates and conditions as BellSouth utilizes for assessing such charges to TCG, if the modification or cancellation is caused by BellSouth.

- 3.4 Order Coordination (OC) allows BellSouth and TCG to coordinate the installation of the SL2 Loops, Unbundled Digital Loops (UDL) and other Loops where OC may be purchased as an option. OC for physical conversions will be scheduled by BellSouth during normal business hours on a committed due date. OC will be provided in accordance with the chart set forth below.
- As a chargeable option on all loops except unbundled copper loop ("UCL"), and is billed in addition to the OC charge. BellSouth will offer Order Coordination Time Specific ("OC-TS"). This will allow TCG the ability to specify the time that the coordinated conversion takes place. The OC-TS charge for orders due on the same day at the same location will be applied on a per appropriate local service request basis.

	Order Coordination (OC)	Order Coordination – Time Specific (OC-TS)	Test Points	DLR	Charge for Dispatch and Testing if No Trouble Found
SL-1	Chargeable Option	Chargeable Option	Not available	Chargeable Option – ordered as Engineering Information Document	Charged for Dispatch inside and outside Central Office
SL-2	Included	Chargeable Option	Included	Included	Charged for Dispatch outside Central Office
Unbundled Digital Loop	Included	Chargeable Option (except on Universal Digital Channel)	Included (where appropriate)	Included	Charged for Dispatch outside Central Office
Unbundled Copper Loop	Chargeable in accordance with Section 2	Not available	Included	Included	Charged for Dispatch outside Central Office

For UVL-SL1 and UCLs, TCG must order and will be billed for both OC and OC-TS if requesting OC-TS.

3.6 Unbundled Voice Loops (UVL) may be provisioned using any type of facility that will support voice grade services. This may include loaded copper, non-loaded copper, digital loop carrier systems, fiber or a

combination of any of these facilities. BellSouth will offer UVL in two different service levels - Service Level One (SL1) and Service Level Two (SL2).

- 3.6.1 Unbundled Voice Loop SL1 (UVL-SL1) loops are 2-wire loop start circuits, will be non-designed, and will not have remote access test points. OC will be offered as a chargeable option on SLI loops when reuse of existing facilities has been requested by TCG. TCG may also order OC-TS when a specified conversion time is requested. OC-TS is a chargeable option for any coordinated order and is billed in addition to the OC charge. An Engineering Information (EI) document can be ordered as chargeable option. The EI document provides loop make up information which is similar to the information normally provided in a Design Layout Record. Upon issuance of a non-coordinated order in the service order system, SL1 loops will be activated on the due date in the same manner and time frames that BellSouth normally activates POTS-type loops for its customers.
- 3.6.2 BellSouth will offer unbundled voice-grade loops ("UVL") Service Level Two ("SL2"). SL2 loops shall have test points, will be designed with a design layout record ("DLR") provided to TCG, and will be provided with order coordination ("OC"). The OC feature will allow TCG to coordinate the installation of the loop with the disconnect of an existing end user's service and/or number portability service. In these cases, BellSouth will perform the order conversion with standard order coordination at its discretion during normal work hours.
- TCG will be responsible for isolating troubles on SL2 loops. Once TCG has isolated a trouble to the BellSouth provided loop, TCG will issue a trouble report to BellSouth on the loop. BellSouth will take the actions necessary to repair the loop if trouble actually exists. BellSouth will repair these loops in the same time frames that BellSouth repairs similarly situated loops to its end users.
- 3.6.4 If TCG reports a trouble on SL2 loops and no trouble actually exists, BellSouth will charge TCG for any dispatching and testing (outside the central office) required by BellSouth in order to confirm the loop's working status.
- 3.6.5 BellSouth will also offer unbundled digital loops ("UDL"). They will be designed, will be provisioned with test points (where appropriate), and will come standard with Order Coordination and a DLR.
- 3.6.6 TCG will be responsible for isolating troubles on UDL. Once TCG has isolated a trouble to the BellSouth provided loop, TCG will issue a trouble report to BellSouth on the loop. BellSouth will take the actions

necessary to repair the loop if a trouble actually exists. BellSouth will repair these loops in the same time frames that BellSouth repairs similarly situated loops to its end users.

- 3.6.7 If TCG reports a trouble on a UDL and no trouble actually exists,
  BellSouth will charge TCG for any dispatching and testing (outside the
  central office) required by BellSouth in order to confirm the loop's
  working status.
- In addition to the UVLs and UDLs, BellSouth shall make available an UCL. The UCL will be a copper twisted pair loop that is unencumbered by any intervening equipment (e.g., filters, load coils, range extenders, digital loop carrier, or repeaters). The UCL will be offered in two versions short and long. A short UCL (18 kft or less) will be provisioned according to Resistance Design parameters. The long UCL (beyond 18kft) will be used when TCG wants to condition copper loops longer than 18kft by removing load coils and other intervening equipment. BST will only ensure electrical continuity and balance relative to tip and ring on UCLs.
- 3.6.9 The UCL will be a designed circuit, with or without conditioning, provisioned with a test point and come standard with a DLR. OC will be offered as a chargeable option on all UCL loops. OC-TS will not be offered on UCLs.
- 3.6.10 The UCL is a dry copper loop and is not intended to support any particular telecommunications service. TCG may use the UCL loop for a variety of services, including xDSL (e.g., ADSL and HDSL) services, by attaching appropriate terminal equipment of TCG's choosing. TCG will determine the type of service that will be provided over the loop.
- 3.6.11 Because the UCL shall be an unbundled loop offering that is separate and distinct from BellSouth's ADSL and HDSL capable loop offerings, TCG agrees that BellSouth's UCL loop will not be held to the service level and performance expectations that will apply to its ADSL and HDSL unbundled loop offerings. BellSouth shall only be obligated to maintain copper continuity and provide balance to ground relative to tip and ring on UCL.
- The UCL shall be provided to TCG in accordance with BellSouth's applicable industry standards.

## 3.7 Provisioning and Coordinated Cutovers

3.7.1 Section 3.7 contains the initial coordination procedures that the Parties agree to follow when TCG orders and BellSouth provisions the

conversion of active BellSouth retail end users to a service configuration by which TCG will serve such end users by unbundled Loops and number portability (hereinafter referred to as "Hot Cuts"). Both Parties agree that these procedures may need to be refined or augmented if necessary as experience in ordering and provisioning Hot Cuts is gained, and they further agree to implement the improvement procedure provided in Section 3.7.4 below.

- 3.7.1.1 Except as otherwise agreed by the Parties, the time intervals for Hot Cuts shall be monitored and shall conform to the performance standards and consequences for failure to meet the specified standards as reflected in Attachment 9 of this Agreement, which is incorporated herein by this reference.
- 3.7.1.2 The following coordination procedures shall apply when BellSouth retail service is being converted to service to be provided by TCG utilizing a SL2 local loop (as that term is defined in Section 3.7.3.1.3 below) provided by BellSouth to TCG with SPNP or PNP (as these two acronyms are defined in Attachment 5, incorporated herein by this reference).
- 3.7.1.3 TCG shall order Services and Elements as set forth in this Attachment 2 and BellSouth shall provide a Firm Order Confirmation ("FOC") (as that term and acronym are defined in Attachment 7, incorporated herein by this reference).
- 3.7.2 Ordering
- 3.7.2.1 TCG shall request Hot Cuts from BellSouth by delivering to BellSouth a valid Local Service Request ("LSR") using BellSouth's ordering interfaces described in Attachment 7 to this Agreement, incorporated herein by this reference. TCG may specify a Due Date or Frame Due Time, as defined below, at any time, including twenty-four (24) hours a day and seven (7) days a week. TCG shall specify whether its service order is to be provisioned by BellSouth as either: (a) Order Coordination ("OC"); or (b) Order Coordination—Time Specific ("OC-TS"). OC shall mean the type of service order used by TCG to request that BellSouth provision a Hot Cut on the particular calendar date as specified on the LSR and confirmed on the FOC as set forth in Section 3.7.2.3 below, at any time during that day, referred to in this Section as the "Due Date." OC-TS shall mean the type of service order used by TCG to request that BellSouth provision a Hot Cut on the particular day returned on the FOC as set forth in Section 3.7.2.3 below and at the particular time specified on the FOC, referred to in this Section as the "Frame Due Time." TCG shall pay the appropriate rate for either OC or OC-TS as set forth in Attachment 2. TCG will be

billed and will pay overtime for conversions requested and occurring outside of BellSouth's normal hours of operation as defined in Section 3.7.2.2 below.

- 3.7.2.1.1 Until such time as BellSouth's systems can deliver the requested frame due time on the FOC as set forth above, TCG shall rely on the time requested on the LSR.
- 3.7.2.2 For purposes of this Section, BellSouth's normal hours of operation for personnel performing physical wire work are defined as follows:
- 3.7.2.2.1 Monday Friday: 8:00 a.m. –5:00 p.m. (Excluding Holidays) (Resale/UNE non-coordinated, coordinated orders and order coordination-time specific)
- 3.7.2.2.2 Saturday: 8:00 a.m. 5:00 p.m. (Excluding Holidays) (Resale/UNE non-coordinated orders)
- 3.7.2.2.3 The above hours are defined as the time of day where the work is being performed.
- 3.7.2.2.4 Normal hours of operation for the various BellSouth centers supporting ordering, provisioning and maintenance are as set forth in Attachment 7 and incorporated herein by this reference. Normal hours of operation for the BellSouth centers providing TCG support will be equal to the hours of operation that BellSouth provisions services to its affiliates, end users, and other CLECs.
- 3.7.2.2.5 It is understood and agreed that BellSouth technicians involved in provisioning service to TCG may work shifts outside of BellSouth's regular working hours as defined in Section 3.7.2.2 above (e.g., the employee's shift ends at 7:00 p.m. during daylight savings time). To the extent that TCG requests that work necessarily required in the provisioning of service to be performed outside BellSouth's normal hours of operation and that work is performed by a BellSouth technician during his or her scheduled shift such that BellSouth does not incur any additional costs in performing the work on behalf of TCG, BellSouth will not assess TCG additional charges beyond the rates and charges specified in this Agreement.
- 3.7.2.2.6 TCG will not be assessed overtime charges where BellSouth elects to perform a coordinated hot cut outside of BellSouth's normal hours of operation. However, TCG will pay overtime charges subject to the provisions of Section 3.7.2.2.5 above, where TCG requests a time specific conversion which based on the completion intervals outlined in Section 3.7.3.6 requires BellSouth to complete the conversion outside

of BellSouth's normal hours of operation. BellSouth normal hours of operation are defined in Section 3.7.2.2 above of this Attachment 2 as well as Attachment 7, incorporated herein by this reference.

- 3.7.2.2.7 Upon receipt of the LSR, BellSouth's Operational Support System (hereinafter "BellSouth's OSS") shall examine the service order to determine whether it contains all the information necessary for BellSouth to process the service order. BellSouth shall review the information provided on the LSR and identify and reject any errors contained in the information provided by TCG for the current view of the LSR.
- 3.7.2.2.8 BellSouth shall provide TCG real-time, electronic access to its LFACS system in the pre-ordering phase to allow TCG (1) to access loop makeup in accordance with Attachment 2 incorporated herein by this reference and (2) to validate its connecting facility assignments (CFA) prior to the issuance of an LSR. Implementation of such shall be determined by the current Change Control Process Guidelines outlined in Attachment 7. However, BellSouth commits that the CFA LFACS feature will be included in release 10.0 unless an alternative release delivery is mutually agreed to by both parties.
- 3.7.2.2.9 If BellSouth does not deliver CFA LFACS access as outlined in Section 3.7.2.2.8 above, BellSouth will waive OCTS charges for any time specific conversions where a post FOC CFA conflict occurs until such time as BellSouth provides CFA LFACS access as outlined in Section 3.7.2.2.8 above. Upon facility assignment validation by TCG and upon receipt of TCG's LSR, BellSouth may issue clarifications to FOCs (Post-FOC Clarification) if BellSouth determines that a connecting facility assignment ("CFA") assigned on an TCG LSR is in conflict with BellSouth records.
- 3.7.2.2.10 Both parties agree that post FOC clarifications should not occur, provided TCG checks the status of the CFA utilizing the real-time preorder LFACS access, as referenced in Section 3.7.2.2.8 above, prior to the issuance of an LSR, and BellSouth completes disconnect orders in a timely manner through updating its own CFA database and performing the required physical work. BellSouth and TCG will investigate and address adverse trends of post FOC clarifications via the process improvement mechanism outlined in Section 3.7.4 below.
- 3.7.2.2.11 BellSouth and TCG will work cooperatively to ensure data base integrity is achieved between TCG and BellSouth CFA assignments. This cooperative effort will include at a minimum: (1) TCG ensuring that its processes support data base integrity, e.g., timely issuance of disconnects, proper assigning of facilities pending on canceled LSRs,

and use of information provided by BellSouth to allow TCG to identify and synchronize such data base; and (2) BellSouth will ensure that it processes TCG requests for cancellation of local service requests in a time frame that allows TCG to accurately maintain its CFA records. Until such time BellSouth provides LFACS access to TCG in accordance with Section 3.7.2.2.8 above, BellSouth agrees to continue processing disconnects to correct CFA data base discrepancies via a BellSouth provided spread sheet. Once access to LFACS is provided to TCG, in accordance with Section 3.7.2.2.8 above, TCG agrees to submit individual LSRs to correct data base discrepancies and will discontinue using the spread sheet method unless the parties mutually agree otherwise.

- 3.7.2.2.12 BellSouth will provide TCG with data base information via the BellSouth Interconnection Services website at weekly intervals and BellSouth and TCG will work jointly to identify and resolve any discrepancies between BellSouth and TCG databases containing the CFA assignments.
- 3.7.2.3 Firm Order Commitment ("FOC")
- 3.7.2.3.1 Pursuant to Section 3.7.2.1 above, for purposes of this Section, a "Firm Order Commitment" or "FOC" is a notification from BellSouth to TCG that a service order is valid and error free and that BellSouth has committed to provision the service order on the date specified on the LSR and confirmed on the FOC and or on the date and time specified on the LSR and confirmed on the FOC for time specific conversions. BellSouth's committed due date is the date BellSouth strives to deliver service but is not a guaranteed date and may be altered due to facility or manpower shortages and acts of God.
- 3.7.2.3.2 For the initial LSR, BellSouth should not provide TCG with either a request for clarification or a reject message after BellSouth provides TCG a FOC, except as outlined in Section 3.7.2.2.9 above. Supplemental LSRs must be submitted via the method utilized to submit the original LSR e.g. mechanized or manual unless conditions warrant otherwise and mutually agreed to by both parties.
- 3.7.2.3.3 BellSouth's measurement of FOC/reject performance as stated in Section 3.7.2.3.1 above will be set forth in Attachment 9, incorporated herein by this reference.
- 3.7.3 Provisioning
- 3.7.3.1 Either party shall notify the other as soon as it becomes aware of any jeopardy condition which may arise that would jeopardize BellSouth's

committed due date or OC-TS, as applicable, of providing service to TCG.

- 3.7.3.1.1 Upon receipt of the FOC pursuant to Section 3.7.2.3.1, TCG shall notify the customer of the Due Date and or Due Time (OC-TS order). Either party shall notify the other party immediately if either party becomes unable to make the Hot Cut at the Due Time and / or on the Due Date specified. New scheduled due dates and times shall be within BellSouth's normal hours of operations unless mutually agreed to by both parties.
- 3.7.3.1.2 Excluding facility shortages, acts of God or unforeseen force shortages, if BellSouth changes the date of a conversion from the date returned on the FOC, the new due date will be no greater than three (3) business days from the original requested date.
- 3.7.3.1.3 In the event BellSouth does not complete a conversion on the date returned on the FOC or does not complete a time specific conversion as requested due solely to BellSouth reasons, the following circumstances shall occur: (a) BellSouth shall document the order as a Missed Appointment pursuant to the appropriate service quality measurement outlined in Attachment 9 and incorporated herein by this reference and (b) TCG will not re-negotiate nor consider a change in due date and or due time as a re-negotiation; and (c) TCG will advise BellSouth to proceed as necessary to complete the cut; and BellSouth will not bill OCTS charges and TCG will not be required to pay for OCTS where a missed appointment of OCTS has occurred as provided for in the service quality measurements of Attachment 9 and incorporated herein by this reference.
- 3.7.3.1.4 Conversions that cannot be completed as requested on the LSR and confirmed on the FOC, solely to TCG or TCG's end user reasons will be submitted to BellSouth as a Supplemental Order. Supplemental Orders must be submitted via the method utilized to submit the original LSR, e.g., mechanized or manual unless conditions warrant otherwise and mutually agreed to by both parties.
- 3.7.3.2 Upon receipt of the FOC, TCG and BellSouth agree to follow the procedures for porting numbers as outlined in Attachment 5, incorporated herein by this reference.
- 3.7.3.2.1 In the event that BellSouth discovers, during the provisioning process, a conflict between BellSouth's database and its physical facilities, indicating a lack of BellSouth facilities, BellSouth shall issue a Pending Facilities ("PF") status by sending an electronic notice to TCG, if the request was submitted electronically, or in the case of a manually

- submitted LSR, such notice will be provided via the PF report accessible via the Internet.
- 3.7.3.2.1.1 Pending Facilities order status occurs when a due date may be in jeopardy due to facility delay and may become a Missed Appointment due to BellSouth reasons.
- 3.7.3.2.1.2 In the event that BellSouth cannot meet its committed Due Date and or Due Time because of a PF condition due to a BellSouth facility shortage, the following shall occur: (a) BellSouth will notify TCG as soon as the order is placed in PF status in accordance with Section 3.7.3.2.1 above; and (b) BellSouth shall document the order as a Missed Appointment ("MA") within BellSouth's internal systems, provided BellSouth is unable to complete the work on the date returned on the FOC; and (c) BellSouth will provide TCG estimated service date ("ESD") information at intervals that BellSouth provides such information to itself, its own end users, its affiliates or any other CLEC. BellSouth targets to provide ESD information within 5 business days from the date the PF condition occurs.
- 3.7.3.2.2 TCG shall provide BellSouth with a toll free number as stated in the Implementation Contact Telephone Number ("ImpCon") Field on the LSR that BellSouth shall commit to call and use for all notification to TCG. In addition, an TCG representative will answer and will respond within 5 minutes. Response as used in this section shall mean that the TCG agent is ready to receive and record information provided by BellSouth.
- 3.7.3.2.3 In the event BellSouth does not find dial tone on the TCG side when testing prior to the conversion date and time, and detects no trouble on the BellSouth side, BellSouth shall immediately notify TCG. TCG shall perform the appropriate internal tests and, if necessary, will dispatch a technician to its collocation site at the BellSouth Central Office. If the TCG technician finds no trouble on the TCG side when testing, TCG will notify BellSouth. Both Parties will work cooperatively, to isolate and clear the trouble and arrange, if necessary, a joint meeting of a BellSouth technician and an TCG technician at the last point of BellSouth's responsibility at the collocation site. Both Parties' technicians will meet at the collocation site to work cooperatively by jointly isolating the trouble, and repairing it. If either Party believes the trouble is not being resolved properly, either Party may escalate the matter for immediate resolution. BellSouth will continue to process the Service Order without requiring a supplemental order assuming that TCG will correct the problem prior to the cut date and time. If the problem is determined to be a BellSouth problem and the cut time has passed, BellSouth will waive non-recurring OC-TS charges pursuant to

Section 3.7.3.1.3 above, and the Parties shall establish, by mutual consent, a new due time and or due date to be met through expedited processing.

- 3.7.3.2.4 Troubles referred to TCG as referenced in Section 3.7.3.2.3 above will be repaired by the TCG technician, if necessary. Unless TCG notifies BellSouth that the "No Dial tone" issue has not been resolved, BellSouth shall continue to process the Service Order without requiring a supplemental order. TCG agrees that BellSouth may rely on the lack of such notification to mean that TCG believes it can resolve the "No Dial tone" issue prior to Due Date or Due Time. TCG shall not be required to call BellSouth to communicate that the "No Dial Tone" issue has been resolved. If at the time of the cut, TCG dial tone is not detected on the BellSouth collocation pair and TCG and BellSouth agree that the problem is due to TCG and cannot be resolved within 15 minutes, TCG will be required to supplement the order, which will be submitted via the method utilized to submit the original LSR, and request a new due date and time. If TCG is unable to correct the repair within 15 minutes, TCG may request that BellSouth technicians standby until the condition is corrected by paying standby rates as provided for in FCC Tariff #1. If either Party believes that the process set forth herein is not satisfactorily implemented, the process improvement plan as described in Section 3.7.4.1 below will be applied
- 3.7.3.3 TCG will ensure that dial tone is delivered to the BellSouth collocation pair 48 hours prior to due date.
- 3.7.3.3.1 For OC-TS or OC conversions, BellSouth will verify the cut-over time designated by TCG for OCTS or verify the due date for OC conversions 24-48 hours in advance via telephone to ensure that the conversion is to be completed as ordered. In addition, BellSouth shall provide the following information at the time of this call: dial tone and the ANI test results, Due Date, frame due time if the order is an OC-TS order, the number of lines and the cable and pair assignment. This telephone call at [24-48] notifying TCG with the above information stated in this Section, will be known as the "Concurrence Call." This verified information must be the same Due Date or OC-TS as sent back on the FOC unless the Parties jointly agree on or before this concurrence call on a new due date or OC-TS. Both parties will ensure OC-TS as identified in this section will commence within 15 minutes of the agreed time. BellSouth agrees to make the concurrence call at the same time or after the dial tone and ANAC test has been completed. In the unlikely event BellSouth does not complete the dial tone and ANAC test 24 hours prior to the due date, BellSouth will either confirm that the conversion will take place at the scheduled conversion time or advise TCG that it will not. If BellSouth

advises TCG that it will not meet the scheduled conversion date or time, BellSouth will document a missed due date or missed time specific conversion in accordance with Section 3.7.3.1.3 above.

- 3.7.3.3.2 BellSouth will advise TCG, via jeopardy notice, as soon as BellSouth becomes aware of a jeopardy condition which would delay the delivery of service to TCG as outlined in BellSouth's FOC or time of conversion as mutually agreed to or as ordered by TCG.
- 3.7.3.3.3 Upon the issuance and receipt of a jeopardy notice, the Parties agree to follow mutually agreed upon business rules established for resolving various types of jeopardy conditions.
- 3.7.3.4 Due Date Activities
- 3.7.3.4.1 The UNEC will coordinate with all internal groups within BellSouth to start the conversion at the scheduled conversion time. Once notified, the central office technician will verify TCG dial tone at the tied in jumper at the BellSouth cable pair and will perform an ANAC verification of the line at the BellSouth cable pair. If dial tone is verified and the line is verified to the correct number, the BellSouth central office technician will monitor the line and when idle, will remove the BellSouth jumper and terminate at the BellSouth main distribution frame ("MDF") the tied in jumper to the TCG collocation point. The BellSouth CO technician will then perform an ANAC verification of the line to verify TCG dial tone and ensure the correct number is delivered to the BellSouth cable pair.
- 3.7.3.5 Activities After Hot Cut
- 3.7.3.5.1 The UNEC will then advise TCG via telephone call for all coordinated conversions that the cut is complete, pursuant to Section 3.7.3.2.2 above, and allow TCG to accept or reject the service. BellSouth shall work cooperatively with TCG to correct any problems associated with the conversion of the service which might result in TCG's rejection of the service.
- 3.7.3.5.2 If BellSouth fails to contact TCG after the hot cut and in accordance with the Cut Complete Call stated in Sections 3.7.3.5.1 and 3.7.3.2.2 above (number stated in the "ImpCon" Field of the TCG LSR) BellSouth shall document the order as a "Missed Appointment" within BellSouth's internal systems pursuant to Section 3.7.3.1.3 above.
- 3.7.3.5.3 BellSouth will hold open the conversion orders within the following time frames after the call specified in Section 3.7.3.5.1 above has been made:

- 3.7.3.5.3.1 If the call is received by TCG prior to 5:00 p.m. on the conversion day, BellSouth will hold the order open until 6:00 p.m.;
- 3.7.3.5.3.2 If TCG requests the order be held open for a longer time, BellSouth will hold the requested order open until 12:00 noon the following business day;
- 3.7.3.5.3.3 If the call is received by TCG after 5:00 p.m. on the conversion day, BellSouth will hold the order open until 12:00 noon the following business day unless otherwise agreed to by the parties;
- 3.7.3.5.3.4 If BellSouth does not receive verbal acceptance by TCG pursuant to the above conditions, BellSouth will deem the conversion accepted by TCG.
- 3.7.3.5.4 BellSouth and TCG reserve the right to change its internal hot cut activities as business needs dictate. Any change to the hot cut procedures contained in this Attachment will be discussed by the parties and will be implemented subject to the provisions of the process improvement mechanism as set forth in Section 3.7.4 below.
- 3.7.3.6 Loop Cut-Over Timing
- 3.7.3.6.1 BellSouth shall complete the loop cut-over step and notify TCG of such completion in accordance with the section, commencing with the specified time committed to on the FOC and ending no later than the following time limits depending on the number of lines being cut. In the case of a Coordinated Order Time Specific or OC conversion: 1-10 loops => 60 mins (1 hour); 11-30 loops => 120 mins. (2 hours) unless project managed; 31+ loops => Project Managed.
- 3.7.3.6.2 BellSouth's commitment to performance as set forth in Attachment 9 of this Agreement is incorporated herein by this reference.
- 3.7.3.6.3 Intervals for loops for a single end user on the same local service requests for loops greater than thirty (30) will be completed at intervals mutually coordinated by both parties through Project Management. Both parties recognize that certain conversions requiring multiple cut points may exceed the above intervals but in any event both parties will work cooperatively to limit service outage to an end user.
- 3.7.3.6.4 In the event BellSouth does not complete the loop cut-over step within the appropriate time limit provided in Section 3.7.3.6.1 above and notify TCG of such completion in accordance with Section 3.7.3.5.1 above, TCG may escalate such failure to the proper BellSouth official for expedited resolution immediately at the end of such time limit.

### 3.7.3.7 Completion Notice

3.7.3.7.1 BellSouth shall send TCG completion notices when the LSRs are submitted electronically. If submitted manually, TCG may determine the completion status for all LSRs by accessing the CSOTS Report via the Internet.

### 3.7.4 Process Improvement

- 3.7.4.1 Within seventy-five (75) calendar days of the Effective Date, the Parties agree to negotiate and adopt a process improvement method to be used throughout the term of this Agreement for amending and supplementing the initial procedures established in this Section. Such process shall be implemented by the Parties thirty (30) calendar days from the date such method is mutually developed. Both parties will work cooperatively to identify areas for improvement and, if applicable, develop and implement process changes resulting from such mutual cooperation. Such method will provide the procedures to be employed on an on-going basis by the Parties when one Party wishes to improve any of the initial provisions set out in this Section. Each improvement negotiated by the Parties must be documented in an Attachment to the initial procedures as mutually agreed by the Parties.
- In the event that the Parties are unable to enter into the improvement method contemplated in Section 3.7.4.1 above within ninety (90) days of the Execution Date, the Parties agree to resolve any disputes in accordance with the dispute resolution process provided in Section 16 of the General Terms and Conditions of this Agreement. Additionally, the Parties agree to seek such resolution on an expedited basis of any dispute involving a procedure that adversely impacts a customer.
- 3.7.5 New Loop Provisioning "Loop Only"
- 3.7.5.1 BellSouth will provision new loops at intervals outlined in the Products and Service Interval Guide.
- 3.7.5.2 BellSouth will perform pre-service testing to ensure TCG dial tone and telephone number is delivered to the BellSouth loop.
- 3.7.5.3 If TCG dial tone is not detected during pre-service testing, BellSouth will notify TCG and will continue with the provisioning process assuming that TCG will correct the problem prior to the due date.
- 3.7.5.4 TCG will deliver dial tone and telephone number to the TCG collocation point 48 hours prior to the due date.

- 3.7.5.5 BellSouth and TCG will notify either party if the due date cannot be met for any reason.
- 3.7.5.6 Cooperative testing, trouble resolution, completion notification and acceptance testing as provided for in Ordering and Provisioning of Hot Cuts will apply, and is incorporated herein by this reference.
- 3.7.5.7 BellSouth will deliver to the ordered location at the end users premises, loops as outlined in TR 73600, or in the applicable industry standard.
- 3.7.5.8 Where a field visit is required to provision the loop, BellSouth will test the loop ordered by TCG to the NID. Testing requested by TCG to points beyond the NID will be billed a time and material charge at the same increments BellSouth charges its own end users. Requests for field testing where a dispatch is not required may be made by TCG and where mutually agreed to, BellSouth will dispatch to perform additional field testing at rates billed on a time and material basis as mentioned in this section.
- 3.8 Technical Requirements
- 3.8.1 BellSouth shall offer Loops capable of providing the following:
- 2-wire analog voice grade Loop provides an effective 2-wire channel with 2-wire interfaces at each end that is suitable for the transport of analog voice grade (nominal 300 to 3300 Hz) signals and using either Loop-start or ground start signaling;
- 4-wire analog voice grade Loop provides an effective 4-wire channel with 4-wire interfaces at each end that is suitable for the transport of analog voice grade (nominal 300 to 3300 Hz) signals. The service will operate with one of the following signaling types that may be specified when the service is ordered: Loop-start, ground-start, Loop-reverse-battery, duplex;
- 3.8.1.3 2-wire ISDN digital grade Loop provides a channel with 2-wire interfaces at each end that is suitable for the transport of 144 kbps digital services using the ISDN 2B1Q line code;
- 3.8.1.4 TCG will be responsible for providing BellSouth with a Service Profile Identifier ("SPID") associated with a particular ISDN-cable loop and end user. With the SPID, BellSouth will be able to adequately test the circuit and ensure that it properly supports ISDN service;
- 3.8.1.5 ADSL-capable Loop an ADSL-capable Loop is a basic Loop (2 or 4-wire) without any intervening equipment and is capable of permitting

the transmission of communications both within the voice band and in frequency ranges above the voice band. An ADSL-capable Loop provided by BellSouth is designed to Revised Resistance Design ("RRD") guidelines and is expected to support ADSL service;

- 3.8.1.6 HDSL-capable Loop an HDSL-capable Loop is a basic Loop (2 or 4-wire) without any intervening equipment and is capable of permitting the transmission of communications both within the voice band and in frequency ranges above the voice band. An HDLS-capable Loop provided by BellSouth is designed to Carrier Serving Area ("CSA") guidelines and is expected to support HDSL service;
- 4-wire DS-1 Loop provides a channel with 4-wire interfaces at each end. Each 4-wire channel may be equipped with DS-1 Loop repeaters suitable for the transport of 1.544 mbps digital signals simultaneously in both directions using PCM line code and may terminate on a smart jack; and
- 3.8.1.8 UCL is a dry copper Loop, not intended to support any particular telecommunications service. UCL Loops are offered pursuant to Section 3.7 of this Attachment 2. The UCL is available with a no signaling option.

# 3.9 High Frequency Spectrum Network Element

The Parties have agreed to move issues related to Line Sharing and Line Splitting to the Kentucky Public Service Commission

Administrative Case No 382. The Parties agree to amend this agreement consistent with the Commission's effective Order within sixty (60) days of the Commissions final resolution of any exception or Motions for Reconsiderations filed by the Parties, and consistent with the FCC's Order in CC Docket Nos. 98-147, In the Matter of Deployment of Wireline Services Offering Advanced

Telecommunications Capability, and 96-98, Implementation f the Local Competition Provisions of the Telecommunications Act of 1996, released December 9, 1999 and the FCC's further order in these dockets released on January 19, 2001. For Purposes of this Agreement the Parties have agreed to the following provisions:

- 3.9.1 General
- 3.9.1.1 BellSouth shall provide TCG access to the high frequency portion of the local loop as an unbundled network element only where BellSouth is the voice service provider to the end user ("High Frequency Spectrum") at the rates set forth in Exhibit A.

- 3.9.1.2 The High Frequency Spectrum is defined as the frequency range above the voiceband on a copper loop facility carrying analog circuitswitched voiceband transmissions. Access to the High Frequency Spectrum is intended to allow TCG the ability to provide Digital Subscriber Line ("xDSL") data services to the end user for which BellSouth provides voice services. The High Frequency Spectrum shall be available for any version of xDSL complying to Spectrum Management Class 5 of ANSI T1.417, American National Standard for Telecommunications, Spectrum Management for Loop Transmission Systems. BellSouth will continue to have access to the low frequency portion of the loop spectrum (from 300 Hertz to at least 3000 Hertz, and potentially up to 3400 Hertz, depending on equipment and facilities) for the purposes of providing voice service. TCG shall only use xDSL technology that is within the PSD mask for Spectrum Management Class 5 as found in the above mentioned document.
- 3.9.1.3 Access to the High Frequency Spectrum requires an unconditioned, 2-wire copper Loop. An unloaded Loop is a copper Loop with no load coils, low-pass filters, range extenders, DAMLs, or similar devices and minimal bridged taps consistent with ANSI T1.413 and T1.601.

  BellSouth will provide Loop conditioning to TCG in accordance with the Unbundled Loop Modification process set forth in Section 3.3 of this Attachment. BellSouth is not required to condition a Loop for access to the High Frequency spectrum if conditioning of that Loop significantly degrades BellSouth's voice service. If TCG requests that BellSouth condition a Loop longer than 18,000 ft. and such conditioning significantly degrades the voice services on the Loop, TCG shall pay for the loop to be restored to its original state.
- 3.9.2 Provisioning of High Frequency Spectrum and Splitter Space
- 3.9.2.1 BellSouth will provide TCG with access to the High Frequency Spectrum as follows:
- 3.9.2.1.1 To order High Frequency Spectrum on a particular Loop, TCG must have a Digital Subscriber Line Access Multiplexer (DSLAM) collocated in the central office that serves the end-user of such Loop. TCG may order splitters in a central office once it has installed its DSLAM in that central office. BellSouth will install splitters within thirty-six (36) calendar days of TCG's submission of such order to the BellSouth Complex Resale Support Group; provided, however, that in the event BellSouth did not have reasonable notice that a particular central office was to have a splitter installed therein, the thirty-six (36) day interval shall not apply. Collocation itself or an application for collocation will serve as reasonable notice.

- 3.9.2.1.2 Once a splitter is installed on behalf of TCG in a central office in which TCG is located, TCG shall be entitled to order the High Frequency Spectrum on lines served out of that central office. BellSouth will bill and TCG shall pay the electronic or manual ordering charges as applicable when TCG orders High Frequency Spectrum for end-user service.
- 3.9.2.1.3 BellSouth will select, purchase, install, and maintain a central office POTS splitter and provide TCG access to data ports on the splitter. The splitter will route the High Frequency Spectrum on the circuit to TCG 's xDSL equipment in TCG's collocation space. At least thirty (30) days before making a change in splitter suppliers, BellSouth will provide TCG with a carrier notification letter, informing TCG of change. TCG shall purchase ports on the splitter in increments of 24 ports, and after July 25, 2001 TCG can purchase ports on the splitter in increments of 8.
- 3.9.2.1.4 BellSouth will install the splitter in (i) a common area close to the TCG collocation area, if possible; or (ii) in a BellSouth relay rack as close to the TCG DS0 termination point as possible. TCG shall have access to the splitter for test purposes, regardless of where the splitter is placed in the BellSouth premises. For purposes of this section, a common area is defined as an area in the central office in which both Parties have access to a common test access point. A Termination Point is defined as the point of termination for TCG on the toll main distributing frame in the central office and is not the demarcation point set forth in Attachment 4 of this Agreement. BellSouth will cross-connect the splitter data ports to a specified TCG DS0 at such time that a TCG end user's service is established.
- 3.9.2.1.5 The High Frequency Spectrum shall only be available on loops on which BellSouth is also providing, and continues to provide, analog voice service directly to the end user. In the event the end-user terminates its BellSouth provided voice service for any reason, or in the event BellSouth disconnects the end user's voice service pursuant to its tariffs or applicable law, and TCG desires to continue providing xDSL service on such loop, TCG shall be required to purchase a full stand-alone loop unbundled network element. To the extent commercially practicable, BellSouth shall give TCG notice in a reasonable time prior to disconnect, which notice shall give TCG an adequate opportunity to notify BellSouth of its intent to purchase such loop. In those cases in which BellSouth no longer provides voice service to the end user and TCG purchases the full stand-alone loop, TCG may elect the type of loop it will purchase. TCG will pay the appropriate recurring and non-recurring rates for such loop as set forth in Exhibit A to this Attachment. In the event TCG purchases a voice

- grade loop, TCG acknowledges that such loop may not remain xDSL compatible.
- 3.9.2.1.6 Only one competitive local exchange carrier shall be permitted access to the High Frequency Spectrum of any particular loop.
- 3.9.2.2 Ordering
- 3.9.2.3 BellSouth will provide TCG the Local Service Request ("LSR") format to be used when ordering the High Frequency Spectrum.
- 3.9.2.3.1 BellSouth will return a manual Firm Order Confirmation ("FOC") in no more than two (2) business days after receipt of a valid, error free manual LSR. When TCG submits an electronic LSR for High Frequency Spectrum, BellSouth will return a FOC in four (4) hours ninety-five percent (95%) of the time, or, for orders that do not flow-through, in two (2) business days. BellSouth will provide TCG with access to the High Frequency Spectrum at the following target intervals:
- 3.9.2.3.2 For 1-5 lines at the same address within three (3) business days from BellSouth's issuance of a FOC; 6-10 lines at same address within 5 business days from BellSouth's issuance of a FOC; and more than 10 lines at the same address is to be negotiated.
- 3.9.2.3.3 BellSouth will provide to TCG BellSouth's Loop Qualification System that BellSouth uses to qualify loops for its own ADSL offering.
- 3.9.2.3.4 BellSouth will provide TCG access to Preordering Loop Makeup (LMU), in accordance with the terms of this Agreement. BellSouth shall bill and TCG shall pay the rates for such services, as described in Exhibit A.
- 3.9.2.3.5 BellSouth shall test the data portion of the loop to ensure the continuity of the wiring for TCG's data.
- 3.9.2.4 Maintenance and Repair
- 3.9.2.4.1 TCG shall have access for repair and maintenance purposes, to any loop for which it has access to the High Frequency Spectrum. TCG may access the loop at the point where the combined voice and data signal exits the central office splitter.
- 3.9.2.4.2 BellSouth will be responsible for repairing voice services and the physical line between the network interface device at the customer's premises and the Termination Point. TCG will be responsible for

repairing data services. Each Party will be responsible for maintaining its own equipment.

- 3.9.2.4.3 TCG shall inform its end users to direct data problems to TCG, unless both voice and data services are impaired, in which event the end users should call BellSouth.
- 3.9.2.4.4 Once a Party has isolated a trouble to the other Party's portion of the loop, the Party isolating the trouble shall notify the end user that the trouble is on the other Party's portion of the loop.
- 3.9.2.4.5 In the event TCG's deployment of xDSL on the High Frequency Spectrum significantly degrades the performance of other advanced services or of BellSouth's voice service on the same loop, BellSouth shall notify TCG and allow twenty-four (24) hours to cure the trouble. If TCG fails to resolve the trouble, BellSouth may discontinue TCG's access to the High Frequency Spectrum on such loop.
- 3.9.2.5 Line Splitting. BellSouth will work cooperatively with CLECs to develop rates, methods and procedures to operationalize a process whereby two CLECs, one being a provider of voice services (a "Voice CLEC") and the other being a provider of data services (a "Data CLEC") may provide services over the same loop. The loop and port over which the services are provided cannot be a loop and port combination (i.e., UNE-P), but must be individual, stand alone network elements. The Voice CLEC or the Data CLEC shall be responsible for connecting the loop and port to a CLEC-owned splitter. BellSouth shall not own or maintain the splitter used for this purpose. When such rates, methods and procedures have been developed and operationalized, then at the request of TCG, the Parties shall amend this Agreement to incorporate the same.

## 3.10 Integrated Digital Loop Carriers

3.10.1 If TCG requests one or more loops served by an Integrated Digital Loop Carrier system ("IDLC"), BellSouth shall unbundle the IDLC-delivered loop, as soon as practicable, using one of the following alternative arrangements: (1) utilize existing Next Generation Digital Loop Carrier ("NGDLC") facilities; (2) utilize existing Universal Digital Loop Carrier ("UDLC"); (3) utilize existing cooper facilities that serve the distribution area or allocate new copper feeder pairs to the distribution area if spare capacity is available in the feeder route or carrier serving area; (4) utilize spare capacity of existing Integrated Network Access system or other existing IDLC that is terminated on a digital cross-connect system; (5) utilize side-door/hairpin capability of switch peripheral if the serving IDLC is terminated on a peripheral with

those capabilities, or if spare capacity is available on a switch peripheral; (6) activate new IDLC or NGDLC capacity to the distribution area; or (7) convert some existing IDLC capacity to UDL. These alternative arrangements will be used where available to permit TCG to order a Loop and to provide TCG with the capability to serve end users at the same level BellSouth provides its retail customers, to the extent technically feasible.

- 3.11 Loop Makeup (LMU)
- 3.11.1 Description of Service
- 3.11.1.1 BellSouth shall make available to TCG loop makeup (LMU) information so that TCG can make an independent judgment about whether the loop is capable of supporting the advanced services equipment TCG intends to install and the services TCG wishes to provide. This section addresses LMU as a preordering transaction, distinct from TCG ordering any other service(s). Loop Makeup Service Inquiries (LMUSI) for preordering loop makeup are likewise unique from other preordering functions with associated service inquiries (SI) as described in this Agreement.
- 3.11.1.2 BellSouth will provide TCG LMU information consisting of the composition of the loop material (copper/fiber); the existence, location and type of equipment on the loop, including but not limited to digital loop carrier or other remote concentration devices, feeder/distribution interfaces, bridged taps, load coils, pair-gain devices; the loop length; the wire gauge and electrical parameters.
- 3.11.1.3 BellSouth's LMU information is provided to TCG as it exists either in BellSouth's databases or in its hard copy facility records. BellSouth does not guarantee accuracy or reliability of the LMU information provided.
- 3.11.1.4 TCG may choose to use equipment that it deems will enable it to provide a certain type and level of service over a particular BellSouth loop. The determination shall be made solely by TCG and BellSouth shall not be liable in any way for the performance of the advanced data services provisioned over said loop. The specific loop type (ADSL, HDSL, or otherwise) ordered on the LSR must match the LMU of the loop requested taking into consideration any requisite line conditioning. The LMU data is provided for informational purposes only and does not guarantee TCG's ability to provide advanced data services over the ordered loop type. Further, if TCG orders loops that are not intended to support advanced services (such as UV-SL1, UV-SL2, or ISDN compatible loops) and that are not inventoried as advanced services

loops, the LMU information for such loops is subject to change at any time due to modifications and/or upgrades to BellSouth's network. TCG is fully responsible for any of its service configurations that may differ from BellSouth's technical standard for the loop type ordered.

- 3.11.1.5 Submitting Loop Makeup Service Inquiries TCG may obtain LMU information by submitting a LMUSI mechanically or manually. Mechanized LMUSIs should be submitted through BellSouth's Operational Support Systems interfaces. After obtaining the loop from the mechanized LMUSI process, if TCG needs further loop information in order to determine loop service capability, TCG may initiate a separate Manual LMUSI for a separate nonrecurring charge as set forth in the rate exhibit for Attachment 2.
- 3.11.1.6 Manual LMUSIs shall be submitted by electronic mail to BellSouth's Complex Resale Support Group (CRSG)/Account Team utilizing the Preordering Loop Makeup Service Inquiry form. The service interval for the return of a Loop Makeup Manual Service Inquiry is seven business days. Manual LMUSIs are not subject to expedite requests. This service interval is distinct from the interval applied to the subsequent service order.
- 3.11.2 Loop Reservations
- 3.11.2.1 TCG may reserve facilities for up to four (4) calendar days for each facility requested on a LMUSI from the time the LMU information is returned to TCG. During and prior to TCG placing an LSR, the reserved facilities are rendered unavailable to other customers, including BellSouth. If TCG does not submit an LSR for a UNE service on a reserved facility within the four-day reservation timeframe, the reservation of that spare facility will become invalid and the facility will be released.
- 3.11.2.2 For a Mechanized LMUSI, TCG may reserve up to ten loop facilities. For a Manual LMUSI, TCG may reserve up to three loop facilities.
- 3.11.2.3 Charges for preordering LMUSI are separate from any charges associated with ordering other services from BellSouth.
- 3.11.3 Ordering of Other UNE Services
- 3.11.3.1 All LSRs issued for reserved facilities shall reference the facility reservation number as provided by BellSouth. TCG will not be billed any additional LMU charges for the loop ordered on such LSR. If, however, TCG does not reserve facilities upon an initial LMUSI, TCG 's placement of an order for an advanced data service type facility shall

be deemed placed for such a facility rate element that "includes manual service inquiry and reservation" per the rate matrix of this Attachment.

3.11.3.2 Where TCG has reserved multiple loop facilities on a single reservation, TCG may not specify which facility shall be provisioned when submitting the LSR. For those occasions, BellSouth will assign to TCG, subject to availability, a facility that meets the BellSouth technical standards of the BellSouth type loop as ordered by TCG. If the ordered loop type is not available, TCG may utilize the Unbundled Loop Modification process or the Special Construction process, as applicable, to obtain the loop type ordered.

# 4 Network Interface Device ("NID")

- 4.1 Definition. The NID is defined as any means of interconnection of end user customer premises wiring to BellSouth's distribution plant, such as a cross-connect device used for that purpose. The NID is a single-line termination device or that portion of a multiple-line termination device required to terminate a single line or circuit at the end user's premises. The NID features two independent chambers or divisions that separate the service provider's network from the on-premises wiring. Each chamber or division contains the appropriate connection points or posts to which the service provider, and the end user each make their connections. The NID provides a protective ground connection and is capable of terminating cables such as twisted pair cable.
- 4.2 BellSouth shall permit TCG to connect TCG's loop facilities to onpremises wiring through BellSouth's NID or at any other technically feasible point.

#### 4.3 Access to Network Interface Device

- 4.3.1 Due to the wide variety of NIDs utilized by BellSouth (based on subscriber size and environmental considerations), TCG may access the subscriber's inside wire by any of the following means:
- 4.3.1.1 BellSouth shall allow TCG to connect its loops directly to BellSouth's multi-line residential NID enclosures that have additional space and are not used by BellSouth or any other telecommunications carriers to provide service to the premise.
- 4.3.1.2 Where an adequate length of on-premises wiring is present and environmental conditions permit, either Party may remove the on-

- premises wiring from the other Party's NID and connect that wire to that Party's own NID; or
- 4.3.1.3 Enter the subscriber access chamber or "side" of "dual chamber" NID enclosures for the purpose of extending a connecterized or spliced jumper wire from the on-premises wiring through a suitable "punch-out" hole of such NID enclosures; or
- 4.3.1.4 Request BellSouth to make other rearrangements to the on-premises wiring terminations or terminal enclosure on a time and materials cost basis to be charged to the requesting Party (i.e., TCG, its agent, the building owner or the subscriber). Such charges will be billed to the requesting Party.
- 4.3.2 In no case shall either Party remove or disconnect the other Party's loop facilities from either Party's NIDs, enclosures, or protectors without adhering to state regulatory requirements and without providing prior notice to the other Party. In such cases, it shall be the responsibility of the Party disconnecting loop facilities to leave undisturbed the existing form of electrical protection (if applicable) and to maintain the physical integrity of the NID. The Party disconnecting the loop will hold BellSouth harmless for any liability associated with removal of the BellSouth loop from the BellSouth NID and the disconnecting Party will assume full liability for its actions and for any adverse consequences that may result. Furthermore, it shall be the responsibility of the disconnecting Party to reconnect the disconnected loop to a nationally-recognized-testing-laboratory-listed station protector which has been grounded as per Article 800 of the National Electrical Code within the NID. If no spare station protector exists in the NID, the disconnected loop must be appropriately cleared, capped and stored. If the disconnecting party does not wish to accept these responsibilities, other options exist in which BellSouth installs a NID as a chargeable option.
- 4.3.3 In no case shall either Party remove or disconnect ground wires from the other Party's NID, enclosures, or protectors.
- 4.3.4 In no case shall either Party remove or disconnect NID modules, protectors, or terminals from the other Party's NID enclosures.
- 4.3.5 Due to the wide variety of NID enclosures and outside plant environments BellSouth will work with TCG to develop specific procedures to establish the most effective means of implementing this section.
- 4.3.6 Technical Requirements

- 4.3.6.1 The NID shall provide an accessible point of interconnection for the onpremise wiring, for BellSouth's facilities, for the Subloop Distribution and/or cross connect to TCG's NID, and shall maintain a connection to ground.
- 4.3.6.2 The NID shall be capable of transferring electrical analog or digital signals between the on-premise wiring and the Subloop Distribution and/or cross connect to TCG's NID, consistent with the NID's function at the Effective Date of this Agreement.
- 4.3.6.3 Where a BellSouth NID exists, it is provided in its "as is" condition.

  TCG may request BellSouth do additional work to the NID at the time and materials charges set forth in the appropriate BellSouth Tariff.
- 4.3.6.4 When TCG deploys its own local loops with respect to multiple-line termination devices, TCG shall specify the quantity of NID connections it requires within such device.

### 5 Subloops Elements

#### 5.1 Definitions

- 5.1.1 Subloop. The subloop network element is defined as any portion of the loop that is technically feasible to access at terminals in BellSouth's outside plant, including inside wire. An accessible terminal is any point on the loop where technicians can access the wire or fiber within the cable without removing a splice case to reach the wire or fiber within. Such points may include, but are not limited to, the pole or pedestal, the network interface device, ("NID") the minimum point of entry, ("MPOE") the single point of interconnection, the main distribution frame, the remote terminal, and the feeder/distribution interface ("FDI").
- Inside Wire. Inside wire is defined as all loop plant owned by BellSouth on end user customer premises as far as the point of demarcation as defined in 47 C.F.R. § 68.3, including the loop plant near the end user customer premises. TCG may access the inside wire subloop at any technically feasible point including, but not limited to, the NID, the MPOE, the single point of interconnection, the pedestal, or the pole.
- 5.1.3 Subloop elements include, but are not limited to, the following: Distribution, including inside wire; Concentration Multiplexing Functionality; and Feeder.

#### 5.3.1 Subloop Distribution

The Parties have agreed to move issues related to Subloop to the Kentucky Public Service Commissions Administrative Docket 382. Consistent with the Commission's Order in this Docket, the Parties agree to amend this Agreement within sixty (60) days of the Commission's resolution of exceptions and any Motion for Reconsideration filed by the Parties. For purposes of this Agreement, the Parties agree to the following:

5.1.3.1.1 The unbundled subloop distribution facility is a dedicated transmission facility that BellSouth provides from an end user's point of demarcation to a BellSouth cross-connect device. The BellSouth cross-connect device may be located within a remote terminal (RT) or a stand-alone cross-box in the field or in the equipment room of a building. The unbundled sub-loop distribution media is a copper twisted pair that can be provisioned as a 2 Wire or 4 Wire facility. BellSouth will make the following available sub-loop distribution offerings where facilities permit:

Unbundled SubLoop Distribution – Voice Grade
Unbundled Copper Sub-Loop
Unbundled SubLoop Distribution – Intrabuilding Network Cable
(aka riser cable)

- 5.1.3.1.2 Unbundled SubLoop Distribution Voice Grade ("USLD-VG") is a subloop facility from the cross-box in the field up to and including the point of demarcation, at the end user's premises and may have load coils.
- 5.1.3.1.3 Unbundled Copper SubLoop ("UCSL") is a copper facility of any length provided from the cross-box in the field up to and including the enduser's point of demarcation. If available, this facility will not have any intervening equipment such as load coils between the end-user and the cross-box.
- 5.1.3.1.4 If TCG requests a UCSL and it is not available, TCG may request the SubLoop facility be modified pursuant to the ULM process request to remove load coils and/or bridged taps. If load coils and/or bridged taps are removed, the facility will be classified as a UCSL.
- 5.1.3.1.5 Unbundled SubLoop Distribution Intrabuilding Network Cable ("USLD-INC") is the distribution facility inside a building or between buildings on the same continuous property which is not separated by a public street or road. USLD-INC includes the facility from the cross-connect device in the building equipment room up to and including the point of demarcation, at the end user's premises.

- 5.1.3.1.6 BellSouth will install a cross connect panel in the building equipment room for the purpose of accessing USLD-INC pairs from a building equipment room. The cross-connect panel will function as a single point of interconnection ("SPOI") for USLD-INC and will be accessible by multiple carriers as space permits. BellSouth will place cross-connect blocks in 25-pair increments for TCG's use on this cross-connect panel. TCG will be responsible for connecting its facilities to the 25-pair cross-connect block(s).
- 5.1.3.1.7 Unbundled SubLoop distribution facilities shall support functions associated with provisioning, maintenance and testing of the Unbundled SubLoop. For access to Voice Grade USLD and UCSL, TCG shall install a cable to the BellSouth cross-box pursuant to the terms and conditions for physical collocation for remote sites set forth in this Agreement. This cable would be connected by a BellSouth technician within the BellSouth cross-box during the set-up process. TCG's cable pairs can then be connected to BellSouth's USL within the BellSouth cross-box by the BellSouth technician.
- Through the Service Inquiry ("SI") process, BellSouth will determine whether access to Unbundled SubLoops at the location requested by TCG is technically feasible and whether sufficient capacity exists in the cross-box. If existing capacity is sufficient to meet TCG's request, then BellSouth will perform the site set-up as described in this Section. If any work must be done to modify existing BellSouth facilities or add new facilities (other than adding the cross-connect panel in a building equipment room as noted in this Section) to accommodate TCG's request for Unbundled SubLoops, TCG may request BellSouth's Special Construction ("SC") process to determine additional costs required to provision the Unbundled SubLoops. TCG will have the option to proceed under the SC process to modify the BellSouth facilities.
- 5.1.3.1.8 The site set-up must be completed before TCG can order sub-loop pairs. For the site set-up in a BellSouth cross-connect box in the field, BellSouth will perform the necessary work to splice TCG's cable into the cross-connect box. For the site set-up inside a building equipment room, BellSouth will perform the necessary work to install the cross-connect panel and the connecting block(s) that will be used to provide access to the requested USLs.
- 5.1.3.1.9 Once the site set-up is complete, TCG will request sub-loop pairs through submission of a Local Service Request ("LSR") form to the Local Carrier Service Center ("LCSC"). Order Coordination is required with USL pair provisioning when TCG requests reuse of an existing facility and is in addition to the USL pair rate. For expedite requests by

TCG for sub-loop pairs, expedite charges will apply for intervals less than 5 days.

5.1.3.1.10 Unbundled SubLoops will be provided in accordance with technical reference TR73600.

## 5.1.4 <u>Unbundled Network Terminating Wire ("UNTW")</u>

- 5.1.4.1 Unbundled Network Terminating Wire ("UNTW") is unshielded twisted copper wiring that is used to extend circuits from an intra-building network cable terminal or from a building entrance terminal to an individual customer's point of demarcation. It is the final portion of the Loop which, in multi-subscriber configurations, represents the point at which the network branches out to serve individual subscribers.
- This element will be provided in Multi-Dwelling Units ("MDUs") and/or Multi-Tenants Units ("MTUs") where BellSouth owns wiring all the way to the end-users premises. BellSouth will not provide this element in those locations where the property owner provides its own wiring to the end-user's premises, where a third party owns the wiring to the end-user's premises or where the property owner will not allow BellSouth to place its facilities to the end user.

# 5.1.4.3 Requirements

- On a multi-unit premises, upon request of the other Party ("Requesting Party"), the Party owning the network terminating wire will provide access to UNTW pairs on an Access Terminal that is suitable for use by multiple carriers at each Garden Terminal or Wiring Closet.
- 5.1.4.3.2 The Provisioning Party shall not be required to install new or additional NTW beyond existing NTW to provision the services of the Requesting Party.
- 5.1.4.3.3 Upon receipt of the UNTW (SI) requesting access to the Provisioning Party's UNTW pairs at a multi-unit premises, representatives of both Parties will participate in a meeting at the site of the requested access. The purpose of the site visit will include discussion of the procedures for installation and location of the Access Terminals. By request of the Requesting Party, an Access Terminal will be installed either adjacent to each Provisioning Party's Garden Terminal or inside each Wiring Closet. Requesting Party will deliver and connect its central office facilities to the UNTW pairs within the Access Terminal. Requesting Party may access any available pair on an Access Terminal. A pair is available when a pair is not being utilized to provide service or where the end user has requested a change in its local service provider to the

Requesting Party. Prior to connecting Requesting Party's service on a pair previously used by Provisioning Party, Requesting Party is responsible for ensuring the end-user is no longer using Provisioning Party's service or another CLEC's service before accessing UNTW pairs.

- 5.1.4.3.4 Access Terminal installation intervals will be established on an individual case basis.
- 5.1.4.3.5 Requesting Party is responsible for obtaining the property owner's permission for Provisioning Party to install an Access Terminal(s) on behalf of the Requesting Party. The submission of the SI by the Requesting Party will serve as certification by the Requesting Party that such permission has been obtained. If the property owner objects to Access Terminal installations that are in progress or subsequent to completion and demands removal of Access Terminals, Requesting Party will be responsible for costs associated with removing Access Terminals and restoring property to its original state prior to Access Terminals being installed.
- 5.1.4.3.6 The Requesting Party shall indemnify and hold harmless the Provisioning Party against any claims of any kind that may arise out of the Requesting Party's failure to obtain the property owner's permission. Requesting Party will be billed for non-recurring and recurring charges for accessing UNTW pairs at the time the Requesting Party activates the pair(s). The Requesting Party will notify the Provisioning Party each time it activates UNTW pairs using the LSR form.
- 5.1.4.3.7 Requesting Party will isolate and report troubles in the manner specified by the Provisioning Party. Requesting Party must tag the UNTW pair that requires repair. If Provisioning Party dispatches a technician on a reported trouble call and no UNTW trouble is found, Provisioning Party will charge Requesting Party for time spent on the dispatch and testing the UNTW pair(s).
- 5.1.4.3.8 If Requesting Party initiates the Access Terminal installation and the Requesting Party has not activated at least one pair on the Access Terminal installed pursuant to Requesting Party's request for an Access Terminal within 6 months of installation of the Access Terminal, Provisioning Party will bill Requesting Party a non-recurring charge equal to the actual cost of provisioning the Access Terminal.
- 5.1.4.3.9 If Provisioning Party determines that Requesting Party is using the UNTW pairs without reporting the activation of the pairs, the following charges shall apply:

- 5.1.4.3.10 If Requesting Party issued a LSR to disconnect an end-user from Provisioning Party in order to use a UNTW pair, Requesting Party will be billed for the use of the pair back to the disconnect order date.
- 5.1.4.3.11 If Requesting Party activated a UNTW pair on which Provisioning Party was not previously providing service, Requesting Party will be billed for the use of that pair back to the date the end-user began receiving service using that pair. Upon request, Requesting Party will provide copies of its billing record to substantiate such date. If Requesting Party fails to provide such records, then Provisioning Party will bill the Requesting Party back to the date of the Access Terminal installation.

## 5.1.5 Subloop Concentration Multiplexing Functionality

- 5.1.5.1 Where facilities permit, BellSouth will provide to TCG the ability to concentrate its subloops onto multiple DS1s back to the BellSouth central office.
- 5.1.5.2 Definition
- 5.1.5.2.1 The Subloop Concentration Multiplexing Functionality: (1) aggregates lower bit rate or bandwidth signals to higher bit rate or bandwidth signals (multiplexing); (2) disaggregates higher bit rate or bandwidth signals to lower bit rate or bandwidth signals (demultiplexing); (3) aggregates a specified number of signals or channels to fewer channels (concentrating); (4) performs signal conversion, including encoding of signals (e.g., analog to digital and digital to analog signal conversion); and (5) where available, performs electrical to optical (E/O) conversion.
- 5.2.5.2.2 The Subloop Concentration Multiplexing Functionality may be provided through a Digital Loop Carrier ("DLC") system, multiplexer or other equipment at which traffic is encoded and decoded, multiplexed and demultiplexed, or concentrated.
- 5.1.5.3 Technical Requirements
- 5.1.5.3.1 The Subloop Concentration Multiplexing Functionality, if deployed, is used to concentrate and or multiplex the TCG distribution media to the BellSouth feeder media. BellSouth's feeder media can be copper, coaxial (if deployed) or fiber. To the extent unbundling involves "concentration," BellSouth and TCG will work cooperatively to establish concentration ratios for the specific application within the technical limits that may exist with deployed equipment and facilities. If concentration ratios are established which result in reengineering of the facilities, special construction charges will apply.

- 5.1.5.3.2 When BellSouth provides a Subloop Concentration Multiplexing Functionality or Loop repeaters, BellSouth shall provide power for subloop equipment through a non-interruptible source with battery backup unless otherwise mutually agreed upon by the Parties.
- 5.1.5.3.3 The Subloop Concentration Multiplexing Functionality shall be provided to TCG in accordance with applicable industry standard technical references.
- 5.1.5.3.4 The Subloop Concentration Multiplexing Functionality shall continuously monitor protected circuit packs and redundant common equipment in the same manner which BellSouth provides such functionality to itself.
- 5.1.5.3.5 The redundant common equipment shall also automatically switch to a protection circuit pack on detection of a failure or degradation of normal operation where technically feasible.
- 5.1.5.3.6 The Subloop Concentration Multiplexing Functionality shall be capable of performing its functions on the signals needed to provide telecommunications services capable of being transmitted through said Subloop Concentration Multiplexing Functionality.
- 5.1.5.3.7 BellSouth shall provide power for the Subloop Concentration Multiplexing Functionality, through a non-interruptible source if the function is performed in a central office, or from a commercial AC power source with battery backup if the equipment is located outside a central office, where BellSouth provides such functionality to itself.
- 5.1.5.3.8 With the Effective Date of this Agreement, Subloop Concentration Multiplexing Functionality, using the Lucent Series 5 equipment, will be offered in two different systems. System A will allow up to 96 of TCG's subloops to be concentrated onto multiple DS1s. System B will allow an additional 96 of TCG's subloops to be concentrated onto multiple DS1s. One System A may be supplemented with one System B and they both must be physically located in a single Series 5 dual channel bank. A minimum of two DS1s is required for each system (i.e., System A requires two DS1s and System B would require an additional two DS1s or four in total). The DS1 level facility that connects the RT site with the BSWC is known as a feeder interface. Except where the Subloop Concentration Multiplexing Functionality is currently combined with other Network Elements. All DS1 Feeder Interfaces will terminate to TCG's Collocation Space within the BSWC that serves the RT where TCG's subloops are connected. Subloop Concentration Multiplexing Functionality service is offered with or without concentration and with or without a protection DS1. If BellSouth

deploys a different technology for Subloop Concentration Multiplexing Functionality in its network, the Parties will negotiate rates, terms and conditions for TCG's access to such Subloop Concentration Multiplexing Functionality.

- 5.1.5.3.9 If technically feasible, BellSouth shall provide TCG access to the Subloop Concentration Multiplexing Functionality in response to a specific TCG request. Otherwise, TCG would be required to place a cross-box, remote terminal, or other similar device and deliver a cable to the BellSouth remote terminal. This cable would be connected, by a BellSouth technician, to a cross-connect panel within the BellSouth RT/cross-box and would allow TCG's subloops to then be placed on the Subloop Concentration Multiplexing Functionality.
- 5.1.5.3.10 The Subloop Concentration Multiplexing Functionality shall be provided to TCG in accordance with applicable industry standard technical references.
- 5.1.5.3.11 BellSouth shall provide TCG real time performance and alarm data that may affect TCG's traffic, if and when technically feasible and to partition such data for TCG where feasible.
- 5.1.5.3.12 At TCG's option BellSouth shall provide TCG with real time ability to initiate non service-affecting tests on the underlying device that provides Subloop Concentration Multiplexing Functionality.

### 5.1.6 Subloop Feeder

- 5.1.6.1 Definition
- 5.1.6.1.1 The Subloop Feeder is the Network Element that provides connectivity between (1) a FDI associated with Subloop Distribution and a termination point appropriate for the media in a central office, or (2) a Subloop Concentration Multiplexing Functionality provided in a remote terminal and a termination point appropriate for the media in a central office. If technically feasible, BellSouth shall provide TCG physical access to the FDI, and the right to connect the Subloop Feeder to the FDI in response to a specific TCG request. Otherwise, BellSouth shall provide the necessary cabling between BellSouth's equipment (i.e., FDI) and TCG's equipment.
- 5.1.6.1.2 The physical medium of the Subloop Feeder may be copper twisted pair, coaxial (if deployed), or single or multi-mode fiber. In certain cases, BellSouth must provide a copper twisted pair loop even in instances where the medium of the Subloop Feeder for services that BellSouth offers is other than a copper facility, and in such cases, the

special construction process will be used to determine the cost of placing new copper facilities.

- 5.1.6.2 Requirements for Subloop Feeder
- 5.1.6.2.1 The Subloop Feeder shall be capable of transmitting analog voice frequency, basic rate ISDN, digital data, or analog radio frequency signals, where available in BellSouth's network.
- 5.1.6.2.2 BellSouth shall provide appropriate power for all active elements in the Subloop Feeder. BellSouth will provide appropriate power from a central office source, or from a commercial AC source with rectifiers for AC to DC conversion and 8-hour battery back-up when the equipment is located in an outside plant RT, where BellSouth provides such functionality to itself.
- 5.1.6.3 Additional Requirements for Special Copper Subloop Feeder Medium
- 5.1.6.3.1 In addition to requirements set forth in Section 5.1.6.2 above, and where available in the BellSouth network, TCG may require BellSouth to provide copper twisted pair Subloop Feeder which are unfettered by any intervening equipment (e.g. filters, load coils, and range extenders), so that TCG can use these Subloop Feeders for a variety of services by attaching appropriate terminal equipment at the ends.
- 5.1.6.4 Additional Technical Requirements for DS1 Conditioned Subloop Feeder
- 5.1.6.4.1 In addition to the requirements set forth in this Section and where available in the BellSouth network, TCG may designate that the Subloop Feeder be conditioned to transport a DS1 signal. The requirements for such transport are defined in the applicable industry standard technical references.
- 5.1.6.5 Additional Technical Requirements for Optical Subloop Feeder
- 5.1.6.5.1 Where available in BellSouth's network TCG may designate that Subloop Feeder will transport DS3 and OCn (where n is defined in the industry standard technical reference). The requirements for such transport are defined in the applicable industry standard technical references.
- 5.1.6.6 Interface Requirements
- 5.1.6.6.1 If TCG desires access to unbundled Subloop Feeder in a BellSouth Central Offices, the Subloop Feeder point of termination ("POT") will be as follows:

- 5.1.6.6.1.1 Copper twisted pairs shall terminate on the MDF;
- 5.1.6.6.1.2 DS1 Subloop Feeder shall terminate on a DSX1, DCS1/0 or DCS3/1; and
- 5.1.6.6.1.3 Fiber Optic cable shall terminate on a LGX.

### 6 Switching Capabilities

- 6.1 BellSouth shall provide non-discriminatory access to local circuit switching capability, and local tandem switching capability, on an unbundled basis, except as set forth below in Section 6.3 of this Attachment 2, to TCG for the provision of a telecommunications service. BellSouth shall provide non-discriminatory access to packet switching capability on an unbundled basis to TCG for the provision of a telecommunications service only in the limited circumstance.
- Except as otherwise provided for herein, BellSouth shall not impose any restrictions on TCG regarding the use of Switching Capabilities purchased from BellSouth provided such use does not result in demonstrable harm to either the BellSouth network or personnel or the use of BellSouth's network by BellSouth or any other telecommunications carrier.
- 6.3 Local Circuit Switching Capability, including Tandem Switching Capability.
- 6.3.1 Definition
- 6.3.1.1 Local Circuit Switching capability is defined as: (A) line-side facilities, which, include but are not limited to, the connection between a loop termination at a main distribution frame and a switch line card; (B) trunk-side facilities, which include, but are not limited to, the connection between trunk termination at a trunk-side cross-connect panel and a switch trunk card; (C) All features, functions, and capabilities of the switch, which include, but are not limited to: (1) the basic switching function of connecting lines to lines, line to trunks, trunks to lines, and trunks to trunks, as well as the same basic capabilities made available to BellSouth's end users, such as a telephone number, white page listings, and dial tone; and (2) all other features that the switch is capable of providing, including but not limited to, customer calling, custom local area signaling service features, and Centrex, as well as any technically feasible customized routing functions provided by the switch; and (D) switching provided by remote switching module functionality is included in Switching Capability. The switching capabilities used will be based on the line side features they support.

- Notwithstanding BellSouth's general duty to unbundle local circuit switching, BellSouth shall not be required to unbundle local circuit switching for TCG when TCG serves end users with four (4) or more voice-grade (DS-0) equivalents or lines in locations served by BellSouth's local circuit switches, which are in the following MSAs: Atlanta, GA; Miami, FL; Orlando, FL; Ft. Lauderdale, FL; Charlotte-Gastonia-Rock Hill, NC; Greensboro/Winston-Salem/High Point, NC; Nashville, TN; and New Orleans, LA, and BellSouth has provided non-discriminatory cost based access to the Enhanced Extended Link ("EEL") throughout Density Zone 1 as determined by NECA Tariff No. 4 as in effect on January 1, 1999.
- In the event that TCG orders local circuit switching for a single end user account name at a single physical end user location with four (4) or more 2-wire voice-grade loops from a BellSouth central office in an MSA listed above, BellSouth shall charge TCG the market based rate in Exhibit A for use of the local circuit switching functionality for the affected facilities.
- When BellSouth provides the local circuit switching, BellSouth will provide to TCG, upon request, customized routing (selective routing) of calls: (i) to a requested directory assistance services platform; (ii) to a requested operator services platform; (iii) for TCG's PlC'ed toll traffic in a two (2) PlC environment to an alternative OS/DA platform designated by TCG or (iv) to a repair center. TCG end users may use the same dialing arrangements as BellSouth end users. BellSouth shall allow TCG to commingle local and toll OS and/or DA traffic on existing OS and/or FGD trunks. Customized routing will include but not be limited to the customized routing of inter-switch traffic (i.e. between one or more of BellSouth's, TCG's or Third's switch) on a wire center NPA-NXX basis to a port other than the standard routing used by BellSouth.

# 6.4 AIN Customized (Selective) Carrier Routing

- 6.4.1 BellSouth will provide AIN customized carrier routing at the request of TCG. AIN customized carrier routing will provide TCG with the capability of routing operator calls, 0+ and 0- and 0+ NPA (LNPA) 555-1212 directory assistance, 1+411 directory assistance and 611 repair center calls, to pre-selected destinations.
- 6.4.2 TCG shall order AIN customized carrier routing through its Account Team. AIN customized carrier routing must first be established regionally and then on a per central office, per state basis.
- 6.4.3 AIN customized carrier routing is not available in DMS 10 switches.

- Where AIN customized carrier routing is utilized by TCG, the routing of TCG's end user calls shall be pursuant to information provided by TCG and stored in BellSouth's AIN customized carrier routing service control point database. AIN customized carrier routing shall utilize a set of line class codes ("LCCs") unique to a basic class of service assigned on an "as needed" basis. The same LCCs will be assigned in each central office where AIN customized carrier routing is established.
- G.4.5 Upon ordering of AIN customized carrier routing regional service, TCG shall remit to BellSouth the regional service order non-recurring charges set forth in Exhibit A of this Attachment, incorporated herein by this reference. There shall be a non-recurring end office establishment charge per office due at the addition of each central office where AIN customized carrier routing will be utilized. Said non-recurring charge shall be as set forth in Exhibit A of this Attachment, incorporated herein by this reference. For each TCG end user activated, there shall be a non-recurring end user establishment charge as set forth in Exhibit A of this Attachment, payable to BellSouth pursuant to the terms of this Section 6.4, incorporated herein by this reference. TCG shall pay the AIN customized carrier routing per query charge set forth in Exhibit A of this Attachment, incorporated herein by this reference.
- 6.4.6 The regional service order non-recurring charge will be non-refundable and will be paid with 1/2 coming up-front with the submission of all fully completed required forms, including: Regional Customized Carrier Routing Order Request-Form A, Central Office AIN Customized Carrier Routing Order Request-Form B, AIN\_SCR Central Office Identification Form-Form C, AIN\_SCR Routing Options Selection Form-Form D, and Routing Combinations Table-Form E. BellSouth has thirty (30) days to respond to the client's fully completed firm order as a regional service order. With the delivery of this firm order response to TCG, BellSouth considers that the delivery schedule of this service commences. The remaining 1/2 of the regional service order payment must be paid when at least 90% of the central offices listed on the original order have been turned up for the service.
- 6.4.7 The non-recurring end office establishment charge will be billed to TCG following BellSouth's normal monthly billing cycle for this type of order.
- 6.4.8 End user establishment orders will not be turned-up until the second payment is received for the regional service order. The non-recurring end user establishment charges will be billed to TCG following BellSouth's normal monthly billing cycle for this type of order.

6.4.9 Additionally, the AIN customized carrier routing per guery charge will be billed to TCG following the normal billing cycle for per query charges. 6.4.10 All other network components needed, for example, unbundled switching and unbundled local transport, etc., will be billed accordingly per contracted rates. 6.5 **Technical Requirements** 6.5.1 Local Switching shall be at least equal to the requirements for Local Switching set forth in the applicable industry standard technical references. 6.5.2 BellSouth's local switch shall maintain translations necessary to direct AIN queries for selected lines and dialing sequences to the TCG Signaling System 7 ("SS7") network. 6.5.3 BellSouth's local switch shall accept mutually agreeable AIN responses from the TCG Service Control Point ("SCP") via SS7 network interconnection then continue call handling according to instructions contained in the response. 6.5.4 BellSouth shall provide unbranded recorded announcements and call progress tones to alert callers of call progress and disposition. 6.5.5 BellSouth shall activate service for an TCG end user or network interconnection on any of the local circuit switching interfaces. This includes provisioning changes to change an end user from BellSouth's services to TCG's services without loss of switch feature functionality as defined in this Agreement. 6.5.6 BellSouth shall perform routine testing (e.g., Mechanized Loop Tests ("MLT") and test calls such as 105, 107 and 108 type calls) and fault isolation on a mutually agreed upon schedule. 6.5.7 BellSouth shall repair and restore any equipment or any other maintainable component that may adversely impact local circuit switching. 6.5.8 BellSouth shall control congestion points such as those caused by radio station call-ins, and network routing abnormalities. All traffic shall be restricted in a non-discriminatory manner. 6.5.9 BellSouth shall perform manual call trace and permit end user

originated call trace.

6.5.10	For local switching used as 911 Tandems, BellSouth shall allow interconnection from TCG local switching elements and BellSouth sha route the calls to the appropriate Public Safety Access Point ("PSAP")
6.5.11	Special Services provided by BellSouth will include the following:
6.5.11.1	Essential service lines;
6.5.11.2	Telephone Service Prioritization;
6.5.11.3	Related services for handicapped;
6.5.11.4	Soft dial tone where required by law; and
6.5.11.5	Any other service required by law.
6.5.12	BellSouth shall provide Switching Service Point ("SSP") capabilities and signaling software to interconnect the signaling links destined to the Signaling Transfer Point Switch ("STPS"). These capabilities shal adhere to the technical specifications set forth in the applicable industry standard technical references.
6.5.13	BellSouth shall provide interfaces to adjuncts in accordance with the technical specifications set forth in the applicable industry standard technical references. These adjuncts can include, but are not limited to, the Service Circuit Node and Automatic Call Distributors.
6.5.14	BellSouth shall provide performance data regarding an end user line, traffic characteristics or other measurable elements to TCG, upon a reasonable request from TCG. TCG will pay BellSouth for all costs incurred to provide such performance data through the process set forth in Section 13 of the General Terms and Conditions of this Agreement, incorporated herein by this reference.
6.5.15	BellSouth shall offer to TCG all AIN triggers which are supported by BellSouth for offering AIN-based services in accordance with the technical specifications set forth in the applicable industry standard technical references. Triggers that are currently available include:
6.5.15.1	Off-Hook Immediate,
6.5.15.2	Off-Hook Delay,
6.5.15.3	Termination Attempt,
6.5.15.4	3/6/10 Public Office Dialing Plan,

6.5.15.5	Feature Code Dialing,
6.5.15.6	Customer Dialing Plan.
6.5.16	When additional triggers are supported by BellSouth, BellSouth will make these triggers available to TCG:
6.5.16.1	Private EAMF Trunk,
6.5.16.2	Shared Interoffice Trunk (EAMF, SS7),
6.5.16.3	N11,
6.5.16.4	Automatic Route Selection.
6.5.17	If an TCG end user subscribes to TCG provided voice mail and messaging services, BellSouth shall redirect incoming calls to the TCG system based upon presubscribed service arrangements (e.g., busy, don't answer, number of rings) through dedicated trunks provided by TCG. In addition, BellSouth shall provide a Standard Message Desk Interface-Enhanced ("SMDI-E") interface to the TCG system. BellSouth shall support the Inter-switch Voice Messaging Service ("IVMS") capability.
6.6	Tandem Switching
6.6.1	Definition
6.6.1.1	The Tandem Switching Capability is defined as:
6.6.1.1.1	Trunk-connect facilities, which include, but are not limited to, the connection between trunk termination at a cross connect panel and switch trunk card;
6.6.1.1.2	The basic switch trunk function of connecting trunks to trunks; and
6.6.1.1.3	The functions that are centralized in tandem switches (as distinguished from separate end office switches), including but not limited, to call recording, the routing of calls to operator services, and signaling conversion features.
6.6.1.2	BellSouth shall perform routine testing and fault isolation on the underlying switch that is providing Tandem Switching and all its interconnections. When requested by TCG, the results and reports of the testing shall be made immediately available to TCG.

- 6.6.1.3 BellSouth shall maintain TCG's trunks and interconnections associated with Tandem Switching at least at parity to its own trunks and interconnections.
- 6.6.1.4 BellSouth shall control congestion points and network abnormalities. Congestion control provided or imposed on TCG traffic shall be at parity with controls being provided or imposed on BellSouth traffic (e.g., BellSouth shall not block TCG traffic and leave its traffic unaffected or less affected).
- 6.6.1.5 Tandem Switching shall process originating toll-free traffic received from an TCG local switch.
- 6.6.1.6 In support of AIN triggers and features, Tandem Switching shall provide SSP capabilities when these capabilities are not available from the Local Switching Network Element, to the extent such Tandem Switch has such capability.
- 6.6.1.7 The Local Switching and Tandem Switching functions may be combined in an office. If this is done, both Local Switching and Tandem switching shall provide all of the functionality required of each of those Network Elements in this Agreement.

## 6.7 Interface Requirements

- 6.7.1 Tandem Switching shall provide interconnection to the E911 PSAP where the underlying Tandem is acting as the E911 Tandem.
- 6.7.2 Tandem Switching shall interconnect, with direct trunks, to all carriers with which BellSouth interconnects.
- 6.7.3 BellSouth shall provide all signaling necessary to provide Tandem Switching with no loss of feature functionality.
- 6.7.4 Tandem Switching shall interconnect with TCG's switch, using two-way trunks, for traffic that is transiting via BellSouth network to interLATA or intraLATA carriers. At TCG's request, Tandem Switching shall record and keep records of traffic for billing.
- 7 Operator Call Processing, Inward Operator Services and Directory Assistance Services
- 7.1 All of the negotiated rates, terms and conditions set forth in this Section pertain to the provision of Operator Call Processing, Inward Operator Services and Directory Assistance Services.

- 7.1.1 Operator Systems
- 7.1.1.1 <u>Definition.</u> Operator Systems is the Network Element that provides operator and automated call handling and billing, special services, end user telephone listings and optional call completion services. The Operator Systems, Network Element provides two types of functions: Operator Service functions and Directory Assistance Service functions, each of which are described in detail below.
- 7.2 Operator Service
- 7.2.1 <u>Definition</u>. Operator Service provides: (1) operator handling for call completion (for example, collect, third number billing, and manual calling-card calls), (2) operator or automated assistance for billing after the end user has dialed the called number (for example, calling card calls); and (3) special services including but not limited to Busy Line Verification and Emergency Line Interrupt (ELI), Emergency Agency Call, Operator-assisted Directory Assistance, and Rate Quotes.
- 7.2.2 Requirements
- 7.2.2.1 When TCG requests BellSouth to provide Operator Services, the following requirements apply:
- 7.2.2.1.1 BellSouth shall complete 0+ and 0- dialed local calls.
- 7.2.2.1.2 BellSouth shall complete 0+ and 0- intraLATA toll calls.
- 7.2.2.1.3 BellSouth shall process calls that are billed to TCG end user's calling card that can be validated by BellSouth.
- 7.2.2.1.4 BellSouth shall complete person-to-person calls.
- 7.2.2.1.5 BellSouth shall complete collect calls.
- 7.2.2.1.6 BellSouth shall provide the capability for callers to bill to a third party and complete such calls.
- 7.2.2.1.7 BellSouth shall complete station-to-station calls.
- 7.2.2.1.8 BellSouth shall process emergency calls.
- 7.2.2.1.9 BellSouth shall process Busy Line Verify and Emergency Line Interrupt requests.

- 7.2.2.1.10 BellSouth shall process emergency call trace, as it does for its own end users prior to the Effective Date. Call must originate from a 911 provider.
- 7.2.2.1.11 BellSouth shall process operator-assisted directory assistance calls.
- 7.2.2.1.12 BellSouth shall adhere to equal access requirements, providing TCG local end users the same IXC access as provided to BellSouth end users.
- 7.2.2.1.13 BellSouth shall exercise at least the same level of fraud control in providing Operator Service to TCG that BellSouth provides for its own operator service.
- 7.2.2.1.14 BellSouth shall perform Billed Number Screening when handling Collect, Person-to-Person, and Billed-to-Third-Party calls.
- 7.2.2.1.15 BellSouth shall direct customer account and other similar inquiries to the customer service center designated by TCG.
- 7.2.2.1.16 BellSouth shall provide a feed of customer call records in "EMI" format to TCG in accordance with TCG ODUF standards specified in Attachment 7.
- 7.2.2.2 Interface Requirements
- 7.2.2.2.1 With respect to Operator Services for calls that originate on local switching capability provided by or on behalf of TCG, the interface requirements shall conform to the then current established system interface specifications for the platform used to provide Operator Service and the interface shall conform to industry standards.
- 7.3 Directory Assistance Service
- 7.3.1 <u>Definition.</u> Directory Assistance Service provides local end user telephone number listings with the option to complete the call at the caller's direction separate and distinct from local switching.
- 7.3.2 Requirements

Directory Assistance Service shall provide up to two listing requests per call. If available and if requested by TCG's end user, BellSouth shall provide caller-optional directory assistance call completion service at rates contained in this Attachment to one of the provided listings, equal to that which BellSouth provides its end users. If not available, TCG may request such requirement pursuant to the BFR/NBR Process as set forth in General Terms and Conditions.

7.3.3 **Directory Assistance Service Updates** BellSouth shall update end user listings changes daily via the Directory Assistance Database. These changes include: 7.3.3.1 New end user connections: BellSouth will provide service to TCG that is equal to the service it provides to itself and its end users; 7.3.3.1.2 End user disconnections: BellSouth will provide service to TCG that is equal to the service it provides to itself and its end users; and 7.3.3.1.3 End user address changes: BellSouth will provide service to TCG that is equal to the service it provides to itself and its end users; 7.3.3.1.4 These updates shall also be provided for non-listed and non-published numbers for use in emergencies. 7.4 Branding for Operator Call Processing and Directory Assistance 7.4.1 The BellSouth Operator Systems Branding Feature provides a definable announcement to TCG end users using Directory Assistance ("DA")/Operator Call Processing ("OCP") prior to placing such end users in queue or connecting them to an available operator or automated operator system. This feature allows TCG to have its calls custom branded with TCG's name on whose behalf BellSouth is providing Directory Assistance and/or Operator Call Processing. Rates for Custom Branding, Operator Call Process and Directory Assistance are set forth in this Attachment. 7.4.2 BellSouth offers three (3) service levels of branding to TCG when ordering BellSouth's Directory Assistance and/or Operator Call Processing. 7.4.2.1 Service Level 1 - BellSouth Branding 7.4.2.2 Service Level 2 - Unbranding 7.4.2.3 Service Level 3 - Custom Branding 7.4.3 Where TCG resells BellSouth's services or purchases unbundled local switching from BellSouth, BellSouth will provide Self Branding to TCG upon request, whereby, through Selective Carrier Routing, BellSouth will route TCG's end user calls to a directory assistance provider and/or operator services provider other than BellSouth. BellSouth offers Self Branding as described in Section 7.5.2.8 below.

For Resellers and Use with an Unbundled Port

7.4.4

- 7.4.4.1 BellSouth Branding is the Default Service Level.
- 7.5 In order for BellSouth to provide Custom Branding or Unbranding for Operator Services and/or Directory Assistance ("OS/DA") where BellSouth is providing Unbundled Local Switching or Resale, any of three technologies may be elected by TCG; (1) Selective Carrier Routing using the BellSouth Advanced Intelligence Network ("AIN") platform; (2) Selective Carrier Routing using a Line Class Code ("LCC") platform; or (3) Via Originating Line Number Screening ("OLNS") Software. Custom Branding for Directory Assistance is not available for certain classes of service, such as: Hotel/Motel, WATS, cellular type 1, and certain PBX services. TCG may also elect to have BellSouth provision Alternative Operator Services Routing ("AOSR") to TCG using AIN or LCC technologies. Currently OLNS Software is only an option for unbranded and custom branding and is only available in Georgia. BellSouth will make Custom Branding and Unbranding via OLNS Software available to TCG as it is rolled out in the remaining BellSouth region.
- 7.5.1 Selective Carrier Routing Using The Advance Intelligence Network ("AIN") Platform
- 7.5.1.1 BellSouth will provide AIN customized carrier routing at the request of TCG as set forth in Section 6.4.
- 7.5.2 Selective Carrier Routing Using Line Class Codes
- 7.5.2.1 Selective Call Routing Using Lines Class Codes (SCR-LCC): LCCs and the trunking arrangements required to implement SCR-LCC shall be ordered through the BellSouth Account Team. BellSouth shall provide TCG with all of the appropriate ordering forms and written methods and procedures required to identify to BellSouth the entirety of TCG's request.
- 7.5.2.2 For each request for SCR-LCC, TCG shall provide the following information, using the forms identified by BellSouth:
- 7.5.2.2.1 TCG shall identify the BellSouth end offices where it would like to offer end user service;

- 7.5.2.2.2 NPA where such customized routing shall be employed, describe each set of end user call blocking restrictions;
- 7.5.2.2.3 TCG shall indicate if the requested LCC will be used to serve the basic dialing arrangement (or calling area) or an optional dialing arrangement, whether the LCC will be used to support flat or measure rated services (e.g. BellSouth retail services may be flat or measure rated. If TCG intends to Resale flat and measure rated BellSouth services and use selective routing to provide specific OS/DA services, it needs to request two LCCs to support both services. Unbundled Ports are measured services and the same LCC used to support measured Resale services may be used to supports selective call routing wit Unbundled Ports.), multi-line hunting and each class of service to be offered by TCG;
- 7.5.2.2.4 TCG shall provide a forecast of call volumes per NPA for each end office.
- 7.5.2.3 If a BellSouth end office serves multiple rate centers and TCG intends to provide SCR-LCC for OS/DA branding to its end users in these multiple areas, unique LCCs must be established for each rate center. BellSouth shall verify the Line Class Code capacity for the end offices identified by TCG. Within two weeks of receiving the request from TCG, BellSouth shall notify TCG in writing whether the Line Class Code and Selective Carrier Routing request can be satisfied.
- 7.5.2.4 BellSouth shall program the LCCs to meet TCG's requested branding default or routing option in the end offices identified by TCG. At the same time, BellSouth shall update all databases, including any look-up tables, necessary to accept and process TCG-submitted LSRs to support its branding default or routing option as described in Section 7.5.3 of this Attachment.
- 7.5.2.5 The rates for Line Class Codes are set forth in Exhibit A of this Attachment. These charges include non-recurring charges to build and program each Line Class Codes in each end office.
- 7.5.2.6 TCG-branded BellSouth OS/DA
- 7.5.2.6.1 Where BellSouth is providing Unbundled Local Switching or Resale to TCG, and where BellSouth is providing TCG-branded OS/DA through selective carrier routing using Line Class Code technology, TCG's end user traffic is routed to a dedicated trunk group uniquely identified by LCC instructions.

- 7.5.2.6.2 If Line Class Code capacity exists within the end offices identified by the TCG, and TCG has requested TCG-branded OS/DA, TCG will order the required dedicated trunks from the desired BellSouth end office to the BellSouth TOPS Tandem. Separate trunk groups are required for Operator Services and for Directory Assistance. TCG shall prepare and submit the appropriate forms to BellSouth, which shall review such documents and request any further information that may be necessary. TCG shall verify and provide any information requested by BellSouth. After the determination made in 7.5.2.3 above, BellSouth will submit the appropriate documents to its internal organizations.
- 7.5.2.6.3 The intervals from the determination made in 7.5.2.3 above will be negotiated between the BellSouth Account Team and TCG to establish the appropriate intervals based on the number of line class codes and end offices requested. The interval to provide dedicated trunking is approximately 45 calendar days for all trunks per end office where facilities are available. If LCCs have been requested for more than one end office in a single order, TCG may request the order in which BellSouth shall implement the end offices. BellSouth may assign a Project Manager to ensure timely and accurate implementation.
- 7.5.2.7 Unbranded OS/DA
- 7.5.2.7.1 Where BellSouth is providing Unbundled Local Switching or Resale to TCG, and where BellSouth is providing unbranded OS/DA through selective carrier routing using LCC technology, TCG's end user traffic is routed to a trunk group(s) installed by BellSouth.
- 7.5.2.7.2 If LCC capacity exists within the end offices identified by TCG, BellSouth shall order the trunk groups necessary to carry the unbranded Operator Services traffic to each TOPs tandem. The interval for the installation of the trunk groups and associated LCCs shall be approximately 45 calendar days from the determination made in 7.5.2.3 above, for each TOPS tandem. The number of trunk required shall be based upon the forecast of traffic volume received from TCG and may affect the provisioning interval. A separate trunk group is required for Operator Assistance and for Directory Assistance. TCG shall prepare and submit the appropriate forms to BellSouth, which shall review such documents and request any further information that may be necessary. TCG shall provide and verify any information requested by BellSouth. After the determination made in 7.5.2.3 above, BellSouth will submit the forms to its internal organizations.

- 7.5.2.7.3 The intervals from the determination made in 7.5.2.3 above shall be negotiated between the BellSouth Account Team and TCG based on the number of line class codes and end offices requested. The interval for the installation of the trunks will be approximately 45 days for all trunks per end office where facilities are available. If LCCs have been requested for more than one end office in a single order, TCG may request the order in which BellSouth shall implement the end offices. BellSouth may assign a Project Manager to ensure timely and accurate implementation.
- 7.5.2.8 Routing to an Alternative Operator Services Provider
- 7.5.2.8.1 Where BellSouth is providing the Unbundled Local Switching or Resale to TCG, and where TCG is utilizing an Alternative Operator Services Provider through selective carrier routing using LCC technology, TCG's end user traffic will be routed to a dedicated trunk group, which shall be provisioned in accordance with BellSouth's and the Alternate Operator Service Provider's requirements, from the desired BellSouth End Offices to the Alternative Operator Services Point of Interface.
- 7.5.2.8.2 If Line Class Code capacity exists within the end offices identified by TCG, and TCG has requested an Alternate Operator Services Provider, TCG end user traffic will be routed to a dedicated trunk group, which shall be provisioned in accordance with BellSouth's and the Alternative Operator Services Provider's requirements, from the desired BellSouth end offices to the Alternative Operator Services Provider Point of Interface. TCG shall prepare and submit the appropriate forms to BellSouth, which shall review such documents and request any further information that may be necessary. TCG shall verify and provide any information requested by BellSouth. After the determination made in 7.5.2.3 above, BellSouth will submit the appropriate forms to its internal organizations.
- 7.5.2.8.3 The intervals from the determination made in 7.5.2.3 shall be negotiated between the BellSouth Account Team and TCG based on the number of line class codes and end offices requested. If LCCs have been requested for more than one end office in a single order, TCG may request the order in which BellSouth shall implement the end offices. BellSouth may assign a Project Manager to ensure timely and accurate implementation.
- 7.5.2.8.4 Where TCG is using an Alternative Operator Services Provider, TCG, may at its option, order dedicated trunks between its Alternative Operator Services Provider's Point of Interface and the BellSouth

Operator Services Platform. If TCG elects to install said dedicated trunks, TCG's Operators may provide verify busy line or line interruption services on numbers located in the BellSouth Switch at the rates set forth in Exhibit A.

- 7.5.3 Procedures for Selective Carrier Routing Customer-Specific Electronic LSR Ordering
- 7.5.3.1 All TCG OS/DA calls originated from a customer in an end office where BellSouth is providing the local switching to TCG and where TCG has requested only a single customized OS/DA routing option or branding default, shall be routed to that option by BellSouth following the submission of TCG's LSR without the need for TCG to provide any indication of the routing on the LSR. If TCG has requested multiple customized OS/DA Routing options in an end office and the appropriate LCCs have been established, TCG may order for an end user an OS/DA branding option other than the established default plan by providing an indicator identifying the specific routing to be used (Unbranded, Custom Branded, Self Branded). This indicator shall be a five character Selective Routing Code ("SRC") provided by BellSouth to TCG and it shall be listed behind the ZSRC fid in the feature detail section of the LSR when ordering. The indicator used for each option may be the same for all end offices in a state (minimally) or for all offices in BellSouth's region (optionally).
- 7.6 Custom Branding AND Unbranding via Originating Line Number Screening (OLNS) Software

In addition to the branding methods described in this Section, Unbranding and Custom Branding are also available for Directory Assistance, Operator Call Processing or both via Originating Line Number Screening (OLNS) software. When utilizing this method of Unbranding or Custom Branding, TCG shall not be required to purchase dedicated trunking.

7.6.1 For BellSouth to provide Unbranding or Custom Branding via OLNS software for Operator Call Processing or for Directory Assistance, BellSouth must load all CLECs' OCN(s) and telephone numbers associated with such OCN(s) in BellSouth's LIDB; provided, however, that if TCG desires to offer Alternatively Billed Services (collect, third number billed and calling card calls) to its end users, TCG must execute a BellSouth LIDB Storage Agreement. To implement Unbranding and Custom Branding via OLNS software, TCG must submit a manual order form which requires, among other things, TCG's

Operating Company Number (OCN) and a forecast for the traffic volume anticipated for each BellSouth TOPS during the peak busy hour. TCG shall provide updates to such forecast on a quarterly basis and at any time such forecasted traffic volumes are expected to change significantly. Upon TCG's purchase of Unbranding or Custom Branding using OLNS software for any particular TOPS, all TCG end users served by that TOPS will receive the Unbranded "no announcement" or the Custom Branded announcement. Orders for Unbranding or Custom Branding via OLNS software shall be completed in approximately 60 days.

- 7.6.2 Rates for Unbranding and Custom Branding via OLNS software for Directory Assistance and for Operator Call Processing are as set forth in this Attachment. Notwithstanding anything to the contrary in this Agreement, to the extent BellSouth is unable to bill TCG applicable charges currently, BellSouth shall track such charges and will bill the same retroactively at such time as a billing process is implemented. In addition to the charges for Unbranding and Custom Branding via OLNS software, TCG shall continue to pay BellSouth applicable labor and other charges for the use of BellSouth's Directory Assistance and Operator Call Processing platforms as set forth in this Attachment. Further, where TCG is purchasing unbundled local switching from BellSouth, UNE usage charges for end office switching, tandem switching and transport, as applicable, shall continue to apply.
- 7.7 For Facilities Based Carriers
- 7.7.1 All Service Levels and branding by OLNS software require TCG to order dedicated trunking from their end office(s) point of interface to the BellSouth TOPS Switches. Rates for trunks are set forth in applicable BellSouth tariffs.
- 7.7.2 Customized Branding includes charges for the recording of the branding announcement and the loading of the audio units in each TOPS Switch and Network Applications Vehicle (NAV) equipment for which TCG requires service.
- 7.7.3 Directory Assistance customized branding uses:
- 7.7.3.1 the recording of TCG;
- 7.7.3.2 the front-end loading of the Digital Recorded Announcement Machine (DRAM) in each TOPS switch.
- 7.7.4 Operator Call Processing customized branding uses:

- 7.7.4.1 the recording of TCG;
- 7.7.4.2 the front-end loading of the DRAM in the TOPS Switch;
- 7.7.4.3 the 0- automation loading for the audio units in the Enhanced Billing and Access Service (EBAS) in the Network Applications Vehicle (NAV).

#### 8 Interoffice Transmission Facilities

- 8.1 BellSouth shall:
- 8.1.1 Provide TCG, upon request, exclusive use of interoffice transmission facilities dedicated to a particular end user or carrier, or use the features, functions, and capabilities of interoffice transmission facilities shared by more than one customer or carrier;
- 8.1.2 Provide all technically feasible transmission facilities, features, functions, and capabilities that TCG, upon request, could use to provide telecommunications services; and
- 8.1.3 Permit, to the extent technically feasible, TCG, upon request, to connect such interoffice facilities to equipment designated by TCG, including but not limited to, TCG's collocated facilities.

### 8.2 Shared Transport

- 8.2.1 Definition
- 8.2.1.1 Shared Transport is defined as transmission facilities shared by more than one telecommunications carrier, including BellSouth, between end office switches, between end office switches and tandem switches, and between tandem switches in BellSouth's network.
- 8.2.2 Technical Requirements
- 8.2.2.1 Shared Transport provided on DS1 or VT1.5 circuits, shall, at a minimum, meet the performance, availability, jitter, and delay requirements specified for central office to central office connections in accordance with the applicable industry standard technical references.
- 8.2.2.2 Shared Transport provided on DS3 circuits, STS-1 circuits, and higher transmission bit rate circuits shall, at a minimum, meet the performance, availability, jitter, and delay requirements specified for central office to central office connections in accordance with the applicable industry standard technical references.

- 8.2.2.3 BellSouth shall be responsible for the engineering, provisioning, and maintenance of the underlying equipment and facilities that are used to provide Shared Transport.
- 8.2.2.4 At a minimum, Shared Transport shall meet all of the requirements set forth in the applicable industry standard technical references.
- 8.3 Dedicated Transport
- 8.3.1 Definition: Dedicated Transport is BellSouth transmission facilities, including all technically feasible capacity-related services including, but not limited to, DS1, DS3 and OCn levels, dedicated to a particular customer or carrier, that provides telecommunications between wire centers owned by BellSouth or requesting telecommunications carriers, or between switches owned by BellSouth or requesting telecommunications carriers.
- 8.3.2 BellSouth shall offer, at the rates set forth in Exhibit A, Dedicated Transport in each of the following manners:
- 8.3.2.1 As capacity on a shared facility.
- 8.3.2.2 As a circuit (e.g., DS1, DS3, OC-n, STS-1) dedicated to TCG; and,
- 8.3.2.3 As dedicated transport on an existing SONET ring. Such dedicated transport shall include all the features, functions, and capabilities of that existing SONET ring, to the extent technically feasible.
- 8.3.2.4 Nothing in this Section shall be construed to require BellSouth to construct transport facilities where such a system does not presently exist, but BellSouth shall provide the electronics necessary to provide such dedicated transport to TCG on existing facilities.
- 8.3.3 When Dedicated Transport is provided as a circuit or as capacity on a shared facility, it shall include, at Parity and on a nondiscriminatory basis, (as appropriate):
- 8.3.3.1 Multiplexing functionality;
- 8.3.3.2 Grooming functionality; and,
- 8.3.3.3 Where available, redundant equipment and facilities necessary to support protection and restoration.

8.3.4 When Dedicated Transport is provided as a system, it shall include, at Parity and on a nondiscriminatory basis: 8.3.4.1 Transmission equipment such as multiplexers, line terminating equipment, amplifiers, and regenerators; 8.3.4.2 Inter-office transmission facilities such as optical fiber, Dark Fiber, copper twisted pair, and coaxial cable; 8.3.4.3 Where available, redundant equipment and facilities necessary to support protection and restoration; and. 8.3.4.4 Dedicated Transport includes the Digital Cross-Connect System (DCS) functionality as an option. 8.3.5 Technical Requirements - Dedicated Transport 8.3.5.1 When BellSouth provides Dedicated Transport as a circuit or a system, the entire designated transmission circuit or system (e.g., DS1, DS3, STS-1) shall be dedicated to TCG designated traffic. 8.3.5.2 When requested by TCG, Dedicated Transport shall provide physical diversity. Physical diversity means that two circuits are provisioned in such a way that, where available, no single failure of facilities or equipment will cause a failure on both circuits. 8.3.5.3 When physical diversity is requested by TCG, BellSouth shall provide the maximum feasible physical separation between transmission paths for all facilities and equipment (unless otherwise agreed by TCG). 8.3.5.4 Transmission rates shall be as specified by TCG. 8.3.5.5 BellSouth shall offer the following interface transmission rates for **Dedicated Transport:** DS1 (Extended SuperFrame - ESF/B8ZS, D4, and unframed 8.3.5.5.1 applications shall be provided); 8.3.5.5.2 DS3 (C-bit Parity and unframed applications shall be provided); 8.3.5.5.3 Where dedicated transport is provided over SONET, BellSouth shall provide it at Parity.

8.5.6	If requested by TCG, BellSouth shall provide cross-office wiring up to suitable Point of Termination (POT) between Dedicated Transport a TCG's designated equipment. BellSouth shall provide the following equipment for the physical POT:	anc
8.3.5.6.1	DSX1 for DS1s or VT1.5s;	
8.3.5.6.2	DSX3 for DS3s or STS-1s; and	
8.3.5.6.3	LGX for optical signals (e.g., OC-3 and OC-12).	
8.3.5.7	For Dedicated Transport provided by BellSouth, Bellsouth shall desithe system (including but not limited to facility routing and termination points) as specified by TCG.	_
8.3.5.8	Where technically feasible and where available, BellSouth sh provide electronic provisioning control for dedicated transport.	nal
8.3.5.9	Where technically feasible and where available, BellSouth sh provide electronic provisioning control for dedicated transport.	nal
8.3.5.10	BellSouth shall offer Dedicated Transport together with and separat from DCS.	ely
8.3.6	Technical Requirements - Dedicated Transport Using SON Technology.	ΕT
8.3.6.1	BellSouth shall provide SONET standard interfaces in accordar with the applicable industry standards.	ıce
8.3.6.2	At a minimum, Dedicated Transport shall meet each of the requirement set forth in the applicable technical references.	nts
8.3.7	Local Channel	
8.3.7.1	The Local Channel is the dedicated transmission path between TCG point of presence and the BSWC.	ì's
8.3.7.2	Local Channels may be used for either switched or non-switched traffic. Rates for Local Channels are contained in Exhibit A of this Attachment 2.	
8.3.7.3	Technical Requirements.	

- 8.3.7.3.1 This Section sets forth technical requirements for all Dedicated Transport.
- 8.3.7.3.2 When BellSouth provides Dedicated Transport as a circuit or a system, the entire designated transmission circuit or system (e.g., DS1, DS3, STS-1) shall be dedicated to TCG designated traffic.
- 8.3.7.3.3 BellSouth shall offer Dedicated Transport in all documented bandwidth interfaces used within BellSouth's network, including, but not limited to, DS1 and DS3 and OCn.
- 8.3.7.3.4 For DS1 or VT1.5 circuits, Dedicated Transport shall, at a minimum, meet the performance, availability, jitter, and delay requirements specified for end user interface to central office connections in the technical reference set forth in the applicable industry standard technical reference.
- 8.3.7.3.5 For DS3 circuits, STS-1 circuits, and higher rate circuits, Dedicated Transport shall, at a minimum, meet the performance, availability, jitter, and delay requirements specified for end user interface to central office connections in the technical reference set forth in the applicable industry standard technical reference.
- 8.3.7.3.6 When requested by TCG, Dedicated Transport shall provide physical diversity. Physical diversity means that two circuits are provisioned in such a way that no single failure of facilities or equipment will cause a failure on both circuits.
- 8.3.7.3.7 When physical diversity is requested by TCG, BellSouth shall provide the maximum feasible physical separation between intra-office and inter-office transmission paths (unless otherwise agreed by TCG). BellSouth shall take appropriate steps to assure physical diversity continues to be provided for the duration of the period that TCG employs or until such time that TCG notifies BellSouth that physical diversity is no longer required.
- 8.3.7.3.8 Upon TCG's request, BellSouth shall provide nondiscriminatory performance monitoring and alarming.
- 8.3.7.3.9 BellSouth shall offer the following interface transmission rates for Dedicated Transport:
- 8.3.7.3.9.1 When Dedicated Transport is provided as a system, BellSouth shall design the system according to BellSouth's network infrastructure to allow for the termination points specified by TCG.

8.3.7.3.10 At a minimum, Dedicated Transport shall meet each of the requirements set forth in the applicable industry standard technical references.

#### 8.4 DARK FIBER

- 8.4.1 Definition
- 8.4.1.1 Dark Fiber is optical transmission facilities without attached multiplexing, aggregation or other electronics that connects two points within BellSouth's network. Dark Fiber also includes strands of optical fiber existing in aerial or underground cable which may have lightwave repeater (regenerator or optical amplifier) equipment interspliced to it at appropriate distances, but which has no line terminating elements terminated to such strands to operationalize its transmission capabilities.
- 8.4.2 Requirements
- 8.4.2.1 BellSouth shall make available Dark Fiber where it exists in BellSouth's network and where, as a result of future building or deployment, it becomes available. If BellSouth has plans to use the fiber within a two-year planning period, there is no requirement to provide said fiber to TCG.
- 8.4.2.2 If the requested dark fiber has any lightwave repeater equipment interspliced to it, BellSouth will remove such equipment at TCG's request subject to time and materials charges.
- 8.4.2.3 TCG may test the quality of the Dark Fiber to confirm its usability and performance specifications.
- 8.4.2.4 BellSouth shall use its best efforts to provide to TCG information regarding the location, availability and performance of Dark Fiber within ten (10) business days for a records based answer and twenty (20) business days for a field based answer, after receiving a request from TCG ("Request"). Within such time period, BellSouth shall send written confirmation of availability of the Dark Fiber ("Confirmation"). From the time of the Request to forty-five (45) days after Confirmation, BellSouth shall hold such requested Dark Fiber for TCG's use and may not allow any other party to use such media, including BellSouth.
- 8.4.2.5 BellSouth shall use its best efforts to make Dark Fiber available to TCG within thirty (30) business days after it receives written confirmation from TCG that the Dark Fiber previously deemed available by BellSouth is wanted for use by TCG. This includes

identification of appropriate connection points (e.g., Light Guide Interconnection ("LGX") or splice points) to enable TCG to connect or splice TCG provided transmission media (e.g., optical fiber) or equipment to the Dark Fiber.

- 8.4.2.6 Dark fiber shall meet the manufacturers' design specifications.
- 8.4.2.7 TCG may splice and test Dark Fiber obtained from BellSouth using TCG or TCG designated personnel. BellSouth shall provide appropriate interfaces to allow splicing and testing of Dark Fiber. BellSouth shall provide an excess cable length of 25 feet minimum (for fiber in underground conduit) to allow the uncoiled fiber to reach from the manhole to a splicing van.

### 9 Signaling Networks and Call-Related Databases

9.1 BellSouth shall provide TCG access to signaling networks, call-related databases, and service management systems on an unbundled basis for the provision of a telecommunications service.

### 9.2 Signaling Networks

- 9.2.1 Signaling networks include, but are not limited to, signaling links and signaling transfer points. When TCG purchases unbundled switching capability from BellSouth, BellSouth shall provide access to its signaling network from that switch in the same manner in which it obtains access itself. BellSouth shall provide TCG with its own switching facilities access to BellSouth's signaling network for each of the TCG switches. This connection shall be made in the same manner as BellSouth connects one of its own switches to a signaling transfer point.
- 9.2.2 Signaling Link Transport is a set of two or four dedicated 56 Kbps. transmission paths between TCG-designated Signaling Points of Interconnection ("SPOI") and BellSouth Point of Interconnection that provides appropriate physical diversity.
- 9.2.3 The network termination point where this interconnection takes place is called the STP port termination.
- 9.2.4 Technical Requirements
- 9.2.4.1 Signaling Link Transport shall consist of full duplex mode 56 kbps transmission paths.
- 9.2.4.2 Of the various options available, Signaling Link Transport shall perform in the following two ways:

- 9.2.4.2.1 As an "A-link" which is a connection between a switch or SCP and a home Signaling Transfer Point Switch ("STPS") pair and consists of two links; and
- 9.2.4.2.2 As a "D/B-link" which is a connection between two STPS pairs in different company networks (e.g., between two STPS pairs for two Competitive Local Exchange Carriers ("CLECs")) and consists of four links.
- 9.2.4.3 A signaling link layer shall satisfy a performance objective such that:
- 9.2.4.3.1 There shall be no more than two minutes down time per year for an A-link layer; and
- 9.2.4.3.2 There shall be negligible (less than 2 seconds) down time per year for a B-link layer.
- 9.2.4.4 A signaling link layer shall satisfy interoffice and intraoffice diversity of facilities and equipment, such that:
- 9.2.4.4.1 No single failure of facilities or equipment causes the failure of both links in an A-link layer (i.e., the links should be provided on a minimum of two separate physical paths end-to-end); and
- 9.2.4.4.2 No two concurrent failures of facilities or equipment shall cause the failure of all four links in a D/B-link layer (i.e., the links should be provided on a minimum of three separate physical paths end-to-end).
- 9.2.4.5 The Signaling Point of Interconnection (SPOI) for each link shall be located at a cross-connect element, such as a DSX-1, in the central office where BellSouth STPS is located. There shall be a DS1 or higher rate transport interface at each of the SPOIs. Each signaling link shall appear as a DS0 channel within the DS1 or higher rate interface. BellSouth shall offer higher rate DS1 signaling for interconnecting TCG local switching systems or STPSs with BellSouth STPSs as soon as these become approved ANSI standards and available capabilities of BellSouth STPSs. BellSouth and TCG will work jointly to establish mutually acceptable SPOIs.

### 9.2.5 Signaling Transfer Points

- 9.2.5.1 Definition
- 9.2.5.1.1 Signaling Transfer Points is a signaling network function that includes all of the capabilities provided by the STPSs and their associated signaling links which enable the exchange of SS7 messages among and between switching elements, database elements and STPS.

- 9.2.5.2 Technical Requirements
- 9.2.5.2.1 STPs shall provide access to Network Elements connected to BellSouth SS7 network. These include:
- 9.2.5.2.1.1 BellSouth Service Control Points/DataBases and
- 9.2.5.2.1.2 Third-party-provided STPSs.
- 9.2.5.2.2 The connectivity provided by STPs shall fully support the functions of all Network Elements and TCG or other third-party switching systems and STPs connected to BellSouth's SS7 network. This explicitly includes the use of BellSouth's SS7 network to convey messages which neither originate nor terminate at a signaling end point directly connected to BellSouth's SS7 network (i.e., transient messages). When BellSouth SS7 network is used to convey transient messages, there shall be no alteration of the Integrated Services Digital Network User Part ("ISDNUP") or Transaction Capabilities Application Part ("TCAP") user data that constitutes the content of the message.
- 9.2.5.2.3 If a BellSouth tandem switch routes calling traffic, based on dialed or translated digits, on SS7 trunks between an TCG local switch and third party local switch, BellSouth SS7 network shall convey the TCAP messages that are necessary to provide Call Management features (Automatic Callback, Automatic Recall, and Screening List Editing) between the TCG local STPSs and the STPSs that provide connectivity with the third party local switch, even if the third party local switch is not directly connected to BellSouth STPSs.
- 9.2.5.2.4 STPs shall provide all functions of the MTP as defined in the applicable industry standard technical references.
- 9.2.5.2.5 STPs shall provide on a non-discriminatory basis all functions of the Operations, Maintenance and Administration Part ("OMAP") commonly provided by STPSs. All OMAP functions will be on a "where available" basis and can include:
- 9.2.5.2.5.1 MTP Routing Verification Test ("MRVT") and
- 9.2.5.2.5.2 SCCP Routing Verification Test ("SRVT").
- 9.2.5.2.6 In cases where the destination signaling point is a BellSouth local or tandem switching system or database, or is an TCG or third party local or tandem switching system directly connected to the BellSouth SS7 network, STPs shall perform MRVT and SRVT to the destination signaling point. In all other cases, STPs shall perform MRVT and

SRVT to a gateway pair of STPSs in an SS7 network connected with the BellSouth SS7 network. This requirement shall be superseded by the specifications for Internetwork MRVT and SRVT if and when these become approved ANSI standards and available capabilities of BellSouth STPSs, and if mutually agreed upon by TCG and BellSouth.

- 9.2.5.2.7 BellSouth STPs shall route mutually agreeable AIN responses from the TCG SCP via SS7 network interconnect to the local switch designated in the Signaling Connection Control Part ("SCCP") called party address.
- 9.2.5.2.8 STPs shall be equal to or better than the technical specifications set forth in the applicable industry standard technical references.

### 9.2.5.3 Message Screening

- 9.2.5.3.1 BellSouth shall set message screening parameters so as to accept messages from TCG local or tandem switching systems destined to any signaling point in the BellSouth SS7 network or any network interconnected to the BellSouth SS7 network with which the TCG switching system has a legitimate signaling relationship.
- 9.2.5.3.2 BellSouth shall set message screening parameters so as to accept messages destined to/from an TCG local or tandem switching system or to/from an TCG Service Control Point from any signaling point or network interconnected to the BellSouth SS7 network with which the TCG switching system has a legitimate signaling relationship.

### 9.3 SS7 Advanced Intelligent Network ("AIN") Access

- 9.3.1 SS7 AIN Access shall provide the TCG SCP access to BellSouth local switch via interconnection of BellSouth SS7 and TCG SS7 Networks. BellSouth shall offer SS7 access through its STPs. If BellSouth requires a mediation device on any part of its network, BellSouth must route its calls in the same manner. The interconnection arrangement shall result in the BellSouth local switch recognizing the TCG SCP as at least at parity with BellSouth's SCP's in terms of interfaces, performance and capabilities.
- 9.3.2 SS7 AIN Access is the provisioning of AIN triggers in a BellSouth local switch and interconnection of the BellSouth SS7 network with the TCG SS7 network to exchange TCAP queries and responses with an TCG SCP.

### 9.4 Call-Related DataBases

#### 9.4.1 Definition

- 9.4.1.1 Call-related databases are defined as databases, other than operations support systems, that are used in signaling networks for billing and collection, or the transmission, routing, or other provision of a telecommunications service. For purposes of switch query and database response through a signaling network, BellSouth shall provide access to its call-related databases, including but not limited to, the Calling Name Database, 911 Database, E911 Database, Line Information Database, Toll Free Calling Database, Advanced Intelligent Network Databases, and downstream number portability databases by means of physical access at the signaling transfer point linked to the unbundled databases. BellSouth shall not be required to unbundle the services created in the AIN platform and architecture that qualify for proprietary treatment. BellSouth shall allow TCG when TCG has purchased BellSouth's local switching capability to use BellSouth's service control point element in the same manner, and via the same signaling links, as BellSouth itself. BellSouth shall allow TCG when it has deployed its own switch, and has linked that switch to BellSouth's signaling system, to gain access to BellSouth's service control point in a manner that allows TCG to provide any call-related databasesupported services to customers served by TCG's switch. BellSouth shall provide TCG, upon request, with access to call-related databases in a manner that complies with section 222 of the Act.
- 9.4.2 A Service Control Point ("SCP") is a specific type of Database functionality deployed in a Signaling System 7 ("SS7") network that executes service application logic in response to SS7 queries sent to it by a switching system also connected to the SS7 network.
- 9.4.3 Technical Requirements
- 9.4.3.1 Requirements for call-related databases within this section address storage of information, access to information (e.g., signaling protocols, response times), and administration of information (e.g., provisioning, administration, and maintenance). All call-related databases shall be provided in accordance with the following requirements:
- 9.4.3.1.1 BellSouth shall provide physical access to SCPs through the SS7 network and protocols, as specified in this Attachment 2, with TCAP as the application layer protocol.
- 9.4.3.1.2 BellSouth shall provide physical interconnection to databases via industry standard interfaces and protocols.

9.4.3.2 The reliability of interconnection options shall be consistent with requirements for diversity and survivability.

### 9.4.4 Database Availability

- 9.4.4.1 Call-related databases shall have a maximum unscheduled unavailability of 30 minutes per year. Unavailability due to software and hardware upgrades shall be scheduled during minimal usage periods and only be undertaken upon proper notification to providers which might be impacted. Any downtime associated with the provision of call-related databases will impact all service providers, including BellSouth, equally.
- 9.4.4.2 Any TCG order for data to be added, modified or deleted from the databases shall be consistent with the ordering and provisioning requirements of this Agreement.
- 9.4.4.3 BellSouth shall make available call-related database functionality and complete database transactions (e.g., add, modify or delete) for TCG customer records stored in BellSouth's databases on a basis that is equivalent to that which it provides to itself or third-party requesting telecommunications carriers.

## 9.4.5 Line Information Database ("LIDB")

- 9.4.5.1 TCG acknowledges that BellSouth will store in its LIDB only records relating to service in the BellSouth region.
- 9.4.5.2 Definition.
- 9.4.5.2.1 The LIDB is a transaction-oriented database accessible through Common Channel Signaling ("CCS") networks. It contains records associated with customer Line Numbers and Special Billing Numbers relating to service in the BellSouth region.
- 9.4.5.2.2 The LIDB Storage Agreement, which contains the terms and conditions for TCG's access to LIDB, is attached as Exhibit A to Attachment 6, incorporated herein by this reference.

#### 9.4.6 Toll Free Number Database

9.4.6.1 The Toll Free Number Database is a SCP that provides functionality necessary for toll free (e.g., 800 and 888) number services by providing routing information and additional so-called vertical features during call set-up in response to queries from SSPs. BellSouth shall provide the Toll Free Number Database in accordance with the following:

- 9.4.6.1.1 BellSouth shall make BellSouth Toll Free Number Database available for TCG to query with a toll-free number and originating information.
- 9.4.6.1.2 The Toll Free Number Database shall return carrier identification and, where applicable, the queried toll free number, translated numbers and instructions as it would in response to a query from a BellSouth switch.
- 9.4.6.2 Interface Requirements
- 9.4.6.2.1 The signaling interface between the TCG or other local switch and the Toll-Free Number database shall use the TCAP protocol and in the signaling network interface as specified in the applicable industry standard technical references.
- 9.4.7 Automatic Location Identification/Data Management System ("ALI/DMS")
- 9.4.7.1 The ALI/DMS Database contains end user information (including name, address, telephone information, and sometimes special information from the local service provider or customer) used to determine to which PSAP to route the call. The ALI/DMS database is used to provide more routing flexibility for E911 calls than 911. BellSouth shall provide the Emergency Services Database in accordance with the following:
- 9.4.7.2 Technical Requirements
- 9.4.7.2.1 BellSouth shall provide an electronic interface to the ALI/DMS database, through which TCG or its agent may provide a daily update of TCG Customer Information. BellSouth shall provide TCG with record input format, consistent with the requirements imposed on BellSouth by the governmental body administering 911 services. BellSouth shall provide error reports from the ALI/DMS data base to TCG as soon as possible, but in any event, within 24 hours after TCG or its agents enters information into the ALI/DMS data base. The error reports may be provided electronically if TCG purchases the capability. If an electronic interface is not available as an offering or because of a system outage for TCG or its agents to provide daily updates to the ALI/DMS database or for BellSouth to provide error reports from the ALI/DMS database, BellSouth shall establish a process or procedure to receive, send and process within one business day TCG Customer Information. The error files will contain the TCG reference date and file number of the original record sent.
- 9.4.7.2.2 The ALI/DMS database shall contain the following end user information:

- 9.4.7.2.2.1 Name;
- 9.4.7.2.2.2 Address;
- 9.4.7.2.2.3 Telephone number; and
- 9.4.7.2.2.4 Other information as appropriate (e.g., whether an end user is blind or deaf or has another disability).
- 9.4.7.2.3 When the BellSouth is responsible for administering the ALI/DMS database in its entirety, ported number NXXs entries for the ported numbers should be maintained unless TCG requests otherwise and shall be updated if TCG requests, provided TCG supplies BellSouth with the updates.
- 9.4.7.2.4 When Remote Call Forwarding ("RCF") is used to provide number portability to the local end user and a remark or other appropriate field information is available in the database, the shadow or "forwarded-to" number and an indication that the number is ported shall be added to the end user record.
- 9.4.7.2.5 If BellSouth is responsible for configuring PSAP features (for cases when the PSAP or BellSouth supports an ISDN interface) it shall ensure that CLASS Automatic Recall (Call Return) is not used to call back to the ported number. Although BellSouth currently does not have ISDN interface, BellSouth agrees to comply with this requirement once ISDN interfaces are in place.
- 9.4.7.2.6 At either Party's option, however not to exceed annually unless otherwise agreed to by the Parties, the databases of both Parties shall be compared for accuracy and uniformity. If any discrepancies are found as a result of the comparison, the Parties shall work cooperatively to correct the discrepancies within a reasonable time. The cost of the implementation of the request made other than annually shall be borne by the Party making the request.
- 9.4.7.3 Interface Requirements
- 9.4.7.3.1 The interface between the E911 Switch or Tandem and the ALI/DMS database for TCG customers shall meet industry standards.

## 9.4.8 Calling Name Delivery Database Service

9.4.8.1 Calling Name Delivery Database Service ("CNAM") provides TCG the ability to associate a name with the calling party number, allowing the end user subscriber (to which a call is being terminated) to view the calling party's name before the call is answered. This service also

provides TCG the opportunity to load and store its subscriber name in the BellSouth CNAM SCPs.

9.4.8.2 The CNAM Database Service Agreement is included as Exhibit B to this Attachment 2 and incorporated herein by this reference.

### 10 Directory Assistance Database Service ("DADS")

- Directory Assistance ("DA") database contains all customer data in the database used by BellSouth to provide its own DA service and where BellSouth is authorized to include the customer data of a telecommunications carrier in the database available to TCG. BellSouth shall provide access to the DA database in one of two manners.
- 10.2 BellSouth shall make its Directory Assistance Database Service ("DADS") available solely for the expressed purpose of providing Directory Assistance type services to TCG end users. Directory Assistance type service is defined as a service that allows TCG end users to obtain the name, telephone numbers and addresses of other subscribers of telecommunications services. TCG agrees that Directory Assistance Database Service ("DADS") will not be used for any purpose which violates federal or state laws, statutes, regulatory orders or tariffs. Except for the permitted use, TCG shall not disclose DADS and shall provide due care in providing for the security and confidentiality of DADS. Further, TCG authorizes the inclusion of TCG's Directory Assistance listings in the BellSouth Directory Assistance products.
- 10.3 BellSouth shall provide TCG initially with a base file of subscriber listings which reflect all listing change activity occurring since TCG's most recent update via magnetic tape, and subsequently using electronic connectivity such as Network Data Mover to be developed mutually by TCG and BellSouth. TCG agrees to assume the costs associated with CONNECT: Direct<sup>TM</sup> connectivity, which will vary depending upon volume and mileage.
- 10.4 BellSouth will require approximately one month after receiving an order to prepare the base file. BellSouth will provide daily updates to TCG which will reflect listing change activity occurring since TCG's most recent update. BellSouth shall provide updates to TCG on a business, residence, or combined business and residence basis. TCG agrees that the updates shall be used solely to keep the information current. Delivery of daily updates will commence the day after TCG receives the base file.

- 10.5 BellSouth is authorized to include TCG Directory Assistance listing information in its Directory Assistance Database Service. Any other use by BellSouth of TCG Directory Assistance listing information is not authorized and with the exception of a request for DADS, BellSouth shall refer any request for such information to TCG.
- 10.6 BellSouth shall provide to TCG, upon request, via DADs, the names and addresses for BellSouth.
- 10.7 TCG and other telecommunication carriers' subscribers that have unlisted and non-published directory listings. The date files shall contain a special indicator showing that the subscribers account is indicator showing that the subscribers' account is either unlisted or unpublished.
- 10.8 Rates for DADS are as set forth in Exhibit A of this Attachment 2.
- Direct Access to Directory Assistance Service ("DADAS") will provide TCG's directory assistance operators with the ability to search all available BellSouth subscriber listings using the Directory Assistance search format. Subscription to DADAS will allow TCG to utilize its own switch, operator workstations and optional audio subsystems.
- 10.10 BellSouth will provide DADAS from its DA location. TCG will access the DADAS system via BellSouth provided point of availability. TCG has the responsibility of providing the physical links required to connect to the point of availability. These facilities may be purchased from BellSouth as rates and charges billed separately from the charges associated with this offering.
- 10.11 A specified interface to each TCG subsystem will be provided by BellSouth. Interconnection between TCG's system and a specified BellSouth location will be pursuant to the use of TCG-owned or TCG-leased facilities and shall be appropriate sized based upon the volume of queries being generated by TCG.
- 10.12 The specifications for the three interfaces necessary for interconnection are available in the following documents:
- 10.12.1 DADAS to Subscriber Operator Position System Northern Telecom Document CSI-2300-07; Universal Gateway/Position Message Interface Format Specification;
- 10.12.2 DADAS to Subscriber Switch Northern Telecom Document Q210-1 Version A107; NTDMS/CCIDAS System Application Protocol; and TCG Document 250-900-535 Operator Services Position System

Listing Service and Application Call Processing Data Link Interface Specification;

- 10.12.3 DADAS to Audio Subsystem (Optional) Directory One Call Control to Audio Response Unit system interface specifications are available through Northern Telecom as a licensed access protocol Northern Telecom Document 355-004424 and Gateway/Interactive Voice subsystem Protocol Specification.
- 10.12.4 Rates for DADAS are as set forth in Exhibit A of this Attachment 2.

## 11 Service Management System

- 11.1 Definition
- 11.1.1 A Service Management System is defined as a computer database or system not part of the public switched network that, among other things: (1) interconnects to the service control point and sends to that service control point the information and call processing instructions needed for a network switch to process and complete a telephone call; and (2) provides telecommunications carriers with the capability of entering and storing data regarding the processing and completing of a telephone call. BellSouth shall provide TCG, upon request, with access to a Service Management System in a manner that complies with Section 222 of the Act.
- 11.2 BellSouth shall provide TCG with the information necessary to enter correctly, or format for entry, the information relevant for input into BellSouth's service management system.
- 11.3 BellSouth shall provide TCG the same access to design, create, test, and deploy Advanced Intelligent Network-based services at the service management system, through a service creation environment, that BellSouth provides itself.
- 11.4 BellSouth shall provide access to any and all BellSouth non-proprietary service applications resident in BellSouth's SCP. Such access may be from TCG's switch or BellSouth's unbundled Local Switching element.
- 11.5 Service Management Systems provide operational interfaces to allow for provisioning, administration and maintenance of subscriber data and service application data stored in SCPs.
- 11.6 BellSouth's Service Creation Environment ("SCE") and Service Management System ("SMS") Advanced Intelligent Network ("AIN")

Access shall provide TCG the capability that will allow TCG to create service applications in a BellSouth Service Creation Environment and deploy those applications in a BellSouth SMS to a BellSouth SCP. TCG's service applications interact with AIN triggers provisioned on a BellSouth SSP. BellSouth shall provide TCG access to the BellSouth Service Creation Environment in a manner equal to what BellSouth provides itself or requesting telecommunications carriers.

- 11.7 BellSouth's SCE/SMS AIN Access shall provide access to SCE hardware, software, testing and technical support (e.g., help desk, system administrator) resources available to TCG. Scheduling procedures shall provide TCG equivalent priority to these resources.
- 11.8 BellSouth SCP shall partition and protect TCG service logic and data from unauthorized access, execution or other types of compromise.
- 11.9 When TCG selects SCE/SMS AIN Access, BellSouth shall provide training, documentation, and technical support to enable TCG to use BellSouth's SCE/SMS AIN Access to create and administer applications. Training, documentation, and technical support will address use of SCE and SMS access and administrative functions, but will not include support for the creation of a specific service application.
- 11.10 When TCG selects SCE/SMS AIN Access, BellSouth shall provide for a secure, controlled access environment in association with its internal use of AIN components.
- 11.11 When TCG selects SCE/SMS AIN Access for providing services on TCG's network, BellSouth and TCG will work cooperatively to resolve technical and provisioning issues.

# 12 Trunk Interface Requirements

12.1 If a municipality has converted to E911 service, TCG will forward 911 calls to the appropriate E911 primary tandem, along with ANI, based upon the current E911 end office to tandem homing arrangement as provided by BellSouth. If the primary tandem trunks are not available, TCG will alternatively route the call to a designated 7-digit local number residing in the appropriate PSAP. This call will be transported over BellSouth's interoffice network and will not carry the ANI of the calling party, which is in parity with BellSouth's handling of 911 calls from its customers.

### 12.2 **911/E911 Trunks**

### 12.2.1 Local Switch and Access Tandem Trunks

- 12.2.1.1 BellSouth shall provide trunks groups provisioned exclusively to carry intraLATA traffic, as designated by TCG.
- 12.2.1.2 BellSouth shall provide trunk groups provisioned exclusively to carry interLATA traffic, as designated by TCG.
- 12.2.1.3 BellSouth shall provide SS7 trunks which provide SS7 interconnection. At TCG's request, MF trunks may be substituted for SS7 trunks where applicable.
- 12.2.1.4 BellSouth shall simultaneous route calls based on dialed digits (in accordance with the standard GR-317-CORE), and Carrier Identification Code (in accordance with the standard GR-394-CORE) over a single SS7 trunk group.
- 12.3 911 and E911
- 12.3.1 If TCG orders Services and Elements, then TCG is also responsible for providing E911 to its end users. BellSouth agrees to offer access to the 911/E911 network pursuant to the following terms and conditions set forth in this Attachment.
- 12.3.2 Definition
- 12.3.2.1 The 911 and E911 are requirements that provide a caller access to the applicable emergency service bureau by dialing a 3-digit universal telephone number (911). 911 Arrangements are arrangements for routing 911 calls from TCG end users to the appropriate PSAP, passing certain end user information for display at the PSAP answering station based on the class of 911 service (911 or E911) deployed in the area. BellSouth shall provide 911 Arrangements to TCG in accordance with the provisions below in areas where TCG is authorized to provide local exchange service and BellSouth is the 911 service provider. The provisions in this Section apply only to 911 Arrangements. The 911 functionality for Local Services Resale shall be governed by provisions in Attachment 1 of this Agreement incorporated herein by reference. In providing 911 Arrangements to TCG, BellSouth shall comply with all laws, rules and regulations concerning emergency services. The 911 and E911 functions provided to TCG shall be at least equal in quality and functionality with the support and services that BellSouth provides to its own retail end users.

### 12.3.3 Requirements

- 12.3.3.1 911 Service Provisioning. For 911 service, BellSouth will provide to TCG a list consisting of each municipality that subscribes to 911 service. The list will also provide, if known, the E911 conversion date for each municipality and, for network routing purposes, a ten-digit directory number representing the appropriate emergency answering position for each municipality subscribing to 911. TCG will be required to arrange to accept 911 calls from its end users in municipalities that subscribe to 911 service and translate the 911 call to the appropriate 10-digit directory number as stated on the list provided by BellSouth. TCG will be required to route that call to BellSouth at the appropriate to install dedicated facilities from its serving wire center to the appropriate BellSouth tandem or end office. When a municipality converts to E911 service, TCG will be required to discontinue the 911 procedures and being using E911 procedures.
- 12.3.3.2 E911 Service Provisioning. For E911 service, TCG will be required to install a minimum of two dedicated trunks originating from the TCG serving wire center and terminating to the appropriate E911 tandem. The dedicated trunks shall be, at a minimum, DS-0 level trunks configured either as a 2-wire analog interface or as part of a digital (1.544 Mb/s) interface. Either configuration shall use CAMA-type signaling with multifrequency ("MF") pulsing that will deliver automatic number identification ("ANI") with the voice portion of the call. If the user interface is digital, MF pulses, as well as other AC signals, shall be encoded per the u-255 Law convention. TCG will be required to provide BellSouth daily updates to the E911 database. TCG will be required to forward 911 calls to the appropriate E911 tandem, along with ANI, based upon the current E911 end office to tandem homing arrangement as provided by BellSouth. If the E911 tandem trunks are not available, TCG will be required to route the call to a designated 10digit local number residing in the appropriate PSAP. This call will be transported over BellSouth's interoffice network and will not carry the ANI of the calling party. TCG shall be responsible for providing BellSouth with complete and accurate data for submission to the 911/E911 database for the purpose of providing 911/E911 to its end users.
- 12.3.4 Technical Requirements
- 12.3.4.1 At TCG's request, BellSouth and TCG shall establish dedicated trunk groups to route E911 calls placed by TCG end users to the appropriate BellSouth 911 tandem or selective router. Trunks shall be established as CAMA MF trunks until SS7 connectivity is available. Thereafter, trunks shall be established with SS7 signaling.

- 12.3.4.2 BellSouth shall provision 911 trunks within 30 calendar days of receipt of TCG's order, or such shorter time as may be established by law, rule, regulation or Commission or F.C.C. order. Alternatively, at its option, TCG may provide the trunks. Regardless of which party provides the trunks, prior to placing a trunk in service BellSouth and TCG shall cooperate in testing to assure proper functioning of the E911 system for calls delivered over the trunk.
- 12.3.4.3 BellSouth shall assure sufficient capacity at the 911 tandem or selective router to meet TCG's requests for interconnection within 30 calendar days after receipt of the request. There shall be no limit on the number of trunks used by TCG to connect to the 911 tandem or selective router. Interconnection to the 911 tandem shall be established to provide path and route diversity.
- 12.3.4.4 BellSouth shall provide the following information to TCG, and shall promptly notify TCG of any changes:
- 12.3.4.4.1 BellSouth processes and requirements for ordering trunks for 911 trunks and interconnection to the 911 tandem or selective router.
- 12.3.4.4.2 Trunk group specifications.
- 12.3.4.4.3 E911 tandem CLLI codes, circuit IDs, point codes, LEC order number, and IS code and address.
- 12.3.4.4.4 Description of BellSouth's diversity for facility routing.
- 12.3.4.4.5 Maintenance procedures for 911 trunk groups, including, but not limited to, contact names and numbers, escalation lists, and the hours that maintenance is available.
- 12.3.5 E911 Call Routing and Provision Customer Information to PSAP
- 12.3.5.1 BellSouth shall route E911 calls delivered by TCG to BellSouth's 911 tandems or selective routers to PSAPs in the same manner that BellSouth routes E911 calls from its own retail customers. BellSouth shall provide and validate TCG customer information from the ALI/ANI database in the same manner BellSouth provides and validates information for its own retail customers.
- 12.3.5.2 BellSouth shall automatically update the ALI/DMS databases with respect to NPA split conversions.
- 12.3.6 Master Street Address Guide ("MSAG")

- 12.3.6.1 BellSouth shall provide TCG access to the MSAG at least equal in quality and functionality with the access BellSouth provides to itself. BellSouth shall provide TCG with a complete copy of the MSAG via CD Rom which is usable with personal computers, free of charge, once each year. Quarterly updates for each state are available for an additional charge. BellSouth shall cooperate with TCG to ensure the accuracy of information about TCG Customers in the MSAG and shall assist in resolving any errors. If BellSouth discovers an error in the MSAG, BellSouth shall notify PSAPs and TCG of any errors in the MSAG concerning TCG Customers.
- 12.3.7 Other
- 12.3.7.1 BellSouth shall provide TCG with 10-digit emergency telephone numbers for operator handling of emergency calls, at least equal in quality and functionality with the provisions of such information to itself.
- 12.3.8 Technical References
- 12.3.8.1 BellSouth shall provide 911 Arrangements to TCG based upon modified NENA 2 Recommendations.
- 12.3.9 <u>Rates.</u> Charges for 911/E911 service are borne by the municipality purchasing the service. BellSouth will impose no charge on TCG beyond applicable charges for BellSouth trunking arrangements.
- 12.3.10 The 911 and E911 functions provided to TCG shall be at least at parity with the support and services that BellSouth provides to its end users for such similar functionality.
- 12.3.11 <u>Detailed Practices and Procedures</u>. The detailed practices and procedures contained in the E911 Local Exchange Carrier Guide For Facility-Based Providers as amended from time to time during the term of this Agreement will determine the appropriate practices and procedures for BellSouth and TCG to follow in providing 911/E911 services.

																																		UNBUNDL				CATEGORY							
							2-WIRE AS			2-WIRE On			1	2-WIRE IS				4-WIRE AN															2-WIRE AN	ED EXCHANO	It is the inte	process of a Rates for se http://www.i	Geographic	NOTES							
2 Wire Unbundled ADSL Loop without manual service inquiry & facility reservaton - Zone 2	2 Wire Unbundled ADSL Loop without manual service inquiry & facility reservaton - Zone 1	Order Coordination for Specified Conversion Time (per LSR)	2 Wire Unbundled ADSL Loop including manual service inquiry & facility reservation - Zone 3	2 Wire Unbundled ADSL Loop including manual service inquiry & facility reservation - Zone 2	Wire Unbundled ADSL Loop including manual service inquiry & facility reservation - Zone 1	2-WIRE ASYMMETRICAL DIGITAL SUBSCRIBER LINE (ADSL) COMPATIBLE LOOP	2-WIRE ASYMMETRICAL DIGITAL SUBSCRIBER LINE (ADSL) COMPATIBLE	2-Wire Universal Digital Channel (UDC) Compatible Loop - Zone 3	2-Wire Universal Digital Channel (UDC) Compatible Loop - Zone 2	2-WIRE Universal Digital Channel (UDC) COMPATIBLE LOOP  [2-Wire Universal Digital Channel (UDC) Compatible Loop - Zone 1	Order Coordination For Specified Conversion Time (per LSR)	2-Wire ISDN Digital Grade Loop - Zone 2	2-Wire ISDN Digital Grade Loop - Zone 1	ISDN DIGITAL GRADE LOOP	Order Coordination for Specified Conversion Time (per LSR)	4-Wire Analog Voice Grade Loop - Zone 3	00p	4-WIRE ANALOG VOICE GRADE LOOP		2-Wire Analog Voice Grade Loop - Service Level 2 w/Reverse	2-Wire Analog Voice Grade Loop - Service Level 2 w/Reverse	z-wire Analog Voice Grade Loop - Service Level z Wikeverse Battery Signaling - Zone 1	Order Coordination for Specified Conversion Time (per LSR)	z-wire Araiog voice Grade Loop - Service Level z wicoop or Ground Start Signaling - Zone 3	Ground Start Signaling - Zone 2	Ground Start Signaling - Zone 1  2-Wire Analog Voice Grade Loop - Service Level 2 w/Loop or	2-Wire Analog Voice Grade Loop - Service Level 2 w/Loop or	Order Coordination for Specified Conversion Time for UVL-SL1	Manual Order Coordination for UVL-SL1s (per loop)*	Engineering Information Document (FI)	2-Wire Analog Voice Grade Loop - Service Level 1 - Zone 2	.oop -	2-WIRE ANALOG VOICE GRADE LOOP	UNBUNDLED EXCHANGE ACCESS LOOP	intent of the Parties that where applicable state commissions have approved rates	process of enhancing its billing systems in order to accomodate this Geographically Deaveraged UNE Zone Rate Structure. Until these enhancements are accomplished, estimated to be mid 2001, the UNE Zone 1 rate will be billed for all serving servines residing in UNE Zones 2, 3 and UNE Zone 4, where applicable, will not be billed. Once billing enhancements are complete, all applicable UNE Zone rates reflected in this Agreement will be billed. Reference internet Website http://www.interconnection.bellsouth.com/become_clec/ docs/interconnection/deavuzns.pdf to view Geographically Deaveraged UNE Zone Designations by Central Office.	Geographically Deaveraged UNE Zones and applicable rates have been established for certain services, as shown in this Agreement.	UNBUNDLED NETWORK ELEMENT							
							LOOP																													illy Deaverag s, will not be vuzns.pdf to	ned for certa	Interim Z							
2	_	c	ω	2	_			ω	2	_	C	0 10	_			ω Ν	3 <u>~</u>		ω	N	•	1		3	2	_				C	2 10	_			r network e	ged UNE Zi billed. Onc view Geo!	in services	Zone							
UAL	UAL	UAL	IΑI	UAL	UAL			UDC	UDC	UDC	UDN	UDN	UDN		UEA	UEA	UEA		UEA	UEA		UEA	UEA	UEA	UEA	UEA	i i	I I AN	UEANL	UEANI CEANI	UEANL	UEANL			for network elements and other	one Rate Struct ce billing enhanc graphically Dear	s, as shown in t	BCS							
UAL2W	UAL2W	OCOSL	IIAI 2X	UAL2X	UAL2X			UDC2X	UDC2X	UDC2X	OCOSL	U1L2X	U1L2X		OCOSL	UEAL4	UEAL4	C	UEAR2	UEAR2	1	UEAR2	OCOSL	UEAL2	UEAL2	UEAL2		0000	UEAMC	0	UEAL2	UEAL2			ner services set	ure. Until these sements are cor veraged UNE Zo		USOC							
\$16.46	\$8.79	\$20.40	\$28.40	\$16.46	\$8.79			\$45.56	\$34.83	\$25.73	\$/0.42	\$44.28	\$23.66			\$67.57	\$20.92		\$55.78	\$32.32	***************************************	\$17.27		\$55.78	\$32.32	\$17.27	!			\$20.21	\$19.73	\$13.54			forth in this Agr	enhancements nplete, all applica one Designation	Where Geographically Deaveraged UNE Zones	Rec							
\$205.25	\$205.25	\$36.18		\$713.50	\$713.50			\$233.47	\$233.47	\$233.47	\$36.18					\$457.14		<b>\$</b> 00.10	\$236.75	\$236.75		\$236.75	\$36.18		\$236.75	\$236.75		\$36.18	\$16.31	\$28.76	\$70.44	\$70.44			eement as of the	are accomplishe able UNE Zone r s by Central Offi	hically Deavera	First		Nonrecurring				RATES	
\$129.42	\$129.42	\$009.44	\$609.44	\$609.44	\$609.44			\$158.51	\$158.51	\$158.51	\$431.01	\$431.61	\$431.61			\$348.83	\$348.83		\$177.10	\$177.10	947740	\$177.10		\$177.10	\$177.10	\$177.10		\$36.18	\$16.31	\$28.76	\$44.05	\$44.05			date hereot, suc	id, estimated to ates reflected in ce.	ged UNE Zones	Add'I							
\$100.89	\$100.89							\$105.49	\$105.49	\$105.49																				φ+0.93	\$46.93	\$46.93			ich rates have	be mid 2007 In this Agreer	and applica	First	Disconnect	Nonrecurring					
\$15.88	\$15.88							\$20.48	\$20.48	\$20.48																				04.01\$	\$10.40	\$10.40				nent will be b	ble rates are	Add'l							
\$10.89	\$10.89	\$10.08	\$10.89	\$10.89	\$10.89				\$10.89		\$10.08	\$10.89	\$10.89			\$10.89	10		\$10.89	\$10.89	2000	\$10.89		\$10.89	\$10.89	\$10.89				Т	\$10.89	П			ded this ex	one 1 rate willed. Refer	established	SOMEC			Elec per LSR	Svc Order Submitted			
\$22.00	\$22.00	\$22.00	\$22.00	\$22.00	\$22.00				\$22.00			\$22.00				\$22.00	\$22.00		\$22.00	\$22.00	200	\$22.00		\$22.00	\$22.00	\$22.00					\$22.00	П			been included this exhibit, unless	vill be billed thence Interne	). Statewide	SOMAN				Svc Order Submitted			
																																			otherwise a	or all servic. It Website	rates are ob	SOMAN			Svc Order vs. Electronic-1st	Incremental		SSO	
																																			otherwise agreed to by the	be mid 2001, the UNE Zone 1 rate will be billed for all services residing in Zones 1, nthis Agreement will be billed. Reference internet Website	Statewide rates are obsolete. Further, BellSouth	SOMAN			Svc Order vs. Electronic-Add	Incremental Charge - Manus		RATES	
																														φ0.0 <del>4</del>	\$3.94	\$3.94			Parties.	l N	~ I	SOMAN			Electronic-Disc	Charge - Manual Svc Order vs.	Incremental		
																														0.04	\$3.94	\$3.94				, 3 or 4, i.e.,	s in the	SOMAN			Electronic-Disc Add'I	Charge - Manual Svc Order vs.	Incremental		

																																																						CATEGORY							
						2-WIRE U										l		4-WIKE 19.2,					4-WIRE D												4-W IXE I	4 × 00 C														2-WIRE H			10110	NOTES							
2-Wire Unbuilded Copper Loop/Short without manual service inquiry and facility reservation - Zone 1	Order Coordination for I Inhundled Copper I cope (per Icop)	2 Wire Unbundled Copper Loop/Short including manual service	inquiry & facility reservation - Zone 2	inquiry & facility reservation - Zone 1	2-Wire Unbundled Copper Loop/Short including manual service	nbundled COPPER LOOP	Cidel Cooldination to Specified Coliversion time	Order Coordination for Specified Conversion Time	4 Wire Unbundled Digital Loop 64 Kbps - Zone 2	4 Wire Unbundled Digital Loop 64 Kbps - Zone 1	Order Coordination for specified Conversion Time	4 Wire Unbunded Digital Loop to Kops - Zone 3	4 Wire Unbundled Digital Loop 56 Kbps - Zone 2	4 Wire Criputoled Digital Loop to Robs - Zone 1	4 Wire Unburided Digital 19.2 Nobs	4 Wire Unbuilded Digital 19.2 Kbps	4 Wire Olbanded Digital 19.2 Kbps		Order Coordination for Specified Conversion Time	4-Wire DS1 Digital Loop - Zone 3	4-Wire DS1 Digital Loop - Zone 2	4-Wire DS1 Digital Loop - Zone 1	4-WIRE DS1 DIGITAL LOOP	Order Coordination for Specified Conversion Time	facility reservation - Zone 3	4-Wire Linbundled HDSL Loop without manual service inquiry and	4-Wire Unbundled HDSL Loop without manual service inquiry and	facility reservation - Zone 1	4-Wire Unbundled HDSL Loop without manual service inquiry and	Order Coordination for Specified Conversion Time	facility reservation - Zone 3	facility reservation - Zone 2	4-Wire Unbundled HDSL Loop including manual service inquiry and	facility reservation - Zone 1	4-WIRE HIGH BIT KATE DIGITAL SUBSCRIBER LINE (HUSL) COMPATIBLE LOOP	GUBT BATE DIGTAL SUBSCORES LINE (UDSL) COMBATISHED	Order Coordination for Specified Conversion Time	facility reservation - Zone 3	2 Wire Unbundled HDSL Loop without manual service inquiry and	facility reservation - Zone 2	facility reservation - Zone 1	2 Wire Unbundled HDSL Loop without manual service inquiry and	Order Coordination for Specified Conversion Time	facility reservation - Zone 3	facility reservation - Zone 2	2 Wire Unbundled HDSL Loop including manual service inquiry &	facility reservation - Zone 1	COMPATIBLE LOOP	2-WIRE HIGH BIT RATE DIGITAL SUBSCRIBER LINE (HDSL)	IGH BIT RATE DIGITAL SUBSCRIBER LINE (HDSL) COMPATIBLE L	Order Coordination for Specified Conversion Time (per LSR)	facility reservaton - Zone 3	2 Wire Unbundled ADSL Loop without manual service inquiry &	INRINDI ED NETWORK EI EMENT							
																																-			Č	á														FOG P				Interim Z							
_	10	۵	2	_			1	۵		,  -		۵	V   N	J =	- 0	2 1	-	1		ω	2	_			ω		3				ω	2			1			ω		2				ω	2							ω		O C							
UCL	2 5	5	UCL	UCL			000			ODL				5			5 5	5	USL	USL	USL	USL		무	두		Ē	띺		달	Ī	띺	i	드			H	무	i	Ξ	드		드	두	된		둗				UAL	UAL		RCS							
UCLPW		<u> </u>	UCLPB	UCLPB			0000	OCOS!	UDL64	UDL64		00000	UDL 56	ODL 56	000	UDI 19		10 10	OCOSL	USLXX	USLXX	USLXX		OCOSL	UHL4W	OTIL 4VV		UHL4W		OCOSL	UHL4X	UHL4X	9	UHL4X	l		OCOSL	UHL2W		UHL2W	UHL2W		OCOSL	UHL2X	UHL2X		UHL2X				OCOSL	UAL2W		nsoc							
\$14.94	410.1	£1 F 72	\$15.15	\$14.94				8.75¢	\$40.32	\$35.9	200	8.75¢	\$40.3	6.000	3.70¢	\$40.32 0 453	90000	625.00		\$162.3	\$94.06	\$50.2			\$24.82	\$14.30	9	\$7.68			\$24.82	\$14.38		\$7.68				\$20.33		\$11.78	\$6.29			\$20.33	\$11.78		\$6.29					\$28.40		Bec							
€9			5 \$283.77	4 \$283.77			\$30.I	\$250.99			\$35.18					\$250.99				4 \$849.80		6 \$849.80			2 \$279.79	0 0/2/3//3		8 \$279.79		\$36.18		8 \$748.93		8 \$748.93			\$36.1	3 \$222.58		8 \$222.58	9 \$222.58		\$36.18		8 \$713.50		9 \$713.50				\$36.1	\$		Tire+	Nonrecurring					KATES	1
\$127.	\$16.31	6164	\$164.04	\$164.04			0		\$176.03							\$176.03				\$523	\$523	\$523		ω.	\$203.96	\$203.90		\$203.96			3 \$646.17	3 \$646.17		3 \$646.17			8	8 \$146.75		8 \$146.75	\$146.75			0 \$609.44	\$609.44		0 \$609.44					\$129.42	, and i	Adde							
6 \$100.89	4 4 20.0		4 \$120.6	4 \$120.6				4	3 \$116.85	8	9					3 \$116.85	Т			27	3.27	27		_	6 \$109.64	\$108.04		6 \$109.64			17	17	-	17				75 \$100.89		75 \$100.89	75 \$100.89			44	14		4					2 \$100.89		Disconnect	Nonrecurring	:					
\$15	- 22¢		\$22.45	\$22				774	720	\$27	9					\$27.00								1	\$20.64	\$20.04		\$20.64										\$15.88		\$15.88	\$15.88											\$15	700	Addi	ā						
.88 \$10.89	610.0		5 \$10.89	.45 \$10.89				T	.85 \$10.89	T	T	Т		Т		\$10.09	T			\$10.89	\$10.8	\$10.8			\$10.89	ψ10.03		\$10.89		-	\$10.89	\$10.89		\$10.89				88 \$10.89		\$10.89	\$10.89			\$10.89	\$10.89		\$10.89					.88 \$10.89	001110	SOMEC	1		per LSR	Submitted	,		
9 \$22.00	φ22.00		9 \$22.00	9 \$22.00				T	\$22.00			T		T	T	\$22.00			T	\$22.00				П	\$22.00	\$22.00		9 \$22.00			\$22.00	9 \$22.00		\$22.00				9 \$22.00		\$22.00	\$22.00			\$22.00	9 \$22.00		\$22.00					9 \$22.00	00000	NA MOS			Manually per LSR				
0			0	0									,,,	,	,			,		0	0	0			0		_	0		_		0						0		0	0			0	0		0					0	001101	NAMOS			Electronic-1st	Charge - Mar		ç	2
																l	l	l																		1																	001151	SOMAN			st Electronic-Add'i	ual Charge - Manu		OSSRATES	
												l		l	l		l													1		\$3.94				l																	0011044	SOMAN			3. Electronic-Di	ial Order vs.	Charge -		
								Ì		İ		t		t	l	l	l	l														4				l	Ì																00000	NAMOS			sc Electronic-Di Add'I	Order vs.	Charge -		

# Inbundled Network Elements KENTUCKY

				LOOP MODIFICATION																			4																				CATEGORY					
Unbui Unbui	Unbui	Unbu			Orde	4-Wir and fi	and fa	and f	4-Wir	and fa	and fa	4-Wir	4-Wir	Orde	4-Wir	facilit	facilit	4-Wii	facilit	facilit 4-Wir	4-Wil	4-Wir	4-WIRE COPPER LOOP	-000	Loop	Engir	Orde	2 Wir	2-Wir	Orde	inquir	inquir	inquir	2-Wir	Orde	and f	and fi	inquir	Order 2-Wir	inquir	inquir 2-Wir		NOTES					
than or equal to 18k ft Unbundled Loop Modification Removal of Load Coils - 4 Wire pair greater than 18k ft	Unbundled Loop Modification Removal of Load Coils - 4 Wire less	Unbundled Loop Modification, Removal of Load Coils - 2 wire preater than 18k ft	Unbundled Loop Modification, Removal of Load Coils - 2 Wire ess than or equal to 18k ft		Order Coordination for Unbundled Copper	4-Wire Unbundled Copper Loop/Long - without manual svc. and facility reservation - Zone 3	e Unbundied Cop acility reservation	and facility reservation - Zone 1	Order Coordination for Unbundled Copper Loops (per loop) 4-Wire Unbundled Copper Loop/Long - without manual svc.	and facility reservation -	and facility reservation - Zone 2  4-Wire Libbardled Copper Loop/Long - includes manual syc inquiry	4-Wire Unbundled Copper Loop/Long - includes manual svc. inquiry	4-Wire Unbundled Copper Loop/Long - includes manual svc. inquiry	Order Coordination for Unbundled Copper Loops (per loop)	e Copper Loop/S	4-write Copper Loop/Short - without manual service inquiry and facility reservation - Zone 2	reservation - Z	e Copper Loop/s	reservation - Z	/ reservation - Z e Copper Loop/s	4-Wire Copper Loop/Short - including manual service inquiry and	4-Wire Copper Loop/Short - including manual service inquiry and facility reservation - Zone 1	LOOP	resurig - basic	Testing - Basic	eering Informatio	Order Coordination 2 Wire Unbundled Coppe Designed (per loop)	e Unbundled Cop	2-Wire Unbundled Copper Loop - Non-Designed Zone 1  Wire Unbundled Copper Loop - Non-Designed Zone 2	Coordination fo	2-Wire Unbundled Copper Loop nauiry and facility reservation -	inquiry and facility reservation - Zone 2	and facility res	2-Wire Unbundled Copper Loop/Long - without manual service	Order Coordination for Unbundled Copper Loops (per loop)	2-wire Unbundled Copper Loop/Long - Includes manual svc. Inquiry and facility reservation - Zone 3	acility reservation	inquiry and facility reservation - Zone 1	Coordination for e Unbundled Cor	and facility res	inquiry and facility reservation - Zone 2 2-Wire Unbundled Copper Loop/Short without manual service	e Unbundled Cop	Ş					
t fication Remova	fication Remova	fication, Remov	fication, Remov I8k ft		r Unbundled Co	pper Loop/Long n - Zone 3	pper Loop/Long n - Zone 2	n - Zone 1	r Unbundled Co pper Loop/Long	n - Zone 3	n - Zone 2	pper Loop/Long	pper Loop/Long	r Unbundled Co	Short - without r	one 2	one 1	Short - without r	one 3	one 2 Short - includina	Short - including	Short - including one 1		Additional Fall	1st Half Hour	on Document	Wire Unbundled	oper Loop - Nor	pper Loop - Nor	r Unbundled Co	pper Loop/Long - \ ervation - Zone 3	ervation - Zone	ervation - Zone	pper Loop/Long	r Unbundled Co	pper Loop/Long n - Zone 3	n - Zone 2	ervation - Zone	r Unbundled Co	ervation - Zone	ervation - Zone	pper Loop/Shor	ABUNDLED NETWO					
l of Load Coik	of Load Coils	al of Load Coik	al of Load Coik		oper Loops (per	- without manu	- without manu		<ul> <li>without manu</li> </ul>		- includes man	- includes man	<ul> <li>includes man</li> </ul>	oper Loops (pe	nanual service	nanual service		nanual service	,	manual service	manual service	manual service	-	logi	TOUR TOUR		Copper Loop	-Designed - Zo	-Designed∠on -Designed - Zo	oper Loops (pe	<ul> <li>without manu</li> <li>3</li> </ul>	2	- without manu	- without manu	oper Loops (pe	- Includes man	Cocco	1	per Loops (pe	3	2 without manua	without manua	KELEMENT					
s - 4 Wire pair	- 4 Wire less	s - 2 wire	s - 2 Wire pair		r loop)	al svc. inquiry	al svc. inquiry		r loop) al svc. inquiry	our or or midan y	ual svc inquiry	ual svc. inquiry	ual svc. inquiry	r loop)	inquiry and	inquiry and		inquiry and		inquiry and	inquiry and	e inquiry and	-				Non-	ne 3	e 1 ne 2	r loop)	al service	901 8100	service	al service	r loop)	uai svc. inquiry	dai avc. Inquily		r loop)		service	l service						
								_					,		,				3																								Interim Zone					
			UAL, U			ω	2	_		ω	2	Ī	•		۵	2	_		3	2	,	_						ωι	2 1		ω	2	_			ω	2	_		3	2		ne					
		UCL .	NHL' NCL' NEO		UCL	UCL	UCL	UCL	CCL	UCL	UCL	C		UCL C	2	CCL	UCL	OCL	C C C	UCL	5	CCL		S C	G C	UEQ	UEO	UEQ	UE Q	UCL	CCL	UCL	UCL	CCF	<u> </u>	UCL	UCL	UCL	UCL	UCL	UCL		BCS					
ULM4C	C C	ULM2G	ULM2L		UCLMC	UCL40	UCL40	UCL40	OCLMC	UCL4L	UCL4L	000	1014	UCLMC	IIO AW	UCL4W	UCL4W	OCLINIC	UCL4S	UCL4S		UCL4S		G.C.	URET1		USBMC	UEQ2X	UEQ2X	UCLMC	UCL2W	UCL2W	UCL2W	CCLINIC	E MO	UCL2L	UCL2L	UCL2L	UCLMC	UCLPW	UCLPW		USOC					
						\$88.97	\$55.74	\$61.02		\$88.97	\$55.74	ψ01.02	\$61.00	ψ10.00	\$10.0s	\$23.00	\$25.26		\$19.08	\$23.00		\$25.26						\$20.22	\$11.01 \$12.67		\$80.78	\$49.31	\$36.19			\$80.78	\$49.31	\$36.19		\$15.73	\$15.15		Rec					
\$65.2	÷	\$341.64	\$65.2			\$238.42	\$238.42	\$238.42	\$16.31	9	\$318.81			\$16.31		\$251.82	\$251.82	\$10.31		\$332.2		\$332.2		\$2J.JJ	\$78.92	\$28.76	\$16.31		\$44.69 \$44.69			\$190.000	\$190.000			\$270.38	\$270.38	\$270.38	\$16.31	\$203.39	\$203.39		First	Nonrecurring				RATES
\$65.2	,	\$341.64	\$65.2		\$16.31	\$162.6	\$162.6	\$162.6	\$16.31	\$199.07	\$199.07	@ 100.01		\$16.31		\$175.99	\$175.99		\$212.46	\$212.46		\$212.46				\$28.76			\$22.40			\$114.17	\$114.17			\$150.65	\$150.65	\$150.65		\$127.56	\$127.56		Add'l					
							\$109.64	\$109.64		\$130.27	\$130.27	000	\$130.27	6.00		\$109.64	\$109.64		\$130.27	\$130.27		\$130.27							\$25.65		\$100.89	\$100.89	\$100.89			\$120.6	\$120.6	\$120.6		\$100.89	\$100.89		Disconnect First	Nonrecurring				
						\$20.64	\$20.64	\$20.64		\$27.51	\$27.51		\$27.51	\$20.0 <del>4</del>	430 64	\$20.64	\$20.64		\$27.51	\$27.51		\$27.51						\$7.06	\$7.06		15.88	\$15.88	\$15.88			\$22.45	\$22.45	\$22.45		\$15.88	\$15.88		Add'l					
						\$10.89	\$10.89	\$10.89		\$10.89	\$10.89		\$10.89	# IO.00	\$10.80	\$10.89	\$10.89		\$10.89	\$10.89		\$10.89							\$10.89			\$10.89	\$10.89			\$10.89	\$10.89	\$10.89		\$10.89	\$10.89		SOMEC		per LSR	Submitted	Svc Order	
						\$22.00	\$22.00	\$22.00		\$22.00	\$22.00		00 cc\$	\$2.00		\$22.00	\$22.00		\$22.00	\$22.00		\$22.00							\$22.00		\$22.00	\$22.00	\$22.00			\$22.00	\$22.00	\$22.00		\$22.00	\$22.00		SOMAN		LSR	Submitted Manually per	Svc Order	
																																											SOMAN		Electronic-1st	Charge - Manua Svc Order vs.	Incremental	oss
																																											SOMAN		Electronic-Add	Charge - Manua Svc Order vs.	Incremental	OSSRATES
																																											SOMAN		1st	Order vs.	Incremental I Charge - Manual Svc	
																																											SOMAN		Add'I	Order vs. ectronic-Disc	Incremental Charge - Manual Svc	

# Inbundled Network Elements KENTUCKY

																																					SUB-LOOPS	5		CATEGORY			
																Sub-Loop F																				Sub-Loop D	Š	5		NOTES			
Grade - Zone 1	Order Coordination For Specified Conversion Time, per LSR Unbundled Sub-Loop Feeder Loop, 4 Wire Ground-Start, Voice	Unbundled Sub-Loop Feeder Loop, 2 Wire Analog Reverse Battery, Voice Grade - Zone 3	Unburdied Sub-Loop Feeder Loop, 2 Wire Reverse Battery, Voice Grade - Zone 2	Grade - Zone 1	Order Coordination for Specified Time Conversion, per LSR	Unbundled Sub-Loop Feeder Loop, 2 Wire Start Loop, Voice Grade - Zone 3	Unbundled Sub-Loop Feeder Loop, 2 Wire Loop-Start, Voice Grade - Zone 2	Grade - Zone 1	Order Coordination for Specified Conversion Time, per LSR	Unbundled Sub-Loop Feeder Loop, Per 2 Wire Ground-Start, Voice Grade - Zone 3	Grade - Zone 2	Grade - Zone 1	USL Feeder DS1 Set-up at DSX location, per DS1 termination	USL Feeder - USU Ser-up per Cross Box location - per 25 pair se	Distribution Facility set-up	Feeder	Order Coordination for Unbundled Sub-Loops, per sub-loop pair	4 Wire Copper Unbundled Sub-Loop Distribution - Zone 3	4 Wire Copper Unbundled Sub-Loop Distribution - Zone 1	Order Coordination for Unbundled Sub-Loops, per sub-loop pair	2 Wire Copper Unbundled Sub-Loop Distribution - Zone 2	2 Wire Copper Unbundled Sub-Loop Distribution - Zone 1	Order Coordination for Unbundled Sub-Loops, per sub-loop pair	Order Coordination for Unbundled Sub-Loops, the sub-loop pair	Order Coordination for Unbundled Sub-Loops, per sub-loop pair Sub-Loop 2-Wire Intrabuilding Network Cable (INC)	Zone 3	Zone 2	Zone 1  Sub-Loop Distribution Box 4 Wire Applies Vision Crade Loop	Order Coordination for Unbundled Sub-Loops, per sub-loop pair Sub-Loop Distribution Per 4-Wire Analog Voice Grade Loop -	Sub-Loop Distribution Per Z-Wire Analog Voice Grade Loop - Zone	2	Sub-Loop Distribution Per 2-Wire Analog Voice Grade Loop - Zone	Up	Set-Up   Sub-Loop - Per Cross Box Location - Per 25 Pair Panel Set-Up	Sub-Loop Distribution  Sub-Loop - Per Cross Box Location - CLEC Feeder Facility Set-L			Der unbundled boop	UNBUNDLED NETWORK ELEMENT				
			w		,	ē				Ф				7				_	-	-	-	_	-		-					- -	_	_	-	-	-	-				Interim			
_		3	2	_		ω	2	_		ω	2	_		_	-			ω	v <u>-</u>	(	w N	_		П		ω	2	_		з	2	_								Zone			
UEA	UEA	UEA	UEA	UEA	UEA	UEA	UEA	UEA	UEA	UEA	UEA	UEA	USL	UDN,UCL,UDL,UDC	UDN,UCL,UDL,UDC	- - -	UEF	EF.		UEF !		UEF	UEANL	UEANL	UEANL	UEANL	UEANL	UEANL	UEANL	UEANL	UEANL	UEANL	UEANL	UEANL	UEANL	UEANL			UEQ. UEF	BCS			
USBFD	OCOSL	USBFC	USBFC	USBFC	OCOSL	USBFB	USBFB	USBFB	OCOSL	USBFA	USBFA	USBFA	USBFZ	USBFX	USBFW		USBMC	UCS4X	UCS4X	USBMC	UCS2X	UCS2X	USBMC	USBMC	USBMC USBR2	USBN4	USBN4	USBN4	USBMC	USBN2	USBN2	USBN2	USBSD	USBSC	USBSB	USBSA			ULMBT	USOC			
\$30.69		\$19.69	\$13.62	\$10.36		\$19.69	\$13.62	\$10.36		\$19.69	\$13.62	\$10.36						\$8.45	\$10.65 \$9.71		\$9.18	\$8.01	\$6.29	9	\$3.23	\$13.38	\$9.44	\$10.18		\$16.71	\$12.25	\$9.03								Rec			
\$213.56	\$36.18	\$184.97	\$184.97	\$184.97	\$36.18	\$184.97	\$184.97	\$184.97	\$36.18	\$184.97	\$184.97	\$184.97	\$527.98	\$45.28	\$600.03		\$36.18	\$158.12	\$158.12	\$36.18	\$131.64	\$131.64	\$118.54	\$36.18	\$106.06	\$158.12	\$158.12	\$158.12	\$36.18	\$131.64	\$131.64	\$131.64	\$111.55	\$379.89	\$45.28	\$600.03			\$65.24	First	Nonrecurring		RATES
\$138.6		\$111.91	\$111.91	\$111.91		\$111.91	\$111.91	\$111.91		\$111.91	\$111.91	\$111.91	\$11.32	\$45.28			\$36.18	\$88.41	\$88.41	\$36.18	\$61.93	\$61.93	\$48.84	\$36.18	\$36.18	\$88.41	\$88.41	\$88.41	\$36.18	\$61.93	\$61.93	\$61.93	\$111.55	\$379.89	\$45.28	\$600.03			\$65.24	Add'l			
\$122.64		\$108.76	\$108.76	\$108.76		\$108.76	\$108.76	\$108.76		\$108.76	\$108.76	\$108.76						\$99.10	\$99.10	000	\$90.83	\$90.83	\$99.10		\$90.83	\$99.10	\$99.10	\$99.10		\$90.83	\$90.83	\$90.83								Disconnect First	Nonrecurring		
\$33.64		\$26.76	\$26.76	\$26.76		\$26.76	\$26.76	\$26.76		\$26.76	\$26.76	\$26.76						\$18.08	\$18.08	0.11	\$13.44	\$13.44	\$18.08	9 6	\$13.44	\$18.08	\$18.08	\$18.08		\$13.44	\$13.44	\$13.44								Add'l			
\$10.89		\$10.89	\$10.89	\$10.89		\$10.89	\$10.89	\$10.89		\$10.89	\$10.89	\$10.89						\$10.89	\$10.89	0	\$10.89	\$10.89	\$10.89		\$10.89	\$10.89	\$10.89	\$10.89		\$10.89	\$10.89	\$10.89	\$10.89	\$10.89	\$10.89	\$10.89				SOMEC		Svc Order Submitted Elec per LSR	
\$22.00		\$22.00	\$22.00	\$22.00		\$22.00	\$22.00	\$22.00		\$22.00	\$22.00	\$22.00						\$22.00	\$22.00	<b>#</b>	\$22.00	\$22.00	\$19.99	0	\$19.99	\$22.00	\$22.00	\$22.00		\$22.00	\$22.00	\$22.00	\$22.00	\$22.00	\$22.00	\$22.00				SOMAN		Svc Order Submitted Manually per LSR	
																																								SOMAN		Incremental Charge - Manual ( Svc Order vs. Electronic-1st	oss
																																								SOMAN		Incremental Charge - Manua Svc Order vs. Electronic-Add	OSSRATES
																		\$3.94	\$3.94	60.01	\$3.94	\$3.94	\$3.94		\$3.94	\$3.94	\$3.94	\$3.94		\$3.94	\$3.94	\$3.94	\$3.94	\$3.94	\$3.94	\$3.94				SOMAN		Incremental Charge - Manual Svc Order vs. Electronic-Disc 1st	
																		\$3.94	\$3.94	0.0	\$3.94	\$3.94	\$3.94		86.8	\$3.94	\$3.94	\$3.94		\$3.94	\$3.94	\$3.94	\$3.94	\$3.94	\$3.94	\$3.94				SOMAN		Charge - Charge - Manual Svc Order vs. Electronic-Disc Add'I	

# John Metwork Elements KENTUCKY

			_	_											
						RATES						oss	OSSRATES		
										Svc Order Submitted Elec	Svc Order Submitted Manually per	Incremental Charge - Manual ( Svc Order vs.	Incremental Charge - Manus Svc Order vs.	Incremental Charge - Manual Svc al Order vs. Electronic-Disc El	Incremental Charge - Manual Svc Order vs.
						Nonrecurring	7	Vonrecurring			!			i	į
CATEGORY NOTES	UNBUNDLED NET WORK ELEMENT	Interim Zone	e BCS	USOC	Rec	First	Add'l	Disconnect First	Add'l	SOMEC	SOMAN	SOMAN	SOMAN	SOMAN	SOMAN
	Unbundled Sub-Loop Feeder Loop, 4 Wire Ground-Start, Voice Grade - Zone 2	2	UEA	USBFD	\$36.12	\$213.56	\$138.6	\$122.64	\$33.64	\$10.89	\$22.00				
	Unbundled Sub-Loop Feeder Loop, 4 Wire Ground Start, Voice Grade - Zone 3	ω		USBFD	\$22.90	\$213.56		\$122.64	\$33.64	\$10.89	\$22.00				
	Order Coordination For Specified Conversion Time, Per LSR Unbundled Sub-Loop Feeder Loop, 4 Wire Loop-Start, Voice			OCOSL		\$36.18									
	Grade - Zone 1	_	UEA	USBFE	\$30.69	\$213.56	\$138.6	\$122.64	\$33.64	\$10.89	\$22.00				
	Grade Zone 2	2	UEA	USBFE	\$36.12	\$213.56	\$138.6	\$122.64	\$33.64	\$10.89	\$22.00				
	Grade - Zone 3	3		USBFE	\$22.90	\$213.56	\$138.6	\$122.64	\$33.64	\$10.89	\$22.00				
	fied	_	UEA	OCOSL	\$17.75	\$36.18 \$211.3		\$111.02	\$26.01	\$10.89	\$22.00				
	2-Wire IS	3 2	UDN	USBFF	\$23.67 \$29.90	\$211.3 \$211.3	\$136.34 \$136.34	\$111.02 \$111.02	\$26.01 \$26.01	\$10.89 \$10.89	\$22.00				
	Order Coordination For Specified Conversion Time, Per LSR	_	UDN	OCOSL	61775	\$36.18		000	636 04	£10 00	\$33 00				
	Unbundled Sub-Loop Feeder, 2 Wile UDC (IDSL companie)	2 -	UDC	USBFS	\$23.67	\$211.3		\$111.02	\$26.01	\$10.89	\$22.00				
	Unbundled Sub-Loop Feeder, 2 Wife UDC (IDSL compatible) Unbundled Sub-Loop Feeder Loop, 4-Wire DS1 - Zone 1	ن ــ	USL	USBFG	\$75.1	\$202.14		\$122.64	\$33.64	\$10.89	\$22.00				
	Unbundled Sub-Loop Feeder, 4-Wire DS1 - Zone 2 Unbundled Sub-Loop Feeder Loop, 4-Wire DS1 - Zone 3	3 2	USL	USBFG	\$104.53 \$152.36	\$202.14	\$127.18	\$122.64	\$33.64	\$10.89	\$22.00				
	Unbundled Sub-Loop Feeder, 2-Wire Copper Loop - Zone 1	_	UCL	USBFH	\$8.29	\$167.62		\$106.42	\$21.41	\$10.89	\$22.00				
	Unbundled Sub-Loop Feeder Loop, 2-Wire Copper Loop - Zone 2 Unbundled Sub-Loop Feeder Loop, 2-Wire Copper Loop - Zone 3	3 2	UCL UCL	USBFH	\$7.30 \$6.03	\$167.62 \$167.62	\$92.66 \$92.66	\$106.42 \$106.42	\$21.41 \$21.41	\$10.89 \$10.89	\$22.00 \$22.00				
	Sub-Loop Feeder - Per 4-Wire Copper Loop - Zone 1	) _	500	USBFJ	\$16.55	\$202.05		\$115.43	\$26.43	\$10.89	\$22.00				
	Sub-Loop Feeder - Per 4-Wire Copper Loop - Zone 3	ωι	UCL	USBFJ	\$12.52	\$202.05	\$127.09	\$115.43	\$26.43	\$10.89	\$22.00				
	Sub-Loop Feeder - Per 4-Wire 19.2 Kbps Digital Grade Loop	) _		UBSFN	\$27.38	\$202.14		\$122.64	\$33.64	\$10.89	\$22.00				
	Sub-Loop Feeder - Per 4-Wire 19.2 Kbps Digital Grade Loop Sub-Loop Feeder - Per 4-Wire 19.2 Kbps Digital Grade Loop	3 1	ODL	USBFN	\$24.47	\$202.14	\$127.18	\$122.64	\$33.64	\$10.89	\$22.00				
	Cut Loop Feeder For 4 Wine EC Utes District Disease Loop Zees	_	UDL	USBFO	\$27.38	\$202.14	\$127.18	\$122.64	\$33.64	\$10.89	\$22.00				
	Sub-Loop Feacher - Per A-Wire 66 Khoe Digital Grade Loop - Zone	2	UDL	USBFO	\$33.41	\$202.14	\$127.18	\$122.64	\$33.64	\$10.89	\$22.00				
	Order Coordination For Specified Time Conversion, per LSR	ω	S D D	USBFO	\$24.47	\$202.14 \$36.18	\$127.18	\$122.64	\$33.64	\$10.89	\$22.00				
	Sub-Loop Feeder - Per 4-Wire 64 Kbps Digital Grade Loop - Zone	_	UDL	USBFP	\$27.38	\$202.14	\$127.18	\$122.64	\$33.64	\$10.89	\$22.00				
	Sub-Loop Feeder - Per 4-Wire 64 Kbps Digital Grade Loop - Zone	2	UDL	USBFP	\$33.41	\$202.14		\$122.64	\$33.64	\$10.89	\$22.00				
	Sub-Loop Feeder - Per 4-Wire 64 Kbps Digital Grade Loop - Zone	ω	UDL	USBFP	\$24.47	\$202.14	\$127.18	\$122.64	\$33.64	\$10.89	\$22.00				
	Order Coordination For Specified Conversion Time, per LSR		UDL	ocost		\$36.18									
Unbunc	Unbundled Sub-Loop Modification   Unbundled Sub-Loop Modification - 2-W Copper Dist Load   CollEquip Removal per 2-W PR		UEF	ULM2X		\$355.83	\$12.27			\$10.89	\$22.00				
	Unbundled Sub-loop Modification - 4-W Copper Dist Load Coll/Equip Removal per 4-W PR		UEF	ULM4X		\$355.83	\$12.27			\$10.89	\$22.00				
	Tap Removal, per PR unloaded		UEF	ULM4T		\$560.74	\$14.30			\$10.89	\$22.00			\$3.94	\$3.94
Unbunc	Unbundled Network Terminating Wire (UNTW) Unbundled Network Terminating Wire (UNTW) per Pair	H	UENTW	UENPP	\$0.64	\$62.83	\$62.83			\$10.89	\$22.00			\$3.94	\$3.94
Networ	Network Interface Device (NID)														
	evice (NID) - 1-2		UENTW	UND12		\$89.66	\$57.24							\$3.94	\$3.94
	Network Interface Device (NID) - 1-6 lines		UENTW	UND16		\$129.24	\$99.52			\$10.89	\$22.00			\$3.94	\$3.94
	Network Interface Device Cross Connect - 4W		UENTW	UNDC4		\$11.78	\$11.78			\$10.89	\$22.00			\$3.94	\$3.94
UNBUNDLED LOOP	UNBUNDLED LOOP CONCENTRATION														

	UNBUNDLED					LINE SHARING						LOOP MAKE-UP						HIGH CAPAC	I									UNE OTHER,	UNBUNDLED													CATEGORY								
COMMON TRANSPORT (Shared)  [Common Transport - Per Mile, Per MOU	UNBUNDLED TRANSPORT	each group of 24 lines (48 pr)	Line Sharing - per Subsequent Activity per Line Rear	Line Sharing Splitter, per System 24 Line Capacity	Line Sharing Splitter, per System 96 Line Capacity	NG	acilly quelled (wechallized)	Loop MakeupWith or Without Reservation, per working or spare facility gueried (Mechanized) **	queried (Manual). **	Spare racility queried (Manual) Loop Makeup - Preordering With Reservation, per spa	Loop Makeup - Preordering Without Reservation, per working or	M-CP	per month	High Capacity Unbundled Local Loop - STS-1 - Facility Termination	per month  High Canacity Unbundled Local Loon - STS-1 - Per Mi	High Capacity Unbundled Local Loop - DS3 - Facility	NOTE: 4 month minimum billing period	HGH CAPACITY UNBUNDLED LOCAL LOOP	rate	Unbundled DS1 Loop - Expanded Superframe Format	Unbundled DS1 Loop - Superframe Format Option - no rate	Unbundled Sub-Loop Feeder-2 Wire Cross Box Jumps	Cibulded Collact Natio, Florisizing City - 10 law	I lebundled Contact Name Browing only no rate	Unbundled Contract Name, Provisioning Only - No Rate	UNTW Circuit Id Establishment, Provisioning Only - No	NID - Dispatch and Service Order for NID installation	R, PROVISIONING ONLY - NO RATE	JNBUNDLED SUB-LOOP CONCENTRATION (OUTSIDE CO)	Interface	Interface	Unbundled Loop Concentration - Digital 56 Kbps Data Loop	Unbundled Loop Concentration - Digital 19.2 Kbps Da	Unbundled Loop Concentration - 4 Wire Voice Loop Interface Unbundled Loop Concentration - TEST CIRCUIT Card	Loop Interface (SPOTS Card)	Ground Start Loop Interface (POTS Card)	Unbundled Loop Concentration2 Wire Voice-Loop (	Unbundled Loop Concentration - ISDN Loop Interface	Unbundled Loop Concentration - System B (1R303) Unbundled Loop Concentration - DS1 Loop Interface (	Unbundled Loop Concentration - System A (TR303)	Unbundled Loop Concentration - System B (TR008)	NOTES UNBUNDLED NETWORK ELEMENT								
		ccurrence of	rangement I		-			ing or spare		are facility	working or			y Termination	le per month	Termination	ner month			option - no	o rate	er - no rate			Te .	Rate				000	000	Loop	ta Loop	nterface	ise ballery		(Brite Card) Start or	(Brite Card)	Card			Interim						<u> </u>		
		ULS	ULS	ULS	ULS				UMK	CNIX	I III		UDLSX		UDI SX		F3		USL	5	USL USL, UCL, UDL	UEA,UDN,UCL,UDC	ק, סרל	UAL,UCL,UDC,UDL,U	NTW	UENTW	UENTW			UDL	UDL	ODE	2	UEA	UEA	UEA	UDC	UDN	ULC	ULC	ULC	Zone BCS								
		ULSDG	ULSDS	ULSDB	ULSDA				UMKLP	OMNEW	I INAICI VA		UDLS1		11 5ND		1 500		CCOEF	)	CCOSF	USBFQ	CIVE		UNECN		UNDBX			ULCC6	ULCC5	OLCC/		ULCC4 UCTTC	ULCCR	ULCC2	OFCCO	ULCC1	UCTCO	UCT3A	UCT8B	USOC								
\$0.0000049				\$50.83 \$0.61	\$203.33								\$394.76		\$11.53		\$1153		\$0.0	<b>)</b>	\$0.0	\$0.0	<b>\$0.0</b>	<b>7</b>						\$12.60	\$12.60	\$12.6	<del>)</del>	\$8.51 \$41.58	\$14.26	\$2.40	\$9.59	\$9.59	\$107.16 \$6.04	\$567.21	\$63.59	Rec \$500.17								
		\$57.72	\$32.78	\$377.71	\$377.71		\$0.0740	\$0.6746	\$50.88	\$47.98	\$ 47 OS		\$903.34		\$903.37				\$0.0	<b>,</b>	\$0.0	\$0.0	60.0	# 0 0						\$21.08	\$21.08	\$21.08		\$21.08 \$21.08	\$21.08	\$21.08	\$21.08	\$21.08	\$126.61	\$651.04	\$271.27			Nonrecurring					RATES	
			\$16.38	\$0.0	\$0.0		\$0.0740	\$0.6746	\$50.88	\$47.98	\$ 47.00		\$528.05		\$528.05															\$20.96	\$20.96	\$20.96		\$20.96 \$20.96	\$20.96	\$20.96	\$20.96	\$20.96	\$92.17	\$651.04	\$271.27									
		\$11.43		\$357.29	\$357.29								\$238.2		\$238.97															\$10.75	\$10.75	\$10.75	1	\$10.75 \$10.75	\$10.75	\$10.75	\$10.75	\$10.75	\$33.46			First	Disconnect	Nonrecurring						
				\$0.0	\$0.0								\$166.62		\$166.62															\$10.68	\$10.68	\$10.68		\$10.68 \$10.68	\$10.68	\$10.68	\$10.68	\$10.68	\$9.37			Add'l								
			\$10.89	\$0.0	\$0.0								\$10.9		\$10.9																											SOMEC				Svc Order Submitted				
			\$22.00	\$0.0	\$0.0																																					SOMAN			LSR	Submitted C				
													\$31.32		\$31.32																											SOMAN			Electronic-1st	Incremental Charge - Manual			ossi	
													\$31.32		\$31.32																											SOMAN			Electronic-Add	Incremental Charge - Manua Svc Order vs			OSS RATES	
													\$3.94		\$3.94															\$3.94	\$3.94											SOMAN			1st	Manual Svc Order vs.	Incremental Charge -			
													\$3.94		\$3.94															\$3.94	\$3.94											SOMAN			Add'I	Manual Svc Order vs.	Incremental Charge -			

			MULTIPLEXERS																																												CATEGORY							
	, and												NOTE: LOCA	LOCAL CHA					IN EXCEPTION					INTEROFFIC			IN EXCEL S	**************************************															IN EXCEPTION		NOTE: INTER		NOTES							
Voice Grade COCI - DS1 to DS0 Channel System - per month	(2.4-04k0s) 2-wire ISDN COCI (BRITE) - DS1 to DS0 Channel Systsem - per	OCU-DP COCI (data) - DS1 to DS0 Channel System - per month	Channelization - DS1 to DS0 Channel System	Local Channel - Dedicated - STS-T - Facility Termination p	Local Channel - Dedicated - STS-1- Per Mile per month	Local Channel - Dedicated - DS3 - Fer Mile per month	Local Channel - Dedicated - DS1 per month - Zone 3	Local Channel - Dedicated - DS1 per month - Zone 2	Local Channel - Dedicated - DS1 per month - Zone 1	Local Channel - Dedicated - 4-Wire Voice Grade per month	Local Channel - Dedicated - 2-Wire Voice Grade Rev Bat p	Local Channel - Dedicated - 2-Wire Voice Grade Per Mont	AL CHANNEL DEDICATED TRANSPORT - minimum billing period -	LOCAL CHANNEL - DEDICATED TRANSPORT		CHIHAMET POLITICIAL	Interoffice Channel - Dedicated Transport - STS-1 - Facility	month	Interoffice Channel - Dedicated Transport - STS-1 - Per Mile	OF CHANNEL DEDICATED TRANSPORT OTO A	Termination per month	month Interoffice Channel - Dedicated Transport - DS3 - Eacility	Interoffice Channel - Dedicated Transport - DS3 - Per Mile per	CE CHANNEL - DEDICATED TRANSPORT- DS3	Termination per month	Interoffice Channel - Dedicated Tranport - DS1 - Facility	Interoffice Channel - Dedicated Channel - DS1 - Per Mile per month	יים סייאיייופי הבחוס אדבה דפא אופסספד - חפן	Termination per month	montn Interoffice Channel - Dedicated Transport - 64 kbps - Facility	Interoffice Channel - Dedicated Transport - 64 kbps - per mile per	Interornice Channel - Dedicated Transport - 56 kpps - Facility Termination per month	month	Interoffice Channel - Dedicated Transport - 56 kbps - per mile per	Facility Termination per month	Interoffice Channel - Dedicated Transport - 4- Wire Voice Grade	Interoffice Channel - Dedicated Transport - 4-Wire Voice Grade Per Mile per month	Facility Termination per month	Rev Bat Per Mile per month   Interoffice Channel - Dedicated Transport- 2- Wire VG_Rev Bat	Interoffice Channel - Dedicated Transpor t- 2-Wire Voice Grade	Interoffice Channel - Dedicated Transport- 2- Wire Voice Grade Facility Termination per month	Per Mile per month	Interoffice Channel - Dedicated Transport - 2-Wire Voice Grade		ROFFICE CHANNEL - DEDICATED TRANSPORT - minimum billing	Common Transport - Facilities Termination Per MOU	UNBUNDLED NETWORK ELEMENT							
ith	- per	nonth		per		month					e,		eriod - below DS3-						per				per				r month	_	,	<	e per			e per		rade -	rade -		Bat.	rade	age -	-	ade -	11	n billing perioc		Inte							
							ω	2	_				DS3=one month,															+																	period: below DS3		erim Zone							
UEA	; C	<u>-</u>	UXTD1	OLD'S1	ULDS1	ULDD3	ULDD1	ULDD1	ULDD1	UNCVX		ULCVX	nth, DS3 and above=				111761	U1TS1			U1TD3	U1TD3			U1TD1		U1TD1		U1TDX	VUITU		U1TDX	U1TDX		U1TVX	0	IIITVX	U1TVX	U1TVX		U1TVX	U1TVX			= one month, DS3 and above four months		BCS							
1D1VG		10100	MQ1	OLUFO	1L5NC	ULDF3	ULDF1	ULDF1	ULDF1	UI DV4			four months			-	INTEC	1L5XX			U1TF3	1L5XX			U1TF1		1L5XX		U1TD6	TL5XX		U1TD5	1L5XX		U1TV4	10000	1 5XX	U1TR2	1L5XX		U1TV2	1L5XX			nd above four		USOC							
\$0.7676	\$1.00	e 1 00 00 00 00 00 00 00 00 00 00 00 00 0	\$139.65	\$550.34	\$8.98	\$583.57	\$42.95	\$40.74	\$44.63	\$20.10	61010	\$18.18	9			<b>#</b> 1, 100.00	61 105 52	\$5.1			\$1,191.53	\$5.1			\$97.38		\$0.2407		\$29.51	\$0.0118	) )	\$29.51	\$0.0118		\$29.51	\$0.01	\$0.0118	\$29.51	\$0.0118		\$29.51	\$0.0118			months	\$0.000426	Rec							
\$13.16 \$13.16	\$13.10	¢12 16	\$182.08	\$903.34		\$903.34	\$355.06	\$355.06	\$355.06	\$387 22	#3.56 3.35 3.35 3.35 3.35 3.35 3.35 3.35	\$386.33	9			#001.00	\$557 SQ				\$557.49				\$178.53				\$81.10			\$81.1			\$81.1			\$81.07			\$81.07						First		Nonrecurring				RATES	
\$9.43		60	\$125.19	\$583.57	200	\$528.05	\$307.53	\$44.63	\$307.50	\$67.23	e 666 3	\$66.35	9			0000	433F 63				\$325.51				\$163.67				\$54.82			\$54.82			\$54.84			\$54.84			\$54.84						AdďI							
ω u			\$21.	\$528.05		\$238.2		\$307.53				\$73.28	T							╫	\$120.39				\$32.59				\$33.36			\$33.36			4 \$33.36			\$33.36			\$33.36						First	Discomost	Nonrecurring					
			\$19.52	\$238.20	*	\$166.62		\$44.24				\$6.37	2			0.00	\$116 A				\$116.54				\$28.79				\$13.75			\$13.75			\$13.75			\$13.75			\$13.75						Add'l							
			\$10.89	\$10.89		\$10.89		\$10.89				\$10.89				0.00	\$10.80				\$10.89				\$10.89				\$10.89			\$10.89			\$10.89			\$10.89			\$10.89						SOMEC			perLSR	Submitted	Svc Order		
																																															SOMAN			LSR	Submitted Manually per			
			\$31.32	\$31.32	2	\$31.32	\$31.32	\$31.32	\$31.32	\$31.3	21.2	\$31.32	2			ψ01.0 <u>4</u>	£31 23				\$31.32				\$31.32				\$31.32			\$31.32			\$31.32			\$31.32			\$31.32						SOMAN			Electronic-1st	Charge - Manual Svc Order vs.	incre mental	oss	
Ħ			2 \$31.32	\$31.32		\$31.32		\$31.32				\$31.32	T		l		£31 33				\$31.32			1	2 \$31.32				2 \$31.32			\$31.32			2 \$31.32			2 \$31.33			2 \$31.332						SOMAN			Electronic-Add	al Charge - Manual Svc Order vs.	Incre mental	OSSRATES	
			\$3.94	\$3.94		\$3.94		\$3.94				\$3.94			l		e2 04				\$3.94			İ	2 \$3.94				2 \$3.94			2 \$3.94			2 \$3.94			3 \$3.94			2 \$3.94						SOMAN			1st	al Order vs. Electronic-Dis	Charge - Manual Svc		
			\$3.94	\$3.94		\$3.94		\$3.94				\$3.94				0.0					\$3.94				\$3.94		1		\$3.94			\$3.94			\$3.94			\$3.94			\$3.94						SOMAN			Add"l	Order vs.	Charge - Manual Svc		

		OPERATOR CALL PROCESSING	육			CALLING NAME (CNAM) SERVICE	CALLING NAME						SIGNALING (CC				LINE INFORMA												8XX ACCESS TEN DIGIT SCREENING			Op		TRANSPORT OTHER							DARK FIBER				CATEGORY							
LIDB	Oper	PROCE	ERATOR SE	Chi	CN	CNAM) S	- CNAM CI	affe	200	CC	CC	000	(((3/)	į			I AU NOI A		Fea	8X.	Per	8X.	8 X	PO.	S C	2 8 X	N &	8X	EN DIGIT SO	D G	Do	tional Featu		_		Der Der	NR.	per	NR.	per	D		DS	DS	NOTES							
LIDB  Oper. Call Processing - Fully Automated, per Call - Using BST LIDB	er. Call Processing - Oper. Provided,	SING	OPERATOR SERVICES AND DIRECTORY ASSISTANCE	CNAM (Non-Databs Owner), NRC, applies when using the Character Based User Interface (CHUI)	M for Non DB Owners, Per Query	AM for DB Owners, Per Query	BVICE	affected	S7 Signaling Usage Surrogate, per	CCS7 Signaling Usage, Per ISUP Message	S7 Signaling Connection, Per link (	S7 Signaling Usage, Per TCAP Me	27 Signaling Termination Der STD		B Originating Point Code Establish	B Validation Per Query	LINE INFORMATION DATA BASE ACCESS (LIDB)	000000000000000000000000000000000000000	eatures	Access Ten Digit Screening, Call	Per CXR Requested Per 8XX No.	Access Ten Digit Screening, Mult	8XX Access Ten Digit Screening, Customized Area of Service Per	POTS Translations	( Access Ten Digit Screening Per	8XX Access Ten Digit Screening, Per 8XX No. Established W/O	3XX Access Ten Digit Screening, Res Number Reserved	8XX Access Ten Digit Screening, Per Call	REENING	Clear Channel Capability (B8ZS/SF) Option - Subsequent - per DS1 Channel	DS1 Channel	Optional Features & Functions:			NRC Dark Fiber - Local Loop	month - Local Loop	C Dark Fiber - Interoffice Channel	per month - Interoffice Channel	C Dark Fiber - Local Channel	per month - Local Channel	k Fiber, Four Fiber Strands, Per Ro		DS3 Interface Unit (DS1 COCI) used with Loop per month	to DS1 Channel System per mont	UNBUNDLED NETWORK ELEMENT							
d, per Call - Using BST LIDB	, Per Min Using BST LIDB		TANCE	lies when using the )				lett of Charlye, per 317	3	sage	\ link)	ssage			Establishment or Change				c	Handling and Destination		ple InterLATA CXR Routing	omized Area of Service Per	C. Latabliatied with	RXX No Established With	3XX No. Established W/O	ervation charge Her 8XX	Call		ption - Subsequent - per	Option - Gapsequetic - per	Ontion Outcome por				oute Mile or Fraction Thereof	Mile of Frenchis Thomas	of Flaction Heleon	Mile or Erection Thoront		ute Mile or Fraction Thereof	-	ith Loop per month	5	CELEMENT							
																																													Interim Zone							
				oqv															OHD		OHO OHO		2	OHD	CH <sub>D</sub>	2	ОНО	OHD		UNC1X	UNC1X				UDF	UDF	UDF	UDF	UDF	UDF			USL	UXTD3								_
				CDDCH												000	TOO		N8FDX	NOTAX	N8FMX	NOFCA	7000	N8FTX			N8R1X			CCOSF	CCOEF				UDFL4	1L5DL	UDF14	1L5DF	UDFC4	1L5DC			UC1D1	MQG	USOC							
\$1.24 \$0.20	\$1.2				\$0.01	\$0.016			\$329.98	\$0.000037893	\$16.31	\$0.000102042	\$174.08			\$0.00938	\$0,000																			\$48.00		\$31.51		\$48.00			\$14.53	\$194.82	Rec							
				\$595.00				\$62.00			\$354.95				\$107.60				\$6.97	\$11.24	\$8.16	φ0.37	e 6 0 7	\$30.59	\$30.59	700	\$10.05			\$184.91	\$184.91				\$1,278.61		\$1,278.61		\$1,278.61				\$13.16	\$356.4	First		Nonrecurring				RATES	
								\$62.00			\$354.95										\$4.67	ψυ. <del>1</del>		\$3.22	\$3.22		\$1.19			\$23.82	\$23.82				\$275.83		\$275.83		\$275.83				\$9.43	\$188.000	Adďi							
																														\$1.99	\$1.99				\$632.07		\$632.07		\$632.07					\$66.3	First	Disconnect	Nonrecurring					
																														\$0.78	\$0.78				\$394.05		\$394.05		\$394.05					\$63.44	Add'l							
				\$10.89				\$10.89			\$10.89				\$10.89				\$10.89	\$10.09	\$10.89	φ10.08	640 80	\$10.89	\$10.89		\$10.89			\$10.89	\$10.89				\$10.89		\$10.89		\$10.89					\$10.89	SOMEC				Svc Order Submitted			
																																													SOMAN			LSR	Submitted (			
																														\$29.24	\$29.24				\$31.32		\$31.32		\$31.32	1				\$31.31	SOMAN			Electronic-1st	Incremental Charge - Manual		oss	
																							_							\$3.94	\$3.94				\$31.32		\$31.32		\$31.32					\$31.31	SOMAN			Electronic-Add	Incremental Charge - Manus		OSSRATES	
																																			\$3.94		\$3.94		\$3.94					\$3.94	SOMAN			1st	Manual Svc Order vs.	Incremental Charge -		
																																			\$3.94		\$3.94		\$3.94				\$3.94		SOMAN			Add'I	Manual Svc Order vs.	Incremental Charge -		

RATES  Namearing  Namearing  Name First  \$0.20  \$1.00  \$1.95  \$7.000.00  CBAOS  \$50.275	RATES  Norrecurring  Rec First Add1  \$0.20  \$1.00  \$1.95  \$7.000.00  \$7.000.00  \$7.000.00  \$500.00  \$500.00	RATES  Rec. First Audit First A  \$0.20  \$1.90  \$1.90  \$7.000.00 \$7.000.00 \$9.61  \$50.275	RATES    Nonrecurring   Nonrecurring   Swc Or Submit   Su	RATES   SCOOL   ST.000.00	RATES   Sec Order   Sec Orde
	RATES  Nonrecurring  Nonrecurring  SO 20  First Add1	RATES  RATES  Nonrecurring   RATES  RATES  Nonrecurring  Nonrecurring  Nonrecurring  Disconnect  S0.20  First  Addrl First  Addrl First  Addrl First  S0.20	RATES  Sec Order Submitted	RATES  OSSRATES	
Rec \$0.20 \$1.95	RATES  RATES  Norrealing  Rec  First  \$0.20  \$1.00  \$1.95  \$7.000.00  \$7.000.00  \$500.00  \$500.00  \$500.00	RATES  Rec First Add1 Discovered First Add1 First First S1.00 S7.000.00 \$7.000.00 \$9.61 \$500.00 \$500.00	RATES  RATES  See on Substanting Morecurring  Rec First Add1 Discorrect Add1 Solet  \$1.00  \$1.95  \$7.000.00  \$500.00  \$500.00  \$500.00  \$500.00  \$500.00  \$500.00  \$500.00  \$500.00  \$500.00  \$500.00  \$500.00  \$500.00	Secondar	None curring
RATES  Remeauring  First  \$7,000.00 \$500.00 \$500.00	Add!  \$57,000.00  \$500.00	Add1 Discorned A 57,000.00 \$9.61	Sec On   Submitted   Sec On   Submitted	OSSRATES  OSSRATES  OSSRATES  Svc Order Submitted Submit	OSSRATES   OSSRATES
		Disconnect First A \$9.61	See On Submitted Recognition of the Part Land South First Add South Sout	Svc Order Submitted Submit	OSS RATES  OSS RATES  Disconnect  Disconnect  Addf1 SO/EC SOMAN SO
Sec Order Submitted Eine Einer Manually File File File File File File File File	See Order Seconder Schotted Brace Minutally per LSR LSR SOMEC SOME	Svc O'der Submitted Manually per LSR SOM/AN		ATES horomental Sorge Arter SOMAN	ATES  Incremental Charge - Manual Svc Order vs. Bectronic-bate 1st Sonian Sonia
Swe Order  Swe Order	Sec Order Shorter Shor	Svc Order Incremental Submitted For Svc Order LSR Electronic-tst Svs SonAM SonAM SonAM	OSS Incremental Soc Order vs. Electronic-tst SOMAN		Incremental Charge - Manual Svc Manual Svc Successful Svc Manual Svc Successful Svc Manual Svc Manu

																			Ī						ENHANCEL									CATEGORY							_
					4-WIRE VOI															2-10-10-10-10-10-10-10-10-10-10-10-10-10-	S WIDE VO	NOTE: In all	NOTE: Charl	NOTE: New	EXIENDED				OPTIONAL		ENHANCED		ACCEGG	ACCESS DA							
Interoffice Transport - Dedicated - DS1 - Facility Termination Per Month	Interoffice Transport - Dedicated - DS1 combination - Per Mile Per Month	First 4-Wire Analog Voice Grade Loop/DS1 Interoffice Transport Combination - Zone 3		First 4-Wire Analog Voice Grade Loop/DS1 Interoffice Transport Combination - Zone 1	4-WIRE VOICE GRADE EXTENDED LOOP WITH DEDICATED DS1 INTEROFFICE TRANSPORT (EEL)	Nonrecurring Cost-new	2-Wire VG Loop/Dedicated DS1 Interoffice Combination	Nonrecurring Currently Combined Network Elements Switch - As-Is Charge	per month	Transport Combination - Zone 3	Transport Combination - Zone 2  Each Additional 2-Wire VG Loop(SL2) in the same DS1 Interoffice	Transport Combination - Zone 1  Each Additional 2-Wire VG Loop(SL2) in the same DS1 Interoffice	Each Additional 2-Wire VG Loop(SL 2) in the same DS1 Interoffice	DS1 Channelization System Per Month	Termination per month	month	Combination - Zone 3 Deficient Defic	Combination - Zone 2  Einst 2 Without Consider a professional Transport	Combination - Zone 1 First 2-Wire VG Grade Loop(SL2)/DS1 Interofficed Transport	Entit 2-Wine VG Loop(SL2)/DS1 Interofficed Transport		NOTE: In all states, EEL network elements shown below also apply to currently combined facilities which are converted to UNE rates. A Switch As is Charge applies to currently combined facilities converted to UNEs.(Non-recurring rates do not	NOTE: Charlotte-Gastonia-Rockhill, NC; Greensboro-Winston Salem-High Point, NC, Use all rates below except Switch As Is Charge	/ EELs available in State of Georgia, density zone 1 of following SMAs: Orlando, FL; Miami, FL; Ft. Lauderdale,	ENHANCED EX IENDED LINK (EELS)		ODUF: Message Processing, per Magnetic Tape provisioned ODUF: Data Transmission (CONNECT:DIRECT), per message	ODUF: Message Processing, per message	DAILY USAGE FILE (ODUF)	EODUF: Message Processing, per message	ENHANCED OPTIONAL DAILY USAGE FILE (EODUF)	ADUF: Data Transmission (CONNECT:DIRECT), per message	ADUF: Message Processing per message	ONBUNDLED NETWORK ELEMENT							
					FICE TRANS																TE AND	combined fac	t, NC. Use all i	As: Orlando, F										Interim							_
		3 □	2 U	1 U	PORT (EEL)				U	3 U	2 U		_		<b>C</b>	_	3 U	2 U	_	, (EE	OBT (EEL)	ilities which a	ates below ex	L; Miami, FL;										Zone							
UNC1X	UNC1X	UNCVX	UNCVX	UNCVX				UNC1X	UNCVX	UNCVX	UNCVX	UNCVX	NCVX	UNC1X	NC1X	UNC1X	UNCVX	UNCVX	UNCVX	200		re converted t	xcept Switch	Ft. Lauderda										BCS							
U1TF1	1L5XX	UEAL4	UEAL4	UEAL4				UNCCC	1D1VG	UEAL2	UEAL2	UEAL2	DVIVG	MQ1	U1TF1	1L5XX	UEAL2	UEAL2	UEAL2	1 2 2		o UNE rates.	∖s Is Charge.	e, FLI; Nashville,										USOC							
\$97.38	\$0.2407	\$34.22	\$43.53	\$38.65					\$0.7676	\$34.96	\$23.96	\$17.78	\$0.7676	\$139.65	\$97.38	\$0.2407	\$34.96	\$23.96	\$17.78	64770		Switch As Is C		le, TN; New Orleans,		-	\$48.78	\$0.0046880		\$0.253134		\$0.00012942	\$0.008045	Rec							
						\$625.52		\$11.19														harge applies t		eans, LA;			01 0		,	-		10	OI.	First		Nonrecurring				RATES	,
						\$342.39		\$11.19														currently con												Addil							
						9 \$161.68		9 \$13.91														nbined facilitie												First	Disconnect	Nonrecurring					
						\$49.26		\$13.91														s converted to												Add'l							
								\$10.89														UNEs.(Non-												SOMEC				Svc Order Submitted			
																						recurring rate												SOMAN			Manually per S	Svc Order Submitted Ch			
				\$33.63				\$33.63														es do not apply.)												SOMAN			lectronic-1st EI	Incremental Charge - Manual Ch		OSS RATES	
				\$27.49				\$27.49														ý.)												SOMAN			ectronic-Add'I	Incremental Il Charge - Manual		ATES	
				\$19.88			ŀ	\$19.88																										SOMAN			1st	Manual Svc	Incremental		
				\$11.85				\$11.85																										SOMAN			ectronic-Disc Add'I	Manual Svc Order vs.	Incremental		

											4-WIRE 64	¥ 5 5 5 5 5 5 5 5 5 5 5 5 5 5 5 5 5 5 5														4-WIRE								CATEGORY NOTES					
Charge	per month (2.4-64kbs)  Nonrecurring Currently Combined Network Elements Switch -As-Is	Interoffice Transport Combination - 20ne 3	Additional 4-Wire 64Kbps Digital Grade Loopin same DS1 Interoffice Transport Combination - Zone Incending Same DS1 Additional 4-Wire 64Kbps Digital Grade Loopin same DS1	Additional 4-Wire 64Kbps Digital Grade Loopin same DS1 Interoffice Transport Combination - Zone 1	per month (2.4-64kbs)	Month	Termination Per Month  Channel System DS1 to DS0 combination Der	Month Intereffice Transport - Dedicated - DS1 combination - Eacility	Combination - Zone 3  Intereffice Transport - Dedicated - DS4 combination - Box Mile Box  Intereffice Transport - Dedicated - DS4 combination - Box Mile Box	First 4-Wire 64kbps Digital Grade Loop/DS1 Interoffice Transport  First 4-Wire 64kbps Digital Grade Loop/DS1 Interoffice Transport	64 KBPS EAI RENDED DIGITAL LOOP WITH DEDUCAL ED DOT INTERCOFFICE 65 KBPS EAI RENDED DIGITAL COOP WITH DEDUCAL ED DOT INTERCOFFICE 65 KBPS EAI RENDED DIGITAL GRADE LOOP/DS1 Interoffice Transport 65 Combination - Zone 1 65 Combination - Zone 1 66 Combination - Zone 1 67 Combination - Zone 1		4-Wire 56 KBPS Digital Loop/Dedicated DS1 Interoffice Combination Nonrecurring Cost-new	Nonrecurring Currently Combined Network Elements Switch - As-Is Charge	OCU-DP COCI (data) - DS1 to DS0 Channel System - combination per month (2.4-64kbs)	Additional 4-Wire 56Kbps Digital Grade Loopin same DS1 Interoffice Transport Combination - Zone 3	Additional 4-Wire 56Kbps Digital Grade Loopin same DS1 Interoffice Transport Combination - Zone 2	Additional 4-Wire 56Kbps Digital Grade Loopin same DS1 Interoffice Transport Combination - Zone 1	(2.4-64kbs)	Channelization - Channel System DS1 to DS0 combination Per Month	Interoffice Transport - Dedicated - DS1 - combination Facility Termination Per Month	Interoffice Transport - Dedicated - DS1 combination - Per Mile Per Month	First 4-Wire 56Kbps Digital Grade Loop/DS1 Interoffice Transport Combination - Zone 3	First 4-wire 56kbps Digital Grade Loop/DS1 Interoffice Fransport Combination - Zone 2	First 4-Wire 56Kbps Digital Grade Loop/DS1 Interoffice Transport Combination - Zone 1	4-WIRE 56 KBPS EXTENDED DIGITAL LOOP WITH DEDICATED DS1 INTEROFFICE	Combination Nonrecurring Cost-new	Charge	Interoffice Transport Combinated Network Elements Switch Action  Nensecuring Currently Combined Network Elements Switch Action  Network Elements Switch Action Currently Combined Network Elements Switch Action  Network Elements Switch Elements Switch Action Currently Combined Network Elements Switch Action Currently Combined Network Elements Switch	Interoffice Transport Combination - Zone 2	Additional 4-Wire Analog Voice Grade Loop in same DS1 Interoffice Transport Combination - Zone 1	per month	Month  Value Crede COCI DC4 to DC0 Channel Crede combination  Value Crede COCI DC4 to DC0 Channel Crede combination	UNBUNDLED NETWORK ELEMENT					
																										FFICE TRAN								Interim Zone					
U	⊆	3	2 U	1 U	⊆	c	U	<u>C</u>	3	2 UI	1 UNC	- CDOT /EE		<u> </u>	⊆	3 U	2 U	<u>1</u>	⊆	c	c	c	3	2 U	1	TRANSPORT (EEL)		C.	3 U	2 UI	1 U	⊑	c	one					
UNC1X	UNCDX	UNCDX	UNCDX	UNCDX	UNCDX	UNC1X	UNC1X	UNC1X	UNCDX	UNCDX	UNCDX	=		UNC1X	UNCDX	UNCDX	UNCDX	UNCDX	UNCDX	UNC1X	UNC1X	UNC1X	UNCDX	UNCDX	UNCDX	Ë		UNC1X	UNCVX	UNCVX	UNCVX	UNCVX	UNC1X	BCS					
UNCCC	1D1DD	UDL64	UDL64	UDL64	1D1DD	MQ1	U1TF1	1L5XX	UDL64	UDL64	UDL64			UNCCC	1D1DD	UDL56	UDL56	UDL56	1D1DD	MQ1	U1TF1	1L5XX	UDL56	UDL56	UDL56			UNCCC	UEAL4	UEAL4	UEAL4	1D1VG	MQ1	USOC					
	\$1.63	\$37.4	\$40.32	\$35.92	\$1.63	\$139.65	\$97.38	\$0.2407	\$37.4	\$40.32	\$35.92				\$1.63	\$37.4	\$40.32	\$35.92	\$1.63	\$139.65	\$97.38	\$0.2407	\$37.4	\$40.32	\$35.92				\$34.22	\$43.53	\$38.65	\$0.7676	\$139.65	Rec					
\$11.19													\$625.52	\$11.19													\$625.52	\$11.19						First	Monteconting	N.			RATES
\$11.19													\$342.39	\$11.19													\$342.39	\$11.19						Add'I					
\$13.91														\$13.91													\$161.68	\$13.91						First	Disconnect	None			
\$13.91													\$49.26	\$13.91													\$49.26	\$13.91						Add'l					
\$10.89														\$10.89														\$10.89						SOMEC		perLSR	Svc Order Submitted Elec		
																																		SOMAN		LSR	Svc Order Submitted Manually per		
\$33.63														\$33.63														\$33.63						SOMAN		Electronic-1st	Incremental Charge - Manus Svc Order vs.		oss
\$27.49														\$27.49														\$27.49						SOMAN		Electronic-Ado	Incremental al Charge - Manual Svc Order vs.		OSS RATES
														\$19.88														\$19.88						SOMAN		1 1 2 2	Manual Svc  I Order vs. Electronic-Disc	Incremental	
0 \$11.85														\$11.85														\$11.85						SOMAN		Add'I	Manual Svc Order vs. Electronic-Disc	Incremental	

BELLSOUTH / TCG RATES
Unbundled Network Elements
KENTUCKY

					4									N												4									4		CATEGORY				
					I-WIRE VO									2-WIRE VO												I-WIRE DS1									1-WIRE DS1		NOTES				
combination - Facility Termination per month	Interoffice Transport - Dedicated - 4-wire VG combination - Per Mile Per Month	4-WireVG Loop used with 4-wire VG Interoffice Transport  Combination - Zone 3	4-WireVG Loop used with 4-wire VG Interoffice Transport Combination - Zone 2	Combination - Zone 1	ICE GRADE EXTENDED LOOP/ 4 WIRE VOICE GRADE INTEROFF	Combination -Nonrecurring Cost new	2-Wire Loop/2-Wire Voice Grade Interoffice Transport	Nonrecurring Currently Combined Network Elements Switch -As-Is Charge	Interoffice Transport - Dedicated - 2- Wire Voice Grade combination - Facility Termination per month	Mile Per Month	2-WireVG Loop used with 2-wire VG Interoffice Transport Combination - Zone 3	z-WireVG Loop used with z-wire VG Interoffice Transport Combination - Zone 2	Combination - Zone 1	ICE GRADE EXTENDED LOOP/ 2 WIRE VOICE GRADE INTEROFFI	4-Wire DS1 Digital Loop With Dedicated DS3 Interoffice Transport Combination Nonrecurring Cost-new	Nonrecurring Currently Combined Network Elements Switch - As-Is Charge	DS3 Interface Unit (DS1 COCI) combination per month	Additional DS1Loop in DS3 Interoffice Transport Combination - Zone 3	Additional DS1Loop in DS3 Interoffice Transport Combination - Zone 2	Additional DS1Loop in DS3 Interoffice Transport Combination - Zone 1	DS3 Interface Unit (DS1 COCI) combination per month	month DS3 to DS1 Channel System combination per month	Month Interoffice Transport - Dedicated - DS3 - Facility Termination per	Interoffice Transport - Dedicated - DS3 combination - Per Mile Per	First DS1Loop in DS3 Interoffice Transport Combination - Zone 2	4-WIRE DS1 DIGITAL EXTENDED LOOP WITH DEDICATED DS3 INTEROFFICE  First DS1Loop in DS3 Interoffice Transport Combination - Zone 1	Transport Combination Nonrecurring Cost-new	4-Wire DS1 Digital Loop with Dedicated DS3 Interoffice	Nonrecurring Currently Combined Network Elements Switch -As-Is Charge	Interoffice Transport - Dedicated - DS1 combination - Facility Termination Per Month	Interoffice Transport - Dedicated - DS1 combination - Per Mile Per Month	4-Wire DS1 Digital Loop in Combination with DS1 Interoffice Transport - Zone 3	4-Wire DS1 Digital Loop in Combination with DS1 Interoffice Transport - Zone 2	4-Wire DS1 Digital Loop in Combination with DS1 Interoffice Transport - Zone 1	4-WIRE DS1 DIGITAL EXTENDED LOOP WITH DEDICATED DS1 INTEROFFICE TRANSPORT	Combination Nonrecurring Cost-new	UNBUNDLED NETWORK ELEMENT				
		3	2	_	ETRANSP						3	2	_	E TRANSP				ω	2	_				c	2 22	: TRANSPORT						ω	N	_	TRANSPO		Interim Zou				
_	_			_	TRANSPORT (EEL)			_	_	_		_	_	ORT (EEL)		_				_						(EEL)			_	_	_		_		RT (EEL)		æ				_
UNCVX	UNCVX	UNCVX	UNCVX	UNCVX			SACAN	UNCVX	UNCVX	UNCVX	UNCVX	UNCVX	UNCVX			UNC3X	UNC1X	NC1X	UNC1X	UNC1X	JNC1X	UNC3X	UNC3X	JNCIX	UNC1X	JNC1X			UNC1X	UNC1X	UNC1X	UNC1X	UNC1X	UNC1X			BCS				
U1TV4	1L5XX	UEAL4	UEAL4	UEAL4				UNCCC	U1TV2	1L5XX	UEAL2	UEAL2	UEAL2			UNCCC	UC1D1	USLXX	USLXX	USLXX	UC1D1	U1TF3	1L5XX	USEAA	USLXX	USLXX			UNCCC	U1TF1	1L5XX	USLXX	USLXX	USLXX			USOC				
\$26.22	\$0.0118	\$34.22	\$43.57	\$38.65					\$29.51	\$0.0118	\$34.96	\$23.96	\$17.78				\$14.53	\$186.28	\$135.15	\$106.04	\$14.53	\$1,191.53 \$194.82	\$4.67	\$100.20	\$135.15	\$106.04				\$97.38	\$0.2407	\$186.26	\$135.15	\$106.04			Rec				
						\$343.67		\$11.19							\$1,192.60	\$11.19											\$644.46		\$11.19							\$625.52	First		Nonrecurring	RATES	
						\$178.90		\$11.19							\$565.27	\$11.19											\$421.87		\$11.19							\$342.39	Add'l				
						\$157.48		\$13.91							\$178.70	\$13.91											\$165.99	_	\$13.91							\$161.68	First	Disconnect	Nonrecurring		
						\$46.34		\$13.91							\$74.26	\$13.91											\$61.75		\$13.91							\$49.26	Add'l		-		
							6.00	\$10.89								\$10.89													\$10.89								SOMEC		Svc Order Submitted Elec per LSR		
																																					SOMAN		Svc Order Submitted Manually per LSR		
							\$00.00	\$33.63								\$33.63													\$33.63								SOMAN		Incremental Charge - Manua Svc Order vs. Electronic-1st	oss	
							01:14	\$27.49								\$27.49																					SOMAN		Incremental Charge - Manua Svc Order vs. Electronic-Add'	OSS RATES	
																\$19.88																					SOMAN		Incremental Charge - Manual Svc Order vs. Electronic-Dist		
																\$11.85																					SOMAN		Incremental Charge - Manual Svc Order vs. Electronic-Disc Add'I		

																																										CATEGORY				
					4-84-17 D.	4-W IDE 7-																	2-WIRE IS								STS1 DIGI							DS3 DIGIT				NOTES				
DS3 Interface Unit (DS1 COCI) combination per month	Termination	Per Month	First DS1 Loop in STS1 Interoffice Transport Combination - Zone 3   UN   Interoffice Transport - Dedicated - STS1 combination - Per Mile	First DS1 Loop in STS1 Interoffice Transport Combination - Zone	First DS1 Loop in STS1 Interoffice Transport Combination - Zone	ST DIGITAL EXTENDED LOOP WITH DEDICATED STS.4 INTER	Nonrecurring Cost-new	2-Wire ISDN Loop/DS1 Interoffice Transport Combination	Nonrecurring Currently Combined Network Elements Switch -As-Is	combintaion- per month	Combination - Zone 3  2-wire ISDN COCI (RRITE) - DS1 to DS0 Channel System	Additional 2-wire IDSN Loop in same DS1Interoffice Transport	Additional 2-wire IDSN Loop in same DS1Interoffice Transport	Additional Z-Wife IDSN Loop in same DST interoffice Transport  Combination - Zone 1	combination - per month	month	Channelization - Channel System DS1 to DS0 combination - per	Interoffice Transport - Dedicated - DS1 combintion - Facility	Interoffice Transport - Dedicated - DS1 combination - Per Mile	First 2-Wire ISDN Loop/DS1 Interoffice Combination Transport -	First 2-Wire ISDN Loop/DS1 Interoffice Combination Transport - Zone 2	Zone 1	2-WIRE ISDN EXTENDED LOOP WITH DS1 INTEROFFICE TRANSPORT (EEL)	Combination-Nonrecurring Cost-new	Charge	Termination per month  Nonrecurring Currently Combined Network Elements Switch -As-Is	Interoffice Transport - Dedicated - STS1 combination - Facility	Interoffice Transport - Dedicated - STS1 combination - Per Mile per	High Capacity Unbundled Local Loop - STS1 combination - Facility  Termination per month	Mile per month	STS1 DIGITAL EXTENDED LOOP WITH DEDICATED STS1 INTEROFFICE TRANSPORT (EEL)	ransport combination-Nonrecurring Cost new	4-Wire Voice Grade Loop/4-Wire Voice Grade Interoffice	Nonrecurring Currently Combined Network Elements Switch - As-Is Charge	Interoffice Transport - Dedicated - DS3 combination - Facility Terminationper per month	Interoffice Transport - Dedicated - DS3 - Per Mile per month	High Capacity Unbundled Local Loop - DS3 combination - Facility	DS3 DIGITAL EXTENDED LOOP WITH DEDICATED DS3 INTEROFFICE TRANSPORT (EEL)  Ber month  Der month	I all sport Combination Nothercurring-flew	4-Wire Voice Grade Loop/4-Wire Voice Grade Interoffice	Nonrecurring currently combined network Elements Switch -As-	UNBUNDLED NETWORK ELEMENT				
			ω	2	1	DEELCE TO ANG																						er			TRANSPORT (							ANSPORT (EE				Interim Zo				
UNC1X	UNCSX	UNCSX	3 UNC1X	2 UNC1X	1 UNC1X	DORT (EEI )		UNCTX		UNCNX	3 UNCNX	ONCINA	INCAX	1 UNCNX	UNCNX	UNC1X	UNC1X		UNC1X		2 UNCNX	1 UNCNX			UNCSX	UNCSX	UNCOX	ASONIT	UNCSX	UNCSX				UNC3X	UNC3X	UNC3X		LINC3X			UNCVX	one BCS				
UC1D1	U1TFS	1L5XX	USLXX	USLXX	USLXX			UNCCC		UC1CA	U1L2X	OILZX	1111 2X	U1L2X	UC1CA	MQ1	U1 IF1		1L5XX	V	U1L2X	U1L2X			UNCCC	U1TFS	ILSAA	11 5.2.2	UDLS1	1L5ND				UNCCC	U1TF3	1L5XX		1 5ND			UNCCC	USOC				
\$14.53	\$1,165.53	\$5.1	\$186.25	\$135.15	\$106.04					\$3.5	\$45.46	\$04.00	\$34.83	\$25.73	\$3.5	\$139.65	\$97.38		\$45.46 \$0.2407	9 45 40	\$34.83	\$25.73				\$1,191.53	<b>\$</b> 5.	£5. 1	\$379.72	\$11.53					\$1,194.53	\$5.1		\$11.53				Rec				
							\$625.62	\$11.19																\$999.50	\$11.19							\$343.67	20 00 07	\$11.19					\$343.07	£2.42.67	\$11.19	First	Nomecuming			RATES
							\$342.39	\$11.19	) 1															\$508.20	\$11.19							\$178.90	\$470.00	\$11.19					\$170.90	£179 00	\$11.19	Add'l				
							\$161.68	\$13.91																\$189.53	\$13.91							\$107.48	\$157.40	\$13.91					\$107.40	£157.40	\$13.91	First	Disconnect			
							\$49.26	\$13.91	) )															\$89.31	\$13.91							\$40.34	200	\$13.91					\$40.54	¢ 46 3 4	\$13.91	Add'I				
								\$10.89																	\$10.89									\$10.89							\$10.89	SOMEC		Elec per LSR		
																																										SOMAN		Manually per LSR	Svc Order	
								\$33.63																	\$33.63									\$33.63							\$33.63	SOMAN		Svc Order vs. Electronic-1st	Incremental	oss
								\$27.49																	\$27.49							Ī		\$27.49							\$27.49	SOMAN		Charge - Manus Svc Order vs. Electronic-Add	Incremental	OSSRATES
																																										SOMAN		Order vs. Electronic-Disc 1st	Incremental Charge - Manual Svc	
																																										SOMAN		Order vs. Electronic-Disc Add'l	Incremental Charge - Manual Svc	

											ADDITIONAL																							CATEGORY				
	NOTE: Loca	<b>-</b> (0	0.5	0.5	- C	= N	Nonrecurrin		When used	When used	. NETWORK						0.1		4-WIRE 64 K		N.C		<b>n</b> =		0.1	0.1	0.4	4-WIRE 56 K	\ \ \ \ \ \ \ \ \ \ \ \ \ \ \ \ \ \ \	701			N 50	NOTES				
Local Channel - Dedicated - 2-Wire Voice Grade per month UNCXV ULDV2  Local Channel - Dedicated - 4-Wire Voice Grade per month UNCXV ULDV4	al Channel - Dedicated Transport - minimum billing period - Bek	STS1 Interoffice or Local Loop used in a COMBINATION - "Switch As Is" Conversion Charge	DS3 Interoffice Channel used in a COMBINATION - "Switch As Is" Conversion Charge	DS1 Interoffice Channel used in a COMBINATION - "Switch As Is" Conversion Charge	56/64 kpps Interoffice Channel used in a COMBINATION - "Switch As Is" Conversion Charge	2/4-Wire VG Interoffice Channel used in a COMBINATION - "Switch As Is" Conversion Charge	Nonrecurring Currently Combined Network Elements "Switch As Is" Charge (One applies to each combination)		as ordinarity combined network elements in Georgia, the non-	When used as a part of a currently combined facility, the non-recurring charges do not apply, but a Switch As is charge does apply.	ADDITIONAL NETWORK ELEMENTS	Combinations Nonrecurring Cost-new	Charge	Interortice Transport - Dedicated - 4-wire 64 kpps combination - Facility Termination	Interoffice Transport - Dedicated - 4-wire 64 kbps combination - Per Mile	4-wire 64 kbps Loop/4-wire 64 kbps Interoffice Fransport Combination - Zone 3	Combination - Zone 2	Combination - Zone 1	4-WIRE 64 KBPS DIGITAL EXTENDED LOOP WITH 64 KBPS INTEROFFICE TRANSPORT (EEL)	Combinations Nonrecurring Cost-new	4-Wire 56 KBPS Digital Loop/DS0 Interoffice Transport	Nonrecurring Currently Combined Network Elements Switch - As-Is	Interoffice Transport - Dedicated - 4-wire 56 kbps combination - Facility Termination	Interoffice Transport - Dedicated - 4-wire 56 kbps combination - Per Mile	4-wire 56 kbps Loop/4-wire 56 kbps Interoffice Transport Combination - Zone 3	4-wire 56 kbps Loop/4-wire 56 kbps Interoffice Transport Combination - Zone 2	0		Charge  A.Wire DS4 District Confidence of STS 4 Interesting Transport	DS3 Interface Unit (DS1 COCI) combination per month	Additional DS1Loop in STS1 Interoffice Transport Combination -	Additional DS1Loop in STS1 Interoffice Transport Combination - Zone 2	Additional DS1Loop in STS1 Interoffice Transport Combination - Zone 1	UNBUNDLED NETWORK ELEMENT				
	w DS3=one						(One appl		ecurring c	arges do no									RANSPOR								5	TRANSPORT (FFI						Interim				
	month,						ies to eac	_	harges a	ot apply, i						ω	2	_	T (EEL)						ω	2	<u> </u>	T (FFI )		(	ا د	2	_	Zone				
UNCXV	DS3 and above=	UNCSX	UNC3X	UNC1X	UNCDX	UNCVX	h combination)		oply and the Swi	but a Switch As			UNCDX	UNCDX	UNCDX	UNCDX	UNCDX	UNCDX			ONCOX		UNCDX	UNCDX	UNCDX	UNCDX	UNCDX		UNCSX	UNC1X	INC1X	UNC1X	UNC1X	BCS				
ULDV2 ULDV4	four months	UNCCC	UNCCC	UNCCC	UNCCC	UNCCC			tch As Is Charg	ls charge does			UNCCC	U1TD6	1L5XX	UDL64	UDL64	UDL64			UNCCC		U1TD5	1L5XX	UDL56	UDL56	UDL56		UNCCC	UC1D1	181 XX	USLXX	USLXX	USOC				
\$18.18 \$20.12									e does not.	apply.				\$21.26	\$0.0118	\$37.9	\$40.32	\$35.92				1	\$21.26	\$0.0118	\$37.99	\$40.32	\$35.92			\$14.53	\$186 OF	\$135.15	\$106.04	Rec				
		\$11.19	\$11.19	\$11.19	\$11.19	\$11.19						\$343.67	\$11.19							\$343.67		9						\$1,192.60	\$11.19					First	Nonrecurring			RATES
		\$11.19	\$11.19	\$11.19	\$11.19	\$11.19						\$178.90	\$11.19							\$178.90		911						\$565.27	\$11.19					AdďI				
		\$13.91	\$13.91	\$13.91	\$13.91	\$13.91						\$157.48	\$13.91							\$157.48	ψ13.91	200						\$178.70	\$13.91					Disconnect First	Nonrecurring			
		\$13.91	\$13.91	\$13.91	\$13.91	\$13.91						\$46.34	\$13.91							\$46.34	ψ13.91	200						\$74.26	\$13.91					Add'l				
		\$10.89	\$10.89	\$10.89	\$10.89	\$10.89							\$10.89								80.014	940 00							\$10.89					SOMEC		Svc Order Submitted Elec per LSR		
																																		SOMAN		Svc Order Submitted Manually per LSR		
		\$33.63	\$33.63	\$33.63	\$33.63	\$33.63							\$33.63								\$33.03	\$33 E3							\$33.63					SOMAN		Incremental Charge - Manu Svc Order vs. Electronic-1st		oss
		\$27.49	\$27.49	\$27.49	\$27.49	\$27.49							\$27.49								\$27.49	£27 40							\$27.49					SOMAN		Incremental Charge - Manua Svc Order vs. Electronic- Add		OSSRATES
		\$19.88	\$19.88	\$19.88	\$19.88	\$19.88																										_		SOMAN	_	Manual Svc Order vs. Electronic-Disa	Incremental	
		\$11.85	\$11.85	\$11.85	\$11.85	\$11.85																												SOMAN		Manual Svc Order vs. Electronic-Disc Add'I	Incremental	

				Ì				F	RATES					OSS R	ATES		
												Svc Order Submitted Elec per LSR	Svc Order Submitted Manually per LSR	Incremental Charge - Manual Svc Order vs. Electronic-1st	Incremental Charge - Manual Svc Order vs. Electronic-Add'I	Incremental Charge - Manual Svc Order vs. Electronic-Disc	Incren Charge - Svc Ord Electron Ad
								Nonrecurring		Nonrecurring							
										Disconnect							
RY	NOTES	UNBUNDLED NETWORK ELEMENT	Interim	Zone	BCS	usoc	Rec	First	Add'l	First	Add'l	SOMEC	SOMAN	SOMAN	SOMAN	SOMAN	sc
i	oilling systen and UNE Zo	ully Deaveraged UNE Zones and applicable rates have been establish nos in order to accomodate this Geographically Deaveraged UNE Zone ne 4, where applicable, will not be billed. Once billing enhancements a llly Deaveraged UNE Zone Designations by Central Office.	Rate Str	ucture.	. Until these enhancer	ments are accor	nplished, estimated t	o be mid 2001, the	e UNE Zone '	1 rate will be bille	ed for all service	es residing	in Zones 1, 2, 3 o	r 4, i.e., Rates	for services re	esiding in UNI	E Zon
		t of the Parties that where applicable state commissions have approve	ed rates fo	or netw	ork elements and oth	er services set f	orth in this Agreeme	nt as of the date he	ereof, such ra	tes have been in	ncluded this ex	hibit, unless	otherwise agreed	to by the Parti	es.		
DLED	LOCAL EX	(CHANGE SWITCHING(PORTS)					1						1	-			-
1	Exchange P	rorts				1	1						1				1
		ough the Port Rate includes all available features in GA & TN, the	desired fo	eature	s will need to be ord	ered using reta	II USOCs										
	<u> </u>	CE GRADE LINE PORT RATES (RES)															
		Surbana Dari A Wa Asalas Lisa Dad Da			LIEDOD	UEDDI	60.04	<b>#04.00</b>	<b>***</b>			<b>\$40.00</b>	#00.00				
		Exchange Ports - 2-Wire Analog Line Port- Res.  Exchange Ports - 2-Wire Analog Line Port with Caller ID - Res.			UEPSR UEPSR	UEPRL UEPRC	\$2.61 \$2.61	\$24.98 \$24.98	\$24.98 \$24.98			\$10.89 \$10.89	\$22.00 \$22.00				
1		Exchange Ports - 2-Wire Analog Line Port outgoing only - Res.			UEPSR	UEPRO	\$2.61	\$24.98	\$24.98			\$10.89	\$22.00				
		Exchange Ports - 2-Wire VG unbundled KY extended local dialing parity Port with Caller ID - Res.			UEPSR	UEPRM	\$2.61	\$24.98	\$24.98			\$10.89	\$22.00				
		Exchange Ports - 2-Wire VG unbundled res, low usage line port with			UEPSR	UEPAP	\$2.61	\$24.98	\$24.98			\$10.89	\$22.00				
		Caller ID (LUM)						\$24.90									
		Caller ID (LUM) Subsequent Activity			UEPSR	USASC	\$0.0		\$0.0			\$10.89	\$22.00				
	FEATURES	• •						\$0.0	\$0.0			\$10.89	\$22.00				
	FEATURES	• •							\$0.0 \$0.0			\$10.89 \$10.89	\$22.00 \$22.00				
		Subsequent Activity  All Available Vertical Features			UEPSR	USASC	\$0.0	\$0.0									
		Subsequent Activity			UEPSR	USASC	\$0.0	\$0.0									
		Subsequent Activity  All Available Vertical Features  CE GRADE LINE PORT RATES (BUS)  Exchange Ports - 2-Wire Analog Line Port without Caller ID - Bus			UEPSR	USASC	\$0.0	\$0.0									
		Subsequent Activity  All Available Vertical Features  CE GRADE LINE PORT RATES (BUS)  Exchange Ports - 2-Wire Analog Line Port without Caller ID - Bus Exchange Ports - 2-Wire VG unbundled Line Port with unbundled			UEPSR UEPSR UEPSB	USASC UEPVF UEPBL	\$0.0 \$3.39 \$2.61	\$0.0 \$0.0 \$37.55	\$0.0 \$37.55			\$10.89	\$22.00				
		Subsequent Activity  All Available Vertical Features  CE GRADE LINE PORT RATES (BUS)  Exchange Ports - 2-Wire Analog Line Port without Caller ID - Bus Exchange Ports - 2-Wire VG unbundled Line Port with unbundled port with Caller+E484 ID - Bus.			UEPSR UEPSR UEPSB	USASC  UEPVF  UEPBL  UEPBC	\$0.0 \$3.39 \$2.61 \$2.61	\$0.0 \$0.0 \$37.55	\$0.0 \$37.55 \$37.55			\$10.89 \$10.89 \$10.89	\$22.00 \$22.00 \$22.00				
		Subsequent Activity  All Available Vertical Features  CE GRADE LINE PORT RATES (BUS)  Exchange Ports - 2-Wire Analog Line Port without Caller ID - Bus Exchange Ports - 2-Wire VG unbundled Line Port with unbundled			UEPSR UEPSR UEPSB	USASC UEPVF UEPBL	\$0.0 \$3.39 \$2.61	\$0.0 \$0.0 \$37.55	\$0.0 \$37.55			\$10.89	\$22.00				
		Subsequent Activity  All Available Vertical Features  CE GRADE LINE PORT RATES (BUS)  Exchange Ports - 2-Wire Analog Line Port without Caller ID - Bus Exchange Ports - 2-Wire VG unbundled Line Port with unbundled port with Caller+E484 ID - Bus.  Exchange Ports - 2-Wire Analog Line Port outgoing only - Bus. Exchange Ports - 2-Wire VG unbundled KY extended local dialing parity Port with Caller ID - Bus.			UEPSR UEPSR UEPSB	USASC  UEPVF  UEPBL  UEPBC	\$0.0 \$3.39 \$2.61 \$2.61	\$0.0 \$0.0 \$37.55	\$0.0 \$37.55 \$37.55			\$10.89 \$10.89 \$10.89	\$22.00 \$22.00 \$22.00				
		Subsequent Activity  All Available Vertical Features  CE GRADE LINE PORT RATES (BUS)  Exchange Ports - 2-Wire Analog Line Port without Caller ID - Bus Exchange Ports - 2-Wire VG unbundled Line Port with unbundled port with Caller-E484 ID - Bus.  Exchange Ports - 2-Wire Analog Line Port outgoing only - Bus.  Exchange Ports - 2-Wire VG unbundled KY extended local dialing parity Port with Caller ID - Bus.  Exhange Ports - 2-Wire VG unbundled incoming only port with Caller ID - Bus.			UEPSR  UEPSB  UEPSB  UEPSB  UEPSB  UEPSB  UEPSB	USASC  UEPVF  UEPBL  UEPBC  UEPBO  UEPBM  UEPB1	\$2.61 \$2.61 \$2.61 \$2.61 \$2.61	\$0.0 \$0.0 \$37.55 \$37.55 \$37.78	\$37.55 \$37.55 \$37.55 \$37.78			\$10.89 \$10.89 \$10.89 \$10.89 \$10.89	\$22.00 \$22.00 \$22.00 \$22.00 \$22.00				
2	2-WIRE VOI	Subsequent Activity  All Available Vertical Features  CE GRADE LINE PORT RATES (BUS)  Exchange Ports - 2-Wire Analog Line Port without Caller ID - Bus Exchange Ports - 2-Wire VG unbundled Line Port with unbundled port with Caller+E484 ID - Bus.  Exchange Ports - 2-Wire Analog Line Port outgoing only - Bus. Exchange Ports - 2-Wire VG unbundled KY extended local dialing parity Port with Caller ID - Bus.  Exchange Ports - 2-Wire VG unbundled KY extended local dialing parity Port with Caller ID - Bus.			UEPSR  UEPSR  UEPSB  UEPSB  UEPSB  UEPSB	USASC  UEPVF  UEPBL  UEPBC  UEPBO  UEPBM	\$0.0 \$3.39 \$2.61 \$2.61 \$2.61	\$0.0 \$0.0 \$37.55 \$37.55 \$37.78	\$37.55 \$37.55 \$37.78			\$10.89 \$10.89 \$10.89 \$10.89	\$22.00 \$22.00 \$22.00 \$22.00 \$22.00				
1		Subsequent Activity  All Available Vertical Features  CE GRADE LINE PORT RATES (BUS)  Exchange Ports - 2-Wire Analog Line Port without Caller ID - Bus Exchange Ports - 2-Wire VG unbundled Line Port with unbundled port with Caller+E484 ID - Bus.  Exchange Ports - 2-Wire Analog Line Port outgoing only - Bus.  Exchange Ports - 2-Wire VG unbundled KY extended local dialing parity Port with Caller ID - Bus.  Exhange Ports - 2-Wire VG unbundled incoming only port with Caller ID - Bus.  Exhange Ports - 2-Wire VG unbundled incoming only port with Caller ID - Bus.			UEPSR  UEPSB  UEPSB  UEPSB  UEPSB  UEPSB  UEPSB  UEPSB	USASC  UEPVF  UEPBL  UEPBC  UEPBO  UEPBM  UEPB1  USASC	\$2.61 \$2.61 \$2.61 \$2.61 \$2.61 \$2.61	\$0.0 \$0.0 \$37.55 \$37.55 \$37.78 \$37.55	\$0.0 \$37.55 \$37.55 \$37.55 \$37.78 \$37.55			\$10.89 \$10.89 \$10.89 \$10.89 \$10.89 \$10.89	\$22.00 \$22.00 \$22.00 \$22.00 \$22.00 \$22.00 \$19.99				
2	2-WIRE VOI	Subsequent Activity  All Available Vertical Features  CE GRADE LINE PORT RATES (BUS)  Exchange Ports - 2-Wire Analog Line Port without Caller ID - Bus Exchange Ports - 2-Wire VG unbundled Line Port with unbundled port with Caller+E484 ID - Bus.  Exchange Ports - 2-Wire Analog Line Port outgoing only - Bus.  Exchange Ports - 2-Wire VG unbundled KY extended local dialing parity Port with Caller ID - Bus.  Exhange Ports - 2-Wire VG unbundled incoming only port with Caller ID - Bus.  Subsequent Activity  All Available Vertical Features			UEPSR  UEPSB  UEPSB  UEPSB  UEPSB  UEPSB  UEPSB	USASC  UEPVF  UEPBL  UEPBC  UEPBO  UEPBM  UEPB1	\$2.61 \$2.61 \$2.61 \$2.61 \$2.61	\$0.0 \$0.0 \$37.55 \$37.55 \$37.78	\$37.55 \$37.55 \$37.55 \$37.78			\$10.89 \$10.89 \$10.89 \$10.89 \$10.89	\$22.00 \$22.00 \$22.00 \$22.00 \$22.00				
	2-WIRE VOI	Subsequent Activity  All Available Vertical Features  CE GRADE LINE PORT RATES (BUS)  Exchange Ports - 2-Wire Analog Line Port without Caller ID - Bus Exchange Ports - 2-Wire VG unbundled Line Port with unbundled port with Caller+E484 ID - Bus.  Exchange Ports - 2-Wire Analog Line Port outgoing only - Bus.  Exchange Ports - 2-Wire VG unbundled KY extended local dialing parity Port with Caller ID - Bus.  Exhange Ports - 2-Wire VG unbundled incoming only port with Caller ID - Bus.  Exhange Ports - 2-Wire VG unbundled incoming only port with Caller ID - Bus.			UEPSR  UEPSB  UEPSB  UEPSB  UEPSB  UEPSB  UEPSB  UEPSB	USASC  UEPVF  UEPBL  UEPBC  UEPBO  UEPBM  UEPB1  USASC	\$2.61 \$2.61 \$2.61 \$2.61 \$2.61 \$2.61	\$0.0 \$0.0 \$37.55 \$37.55 \$37.78 \$37.55	\$0.0 \$37.55 \$37.55 \$37.55 \$37.78 \$37.55	\$119.40	\$7.50	\$10.89 \$10.89 \$10.89 \$10.89 \$10.89 \$10.89	\$22.00 \$22.00 \$22.00 \$22.00 \$22.00 \$22.00 \$19.99				
	2-WIRE VOI	Subsequent Activity  All Available Vertical Features  CE GRADE LINE PORT RATES (BUS)  Exchange Ports - 2-Wire Analog Line Port without Caller ID - Bus Exchange Ports - 2-Wire VG unbundled Line Port with unbundled port with Caller-E484 ID - Bus.  Exchange Ports - 2-Wire Analog Line Port outgoing only - Bus.  Exchange Ports - 2-Wire VG unbundled KY extended local dialing parity Port with Caller ID - Bus.  Exhange Ports - 2-Wire VG unbundled incoming only port with Caller ID - Bus  Subsequent Activity  All Available Vertical Features  PORT RATES (DID & PBX)  Exchange Ports - 2-Wire DID Port			UEPSR  UEPSB   UEPBL UEPBC UEPBO UEPBM UEPBH UEPBT UEPBT UEPBT UEPBT USASC	\$2.61 \$2.61 \$2.61 \$2.61 \$2.61 \$3.39	\$0.0 \$0.0 \$37.55 \$37.55 \$37.78 \$37.55 \$0.0	\$37.55 \$37.55 \$37.55 \$37.78 \$37.55 \$0.0			\$10.89 \$10.89 \$10.89 \$10.89 \$10.89 \$10.89	\$22.00 \$22.00 \$22.00 \$22.00 \$22.00 \$22.00 \$22.00 \$22.00					
2	2-WIRE VOI	Subsequent Activity  All Available Vertical Features  CE GRADE LINE PORT RATES (BUS)  Exchange Ports - 2-Wire Analog Line Port without Caller ID - Bus Exchange Ports - 2-Wire VG unbundled Line Port with unbundled port with Caller-FE484 ID - Bus.  Exchange Ports - 2-Wire Analog Line Port outgoing only - Bus.  Exchange Ports - 2-Wire VG unbundled KY extended local dialing parity Port with Caller ID - Bus.  Exhange Ports - 2-Wire VG unbundled incoming only port with Caller ID - Bus.  Exhange Ports - 2-Wire VG unbundled incoming only port with Caller ID - Bus  Subsequent Activity  All Available Vertical Features  PORT RATES (DID & PBX)			UEPSR  UEPSB  UEPSB  UEPSB  UEPSB  UEPSB  UEPSB  UEPSB  UEPSB	UEPBL UEPBC UEPBO UEPBM UEPB1 USASC	\$2.61 \$2.61 \$2.61 \$2.61 \$2.61 \$2.61 \$3.39	\$0.0 \$0.0 \$37.55 \$37.55 \$37.78 \$37.55 \$0.0	\$37.55 \$37.55 \$37.55 \$37.78 \$37.55 \$0.0	\$119.40 \$144.71 \$95.93	\$7.50 \$4.90 \$21.55	\$10.89 \$10.89 \$10.89 \$10.89 \$10.89 \$10.89	\$22.00 \$22.00 \$22.00 \$22.00 \$22.00 \$22.00 \$19.99			\$3.9	

unbundled network element  anel or D Channel Packet capabilities will be available of orts - 2-Wire ISDN Port - Channel Profiles orts - 2-Wire ISDN DS1 Port hobundled 2-Way PBX Trunk - Res ine Side Unbundled 2-Way PBX Trunk - Bus ine Side Unbundled Otward PBX Trunk - Bus ine Side Unbundled Incoming PBX Trunk - Bus ine Side Unbundled PBX PBX Trunk - Bus ine Side Unbundled Incoming PBX Trunk - Bus ing Long Distance Terminal PBX Trunk - Bus ing Long Distance Terminal PBX Trunk - Bus unbundled PBX LD Terminal Ports  Unbundled PBX LD Terminal Ports  Unbundled PBX Toll Terminal Hotel Ports	Interim	Zone	BCS  New Business Reques  UEPTX UEPSX  UEPEX  UEPSE  UEPSP  UEPSP  UEPSP		Rec \$ for the packet cap \$0.0 \$113.21 \$2.61 \$2.61	Nonrecurring  First  abilities will be det \$0.0 \$407.77	Add ermined via to \$0.0 \$203.18	Nonrecurring Disconnect First	Add'i	Svc Order Submitted Elec per LSR SOMEC	Svc Order Submitted Manually per LSR SOMAN	OSS RA Incremental Charge - Manual Svc Order vs. Electronic-1st	Incremental Charge - Manual Svc Order vs. Electronic-Add'I SOMAN	Incremental Charge - Manual Svc Order vs. Electronic-Disc 1st	Incrementa Charge - Man Svc Order v Electronic-Di Add'I
nnel or D Channel Packet capabilities will be available of brts - 2-Wire ISDN Port Channel Profiles brts - 4-Wire ISDN DS1 Port Inbundled 2-Way PBX Trunk - Res ine Side Unbundled 2-Way PBX Trunk - Bus ine Side Unbundled Outward PBX Trunk - Bus ine Side Unbundled Outward PBX Trunk - Bus ine Side Unbundled Inbundled PBX Trunk - Bus ing Long Distance Terminal PBX Trunk - Bus ing Long Distance Terminal PBX Trunk - Bus untward Calling Plan PBX Trunk - Bus untward Calling Plan PBX Trunk - Bus Unbundled PBX LD Terminal Ports Unbundled 2-Way PBX Usage Port Unbundled PBX Toll Terminal Hotel Ports		1	New Business Reques UEPTX UEPSX UEPEX UEPSE UEPSP UEPSP	st Process. Rate U1UMA UEPEX UEPRD UEPPC	s for the packet cap \$0.0 \$113.21 \$2.61	First abilities will be det \$0.0 \$407.77	ermined via t	Disconnect First		Submitted Elec per LSR	Submitted Manually per LSR	Charge - Manual Svc Order vs. Electronic-1st	Charge - Manual Svc Order vs. Electronic-Add'I	Charge - Manual Svc Order vs. Electronic-Disc 1st	Charge - Man Svc Order v Electronic-Di Add'I
nnel or D Channel Packet capabilities will be available of brts - 2-Wire ISDN Port Channel Profiles brts - 4-Wire ISDN DS1 Port Inbundled 2-Way PBX Trunk - Res ine Side Unbundled 2-Way PBX Trunk - Bus ine Side Unbundled Outward PBX Trunk - Bus ine Side Unbundled Outward PBX Trunk - Bus ine Side Unbundled Inbundled PBX Trunk - Bus ing Long Distance Terminal PBX Trunk - Bus ing Long Distance Terminal PBX Trunk - Bus untward Calling Plan PBX Trunk - Bus untward Calling Plan PBX Trunk - Bus Unbundled PBX LD Terminal Ports Unbundled 2-Way PBX Usage Port Unbundled PBX Toll Terminal Hotel Ports		1	New Business Reques UEPTX UEPSX UEPEX UEPSE UEPSP UEPSP	st Process. Rate U1UMA UEPEX UEPRD UEPPC	s for the packet cap \$0.0 \$113.21 \$2.61	First abilities will be det \$0.0 \$407.77	ermined via t	Disconnect First				SOMAN	SOMAN	SOMAN	SOMAN
nnel or D Channel Packet capabilities will be available of brts - 2-Wire ISDN Port Channel Profiles brts - 4-Wire ISDN DS1 Port Inbundled 2-Way PBX Trunk - Res ine Side Unbundled 2-Way PBX Trunk - Bus ine Side Unbundled Outward PBX Trunk - Bus ine Side Unbundled Outward PBX Trunk - Bus ine Side Unbundled Inbundled PBX Trunk - Bus ing Long Distance Terminal PBX Trunk - Bus ing Long Distance Terminal PBX Trunk - Bus untward Calling Plan PBX Trunk - Bus untward Calling Plan PBX Trunk - Bus Unbundled PBX LD Terminal Ports Unbundled 2-Way PBX Usage Port Unbundled PBX Toll Terminal Hotel Ports		1	New Business Reques UEPTX UEPSX UEPEX UEPSE UEPSP UEPSP	st Process. Rate U1UMA UEPEX UEPRD UEPPC	s for the packet cap \$0.0 \$113.21 \$2.61	First abilities will be det \$0.0 \$407.77	ermined via t	Disconnect First				SOMAN	SOMAN	SOMAN	SOMAN
nnel or D Channel Packet capabilities will be available of brts - 2-Wire ISDN Port Channel Profiles brts - 4-Wire ISDN DS1 Port Inbundled 2-Way PBX Trunk - Res ine Side Unbundled 2-Way PBX Trunk - Bus ine Side Unbundled Outward PBX Trunk - Bus ine Side Unbundled Outward PBX Trunk - Bus ine Side Unbundled Inbundled PBX Trunk - Bus ing Long Distance Terminal PBX Trunk - Bus ing Long Distance Terminal PBX Trunk - Bus untward Calling Plan PBX Trunk - Bus untward Calling Plan PBX Trunk - Bus Unbundled PBX LD Terminal Ports Unbundled 2-Way PBX Usage Port Unbundled PBX Toll Terminal Hotel Ports		1	New Business Reques UEPTX UEPSX UEPEX UEPSE UEPSP UEPSP	st Process. Rate U1UMA UEPEX UEPRD UEPPC	s for the packet cap \$0.0 \$113.21 \$2.61	abilities will be det \$0.0 \$407.77	ermined via t	First				SOMAN	SOMAN	SOMAN	SOMAN
orts - 2-Wire ISDN Port - Channel Profiles rhts - 4-Wire ISDN DS1 Port Inbundled 2-Way PBX Trunk - Res ine Side Unbundled 2-Way PBX Trunk - Bus ine Side Unbundled Outward PBX Trunk - Bus ine Side Unbundled Incoming PBX Trunk - Bus ine Side Unbundled Incoming PBX Trunk - Bus ing Long Distance Terminal PBX Trunk - Bus ing Long Distance Terminal PBX Trunk - Bus ing In 2-Way Calling Plan PBX Trunk - Bus ing Unbundled PBX LD Terminal Ports Unbundled PBX LD Terminal Ports Unbundled PBX LD Terminal Ports Unbundled PBX LT Terminal Ports Unbundled PBX LT Terminal Ports	only through	BFR/M	UEPTX UEPSX UEPEX UEPSE UEPSP UEPSP	U1UMA UEPEX UEPRD UEPPC	\$0.0 \$113.21 \$2.61	\$0.0 \$407.77	\$0.0	he Bona Fide Re	equest/New Bi	usiness Requ	rest Drances				
orts - 2-Wire ISDN Port - Channel Profiles rhts - 4-Wire ISDN DS1 Port Inbundled 2-Way PBX Trunk - Res ine Side Unbundled 2-Way PBX Trunk - Bus ine Side Unbundled Outward PBX Trunk - Bus ine Side Unbundled Incoming PBX Trunk - Bus ine Side Unbundled Incoming PBX Trunk - Bus ing Long Distance Terminal PBX Trunk - Bus ing Long Distance Terminal PBX Trunk - Bus ing In 2-Way Calling Plan PBX Trunk - Bus ing Unbundled PBX LD Terminal Ports Unbundled PBX LD Terminal Ports Unbundled PBX LD Terminal Ports Unbundled PBX LT Terminal Ports Unbundled PBX LT Terminal Ports	Jily though	BERVI	UEPTX UEPSX UEPEX UEPSE UEPSP UEPSP	U1UMA UEPEX UEPRD UEPPC	\$0.0 \$113.21 \$2.61	\$0.0 \$407.77	\$0.0	le bolla riue Ne	quest/new bi	isiness nequ					
orts - 4-Wire ISDN DS1 Port Inhundled 2-Way PBX Trunk - Res ine Side Unbundled 2-Way PBX Trunk - Bus ine Side Unbundled Outward PBX Trunk - Bus ine Side Unbundled Incoming PBX Trunk - Bus ine Side Unbundled Incoming PBX Trunk - Bus ine Side Unbundled Incoming PBX Trunk - Bus ing Side Unbundled PBX Trunk - Bus ing TN 2-Way Calling Plan PBX Trunk - Bus juthward Calling Plan PBX Trunk - Bus induced PBX LD Terminal Ports Unbundled 2-Way PBX Usage Port b Unbundled PBX Toll Terminal Hotel Ports			UEPEX UEPSE UEPSP UEPSP	UEPEX UEPRD UEPPC	\$113.21 \$2.61	\$407.77					est Flucess.				
Inbundled 2-Way PBX Trunk - Res ine Side Unbundled 2-Way PBX Trunk - Bus ine Side Unbundled Outward PBX Trunk - Bus ine Side Unbundled Incoming PBX Trunk - Bus ig Long Distance Terminal PBX Trunk - Bus ig Long Qualing Plan PBX Trunk - Bus jutward Calling Plan PBX Trunk - Bus iutward Calling Plan PBX Usage Port b Unbundled PBX LD Terminal Hotel Ports			UEPSE UEPSP UEPSP	UEPRD UEPPC	\$2.61		φ203.101	\$157.84	\$39.98						
ine Side Unbundled Outward PBX Trunk - Bus ine Side Unbundled Incoming PBX Trunk - Bus ine Side Unbundled Incoming PBX Trunk - Bus ing Ind Distance Terminal PBX Trunk - Bus ing TN 2-Way Calling Plan PBX Trunk - Bus industrial Calling Plan PBX Trunk - Bus industrial PBX DI Trunk - Bus industrial PDX LD Terminal Ports Unbundled 2-Way PBX Usage Port industrial PDX LD Terminal Hotel Ports			UEPSP		<b>€</b> 0.64	\$36.47	\$36.47			\$10.89	\$22.00				
ine Side Unbundled Incoming PBX Trunk - Bus  ug Long Distance Terminal PBX Trunk - Bus  ug TN 2-Way Calling Plan PBX Trunk - Bus  utward Calling Plan PBX Trunk - Bus  utward Calling Plan PBX Trunk - Bus  unbundled PBX LD Terminal Ports  Unbundled 2-Way PBX Usage Port  ubundled PBX Toll Terminal Hotel Ports				I LIEDDO		\$36.47	\$36.47			\$10.89	\$22.00				
og Long Distance Terminal PBX Trunk - Bus og TN 2-Way Calling Plan PBX Trunk - Bus outward Calling Plan PBX Trunk - Bus outward Calling Plan PBX Trunk - Bus outward Calling Plan PBX LD Terminal Ports Unbundled 2-Way PBX Usage Port outward 2-Way PBX Usage Port outward PBX Toll Terminal Hotel Ports			I UEPSP		\$2.61	\$36.47	\$36.47			\$10.89	\$22.00				
og TN 2-Way Calling Plan PBX Trunk - Bus utward Calling Plan PBX Trunk - Bus e Unbundled PBX LD Terminal Ports Unbundled 2-Way PBX Usage Port e Unbundled PBX Toll Terminal Hotel Ports			UEPSP	UEPP1 UEPLD	\$2.61 \$2.61	\$36.47 \$36.47	\$36.47 \$36.47			\$10.89 \$10.89	\$22.00 \$22.00				
utward Calling Plan PBX Trunk - Bus Juhbundled PBX LD Terminal Ports Unbundled 2-Way PBX Usage Port Juhbundled PBX Toll Terminal Hotel Ports			UEPSP	UEPT2	\$2.61	\$36.47	\$36.47			\$10.89	\$22.00				
e Unbundled PBX LD Terminal Ports Unbundled 2-Way PBX Usage Port e Unbundled PBX Toll Terminal Hotel Ports			UEPSP	UEPTO	\$2.61	\$36.47	\$36.47			\$10.89	\$22.00				
Unbundled 2-Way PBX Usage Port e Unbundled PBX Toll Terminal Hotel Ports			UEPSP	UEPLD	\$2.61	\$36.47	\$36.47			\$10.89	\$22.00				
Unbundled PBX Toll Terminal Hotel Ports			UEPSP	UEPXA	\$2.61	\$36.47	\$36.47			\$10.89	\$22.00				
			UEPSP	UEPXB	\$2.61	\$36.47	\$36.47			\$10.89	\$22.00				
Unbundled PBX LD DDD Terminals Port			UEPSP	UEPXC	\$2.61	\$36.47	\$36.47			\$10.89	\$22.00				
Unbundled PBX LD Terminal Switchboard Port			UEPSP	UEPXD	\$2.61	\$36.47	\$36.47			\$10.89	\$22.00				
Unbundled PBX LD Terminal Switchboard IDD															
t			UEPSP	UEPXE	\$2.61	\$36.47	\$36.47			\$10.89	\$22.00				
e Unbundled 2-Way PBX Kentucky Room Area Calling			LIEBOD	HERVE		000.47	000.47			040.00	***				
LUD		-	UEPSP	UEPXF	\$2.61	\$36.47	\$36.47			\$10.89	\$22.00				
e Unbundled PBX Kentucky LUD Area Calling Port e Unbundled PBX Kentucky Premium Callling Port		-	UEPSP UEPSP	UEPXG UEPXH	\$2.61 \$2.61	\$36.47 \$36.47	\$36.47 \$36.47			\$10.89 \$10.89	\$22.00 \$22.00				
			UEFSF	UEFAR	\$2.01	\$30.47	\$30.47			\$10.09	\$22.00				
)			UEPSP	UEPXJ	\$2.61	\$36.47	\$36.47			\$10.89	\$22.00				
e Calling Port			UEPSP	UEPXL	\$2.61	\$36.47	\$36.47			\$10.89	\$22.00				
Unbundled 2-Way PBX Hotel/Hospital Economy										*	,				
g Port			UEPSP	UEPXM	\$2.61	\$36.47	\$36.47			\$10.89	\$22.00				
Unbundled 1-Way Outgoing PBX Hotel/Hospital															
om Calling Port															
		<u> </u>													
Activity			UEPSP	USASC	\$0.0	\$0.0	\$0.0			\$10.89	\$22.00				
Vertical Features			UEPSP UEPSE	UEPVF	\$3.39	\$0.0	\$0.0			\$10.89	\$22.00				
ES (COIN)															
orts - Coin Port					\$3.04	\$40.71	\$40.71			\$10.89	\$22.00				
Ve U	Inbundled 2-Way PBX Kentucky Area Calling Port Inbundled 2-Way PBX Hotel/Hospital Economy Calling Port Inbundled 2-Way PBX Hotel/Hospital Economy Fort Inbundled 1-Way Outgoing PBX Hotel/Hospital I Calling Port Inbundled 1-Way Outgoing PBX Measured Port tivity Intical Features (COIN)	inbundled 2-Way PBX Kentucky Area Calling Port inbundled 2-Way PBX Hotel/Hospital Economy Calling Port inbundled 2-Way PBX Hotel/Hospital Economy Port inbundled 1-Way Outgoing PBX Hotel/Hospital Calling Port inbundled 1-Way Outgoing PBX Measured Port tivity  intical Features (COIN)  5 - Coin Port	inbundled 2-Way PBX Kentucky Area Callling Port inbundled 2-Way PBX Hotel/Hospital Economy Calling Port inbundled 2-Way PBX Hotel/Hospital Economy Port inbundled 1-Way Outgoing PBX Hotel/Hospital Calling Port inbundled 1-Way Outgoing PBX Measured Port tivity  intical Features (COIN)  - Coin Port	Inbundled 2-Way PBX Kentucky Area Calling Port UEPSP Inbundled 2-Way PBX Hotel/Hospital Economy Calling Port Inbundled 2-Way PBX Hotel/Hospital Economy Port Inbundled 2-Way PBX Hotel/Hospital Economy Inbundled 1-Way Outgoing PBX Hotel/Hospital I Calling Port Inbundled 1-Way Outgoing PBX Measured Port I UEPSP Inbundled 1-Way Outgoing PBX Measured Port I UEPSP Intical Features I UEPSP UEPSE I UEPSP UEPSE I COIN) I COIN I	Inbundled 2-Way PBX Kentucky Area Calling Port	Inbundled 2-Way PBX Kentucky Area Calling Port	Inbundled 2-Way PBX Kentucky Area Calling Port   UEPSP UEPX   \$2.61   \$36.47	Inbundled 2-Way PBX Kentucky Area Calling Port   UEPSP	Inbundled 2-Way PBX Kentucky Area Calling Port	Inbundled 2-Way PBX Kentucky Area Calling Port	Inbundled 2-Way PBX Kentucky Area Callling Port	Inbundled 2-Way PBX   Kentucky Area Calling Port   UEPSP   UEPX   \$2.61   \$36.47   \$36.47   \$10.89   \$22.00	Inbundled 2-Way PBX Kentucky Area Callling Port   UEPSP UEPXJ   \$2.61   \$36.47   \$36.47   \$10.89   \$22.00	Description   Description	Inbundled 2-Way PBX Kentucky Area Calling Port

						ĺ		F	RATES					OSS R	ATES		
												Svc Order Submitted Elec per LSR	Svc Order Submitted Manually per LSR	Incremental Charge - Manual Svc Order vs. Electronic-1st	Incremental Charge - Manual Svc Order vs. Electronic-Add'I	Incremental Charge - Manual Svc Order vs. Electronic-Disc 1st	Incrementa Charge - Man Svc Order v Electronic-Di Add'l
								Nonrecurring		Nonrecurring							
										Disconnect							
EGORY	NOTES	UNBUNDLED NETWORK ELEMENT	Interim	Zone	BCS	usoc	Rec	First	Add'l	First	Add'I	SOMEC	SOMAN	SOMAN	SOMAN	SOMAN	SOMAN
1	andem Sw	ritching (Port Usage) (Local or Access Tandem)					<b>A</b> 0.004000										
		Tandem Switching Function Per MOU		-			\$0.001096										
C	Common Tr	ransport															
		Common Transport - Per Mile, Per MOU Common Transport - Facilities Termination Per MOU					\$0.0000049 \$0.000426										
		Common transport - Lacinties Termination Let MOO					ψ0.000420										
		OP COMBINATIONS			-									-			
	JNBUNDLE	ED PORT/LOOP COMBINATIONS - COST BASED RATES	1														
	Cost Based	Rates are applied where BellSouth is required by FCC and/or State (	Commissic	on rule t	o provide Unbundled	Local Switching	or Switch Ports.										
		all apply to the Unbundled Port/Loop Combination - Cost Based Rate									t/Loop Comb	nations.					
E F n	End Office a For Georgia, nonrecurring		n the Port s	section	of this rate exhibit sh	all apply to all co	mbinations of loop/p	oort network eleme	ents except fo	or UNE Coin Poi			r Currently Comb	ined Combos i	n GA and all o	ther states, th	e
E F r r	End Office a For Georgia, nonrecurring	and Tandem Switching Usage and Common Transport Usage rates in the recurring UNE Port and Loop charges listed apply to Currently Cocharges shall be those identified in the Nonrecurring - Currently Com	n the Port s	section	of this rate exhibit sh	all apply to all co	mbinations of loop/p	oort network eleme	ents except fo	or UNE Coin Poi			r Currently Comb	ined Combos i	n GA and all o	ther states, th	e
E F r r	End Office a For Georgia, nonrecurring	and Tandem Switching Usage and Common Transport Usage rates in the recurring UNE Port and Loop charges listed apply to Currently Contarges shall be those identified in the Nonrecurring - Currently Com	n the Port s	and Notions.	of this rate exhibit sh	all apply to all co	mbinations of loop/g	oort network eleme	ents except fo	or UNE Coin Poi			r Currently Combi	ined Combos i	n GA and all o	ther states, th	e
E F F r r	End Office a For Georgia, nonrecurring	and Tandem Switching Usage and Common Transport Usage rates in the recurring UNE Port and Loop charges listed apply to Currently Contarges shall be those identified in the Nonrecurring - Currently Com CE GRADE LOOP WITH 2-WIRE LINE PORT (RES) COP Combination Rates 2-Wire VG Loop/Port Combo - Zone 1 2-Wire VG Loop/Port Combo - Zone 2	n the Port s	and Notions.	of this rate exhibit sh	all apply to all co	e first and additional	oort network eleme	ents except fo	or UNE Coin Poi			r Currently Combi	ined Combos i	n GA and all o	ther states, th	e
F F r r L	For Georgia, sonrecurring 2-WIRE VOI	and Tandem Switching Usage and Common Transport Usage rates in the recurring UNE Port and Loop charges listed apply to Currently Cocharges shall be those identified in the Nonrecurring - Currently Combo CE GRADE LOOP WITH 2-WIRE LINE PORT (RES)    Coop Combination Rates   2-Wire VG Loop/Port Combo - Zone 1   2-Wire VG Loop/Port Combo - Zone 2   2-Wire VG Loop/Port Combo - Zone 3	n the Port s	and Notions.	of this rate exhibit sh	all apply to all co	mbinations of loop/g	oort network eleme	ents except fo	or UNE Coin Poi			r Currently Comb	ined Combos i	n GA and all o	ther states, th	e
F F r r L	End Office a For Georgia, nonrecurring	and Tandem Switching Usage and Common Transport Usage rates in the recurring UNE Port and Loop charges listed apply to Currently Cortarges shall be those identified in the Norrecurring - Currently Cortarges shall be those identified in the Norrecurring - Currently Cortarges shall be those identified in the Norrecurring - Currently Cortarges shall be those identified in the Norrecurring - Currently Cortarges shall be those identified in the Norrecurring - Currently Cortarges shall be those identified in the Norrecurring - Currently Cortarges shall be those identified in the Norrecurring - Currently Cortarges shall be those identified in the Norrecurring - Currently Cortarges shall be those identified in the Norrecurring - Currently Cortarges shall be those identified in the Norrecurring - Currently Cortarges shall be those identified in the Norrecurring - Currently Cortarges shall be those identified in the Norrecurring - Currently Cortarges shall be those identified in the Norrecurring - Currently Cortarges shall be those identified in the Norrecurring - Currently Cortarges shall be those identified in the Norrecurring - Currently Cortarges shall be those identified in the Norrecurring - Currently Cortarges shall be those identified in the Norrecurring - Currently Cortarges shall be those identified in the Norrecurring - Currently Cortarges shall be those identified in the Norrecurring - Currently Cortarges shall be those identified in the Norrecurring - Currently Cortarges shall be those identified in the Norrecurring - Currently Cortarges shall be those identified in the Norrecurring - Currently Cortarges shall be those identified in the Norrecurring - Currently Cortarges shall be those identified in the Norrecurring - Currently Cortarges shall be those identified in the Norrecurring - Currently Cortarges shall be those identified in the Norrecurring - Currently Cortarges shall be those identified in the Norrecurring - Currently Cortarges shall be those identified in the Norrecurring - Currently Cortarges sha	n the Port s	and Notions.	of this rate exhibit sh	all apply to all co.	e first and additional  \$16.15 \$22.34 \$30.88	oort network eleme	ents except fo	or UNE Coin Poi			r Currently Combi	ined Combos i	n GA and all o	ther states, th	e
F F r r L	For Georgia, sonrecurring 2-WIRE VOI	and Tandem Switching Usage and Common Transport Usage rates in the recurring UNE Port and Loop charges listed apply to Currently Confarges shall be those identified in the Nonrecurring - Currently Comport C	n the Port s	and Notions.	of this rate exhibit sh	all apply to all conditions and the UEPLX UEPLX	### ##################################	oort network eleme	ents except fo	or UNE Coin Poi			r Currently Comb	ined Combos i	n GA and all o	ther states, th	e
F F r r L	For Georgia, sonrecurring 2-WIRE VOI	the recurring UNE Port and Loop charges listed apply to Currently Contarges shall be those identified in the Nonrecurring - Currently Comce GRADE LOOP WITH 2-WIRE LINE PORT (RES)    Coop Combination Rates   Combo - Zone 1	n the Port s	and Notitions.	of this rate exhibit sh	all apply to all con	e first and additional \$16.15 \$22.34 \$30.88	oort network eleme	ents except fo	or UNE Coin Poi			r Currently Comb	ined Combos i	n GA and all o	ther states, th	e
F F r	For Georgia, nonrecurring P-WIRE VOI JNE Port/Lo	and Tandem Switching Usage and Common Transport Usage rates in the recurring UNE Port and Loop charges listed apply to Currently Concarges shall be those identified in the Nonrecurring - Currently Comport C	n the Port s	and Notions.	of this rate exhibit sh	all apply to all co	### ##################################	oort network eleme	ents except fo	or UNE Coin Poi		Combos. Fo	r Currently Comb			ther states, th	e
F F r	For Georgia, nonrecurring P-WIRE VOI JNE Port/Lo	the recurring UNE Port and Loop charges listed apply to Currently Cocharges shall be those identified in the Nonrecurring - Currently Combos Shall be those identified in the Nonrecurring - Currently Combos Shall be those identified in the Nonrecurring - Currently Combos Shall be those identified in the Nonrecurring - Currently Combos Certain Shall be those identified in the Nonrecurring - Currently Combos Certain Shall be shall be	n the Port s	and Notions.	of this rate exhibit she currently Combined UEPRX UEPRX UEPRX UEPRX UEPRX UEPRX	I Combos and the	### ### ##############################	oort network eleme	ents except fo	or UNE Coin Poi		Combos. Fo	r Currently Combi	\$22.00	\$22.00		e
F F r	For Georgia, nonrecurring P-WIRE VOI JNE Port/Lo	and Tandem Switching Usage and Common Transport Usage rates in the recurring UNE Port and Loop charges listed apply to Currently Concarges shall be those identified in the Nonrecurring - Currently Comport C	n the Port s	and Notions.	of this rate exhibit sh	all apply to all co	### ##################################	oort network eleme	ents except fo	or UNE Coin Poi		Combos. Fo	r Currently Combi				e
F F r	For Georgia, nonrecurring P-WIRE VOI JNE Port/Lo	ind Tandem Switching Usage and Common Transport Usage rates in the recurring UNE Port and Loop charges listed apply to Currently Concharges shall be those identified in the Nonrecurring - Currently Composition    CE GRADE LOOP WITH 2-WIRE LINE PORT (RES)  COOP Combination Rates  2-Wire VG Loop/Port Combo - Zone 1  2-Wire VG Loop/Port Combo - Zone 2  2-Wire VG Loop/Port Combo - Zone 2  2-Wire VG Loop (SL1) - Zone 3  1-2-Wire Voice Grade Loop (SL1) - Zone 2  2-Wire Voice Grade Loop (SL1) - Zone 3  2-Wire Voice Grade Loop (SL1) - Zone 3  2-Wire voice unbundled port vibrage Section    2-Wire voice unbundled port with Caller ID - res  2-Wire voice unbundled port with Caller ID - res  2-Wire voice Grade unbundled port with Caller ID - res  2-Wire voice Grade unbundled port with Caller ID - res	n the Port s	and Notions.	UEPRX UEPRX UEPRX UEPRX UEPRX UEPRX UEPRX UEPRX UEPRX UEPRX UEPRX UEPRX UEPRX UEPRX UEPRX UEPRX	UEPLX UEPLX UEPLX UEPLX UEPLX UEPLX UEPLX UEPLX UEPLX UEPRC UEPRC	## stand additional ## sta	oort network eleme	ents except fo	or UNE Coin Poi		\$10.89 \$10.89 \$10.89	r Currently Combi	\$22.00 \$22.00 \$22.00	\$22.00 \$22.00 \$22.00		e
F F r	For Georgia, nonrecurring P-WIRE VOI JNE Port/Lo	, the recurring UNE Port and Loop charges listed apply to Currently Contarges shall be those identified in the Nonrecurring - Currently Contarges shall be those identified in the Nonrecurring - Currently Contarges shall be those identified in the Nonrecurring - Currently Contarges shall be those identified in the Nonrecurring - Currently Contarges shall be those identified in the Nonrecurring - Currently Contarges shall be those identified in the Nonrecurring - Currently Contarges Shall be those identified in the Nonrecurring - Currently Contarges Shall be those identified in the Nonrecurring - Currently Contarges Shall be those identified in the Nonrecurrently Contarges Shall be those identified in the Nonrecurrently Contarges Shall be those identified in the Nonrecurrently Contarges Shall be those identified in the Nonrecurring - Currently Contarges Shall be those identified in the Nonrecurring - Currently Contarges Shall be those identified in the Nonrecurring - Currently Contarges Shall be those identified in the Nonrecurring - Currently Contarges Shall be those identified in the Nonrecurring - Currently Contarges Shall be those identified in the Nonrecurring - Currently Contarges Shall be those identified in the Nonrecurring - Currently Contarges Shall be those identified in the Nonrecurrent - Currently Contarges Shall be those identified in the Nonrecurrent - Currently Contarges Shall be those identified in the Nonrecurring - Currently Contarges Shall be those identified in the Nonrecurring - Currently Contarges Shall be those identified in the Nonrecurring - Currently Contarges Shall be those identified in the Nonrecurring - Currently Contarges Shall be those identified in the Nonrecurring - Currently Contarges Shall be those identified in the Nonrecurring - Currently Contarges Shall be those identified in the Nonrecurring - Currently Contarges Shall be those identified in the Nonrecurring - Currently Contarges Shall be those identified in the Nonrecurring - Currently Contarges Shall be those identified	n the Port s	and Notions.	UEPRX UEPRX UEPRX UEPRX UEPRX UEPRX UEPRX UEPRX UEPRX UEPRX	all apply to all control of Combos and the UEPLX UEPLX UEPLX UEPLX UEPLX UEPRL UEPRC	### ##################################	oort network eleme	ents except fo	or UNE Coin Poi		\$10.89 \$10.89	r Currently Combi	\$22.00 \$22.00	\$22.00		e
F F r	For Georgia, nonrecurring P-WIRE VOI JNE Port/Lo	nd Tandem Switching Usage and Common Transport Usage rates in the recurring UNE Port and Loop charges listed apply to Currently Concharges shall be those identified in the Nonrecurring - Currently Combort C	n the Port s	and Notions.	UEPRX UEPRX UEPRX UEPRX UEPRX UEPRX UEPRX UEPRX UEPRX UEPRX UEPRX UEPRX UEPRX UEPRX UEPRX UEPRX	UEPLX UEPLX UEPLX UEPLX UEPLX UEPLX UEPLX UEPLX UEPLX UEPRC UEPRC	## stand additional ## sta	oort network eleme	ents except fo	or UNE Coin Poi		\$10.89 \$10.89 \$10.89	r Currently Combi	\$22.00 \$22.00 \$22.00	\$22.00 \$22.00 \$22.00		e
F F r	For Georgia, nonrecurring P-WIRE VOI JNE Port/Lo	, the recurring UNE Port and Loop charges listed apply to Currently Contarges shall be those identified in the Nonrecurring - Currently Contarges shall be those identified in the Nonrecurring - Currently Contarges shall be those identified in the Nonrecurring - Currently Contarges shall be those identified in the Nonrecurring - Currently Contarges shall be those identified in the Nonrecurring - Currently Contarges shall be those identified in the Nonrecurring - Currently Contarges Shall be those identified in the Nonrecurring - Currently Contarges Shall be those identified in the Nonrecurrent Shall be those identified in the Nonrecurrent Shall be the Nonrecurrent Shall be those in the Nonrecurrent Shall be the	n the Port s	and Notions.	UEPRX UEPRX UEPRX UEPRX UEPRX UEPRX UEPRX UEPRX UEPRX UEPRX UEPRX UEPRX UEPRX UEPRX UEPRX UEPRX UEPRX	UEPLX UEPLX UEPLX UEPLX UEPLX UEPLX UEPLX UEPLX UEPLX UEPRC UEPRO	\$16.15 \$22.34 \$30.88 \$19.73 \$28.27 \$2.61 \$2.61	oort network eleme	ents except fo	or UNE Coin Poi		\$10.89 \$10.89 \$10.89	r Currently Combi	\$22.00 \$22.00 \$22.00	\$22.00 \$22.00 \$22.00		e
E F F F F C T T T T T T T T T T T T T T T	For Georgia, nonrecurring P-WIRE VOI JNE Port/Lo	, the recurring UNE Port and Loop charges listed apply to Currently Contarges shall be those identified in the Nonrecurring - Currently Contarges shall be those identified in the Nonrecurring - Currently Contarges shall be those identified in the Nonrecurring - Currently Contarges shall be those identified in the Nonrecurring - Currently Contarges shall be those identified in the Nonrecurring - Currently Contarges shall be those identified in the Nonrecurring - Currently Contarges Shall be those identified in the Nonrecurring - Currently Contarges Shall be contarged in the Nonrecurrent - Currently Contarges Shall be contarged in the No	n the Port s	and Notions.	UEPRX UEPRX UEPRX UEPRX UEPRX UEPRX UEPRX UEPRX UEPRX UEPRX UEPRX UEPRX UEPRX UEPRX UEPRX UEPRX UEPRX	UEPLX UEPLX UEPLX UEPLX UEPLX UEPLX UEPLX UEPLX UEPLX UEPRC UEPRO	\$16.15 \$22.34 \$30.88 \$19.73 \$28.27 \$2.61 \$2.61	oort network eleme	ents except fo	or UNE Coin Poi		\$10.89 \$10.89 \$10.89	r Currently Comb	\$22.00 \$22.00 \$22.00	\$22.00 \$22.00 \$22.00		e
E F F F F C T T T T T T T T T T T T T T T	For Georgia, tonrecurring P-WIRE VOI  JNE Port/Lo  JNE Loop F	, the recurring UNE Port and Loop charges listed apply to Currently Contarges shall be those identified in the Nonrecurring - Currently Contarges shall be those identified in the Nonrecurring - Currently Contarges shall be those identified in the Nonrecurring - Currently Contarges shall be those identified in the Nonrecurring - Currently Contarges shall be those identified in the Nonrecurring - Currently Contarges shall be those identified in the Nonrecurring - Currently Contarges Shall be those identified in the Nonrecurring - Currently Contarges Shall be contarged in the Nonrecurrent - Currently Contarges Shall be contarged in the No	n the Port s	and Notions.	UEPRX UEPRX UEPRX UEPRX UEPRX UEPRX UEPRX UEPRX UEPRX UEPRX UEPRX UEPRX UEPRX UEPRX UEPRX UEPRX UEPRX	UEPLX UEPLX UEPLX UEPLX UEPLX UEPLX UEPLX UEPLX UEPLX UEPRC UEPRO	\$16.15 \$22.34 \$30.88 \$19.73 \$28.27 \$2.61 \$2.61	oort network eleme	ents except fo	or UNE Coin Poi		\$10.89 \$10.89 \$10.89	r Currently Comb	\$22.00 \$22.00 \$22.00	\$22.00 \$22.00 \$22.00		e

		1	1		1		ı	RATES					OSS R	ATES		
											Svc Order Submitted Elec per LSR	Svc Order Submitted Manually per LSR	Incremental Charge - Manual Svc Order vs. Electronic-1st	Incremental Charge - Manual Svc Order vs. Electronic-Add'l	Incremental Charge - Manual Svc Order vs. Electronic-Disc	Increment Charge - Ma Svc Order C Electronic-I Add'I
							Nonrecurring		Nonrecurring		-					
	UNBUNDLED NETWORK ELEMENT	Interim	Zone	BCS	usoc				Disconnect							
NOTES	Local Number Portability (1 per port)	interim.	Zone	UEPRX	LNPCX	Rec \$0.35	First	Add'l	First	Add'l	SOMEC	SOMAN	SOMAN	SOMAN	SOMAN	SOMAN
NONREC	URRING CHARGES (NRCs) - CURRENTLY COMBINED  2-Wire Voice Grade Loop / Line Port Combination - Conversion -				+											
	Switch-as-is			UEPRX	USAC2		\$10.00	\$10.00			\$10.89		\$22.00	\$22.00		
	2-Wire Voice Grade Loop / Line Port Combination - Conversion -															
	Switch with change			UEPRX	USACC		\$10.00	\$10.00			\$10.89		\$22.00	\$22.00		
NONREC	URRING CHARGES (NRCs) - NEW						\$21.21	\$15.43								
ADDITION	MAI NIDO-															
ADDITION	2-Wire Voice Grade Loop/Line Port Combination - Subsequent		-		+											1
1	Activity			UEPRX	USAS2	\$0.0	\$0.0	\$0.0			\$10.89	\$19.99				
2 MIDE V	OICE GRADE LOOP WITH 2-WIRE LINE PORT (BUS)				1											
2-WIRE V	OICE GRADE LOOP WITH 2-WIRE LINE FORT (BUS)															
UNE Port/	Loop Combination Rates															
	2-Wire VG Loop/Port Combo - Zone 1		1			\$16.15										
	2-Wire VG Loop/Port Combo - Zone 2	1	2			\$22.34										
	2-Wire VG Loop/Port Combo - Zone 3		3		+	\$30.88										
UNE Loop	o Rates															
	2-Wire Voice Grade Loop (SL1) - Zone 1		1	UEPBX	UEPLX	\$13.54										
	2-Wire Voice Grade Loop (SL1) - Zone 2		2	UEPBX	UEPLX	\$19.73										
	2-Wire Voice Grade Loop (SL1) - Zone 3		3	UEPBX	UEPLX	\$28.27										
2-Wire Vo	ice Grade Line Port (Bus)															
	2-Wire voice unbundled port without Caller ID - bus			UEPBX	UEPBL	\$2.61					\$10.89		\$22.00	\$22.00		
	2-Wire voice unbundled port with Caller + E484 ID - bus			UEPBX	UEPBC	\$2.61					\$10.89		\$22.00	\$22.00		
	2-Wire voice unbundled port outgoing only - bus     2-Wire voice Grade unbundled Kentucky extended local dialing	-	-	UEPBX	UEPBO	\$2.61					\$10.89		\$22.00	\$22.00		
	parity port with Caller ID - bus			UEPBX	UEPBM	\$2.61					\$10.89		\$22.00	\$22.00		
	2-Wire voice unbundled incoming only port with Caller ID - Bus			UEPBX	UPEB1	\$2.61					\$10.89		\$22.00	\$22.00		
1.0041.411	UMBER PORTABILITY	-			1											
LOCAL N	Local Number Portability (1 per port)	1		UEPBX	LNPCX	\$0.35										
	Edul Number Fortability (Fper port)			OLI DX	LIVI OX	ψ0.00										
FEATURE																
	All Features Offered		-	UEPBX	UEPVF	\$3.39	\$0.0	\$0.0			\$10.89		\$22.00	\$22.00		
NONREC	URRING CHARGES (NRCs) - CURRENTLY COMBINED				1											
	2-Wire Voice Grade Loop / Line Port Combination - Conversion -															
	Switch-as-is			UEPBX	USAC2		\$10.00	\$10.00			\$10.89		\$22.00	\$22.00		
	2-Wire Voice Grade Loop / Line Port Combination - Conversion - Switch with change			UEPBX	USACC		\$10.00	\$10.00			\$10.89		\$22.00	\$22.00		
	•										4.0.00		<b>*</b>	Ţ		
NONREC	URRING CHARGES (NRCs) - NEW		-				\$21.21	\$15.43								
ADDITION	IAL NRCs				1											
	2-Wire Voice Grade Loop/Line Port Combination - Subsequent Activity			UEPBX	USAS2						\$10.89		\$22.00	\$22.00		
	·			02. 5%	557.52						\$.0.00		Ψ.Σ00	<b>\$22.00</b>		
2-WIRE V	OICE GRADE LOOP WITH 2-WIRE LINE PORT (RES - PBX)													-		
UNE Port/	Loop Combination Rates															
1	2-Wire VG Loop/Port Combo - Zone 1	1	1		1	\$16.15										1
1	2-Wire VG Loop/Port Combo - Zone 2 2-Wire VG Loop/Port Combo - Zone 3	1	2		+	\$22.34 \$30.88		-		-						
		1	3		1	<b>330.88</b>		ı	ı	ı	1			1	1	ì
	2 THIS TO ESSENT SIT SOMES ESTINGS															

1				1 1		Í		F	RATES					OSS R	ATES		
												Svc Order Submitted Elec per LSR	Svc Order Submitted Manually per LSR	Incremental Charge - Manual Svc Order vs. Electronic-1st	Incremental Charge - Manual Svc Order vs. Electronic-Add'l	Incremental Charge - Manual Svc Order vs. Electronic-Disc 1st	Incremental Charge - Manu Svc Order vs Electronic-Dis Add'I
								Nonrecurring		Nonrecurring  Disconnect							
TEGORY	NOTES	UNBUNDLED NETWORK ELEMENT	Interim	Zone	BCS	usoc	Rec	First	Add'l	First	Add'l	SOMEC	SOMAN	SOMAN	SOMAN	SOMAN	SOMAN
		2-Wire Voice Grade Loop (SL 1) - Zone 1		1	UEPRG	UEPLX	\$13.54										
		2-Wire Voice Grade Loop (SL 1) - Zone 2		2	UEPRG	UEPLX	\$19.73										
		2-Wire Voice Grade Loop (SL 1) - Zone 3		3	UEPRG	UEPLX	\$28.27										
-	Wire Voice	e Grade Line Port Rates (RES - PBX)															
	2-VVIIIE VOICE	2-Wire VG Unbundled Combination 2-Way PBX Trunk Port - Res			UEPRG	UEPRD	\$2.61					\$10.89		\$22.00	\$22.00		
	OCAL NUI	MBER PORTABILITY															
	LOCAL NUN				LIEBBO		A										
		Local Number Portability (1 per port)			UEPRG	LNPCP	\$3.5					-					1
F	EATURES																
		All Features Offered			UEPRG	UEPVF	\$3.39	\$0.0	\$0.0			\$10.89		\$22.00	\$22.00		
	IONDEOUE	CONTROL CHARGES (NIDO-), CHIRDENTI V COMPINIED															
N	NONRECUE	RRING CHARGES (NRCs) - CURRENTLY COMBINED  2-Wire Voice Grade Loop/ Line Port Combination (PBX) - Conversion - Switch-As-Is			UEPRG	USAC2		\$10.00	\$10.00			\$10.89		\$22.00	\$22.00		
		2-Wire Voice Grade Loop/ Line Port Combination (PBX) - Conversion - Switch with Change			UEPRG	USACC		\$10.00	\$10.00			\$10.89		\$22.00	\$22.00		
N	NONRECUE	RRING CHARGES (NRCs) - NEW						\$21.21	\$15.43								
	ADDITIONA	I NDCs															
	ADDITIONA	2-Wire Voice Grade Loop/ Line Port Combination (PBX) -															
		Subsequent Activity			UEPRG	USAS2	\$0.0	\$0.0	\$0.0			\$10.89	\$22.00				
		PBX Subsequent Activity - Change/Rearrange Multiline Hunt Group						\$14.64	\$14.64			\$10.89	\$22.00				
2	2-WIRE VOI	CE GRADE LOOP WITH 2-WIRE LINE PORT (BUS - PBX)															
ι	JNE Port/Lo	pop Combination Rates															
		2-Wire VG Loop/Port Combo - Zone 1 2-Wire VG Loop/Port Combo - Zone 2		1 2			\$16.15 \$22.34										
		2-Wire VG Loop/Port Combo - Zone 2		3			\$30.88										
L	JNE Loop R																
		2-Wire Voice Grade Loop (SL 1) - Zone 1 2-Wire Voice Grade Loop (SL 1) - Zone 2		2	UEPPX UEPPX	UEPLX UEPLX	\$13.54 \$19.73										
		2-Wire Voice Grade Loop (SL 1) - Zone 2 2-Wire Voice Grade Loop (SL 1) - Zone 3		3	UEPPX	UEPLX	\$28.27										
2	2-Wire Voice	e Grade Line Port Rates (BUS - PBX)			-		•										
		, ,															
		Line Side Unbundled Combination 2-Way PBX Trunk Port - Bus Line Side Unbundled Outward PBX Trunk Port - Bus			UEPPX UEPPX	UEPPC UEPPO	\$2.61 \$2.61					\$10.89 \$10.89		\$22.00 \$22.00	\$22.00 \$22.00		1
		Line Side Unbundled Outward PBX Trunk Port - Bus  Line Side Unbundled Incoming PBX Trunk Port - Bus			UEPPX	UEPP0	\$2.61 \$2.61					\$10.89		\$22.00	\$22.00		
		2-Wire Voice Unbundled PBX LD Terminal Ports			UEPPX	UEPLD	\$2.61					\$10.89		\$22.00	\$22.00		
		2-Wire Voice Unbundled 2-Way Combination PBX Usage Port			UEPPX	UEPXA	\$2.61					\$10.89		\$22.00	\$22.00		-
-		2-Wire Voice Unbundled PBX Toll Terminal Hotel Ports     2-Wire Voice Unbundled PBX LD DDD Terminals Port			UEPPX UEPPX	UEPXB UEPXC	\$2.61 \$2.61					\$10.89 \$10.89		\$22.00 \$22.00	\$22.00 \$22.00		
		2-Wire Voice Unbundled PBX LD Terminal Switchboard Port			UEPPX	UEPXD	\$2.61					\$10.89		\$22.00	\$22.00		
		2-Wire Voice Unbundled PBX LD Terminal Switchboard IDD Capable Port			UEPPX	UEPXE	\$2.61					\$10.89		\$22.00	\$22.00		
		2-Wire Voice Unbundled 2-Way PBX Kentucky Room Area Calling     Port without LUD     2-Wire Voice Unbundled PBX Kentucky LUD Area Calling Port			UEPPX UEPPX	UEPXF UEPXG	\$2.61 \$2.61					\$10.89 \$10.89		\$22.00 \$22.00	\$22.00 \$22.00		<u> </u>

	]			ĺ		1		F	RATES					OSS R	ATES		
												Svc Order		Incremental	Incremental	Incremental Charge - Manual Svc	Incremental Charge - Manua
												Submitted Elec per LSR	Svc Order Submitted Manually per LSR	Charge - Manual Svc Order vs. Electronic-1st	Charge - Manual Svc Order vs. Electronic-Add'l	Order vs. Electronic-Disc	Svc Order vs. Electronic-Dis Add'I
								Nonrecurring		Nonrecurring							
CATEGORY	NOTES	UNBUNDLED NETWORK ELEMENT	Interim	Zone	BCS	usoc	Rec	First	Add'l	Disconnect	Add'l	SOMEC	SOMAN	SOMAN	SOMAN	SOMAN	SOMAN
		2-Wire Voice Unbundled 2-Way Kentucky Area Calling Port without			UEPPX	LIEDVI	60.04					640.00			#00.00		
		LUD  2-Wire Voice Unbundled 2-Way PBX Hotel/Hospital Economy Administrative Calling Port			UEPPX	UEPXJ	\$2.61 \$2.61					\$10.89 \$10.89		\$22.00 \$22.00	\$22.00 \$22.00		
		2-Wire Voice Unbundled 2-Way PBX Hotel/Hospital Economy Room Calling Port			UEPPX	UEPXM	\$2.61					\$10.89		\$22.00	\$22.00		
		2-Wire Voice Unbundled 1-Way Outgoing PBX Hotel/Hospital			UEPPX												
		Discount Room Calling Port 2-Wire Voice Unbundled 1-Way Outgoing PBX Measured Port			UEPPX	UEPXO UEPXS	\$2.61 \$2.61					\$10.89 \$10.89		\$22.00 \$22.00	\$22.00 \$22.00		
	LOCAL NUI	MBER PORTABILITY															
	LOCALINO	Local Number Portability (1 per port)			UEPPX	LNPCP	\$3.15										
	FEATURES			-							-						1
	FEATURES	All Features Offered			UEPPX	UEPVF	\$3.39	\$0.0	\$0.0			\$10.89		\$22.00	\$22.00		
	NONDEON																
	NONRECUI	RRING CHARGES (NRCs) - CURRENTLY COMBINED  2-Wire Voice Grade Loop/ Line Port Combination (PBX) - Conversion - Switch-As-Is			UEPPX	USAC2		\$10.00	\$10.00			\$10.89		\$22.00	\$22.00		
		2-Wire Voice Grade Loop/ Line Port Combination (PBX) - Conversion - Switch with Change			UEPPX	USACC		\$10.00	\$10.00			\$10.89		\$22.00	\$22.00		
	NONRECUI	RRING CHARGES (NRCs) - NEW						\$21.21	\$15.43								
	ADDITIONA	I NPCe															
	ADDII IONA	2-Wire Voice Grade Loop/ Line Port Combination (PBX) -															
		Subsequent Activity			UEPPX	USAS2	\$0.0	\$0.0	\$0.0			\$10.89	\$22.00				
		PBX Subsequent Activity - Change/Rearrange Multiline Hunt Group						\$14.64	\$14.64			\$10.89	\$22.00				
	2-WIRE VO	ICE GRADE LOOP WITH 2-WIRE ANALOG LINE COIN PORT															
	UNE Port/L	oop Combination Rates															
		2-Wire VG Coin Port/Loop Combo – Zone 1					\$16.15										
		2-Wire VG Coin Port/Loop Combo – Zone 2 2-Wire VG Coin Port/Loop Combo – Zone 3					\$22.64 \$31.09										
	UNE Loop F	Rates					\$31.09										
		2-Wire Voice Grade Loop (SL1) - Zone 1			UEPCO	UEPLX	\$13.54										
		2-Wire Voice Grade Loop (SL1) - Zone 2			UEPCO	UEPLX	\$19.73										
		2-Wire Voice Grade Loop (SL1) - Zone 3			UEPCO	UEPLX	\$28.27										
	2-Wire Voic	e Grade Line Ports (COIN)															
		2-Wire Coin 2-Way without Operator Screening and without Blocking (AL, KY, LA, MS)			UEPCO	UEPRF	\$2.91					\$10.89		\$22.00	\$22.00		
		2-Wire Coin 2-Way with Operator Screening (AL, KY)			UEPCO	UEPRE	\$2.91					\$10.89		\$22.00	\$22.00		<u> </u>
		2-Wire Coin 2-Way with Operator Screening and Blocking: 011, 900/976, 1+DDD (AL, KY, LA, MS)			UEPCO	UEPRA	\$2.91					\$10.89		\$22.00	\$22.00		
		2-Wire Coin 2-Way with Operator Screening and 011 Blocking (KY)			UEPCO	UEPKA	\$2.91					\$10.89		\$22.00	\$22.00		
		2-Wire Coin 2-Way with Operator Screening & Blocking: 900/976, 1+DDD, 011+, & Local (AL, KY, LA, MS)			UEPCO	UEPCD	\$2.91					\$10.89		\$22.00	\$22.00		
		2-Wire Coin Outward without Blocking and without Operator     Screening (KY, LA, MS)      2-Wire Coin Outward with Operator Screening and 011 Blocking			UEPCO	UEPRN	\$2.91					\$10.89		\$22.00	\$22.00		
		(GA, KY, MS)  2-Wire Coin Outward with Operator Screening and 011 Blocking  2-Wire Coin Outward with Operator Screening and Blocking: 011,			UEPCO	UEPRJ	\$2.91					\$10.89		\$22.00	\$22.00		
		900/976, 1+DDD (AL, KY, LA, MS)			UEPCO	UEPRH	\$2.91					\$10.89		\$22.00	\$22.00		

ļ		1		1 1		1		F	RATES					OSS RA	ATES		
													1				
												Svc Order Submitted Elec per LSR	Svc Order Submitted Manually per LSR	Incremental Charge - Manual Svc Order vs. Electronic-1st	Incremental Charge - Manual Svc Order vs. Electronic-Add'l	Incremental Charge - Manual Svc Order vs. Electronic-Disc	Incrementa Charge - Man Svc Order vs Electronic-Di Add'I
								Nonrecurring		Nonrecurring			1	<u>'</u>			
				+						Disconnect			<del> </del>	<u> </u>	<del></del>		<del> </del>
CATEGORY	NOTES	UNBUNDLED NETWORK ELEMENT	Interim	Zone	BCS	USOC	Rec	First	Add'l	First	Add'I	SOMEC	SOMAN	SOMAN	SOMAN	SOMAN	SOMAN
		2-Wire Coin Outward Operator Screening & Blocking: 900/976, 1+DDD, 011+, and Local (AL, KY, LA, MS)			UEPCO	UEPCN	\$2.91					\$10.89	i '	\$22.00	\$22.00		
		2-Wire 2-Way Smartline with 900/976 (all states except LA)			UEPCO	UEPCK	\$2.91					\$10.89		\$22.00	\$22.00		
		2-Wire Coin Outward Smartline with 900/976 (all states except LA)											1				
	ADDITIONA	L UNE COIN PORT/LOOP (RC)			UEPCO	UEPCR	\$2.91					\$10.89	<b> </b>	\$22.00	\$22.00	<del> </del>	1
	ADDII IONA	L ONE COIN PORT/LOOP (RC)											<del>                                     </del>	<del>                                     </del>		<del>                                     </del>	+
		UNE Coin Port/Loop Combo Usage (Flat Rate)			UEPCO	URECU	\$2.57	\$0.0	\$0.0				1 '	l '			
					12,00		Ψ2.01	Ψ3.0	Ψ0.0								
	LOCAL NUM	MBER PORTABILITY														<u> </u>	<b>.</b>
		Local Number Portability (1 per port)		+	UEPCO	LNPCX	\$0.35			1			<b></b> '	<b></b> '	<del>                                     </del>	<u> </u>	-
	NONDECLIE	RRING CHARGES - CURRENTLY COMBINED		+		-				-			<del>                                     </del>		-	<del> </del>	+
	NONKECUP	2-Wire Voice Grade Loop / Line Port Combination - Conversion -		+		1				l			<b></b>	<del>                                     </del>	<del>                                     </del>		+
		Switch-as-is			UEPCO	USAC2		\$10.00	\$10.00			\$10.89	1 '	\$22.00	\$22.00		
		2-Wire Voice Grade Loop / Line Port Combination - Conversion -						•									
		Switch with change			UEPCO	USACC		\$10.00	\$10.00			\$10.89		\$22.00	\$22.00		
	NONDEOUE	DING GUADOES (NDG-) - NEW						<b>604.04</b>	645.40						-	<b></b>	1
	NONKECUR	RRING CHARGES (NRCs) - NEW		+ 1				\$21.21	\$15.43				<del>                                     </del>	<del>                                     </del>	<del></del>		+
	ADDITIONA	L NRCs														<u> </u>	+
		2-Wire Voice Grade Loop/Line Port Combination - Subsequent Activity			UEPCO	USAS2		\$0.0	\$0.0			\$10.89		\$22.00	\$22.00		
	2-WIRE VO	CE GRADE LOOP- BUS ONLY - WITH 2-WIRE DID TRUNK PORT	-														
	LINE Dawll	an Cambinatian Rates											<b> </b>	<u> </u>		-	+
	UNE PONILO	2-Wire VG Loop/2-Wire DID Trunk Port Combo - UNE Zone 1		1			\$28.72								<del></del>	+	+
		2-Wire VG Loop/2-Wire DID Trunk Port Combo - UNE Zone 2		2			\$34.90									<u> </u>	
		2-Wire VG Loop/2-Wire DID Trunk Port Combo - UNE Zone 3		3			\$45.90										
	UNE Loop R			<b>.</b>	HEDDY	115054	0.77	****	2105.05	0105.10	200.40		***			ļ	
		2-Wire Analog Voice Grade Loop - (SL2) - UNE Zone 1 2-Wire Analog Voice Grade Loop - (SL2) - UNE Zone 2		1 2	UEPPX UEPPX	UECD1 UECD1	\$17.78 \$23.96	\$210.31 \$210.31	\$135.35 \$135.35	\$105.49 \$105.49	\$20.43 \$20.43		\$22.00 \$22.00	<del>                                     </del>		<del>                                     </del>	+
		2-Wire Analog Voice Grade Loop - (SL2) - UNE Zone 3		3	UEPPX	UECD1	\$34.96	\$210.31	\$135.35	\$105.49	\$20.43		\$22.00			1	+
					5		70	7-10101	*	¥.00.10	7-01.10		7				
	UNE Port Ra																
		Exchange Ports - 2-Wire DID Port			UEPPX	UEPD1	\$10.94	\$238.69	\$37.49	\$119.40	\$7.50		\$22.00	<b></b>	<b></b>	ļ	
+	NONDECLIE	RRING CHARGES - CURRENTLY COMBINED											<b> </b>			<b></b>	+
	NONKECUR	2-Wire Voice Grade Loop / 2-Wire DID Trunk Port Conversion with											<del>                                     </del>		<del></del>		+
		BellSouth Allowable Changes			UEPPX	USA1C		\$14.62	\$3.73				\$22.00	'			
	NONRECUE	RRING CHARGES (NRCs) - NEW						\$334.92	\$27.66								
	ADDITIONA	L NDO-													-	<b></b>	1
		2-Wire DID Subsequent Activity - Add Trunks, Per Trunk			UEPPX	USAS1		\$53.58	\$53.58				\$22.00		<del></del>	+	+
		2-Wile DID Subsequent Activity - Add Tranks, Fer Trank			OLITA	OOAOT		ψ33.30	ψ00.00				Ψ22.00				+
	Telephone N	Number/Trunk Group Establisment Charges					ļ			L				<b></b>		<b></b>	
		DID Trunk Termination (One Per Port)		+	UEPPX	NDT	\$0.00	\$0.00	\$0.00	1			\$22.00	<del>                                     </del>	<del>                                     </del>	<del>                                     </del>	+
		Additional DID Numbers for each Group of 20 DID Numbers DID Numbers, Non- consecutive DID Numbers, Per Number		1 1	UEPPX UEPPX	ND4 ND5	\$0.00 \$0.00	\$0.00 \$0.00	\$0.00 \$0.00				\$22.00 \$22.00	<del>                                     </del>	<del>                                     </del>	<del>                                     </del>	+
		Reserve Non-Consecutive DID numbers			UEPPX	ND6	\$0.00	\$0.00	\$0.00				\$22.00	<del>                                     </del>	<b>—</b>	1	<del>                                     </del>
i		Reserve DID Numbers			UEPPX	NDV	\$0.00	\$0.00	\$0.00				\$22.00				
						1											
	LOCAL NUM	MBER PORTABILITY															
	LOCAL NUM				UEPPX	LNPCP	\$3.15										

			ĺ	l	ĺ				F	RATES					OSS R	ATES		
													Svc Order Submitted Elec per LSR	Svc Order Submitted Manually per LSR	Incremental Charge - Manual Svc Order vs. Electronic-1st	Incremental Charge - Manual Svc Order vs. Electronic-Add'l	Incremental Charge - Manual Svc Order vs. Electronic-Disc	Increme Charge - M Svc Orde Electronic Add'I
									Nonrecurring		Nonrecurring							
Y	NOTES	UNBUNDLED NETWORK ELEMENT	Interim	Zone	В	cs	usoc	Rec	First	Add'I	Disconnect	Add'I	SOMEC	SOMAN	SOMAN	SOMAN	SOMAN	SOMA
Н.,																		-
U		op Combination Rates 2W ISDN Digital Grade Loop/2W ISDN Digital Line Side Port			UE	PPB												
		UNE Zone 1 2W ISDN Digital Grade Loop/2W ISDN Digital Line Side Port -		1		PPR		\$35.40										
		UNE Zone 2 2W ISDN Digital Grade Loop/2W ISDN Digital Line Side Port -		2		UEPPR		\$44.09										
-		UNE Zone 3		3	UEPPB	UEPPR		\$55.35										
U	INE Loop R	ates																
		2-Wire ISDN Digital Grade Loop - UNE Zone 1		1	UEPPB	UEPPR	USL2X	\$22.41	\$233.47	\$158.51	\$105.49	\$20.48		\$22.00				
		2-Wire ISDN Digital Grade Loop - UNE Zone 2		2	UEPPB	UEPPR	USL2X	\$31.10	\$233.47	\$158.51	\$105.49	\$20.48		\$22.00				
		2-Wire ISDN Digital Grade Loop - UNE Zone 3		3	UEPPB	UEPPR	USL2X	\$42.36	\$233.47	\$158.51	\$105.49	\$20.48		\$22.00				
٠.,	NE Port Ra	nto.																
	INE FUIL NO	Exchange Port - 2-Wire ISDN Line Side Port			UEPPB	UEPPR	UEPPB	\$12.99	\$145.59	\$106.01	\$95.93	\$21.55		\$22.00				
N	IONRECUR	RING CHARGES - CURRENTLY COMBINED																
		2-Wire ISDN Digital Grade Loop / 2-Wire ISDN Line Side Port Combination - Conversion			UEPPB	UEPPR	USACB	\$0.0	\$77.04	\$54.04				\$22.00				
N	IONRECUR	RING CHARGES (NRCs) - NEW							\$319.40	\$288.11								
Α	DDITIONAL	NRCs																
-	OCAL NUM	IBER PORTABILITY									+							
	OOAL NOW	Local Number Portability (1 per port)			UEPPB	UEPPR	LNPCX	\$0.35	\$0.00	\$0.00								
В	-CHANNEL	USER PROFILE ACCESS:						73.00	73.53	*******								
								40.00	40.00	***								
		CVS/CSD (DMS/5ESS) CVS (EWSD)			UEPPB UEPPB	UEPPR UEPPR	U1UCA U1UCB	\$0.00 \$0.00	\$0.00 \$0.00	\$0.00 \$0.00								
		CSD CSD				UEPPR	U1UCC	\$0.00	\$0.00	\$0.00								
_	OLIANINE	. AREA PLUS USER PROFILE ACCESS: (AL,KY,LA,MS SC,MS,	0 TN)															
-	-CHANNEL	CVS/CSD (DMS/5ESS)	α IN)		UEPPB	UEPPR	U1UCD	\$0.00	\$0.00	\$0.00								
		CVS (EWSD)			UEPPB	UEPPR	U1UCE	\$0.00	\$0.00	\$0.00								
		CSD			UEPPB	UEPPR	U1UCF	\$0.00	\$0.00	\$0.00								
١.,	ISED TEDA	IINAL PROFILE						, , , , ,	• • • • • • • • • • • • • • • • • • • •	, , , , , ,								
۲	OLN IERN	User Terminal Profile (EWSD only)			UEPPB	UEPPR	U1UMA	\$0.00	\$0.00	\$0.00	<b>†</b>						1	1
٧	ERTICAL F	EATURES									<del> </del>							
		All Vertical Features - One per Channel B User Profile			UEPPB	UEPPR	UEPVF	\$3.39	\$0.00	\$0.00								
		E CHANNEL MILEAGE	1						_									
IN	NTEROFFIC																	
IN	NTEROFFIC	Interoffice Channel mileage each, including first mile and facilities termination			UEPPB	UEPPR	M1GNC	\$26.98	\$142.31	\$56.21				\$0.0				

								RATES	,				OSS R	ATES		
											Svc Order Submitted Elec per LSR	Svc Order Submitted Manually per LSR	Incremental Charge - Manual Svc Order vs. Electronic-1st	Incremental Charge - Manual Svc Order vs. Electronic-Add'l	Incremental Charge - Manual Svc Order vs. Electronic-Disc 1st	Incremen Charge - Ma Svc Order Electronic- Add'I
							Nonrecurring		Nonrecurring  Disconnect							
NOTES	UNBUNDLED NETWORK ELEMENT	Interim	Zone	BCS	usoc	Rec	First	Add'I	First	Add'I	SOMEC	SOMAN	SOMAN	SOMAN	SOMAN	SOMAN
UNE Port/Lo	pop Combination Rates															
	4W DS1 Digital Loop/4W ISDN DS1 Digital Trunk Port - UNE Zone 1		1	UEPPP		\$219.25										
	4W DS1 Digital Loop/4W ISDN DS1 Digital Trunk Port - UNE Zone 2		2	UEPPP		\$248.36										
	4W DS1 Digital Loop/4W ISDN DS1 Digital Trunk Port - UNE Zone 3		3	UEPPP		\$299.47										
UNE Loop R	ates															
0.12 200p	4-Wire DS1 Digital Loop - UNE Zone 1 4-Wire DS1 Digital Loop - UNE Zone 2		1 2	UEPPP UEPPP	USL4P USL4P	\$106.04 \$135.15	\$505.12 \$505.10	\$315.18 \$315.18	\$89.11 \$89.11	\$23.33 \$23.33		\$22.00 \$22.00				
	4-Wire DS1 Digital Loop - UNE Zone 3		3	UEPPP	USL4P	\$186.15	\$505.10	\$315.18	\$89.11	\$23.33		\$22.00				
UNE Port Ra	ate															
	Exchange Ports - 4-Wire ISDN DS1 Port			UEPPP	UEPPP	\$113.21	\$407.77	\$203.18	\$157.77	\$39.98		\$22.00				
NONRECUR	RING CHARGES - CURRENTLY COMBINED															
	4-Wire DS1 Digital Loop / 4-Wire ISDN DS1 Digital Trunk Port Combination - Conversion -Switch-as-is			UEPPP	USACP	\$0.00	\$238.22	\$157.17				\$22.00				
NONRECUR	RING CHARGES (NRCs) - NEW						\$733.57	\$381.40								
	Na Control of the Con															
ADDITIONA	4-Wire DS1 Loop/4-W ISDN Digtl Trk Port - Subsqt Actvy- Inward/two way tel nos within Std Allowance			UEPPP	PR7TF		\$0.9804					\$22.00				
	4-Wire DS1 Loop / 4-Wire ISDN DS1 Digital Trunk Port - Outward Tel Numbers (All States except NC) 4-Wire DS1 Loop / 4-Wire ISDN DS1 Digital Trk Port - Subsequent			UEPPP	PR7TO		\$23.02	\$23.02				\$22.00				
	Inward Tel Nos Above Std Allowance			UEPPP	PR7ZT		\$46.05	\$46.05				\$22.00				
1.0041.1111	BER PORTABILITY															
LOCAL NUN	Local Number Portability (1 per port)			UEPPP	LNPCN	\$1.75										
				02.11	2111 011	\$1110										
INTERFACE	(Provsioning Only) Voice/Data			UEPPP	PR71V	\$0.00	\$0.00	\$0.00								
1	voice/Data Digital Data			UEPPP	PR71V PR71D	\$0.00	\$0.00	\$0.00	<del> </del>							
	Inward Data			UEPPP	PR71E	\$0.00	\$0.00	\$0.00								
New or Add	itional "B" Channel				1	<del>                                     </del>		-								-
New Or Add	New or Additional - Voice/Data B Channel			UEPPP	PR7BV	\$0.00	\$29.06					\$22.00				
	New or Additional - Digital Data B Channel			UEPPP	PR7BF	\$0.00	\$29.06					\$22.00				
	New or Additional Inward Data B Channel			UEPPP	PR7BD	\$0.00	\$29.06					\$22.00				
	New or Additional Useage Sensitive Voice Data B Channel			UEPPP	PR7BS	\$0.00	\$29.06					\$22.00				
	New or Additional Useage Sensitive Digital Data B Channel			UEPPP	PR7BU	\$0.00	\$29.06					\$22.00				
CALL TYPE	S															
	Inward			UEPPP	PR7C1	\$0.00	\$0.00									
	Outward Two-way			UEPPP UEPPP	PR7C0 PR7CC	\$0.00 \$0.00	\$0.00 \$0.00	\$0.00 \$0.00								
	•			02111	1100	φο.σσ	ψ0.00	ψ0.00								
Interoffice Cl	nannel Mileage															
+	Fixed Each Including First Mile Each Airline-Fractional Additional Mile			UEPPP UEPPP	1LN1A 1LN1B	\$55.50 \$0.4500	\$298.18	\$231.23	\$0.00			\$22.00				1
				UEPPP	ILINID	φυ.4500										
4-WIRE DS1	DIGITAL LOOP WITH 4-WIRE DDITS TRUNK PORT															
LINE Port/l o	pop Combination Rates							1								<del>                                     </del>
JOHE I SIVE	op oonmand. Natio				1	1	1	1				l .	I	l		

1		1		1 1	ı			-	RATES			l		OSS RA	ATES		
														1			
												Svc Order Submitted Elec per LSR	Svc Order Submitted Manually per LSR	Incremental Charge - Manual Svc Order vs. Electronic-1st	Incremental Charge - Manual Svc Order vs. Electronic-Add'l	Incremental Charge - Manual Svc Order vs. Electronic-Disc 1st	Incremental Charge - Manu Svc Order vs. Electronic-Dis- Add'l
								Nonrecurring		Nonrecurring							
CATEGORY	NOTES	UNBUNDLED NETWORK ELEMENT	Interim	Zone	BCS	USOC	Rec	First	Add'I	Disconnect	Add'I	SOMEC	SOMAN	SOMAN	SOMAN	SOMAN	SOMAN
CATEGORY	NOTES	4W DS1 Digital Loop/4W DDITS Trunk Port - UNE Zone 1		1	UEPDC		\$189.32	FIISL	Addi	Filst	Addi	SOWEC	SOMAN	SOMAN	SUWAN	JOWAN	JOWAN
		4W DS1 Digital Loop/4W DDITS Trunk Port - UNE Zone 2		2	UEPDC		\$218.43						\$22.00				
		4W DS1 Digital Loop/4W DDITS Trunk Port - UNE Zone 3		3	UEPDC		\$269.54						\$22.00				
	UNE Loop F	Poten															
	ONE LOOP I	i			LIEBBO		<b>*</b>	<b>A</b> E0E 10	001510	000.44	***		***				
		4-Wire DS1 Digital Loop - UNE Zone 1		1	UEPDC	USLDC	\$106.04	\$505.10	\$315.18	\$89.11	\$23.33		\$22.00				+
		4-Wire DS1 Digital Loop - UNE Zone 2		2	UEPDC	USLDC	\$135.15	\$505.10	\$315.18	\$89.11	\$23.33		\$22.00				
		4-Wire DS1 Digital Loop - UNE Zone 3		3	UEPDC	USLDC	\$186.15	\$505.10	\$315.18	\$89.11	\$23.33		\$22.00				
	UNE Port R	ata.								-							-
	ONE FOR K	4-Wire DDITS Digital Trunk Port		$\vdash$	UEPDC	UDD1T	\$83.28	\$404.18	\$191.44	\$144.77	\$4.90		\$22.00			<b> </b>	+
		. This SST S Signal Transit of			OLI DO	ODDII	ψ03.20	ψ+0-4.10	ψ151.44	Ψ1-7-71	ψ-1.50		Ψ22.00				
	NONRECU	RRING CHARGES - CURRENTLY COMBINED															
		4-Wire DS1 Digital Loop / 4-Wire DDITS Trunk Port Combination -						_					_				
		Switch-as-is			UEPDC	USAC4		\$261.15	\$134.08				\$22.00				1
		4-Wire DS1 Digital Loop / 4-Wire DDITS Trunk Port Combination - Conversion with DS1 Changes			UEPDC	USAWA		\$261.15	\$134.08				\$22.00				
		4-Wire DS1 Digital Loop / 4-Wire DDITS Trunk Port Combination -			OLI DC	OSAWA		Ψ201.13	ψ15 <del>4</del> .00				Ψ22.00				
		Conversion with Change - Trunk			UEPDC	USAWB		\$261.15	\$134.08	:			\$22.00				
	NONRECU	RRING CHARGES - NEW						\$777.87	\$374.20								
	ADDITIONA	I NDC-															
	ADDII IONA	4-Wire DS1 Loop / 4-Wire DDITS Trunk Port - NRC - Subsequent								-							+
		Channel Activation/Chan - 2-Way Trunk			UEPDC	UDTTA		\$28.96	\$28.96				\$22.00				
		4-Wire DS1 Loop / 4-Wire DDITS Trunk Port - Subsequent Channel						,									1
		Activation/Chan - 1-Way Outward Trunk			UEPDC	UDTTB		\$28.96	\$28.96				\$22.00				
		4-Wire DS1 Loop / 4-Wire DDITS Trunk Port - Subsqnt Channel			LIEBBO	LIDITA		***	***				***				
		Activation/Chan Inward Trunk w/out DID  4-Wire DS1 Loop / 4-Wire DDITS Trunk Port - Subsqnt Chan			UEPDC	UDTTC		\$28.96	\$28.96				\$22.00				+
		Activation Per Chan - Inward Trunk with DID			UEPDC	UDTTD		\$28.96	\$28.96								
		4-Wire DS1 Loop / 4-Wire DDITS Trunk Port - Subsgnt Chan			02.00	05.15		Ψ20.00	Ψ20.00								
		Activation / Chan - 2-Way DID w User Trans			UEPDC	UDTTE		\$28.96	\$28.96				\$22.00				
	BIPOLAR 8	ZERO SUBSTITUTION															
		B8ZS -Superframe Format			UEPDC	CCOSF		\$0.0	\$730.00				\$22.00				
		B8ZS - Extended Superframe Format		$\vdash$	UEPDC	CCOEF		\$0.0	\$730.00	1			\$22.00	<b> </b>			+
	Alternate Ma	ark Inversion								1							<b>†</b>
		AMI -Superframe Format			UEPDC	MCOSF		\$0.00	\$0.00								
		AMI - Extended SuperFrame Format			UEPDC	MCOPO		\$0.00	\$0.00							1	
																	1
		<u>l</u>								-				<b> </b>		1	+
	Telephone !	Number/Trunk Group Establisment Charges								1							
	i cicpitone i				UEPDC	UDTGX	\$0.00			1							<del></del>
		Telephone Number for 2-Way Trunk Group Telephone Number for 1-Way Outward Trunk Group			UEPDC	UDTGX	\$0.00			1			\$22.00				+
		Telephone Number for 1-Way Inward Trunk Group Without DID		$\vdash$	UEPDC	UDTGZ	\$0.00						\$22.00				t
		DID Numbers for each Group of 20 DID Numbers			UEPDC	ND4	\$0.00						\$22.00				
		DID Numbers, Non- consecutive DID Numbers , Per Number			UEPDC	ND5	\$0.00						\$22.00				
		Reserve Non-Consecutive DID Nos.			UEPDC	ND6	\$0.00	\$0.00	\$0.00				\$22.00			1	
		Reserve DID Numbers			UEPDC	NDV	\$0.00	\$0.00	\$0.00	1			\$22.00	1		1	+
		<u>I</u>	1	11						<del> </del>							<del>                                     </del>
										I	1	1		1	1		
	Dedicated D	S1 (Interoffice Channel Mileage) - FX/FCO for 4-Wire DS1 Digital L	oop with	4-Wire	DDITS Trunk Port												
		Interoffice Channel Mileage - Fixed rate 0-8 miles (Facilities			LIEBBO			0005 :-	0004			1	005	1	1		
		Termination)			UEPDC	1LNO1	\$55.05	\$298.18	\$231.23	\$0.00	\$0.00		\$22.00	<b> </b>		1	+
		Interoffice Channel Mileage - Additional rate per mile - 0-8 miles			UEPDC	1LNOA	\$0.45	\$0.00	\$0.00	I	1	1	\$22.00	1	1		
		interenties Charmer wheage - Additional rate per time - 0-6 filles			ULIDO	ILINUM	φυ.45	φυ.00	φυ.UU	1	ı		φ∠∠.00	L	ı	i	

			Ì	1	Ì		RATES					OSS RATES						
												Svc Order Submitted Elec per LSR	Svc Order Submitted Manually per LSR	Incremental Charge - Manual Svc Order vs. Electronic-1st	Incremental Charge - Manua Svc Order vs. Electronic-Add'l	Incremental Charge - Manual Svc Order vs. Electronic-Disc 1st	Incremer Charge - M Svc Order C Electronic- Add'I	
								Nonrecurring		Nonrecurring								
		UNBUNDLED NETWORK ELEMENT	Interim	Zone	BCS	USOC				Disconnect							+	
ORY	NOTES	Interoffice Channel Mileage - Fixed rate 9-25 miles (Facilities		1		-	Rec	First	Add'l	First	Add'I	SOMEC	SOMAN	SOMAN	SOMAN	SOMAN	SOMA	
		Termination)			UEPDC	1LNO2	\$0.00	\$0.00	\$0.00									
		Interoffice Channel Mileage - Additional rate per mile - 9-25 miles			UEPDC	1LNOB	\$0.450	\$0.00	\$0.00									
		Interoffice Channel Mileage - Fixed rate 25+ miles (Facilities															1	
		Termination)			UEPDC	1LNO3	\$0.00	\$0.00	\$0.00	\$0.00							+	
		Interoffice Channel Mileage - Additional rate per mile - 25+ miles			UEPDC	1LNOC	\$0.450	\$0.00	\$0.00									
		Local Number Portability, per DS0 Activated			UEPDC	LNPCP	\$3.15	\$0.00	\$0.00	\$0.00								
		Central Office Termininating Point			UEPDC	CTG	\$0.00											
	4-WIRE DS1	LOOP WITH CHANNELIZATION WITH PORT																
	System is 1	DS1 Loop, 1 D4 Channel Bank, and up to 24 Feature Activations																
	Each Syster	m can have up to 24 combinations of rates depending on type and	d number	of po	rts used												_	
																	_	
	UNE DS1 Lo	рор															_	
		4-Wire DS1 Loop - UNE Zone 1			UEPMG	USLDC	\$106.04	\$0.00	\$0.00				\$22.00					
		4-Wire DS1 Loop - UNE Zone 2			UEPMG	USLDC	\$135.15	\$0.00	\$0.00				\$22.00				_	
		4-Wire DS1 Loop - UNE Zone 3			UEPMG	USLDC	\$186.15	\$0.00	\$0.00				\$22.00				_	
				-														
	UNE DSO C	channelization Capacities (D4 Channel Bank Configurations)															-	
		24 DSO Channel Capacity - 1 per DS1			UEPMG	VUM24	\$136.99	\$0.00	\$0.00				\$22.00				-	
		48 DSO Channel Capacity - 1 per 2 DS1s			UEPMG	VUM48	\$273.98	\$0.00	\$0.00				\$22.00				4	
		96 DSO Channel Capacity -1per 4 DS1s			UEPMG	VUM96	\$547.96	\$0.00	\$0.00				\$22.00				4	
		144 DS0 Channel Capacity - 1 per 6 DS1s			UEPMG	VUM14	\$821.94	\$0.00	\$0.00				\$22.00				-	
		192 DS0 Channel Capacity -1 per 8 DS1s			UEPMG	VUM19	\$1,095.92	\$0.00	\$0.00				\$22.00				-	
		240 DS0 Channel Capacity - 1 per 10 DS1s	-	1	UEPMG	VUM20	\$1,369.90	\$0.00	\$0.00				\$22.00				+	
		288 DS0 Channel Capacity - 1 per 12 DS1s	-		UEPMG	VUM28	\$1,643.88	\$0.00	\$0.00				\$22.00				+	
		384 DS0 Channel Capacity - 1 per 16 DS1s	-	-	UEPMG	VUM38	\$2,191.84	\$0.00	\$0.00				\$22.00				+	
		480 DS0 Channel Capacity - 1 per 20 DS1s		1	UEPMG	VUM40	\$2,739.80	\$0.00	\$0.00				\$22.00				+	
		576 DS0 Channel Capacity -1 per 24 DS1s		1	UEPMG UEPMG	VUM57 VUM67	\$3,287.76 \$3.835.72	\$0.00 \$0.00	\$0.00 \$0.00				\$22.00 \$22.00				+	
		672 DS0 Channel Capacity - 1 per 28 DS1s		1	UEPMG	VUIVI6/	\$3,835.72	\$0.00	\$0.00				\$22.00				+	
	Non-Recurr	I ing Charges (NRC) Associated with 4-Wire DS1 Loop with Chann	eliztion w	ith Po	ort - Conversion Cha	rge Based on a S	System										+	
		System configuration is One (1) DS1, One (1) D4 Channel Bank, a					,,,,,,,,,,,										1	
		this configuration functioning as one are considered Add'l after the															1	
		NRC - Conversion (Currently Combined) with or without BellSouth															1	
		Allowed Changes			UEPMG	USAC4	\$0.00	\$301.05	\$16.72				\$22.00				1	
							¥2.22	***************************************	7.0				7==:0					
	4-Wire DS1	Loop/Channelization/2-Wire VG Line Port Combination-New (KY)						\$724.72	\$476.47									
		litions at End User Locations Where 4-Wire DS1 Loop with Chann	odization	with E	Ort Combination Cu					l	l	1	1	l		1	1	

		l I		1	İ	1	RATES					OSS RATES					
												Svc Order Submitted Elec per LSR	Svc Order Submitted Manually per LSR	Incremental Charge - Manual Svc Order vs. Electronic-1st	Incremental Charge - Manual Svc Order vs. Electronic-Add'l	Incremental Charge - Manual Svc Order vs. Electronic-Disc 1st	Incremental Charge - Manua Svc Order vs. Electronic-Disc Add'I
								Nonrecurring		Nonrecurring  Disconnect							
CATEGORY	NOTES	UNBUNDLED NETWORK ELEMENT	Interim	Zone	BCS	USOC	Rec	First	Add'l	First	Add'I	SOMEC	SOMAN	SOMAN	SOMAN	SOMAN	SOMAN
		NRC - 1 DS1/D4 Channel Bank - Add NRC for each Port and Assoc Feature Activation - New GA Only			UEPMG	VUMD4	\$0.00	\$716.36	\$468.20	\$149.30	\$17.71		\$22.00				
	Bipolar 8 Zer	ro Substitution															
		Clear Channel Capability Format, superframe - Subsequent Activity Only			UEPMG	CCOSF	\$0.00	\$0.00	\$730.00				\$22.00				
		Clear Channel Capability Format - Extended Superframe - Subsequent Activity Only			UEPMG	CCOEF	\$0.00	\$0.00	\$730.00				\$22.00				
	Alternate Ma	rk Inversion (AMI)															<u> </u>
		Superframe Format			UEPMG	MCOSF	\$0.00	\$0.00	\$0.00								
		Extended Superframe Format			UEPMG	МСОРО	\$0.00	\$0.00	\$0.00								<u> </u>
	Eychange P	crts Associated with 4-Wire DS1 Loop with Channelization with P	ort														-
	Exchange P	·	•														
		Line Side Combination Channelized PBX Trunk Port - Business			UEPPX	UEPCX	\$1.66	\$0.00	\$0.00	\$0.00	\$0.00		\$22.00				
		Line Side Outward Channelized PBX Trunk Port - Business			UEPPX	UEPOX	\$1.66	\$0.00	\$0.00	\$0.00	\$0.00		\$22.00				
		Line Side Inward Only Channelized PBX Trunk Port without DID			UEPPX	UEP1X	\$1.66	\$0.00	\$0.00	\$0.00	\$0.00		\$22.00				
		2-Wire Trunk Side Unbundled Channelized DID Trunk Port			UEPPX	UEPDM	\$10.97	\$0.00	\$0.00	\$0.00	\$0.00		\$22.00				
	Feature Acti	vations - Unbundled Loop Concentration Feature (Service) Activation for each Line Side Port Terminated in		-													
		D4 Bank			UEPPX	1PQWM	\$0.77	\$25.40	\$13.41	\$4.17	\$4.15		\$22.00				
		Feature (Service) Activation for each Trunk Side Port Terminated in D4 Bank			UEPPX	1PQWU	\$0.77	\$78.15	\$19.68	\$59.05	\$11.54		\$22.00				
	Telephone N	lumber/ Group Establishment Charges for DID Service															
		DID Trunk Termination (1 per Port)			UEPPX	NDT	\$0.00										1
		DID Numbers - groups of 20 - Valid all States			UEPPX	ND4	\$0.00	\$0.00	\$0.00				\$22.00				1
		Non-Consecutive DID Numbers - per number			UEPPX	ND5	\$0.00	\$0.00	\$0.00				\$22.00				1
		Reserve Non-Consecutive DID Numbers			UEPPX	ND6	\$0.00	\$0.00	\$0.00								
		Reserve DID Numbers			UEPPX	NDV	\$0.00	\$0.00	\$0.00								1
	Local Numb	er Portability															
		Local Number Portability - 1 per port			UEPPX	LNPCP	\$3.15	\$0.00	\$0.00								1
		- Vertical and Optional															1
	Local Switch	hing Features Offered with Line Side Ports Only															1
		All Features Available		l	UEPPX	UEPVF	\$3.39	\$0.00	\$0.00				\$22.00	ļ		1	1

## CALLING NAME DELIVERY (CNAM) DATABASE SERVICES

### 1. Definitions

- 1.1 For the purpose of this Exhibit B, the following terms shall be defined as:
- 1.1.1 CALLING NAME DELIVERY DATABASE SERVICE (CNAM) The ability to associate a name with the calling party number, allowing the end user subscriber (to which a call is being terminated) to view the calling party's name before the call is answered. This service also provides TCG the opportunity to load and store its subscriber names in the BellSouth CNAM SCPs.
- 1.1.2 **CALLING PARTY NUMBER (CPN) -** The number of the calling party that is delivered to the terminating switch using common channel signaling system 7 (CCS7) technology, and that is contained in the Initial Address Message (IAM) portion of the CCS7 call setup.
- 1.1.3 **COMMON CHANNEL SIGNALING SYSTEM 7 (CCS7)** A network signaling technology in which all signaling information between two or more nodes is transmitted over high-speed data links, rather than over voice circuits.
- 1.1.4 **SERVICE CONTROL POINTs (SCPs) -** The real-time data base systems that contain the names to be provided in response to queries received from CNAM SSPs.
- 1.1.5 **SERVICE MANAGEMENT SYSTEM (SMS) -** The main operations support system of CNAM DATABASE SERVICE. CNAM records are loaded into the SMS, which in turn downloads into the CNAM SCP.
- 1.1.6 **SERVICE SWITCHING POINTs (SSPs) -** Features of computerized switches in the telephone network that determine that a terminating line has subscribed to CNAM service, and then communicate with CNAM SCPs in order to provide the name associated with the calling party number.
- 1.1.7 **SUBSYSTEM NUMBER (SSN) -** The address used in the Signaling Connection Control Part (SCCP) layer of the SS7 protocol to designate an application at an end signaling point. A SSN for CNAM at the end office designates the CNAM application within the end office. BellSouth uses the CNAM SSN of 232.

### 2. Exhibit C

- 2.1 This Exhibit C contains the terms and conditions where BellSouth will provide to the TCG access to the BellSouth CNAM SCP for query or record storage purposes.
- 2.2 TCG shall submit to BellSouth a notice of its intent to access and utilize BellSouth CNAM Database Services pursuant to the terms and conditions of this Exhibit C. Said notice shall be in writing, no less than 60 days prior to TCG's access to BellSouth's CNAM Database Services and shall be addressed to TCG's Account Manager.

# 3. Physical Connection and Compensation

- 3.1 BellSouth's provision of CNAM Database Services to TCG requires interconnection from TCG to BellSouth CNAM Service Control Points (SCPs). Such interconnections shall be established pursuant to Attachment 3 of this Agreement. The appropriate charge for access to and use of the BellSouth CNAM Database service shall be as set forth in this Exhibit C.
- In order to formulate a CNAM query to be sent to the BellSouth CNAM SCP, TCG shall provide its own CNAM SSP. TCG's CNAM SSPs must be compliant with TR-NWT-001188, "CLASS Calling Name Delivery Generic Requirements".
- 3.3 If TCG elects to access the BellSouth CNAM SCP via a third party CCS7 transport provider, the third party CCS7 provider shall interconnect with the BellSouth CCS7 network according to BellSouth's Common Channel Signaling Interconnection Guidelines and Telcordia (formerly BellCore)'s CCS Network Interface Specification document, TR-TSV-000905. In addition, the third party provider shall establish CCS7 interconnection at the BellSouth Local Signal Transfer Points (LSTPs) serving the BellSouth CNAM SCPs that TCG desires to query.

### 3.4 Out-Of-Region Customers

If the customer queries the BellSouth CNAM SCP via a third party national SS7 transport provider, the third party SS7 provider shall interconnect with the BellSouth CCS7 network according to BellSouth's Common Channel Signaling Interconnection Guidelines and Telcordia's (formerly BellCore's) CCS Network Interface Specification document, TR-TSV-000905. In addition, the third party provider shall establish SS7 interconnection at one or more of the BellSouth Gateway Signal Transfer Points (STPs). The payment of all costs associated with the transport of SS7 signals via a third party will be

established by mutual agreement of the Parties in writing and shall, by this reference become an integral part of this Agreement.

### 4. CNAM Record Initial Load and Updates

- 4.1 The mechanism to be used by TCG for initial CNAM record load and/or updates shall be determined by mutual agreement. The initial load and all updates shall be provided by TCG in the BellSouth specified format and shall contain records for every working telephone number that can originate phone calls. It is the responsibility of TCG to provide accurate information to BellSouth on a current basis.
- 4.2 Updates to the SMS shall occur no less than once a week, reflect service order activity affecting either name or telephone number, and involve only record additions, deletions or changes.
- 4.3 TCG CNAM records provided for storage in the BellSouth CNAM SCP shall be available, on a SCP query basis only, to all Parties querying the BellSouth CNAM SCP. Further, CNAM service shall be provided by each Party consistent with state and/or federal regulation.

# **ATTACHMENT 3**

# **LOCAL INTERCONNECTION**

# **TABLE OF CONTENTS**

1.	NETWORK INTERCONNECTION	2
2.	METHODS OF INTERCONNECTION	6
3.	INTERCONNECTION TRUNKING AND ROUTING	9
5.	NETWORK MAINTENANCE	24
EX	HIBIT A	
EX	HIBIT B	
EX	нівіт с	
EX	HIBIT D	
EX	HIBIT E	
EX	HIBIT F	

## **LOCAL INTERCONNECTION**

## 1. NETWORK INTERCONNECTION

- 1.1 The Parties shall provide interconnection with each other's network for the transmission and routing of telephone exchange service (local) and exchange access (intraLATA toll and switched access).
- 1.1.1 BellSouth shall provide interconnection with BellSouth's network at any technically feasible point within BellSouth's network as described in 47 CFR §51.305.
- 1.1.2 TCG shall provide interconnection to BellSouth at any mutually agreed upon point.
- 1.2 TCG must establish, at a minimum, a single Point of Presence, Physical Point of Interface, and interconnection trunk group with BellSouth within the LATA for the delivery of TCG's originated local. intraLATA toll terminated to BellSouth and transit traffic terminated to other than BellSouth. If TCG chooses to interconnect using a single interconnection trunk group within a LATA, the interconnection trunk group must be at a BellSouth access or local tandem. Furthermore. TCG must establish an interconnection trunk group(s) at all BellSouth access and local tandems where TCG NXXs are "homed." A "Homing" arrangement is defined by a "Final" Trunk Group between the BellSouth access or local tandem and TCG End Office switch. A "Final" Trunk Group is the last choice telecommunications path between the access or local tandem and End Office switch. It is TCG's responsibility to enter its own NPA/NXX access and/or local tandem "homing" arrangements into the national Local Exchange Routing Guide ("LERG"). In order for TCG to home its NPA/NXX(s) on a BellSouth access or local tandem, TCG's NPA/NXX(s) must be assigned to an exchange rate center area served by that BellSouth access or local tandem and as specified by BellSouth.
- 1.3 A Point of Presence is the physical location (a structure where the environmental, power, air conditioning, etc. specifications for a Party's terminating equipment can be met) at which a Party establishes itself for obtaining access to the other Party's network. The Point of Presence is the physical location within which the Point(s) of Interface occur.
- 1.4 A Physical Point of Interface is the physical telecommunications interface between BellSouth and TCG's interconnection facilities. It

establishes the technical interface and point of operational responsibility. The primary purpose of the Point of Interface is to serve as the terminus for each Party's interconnection facilities. The Physical Point of Interface has the following main characteristics:

- 1.4.1 It is a cross-connect point to allow connection, disconnection, transfer or restoration of service.
- 1.4.2 It is a point where BellSouth and TCG can verify and maintain specific performance objectives.
- 1.4.3 It is specified according to the interfaces offered in this Attachment 3.
- 1.5 Interconnection trunk groups are available at either access tandems, local tandems, End Offices, or any other technically feasible point, as described in this Agreement. TCG's requested interconnection trunk groups will also be used for the receipt and delivery of transit traffic at BellSouth access and local tandems. Interconnection trunk groups established at the BellSouth local tandem apply only to TCG-originated local and local originating and terminating transit traffic.
- 1.6 The Parties will work cooperatively to establish the most efficient trunking network in accordance with the provisions set forth in this Attachment 3 and accepted industry practices.
- 1.7 Each Party will be responsible for engineering its network (i.e., the underlying facilities on which trunks are provisioned) and providing, or causing to be provided, any necessary equipment on its side of the Physical Point of Interface.
- 1.8 A minimum of one Physical Point of Interface shall be established in each LATA in which TCG originates, terminates, or exchanges local traffic or ISP-bound traffic and interconnects with BellSouth. The location of the initial Physical Point of Interface shall be established by mutual agreement of the Parties. In selecting the initial Physical Point of Interface, both Parties will act in good faith and select the point that is most efficient for both Parties. Each Party shall be responsible for engineering and maintaining the network on its side of the Physical Point of Interface. Establishment of an Initial Physical Point of Interface will be initiated by written request and will be based on traffic volumes and patterns, facilities available, and other factors unique to the area. If the Parties are not able to reach mutual agreement on an initial Physical Point of Interface within thirty (30) calendar days of the date of the written request, each Party will designate the initial Physical Point of Interface for its originated traffic.

- 1.8.1 Additional Points of Interface in a particular LATA may be established by mutual agreement of the Parties. Absent mutual agreement, in order to establish additional Points of Interface in a LATA, the traffic originated from TCG or BellSouth destined to the other Party at the proposed additional Point of Interface must exceed 8.9 million minutes of local or ISP-bound traffic per month for three consecutive months. Additionally, any end office to be designated as a Point of Interface must be more than 25 miles from an existing Point of Interface. TCG may designate one additional Point of Interface per state without qualification during the term of this Agreement. BellSouth will not designate a Point of Interface at a Central Office where physical or virtual collocation space or BellSouth fiber connectivity is not available.
- 1.8.2 Upon written notification from the Party requesting the establishment of an additional Point of Interface, the receiving Party has forty-five (45) calendar days to analyze, respond to, and negotiate in good faith the establishment of and location of such additional Point of Interface. If the receiving Party disagrees that the traffic and mileage thresholds set forth herein have been met, then the requesting Party may utilize the dispute resolution procedure set forth in this Agreement. The Parties recognize that they have in their networks existing Points of Interface established under previous interconnection agreements. The Parties further recognize that there are switching locations that would immediately qualify upon the signing of this Agreement to be established as additional Points of Interface. Effective on the date this Agreement is signed, the Parties agree that such existing switching locations will be transitioned to additional Points of Interface in accordance with the following schedule: for the first year of this Agreement, no more than one (1) existing switching location will be transitioned to an additional Point of Interface per LATA per six (6) months. For the remaining term of this Agreement, no more than two (2) existing switching locations will be transitioned to additional Points of Interface per LATA per six (6) month period.
- A Billing Point of Interface ("BPOI") is defined as the Point of Interface specified by BellSouth for delivery of BellSouth originated traffic to TCG for which TCG agrees to pay BellSouth for Interoffice Dedicated Transport and associated Multiplexing for BellSouth to transport Local Traffic and ISP-bound Traffic from the BPOI to the Physical Point of Interface designated by TCG when TCG does not want to establish a Physical Point of Interface as set forth in Section 1.4 above.

  Compensation for said transport and multiplexing is as set forth in the Interconnection Compensation section of this Attachment.

- 1.9 With the exception of the Billing Point of Interface, Multiplexing compensation and Transit Traffic compensation, the Parties shall institute a "bill and keep" compensation plan under which neither Party will charge the other Party recurring and nonrecurring charges for trunks (one-way or two-way) and associated dedicated facilities for the exchange of Local Traffic (non-transit) and ISP-bound Traffic. Each Party has the obligation to install the appropriate trunks and associated facilities on its respective side of the Interconnection Point and is responsible for bearing its own costs on its side of the Point of Interface. Both Parties, as appropriate, shall be compensated for the ordering of trunks and facilities used exclusively for Transit Traffic and for ancillary traffic types including, but not limited to, 911 and OS/DA. The Parties agree that charges for such trunks and facilities are as set forth in Exhibit A to this Attachment or the applicable tariff. In the event that a Party chooses to lease facilities from the other Party in lieu of installing facilities on its side of the Interconnection Point as required by this Agreement, such facilities are not subject to "bill and keep," but shall be purchased in accordance with 1.9.1 and 1.9.2.
- In lieu of providing facilities on its side of Interconnection Point, either Party may purchase Local Channel facilities from the other Party, at the cost-based rates identified in Exhibit A to this Attachment, from the leasing Party's switch or Point of Presence to that Party's serving wire center. The portion of Local Channel facilities utilized for Local Traffic and ISP-bound Traffic shall be determined based upon the application of the Percent Local Facility ("PLF") Factor as defined in this Attachment. Additionally, the charges applied to the portion of the Local Channel used for Local Traffic and ISP-bound Traffic as determined by the PLF are as set forth in Exhibit A to this Attachment. This factor shall be reported in addition to the switched dedicated transport jurisdictional factors specified in the BellSouth intrastate and interstate switched access tariffs.
- 1.9.2 Additionally, in lieu of providing facilities on its side of the Interconnection Point, either Party may purchase, at the cost-based rates identified in Exhibit A to this Attachment, Dedicated Interoffice Transport facilities from its designated serving wire center to the Interconnection Point. The portion of Dedicated Interoffice Transport facilities utilized for Local Traffic and ISP-bound Traffic shall be determined based upon the application of the Percent Local Facility (PLF) Factor as defined in this Attachment. Additionally, the charges applied to the portion of the Dedicated Interoffice Transport used for Local Traffic and ISP-bound Traffic as determined by the PLF are as set forth in Exhibit A to this Attachment. This factor shall be reported in addition to the switched dedicated transport jurisdictional factors

specified in the BellSouth intrastate and interstate switched access tariffs.

- 1.10 For the purposes of this Attachment 3, Local Channel is defined as a switch transport facility between a Party's Point of Presence and its designated serving wire center.
- 1.11 For the purposes of this Attachment 3, Serving Wire Center is defined as the wire center owned or leased by one Party from which the other Party would normally obtain dial tone for its Point of Presence.
- 1.12 For the purposes of this Attachment 3, Dedicated Transport is defined as a switch transport facility between a Party's designated serving wire center and the first point of switching on the other Party's common (shared) network.

## 2. METHODS OF INTERCONNECTION

- 2.1 TCG may specify one or more of the following methods to interconnect with the BellSouth network:
- 2.1.1 Collocation BellSouth shall provide collocation to TCG pursuant to the terms set forth in Attachment 4 of this Agreement, incorporated herein by this reference. TCG may, at its option, purchase such collocation at the rates, terms, and conditions set forth in Attachment 4 of this Agreement, incorporated herein by this reference.
- 2.1.2 Leased Facilities where TCG utilizes the facilities offered by BellSouth. Such leased facilities shall be provided at the rates, terms, and conditions set forth in this Attachment 3 pursuant to Section 1.9-1.9.2. At TCG's request, it may lease separate facilities for the sole purpose of delivering undipped 8YY traffic from TCG's end users to BellSouth's Service Switching Port ("SSP") for dipping into BellSouth's toll free database.
- 2.1.3 Third Party Facilities where TCG utilizes the facilities provided by a source other than itself or BellSouth. TCG shall comply with industry standards to maintain network integrity and will be solely responsible for any charges or fees assessed by the third party for use of its facilities.
- 2.1.4 Commercial Intra-building Interconnection where both Parties have constructed broadband facilities into a commercial building (i.e., a building that is not a telephone central office) and agree to establish a Point of Interface at such location utilizing intra-building cable.

- 2.1.5 "Fiber Meet" is an interconnection arrangement whereby the Parties physically interconnect their networks via an optical fiber interface (as opposed to an electrical interface), at which one Party's facilities, provisioning, and maintenance responsibility begins and the other Party's responsibility ends (i.e., Point of Interface). A Fiber Meet shall be an arrangement as set forth in Section 2.3 of this Attachment 3.
- 2.1.6 Any other method determined to be technically feasible and requested by TCG shall be done pursuant to the process defined in Attachment 10 of this Agreement, incorporated herein by this reference.
- 2.2 BellSouth may specify one or more of the following to interconnect with the TCG network:
- 2.2.1 Collocation TCG, at its sole discretion, may permit BellSouth to utilize space and power in TCG facilities specified by TCG solely for the purpose of terminating BellSouth's local traffic. BellSouth may request installation of both cable and equipment, or cable only. The pricing, terms and conditions of such arrangement shall be pursuant to Exhibit B of this Attachment 3, incorporated herein by this reference.
- 2.2.2 Leased Facilities where the Party requesting interconnection utilizes the facilities offered by the other Party pursuant to Section 1.9-1.92. Such leased facilities shall be provided at the rates, terms, and conditions set forth in this Attachment 3.
- 2.2.3 Third Party Facilities where BellSouth utilizes the facilities provided by a source other than itself or TCG. BellSouth shall comply with industry standards to maintain network integrity and will be solely responsible for any charges or fees assessed by the third party for use of its facilities.
- 2.2.4 Commercial Intra-building Interconnection where both Parties have constructed broadband facilities into a commercial building (i.e., a building that is not a telephone central office) and agree to establish a Point of Interface at such location utilizing intra-building cable.
- 2.2.5 "Fiber Meet" is an interconnection arrangement whereby the Parties physically interconnect their networks via an optical fiber interface (as opposed to an electrical interface), at which one Party's facilities, provisioning, and maintenance responsibility begins and the other Party's responsibility ends (i.e., Point of Interface). A Fiber Meet shall be an arrangement as set forth in Section 2.3 of this Attachment 3.
- 2.2.6 Any other method determined to be technically feasible and requested by BellSouth and agreed to by TCG shall be done.

#### 2.3 Fiber Meet

- 2.3.1 If TCG elects to establish a Point of Interface with BellSouth pursuant to a Fiber Meet, TCG and BellSouth shall jointly engineer and operate a Synchronous Optical Network ("SONET") transmission system by which they shall interconnect their transmission and routing of local traffic via a Local Channel facility at either the DS0, DS1, or DS3 level and shall be ordered via an Access Services Request ("ASR") in the initial phase of this offering. The Parties shall work jointly to determine the specific transmission system. The parties will work cooperatively to establish joint access to transmission overhead signals and commands for such facilities and software. However, TCG's SONET transmission must be compatible with BellSouth's equipment in the serving wire center. The Parties will work cooperatively in the selection of compatible transmission equipment and software. Fiber Meet will be used for the provision of two-way trunking unless otherwise agreed to by the Parties.
- 2.3.2 BellSouth shall, wholly at its own expense, procure, install and maintain the agreed upon SONET equipment in the BellSouth Serving Wire Center ("BSWC").
- 2.3.3 TCG shall, wholly at its own expense, procure, install and maintain the agreed upon SONET equipment in the TCG Serving Wire Center ("ASWC").
- 2.3.4 The parties shall mutually agree upon a Point of Interface outside of the BSWC as a Fiber Meet point and shall make all necessary preparations to receive and to allow and enable delivery of fiber optic facilities into the Point of Interface with sufficient spare length to reach the Point of Interface. A Common Language Location Identification ("CLLI") code will be established for each Point of Interface. The code established must be a building type code. All orders shall originate from the Point of Interface (i.e., Point of Interface to TCG, Point of Interface to BellSouth).
- 2.3.5 The Parties shall deliver and maintain their own strands wholly at their own expense. Upon verbal request by either Party, the other Party shall allow access to the Fiber Meet entry point for maintenance purposes as promptly as possible.
- 2.3.6 The Parties shall jointly coordinate and undertake maintenance of the SONET transmission system. Each Party shall be responsible for maintaining the components of their own SONET transmission system.

- 2.3.7 Each Party will be responsible for (i) providing its own transport facilities to the Fiber Meet, and (ii) the cost to build-out its facilities to such Fiber Meet.
- 2.3.8 Neither Party shall charge the other for its portion of the Fiber Meet facility between the ASWC and the BSWC used exclusively for the other Party's local traffic (i.e., the Local Channel). The Parties do not intend to utilize this arrangement for transit traffic.

## 3. INTERCONNECTION TRUNKING AND ROUTING

- 3.1 The Parties will convert all existing interconnection arrangements and trunks to the interconnection arrangements described in this Attachment in accordance with the following:
- 3.1.1 Within forty-five (45) days of either Party's written request, the Parties will mutually develop an operations plan based on sound engineering and operations principles, which will specify the guidelines to convert from the existing interconnection arrangements to the interconnection arrangements described in this Attachment 3. Such guidelines will conform to standard industry practices adopted by and contained in documents published by Industry Forums, including but not limited to, the Alliance for Telecommunications Industry Solutions ("ATIS") and the Ordering and Billing Forum ("OBF").
- 3.1.2 Each Party shall bear its own costs to convert from the existing interconnection arrangements to the interconnection arrangements described in this Attachment.
- 3.1.3 Unless otherwise mutually agreed, the Parties will complete the conversion within one (1) year of the Requesting Party's written request.
- 3.1.4 If, following one (1) year after the Requesting Party's written request, there exists any interconnection trunks which have not been converted to the interconnection arrangements described in this Attachment 3, then either Party may invoke the dispute resolution proceeding, pursuant to Section 16 of the General Terms and Conditions of this Agreement, incorporated herein by this reference.
- 3.2 The Parties will use the following interconnection standards:
- 3.2.1 The Parties agree to establish Binary 8 Zero Sum Extended Superframe line protocol, where technically feasible.
- 3.2.2 In those cases where either Party's equipment will not support 64K Clear Channel Capability ("CCC"), the Parties agree to establish AMI

line coding. Any AMI line coding will be Superframe formatted. DS3 facilities will be provisioned with C-bit parity.

- 3.2.3 Where additional equipment is required, such equipment shall be obtained, engineered, and installed to support 64K CCC trunks.
- 3.2.4 All interconnection facilities between the Parties will be sized according to mutual forecasts developed per the requirements of Section 4.14 of this Attachment 3 and sound engineering practices.
- 3.2.5 Interconnection will be provided utilizing either a DS1 or DS3 interface or, with the mutual agreement of the Parties, another technically feasible interface (e.g., STS-1).

## 3.3 Trunking Arrangements

- 3.3.1 Local Tandem Interconnection. This interconnection arrangement allows TCG to establish interconnection trunk group(s) at BellSouth local tandems for: (1) the delivery of TCG-originated local traffic transported and terminated by BellSouth to BellSouth end offices within the local calling area as defined in BellSouth's General Subscriber Services Tariff, Section A3 served by those BellSouth local tandems; and (2) for local transit traffic transported by BellSouth for third party network providers who have also established an interconnection trunk group(s) at those BellSouth local tandems.
- 3.3.1.1 When a specified local calling area is served by more than one BellSouth local tandem, TCG must designate a "home" local tandem for each of its assigned NPA/NXXs and establish trunk connections to such local tandems. Additionally, TCG may choose to establish an interconnection trunk group(s) at the BellSouth local tandems where it has no codes homing but is not required to do so. TCG may deliver local traffic to a "home" BellSouth local tandem that is destined for other BellSouth or third party network provider end offices subtending other BellSouth local tandems in the same local calling area where TCG does not choose to establish an interconnection trunk group(s). It is TCG's responsibility to enter its own NPA/NXX local tandem homing arrangements into the LERG either directly or via a vendor in order for other third party network providers to determine appropriate traffic routing to TCG's codes. Likewise, TCG shall obtain its routing information from the LERG.
- 3.3.1.2 Not withstanding establishing interconnection trunk group(s) to BellSouth's local tandems, TCG must also establish an interconnection trunk group(s) to BellSouth access tandems within the LATA on which TCG has NPA/NXX's homed for the delivery of Interexchange Carrier Switched Access ("SWA") and toll traffic, and

traffic to Type 2A CMRS connections located at the access tandems. BellSouth cannot switch SWA traffic through more than one BellSouth access tandem. SWA, Type 2A CMRS or toll traffic routed to the local tandem in error will not be backhauled to the BellSouth access tandem for completion. (Type 2A CMRS interconnection is defined in BellSouth's General Subscriber Services Tariff, Section A35.)

- 3.3.1.3 BellSouth shall pass transit traffic to other third party network providers subtending these local tandems. However, TCG shall be responsible directly to that third party for all reciprocal compensation obligations.
- 3.3.2 BellSouth and TCG, upon mutual agreement, shall establish interconnection trunk groups and trunking configurations between networks including the establishment of one-way or two-way trunks in accordance with Exhibits C-F of this Attachment 3, attached hereto and incorporated herein by this reference and pursuant to Section 3.16.
- 3.3.3 Except as otherwise provided in Section 1.9-1.9.2, all terms and conditions, as well as charges, both non-recurring and recurring, associated with interconnection trunk groups between BellSouth and TCG not addressed in Exhibit A shall be as set forth in the appropriate Party's intrastate or interstate tariff for switched access services. For two-way trunking that carries the Parties' local and intraLATA toll traffic, excluding transit traffic, the Parties shall be compensated for the nonrecurring and recurring charges for trunks and DS1 facilities at 50% of the applicable contractual or tariff rates for the services provided by each Party. TCG shall be responsible for ordering and paying for any two-way trunks carrying transit traffic.
- 3.4 All originating toll free service calls for which the end office Party performs the SSP function, if delivered to the tandem Party, shall be delivered by the end office Party using GR-394 CORE format for IXC bound calls, or using GR-317-CORE format for LEC bound calls.
- Originating Feature Group B calls delivered to either Party's tandem shall use GR-317-CORE signaling format unless the associated FGB carrier employs GR-394-CORE signaling for its FGB traffic at the serving access tandem.
- 3.6 The Parties shall deliver over any trunk groups groomed for a specific access tandem only traffic destined for those publicly-dialable NPA NXX codes served by: (1) end offices that directly subtend the access tandem; and (2) those providers (including, but not limited to CMRS

providers, other independent LECs, and CLECs) that directly connect to the access tandem.

- 3.7 For BellSouth end offices that do not normally subtend tandem for which calls are routed to that end office on an alternate routing basis, BellSouth will provide TCG its alternative routing (scheme) arrangements. Where BellSouth utilizes alternative arrangements, it shall deliver any traffic through that alternative routing.
- The Parties shall deliver over any trunk groups groomed for a specific end office only traffic destined for those publicly-dialable NPA NXX codes served by that end office, unless otherwise agreed to by the Parties.
- The source for the routing information for all traffic shall be the LERG, unless otherwise agreed to between the Parties.
- 3.10 Where either Party delivers over the local traffic trunk groups miscellaneous calls (e.g., time, weather, 976) destined for the other Party, it shall deliver such traffic in accordance with the serving arrangements defined in the LERG.
- 3.11 The Parties will cooperate to establish separate, choke trunk groups for the completion of calls to customers such as radio contest lines. Notwithstanding the foregoing, the Parties agree that where the Parties' switch has the capability to perform call gapping and other protective network traffic management controls, separate trunk groups shall not be required to carry such traffic.
- 3.12 N11 code traffic shall be routed between the Parties' networks pursuant to accepted industry practice (e.g., over local traffic trunks or over separate trunk groups).
- 3.13 Each Party shall establish procedures whereby its operator bureau will coordinate with the operator bureau of the other Party in order to provide Busy Line Verification/Busy Line Verification Interrupt ("BLV/BLVI") services on calls between their respective line side end users for numbers that are not ported.
- A blocking standard of one-half of one percent (.005) shall be maintained during the average busy hour for final trunk groups carrying jointly provided exchange access traffic between an end office and an access tandem. All other final trunk groups are to be engineered with a blocking standard of one percent (.01). High usage trunk groups shall be sized to an economic CCS parameter mutually agreed to by both Parties.

- 3.14.1.1 BellSouth agrees to provide upon request of TCG, pursuant to Section 25 of the General Terms and Conditions of this Agreement, traffic usage data (including, but not limited to, usage, peg and overflow counts) for each TCG NXX subtending the BellSouth tandem to determine which TCG traffic by NXX is being blocked.
- 3.14.1.2 Pursuant to Attachment 9, incorporated herein by this reference, BellSouth shall report to TCG information regarding blocking of interconnection traffic.
- 3.15 The Parties agree to jointly manage the capacity of interconnection trunk groups to encourage the economic deployment of increasingly robust and diverse interconnection between their networks.

#### 3.16 BellSouth Access Tandem Interconnection Architectures

3.16.1 BellSouth Access Tandem Interconnection provides intratandem access to subtending end offices. TCG may choose which type of trunking architecture to use from the trunking architectures described in this Attachment 3. However, if both Parties' originated local and/or intraLATA toll traffic is utilizing the same two-way trunk group, the Parties shall mutually agree to use this type of two-way interconnection trunk group with the quantity of trunks being mutually determined and the provisioning being jointly coordinated. Furthermore, the IP(s) for two-way interconnection trunk groups transporting both Parties local and/or intraLATA toll shall be mutually agreed upon. TCG shall order such two-way trunks via the Access Service Request ("ASR") process in place for Local Interconnection upon determination by the Parties, in a joint planning meeting, that such trunk groups shall be utilized. BellSouth will use the Trunk Group Service Request ("TGSR") to request changes in trunking. Both Parties reserve the right to issue ASRs, if so required, in the normal course of business. Furthermore, the Parties shall jointly review such trunk performance and forecasts on a periodic basis. The Parties use of two-way interconnection trunk groups for the transport of local and/or intraLATA toll traffic between the Parties does not preclude either Party from establishing additional one-way interconnection trunks for the delivery of its originated local and/or intraLATA toll traffic to the other Party. Any TCG interconnection request that deviates from the interconnection trunk group architectures as described in this Agreement that affects traffic delivered to TCG from a BellSouth switch that requires special BellSouth switch translations and other network modifications will require TCG to submit a Bona Fide Request/New Business Request ("BFR/NBR") via the BFR/NBR Process set forth in this Agreement.

## 3.17 Standard Trunking Interconnection

3.17.1 In this interconnection architecture TCG's originating Local and IntraLATA Toll and originating and terminating Transit Traffic is transported on a single two-way trunk group between TCG and BellSouth access tandem(s) within a LATA. This group carries intratandem Transit Traffic between TCG and Independent Companies, Interexchange Carriers, other CLECs and other network providers with which TCG desires interconnection and has the proper contractual arrangements. This group also carries TCG originated intertandem traffic transiting a single BellSouth access tandem destined to third party tandems such as an Independent Company tandem or other CLEC tandem. BellSouth originated Local and IntraLATA Toll traffic is transported on a single one-way trunk group terminating to TCG. The Two-way Trunking Rules, described in this Agreement, do not apply to this architecture. Other trunk groups for operator services, directory assistance, emergency services and intercept may be established if requested by TCG. The LERG should be referenced for current routing and tandem serving arrangements. The Preferred Trunking Interconnection architecture is illustrated in Exhibit C.

## 3.18 One Way Trunking Interconnection

3.18.1 In this arrangement, the Parties interconnect using two one-way trunk groups. One one-way trunk group carries TCG-originated local and intraLATA toll traffic destined for BellSouth end-users. The other oneway trunk group carries BellSouth-originated local and intraLATA toll traffic destined for TCG end-users. A third two-way trunk group is established for TCG's originating and terminating Transit Traffic. This group carries intratandem Transit Traffic between TCG and Independent Companies, Interexchange Carriers, other CLECs and other network providers with which TCG desires interconnection and has the proper contractual arrangements. This group also carries TCG originated intertandem traffic transiting a single BellSouth access tandem destined to third party tandems such as an Independent Company tandem or other CLEC tandem. Other trunk groups for operator services, directory assistance, emergency services and intercept may be established if requested by TCG. The LERG should be referenced for current routing and tandem serving arrangements. One Way Trunking Interconnection is illustrated in Exhibit D.

## 3.19 Two-Way Trunking Interconnection

3.19.1 Two-Way Trunking Interconnection establishes one two-way trunk group to carry local and intraLATA toll traffic between TCG and

BellSouth. To establish this type of configuration, TCG and BellSouth must agree to the Two-way Trunking Rules. In addition, a two-way transit trunk group must be established for TCG's originating and terminating Transit Traffic. This group carries intratandem Transit Traffic between TCG and Independent Companies, Interexchange Carriers, other CLECs and other network providers with which TCG desires interconnection and has the proper contractual arrangements. This group also carries TCG originated intertandem traffic transiting a single BellSouth access tandem destined to third party tandems such as an Independent Company tandem or other CLEC tandem. Other trunk groups for operator services, directory assistance, emergency services and intercept may be established if requested by TCG. The LERG should be referenced for current routing and tandem serving arrangements. Two-Way Trunk Interconnection is illustrated in Exhibit E.

## 3.20 Supergroup Interconnection

3.20.1 In the Supergroup Interconnection arrangement, the Parties Local and IntraLATA Toll and TCG's Transit Traffic is exchanged on a single two-way trunk group between TCG and BellSouth. TCG and BellSouth must agree to the Two-way Trunking Rules in order to establish this architecture. This group carries intratandem Transit Traffic between TCG and Independent Companies, Interexchange Carriers, other CLECs and other network providers with which TCG desires interconnection and has the proper contractual arrangements. This group also carries TCG originated intertandem traffic transiting a single BellSouth access tandem destined to third party tandems such as an Independent Company tandem or other CLEC tandem. Other trunk groups for operator services, directory assistance, emergency services and intercept may be established if requested. The LERG should be referenced for current routing and tandem serving arrangements. Supergroup Interconnection is illustrated in Exhibit F.

#### 3.21 BellSouth End Office Interconnection

- 3.21.1 TCG may establish interconnection at BellSouth end offices for the delivery of TCG originated local and intralata toll traffic destined for BellSouth end-users served by that end-office.
- 3.21.2 When end office trunking is ordered by BellSouth to deliver BellSouth originated traffic to TCG, BellSouth will provide overflow routing through BellSouth tandems consistent with how BellSouth overflows it's traffic. The overflow will be based on the homing arrangements TCG displays in the LERG. Likewise, if TCG interconnects to a BellSouth end office for delivery of TCG originated traffic, TCG will

- overflow the traffic through the BellSouth tandems based on the BellSouth homing arrangements shown in the LERG.
- 3.21.3 The Parties shall utilize direct end office-to-end office trunk groups under the following conditions:
- 3.21.3.1 Tandem Exhaust If a tandem through which the Parties are interconnected is unable to, or is forecasted to be unable to support additional traffic loads for any period of time, the Parties will mutually agree on an end office trunking plan that will alleviate the tandem capacity shortage and ensure completion of traffic between TCG and BellSouth's subscribers.
- 3.21.3.2 Traffic Volume –To the extent either Party has the capability to measure the amount of traffic between an TCG switching center and a BellSouth end office, either Party shall install and retain direct end office trunking sufficient to handle actual or reasonably forecasted traffic volumes, whichever is greater, between an TCG switching center and a BellSouth end office where the traffic exceeds or is forecasted to exceed a single DS1 of Local Traffic during the time consistent busy hour (as measured utilizing the day-to-day variation and peakedness) per month over a period of three (3) consecutive months. Either Party will install additional capacity between such points when overflow traffic between TCG's switching center and BellSouth's end office exceeds or is forecasted to exceed a single DS1 of Local Traffic during the time consistent busy hour (measured utilizing the day-to-day variation and peakedness) per month. In the case of one way trunking, additional trunking shall only be required by the Party whose trunking has achieved the preceding usage threshold.
- 3.21.3.3 Mutual Agreement The Parties may install direct end office trunking upon mutual agreement in the absence of conditions (1) or (2) above and agreement will not unreasonably be withheld.

# 4. NETWORK DESIGN AND MANAGEMENT FOR INTERCONNECTION

4.1 Network Management and Changes. Both Parties will work cooperatively with each other to install and maintain the most effective and reliable interconnected telecommunications networks, including but not limited to, the exchange of toll-free maintenance contact numbers and escalation procedures. Both Parties agree to provide public notice of changes in the information necessary for the transmission and routing of services using its local exchange facilities or networks, as well as of any other changes that would affect the interoperability of those facilities and networks.

- 4.2 Interconnection Technical Standards. The interconnection of all networks will be based upon accepted industry/national guidelines for transmission standards and traffic blocking criteria. Interconnecting facilities shall conform, at a minimum, to the technical specifications set forth in the applicable industry standard technical references. Signal transfer point, Signaling System 7 ("SS7") connectivity is required at each interconnection point. BellSouth will provide out-of-band signaling using Common Channel Signaling Access Capability where technically and economically feasible, in accordance with the technical specifications set forth in the applicable industry standard technical references. Facilities of each Party shall provide the necessary on-hook, off-hook answer and disconnect supervision and shall hand off calling number ID (Calling Party Number) when technically feasible.
- 4.3 Quality of Interconnection. The local interconnection for the transmission and routing of telephone exchange service and exchange access that each Party provides to each other will be at least equal in quality to what it provides to itself and any subsidiary or affiliate, where technically feasible, or to any other Party to which each Party provides local interconnection.
- 4.4 Common Channel Signaling. Both Parties will provide LEC-to-LEC Common Channel Signaling ("CCS") to each other, where available, in conjunction with all traffic in order to enable full interoperability of CLASS features and functions except for call return. All CCS signaling parameters will be provided, including automatic number identification ("ANI"), originating line information ("OLI") calling company category, charge number, etc. All privacy indicators will be honored, and each Party will cooperate with each other on the exchange of Transactional Capabilities Application Part ("TCAP") messages to facilitate full interoperability of CCS-based features between the respective networks. The Parties will provide all line information signaling parameters including, but not limited to, Calling Party Number, Charge Number (if it is different from calling party number), and originating line information ("OLI"). For terminating FGD, either Party will pass any CPN it receives from other carriers. All privacy indicators will be honored. Where available, network signaling information such as Transit Network Selection ("TNS") parameter (SS7 environment) will be provided by the end office Party wherever such information is needed for call routing or billing. Where TNS information has not been provided by the end office Party, the tandem Party will route originating exchange access traffic to the IXC using available translations. The Parties will follow all industry Ordering and Billing Forum ("OBF") adopted guidelines pertaining to TNS codes.

- 4.4.1 BellSouth's Common Channel Signaling Access Service ("CCSAS") allows interconnected carriers to exchange signaling information over a communications path that is separate from the message path.
- 4.4.2 The transport portion of CCSAS, commonly referred to as a signaling link, is provided via dedicated 56 kbps out of band signaling connections between the TCG signaling point of interconnection and BellSouth's signaling point of interconnection ("SPOI").
- 4.4.3 The network termination point where this interconnection takes place is called the Signaling Transfer Point ("STP") port termination.
- 4.4.4 Charges for signaling links and the STP port termination can be found in Attachment 2 of this Agreement, incorporated herein by this reference.
- 4.4.5 Each CCSAS signaling connection provides for two-way digital transmission at speeds in multiples of 56 kbps. The connection to BellSouth's STP pair can be made from either TCG's signaling point ("SP"), which requires a minimum of two links, or from TCG's STP pair, which requires a minimum of four links.
- 4.5 SS7 Interconnection will take place at STP locations that are mutually agreed to by the Parties.
- Where CCS is not available, in-band multi-frequency signaling will be provided. In such an arrangement, each Party will outpulse the full tendigit telephone number of the called party to the other Party with appropriate call set-up and Automatic Number Identification ("ANI") where available, at parity.
- 4.7 The Parties will provide CCS to one another, where and as available, in conjunction with access to call related databases and Service Control Points ("SCP"), including toll free databases, Line Information Database ("LIDB"), Calling Name ("CNAM"), and any other necessary databases.
- 4.8 When the Parties establish new links, each Party shall provide its own STP port termination(s) and charge the other Party for the signaling links as follows
- 4.8.1 Where the SPOI for the signaling link is at a Fiber Meet, there shall be no compensation between the Parties for the signaling link facilities used.
- 4.8.2 Where the SPOI for the signaling link facilities is located at the BellSouth Serving Wire Center where the signaling link facilities

terminates and TCG has furnished the interconnection facility, BellSouth will pay a monthly charge equal to one half of the TCGprovided facility charge according to BellSouth's unbundled rate element for the facility used. Rates for said interconnection facilities shall be as set forth in Exhibit A in Attachment 2, incorporated herein by this reference.

- 4.8.3 Where the SPOI for the signaling link facilities is located at the TCG Serving Wire Center facility where the signaling link facilities terminate and BellSouth has furnished the interconnection facility, TCG will pay a monthly charge equal to one half of the BellSouth-provided facility charge according to BellSouth's unbundled rate element for the facility used. Rates for said interconnection facilities shall be as set forth in Exhibit A in Attachment 2, incorporated herein by this reference.
- 4.8.4 Each party is responsible for all facility maintenance and provisioning on its side of the SPOI.
- Implementation of new interconnection arrangements (as opposed to augmentation of existing arrangements), including testing of SS7 interconnection, shall be pursuant to the technical specifications set forth in the applicable industry standard technical references. Each Party will be expected to provide sufficient cooperative testing resources to ensure proper provisioning, including the ability to confirm that TCG LERG-assigned NPA NXX codes have been opened, translated and routed accurately in all appropriate BellSouth switches. A mutually agreed test calling plan shall be conducted to ensure successful completion of originating and terminating calls.

## 4.10 <u>Message Screening</u>

- 4.10.1 BellSouth shall set message screening parameters so as to accept messages from TCG local or tandem switching systems destined to any signaling point in the BellSouth SS7 network or any network interconnected to the BellSouth SS7 network with which the TCG switching system has a legitimate signaling relationship.
- 4.10.2 BellSouth shall set message screening parameters so as to accept messages destined to/from an TCG local or tandem switching system or to/from an TCG Service Control Point ("SCP") from any signaling point or network interconnected to the BellSouth SS7 network with which the TCG switching system has a legitimate signaling relationship.

## 4.11 STP Requirements

- 4.11.1 BellSouth shall provide message transfer part and Signaling Connection Control Point ("SCCP") protocol interfaces in accordance with the technical specifications set forth in the applicable industry standard technical references.
- 4.12 <u>SS7 Network Interconnection</u>
- 4.12.1 SS7 Network Interconnection is the interconnection of TCG STPs and TCG local or tandem switching systems with the BellSouth STPs. This interconnection provides connectivity that enables the exchange of SS7 messages among BellSouth switching systems and databases, TCG local or tandem switching systems and other third-party switching systems directly connected to the BellSouth SS7 network.
- 4.12.2 SS7 Network Interconnection shall provide connectivity to all components of the BellSouth SS7 network. These include:
- 4.12.2.1 BellSouth local or tandem switching systems;
- 4.12.2.2 BellSouth databases; and
- 4.12.2.3 Other third-party local or tandem switching systems.
- 4.12.3 The connectivity provided by SS7 Network Interconnection shall fully support the functions of BellSouth switching systems and databases and TCG or other third-party switching systems with [note could be A or D/B link] direct access to the BellSouth SS7 network.
- 4.12.4 SS7 Network Interconnection shall provide transport for certain types of TCAP messages. If traffic is routed based on dialed or translated digits between an TCG local switching system and a BellSouth or other third-party local switching system, either directly or via a BellSouth tandem switching system, then it is a requirement that the BellSouth SS7 network convey via SS7 Network Interconnection the TCAP messages that are necessary to provide Call Management services (Automatic Callback, Automatic Recall, and Screening List Editing) between the TCG local STPs and the BellSouth or other third-party local switch.
- 4.12.5 When the capability to route messages based on Intermediate Signaling Network Identifier ("ISNI") is generally available on BellSouth STPs, the BellSouth SS7 Network shall also convey TCAP messages using SS7 Network Interconnection in similar circumstances where the BellSouth switch routes traffic based on a Carrier Identification Code ("CIC").

- 4.12.6 BellSouth shall offer the following SS7 Network Interconnection options to connect TCG or TCG-designated local or tandem switching systems or STPs to the BellSouth SS7 network:
- 4.12.6.1 A-link interface from TCG local or tandem switching systems; and
- 4.12.6.2 D/B-link interface from TCG STPs.
- 4.12.7 Each interface shall be provided by one or more sets (layers) of signaling links, as follows:
- 4.12.7.1 An A-link layer shall consist of two links.
- 4.12.7.2 A D/B-link layer shall consist of four links.
- 4.12.8 The Parties agree to implement intraoffice diversity for the signaling links so that no single failure of intraoffice facilities or equipment shall cause the failure of any two links in a layer connecting to a BellSouth STP.
- 4.12.9 <u>Signaling Call Information</u>. BellSouth and TCG will send and receive 10 digits for local traffic. Additionally, BellSouth and TCG will exchange the proper call information, i.e., originated call company number and destination call company number, CIC, and OZZ, including all proper translations for routing between networks and any information necessary for billing.
- 4.13 <u>Trunk Forecasting and Servicing Requirements.</u>
- 4.12.1 The Parties shall exchange technical descriptions and forecasts of their interconnection and traffic requirements in sufficient detail necessary to establish the interconnections required to assure traffic completion to and from all customers in their respective designated service areas. In order for BellSouth to provide as accurate reciprocal trunking forecasts as possible to TCG, TCG must timely inform BellSouth of any known or anticipated events that may affect BellSouth reciprocal trunking requirements. If TCG refuses to provide such information, BellSouth shall provide reciprocal trunking forecasts based only on existing trunk group growth and BellSouth's annual estimated percentage of BellSouth subscriber line growth.
- 4.13.1 Both Parties shall meet every six months or at otherwise mutually agreeable intervals for the purpose of exchanging non-binding forecast of its traffic and volume requirements for the interconnection and network elements provided under this Agreement, in the form and in such detail as agreed by the Parties. The Parties agree that each forecast provided under this section shall be deemed "Confidential"

Information" as set forth in Section 18 of the General Terms and Conditions of this Agreement, incorporated herein by this reference.

- 4.13.2 The trunk forecast should include trunk requirements for all of the interconnection trunk groups for the current year plus the next two future years. The forecast meeting between the two companies may be a face-to-face meeting, video conference or audio conference. It may be held regionally or geographically. Ideally, these forecast meetings should be held at least semi-annually, or more often if the forecast is no longer usable. Updates to a forecast or portions thereof should be made whenever the Party providing the forecast deems that the latest trunk requirements exceed the original quantities by 48 trunks or 10%, whichever is greater. Either Party should notify the other Party if they have measurements indicating that a trunk group is exceeding its designed call carrying capacity and is impacting other trunk groups in the network. Also, either Party should notify the other Party if they know of situations in which the traffic load is expected to increase significantly and thus affect the interconnection trunk requirements as well as the trunk requirements within the other Party's network. The Parties agree that the forecast information provided under this section shall be deemed "Confidential Information" as set forth in Section 18 of the General Terms and Conditions of this Agreement, incorporated herein by this reference. Each Party shall provide a specified point of contact for planning, forecasting and trunk servicing purposes.
- 4.13.3 For a non-binding trunk forecast, agreement between the two Parties on the trunk quantities and the timeframe of those trunks does not imply any liability for failure to perform if the trunks are not available for use at the required time.
- 4.13.4 Both Parties will manage the capacity of their interconnection trunk groups. BellSouth will issue an ASR to TCG to order changes BellSouth desires to the BellSouth interconnection trunk groups based on BellSouth's capacity assessment. TCG will issue an ASR to BellSouth to order changes TCG desires to the TCG interconnection trunk groups based on TCG's capacity assessment.
- 4.13.4.1 Either Party may issue a Trunk Group Service Request ("TGSR") to the other Party to order changes it desires to the interconnection trunk groups based on its capacity assessment. The Party receiving the TGSR will, within ten (10) business days, respond with an ASR or an explanation of why it believes an ASR is inappropriate.
- 4.13.4.2 The Party submitting an ASR will provide complete and accurate tie down inventory assignments in typical industry bay, panel and jack

format, or in such other format as the Parties agree, on each order by use of a Design Layout Record. Additional tie down information, such as span information, may be required when applicable.

- 4.13.4.3 The Parties will prepare ASRs pursuant to the industry standard guidelines of the OBF. When submitting an ASR, BellSouth will identify TCG's end office in the SEC LOC field of the ASR form.
- 4.13.4.4 The Party provisioning the ASR will assign to the requesting Party a location code expressed in CLLI code format that will appear in the Access Customer Terminal Location Field of the ASR.
- 4.13.5 The standard interval used for the provisioning of additions to local interconnection trunk groups shall be no greater than ten (10) business days, for orders of fewer than ninety-six (96) DS-0 trunks. Other orders shall be determined on an individual case basis. Where feasible, either Party will expedite installation, upon the other Party's request.
- 4.13.6 Major projects shall be limited to those projects that require the coordination and execution of multiple orders or related activities between and among BellSouth and TCG work groups specifically relating to: (i) the initial establishment of local interconnection trunk groups; (ii) extending service into a new area; (iii) NXX code moves; (iv) facility grooming; or (v) network rearrangements. If orders that are component pieces of a major project are submitted after project implementation has been jointly planned and coordinated, they shall be submitted with a major project reference. Several orders submitted at one time may not be classified as a major project without the consent of the submitting Party. Each Party will identify a single point of contact who will be responsible for overall coordination and management of a major project through an agreed completion point.
- 4.13.7 As provided herein, TCG and BellSouth agree to exchange escalation lists which reflect contact personnel including vice president level officers. These lists shall include name, department, title, phone number, and fax number for each person. TCG and BellSouth agree to exchange an up-to-date list promptly following changes in personnel or information.

## 4.14 Interference or Impairment

4.14.1 Within three (3) business days of receipt of notification of blocking of traffic originated within the other Party's network, the Parties shall determine and begin work to implement reasonable corrective measures in a manner consistent with industry practices.

## 4.15 Local Dialing Parity

4.15.1 BellSouth and TCG shall provide local and toll dialing parity to each other with no unreasonable dialing delays. Dialing parity shall be provided for all originating telecommunications services that require dialing to route a call. BellSouth and TCG shall permit similarly situated telephone exchange service end users to dial the same number of digits to make a local telephone call notwithstanding the identity of the end user's or the called party's telecommunications service provider.

## 5. NETWORK MAINTENANCE

## 5.1 <u>Outage Repair Standard</u>

- 5.1.1 In the event of an outage or trouble in any arrangement, facility, or service being provided by BellSouth hereunder, BellSouth will follow procedures for isolating and clearing the outage or trouble that are no less favorable than those that apply to comparable arrangements, facilities, or services being provided by BellSouth to itself, Affiliate or any other carrier whose network is connected to that of BellSouth.
- BellSouth will use best efforts to provide TCG with at least 30 days advance, written notice of scheduled maintenance activity. BellSouth may expedite or delay scheduled maintenance as a result of unscheduled maintenance or other unforeseen events. In those instances where BellSouth will not perform scheduled maintenance at the announced times, BellSouth will provide TCG with as much notice as is reasonably possible concerning the changed schedule. For major, long term scheduled events, (i.e., switch software/processor updates or software upgrades/new releases to the Sonet transport network elements) BellSouth shall provide TCG with as much advance, written notice as possible.

# 5.3 Interconnection Compensation

## 5.3.1 Compensation for Local Traffic

5.3.1.1 For the treatment of local and ISP-bound traffic in this Agreement, the Parties agree to implement the FCC's Order on Remand and Report and Order in CC Docket No. 96-98 and 99-68 released April 27, 2001 ("ISP Order on Remand"). The Parties further agree to amend this agreement, within sixty (60) days of execution, to incorporate language reflecting the FCC ISP Order on Remand. At such time as that amendment is finalized, the Parties agree to work cooperatively to "true-up" compensation amounts consistent with the terms of the

amended language from the effective date of the FCC ISP Order on Remand to the date the amendment is finalized. The Parties do not agree on the rates to apply to ISP-bound traffic between the end of the term of the preceding Interconnection Agreement and June 14, 2001, the effective date of the FCC's ISP Order on Remand. In this Section, the Parties express their intent to file negotiated language to incorporate the FCC's ISP Order on Remand. If the Parties are unable to agree on this language addressing this issue by the time the language is due to be filed, the Parties will file their respective proposed language with the appropriate Commission for resolution. Until final contract language is agreed upon or ordered, the Parties agree not to re-rate or bill each other for ISP-bound calls between the end of the term of the previous interconnection agreement and June 14, 2001. Additionally, the Parties agree to apply a "LATAwide" local concept to this Attachment 3, meaning that traffic that has traditionally been treated as intraLATA toll traffic will now be treated as local for intercarrier compensation purposes, except for those calls that are originated or terminated through switched access arrangements as established by the State Commission or FCC.

- 5.3.1.2 The Parties recognize and agree that the compensation for the transport and termination of Local Traffic is intended to allow each Party to recover costs associated with such traffic. The Parties recognize and agree that such compensation will not be billed and shall not be paid for calls where a Party sets up a call, or colludes with a third party to set up a call, to the other Party's network for the purpose of receiving reciprocal compensation, and not for the purposes of providing a telecommunications service to an end user.
- 5.3.2 The Parties shall provide for the mutual and reciprocal recovery of the costs for the network facilities utilized in transporting and terminating local traffic on each other's network. The Parties agree that charges for transport and termination of calls on their respective networks are as set forth in Exhibit A to this Attachment.
- 5.3.2.1 For the purposes of this Attachment 3, Common (Shared) Transport is defined as the transport of one Party's traffic by the other Party over the other Party's common (shared) facilities between the other Party's tandem switch and end office switch and/or between the other Party's tandem switches.
- 5.3.2.2 For the purposes of this Attachment 3, Tandem Switching is defined as the function that establishes a communications path between two switching offices through a third switching office (the Tandem switch). Pursuant to the Kentucky Public Service Commission's Order in Case

No. 2000-465, BellSouth shall compensate TCG for use of its switch at the tandem interconnection rate.

- 5.3.2.3 For the purposes of this Attachment 3, End Office Switching is defined as the function that establishes a communications path between the trunk side and line side of the End Office switch.
- 5.3.2.4 In the event that TCG elects to offer service within a LATA using a switch located in another LATA, TCG agrees to provide the transport for both Parties' traffic between the remote TCG switch and a point (i.e., a facility point of presence) within the LATA in which TCG offers service. Such facility point of presence shall be deemed to be an TCG switch for the purposes of this Attachment.
- 5.3.3 Switched Access Traffic, Switched Access Traffic is defined as telephone calls requiring local transmission or switching services for the purpose of the origination or termination of Intrastate InterLATA and Interstate InterLATA traffic. Switched Access Traffic includes, but is not limited to, the following types of traffic: Feature Group A, Feature Group B, Feature Group D, toll free access (e.g., 800/877/888), 900 access, and their successors. Additionally, If BellSouth or TCG is the other Party's end user's presubscribed interexchange carrier or if an end user uses BellSouth or TCG as an interexchange carrier on a 101XXXX basis, BellSouth or TCG will charge the other Party the appropriate tariff charges for originating switched access services. The Parties have been unable to agree as to whether Voice over Internet Protocol ("VOIP") transmissions which cross local calling area boundaries constitute Switched Access Traffic. Notwithstanding the foregoing, and without waiving any rights with respect to either Party's position as to the jurisdictional nature of VOIP, the Parties agree to abide by any effective and applicable FCC rules and orders regarding the nature of such traffic and the compensation payable by the Parties for such traffic, if any; provided however, that any VOIP transmission which originates in one LATA and terminates in another LATA (i.e., the end-to-end points of the call), shall not be compensated as Local Traffic. This Section is interrelated to Section 5.3.1.1.
- 5.3.4 The Parties have been unable to agree as to the appropriate compensation for calls which originate in a LATA and terminate to a physical location outside of that LATA but to a number assigned to a rate center within that LATA. However, without prejudice to either Party's position concerning the application of reciprocal compensation or access charges to such traffic, the Parties agree for purposes of this Agreement only and subject to the Parties' agreement to the terms of Sections 5.3.1.1 and 5.3.3, and on an interim basis until the FCC

issues an Order addressing this issue, neither Party shall bill the other reciprocal compensation, intercarrier compensation or switched access in connection with the exchange of any traffic as described in the first sentence of this paragraph. Once the FCC issues an Effective Order addressing this issue, the Parties agree to amend this Interconnection Agreement to comply with the Order on a prospective basis only within thirty (30) days of either Party's written request. No "true-up" shall be required in connection with such an Effective Order. Nothing in this Section 5.3.4 is intended to change the way that the Parties treat ISP-bound traffic in accordance with the FCC's ISP Order on Remand.

- Billing Point of Interface Compensation. If BellSouth establishes a BPOI, TCG agrees to pay to BellSouth Interoffice Dedicated Transport and any associated Multiplexing for BellSouth to transport BellSouth's originated Local and ISP-bound Traffic over BellSouth facilities from the BPOI as described in Section 1.8.3 of this Attachment to the Physical Point of Interface. Such Interoffice Dedicated Transport shall be priced as set forth in Exhibit A. The Interoffice Dedicated Transport mileage shall be the airline mileage between the Vertical and Horizontal ("V&H") coordinates of the BPOI and the V&H coordinates of the BellSouth Point of Interface. The Interoffice Dedicated Transport charges for BPOI shall be billed based on the actual volume of traffic in increments of 8.9M minutes, which is a DS3 equivalent. BellSouth will not assess charges for an additional DS3 until the additional 8.9M-minute threshold is meet.
- 5.3.6 Charges for Trunks and Associated Dedicated Facilities.

  Compensation for trunks and associated dedicated facilities shall be handled in accordance with Section 1.9-1.9.2 of this Attachment.
- 5.3.7 Percent Local Use. Each Party will report to the other a Percentage Local Usage ("PLU"). The application of the PLU will determine the amount of local minutes to be billed to the other Party. For purposes of developing the PLU, each Party shall consider every local call and every long distance call, excluding intermediary traffic. BellSouth shall report quarterly PLU factors to TCG. BellSouth will accept from TCG monthly PLU factors provided under the previous agreement until the third guarter of 2001, at which time TCG shall report guarterly PLU factors. BellSouth and TCG shall also provide a positive report updating the PLU. Detailed requirements associated with PLU reporting shall be as set forth in BellSouth's Standard Percent Local Use Reporting Platform for Interconnection Purchasers, as it is amended from time to time during this Agreement. Notwithstanding the foregoing, where the terminating company has message recording technology that identifies the traffic terminated, such information, in

lieu of the PLU factor, shall at the company's option be utilized to determine the appropriate reciprocal compensation to be paid.

- 5.3.8 Percent Local Facility. Each Party shall report to the other a Percent Local Facility ("PLF"). The application of the PLF will determine the portion of switched dedicated transport to be billed per the local jurisdiction rates. The PLF shall be applied to multiplexing, local channel and interoffice channel switched dedicated transport utilized in the provision of local interconnection trunks. Each Party shall update its PLF on the first of January, April, July and October of the year and shall send it to the other Party to be received no later than thirty (30) calendar days after the first of each such month to be effective the first bill period the following month, respectively. Requirements associated with PLU and PLF calculation and reporting shall be as set forth in BellSouth's Percent Local Use/Percent Local Facility Reporting Guidebook, as it is amended from time to time.
- 5.3.9 Percentage Interstate Usage. For combined interstate and intrastate TCG traffic terminated by BellSouth over the same facilities, TCG will be required to provide a projected Percentage Interstate Usage ("PIU") to BellSouth. All jurisdictional report requirements, rules and regulations for Interexchange Carriers specified in BellSouth's Intrastate Access Services Tariff will apply to TCG. After interstate and intrastate traffic percentages have been determined by use of PIU procedures, the PLU factor will be used for application and billing of local interconnection. Notwithstanding the foregoing, where the terminating company has message recording technology that identifies the traffic terminated, such information, in lieu of the PLU factor, shall at the company's option be utilized to determine the appropriate reciprocal compensation to be paid.
- Audits. On thirty (30) days' written notice, each Party must provide the other the ability and opportunity to conduct an annual audit of the traffic reported. BellSouth and TCG shall retain records of call detail for a minimum of nine months from which a PLU and/or PIU can be ascertained. The audit shall be accomplished during normal business hours at an office designated by the Party being audited. Audit requests shall not be submitted more frequently than one (1) time per calendar year. Audits shall be performed by a mutually acceptable independent auditor paid for by the Party requesting the audit. The PLU and/or PIU shall be adjusted based upon the audit results and shall apply to the usage for the quarter the audit was completed, to the usage for the quarter prior to the completion of the audit, and to the usage for the two quarters following the completion of the audit. If, as a result of an audit, either Party is found to have overstated the PLU

and/or PIU by twenty percentage points (20%) or more, that Party shall reimburse the auditing Party for the cost of the audit.

- 5.3.11 Compensation for 800 Traffic. Each Party shall compensate the other pursuant to the appropriate switched access charges, including the database query charge as set forth in the each Party's intrastate or interstate switched access tariffs.
- 5.3.12 Records for 8YY Billing. Each Party will provide to the other the appropriate records necessary for billing intraLATA 8YY customers. Records required for billing end users purchasing 8YY Services shall be provided pursuant to Attachment 6 of this Agreement, incorporated herein by this reference.
- 5.3.13 Transit Traffic Service. BellSouth shall provide tandem switching and transport services for TCG's transit traffic. Transit traffic is traffic originating on TCG's network that is switched and/or transported by BellSouth and delivered to a third party's network, or traffic originating on a third Party's network that is switched and/or transported by BellSouth and delivered to TCG's network. Transit traffic consists of local transit traffic and Switched Access transit traffic. Rates for local transit traffic shall be the applicable call transport and termination charges as set forth in Exhibit A to this Attachment. Switched Access transit traffic shall be meet-point billed in accordance with the BellSouth Interstate or Intrastate Switched Access tariffs. Switched Access transit traffic presumes that TCG's end office is subtending the BellSouth Access Tandem for switched access traffic to and from TCG's end users utilizing BellSouth facilities, either by direct trunks with the IXC, or via the BellSouth Access Tandem. Billing associated with all transit traffic shall be pursuant to MECAB procedures. Wireless Type 1 traffic shall not be treated as transit traffic from a routing or billing perspective. Wireless Type 2A traffic shall not be treated as transit traffic from a routing or billing perspective until BellSouth and the Wireless carrier have the capability to properly meet-point-bill in accordance with Multiple Exchange Carrier Access Billing ("MECAB") guidelines. Transit traffic does not include traffic originating from or terminating to TCG end-users utilizing resold BellSouth services.

#### LOCAL INTERCONNECTION Kentucky

		LOCAL INTERCONNECTION								RATES						OSS RATES				
			Filt	Interim	Zone		usoc											la a a a a a a a a a a a a a a a a a a	Incremental	
						BCS						Nonrecurring		Svc Order	Svc Order Submitted	Incremental Charge - Manual	Incremental Charge - Manual	Incremental Charge - Manual Svc Order vs.		
									Nonre	curring		onnect		Submitted Elec per LSR		Svc Order vs. Electronic-1st	Svc Order vs. Electronic-Add'l SOMAN	Electronic-Disc 1st SOMAN	Electronic-Disc Add'l	
CATEGORY	NOTES							Rec	First	Add'I	First	Add'l	Source	SOMEC	SOMAN	SOMAN			SOMAN	
	LEGEND: CA-COM	MISSION APPROVED; CE=COMMISSION EFFECTIVE; CF=C	OMPLIA	ANCE FILED;	CS=CO	ST STUDY;	F=FILED.													
LOCAL INTERC	ONNECTION (CA	LL TRANSPORT AND TERMINATION)	-																	
	END OFFICE SW		<u> </u>	ļ	ļ	OUD		00.0045744				-					<u> </u>			
		End Office Switching Function, Per MOU	-			OHD		\$0.0015711				-					-			
	TANDEM SWITC	HING																		
		Tandem Switching Function Per MOU				OHD		\$0.0007555												
		Multiple Tandem Switching, per MOU (applies to intial																		
	ļ	tandem only)	<u> </u>	-		OHD		\$0.0007555				ļ	-							
		Tandem Intermediary Charge, per MOU*	-	-		OHD		\$0.001096				<del> </del>							<u> </u>	
		pplicable only to transit traffic and is applied in addition thing and/or interconnection charges.																		
	TRUNK CHARGE																			
	ļ	Installation Trunk Side Service - per DS0	<u> </u>		ļ	OHD	TPP++		\$334.09bk	\$57.12bk										
	ļ	Dedicated End Office Trunk Port Service-per DS0** Dedicated End Office Trunk Port Service-per DS1**	-	<u> </u>		OHD	TDE0P	\$0.00				-					<del> </del>			
	-	Dedicated End Office Trunk Port Service-per DST***	-		-	0H1	TDE1P	\$0.00				-					-	-	<u> </u>	
		Dedicated Tandem Trunk Port Service-per DS0**				OHD	TDW0P	\$0.00												
		Dedicated Tandem Trunk Port Service-per DS1**				OH1MS	TDW1P	\$0.00											1	
		ent is recovered on a per MOU basis and is included in	the En	d Office Swi	tching a	and Tande	m Switchir	ng, per MOU rat	e elements											
LOCAL INTERC	CONNECTION (TR.	ANSPORT)	<u> </u>	ļ	ļ							ļ								
	COMMON TRAN	SPORT (Shared)	-	<del>                                     </del>								<del> </del>					<del>                                     </del>		<u> </u>	
		Common Transport - Per Mile, Per MOU				OHD		\$0.0000031									<del>                                     </del>			
		Common Transport - Facilities Termination Per MOU				OHD		\$0.000757												
	INTEROFFICE CI	HANNEL - DEDICATED TRANSPORT - VOICE GRA	DE	ļ								ļ					<b>_</b>		<u> </u>	
		Interoffice Channel - Dedicated Transport - 2-Wire Voice Grade - Per Mile per month			C	HL OH1N	1L5NF	\$0.0118bk				-								
		Interoffice Channel - Dedicated Transport- 2- Wire				OHL OH1N	41 ENE	\$27.66bk	\$142.31bk											
	<del> </del>	Voice Grade - Facility Termination per month	-	<del>                                     </del>		HL OH IN	1L5NF	\$27.00DK	\$142.31DK			<del> </del>	-				<del>                                     </del>		<del></del>	
	INTEROFFICE CH	HANNEL - DEDICATED TRANSPORT - 56/64 KBP	S														<b>——</b>			
		Interoffice Channel - Dedicated Transport - 56 kbps -																		
	<del> </del>	per mile per month	-		C	HM OH1N	I 1L5NK	\$0.0118bk				-					<del>                                     </del>			
		Interoffice Channel - Dedicated Transport - 56 kbps - Facility Termination per month			0	HM OH1N	I 1L5NK	\$29.51bk	\$114.36bk											
		Interoffice Channel - Dedicated Transport - 64 kbps -																		
	ļ	per mile per month		ļ	0	HM OH1N	I 1L5NK	\$0.0118bk				ļ								
		Interoffice Channel - Dedicated Transport - 64 kbps - Facility Termination per month			0	HM OH1N	I 1L5NK	\$29.51bk	\$114.36bk											
	INTEROFFICE CL	HANNEL - DEDICATED TRANSPORT - DS1	-	<del>                                     </del>	<del> </del>														<u> </u>	
	INTEROFFICE CI	Interoffice Channel - Dedicated Channel - DS1 - Per	-														-		l	
		Mile per month			C	H1 OH1N	1L5NL	\$0.45bk											1	
		Interoffice Channel - Dedicated Tranport - DS1 - Facility Termination per month			C	)H1 OH1N	1L5NL	\$55.05bk	\$298.18bk											
	INTEROFFICE CI	HANNEL - DEDICATED TRANSPORT- DS3	<u> </u>	-	<u> </u>	L						-		L	ļ				-	
		Interoffice Channel - Dedicated Transport - DS3 - Per Mile per month			C	H3 OH3N	1L5NM	\$5.10bk												
		Interoffice Channel - Dedicated Transport - DS3 - Facility Termination per month			c	H3 OH3N	1L5NM	\$1191.53bk	\$677.69bk		<u></u>									
	LOCAL CHANNE	EL - DEDICATED TRANSPORT		l	L			L	l		L	l			l	L	L	J		

#### LOCAL INTERCONNECTION Kentucky

		LOCAL INTERCONNECTION TES	T		Τ '			RATES						OSS RATES					
							Nonrecurring Disconnect Submitted per LSI					Incremental	Incremental						
			Filt	Interim	Zone	BCS			Nonrecurring					Svc Order Submitted Elec per LSR	Svc Order Submitted Manually per LSR	Incremental Charge - Manual Svc Order vs. Electronic-1st	Incremental Charge - Manual Svc Order vs. Electronic-Add'l	Charge - Manual	Charge - Manual Svc Order vs.
CATEGORY	NOTES							Rec	First	Add'l	First	Add'l	Source	SOMEC	SOMAN	SOMAN	SOMAN	SOMAN	SOMAN
	LEGEND: CA-COM	MISSION APPROVED; CE=COMMISSION EFFECTIVE; CF=C	OMPLIA	NCE FILED;	CS=COS	ST STUDY	F=FILED.					ļ							
												1							
		Local Channel - Dedicated - 2-Wire Voice Grade per		İ															İ
		month				OHL	TEFV2	\$18.16bk	\$459.37bk										
		Local Channel - Dedicated - 4-Wire Voice Grade per										1							1
		month				OHL	TEFV4	\$20.12bk	\$461.18bk										
		Local Channel - Dedicated - DS1 per month	L			OH1	TEFHG	\$44.63bk	\$399.3bk			J							
		Local Channel - Dedicated - DS3 Facility																	
	1	Termination per month(assumes 1 mile)	L	1		OH3	TEFHJ	\$595.5bk	\$1141.54bk			J							1
			L																
		ONNECTION MID-SPAN MEET																	
	NOTE: If Access	service ride Mid-Span Meet, one-half the tariffed	servic	e Local Ch	annel							1							
		Local Channel - Dedicated - DS1 per month				OH1MS	TEFHG	\$0.00	\$0.00										
		Local Channel - Dedicated - DS3 per month				OH3MS	TEFHJ	\$0.00	\$0.00										
	MULTIPLEXERS					l						ļ							
	ļ	Channelization - DS1 to DS0 Channel System			0	H1 OH1N	SATN1	\$139.65	\$103.14										
						OH3						I							
		DS3 to DS1 Channel System per month					SATNS	\$194.82	\$423.03										
	<del> </del>	D33 to D31 Charmer System per month	-			OFISIVIS	SATING	\$194.02	φ423.03			<del> </del>							
						OH1													
		DS3 Interface Unit (DS1 COCI) per month					SATCO	\$14.43	\$13.16										1
	<del>                                     </del>											†							<b></b>
	1				•				1			1							1
	Notes: If no rate	is identified in the contract, the rate for the specific ser-	vice or	function wil	l be as	set forth in	n												1
	applicable BellSou	th tariff or as negotiated by the Parties upon request by	either	Party. "BK	" by a ra	ate eleme	nt												
	indicates that the	element is or is not subject to bill and keep as described	d in Sec	ctions 1.9 -	1.9.2 of	Attachme	ent 3.					1		1					
												1							

## **EXHIBIT B: SPACE LICENSE**

- 1. TCG, at its sole discretion, may license BellSouth to situate BellSouth equipment in the TCG central office and to utilize TCG site support services in the TCG central office such as power, heating, ventilation, air conditioning and security for such equipment, for the sole purpose of interconnection. Such licenses and site support services are referred to herein collectively as a "Space License." If TCG denies BellSouth a Space License in a particular TCG central office, TCG shall assure that BellSouth may interconnect with TCG's network through an alternative arrangement reasonably acceptable to both parties, including without limitation, lease of TCG's facilities directly connected to BellSouth's network; mid-span fiber meet; space in an adjacent premises; and an arrangement by which TCG would assume ownership and control of equipment provided by BellSouth to be located in the TCG central office for the sole purpose of interconnection.
- The allowable network interfaces under a Space License are DS1, DS3 or another network interface as mutually agreed upon between the Parties to this Agreement.
- 3. Space Licenses are available subject to the availability of space and site support services in each TCG central office. To establish a Space License, BellSouth must complete and submit a questionnaire providing requested information to support new space and site support services or to provide additional capacity for existing arrangements.
- Among the information to be provided in the questionnaire, BellSouth must identify the quantity, manufacturer, type and model of any equipment to be installed; the quantity, type and specifications of any transmission cable to be installed (collectively "Licensed Facilities"). The space in the TCG central office in which BellSouth's equipment is or is to be located is referred to herein as the "Equipment Space."
- 3.2 BellSouth is responsible for the installation of Licensed Facilities in accordance with TCG's installation processes and procedures.

  BellSouth will use TCG's certified vendors for the installation of License Facilities.
- 3.3 If BellSouth desires to modify its request, prior to notification from TCG regarding availability, BellSouth may do so by requesting that TCG cancel the original request providing a new questionnaire to TCG

to process.

- 4. Following receipt of the questionnaire, TCG will determine whether there is sufficient TCG central office space and site support services to meet the request contained in BellSouth's questionnaire. TCG will notify BellSouth in writing within thirty (30) business days whether there is sufficient TCG central office space available for each such request.
- 5. Upon receiving written notification of the availability of TCG central office space from TCG, BellSouth will provide written verification that it still requires such TCG central office space. This written notification is BellSouth's firm order for each TCG central office space requested, and will constitute an executed Space License under the terms of this Exhibit B.
- 6. The rates and charges are to be negotiated by the Parties.
- 7. TCG agrees to provide site support services as follows:
- 7.1 TCG will design, engineer, furnish, install, and maintain cable racks for BellSouth's use.
- 7.2 TCG will design, engineer, furnish, install, and maintain a battery distribution fuse board ("BDFB") from which TCG will supply DC power to BellSouth.
- 7.3 TCG will provide common use convenience outlets (120V) as required for test equipment, etc. within Equipment Space.
- 7.4 TCG will maintain temperature and humidity conditions for the Equipment Space within substantially the same ranges that TCG maintains for its own similar equipment.
- 8. TCG will provide the amount of space requested by BellSouth unless TCG reasonably determines the quantity of space requested is not available. If the amount of requested space is not available, TCG will specify the dimensions of the Equipment Space available and will specify any physical or space separation requirements. If the amount of space requested is available, TCG will provide the location of the space and will specify any physical or space separation requirements.
- 9. For the purpose of performing work for which BellSouth is responsible under this Exhibit B, TCG licenses BellSouth to enter and exit the

Equipment Space through portions of the TCG central office as designated by TCG. Unless a service outage is occurring or appears to be imminent, BellSouth shall perform its work in the TCG central office during regular business hours as designated from time to time by TCG. BellSouth and TCG will establish contact lists and procedures for after hours entry to the TCG central office.

- 10. BellSouth will provide a twenty-four (24) hour local or toll free telephone number which TCG can use to verify the authority of such personnel to enter the Equipment Space. BellSouth shall furnish to TCG, and keep current, samples of the identifying credentials to be carried by all BellSouth employees authorized to enter the Equipment Space. Notwithstanding Section 10 of the General Terms and Conditions of this Agreement, incorporated herein by this reference, or except in the case of willful misconduct or gross negligence on the part of TCG, BellSouth hereby releases TCG, TCG's Affiliates and their officers, directors, employees, agents, contractors, and suppliers from liabilities arising from the acts or omissions of any person who possesses a BellSouth employee identification badge and who was verified and admitted by TCG.
- 11. While in the TCG central office, employees of BellSouth and its contractors must comply at all times with TCG's security and safety procedures and requirements. TCG may refuse entry to, or require the departure of, any person who is disorderly or who has failed to comply with TCG's procedures and requirements after being notified of them.
- 12. Each Party shall cause its employees and contractors to act in a careful and workmanlike manner to avoid damage to the other Party's property and the property of others in and around TCG's central office.
- 13. BellSouth's employees and contractors shall abide by the requirements of Section 5.10, Interference or Impairment, of Attachment 4, incorporated herein by this reference.
- In addition to the Licensed Facilities, BellSouth may bring into the Equipment Space whatever tools and equipment necessary to install and maintain its equipment. BellSouth will be responsible for the care and safeguarding of all such items. BellSouth may not bring into the TCG central office any of the following: wet cell batteries, explosives, flammable liquids or gases, alcohol, controlled substances, weapons, cameras, tape recorders, and similar items.

- 15. TCG and its designees may inspect or observe the Equipment Space, the space designated by TCG for BellSouth transmission cable, the Licensed Facilities, and any work performed by or behalf of BellSouth in the TCG central office, at any time. If the Equipment Space is surrounded by a security enclosure, BellSouth shall furnish TCG with all mechanisms and information needed for entry to the Equipment Space.
- 16. TCG and BellSouth intend that the Licensed Facilities, whether or not physically affixed to the TCG central office, shall not be construed to be fixtures. BellSouth (or the lessor of BellSouth equipment, if applicable) will report the Licensed Facilities as its personal property wherever required by applicable laws, and will pay all taxes levied upon the Licensed Facilities.
- 17. BellSouth agrees not to sell, convey, or lease BellSouth transmission cable under any circumstances, except for a conveyance of BellSouth transmission cable to TCG or to another space licensee upon termination of the applicable Space License. BellSouth further agrees not to cause, suffer, or permit BellSouth transmission cable to become encumbered by a lien, trust, pledge, or security interest as a result of rights granted by BellSouth or any act or omission of BellSouth. If BellSouth transmission cable becomes so encumbered, BellSouth agrees to discharge the obligation within thirty (30) days after receiving notice of the encumbrance.
- 18. The licenses granted by this Agreement are non-exclusive personal privileges allowing BellSouth to situate the Licensed Facilities in the locations indicated by TCG. These licenses and the payments by BellSouth under this Agreement do not create or vest in BellSouth (or in any other person) any property right or interest of any nature in any part of the TCG central office.
- 19. The licenses granted to BellSouth under this Agreement shall be subordinate to any mortgages or deeds of trust that may now exist or may in the future be placed upon any TCG central office; to any and all advances to be made under such mortgages or deeds of trust; and to the interest thereon and all renewals, replacements, or extensions thereof.
- 20. TCG may relocate the licensed space, or the TCG central office, or both upon thirty (30) days prior written notice to BellSouth. If relocation of Licensed Facilities is required, the party that originally

installed such Licensed Facilities will be responsible for relocating them. Any such relocation work that is TCG's responsibility and is performed by TCG will be without charge to BellSouth. TCG will reimburse BellSouth for the reasonable cost of such relocation work performed by BellSouth, and TCG will provide at its own expense any additional or replacement cable racks and BellSouth transmission cable needed to accommodate the relocation of the installation. TCG and BellSouth will work together in good faith to minimize any disruption of service in connection with such relocation.

- 21. Licensed Facilities will be furnished, installed and maintained in accordance with the following:
- 22.1 BellSouth agrees to furnish all Licensed Facilities.
- 22.2 BellSouth agrees to install the Licensed Facilities. BellSouth agrees to comply with specifications and processes furnished by TCG for installation performed by BellSouth.
- 22.3 BellSouth agrees to install the DC power supply and single circuit (battery and ground) from its fuse panel located in BellSouth's frame to the designated TCG power source. BellSouth will distribute the power among its equipment within the Equipment Space.
- 22.4 BellSouth agrees to maintain in good working order all BellSouth equipment in Equipment Space. TCG agrees to repair BellSouth transmission cable. BellSouth is not permitted to repair installed BellSouth transmission cable in order to avoid possible harm to other transmission cables.
- 22.5 BellSouth may use contractors to perform installation and maintenance for which BellSouth is responsible. TCG consents to use of those contractors listed on a then current TCG approved list of BellSouth submitted contractors. Use of any other contractors shall require TCG's prior written consent, which shall not be unreasonably withheld.
- 22.6 BellSouth may, at its own discretion and expense, choose to install its equipment in locked cabinets, provided that space and configuration will permit such. If BellSouth chooses to install its equipment in locked cabinets, BellSouth shall leave the appropriate keys with TCG and agrees to allow TCG the right of entry to such cabinets.
- 22. Under the Space Licenses, TCG performs no communications

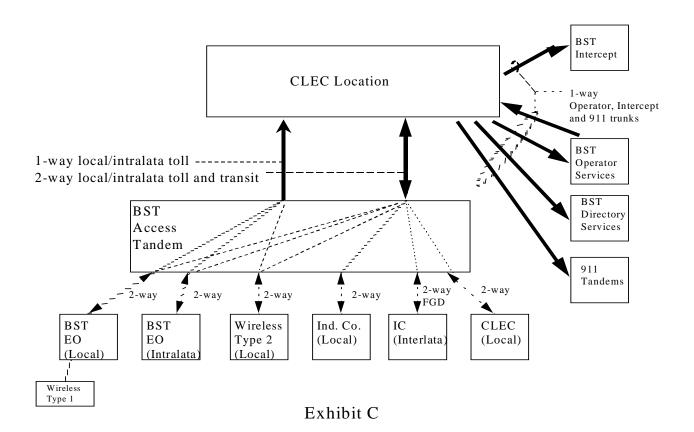
services, provides no goods except for short lengths of wire or cable and small parts incidental to the services furnished by TCG, and provides no maintenance for any BellSouth equipment in Equipment Space. TCG warrants that the services provided under this Agreement will be performed in a workmanlike manner and in accordance with TCG technical specifications and that the incidental material provided by TCG shall be free from defects. TCG MAKES NO OTHER WARRANTIES, EXPRESS OR IMPLIED, AND SPECIFICALLY DISCLAIMS ANY WARRANTIES OF MERCHANTABILITY OR FITNESS FOR A PARTICULAR PURPOSE.

- In addition to any other rights or remedies that TCG may have under this Agreement or at law, TCG may terminate the applicable Space License if any of the following events occurs and is not corrected within thirty (30) days after written notice to cure:
- 24.1 BellSouth fails to pay charges due or fails to comply with any of the terms or conditions of this Exhibit B.
- 24.2 BellSouth fails to comply with applicable laws or is in any way prevented by the order or action of any court, or other governmental entity from performing any of its obligations under this Exhibit B.
- In the event that a Space License is terminated for any reason, the Parties will act in accordance with the following:
- Within thirty (30) days after termination of a Space License, BellSouth will, at its sole expense, remove all BellSouth equipment in Equipment Space and restore the Equipment Space to its previous condition, normal wear and tear excepted. If BellSouth fails to complete such removal and restoration within thirty (30) days after termination of the applicable Space License, TCG may, at its option, upon ten (10) days written notice to BellSouth, perform the removal and restoration at BellSouth's sole risk and expense.
- Because removal of installed BellSouth transmission cable may cause damage to other cables or fiber, BellSouth agrees to relinquish or transfer its transmission cable to TCG or to another TCG space licensee in lieu of removal. Upon termination of the applicable Space License, unless transferred to another TCG space licensee, all BellSouth transmission cable will be automatically conveyed to TCG, thereby becoming the property of TCG, free of any interest or lien of any kind by BellSouth (or by any person claiming through BellSouth). At TCG's request, BellSouth will promptly execute and deliver to TCG

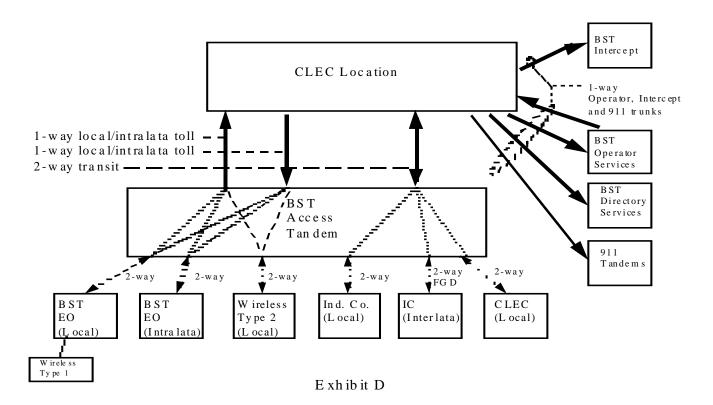
a bill of conveyance or such other assurances as may be requisite to confirm or perfect the transfer of BellSouth transmission cable to TCG.

25.3 If no monies are owed by BellSouth to TCG under this Agreement, TCG agrees to deliver such removed equipment to BellSouth's last known business address or to a domestic location designated by BellSouth, at BellSouth's sole risk and expense.

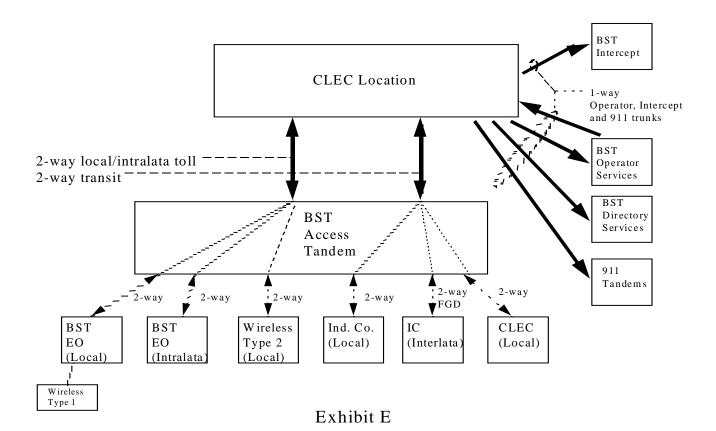
# **Preferred Interconnection Architecture**



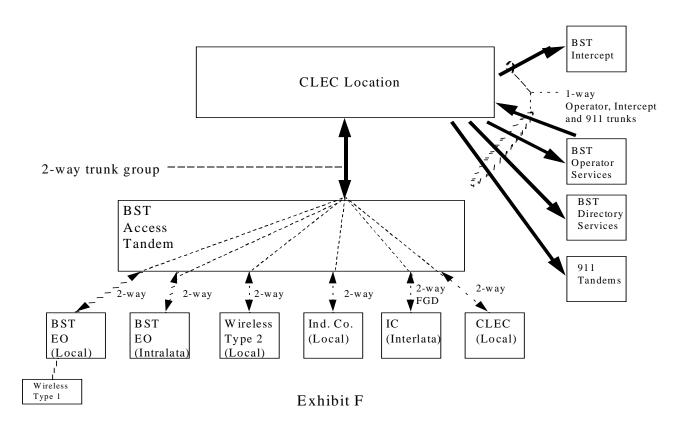
# **One Way Trunking Interconnection**



# **Two Way Trunking Interconnection**



# **SuperGroup Interconnection Architecture**



Attachment 4

Collocation

# **TABLE OF CONTENTS**

1.	SCOPE OF ATTACHMENT	3
2.	SPACE NOTIFICATION	4
3.	COLLOCATION OPTIONS	6
4.	OCCUPANCY	10
5.	USE OF COLLOCATION SPACE	12
6.	ORDERING AND PREPARATION OF COLLOCATION SPACE	18
7.	RATES AND CHARGES	25
8.	INSURANCE	27
9.	MECHANICS LIENS	27
10.	INSPECTIONS	27
11.	SECURITY AND SAFETY REQUIREMENTS	27
12.	NOTIFICATION OF SERVICE AFFECTING ACTIVITY WITHIN THE	
BEL	LSOUTH PREMISES	31
13.	DESTRUCTION OF COLLOCATION SPACE	32
14.	EMINENT DOMAIN	33
15.	RELOCATION OF AT&T'S EQUIPMENT	33
16.	NONEXCLUSIVITY	33
EXI	HIBIT A, ENVIRONMENTAL AND SAFETY PRINCIPLES	
Exhibit B-CLEC Forecast Form		
Exhibit C-Rates		

#### COLLOCATION

# 1. SCOPE OF ATTACHMENT

- 1.1 Scope of Attachment. BellSouth shall offer to AT&T collocation on rates, terms and conditions that are just, reasonable, nondiscriminatory and consistent with the rules and regulations of the FCC. If BellSouth provides any collocation to its own customers, to a BellSouth affiliate or to any other entity, BellSouth will provide the same collocation to AT&T at rates, terms and conditions no less favorable to AT&T than those provided by BellSouth to itself or to any other party. The rates, terms, and conditions contained within this Attachment shall only apply when AT&T is occupying the collocation space as a sole occupant or as a Host, as defined below, pursuant to Section 3 of this Attachment 4.
- 1.1.1 The Parties agree that for the purposes of this Attachment 4, "Day" means calendar day, unless otherwise specifically noted.
- 1.2 Right to occupy. Subject to Section 4 of this Attachment 4, BellSouth hereby grants to AT&T a right to occupy that certain area designated by BellSouth within a BellSouth Premises, of a size which is specified by AT&T and agreed to by BellSouth (hereinafter "Collocation" Space"). "Premises" refers to BellSouth's central offices and serving wire centers, as well as all buildings or similar structures owned, or leased, or otherwise controlled by BellSouth that house its network facilities, and all structures that house BellSouth's facilities on public rights-of-way, including but not limited to vaults containing loop concentrators or similar structures; and all land owned, leased, or otherwise controlled by BellSouth that is adjacent to these central offices, wire centers, buildings, and structures. To the extent this Agreement does not include all the necessary rates, terms and conditions for BellSouth Premises other than BellSouth central offices. the Parties will negotiate said rates, terms and conditions at the request for collocation at other than a central office. Notwithstanding the foregoing, BellSouth shall consider in its designation for cageless collocation any unused space within the BellSouth Premises. The size specified by AT&T may contemplate a request for space sufficient to accommodate AT&T's growth within a two year period unless otherwise agreed to by the Parties.
- 1.2.1 <u>Space Reclamation.</u> In the event of space exhaust within a Premise, BellSouth may provide notice, which must be in writing, to AT&T requesting that AT&T release non-utilized Collocation Space to

BellSouth to be allocated to other physical collocation applicants when 100% of the space in AT&T's collocation arrangement is not being utilized by the end of the second year from the date AT&T accepted the Collocation Space. AT&T, within twenty (20) days of receipt of a written notification from BellSouth, shall either: (i) return the non-utilized Collocation Space to BellSouth, in which case AT&T shall be relieved of all obligation for charges for that portion of the Collocation Space so released; (ii) provide BellSouth evidence that equipment is on order which will be installed in the non-utilized Collocation Space; or (iii) enter into a sharing relationship with another telecommunications carrier who will utilize the non-utilized Collocation Space.

- 1.3 <u>Use of Space</u>. AT&T shall use the Collocation Space for the purposes of installing, provisioning, maintaining and operating AT&T's equipment (to include testing and monitoring equipment) necessary primarily to gain access to Network Elements and Combinations and secondarily to interconnect with BellSouth services and facilities, for the provision of telecommunications services. Pursuant to Section 5 of this Attachment 4, AT&T may at its option, place AT&T-owned or AT&T-leased entrance facilities to the Collocation Space. The Collocation Space may be used for no other purposes except as specifically described herein or authorized in writing by BellSouth.
- 1.4 BellSouth will offer virtual or adjacent, where technically feasible, collocation of the equipment where BellSouth is prepared to demonstrate that physical collocation is not practical for technical reasons or because of space limitations as provided in § 251(c)(6) of the Act and FCC orders.
- 1.5 <u>Rates and charges</u>. AT&T agrees to pay the rates and charges identified at Exhibit C attached hereto.
- 1.6 <u>Due Dates</u>. If any due date contained in this Attachment falls on a weekend or National holiday, then the due date will be the next business day thereafter.

#### 2. SPACE NOTIFICATION

2.1 <u>Availability of Space</u>. Upon submission of an application pursuant to Section 6 of this Attachment 4, BellSouth will permit AT&T to physically collocate, pursuant to the terms of this Attachment, at any BellSouth Premises, unless BellSouth has determined that there is no space available due to space limitations or no space available due to

technical infeasibility. BellSouth will respond to an application within ten (10) calendar days as to whether space is available or not available within a BellSouth Premises. If BellSouth responds that requested space is not available within the requested BellSouth Premises, BellSouth will inform AT&T of the amount of space that is available. If no space is available, BellSouth will inform AT&T that virtual or adjacent collocation is an option at the requested Premises.

- 2.2 Reporting. Upon request from AT&T, BellSouth will provide a written report specifying the amount of collocation space available at the Premises requested, the number of collocators present at the Premises, any modifications in the use of the space since the last report or the Premises requested and the measures BellSouth is taking to make additional space available for collocation arrangements.
- 2.2.1 The request from AT&T must be written and must include the Premises and Common Language Location Identification ("CLLI") code of the Premises where applicable. Such information regarding Premises and CLLI code is located in the National Exchange Carriers Association ("NECA") Tariff FCC No. 4.
- 2.2.2 BellSouth will respond to a request for a particular Premises within ten (10) calendar days of receipt of such request. BellSouth will respond in ten (10) calendar days to a request for up to and including five (5) Premises within the same state. The response time for a request of more than five (5) Premises shall be negotiated between the Parties. If BellSouth cannot meet the ten (10) calendar-day response time, BellSouth shall notify AT&T and inform AT&T of the time frame under which it can respond.
- Denial of Application. After notifying AT&T that BellSouth has no available space in the requested Premises ("Denial of Application"), BellSouth will allow AT&T, upon request, to tour the entire Premises within ten (10) calendar days of such Denial of Application. In order to schedule said tour within ten (10) calendar days, the request for a tour of the central office must be received by BellSouth within five (5) calendar days of the Denial of Application. Notwithstanding the foregoing, the Parties may agree to conduct the tour outside of the 10-day period.
- 2.4 <u>Filing of Petition for Waiver</u>. Upon Denial of Application BellSouth will timely file a petition with the Commission pursuant to 47 U.S.C. § 251(c)(6) and the appropriate state and federal rules and regulations.

- 2.5 Waiting List. On a first come first served basis, BellSouth will maintain a waiting list of requesting carriers who have either received a Denial of Application or, where it is publicly known that the Premises is out of space, have submitted a letter of intent to collocate. BellSouth will notify the telecommunications carriers on the waiting list when space becomes available according to how much space becomes available and the position of the telecommunications carrier on said waiting list. Upon request BellSouth will advise AT&T as to its position on the list.
- 2.6 Public Notification. BellSouth will maintain on its Interconnection Services website a notification document that will indicate all Premises that are without available space. BellSouth shall update such document within ten (10) calendar days of the Denial of Application date. BellSouth will also post a document on its Interconnection Services website that contains a general notice where space has become available in a central office previously on the space exhaust list. BellSouth shall allocate said available space pursuant to the waiting list referenced in Section 2.5 of this Attachment 4.

# 3. COLLOCATION OPTIONS

- 3.1 Cageless. Except where local building code does not allow cageless collocation, BellSouth shall allow AT&T to collocate AT&T's equipment and facilities without requiring the construction of a cage or similar structure to enclose said equipment and without requiring the creation of a separate entrance to the Collocation Space. BellSouth shall allow AT&T to have direct access to its equipment and facilities but may require AT&T to use a central entrance to the BellSouth Premises. BellSouth shall make cageless collocation available in single bay increments pursuant to Section 7.4 of this Attachment 4. BellSouth shall assign cageless Collocation Space in conventional equipment rack lineups where feasible. For equipment requiring special technical considerations, AT&T must provide the equipment layout, including spatial dimensions for such equipment pursuant to Section 5.1.1 of this Attachment 4 and shall be responsible for constructing all special technical requirements associated with such equipment pursuant to Section 6.5 of this Attachment 4.
- 3.1.1 Shared Cageless Collocation. AT&T may allow other telecommunications carriers to share AT&T's cageless collocation arrangements pursuant to the terms and conditions of Section 3.1.1 and Section 3.3 of this Attachment. Notwithstanding the forgoing, sharing of cageless space within the cageless arrangement shall not

be authorized (1) where local building codes do not allow shared cageless collocation; or (2) where the BellSouth Premises is located within a leased space and BellSouth is prohibited by that lease from offering shared cageless collocation or (3) where the only remaining space of AT&T's cageless collocation arrangement requires AT&T's equipment to be commingled with BellSouth equipment. For purposes of this section, commingled means that the location of the AT&T cageless arrangement in the BellSouth equipment lineup is such that BellSouth is not able to enclose BellSouth's equipment. AT&T shall coordinate with its Guest, as defined below, and BellSouth to limit the number of parties working within the shared cageless collocation arrangement at the same time. BellSouth agrees to waive this provision in the event a specific project requires the presence of multiple parties all at the same time.

- 3.2 <u>Cages and Adjacent Arrangement Enclosures</u>. At AT&T's option and upon request, BellSouth shall construct cages in compliance with AT&T's collocation request. At AT&T's request, BellSouth shall permit AT&T to subcontract the construction of physical collocation arrangements with BellSouth Certified Vendors, provided however, that BellSouth shall not unreasonably withhold approval of contractors.
- 3.2.1 When AT&T subcontracts the construction, AT&T must arrange with a BellSouth Certified Vendor to construct a collocation arrangement enclosure in accordance with BellSouth's guidelines and specifications and at AT&T's expense. BellSouth will provide guidelines and specifications upon request. Where local building codes require enclosure specifications more stringent than BellSouth's standard enclosure specification, AT&T and AT&T's BellSouth Certified Vendor must comply with local building code requirements. AT&T's BellSouth Certified Vendor shall be responsible for filing and receiving any and all necessary permits and/or licenses for such construction. BellSouth shall cooperate with AT&T and provide, at AT&T's expense, the documentation, including architectural drawings, necessary for AT&T to obtain the zoning, permits and/or other licenses. BellSouth shall pass on to AT&T the costs of providing the documentation. The Certified Vendor shall bill AT&T directly for all work performed for AT&T pursuant to this Attachment and BellSouth shall have no liability for nor responsibility to pay such charges invoiced by the Certified Vendor.
- 3.2.2 BellSouth has the right to inspect the enclosure after construction to make sure it is designed and constructed according to BellSouth's specifications and to require AT&T to remove or correct at AT&T's cost any structure that does not meet these standards.

- 3.2.3 AT&T must provide the local BellSouth building contact with two Access Keys used to enter the locked enclosure. Access Keys provided to BellSouth shall not be duplicated under any circumstances. Except in case of emergency, BellSouth will not access AT&T's locked enclosure prior to notifying AT&T. BellSouth shall notify AT&T in writing immediately in the case of lost or stolen Access Keys. BellSouth will reimburse AT&T the reasonable costs to replace each Access Key lost or stolen. Should it become necessary for AT&T to re-key locked enclosures as a result of a lost Access Key(s) or for failure to return an Access Key(s), BellSouth shall pay for all reasonable costs associated with the re-keying. AT&T shall have the right, at its expense, to have locks changed where deemed necessary for the protection and security of its locked enclosures, provided that AT&T shall immediately provide BellSouth with such new keys.
- 3.3 Shared Caged Collocation. AT&T may allow other telecommunications carriers to share AT&T's caged collocation arrangement pursuant to terms and conditions agreed to by AT&T ("Host") and other telecommunications carriers ("Guests") and pursuant to this section with the following exceptions: (1) where local building code does not allow Shared Caged Collocation and (2) where the BellSouth Premises is located within a leased space and BellSouth is prohibited by said lease from offering such an option. The terms and conditions of the agreement between the Host and its Guests shall be written and AT&T shall provide written notice to BellSouth that it has entered into a shared arrangement prior to submitting an application for said Guest. Further, said agreement shall incorporate by reference the rates, terms, and conditions of this Attachment 4.
- 3.3.1 AT&T shall be the sole interface and responsible party to BellSouth for the purpose of submitting applications for initial and additional equipment placements of Guest; for assessment of rates and charges contained within this Attachment; and for the purposes of ensuring that the safety and security requirements of this Attachment are fully complied with by the Guest, its employees and agents. In the event the Host and Guest jointly submit an initial Application, only one Application Fee will be assessed. A separate initial Guest Application shall require the assessment of a Subsequent Application Fee, as set forth in Exhibit C, if this Application is not the initial Application made for the arrangement. Notwithstanding the foregoing, Guest may arrange directly with BellSouth for the provision of the interconnecting facilities between BellSouth and Guest and for the provisions of the services and access to Network Elements.

- 3.3.2 AT&T shall indemnify and hold harmless BellSouth from any and all claims, actions, causes of action, of whatever kind or nature arising out of the presence of AT&T's Guests in the Collocation Space.
- 3.4 Adjacent Collocation. BellSouth will make available, where space is legitimately exhausted in a particular BellSouth Premises, collocation in adjacent controlled environmental vaults or similar structures to the extent technically feasible. BellSouth will permit AT&T to construct or otherwise procure such an adjacent structure, subject only to reasonable safety and maintenance requirements. BellSouth will provide power and physical collocation services and facilities, subject to the same nondiscrimination requirements as applicable to any other physical collocation arrangement. BellSouth will permit AT&T to place its own equipment, including, but not limited to, copper cables, coaxial cables, fiber cables, and telecommunications equipment, in adjacent facilities constructed by either BellSouth or by AT&T itself. The Adjacent Arrangement shall be constructed or procured by AT&T and in conformance with BellSouth's reasonable safety and maintenance requirements. BellSouth will provide specifications upon request. Further, AT&T shall construct, procure, maintain and operate said Adjacent Arrangement(s) pursuant to all of the terms and conditions set forth in this Attachment. Rates shall be as set forth in Exhibit C.
- 3.4.1 Should AT&T elect such option, AT&T must arrange with a BellSouth Certified Vendor to construct an Adjacent Arrangement structure. Where local building codes require enclosure specifications more stringent than BellSouth's standard specification, AT&T and AT&T's contractor must comply with local building code requirements. AT&T's contractor shall be responsible for filing and receiving any and all necessary zoning, permits and/or licenses for such construction. BellSouth shall cooperate with AT&T and provide, at AT&T's expense, the documentation necessary for AT&T to obtain the zoning, permits and/or other licenses. BellSouth shall pass on to AT&T the costs of providing the documentation. AT&T's BellSouth Certified Vendor shall bill AT&T directly for all work performed for AT&T pursuant to this Attachment and BellSouth shall have no liability for nor responsibility to pay such charges invoiced by the Certified Vendor.
- 3.4.2 BellSouth may inspect the Adjacent Arrangement(s) following construction and prior to the Commencement Date, as defined in Section 4.1 of this Attachment 4, to ensure the design and construction comply with BellSouth's specifications. BellSouth may require AT&T, at AT&T's sole cost, to correct any deviations from BellSouth's specifications found during such inspection(s), up to and

including removal of the Adjacent Arrangement, within five (5) business days of BellSouth's inspection, unless the Parties mutually agree to an alternative time frame.

- 3.4.3 AT&T shall provide a concrete pad, the structure housing the arrangement, HVAC, lighting, and all facilities that connect the structure (i.e. racking and conduit) to the BellSouth point of interconnection. At AT&T's option, BellSouth shall provide an AC power source and access to physical collocation services and facilities subject to the same nondiscriminatory requirements as applicable to any other physical collocation arrangement.
- 3.4.4 Where AT&T has elected to construct the adjacent enclosure itself, BellSouth shall deliver to AT&T the requested ground space thirty (30) days after BellSouth receives AT&T's Bona Fide Firm Order.
- 3.4.5 BellSouth shall allow other telecommunications carriers to share AT&T's Adjacent Arrangements pursuant to the terms and conditions set forth in Section 3.3 and Section 3.3.1 above.
- 3.4.6 If physical collocation space becomes available in a previously exhausted BellSouth structure, BellSouth must not require AT&T to move or prohibit AT&T from moving, a collocation arrangement into that structure in accordance with the rates terms and conditions of this Attachment 4. Instead, BellSouth must continue to allow AT&T to collocate in any adjacent controlled environmental vault, controlled environmental vault or similar structure that AT&T has constructed or procured unless otherwise agreed to by the Parties or as ordered by the Kentucky Public Service Commission

#### 4. OCCUPANCY

- 4.1 <u>Commencement Date</u>. The "Commencement Date" shall be the day AT&T's equipment becomes operational as described in Section 4.2 of this Attachment 4.
- 4.2 Occupancy. BellSouth will notify AT&T in writing that the Collocation Space is ready for occupancy. AT&T must place operational telecommunications equipment in the Collocation Space and begin either receiving access to Network Elements or interconnecting with BellSouth's network within one hundred eighty (180) days after receipt of such notice. AT&T must notify BellSouth in writing that collocation equipment installation is complete and is operational with BellSouth's network. If AT&T fails to place operational telecommunications

equipment in the Collocation Space within 180 calendar days and such failure continues for a period of thirty (30) days after receipt of written notice from BellSouth, then BellSouth may, upon thirty (30) days written notice, request AT&T to return the space. AT&T is not required to return the space if, within that thirty (30) day period: (1) AT&T utilizes the space by placing equipment in the space; (2) AT&T provides BellSouth a legitimate business plan within fifteen (15) calendar days showing its intent to utilize the space within forty-five (45) days of submitting the business plan; or (3) AT&T enters into a sharing relationship for its space pursuant to Section 3.4 of this Attachment 4. In the event that AT&T does not satisfy any of the foregoing conditions, its right to occupy the Collocation Space terminates and BellSouth shall have no further obligations to AT&T with respect to said Collocation Space. However, for good cause shown, AT&T may request and BellSouth will grant an extension of up to 30 days, unless otherwise mutually agreed to by the parties. [7/12/01 Closed]. Termination of AT&T's rights to the Collocation Space pursuant to this section shall not operate to release AT&T from its obligation to reimburse BellSouth for all unpaid costs reasonably incurred by BellSouth pursuant to Section 4.2.2 of this Attachment 4 in preparing the Collocation Space, but rather such obligation shall survive this Attachment. For purposes of this Section 4.2, AT&T's telecommunications equipment will be deemed operational when cross-connected to BellSouth's network for the purpose of service provision.

- 4.2.1 If, after the initial installation of AT&T's equipment, the initial connections provided by BellSouth on BellSouth's side of the demarcation point do not allow AT&T's equipment to function in a manner that allows AT&T to provide telecommunications services to its end users, BellSouth will credit AT&T the floor space charges for the period of time that the AT&T equipment is not operational due to the faulty connections. Such credit will also include a pro rata credit for cross-connections and any Network Elements ordered and installed and will not apply if the malfunction results from BellSouth provisioning such connections in accordance with AT&T specifications.
- 4.2.2 Termination. Except where otherwise agreed to by the Parties, AT&T may terminate occupancy in a particular Collocation Space upon thirty (30) calendar days prior written notice to BellSouth. Upon termination of such occupancy, AT&T at its expense shall remove its equipment and other property from the Collocation Space. AT&T shall have thirty (30) calendar days from the termination date to complete such removal, including the removal of all equipment and facilities of any

other occupant of AT&T's Collocation Space; provided, however, that AT&T shall continue payment of monthly fees to BellSouth until such date as AT&T has fully vacated the Collocation Space. Upon expiration of this Attachment, AT&T shall surrender the Collocation Space to BellSouth in the same condition as when first occupied by the AT&T except for ordinary wear and tear. Unless otherwise agreed upon by the Parties, AT&T shall be responsible for the cost of removing any enclosure, together with all support structures (e.g., racking, conduits), of an Adjacent Collocation arrangement at the termination of occupancy and restoring the grounds to their original condition.

# 5. USE OF COLLOCATION SPACE

- 5.1 Equipment Type. BellSouth shall permit the collocation of any type of equipment necessary for interconnection or for access to Network Elements in the provision of telecommunications services. Such equipment necessary for interconnection and access to Network Elements includes, but is not limited to transmission equipment including, but not limited to, optical terminating equipment and multiplexers, equipment being collocated to terminate basic transmission facilities pursuant to § 64.1401 and § 64.1402 of Title 47 of the Code of Federal Regulations as of August 1, 1996, and digital subscriber line access multiplexers, routers, asynchronous transfer mode multiplexers, remote switching modules, and digital/optical cross-connect panels, and digital loop carrier. Nothing in this section requires BellSouth to permit collocation of equipment used solely for switching or solely to provide enhanced services; provided, however, that BellSouth may not place any limitations on the ability of AT&T to use all the features, functions, and capabilities of equipment collocated including, but not limited to, switching and routing features and functions and enhanced services functionalities.
- 5.1.1 Such equipment must at a minimum meet the following BellCore (Telcordia) Network Equipment Building Specifications (NEBS) General Equipment Requirements: Criteria Level 1 requirements as outlined in the BellCore (Telcordia) Special Report SR-3580, Issue 1; equipment design spatial requirements per GR-63-CORE, Section 2; thermal heat dissipation per GR-063-CORE, Section 4, Criteria 77-79; acoustic noise per GR-063-CORE, Section 4, Criterion 128, and National Electric Code standards. BellSouth may not object to the Collocation of equipment on the ground that the equipment fails to comply with NEBS performance standards.

- 5.1.2 AT&T shall not use the Collocation Space for marketing purposes nor shall it place any advertising signs or markings in the area surrounding the Collocation Space or on the grounds of the Premises.
- 5.1.3 AT&T shall place a plaque or other identification affixed to AT&T's equipment, cage or adjacent structure necessary to identify AT&T's equipment, including a list of emergency contacts with telephone numbers.
- 5.1.4 BellSouth shall not impose any performance standards, except for safety, on AT&T equipment. These safety standards will not exceed the standards that BellSouth imposes on its own equipment, its subsidiaries' equipment, or to the equipment of any third person.
- For both Physical Collocation and Virtual Collocation, AT&T may either purchase unbundled transmission facilities (and any necessary cross-connection) from BellSouth or provide its own or third-party leased transmission facilities and terminate those transmission facilities in its equipment located in its Collocation Space at BellSouth's Premises.
- 5.3 Entrance Facilities. AT&T may elect to place AT&T-owned or AT&Tleased entrance facilities into the Collocation Space. BellSouth will designate the point of interconnection as close as reasonably possible to the Premises housing the Collocation Space, such as an entrance manhole or a cable vault which are physically accessible by both Parties. AT&T will provide and place fiber cable at the point of interconnection of sufficient length to be pulled through conduit and into the splice location. If AT&T desires to place cable other than fiber, BellSouth shall permit interconnection using copper or coaxial cable if such interconnection is first approved by the Commission. AT&T will provide and install a sufficient length of fire retardant riser cable, to which the entrance cable will be spliced, which will extend from the splice location to the AT&T's equipment in the Collocation Space. AT&T must arrange for BellSouth to splice the entrance facility to AT&T-provided riser cable. In the event AT&T utilizes a nonmetallic, riser-type entrance facility, a splice will not be required. Pursuant to the AT&T/BellSouth Right-of-Way Attachment 8, incorporated herein by this reference, AT&T must contact BellSouth for instructions prior to placing the entrance facility cable in the manhole. AT&T is responsible for maintenance of the entrance cable.
- 5.3.1 <u>Dual Entrance</u>. BellSouth will provide at least two (2) such Interconnection points at each BellSouth Premises at which there are

at least two (2) entry points for BellSouth's cable facilities, and at which space is available for new facilities in at least two (2) of those entry points. In response to a request for physical collocation under this Attachment, BellSouth shall provide AT&T with information regarding BellSouth's capacity to accommodate dual entrance facilities. Consistent with Attachment 8, incorporated herein by this reference, if conduit in the serving manhole(s) is available and is not reserved for another purpose, BellSouth will make the requested conduit space available for installing a second entrance facility to AT&T's arrangement. The location of the serving manhole(s) will be determined at the sole discretion of BellSouth so long as the location selected is as close as reasonably possible. Where dual entrance is not available due to lack of capacity, BellSouth will so state in the Application Response.

- 5.3.2 Shared Use. AT&T may utilize spare capacity on an existing telecommunications service providers entrance facility for the purpose of providing an entrance facility to another AT&T collocation arrangement within the same Premises. AT&T must arrange for BellSouth to splice the entrance facility to AT&T—provided riser cable.
- 5.4 Splicing in the Entrance Manhole. Although not generally permitted, should AT&T request a splice to occur in the entrance manhole(s), BellSouth, at its sole discretion, may grant such a request, provided that BellSouth will not unreasonably withhold approval of requests to make such a splice. When the request for a splice is granted to AT&T by BellSouth, AT&T shall ensure its employees or agents entering and/or performing work in the entrance manhole(s) are trained and comply with BellSouth procedures and OSHA requirements regarding access to manholes and that BellSouth personnel are notified and present for all entrances and work performed in the entrance manhole(s). Manhole covers shall be properly closed and secured at the conclusion of entry and/or work. Advance notification to BellSouth shall occur at a minimum of 48 hours prior to desired entry for normal work activities and at a minimum of 2 hours prior to desired entry in an out of service condition.
- 5.5 <u>Demarcation Point</u>. For the purposes of this Attachment, BellSouth will designate the point(s) of interconnection between AT&T's equipment and/or network and BellSouth's network located as close as reasonably possible to AT&T's Collocation Space. Each Party will be responsible for maintenance and operation of all equipment/facilities on its side of the demarcation point. BellSouth will not require AT&T to use an intermediate interconnection arrangement in lieu of direct connection to BellSouth's network, if technically

feasible. For 2-wire and 4-wire connections to BellSouth's network, the demarcation point shall be a common block on the BellSouth designated conventional distributing frame. AT&T shall be responsible for providing, and AT&T's BellSouth Certified Vendor shall be responsible for installing and properly labeling/stenciling, the common block, and necessary cabling pursuant to Section 6.3 of this Attachment 4. For all other terminations BellSouth shall designate a demarcation point on a per arrangement basis. AT&T or its agent must perform all required maintenance to equipment/facilities on its side of the demarcation point, pursuant to Section 5.6 of this Attachment 4, and may self-provision cross-connects that may be required within the collocation space to activate service requests. At AT&T's option, expense, and if space permits, a Point of Termination ("POT") bay or frame may be placed in the Collocation Space but shall not serve as the demarcation point, but may serve as a testing point.

- AT&T's Equipment and Facilities. AT&T, or if required by this Attachment, AT&T's BellSouth certified vendor, is solely responsible for the design, engineering, installation, testing, provisioning, performance, monitoring, maintenance and repair of the equipment and facilities used by AT&T. Such equipment and facilities may include but are not limited to cable(s); equipment; and point of termination connections. Before beginning delivery, installation, replacement or removal work for equipment and/or facilities located within the Collocation Space, AT&T shall obtain BellSouth's approval of AT&T's proposed scheduling of the work in order to coordinate use of temporary staging areas and other building facilities. BellSouth may request additional information before granting approval.
- 5.7 <u>Easement Space</u>. From time to time BellSouth may require access to the Collocation Space. BellSouth retains the right to access such space for the purpose of making BellSouth equipment and building modifications (e.g., running, altering or removing racking, ducts, electrical wiring, HVAC, and cables). BellSouth will give reasonable notice to AT&T when access to the Collocation Space is required and provide a list of names of individuals authorized to enter said space. AT&T may elect to be present whenever BellSouth performs work in the Collocation Space. The Parties agree that AT&T will not bear any of the expense associated with this work.
- Access. Pursuant to Section 11 of this Attachment 4, AT&T shall have access to the Collocation Space twenty-four (24) hours a day, seven (7) days a week. AT&T agrees to provide the name and either Driver's License, social security number, or date of birth of each employee, contractor, or agents provided with Access Keys or cards ("Access

Keys") prior to the issuance of said Access Keys. Access Keys shall not be duplicated under any circumstances. AT&T agrees to be responsible for all Access Keys and for the return of all said Access Keys in the possession of AT&T employees, contractors, other occupants of AT&T's Collocation Space, or agents after termination of the employment relationship, contractual obligation with AT&T or upon the termination of this Attachment or the termination of occupancy of an individual collocation arrangement. Within sixty (60) days of the Effective Date of this Agreement, BellSouth and AT&T shall establish an agreed upon procedure for the return and confirmation of the return of Access Keys. Within ten (10) business days after receipt of AT&T's Bona Fide Order, BellSouth and AT&T will visit, without charge, AT&T's designated collocation arrangement location. BellSouth must allow AT&T reasonable access to its selected collocation space during construction after receipt of a Bona Fide Firm Order.

- 5.8.1 Security Escort. A security escort will be required whenever AT&T or its agent desires access to the entrance manhole or must have access to the Premises after the one accompanied site visit allowed after Bona Fide Firm Order without charge to AT&T prior to completing BellSouth's Security Training requirements and/or prior to Space Acceptance. Rates for a security escort are assessed in one-half (1/2) hour increments according to the schedule appended hereto as Exhibit C.
- Lost or Stolen Access Keys. AT&T shall notify BellSouth in writing immediately in the case of lost or stolen Access Keys. AT&T will reimburse BellSouth the reasonable costs to replace each Access Key lost or stolen. Should it become necessary for BellSouth to re-key buildings as a result of a lost Access Key(s) or for failure to return an Access Key(s), AT&T shall pay for all reasonable costs associated with the re-keying. AT&T must submit to BellSouth the completed Access Control Request Form (RF-2906-C) for all employees or agents requiring access to the BellSouth Premises a minimum of thirty (30) calendar days prior to the date AT&T desires access to the Collocation Space.
- 5.8.3 AT&T authorized personnel will have immediate access to health related facilities (e.g., bathrooms, eyewash stations, shower stations, drinking water, etc., within the collocated facility), as well as access to parking.
- 5.9 Interference or Impairment. Notwithstanding any other provisions of this Attachment, equipment and facilities placed in the Collocation Space by AT&T shall not interfere with or impair service provided by

BellSouth or by any other telecommunications carriers located in the Premises: shall not endanger or damage the facilities of BellSouth or of any other telecommunications carrier located in the Premises, the Collocation Space, or the Premises; shall not compromise the privacy of any communications carried in, from, or through the Premises; and shall not create an unreasonable risk of injury or death to any individual or to the public. If BellSouth reasonably determines that any equipment or facilities of AT&T violates the provisions of this paragraph, BellSouth shall give written notice to AT&T, which notice shall direct AT&T to cure the violation within forty-eight (48) hours of AT&T's actual receipt of written notice or, at a minimum, to commence curative measures within 24 hours and to exercise reasonable diligence to complete such measures as soon as possible thereafter. After receipt of the notice, the Parties agree to consult immediately and, if necessary, to inspect the arrangement. If AT&T fails to take any action within 48 hours of receipt of the written notice or if the violation is of a character which poses an immediate and substantial threat of damage to property, injury or death to any person, or interference/impairment of the services provided by BellSouth or any other telecommunications carrier located in the Premises, then and only in that event BellSouth may take such action as it deems appropriate to correct the violation, including without limitation the interruption of electrical power to AT&T's equipment. BellSouth will endeavor, but is not required, to provide notice to AT&T prior to taking such action and shall have no liability to AT&T for any damages arising from such action, except to the extent that such action by BellSouth constitutes willful misconduct.

- 5.9.1 AT&T will be responsible for notifying BellSouth of any significant outages of AT&T's equipment which could impact any of the services offered by BellSouth, and provide estimated clearing time for restoration.
- 5.10

  Personalty and its Removal. Subject to requirements of this Attachment, AT&T may place or install in or on the Collocation Space such facilities and equipment, including storage for and spare equipment, as it deems desirable for the conduct of business, provided that such equipment is telecommunications equipment, does not violate floor loading requirements, imposes or could impose or contains or could contain environmental conditions or hazards.

  Personal property, facilities and equipment placed by AT&T in the Collocation Space shall not become a part of the Collocation Space, even if nailed, screwed or otherwise fastened to the Collocation Space, but shall retain their status as personalty and may be removed by AT&T at any time. Any damage caused to the Collocation Space

by AT&T's employees, agents or representatives during the removal of such property shall be promptly repaired by AT&T at its expense.

- Alterations. In no case shall AT&T or any person acting on behalf of AT&T make any rearrangement, modification, improvement, addition, repair, or other alteration to the Collocation Space or the BellSouth Premises without the written consent of BellSouth, which consent shall not be unreasonably withheld. The cost of any such specialized alterations shall be paid by AT&T.
- 5.12 <u>Janitorial Service</u>. AT&T will not be responsible for costs associated with maintenance and upkeep of the building. AT&T shall be responsible for the general upkeep and cleaning of the Caged Collocation Space and shall arrange directly with a BellSouth Certified Vendor for janitorial services. BellSouth shall provide a list of such contractors on a site-specific basis upon request.

#### 6. ORDERING AND PREPARATION OF COLLOCATION SPACE

- 6.1 Application for Space. AT&T shall submit an application document when AT&T or AT&T's Guest(s), as defined in Section 3.3 and Section 3.3.1 of this Attachment 4, desires to request or modify the use of the Collocation Space. BellSouth shall provide AT&T with a single point of contact for all inquiries regarding collocation.
- 6.1.1 Initial Application. For AT&T or AT&T's Guest(s) initial equipment placement, AT&T shall submit to BellSouth a complete and accurate (complete and accurate means all required fields are filled in with the appropriate type of information) Application and Inquiry document ("Bona Fide Application"). The Bona Fide Application shall contain a detailed description and schematic drawing of the equipment to be placed in AT&T's Collocation Space(s) and an estimate of the amount of square footage required.
- 6.1.2 Subsequent Application Fee. In the event AT&T or AT&T's Guest(s) desire to modify the use of the Collocation Space, AT&T shall complete a Bona Fide Application detailing all information regarding the modification to the Collocation Space. BellSouth shall determine what modifications, if any, to the Premises are required to accommodate the change requested by AT&T in the Bona Fide Application. Such necessary modifications to the Premises may include but are not limited to, floor loading changes, changes necessary to meet HVAC requirements, changes to power plant requirements, and equipment additions. The fee paid by AT&T for its

request to modify the use of the Collocation Space shall be dependent upon the modification requested. Where the subsequent application does not require provisioning or construction work by BellSouth, no Subsequent Application Fee will be required. The fee for an application where the modification requested has limited effect (e.g., does not require capital expenditure by BellSouth) shall be the Subsequent Application Fee as set forth in Exhibit C to Attachment 4. In the event that the modification requires a capital expenditure by BellSouth, the Application Fee set forth in Exhibit C to Attachment 4 shall be assessed. In such event, the Subsequent Application Fee shall be considered a partial payment of the Application Fee, and the outstanding balance (Application Fee minus Subsequent Application Fee) shall be due from AT&T within thirty (30) calendar days following AT&T's receipt of a bill or invoice from BellSouth.

- Application Response. In addition to the notice of space availability pursuant to Section 2.1 of this Attachment 4, BellSouth will include in its response whether the application is Bona Fide, and if it is not Bona Fide, the items necessary to cause the application to become Bona Fide. When space has been determined to be available, BellSouth will provide a written response ("Application Response") within twenty-three (23) business days of receipt of a Bona Fide Application. The Application Response will include, at a minimum, the configuration of the space, the Cable Installation Fee, Cable Records Fee, and the space preparation fees, as described in Section 7. When BellSouth's response includes an amount of space less than that requested by AT&T or differently configured, AT&T must amend its application to reflect the actual space available prior to submitting a Bona Fide Firm Order.
- Bona Fide Firm Order. AT&T shall indicate its intent to proceed with equipment installation in a BellSouth Premises by submitting a Bona Fide Firm Order to BellSouth. A Bona Fide Firm Order requires AT&T to complete the Bona Fide Application process described in Section 6.1 of this Attachment 4, and submit the Expanded Interconnection Bona Fide Firm Order document (BSTEI-1P-F) indicating acceptance of the written application response provided by BellSouth ("Bona Fide Firm Order"). The Bona Fide Firm Order must be received by BellSouth no later than five (5) business days after BellSouth's response to AT&T's Bona Fide Application.
- 6.3.1 The firm order date will be the date BellSouth receives a Bona Fide Firm Order. BellSouth will acknowledge the receipt of AT&T's Bona Fide Firm Order within seven (7) calendar days of receipt indicating that the Bona Fide Firm Order has been received. A BellSouth

response to a Bona Fide Firm Order will include a Firm Order Confirmation containing the firm order date.

- 6.3.2 Within ten (10) business days after receipt of AT&T's Bona Fide Order, BellSouth and AT&T will visit, without charge, AT&T's designated collocation arrangement location.
- 6.3.3 Space preparation for the Collocation Space will not begin until BellSouth receives the Bona Fide Firm Order.
- Construction and Provisioning Interval BellSouth will complete 6.4 construction for collocation arrangements within seventy-six (76) business days from receipt of an Application or as agreed to by the Parties. Under extraordinary conditions, BellSouth will complete construction for collocation arrangements within ninety-one (91) business days. Examples of extraordinary conditions include, but are not limited to, extended license or permitting intervals; major BellSouth equipment rearrangement or addition; power plant addition or upgrade; major mechanical addition or upgrade; major upgrade for ADA compliance; environmental hazard or hazardous materials abatement; and arrangements for which equipment shipping intervals are extraordinary in length. In the event AT&T submits a forecast as described in the following section three (3) months or more prior to the application date, the above intervals shall apply. In the event AT&T submits such a forecast between two (2) months and three (3) months prior to the application date, the above intervals may be extended by one (1) additional month. In the event AT&T submits such a forecast less than two (2) months prior to the application date, the above intervals may be extended by sixty (60) calendar days. BellSouth will attempt to meet standard intervals for unforecasted requests and any interval adjustments will be discussed with AT&T at the time the application is received. Raw space, which is space lacking the necessary infrastructure to provide collocation space including but not limited to HVAC, Power, etc.), conversion time frames fall outside the normal intervals and are negotiated on an individual case basis. Additionally, augments and installations to existing collocation arrangements for line sharing or line splitting, which include adding cable, adding cable and splitter, and adding a splitter, will be forty five (45) business days from receipt of an Application.
- 6.4.1 To be considered a timely and accurate forecast, AT&T must submit to BellSouth the CLEC Forecast Form contained in Exhibit B of this Attachment, containing the following information: Central Office/Serving Wire Center CLLI, number of Caged square feet and/or

Cageless bays, number of DS0, DS1, DS3 frame terminations, number of fused amps and planned application date.

- Joint Planning Meeting. Unless otherwise agreed to by the Parties, a joint planning meeting or other method of joint planning between BellSouth and AT&T will commence within a maximum of 15 business days from BellSouth's receipt of a Bona Fide Firm Order. At such meeting, the Parties will agree to the preliminary design of the Collocation Space and the equipment configuration requirements as reflected in the Application and affirmed in the Bona Fide Firm Order. The Collocation Space Completion time period will be provided to AT&T during the joint planning meeting or as soon as possible thereafter. BellSouth will complete all design work following the joint planning meeting.
- 6.4.3 Permits. Each Party or its agents will diligently pursue filing for the permits required for the scope of work to be performed by that Party or its agents within 7 business days of the completion of finalized construction designs and specifications.
- Acceptance Walk Through. AT&T and BellSouth will complete an acceptance walk through of each Collocation Space requested from BellSouth by AT&T. The acceptance walk through shall occur within 15 calendar days of BellSouth's notification to AT&T that the collocation space is ready for occupancy. BellSouth will correct any deviations to AT&T's original or jointly amended requirements within five (5) business days after the walk through, unless the Parties jointly agree upon a different time frame. The correction of these deviations from AT&T's original request for collocation shall be at BellSouth's expense. At the end of the acceptance walk through or after any deviations are corrected, AT&T will execute a written document accepting the Collocation Space.
- 6.5 <u>Use of Certified Vendor</u>. A "BellSouth Certified Vendor" is a vendor that has been certified by BellSouth to perform certain activities pursuant to BellSouth's certified vendor program. AT&T shall select a vendor which has been approved as a BellSouth Certified Vendor to perform all engineering and installation work required in the Collocation Space. In some cases, AT&T must select separate BellSouth Certified Vendors for transmission equipment, switching equipment and power equipment. BellSouth shall provide AT&T with a list of Certified Vendors upon request. The Certified Vendor(s) shall be responsible for installing AT&T's equipment and components, extending power cabling to the BellSouth power distribution frame, performing operational tests after installation is complete, and

notifying BellSouth's equipment engineers and AT&T upon successful completion of installation. The Certified Vendor shall bill AT&T directly for all work performed for AT&T pursuant to this Attachment and BellSouth shall have no liability for nor responsibility to pay such charges imposed by the Certified Vendor. BellSouth shall certify AT&T or any vendor proposed by AT&T when either satisfactorily completes BellSouth's certified vendor program.

- Alarm and Monitoring. BellSouth shall place environmental alarms in the Premises for the protection of BellSouth's and AT&T's equipment and facilities. Should AT&T elect to place alarms within its Collocation Space, AT&T shall be responsible for placement, monitoring and removal of environmental and equipment alarms used to service AT&T's Collocation Space. Upon request, BellSouth will provide AT&T with applicable tariffed service(s) to facilitate remote monitoring of collocated equipment by AT&T. Both Parties shall use best efforts to notify the other of any verified environmental hazard known to that Party. The Parties agree to utilize and adhere to the Environmental and Safety Principles identified as Exhibit A attached hereto.
- 6.7 Power. BellSouth shall supply -48 Volt (-48V) DC power, including back-up power, for AT&T's Collocation Space within the Premises and shall make available AC power at AT&T's option for Adjacent Arrangement collocation. The power provided to AT&T by BellSouth shall be at least equal in quality and service level as that which is provided by BellSouth to itself or to any third party. When obtaining AC power from a BellSouth Service Panel, fuses and power cables must be engineered (sized) and installed by AT&T's BellSouth Certified Vendor. AT&T's BellSouth Certified Vendor must also provide a copy of the engineering power specification prior to the Commencement Date. When obtaining power from a BellSouth Battery Distribution Fuse Bay, fuses and power cables (A&B) must be engineered (sized) and installed by AT&T's BellSouth Certified Vendor. Electrical engineering standards require that the fuse positions for power feeders must exceed the actual drain (or expected consumption) by 50%. When obtaining power from a BellSouth Power Board, power cables (A&B) must be engineered (sized) and installed by AT&T's BellSouth Certified Vendor. AT&T's BellSouth Certified Vendor must also provide a copy of the engineering power specification prior to the Commencement Date. BellSouth may be required to construct additional DC power plant or upgrade the existing DC power plant in a Premises as a result of AT&T's request to collocate in that Premises ("Power Plant Construction"). The determination of whether Power Plant Construction is necessary shall be within BellSouth's sole, but reasonable, discretion. BellSouth shall

comply with all Telcordia and ANSI Standards regarding power cabling, including Telcordia Network Equipment Building System (NEBS) Standard GR-63-CORE. If BellSouth has not previously provided for power plant capacity for collocation at a specific site, then AT&T has the option to add its own dedicated power plant; provided, however, that such work shall be performed by a BellSouth Certified Vendor and such contractor shall comply with BellSouth's guidelines and specifications. Where AT&T performs its own dedicated Power Plant Construction, upon termination of this Attachment AT&T shall have the right to remove its equipment from the power plant room, but shall otherwise leave the room intact. The termination and grounding locations shall be as mutually agreed upon by the Parties.

- 6.8 <u>Basic Telephone Service</u>. Upon request of AT&T, BellSouth will provide basic telephone service to the Collocation Space under the rates, terms and conditions of the current tariff offering for the service requested.
- Space Preparation. Space preparation fees consist of a nonrecurring 6.9 charge for Firm Order Processing and monthly recurring charges for Central Office Modifications, assessed per arrangement, per square foot, and Common Systems Modifications, assessed per arrangement, per square foot for cageless and per cage for caged collocation. AT&T shall remit payment of the nonrecurring Firm Order Processing Fee coincident with submission of a Bona Fide Firm Order. The recurring charges for space preparation apply beginning on the date on which BellSouth releases the Collocation Space for occupancy or on the date AT&T first occupies the Collocation Space, whichever is sooner. The charges recover the costs associated with preparing the Collocation Space, which includes survey, engineering of the Collocation Space, design and modification costs for network, building and support systems. In the event AT&T opts for cageless space. the space preparation fees will be assessed based on the total floor space dedicated to AT&T as prescribed in Section 7.4. BellSouth will reimburse AT&T in an amount equal to AT&T's reasonable, demonstrative and mitigated expenditures incurred as a direct result of delays to the completion and turnover dates caused by BellSouth, but only to the extent such expenditures are not recovered through Attachment 9 of this Agreement
- 6.10 <u>Virtual Collocation Transition</u>. BellSouth offers Virtual Collocation pursuant to the rates, terms and conditions set forth in its F.C.C. Tariff No. 1. For the interconnection to BellSouth's network and access to BellSouth Network Elements, AT&T may purchase Cross-Connects as set forth in Exhibit C, and AT&T may designate within its Virtual

Collocation arrangements the placement of telecommunications equipment set forth in Section 5.1 of this Attachment 4. In the event physical collocation space was previously denied at a location due to technical reasons or space limitations, and that physical collocation space has subsequently become available, AT&T may transition its virtual collocation arrangements to physical collocation arrangements and pay the appropriate non-recurring fees for physical collocation and for the rearrangement or reconfiguration of services terminated in the virtual collocation arrangement. In the event that BellSouth knows when additional space for physical collocation may become available at the location requested by AT&T, such information will be provided to AT&T in BellSouth's written denial of physical collocation. To the extent that (i) physical collocation space becomes available to AT&T within 180 days of BellSouth's written denial of AT&T's request for physical collocation, and (ii) AT&T was not informed in the written denial that physical collocation space would become available within such 180 days, then AT&T may transition its virtual collocation arrangement to a physical collocation arrangement and will receive a credit for any nonrecurring charges previously paid for such virtual collocation. AT&T must arrange with a BellSouth certified vendor for the relocation of equipment from its virtual collocation space to its physical collocation space and will bear the cost of such relocation.

- 6.10.1 BellSouth will authorize the conversion of virtual collocation arrangements to physical collocation arrangements without requiring the relocation of the virtual arrangement where there are no extenuating circumstances or technical reasons that would cause the arrangement to become a safety hazard within the Premises or otherwise being in conformance with the terms and conditions of this Attachment and where (1) there is no change to the arrangement; (2) the conversion of the virtual arrangement would not cause the arrangement to be located in the area of the Premises reserved for BellSouth's forecast of future growth; and (3) due to the location of the virtual collocation arrangement, the conversion of said arrangement to a physical arrangement would not impact BellSouth's ability to secure its own facilities. Notwithstanding the foregoing, if the BellSouth Premises is at or nearing space exhaust, BellSouth may authorize the conversion of the virtual arrangement to a physical arrangement even though BellSouth could no longer secure its own facilities.
- 6.11 <u>Cancellation</u>. If, at anytime, AT&T cancels its order for the Collocation Space(s), BellSouth shall return that portion of the charges paid by AT&T which exceed any expenses incurred up to the date that written notice of the cancellation is received. If BellSouth can demonstrate that BellSouth's expenses exceeded the estimated charges paid by

AT&T, AT&T will pay BellSouth the additional charges. In no event will the level of reimbursement under this paragraph exceed the maximum amount AT&T would have otherwise paid for work undertaken by BellSouth if no cancellation of the order had occurred.

6.12 <u>Licenses.</u> AT&T, at its own expense, will be solely responsible for obtaining from governmental authorities, and any other appropriate agency, entity, or person, all rights, privileges, and licenses necessary or required to operate as a provider of telecommunications services to the public or to occupy the Collocation Space.

# 7 RATES AND CHARGES

- 7.1 BellSouth may begin billing AT&T for recurring charges for the Collocation Space on the date that AT&T executes the written document accepting the Collocation Space pursuant to Section 6.4.4 of this Attachment, or on the date AT&T first occupies the Collocation Space whichever is sooner. If AT&T fails to schedule and complete a walkthrough pursuant to Section 6.4.4, then BellSouth shall begin billing AT&T for recurring charges as of the day after expiration of the timeframe in which AT&T is required to schedule and complete the acceptance walkthrough.
- 7.2 <u>Documentation</u>. BellSouth shall provide documentation to establish the actual Space Preparation Fee.
- 7.3 <u>Cable Installation</u>. Cable Installation Fee(s) are assessed per entrance cable placed.
- 7.4 Floor Space. The floor space charge includes reasonable charges for lighting, heat, air conditioning, ventilation and other allocated expenses associated with maintenance of the Premises but does not include amperage necessary to power AT&T's equipment. When the Collocation Space is enclosed, AT&T shall pay floor space charges based upon the number of square feet so enclosed. When the Collocation Space is not enclosed, AT&T shall pay floor space charges based upon the following floor space calculation: [(depth of the equipment lineup in which the rack is placed) + (0.5 x maintenance)aisle depth) + (0.5 x wiring aisle depth)] X (width of rack and spacers). For purposes of this calculation, the depth of the equipment lineup shall consider the footprint of equipment racks plus any equipment overhang. BellSouth will assign unenclosed Collocation Space in conventional equipment rack lineups where feasible. In the event AT&T's collocated equipment requires special cable racking, isolated

grounding or other treatment which prevents placement within conventional equipment rack lineups, AT&T shall be required to request an amount of floor space sufficient to accommodate the total equipment arrangement. Floor space charges are due beginning with the date on which BellSouth releases the Collocation Space for occupancy or on the date AT&T first occupies the Collocation Space, whichever is sooner.

- 7.5 Charges for -48V DC power will be assessed per ampere per month based upon the BellSouth Certified Vendor engineered and installed power feed fused ampere capacity. Rates include redundant feeder fuse positions (A&B) and cable rack to AT&T's equipment or space enclosure. In the event BellSouth shall be required to construct additional DC power plant or upgrade the existing DC power plant in a central office as a result of AT&T's request to collocate in that central office ("Power Plant Construction"), AT&T shall pay its pro-rata share of costs associated with the Power Plant Construction. BellSouth will notify AT&T of the need for the Power Plant Construction and will estimate the costs associated with the Power Plant Construction if BellSouth were to perform the Power Plant Construction. The costs of power plant construction shall be prorated and shared among all telecommunications carriers that benefit from that construction. The proration shall be based on the cost of providing one (1) ampere of DC power multiplied by the nominal drain requirements indicated by AT&T in its physical collocation application. AT&T shall pay BellSouth onehalf of its prorata share of the estimated Power Plant Construction costs prior to commencement of the work. AT&T shall pay BellSouth the balance due (actual cost less one-half of the estimated cost) within thirty (30) days of completion of the Power Plant Construction.
- 7.5.1 Charges for AC power will be assessed per breaker ampere per month based upon the BellSouth Certified Vendor engineered and installed power feed fused ampere capacity. Rates include the provision of commercial and standby AC power. Charges for AC power shall be assessed pursuant to the rates specified in Exhibit C of this Attachment 4, incorporated herein by this reference. AC power voltage and phase ratings shall be determined on a per location basis.
- Other. If no rate is identified in the contract, the rate for the specific service or function will be negotiated by the Parties upon request by either Party. Payment of all other charges under this Attachment shall be due thirty (30) days after receipt of the bill (payment due date). AT&T will pay a late payment charge of one and one-half percent (1-1/2%) assessed monthly on any balance which remains unpaid after the payment due date.

# 8 INSURANCE

8.1 Insurance coverage shall be maintained pursuant to Section 21 of the General Terms and Conditions of this Agreement, incorporated herein by this reference.

#### 9 MECHANICS LIENS

9.1 If any mechanics lien or other liens shall be filed against property owned by either Party (BellSouth or AT&T), or any improvement thereon by reason of or arising out of any labor or materials furnished or alleged to have been furnished or to be furnished to or for the other Party or by reason of any changes, or additions to said property made at the request or under the direction of the other Party, the other Party directing or requesting those changes shall, within thirty (30) days after receipt of written notice from the Party against whose property said lien has been filed, either pay such lien or cause the same to be bonded off the affected property in the manner provided by law. The Party causing said lien to be placed against the property of the other shall also defend, at its sole cost and expense, on behalf of the other, any action, suit or proceeding which may be brought for the enforcement of such liens and shall pay any damage and discharge any judgment entered thereon.

# 10. INSPECTIONS

10.1 BellSouth shall conduct an inspection of AT&T's equipment and facilities in the Collocation Space(s) prior to the activation of facilities between AT&T's equipment and equipment of BellSouth. BellSouth may conduct an inspection if AT&T adds equipment and may otherwise conduct routine inspections at reasonable intervals mutually agreed upon by the Parties. BellSouth shall provide AT&T with a minimum of forty-eight (48) hours or two (2) business days, whichever is greater, advance notice of all such inspections. All costs of such inspection shall be borne by BellSouth. If, as a result of the inspection by BellSouth, AT&T is found to be in non-compliance with the terms and conditions of this section, AT&T must modify its installation to achieve compliance.

# 11. SECURITY AND SAFETY REQUIREMENTS

- 11.1 The security and safety requirements set forth in this section are as stringent as the security requirements that BellSouth will maintain at its own premises either for its own employees or for authorized contractors. Only BellSouth employees, BellSouth Certified Vendors and authorized employees, authorized Guests, pursuant to Section 3.3 of this Attachment 4, or authorized agents of AT&T will be permitted in the BellSouth Premises. AT&T shall provide its employees and agents with picture identification which must be worn and visible at all times while in the Collocation Space or other areas in or around the Premises. The photo identification card shall bear, at a minimum, the employee's or agent's name and photo, and AT&T's name. BellSouth reserves the right to remove from its Premises any employee or agent of AT&T not possessing identification issued by AT&T. AT&T shall hold BellSouth harmless for any damages resulting from such removal of its personnel from BellSouth Premises in accordance with Section 10 of the General Terms and Conditions of this Agreement, incorporated herein by this reference. AT&T shall be solely responsible for ensuring that any Guest of AT&T is in compliance with all subsections of this Section 11.
- AT&T will be required, at its own expense, to conduct a statewide investigation of criminal history records for each AT&T employee or agent hired from the hiring date of January 1, 1995 being considered for work on the BellSouth Premises, for the states/counties where the AT&T employee or agent has worked and lived for the past five years. AT&T shall conduct a criminal background investigation at parity with the check BellSouth does for its employees from the hiring date of January 1, 1995. The scope, nature, and applicability of such criminal background check will be the same between the companies. Where state law does not permit statewide collection or reporting, an investigation of the applicable counties is acceptable.
- 11.3 AT&T will administer to their personnel assigned to the BellSouth Premises security training either provided by BellSouth or meeting criteria defined by BellSouth.
- 11.4 AT&T shall not assign to the BellSouth Premises any personnel with records of felony criminal convictions. AT&T shall not assign to the BellSouth Premises any personnel with records of misdemeanor convictions, except for misdemeanor traffic violations, without advising BellSouth of the nature and gravity of the offense(s). BellSouth reserves the right to refuse building access to any AT&T personnel who have been identified to have misdemeanor convictions. Notwithstanding the foregoing, in the event that AT&T chooses not to

advise BellSouth of the nature and gravity of any misdemeanor conviction, AT&T may, in the alternative, certify to BellSouth that it shall not assign to the BellSouth Premises any personnel with records of misdemeanor convictions (other than misdemeanor traffic violations).

- 11.5 For each AT&T employee or agent hired from the hiring date of January 1, 1995 by AT&T, and being considered for work on the BellSouth Premises, who requires access to a BellSouth Premises pursuant to this Attachment, AT&T shall furnish BellSouth, prior to an employee or agent gaining such access, a certification that the aforementioned background check and security training were completed. The certification will contain a statement that no felony convictions were found and certifying that the security training was completed by the employee or agent. If the employee's or agent's criminal history includes misdemeanor convictions, AT&T will disclose the nature of the convictions to BellSouth at that time. In the alternative, AT&T may certify to BellSouth that it shall not assign to the BellSouth Premises any personnel with records of misdemeanor convictions other than misdemeanor traffic violations.
- 11.5.1 For all other AT&T employees requiring access to a BellSouth Premises pursuant to this Attachment, AT&T shall furnish BellSouth, prior to an employee gaining such access, a certification that the employee is not subject to the requirements of Section 11.5 above and that security training was completed by the employee.
- 11.6 At BellSouth's request, AT&T shall promptly remove from the BellSouth Premises any employee or agent of AT&T's BellSouth does not wish to grant access to its Premises pursuant to any investigation conducted by BellSouth.
- 11.7 Notification to BellSouth. BST reserves the right to interview AT&T's employees, agents, or contractors in the event of wrongdoing in or around BellSouth's property or involving BellSouth's or another CLEC's property or personnel, provided that BellSouth shall provide reasonable notice to AT&T's Security contact of such interview and arranges for AT&T's Security personnel to participate. AT&T and its contractors shall reasonably cooperate with BellSouth's investigation into allegations of wrongdoing or criminal conduct committed by, witnessed by, or involving AT&T's employees, agents, or contractors. Additionally, BellSouth reserves the right to bill AT&T for all reasonable costs associated with investigations involving its employees, agents or contractors if it is established and mutually

agreed in good faith that AT&T's employees, agents or contractors are responsible for the alleged act. BellSouth shall bill AT&T for BellSouth property which is stolen or damaged where an investigation determines the culpability of AT&T's employees, agents or contractors and where AT&T agrees, in good faith, with the results of such investigation. AT&T shall notify BellSouth in writing immediately in the event that AT&T discovers one of its employees or agents already working on the BellSouth Premises is a possible security risk. Upon request of the other Party, the Party who is the employer shall discipline consistent with its employment practices, up to and including removal from the BellSouth Premises, any employee or agent found to have violated the security and safety requirements of this section. AT&T shall hold BellSouth harmless for any damages resulting from such removal of its personnel from BellSouth premises in accordance with Section 10 of the General Terms and Conditions of this Agreement, incorporated herein by this reference.

- 11.8 <u>Use of Supplies</u>. Unauthorized use of telecommunications equipment or supplies by either Party, whether or not used routinely to provide telephone service (e.g. plug-in cards), will be strictly prohibited and handled appropriately. Costs associated with such unauthorized use may be charged to the offending Party, as may be all associated investigative costs.
- 11.9 <u>Use of Official Lines</u>. Except for non-toll calls necessary in the performance of their work, neither party shall use the telephones of the other Party on the BellSouth Premises. Charges for unauthorized telephone calls may be charged to the offending Party, as may be all associated investigative costs.
- 11.10 Accountability. Full compliance with the Security requirements of this section shall in no way limit the accountability of either Party to the other for the improper actions of its employees or agents.
- 11.11 BellSouth shall not use any information it collects in the course of implementing or operating security arrangements or other activities for marketing or any other purpose.
- 11.12 BellSouth shall exercise the same level of care it provides to itself to prevent harm or damage to AT&T, its employees, agents or end users, or their property. BellSouth agrees to take reasonable and prudent steps to ensure the adequate protection of AT&T property located within BellSouth Premises including, but not limited to:

- 11.12.1 Agreeing not to use card access readers and devices that use cards that are encoded identically or mechanized coded locks on external doors or on internal doors to spaces that house AT&T equipment.
- 11.12.2 Insure that the area that houses AT&T's equipment is adequately secured and monitored to prevent unauthorized entry.
- 11.12.3 Assuring that the physical security and the means of ingress and admission to spaces that house AT&T equipment or equipment enclosures are equal to or exceed those provided for BellSouth pursuant to BellSouth admissions practices.
- 11.12.4 Installing security studs in the hinge plates of doors having exposed hinges with removable pins if such leads to spaces that contain or house AT&T equipment or equipment enclosures.
- 11.12.5 Controlling access from passenger and freight elevators by continuous surveillance or by installing security partitions, security grills, locked gates or doors between elevator lobbies and spaces that contain or house AT&T equipment or equipment enclosures.
- 11.12.6 BellSouth will provide notification to designated personnel of an actual or attempted security breach of AT&T's Collocation Space, upon BellSouth discovery of such breach.

# 12 NOTIFICATION OF SERVICE AFFECTING ACTIVITY WITHIN THE BELLSOUTH PREMISES

12.1 BellSouth shall provide AT&T with written notice five (5) business days prior to those instances where BellSouth or its subcontractors may be performing non-emergency work that may directly affect the Collocation Space occupied by AT&T or that is directly related to AT&T circuits that support AT&T equipment. BellSouth will inform AT&T by telephone of any emergency-related activity that BellSouth or its subcontractors may be performing that may directly affect the Collocation Space occupied by AT&T or that is directly related to AT&T circuits that support AT&T equipment. Notification of any emergency-related activity shall be made as soon as practicable after BellSouth learns that such emergency activity is necessary but in no event longer than thirty (30) minutes after such time. To the extent that the Emergency Notification Process requires BellSouth to incur additional costs, AT&T shall reimburse BellSouth for such costs. The ACAC (Access Carrier Advocacy Center) shall be the single point of contact on all matters pertaining to the following areas:

Equipment or Central Office Engineering
Outside Plant Engineering
Physical & Logical Security
Provisioning
Maintenance
Billing
Operations
Site and Building Managers
Environmental and Safety

## 13 DESTRUCTION OF COLLOCATION SPACE

13.1 In the event a Collocation Space is wholly or partially damaged by fire. windstorm, tornado, flood or by similar causes to such an extent as to be rendered wholly unsuitable for AT&T's permitted use hereunder, then either Party may elect within ten (10) days after such damage, to terminate this Attachment, only with respect to the damaged Collocation Space, and if either Party shall so elect, by giving the other written notice of termination, both Parties shall stand released of and from further liability under the terms hereof. If a Collocation Space shall suffer only minor damage and shall not be rendered wholly unsuitable for AT&T's permitted use, or is damaged and the option to terminate is not exercised by either Party, BellSouth covenants and agrees to proceed promptly without expense to AT&T, except for improvements not the property of BellSouth, to repair the damage. BellSouth shall have a reasonable time within which to rebuild or make any repairs, and such rebuilding and repairing shall be subject to delays caused by storms, shortages of labor and materials, government regulations, strikes, walkouts, and causes beyond the control of BellSouth, which causes shall not be construed as limiting factors, but as exemplary only. AT&T may, at its own expense, accelerate the rebuild of its Collocation Space and equipment, provided however, that a BellSouth Certified Vendor is used and the necessary space preparation has been completed. Rebuild of equipment must be performed by a BellSouth Certified Vendor. If AT&T's acceleration of the project increases the cost of the project, then those additional charges will be incurred by AT&T. Where allowed and where practical, AT&T may erect a temporary facility while BellSouth rebuilds or makes repairs. In all cases where a damaged Collocation Space shall be rebuilt or repaired, AT&T shall be entitled to an equitable abatement of rent and other charges, depending upon the unsuitability of such damaged Collocation Space for AT&T's permitted use, until such Collocation Space is fully repaired and restored and AT&T's equipment installed therein (but in no event

later than thirty (30) days after the Collocation Space is fully repaired and restored). Where AT&T has placed an Adjacent Arrangement pursuant to Section 3.4 of this Attachment 4, AT&T shall have the sole responsibility to repair or replace said Adjacent Arrangement provided herein. Pursuant to this section, BellSouth will restore the associated services to the Adjacent Arrangement.

#### 14 EMINENT DOMAIN

14.1 If the whole of a Collocation Space or Adjacent Arrangement shall be taken by any public authority under the power of eminent domain, then this Attachment shall terminate only with respect to such taken Collocation Space or Adjacent Arrangement as of the day possession shall be taken by such public authority and rent and other charges for such taken Collocation Space or Adjacent Arrangement shall be paid up to that day with proportionate refund by BellSouth of such rent and charges as may have been paid in advance for a period subsequent to the date of the taking. If any part of the Collocation Space or Adjacent Arrangement shall be taken under eminent domain, BellSouth and AT&T shall each have the right to terminate this Attachment only with respect to such part of the Collocation Space or Adjacent Arrangement taken and declare the same null and void, by written notice of such intention to the other Party within ten (10) days after such taking.

#### 15 RELOCATION OF AT&T'S EQUIPMENT

15.1 Except as otherwise stated in this Attachment, BellSouth shall use its best efforts to prevent AT&T from having to relocate its equipment during the term of this Agreement. If AT&T, at BellSouth's request, agrees to relocate its equipment, then BellSouth shall reimburse AT&T for any and all costs reasonably associated with such relocation.

#### 16 NONEXCLUSIVITY

AT&T understands that this Attachment is not exclusive and that BellSouth may enter into similar agreements with other parties.

Assignment of space pursuant to all such agreements shall be determined by space availability and made on a first come, first served basis in accordance with the procedures established in this Attachment of obtaining Collocation Space.

# ENVIRONMENTAL AND SAFETY PRINCIPLES

The following principles provide basic guidance on environmental and safety issues when applying for and establishing Physical Collocation arrangements.

# 1. **GENERAL PRINCIPLES**

- 1.1 Compliance with Applicable Law. BellSouth and AT&T agree to comply with applicable federal, state, and local environmental and safety laws and regulations including U.S. Environmental Protection Agency (USEPA) regulations issued under the Clean Air Act (CAA), Clean Water Act (CWA), Resource Conservation and Recovery Act (RCRA), Comprehensive Environmental Response, Compensation and Liability Act (CERCLA), Superfund Amendments and Reauthorization Act (SARA), the Toxic Substances Control Act (TSCA), and OSHA regulations issued under the Occupational Safety and Health Act of 1970, as amended and NFPA and National Electrical Codes (NEC) and the NESC ("Applicable Laws"). Each Party shall notify the other if compliance inspections are conducted by regulatory agencies and/or citations are issued that relate to any aspect of this agreement.
- 1.2 <u>Notice</u>. BellSouth and AT&T shall provide notice to the other, including Material Safety Data Sheets (MSDSs), of known and recognized physical hazards or Hazardous Chemicals existing on site or brought on site. Each Party is required to provide specific notice for known potential Imminent Danger conditions. AT&T should contact 1-800-743-6737 for BellSouth MSDS sheets.
- 1.3 <u>Practices/Procedures</u>. BellSouth may make available additional environmental control procedures for AT&T to follow when working at a BellSouth Premises (See Section 2, below). These practices/procedures will represent the regular work practices required to be followed by the employees and contractors of BellSouth for environmental protection. AT&T will require its contractors, agents and others accessing the BellSouth Premises to comply with these practices. Section 2 lists the Environmental categories where BST practices should be followed by AT&T when operating in the BellSouth Premises.
- 1.4 <u>Environmental and Safety Inspections</u>. BellSouth reserves the right to inspect the AT&T space with proper notification. BellSouth reserves the right to stop any AT&T work operation that imposes Imminent Danger to the environment, employees or other persons in the area or Facility.
- 1.5 <u>Hazardous Materials Brought On Site</u>. Any hazardous materials brought into, used, stored or abandoned at the BellSouth Premises by AT&T are owned by AT&T. AT&T will indemnify BellSouth for claims, lawsuits or damages to persons or property caused by these materials. Without prior written BellSouth approval, no substantial new safety or environmental hazards can be created by AT&T or different hazardous materials used by AT&T at BellSouth Facility. AT&T must demonstrate adequate emergency response

capabilities for its materials used or remaining at the BellSouth Facility.

- 1.6 Spills and Releases. When contamination is discovered at a BellSouth Premises, the party discovering the condition must notify BellSouth. All Spills or Releases of regulated materials will immediately be reported by AT&T to BellSouth.
- 1.7 Coordinated Environmental Plans and Permits. BellSouth and AT&T will coordinate plans, permits or information required to be submitted to government agencies, such as emergency response plans, spill prevention control and countermeasures (SPCC) plans and community reporting. If fees are associated with filing, BellSouth and AT&T will develop a cost sharing procedure. If BellSouth's permit or EPA identification number must be used, AT&T must comply with all of BellSouth's permit conditions and environmental processes, including environmental "best management practices (BMP)" (see Section 2, below) and/or selection of BST disposition vendors and disposal sites.
- 1.8 Environmental and Safety Indemnification. BellSouth and AT&T shall indemnify, defend and hold harmless the other party from and against any claims (including, without limitation, third-party claims for personal injury or death or real or personal property damage), judgments, damages, (including direct and indirect damages, and punitive damages), penalties, fines, forfeitures, costs, liabilities, interest and losses arising in connection with the violation or alleged violation of any Applicable Law or contractual obligation or the presence or alleged presence of contamination arising out of the acts or omissions of the indemnifying party, its agents, contractors, or employees concerning its operations at the Facility.

#### 2. CATEGORIES FOR CONSIDERATION OF ENVIRONMENTAL ISSUES

When performing functions that fall under the following Environmental categories on BellSouth's Premises, AT&T agrees to comply with the applicable sections of the current issue of BellSouth's Environmental and Safety Methods and Procedures (M&Ps), incorporated herein by this reference. AT&T further agrees to cooperate with BellSouth to ensure that AT&T's employees, agents, and/or subcontractors are knowledgeable of and satisfy those provisions of BellSouth's Environmental M&Ps which apply to the specific Environmental function being performed by AT&T, its employees, agents and/or subcontractors.

The most current version of reference documentation must be requested from BellSouth.

# 2. <u>Categories for Consideration of Environmental Issues</u> (cont.)

ENVIRONMENTAL CATEGORIES	ENVIRONMENTAL ISSUES	ADDRESSED BY THE FOLLOWING DOCUMENTATION
Disposal of hazardous material or other regulated material (e.g., batteries, fluorescent tubes, solvents & cleaning materials)	Pollution liability insurance EVET approval of contractor	Std T&C 450 GU-BTEN-001BT, Chapter 4 Std T&C 660-3 GU-BTEN-001BT, Chapter 10
Emergency response	Hazmat/waste release/spill firesafety emergency	GU-BTEN-001BT, Chapter Building Emergency Operations Plan (EOP) (specific to Premises)
Contract labor/outsourcing for services with environmental implications to be performed on BellSouth Premises (e.g., disposition of hazardous material/waste; maintenance of storage tanks)	Performance of services in accordance with BST's environmental M&Ps Insurance	Std T&C 450 Std T&C 450-B (Contact E/S or your DEC/LDEC for copy of appropriate E/S M&Ps.) Std T&C 660
Transportation of hazardous material	Pollution liability insurance EVET approval of contractor	Std T&C 450 GU-BTEN-001BT, Chapter 4 Std T&C 660-3 GU-BTEN-001BT, Chapter 10
Maintenance/operations work which may produce a waste  Other maintenance work	Protection of BST employees and equipment	Std T&C 450 GU-BTEN-001BT, Chapter 10 29CFR 1910.147 29CFR 1910 Subpart O

Janitorial services	All waste removal and disposal must conform to all applicable federal, state and local regulations	P&SM Manager - Procurement GU-BTEN-001BT, Chapter 4, GU-BTEN-001BT, Chapter 3
	All HazMat & Waste Asbestos notification protection of BST employees	BSP 010-170-001BS (Hazcom)
Manhole cleaning	and equipment Pollution liability insurance	Std T&C 450
	Manhole entry requirements	Std T&C 660-3 BSP 620-145-011PR
	mainible entry requirements	Issue A, August 1996
	EVET approval of contractor	GU-BTEN-001BT, Chapter 10 RL9706008BT
Removing or disturbing building materials that may contain asbestos	Asbestos work practices	GU-BTEN-001BT, Chapter 3

# 3. <u>DEFINITIONS</u>

<u>Generator</u>. Under RCRA, the person whose act produces a Hazardous Waste, as defined in 40 CFR 261, or whose act first causes a Hazardous Waste to become subject to regulation. The Generator is legally responsible for the proper management and disposal of Hazardous Wastes in accordance with regulations.

<u>Hazardous Chemical</u>. As defined in the U.S. Occupational Safety and Health (OSHA) hazard communication standard (29 CFR 1910.1200), any chemical which is a health hazard or physical hazard.

<u>Hazardous Waste</u>. As defined in section 1004 of RCRA.

<u>Imminent Danger</u>. Any conditions or practices at a facility which are such that a danger exists which could reasonably be expected to cause immediate death or serious harm to people or immediate significant damage to the environment or natural resources.

Spill or Release. As defined in Section 101 of CERCLA.

# 4. ACRONYMS

<u>DEC/LDEC</u> - Department Environmental Coordinator/Local Department Environmental Coordinator

<u>GU-BTEN-001BT</u> - BellSouth Environmental Methods and Procedures

**EVET** - Environmental Vendor Evaluation Team

P&SM - Property & Services Management

Std. T&C - Standard Terms & Conditions

NESC - National Electrical Safety Codes

# THREE MONTH CLEC FORECAST

CLEC NAME	DATE
-----------	------

STATE	Central Office/City	CAGED Sq. Ft.	CAGELESS # Bays		FRAME TERMINATIONS	CLEC Provided BDFBAmps Load	BST Provided BDFBAmps Load	Heat Dissipation BTU/Hour	Entrance Facilities # sheaths & # fibers	Proposed Application Date	NOTES
			Standard Bays*	Non- Standard Bays**							

\*Standard bays are defined as racks, bays or cabinets, including equipment and cable, with measurements equal to or less than the following: Width - 26", Depth - 25". The standard height for all collocated equipment bays in BellSouth is 7' 0".

Notes: Forecast information will be used for no other purpose than collocation planning.

Forecast with application dates greater than 3 months from the date of submission will not guarantee the reservation of space in the office requested.

<sup>\*\*</sup> Any forecast for non-standard cageless bays must include an attachment describing the quantity and width and depth measurements.

Kentucky	Collocation	

																																7	7.7									PHYSICAL COLLOCATION	CATEGORY		
Collocation C	Collocation C	Collocation C	Collocation C	Collocation C	POT Bay Arra	Connect, per o	Connect, per	Connect, per	Connect, per	POT Bay Arra	РОТ Вау Апа	Physical Collo	or Stolen Key	Physical Colle	Lost or Stolen	Change, exist	Card Activation, per Card	System per College	Physical Collo	Physical Colle		Physical Collo	Physical Colle	Physical Collo	Physical Collo	Physical Collo		Physical Collo	Physical Collc Rate	Rate	Rate	Note 1 Physical Collo		Physical Collo	Physical Colle	Systems Modi	Systems Modi	per square ft.	Physical Collo	Physical Collo	Physical Colle		NOTE		
Collocation Cable Records - DS3, per T3TIE *	able Records - DS1, per T1TIE *	Collocation Cable Records - VG/DS0 Cable, per each 100	able Records - VG/DS0 Cable, per cable	Collocation Cable Records - per request *	POT Bay Arrangements prior to 6/1/99 - 4-Fiber Cross- Connect, per cross-connect	OT Bay Arrangements prior to 6/1/99 - 2-Fiber Cross- Connect, per cross-connect	Connect, per cross-connect	Connect, per cross-connect	Connect, per cross-connect	ingements prior to 6/1/99 - 4-Wire Cross-	POT Bay Arrangements prior to 6/1/99 - 2-Wire Cross-	cation - Space Availability Report per premises	or Stolen Key, per Key	Physical Collocation - Security Access - Initial Key, per Key	Card, per Card	Change, existing Access Card, per Card	n, per Card	System per Central Office  Physical Collocation - Security Access System - New Access	cation - Welded Wire Cage - Add" 50 Sq. Ft.	Physical Collocation - Welded Wire Cage - First 100 Sq. Ft.	100 Miles 100 Mi	Physical Collocation - 4-Fiber Cross-Connect	Physical Collocation - DS3 Cross-Connects	Physical Collocation - DS1 Cross-Connects	Physical Collocation - 4-Wire Cross-Connects	Physical Collocation - 2-Wire Cross-Connects		Physical Collocation - 277V, Three Phase Standby Power	Physical Collocation - 120V, Three Phase Standby Power Rate	Priysical Collocation - 240v, Single Phase Standoy Power	Control of the Charles of the Charle	Physical Collocation - 120V. Single Phase Standby Power	Physical Collocation - Power per Fused Amp	Physical Collocation - Cable Support Structure	Physical Collocation - Cable Installation	ification per Cage	fication per square ft Cageless	per square ft.  Physical Collocation - Space Preparation - Common	Physical Collocation - Space Preparation - C.O. Modification	Physical Collocation - Space Preparation - Firm Order	Physical Collocation - Application Fee - Subsequent		RATE ELEMENT		
_	- -	-	_	-																																							Indicator Zone		
CLO	CLO	OID	СГО	СГО	СГО	CLO	CLO	CLO	CLO	OEWINE,CEO	O O III VIII	СГО	CLO	CLO	CLO	CLO	CLO	CLO	CLO	CLO	0.0	CLO	CIO	CLO		DN,UDC,UAL, HL,UCL,UEQ	UEANL,UEA,U	013	CLO	CLO	CLO	CLO	OLO	CLO	010	CLO	CLO	CLO	CEC	010	CLO	00	BCS		
PE1C3	PE1C1	PE1CO	PR1CD	PE1CR	PE1B4	PE1B2	PE1PH	PE1PG	PE1PF	70	DE 10E	PE1SR	PE1AL	PE1AK	PE1AR	PE1AA	PE1A1	PE1AX	PE1CW	ת ה	DE 10/W	PE1F4	PE1P3	PE1P1	PE1P4			PE1FG	PE1FE	PE1FD	PE1FB	XXXXX	PE1PL	PE1PM	PE1BD PF1P.I	PE1SM	PE1SL	PE1SK	3	DE 10	PE1CA	DE 10 A	USOC		
					\$44.42	\$32.94	\$4.51	\$0.58	\$0.15	\$0.00	en 06						\$0.059	\$78.11	\$18.62	\$189.85	6100 05	\$6.75	\$19.15	\$1.51	\$0.075	\$0.037		\$38.65	\$16.74	\$11.16	\$5.58	\$8.77	\$7.68	\$20.14	\$8.20	\$112.11	\$3.30	\$2.38					Rec		
\$29.54	\$8.44	\$18.03	\$923.83	\$1,709.00								\$2,151.00	\$26.20	\$26.20	\$45.58	\$15.59	\$55.59								\$33.66								ICB		\$1,755.00				\$1,202.00	£1 202 00	\$3.135.00	e3 761 00	First	<b>I</b> _	7
\$29.54	\$8.44	\$18.03	\$923.83	\$1,166.00								\$2,151.00	\$26.20	\$26.20	\$45.58	\$15.59	\$55.59					\$51.18	\$38.62	\$39.90	\$31.70	\$31.78							ICB		\$1,755.00				\$1,202.00	£1 202 00	\$3,135.00	\$2.761.00	Add'l	Vonrecurring	KATES
																																											First Add'l	Nonrecurring Disconnect	_
																																											SOMEC	Svc Order Submitted Elec per LSR	
																																											SOMAN	Svc Order Submitted Manually per LSR	
																																											SOMAN	Ir Cha Sv Ele	OSSR
																																											SOMAN	Incremental Charge - Manual Svc Order vs. Electronic-Add'I	OSSRATES
																																											SOMAN	₩ O =	
																																											SOMAN	Incremental Charge - Manual Svc Order vs. C Electronic-Disc Add'l	

Kentucky	Collocation	ELSOUTH / ICG KALES

															ADJACENT COLLOCATION							CATEGORY			
Note 2		Note 1													CATION		Note 2					NOTE			
Co-Carrier Cross-Connect For arrangements in place prior to the effective date of this exhibit, the recurring charges as stated in this Exhibit 5 shall apply	For arrangements or augments requested pursuant to this Agreement, the recurring charges XXXXX as stated in this Exhibit 5 shall apply	48V DC Power For arrangements in place prior to the effective date of this exhibit, the recurring charges, PET PL as stated in this Exhibit 5 to the Agreement shall apply.	Adjacent Collocation - 277V, Three Phase Standby Power Rate per AC Breaker Amp	Adjacent Collocation - 120V, Three Phase Standby Power Rate per AC Breaker Amp	Adjacent Collocation - 240V, Single Phase Standby Power Rate per AC Breaker Amp	Adjacent Collocation - 120V, Single Phase Standby Power Rate per AC Breaker Amp	Adjacent Collocation - Application Fee	Adjacent Collocation - 4-Fiber Cross-Connect  Adjacent Collocation - 4-Fiber Cross-Connect	Adjacent Collocation - DS3 Cross-Connects	Adjacent Collocation - DS1 Cross-Connects	Adjacent Collocation - 4-Wire Cross-Connects	Adjacent Collocation - 2-Wire Cross-Connects	Adjacent Collocation - Electrical Facility Charge per Linear Ft.	Adjacent Collocation - Space Charge per Sq. Ft.	copper or coaxal cable support structure	Fiber Cable Support Structure	Co-Carrier Cross-Connect	Physical Collocation - Security Escort - Premium, per Half Hour	Physical Collocation - Security Escort - Overtime, per Half Hour	Physical Collocation - Security Escort - Basic, per Half Hour	ole, per cable record *	RATE ELEMENT			
																					-	Indicator	Interim		
			CTO	СГО	СГО	СГО	CLO	CLO	250	USL,CLO	UEA,UHL,UDL, UCL,CLO	СГО	СГО	СГО				СГО	CLO	СГО	CLO	Zone BCS			
			PE1FG	PE1FE	PE1FD	PE1FB	PE1JB	PE1F4	מולודט	PE1P1	L, PE1P4	П	PE1JC	PE1JA	70	PE1ES		PE1PT	PE1OT	PE1BT	PE1CB	USOC			_
			\$38.65	\$16.74	\$11.16	\$5.58		\$6.75	\$19.15	\$1.51	\$0.075	\$0.037	\$6.01	\$0.018								Rec			
							\$3,155.00	\$64.59	\$52.04	\$52.97	\$33.66	\$33.67			\$0.03	\$0.06		\$54.35	\$44.10	\$33.86	\$279.05	First	Nonrecurring		R.
								\$51.18	\$38.62	\$39.9	\$31.70	\$31.78						\$33.97	\$27.72	\$21.46	\$279.05	Add'l	urring		RATES
																						First	Nonrecurring Disconnect		
																						Add'I	rring		
																						SOMEC	Svc Order Submitted Elec per LSR		
																						SOMAN	Svc Order Submitted Manually per LSR		
																						SOMAN	Incremental Charge - Manual Svc Order vs. Electronic-1st		oss
																						SOMAN	Incremental incremental Charge - Manual Charge - Manual Svc Order vs. Svc Order vs. Electronic-Add¹l		OSS RATES
																						SOMAN	Incremental Charge - Manual Svc Order vs. Electronic-Disc E		
																						SOMAN	Incremental Charge - Manual Svc Order vs. Electronic-Disc Add'l		

# **Attachment 5**

Access to Numbers and Number Portability

# **TABLE OF CONTENTS**

1	NON-DISCRIMINATORY ACCESS TO TELEPHONE NUMBERS	3
2	PERMANENT NUMBER PORTABILITY	3
3	SERVICE PROVIDER NUMBER PORTABILITY	7
4	SPNP IMPLEMENTATION	7
5	LERG REASSIGNMENT	12
6	RATES	13
7	TRANSITION TO PERMANENT NUMBER PORTABILITY	13
Ex	chibit A, The Local Number Portability Ordering Guide for CLECs	
Ex	chibit B, Rates for Service Number Portability	

# ACCESS TO NUMBERS and NUMBER PORTABILITY

# 1 Non-Discriminatory Access to Telephone Numbers

- 1.1 During the term of this Agreement, TCG shall contact NeuStar for the assignment of numbering resources. In order to be assigned a Central Office Code, TCG will be required to complete the Central Office Code (NXX) Assignment Request and Confirmation Form (Code Request Form) in accordance with Industry Numbering Committee's Central Office Code (NXX) Assignment Guidelines (INC 95-0407-008).
- For the purposes of the resale of BellSouth's telecommunications services by TCG, BellSouth will provide TCG with on line access to telephone numbers for reservation on a first come first served basis. Such reservations of telephone numbers, on a pre-ordering basis shall be for a period of nine (9) days. TCG acknowledges that there may be instances where there is a shortage of telephone numbers in a particular Common Language Location Identifier Code ("CLLIC") and in such instances BellSouth may request that TCG cancel all or a portion of its reservations of numbers. TCG's consent to such request shall not be unreasonably withheld.
- Further, upon TCG request and for the purposes of the resale of BellSouth's telecommunications services by TCG, BellSouth will reserve up to 100 telephone numbers per CLLIC, for TCG's sole use. Such telephone number reservations shall be transmitted to TCG via electronic file transfer. Such reservations shall be valid for ninety (90) days from the reservation date. TCG acknowledges that there may be instances where there is a shortage of telephone numbers in a particular CLLIC and in such instances BellSouth shall use its best efforts to reserve for a ninety (90) day period a sufficient quantity for TCG's reasonable need in that particular CLLIC.

# 2 Permanent Number Portability

2.1 The FCC, the Commissions and industry forums have developed a permanent approach to providing service provider number portability and BellSouth is working to implement Permanent Number Portability ("PNP"). Both Parties agree to implement a permanent approach as developed and approved by the Commission, the FCC and industry forums. Consistent with the requirements to move to PNP, interim

Service Provider Number Portability ("SPNP") is available pursuant to Section 3 of this Attachment 5.

- 2.2 BellSouth and TCG will adhere to the process flows and cutover guidelines outlined in "The Local Number Portability Ordering Guide for CLECs," Issue 1b, dated October 10, 1999, attached as Exhibit A to this Attachment 5.
- 2.2.1 BellSouth and TCG will work cooperatively to implement changes to PNP process flows ordered by the FCC or as recommended by standard industry forums addressing PNP.
- 2.2.2 Both Parties shall cooperate in the process of porting numbers from one carrier to another so as to limit service outage for the ported subscriber. BellSouth will set LRN unconditional or 10-digit triggers where applicable which should ensure no interruption to the end user. Where triggers are set, BellSouth removes the ported number at the same time the trigger is removed.
- 2.2.3 For porting of numbers where triggers are not set, the Parties shall coordinate the porting of the number between service providers so as to minimize service interruptions to the end user.
- 2.2.4 BellSouth will provide ordering support for TCG's PNP requests Monday through Friday 8:00 AM until 8:00 PM EST. BellSouth normal hours of operation for provisioning support are defined in Attachment 7, incorporated herein by this reference. Ordering and provisioning support required by TCG outside of these hours will be considered outside of normal business hours and will be subject to overtime billing. For stand alone PNP where LRN unconditional or 10-digit triggers are set, TCG may port numbers during times that are supported by NPAC 24 hours a day 7 days a week. BellSouth will provide maintenance assistance to TCG 24 hours a day 7 days a week to resolve issues arising from the porting of numbers for problems isolated to the BellSouth network.
- 2.2.5 TCG will provide ordering support for BellSouth's PNP requests Monday through Friday, 8:00 a.m. until 5:00 p.m. MST.
- 2.2.6 Performance Measurements for BellSouth providing PNP are located in Attachment 9 to this Agreement, incorporated herein by this reference.
- 2.3 BellSouth will use best efforts to update switch translations, where necessary, in time frames that are consistent with the time frames BellSouth's end users experiences or as offered to other CLECs.

- 2.4 TCG may request deployment of PNP according to and pursuant to the rules and regulations set forth in 47 CFR § 52.23.
- 2.5 End User Line Charge. Recovery of charges associated with implementing PNP through a monthly charge assessed to end users has been authorized by the FCC. This end user line charge will be as filed in BellSouth's FCC Tariff No. 1 and will be billed to TCG where TCG is a subscriber to local switching or where TCG is a reseller of BellSouth telecommunications services. This charge will not be discounted.

# 2.6 LRN-LNP employs an "N-1" Query Methodology

- 2.6.1 For interlata or intralata toll calls the originating carrier will pass the call to the appropriate toll carrier who will perform the LNP query. In this situation, the toll carrier is the N-1 carrier.
- 2.6.2 For a local call to a ported number, BellSouth or TCG, as the originating carrier, will be the N-1 carrier. The N-1 carrier will perform an external database query and pass the call to the appropriate terminating carrier.
- 2.6.3 For local calls to an NXX in which at least one number has been ported via LRN-PNP, the Party that owns the originating switch shall query an LRN-PNP database as soon as the call reaches the first LRN-PNP-capable switch in the call path. The Party that owns the originating switch shall query on a local call to an NXX in which at least one number has been ported via LRN-PNP prior to any attempts to route the call to any other switch. Prior to the first number in an NXX being ported via LRN-PNP, neither Party will charge a query charge to the other Party when the other Party is the N-1 carrier.
- A Party shall be charged for an LRN-PNP query by the other Party only if the Party to be charged is the N-1 carrier and it was obligated to perform the LRN-PNP query but failed to do so. Parties are not obligated to perform the LNP-PNP query prior to the first port in an NXX.
- 2.6.5 On calls originating from a Party's network, the Party will populate, in the SS7 Initial Address Message, if technically feasible, the Jurisdiction Information Parameter ("JIP") with the first six digits of the ten digit Location Routing Number ("LRN") in accordance with the applicable industry technical standards.

# 2.7 **SMS Administration**

2.7.1 TCG and BellSouth will adhere to the Number Portability
Administration Center ("NPAC") Service Management System ("SMS")
Functional Requirements Specification ("FRS") as described in the
NANC-FRS-Number Portability Administration Center–SMS,
Version 1.1, dated May 5, 1997, as required in FCC Order No. 97-289,
released August 18, 1997, or as further required by the FCC in future
proceedings.

# 2.8 Project Management Guidelines for PNP

- 2.8.1 BellSouth will project manage a PNP order from TCG if it meets one or more of the following criteria:
  - 51 + telephone numbers on basic service;
  - 15 + loops;
  - telephone numbers associated with a complex class of service.
- 2.8.2 As used herein, the term "Project Manage" means that the Parties shall negotiate implementation details, including but not limited to, due dates, cut-over intervals and times, coordination of technical resources and completion notices.

#### 2.9 Excluded Numbers

2.9.1 Neither Party shall be required to provide number portability for excluded numbers (e.g., 500 and 900 NPAs, 950 and 976 NXX number services, and others as excluded by FCC rulings issued from time to time) under this Agreement.

# 2.10 Mass Calling Numbers/Choke Networks

2.10.1 Mass Call Numbers will not be ported with LRN (i.e., there will be no database queries made for mass call number NXX's associated with choke networks). Until the FCC has adopted a standard for porting mass call numbers, the Parties will work cooperatively with each other to direct calls to the mass calling network using arrangements that are economical and efficient for both Parties.

# 2.11 Operator Services, Line Information Database ("LIDB") and Directory Assistance

2.11.1 If Operator Services, LIDB and Directory Assistance services are provided pursuant to this Agreement, they shall also apply when PNP is in place.

2.12 If Integrated Services Digital Network User Part ("ISUP") signaling is used, BellSouth and TCG shall provide, if technically feasible, the Jurisdiction Information Parameter ("JIP") in the SS7 Initial Address Message ("IAM") in accordance with applicable industry standard technical references.

# 2.13 Porting of PNP DID Block Numbers

BellSouth and TCG shall offer number portability to customers for any portion of an existing DID block without being required to port the entire block of DID numbers. BellSouth and TCG shall permit end users who port a portion of DID numbers to retain DID service on the remaining portion of the DID numbers. Porting a portion of a range of DID numbers can be provided by BellSouth pursuant to its General Subscriber Services Tariff. The lines remaining with BellSouth will be billed to BellSouth end users at the applicable tariffed rates or consistent with BellSouth pricing guidelines.

# 3 Service Provider Number Portability

- 3.1 <u>Definition</u>. Until the industry-wide permanent solution is implemented in an end office, BellSouth shall provide Service Provider Number Portability ("SPNP"). SPNP is an interim service arrangement whereby an end user who switches subscription of his local exchange service from BellSouth to a CLEC, or vice versa, is permitted to retain the use of his existing assigned telephone number, provided that the end user remains at the same location for his local exchange service or changes locations and service providers but stays within the same serving wire center of his existing number.
- 3.2 <u>Methods of Providing Number Portability</u>. SPNP is available on a per telephone number basis through either remote call forwarding ("SPNP-RCF"), LERG reassignments (SPNP-LERG), direct inward dialing trunks (SPNP-DID), or route indexing (SPNP-RI) at the election of the Party requesting SPNP.

# 4 SPNP Implementation

4.1 SPNP is available only where TCG or BellSouth is currently providing, or will begin providing concurrent with provision of SPNP, basic local exchange service to the affected end user. SPNP for a particular telephone number is available only from the central office originally providing local exchange service to the end user. SPNP for a particular assigned telephone number will be disconnected when any end user, Commission, BellSouth, or CLEC initiated activity (e.g., a change in exchange boundaries) would normally result in a telephone

number change had the end user retained his initial local exchange service.

- 4.2 Signaling Requirements. SS7 Signaling is required for the provision of SPNP services. SPNP-DID is available from BellSouth on a per DS0, DS1, or DS3 basis.
- 4.3 The calling party shall be responsible for payment of the applicable charges for sent-paid calls to the SPNP number. For collect, third-party, or other operator-assisted non-sent paid calls to the ported telephone number, BellSouth or the CLEC shall be responsible for the payment of charges under the same terms and conditions for which the end user would have been liable for those charges. Either Party may request that the other block collect and third company non-sent paid calls to the SPNP-assigned telephone number. If a Party does not request blocking, the other Party will provide itemized local usage detail for the billing of non-sent paid calls an individual end user account level. The billable detail will be delivered to the requesting Party pursuant to the terms and conditions contained within Attachment 6, incorporated herein by this reference.
- 4.4 Each Party shall be responsible for obtaining authorization from the end user for the handling of the disconnection of the end user's service, the provision of new local service and the provision of SPNP services. Each Party shall be responsible for coordinating the provision of service with the other to assure that its switch is capable of accepting SPNP ported traffic. Each Party shall be responsible for providing equipment and facilities that are compatible with the other's service parameters, interfaces, equipment and facilities and shall be required to provide sufficient terminating facilities and services at the terminating end of an SPNP call to adequately handle all traffic to that location and shall be solely responsible to ensure that its facilities, equipment and services do not interfere with or impair any facility. equipment, or service of the other Party or any of its end users. In the event that either Party determines in its reasonable judgment that the other Party will likely impair or is impairing, or interfering with any equipment, facility or service or any of its end users, that Party may either refuse to provide SPNP service or may terminate SPNP service to the other Party after providing appropriate notice.
- 4.5 Each Party shall be responsible for providing an appropriate intercept announcement service for any telephone numbers subscribed to SPNP services for which it is not presently providing local exchange service or terminating to an end user. Where either Party chooses to disconnect or terminate any SPNP service, that Party shall be

- responsible for designating the preferred standard type of announcement to be provided.
- 4.6 Each Party shall be the other Party's single point of contact for all repair calls on behalf of each Party's end user. Each Party reserves the right to contact the other Party's customers if deemed necessary for maintenance purposes.
- 4.7 Neither Party shall be responsible for adverse effects on any service, facility or equipment from the use of SPNP services. End-to-end transmission characteristics may vary depending on the distance and routing necessary to complete calls over SPNP facilities and the fact that another carrier is involved in the provisioning of service. Therefore, end-to-end transmission characteristics cannot be specified by either Party for such calls. Neither Party shall be responsible to the other if any necessary change in protection criteria or in any of the facilities, operation, or procedures of either renders any facilities provided by the other Party obsolete or renders necessary modification of the other Party's equipment.
- 4.8 For terminating IXC traffic ported to either Party which requires use of either Party's tandem switching, the tandem provider will bill the IXC tandem switching, the interconnection charge, and a portion of the transport, and the other Party will bill the IXC local switching, the carrier common line and a portion of the transport. If the tandem provider is unable to provide the necessary access records to permit the other Party to bill the IXC directly for terminating access to ported numbers, then the tandem provider will bill the IXC full terminating switched access charges at the tandem provider's rate and will compensate the other Party at the tandem Party's tariff rates. If an intraLATA toll call is delivered, the delivering Party will pay terminating access rates to the other Party. This subsection does not apply in cases where SPNP-DID is utilized for number portability.
- 4.9 If SPNP is deployed by either Party and prior to conversion to PNP:
- 4.9.1 If requested by either Party, the other Party shall provide Emergency Interrupt ("EI") trunks to the requesting Party's End Office for Busy Line Verification/Busy Line Interrupt ("BLV/BLI") call requests for lines that terminate at the requesting Party's End Office;
- 4.9.2 When a BLV/BLI request for a ported number is directed to one Party's operator and the query is not successful (i.e., the request yields an abnormal result), the operator shall confirm whether the number has been ported and shall direct the request to the appropriate operator;

- 4.9.3 BellSouth shall remove from its LIDB all existing BellSouth issued Telephone Line Number ("TLN")-based card numbers when a customer ports its number to the TCG;
- 4.9.4 Where BellSouth has control of directory listings and/or directory assistance for NXX codes containing ported numbers, BellSouth shall process the requests for directory listings and Directory Assistance entries as specified by TCG on the appropriate service request.
- 4.9.5 TCG shall have the right to use the existing BellSouth 911 infrastructure for all 911 capabilities. With respect to 911 service associated with ported numbers under SPNP, the Parties agree that all ported numbers will remain in the Public Service Answering Points ("PSAP") routing databases. When remote call forwarding ("RCF") is used, both the ported numbers and shadow numbers for a Party's ported subscribers shall be stored in PSAP databases. Either Party shall have the right to verify the accuracy of the information in the PSAP databases.
- 4.9.6 Cut-over intervals for SPNP provided to TCG end users will be at parity with the intervals experienced by BellSouth end users, BellSouth itself, or any other CLEC, in accordance with the Performance Measurements in Attachment 9, incorporated herein by this reference.
- 4.10 SPNP-RCF, as contemplated by this Attachment 5, is a telecommunications service whereby a call dialed to an SPNP-RCF equipped telephone number is automatically forwarded to an assigned seven- or ten- digit telephone number within the local calling area as defined in BellSouth's General Subscriber Services Tariff. The forwarded-to number shall be specified by TCG or BellSouth, as appropriate. The forwarding company will provide identification of the originating telephone number, via SS7 signaling, to the receiving Party. Identification of the originating telephone number to the SPNP-RCF end user cannot be guaranteed. SPNP-RCF provides a single call path for the forwarding of no more than one simultaneous call to the receiving Party's specified forwarded-to number. Additional call paths are available and rates are set forth in Exhibit B.
- 4.11 SPNP-DID service, as contemplated by this Attachment 5, provides trunk side access to end office switches for direct inward dialing to the other company's premises equipment from the telecommunications network to lines associated with the other company's switching equipment and must be provided on all trunks in a group arranged for inward service.

- 4.11.1 A SPNP-DID trunk termination charge, provided with SS7 Signaling only, applies for each trunk voice grade equivalent. In addition, direct facilities are required from the end office where a ported number resides to the end office serving the ported end user customer. The rates for a switched local channel and switched dedicated transport apply as contained in BellSouth's Intrastate Access Services tariff, as said tariff is amended from time to time. Transport mileage will be calculated as the airline distance between the end office where the number is ported and the Point of Interface ("POI") using the V&H coordinate method.
- 4.11.2 SPNP-DID must be established with a minimum configuration of two channels and one unassigned telephone number per switch, per arrangement for control purposes.
- 4.11.3 Transport facilities arranged for SPNP-DID may not be mixed with any other type of trunk group, with no outgoing calls placed over said facilities.
- 4.11.4 SPNP-DID will be provided only where such facilities are available and where the switching equipment of the ordering company is properly equipped.
- 4.11.5 Where SPNP-DID service is required from more than one wire center or from separate trunk groups within the same wire center, such service provided from each wire center or each trunk group within the same wire center shall be considered a separate service.
- 4.11.6 Only customer-dialed sent-paid calls will be completed to the first number of a SPNP-DID number group; however, there are no restrictions on calls completed to other numbers of a SPNP-DID number group.
- 4.11.7 Interface group arrangements provided for terminating the switched transport at the Party's terminal location are as set forth in BellSouth's Intrastate Access Services Tariff, § E6.1.3.A as amended from time to time.
- 4.11.8 BellSouth and TCG shall offer number portability to customers for any portion of existing DID block without being required to port the entire block of DID numbers. BellSouth and TCG shall permit end users who port a portion of DID numbers to retain DID service on the remaining portion of the DID numbers. Porting a portion of a range of DID numbers can be provided by BellSouth pursuant to its General Subscriber Services Tariff. The lines remaining with BellSouth will be

billed to BellSouth's end users at the applicable tariffed rates or consistent with BellSouth pricing guidelines.

4.11.9 SPNP-DID is available from BellSouth on a per DS1 or DS3 basis.

Where SPNP-DID is technically feasible and is provided on a DS1 or a DS3 basis, the applicable rates are set forth in Exhibit B to this Attachment 5.

# 4.12 Route Indexing

- 4.12.1 Route Indexing ("RI") may take two forms: Route Index-Portability Hub ("RI-PH") or Directory Number-Route Index ("DN-RI").
- 4.12.2 RI-PH will route a dialed call to the first Party's (Party A's) switch associated with the NXX of the dialed number. Party A's switch shall then insert a prefix onto the dialed number which identifies how the call is to be routed to the other Party (Party B) as the local service provider. The prefixed dialed number is transmitted to Party A's tandem switch to which the Party B is connected. The prefix is removed by the operation of the tandem switch and the dialed number is routed to Party B's switch so the routing of the call can be completed by Party B.
- 4.12.3 DN-RI is a form of RI-PH that requires direct trunking from BellSouth's switch where the ported number was originally assigned to the TCG switch where the number has been ported. The BellSouth switch shall send without a prefix the originally dialed number to TCG's switch.
- 4.12.4 BellSouth shall provide RI-PH or DN-RI on an individual telephone number basis, as the other Party designates. Where technically feasible, TCG may designate both methods so that calls to ported numbers are first directed to TCG's switch over direct trunks but may overflow to tandem trunks if all trunks in the direct group are occupied.
- 4.12.5 For both RI-PH and DN-RI the trunks used may, at TCG's option, be the same as those used for exchange of other local traffic with the other Party if technically feasible. At either Party's option, the trunks shall employ SS7 or in band signaling and may be one way or two way.

# 5 LERG Reassignment

5.1 BellSouth and TCG will mutually agree, on a case by case basis, when an entire NXX is to be reassigned using LERG reassignment. Both parties will work cooperatively to coordinate and complete the transfer

prior to the date on which LERG changes become effective using processes and intervals agreed to by both Parties.

## 6 Rates

- Rates for SPNP are set out in Exhibit B to this Attachment 5, incorporated herein by this reference. If no rate is identified in this Agreement, the rate for the specific service or function will be negotiated by the Parties upon request by either Party.
- Rates for the interfaces to access Operations Support Systems functions shall be as set forth in Exhibit B of Attachment 2, incorporated herein by this reference.

# 7 Transition to Permanent Number Portability

7.1 Once PNP is implemented in an end office, with advance written notice, both Parties must withdraw their SPNP offerings. The transition from existing SPNP arrangements to PNP shall occur within one hundred twenty (120) days from the date PNP is implemented in the end office serving the telephone number. Neither Party shall charge the other Party for conversion from SPNP to PNP. The Parties shall comply with any SPNP/PNP transition processes established by the FCC and State commissions and appropriate industry number portability work groups.

Attachment	5
Exhibit	Α

**Local Number Portability Ordering Guide for CLECs** 

# Local Number Portability Ordering Guide for CLECs

**Network & Carrier Services** 

Issue 1b, October 1999

# Copyright

October 1999

© BellSouth Telecommunications

**Table of Contents** 

# **Contents**

Subj	ect	Page
Intro	Purpose	<b>v</b> v
1. 1.1 1.2 1.3	Introduction to Local Number Portability  Description of LNP  Network Provisioning for Local Number Portability  LNP Order Status	<b>1</b> 1 1 3
2. 2.1 2.2 2.2.1	LNP Order Process Flows          High Level LNP Order Process Flow and Narrative          Detailed LNP Order Process Flow and Narrative          LNP Order Process - Port Out and Port Out with Loop	<b>5</b> 5 7 8
3.1 3.1.1 3.2 3.2.1	Detailed Supplement (SUP) LSR Process Flow and Narrative	<b>17</b> 17 17 18 19
<b>4.</b> 4.1 4.2 4.3 4.4 4.4.1	Requirements for LNP Ordering  Requirements for LNP Ordering  Local Number Portability Rules  Required Forms  Minimum Required Fields for Faxed LNP Orders  LSR Minimal Required Fields for Faxed Orders (LNP Port-out With or Without Loop)	23 23 24 26 28
4.4.2 4.4.3 4.4.4 4.5 4.6 4.7	Faxed End User Information Form Fields	32 33 34 36 36 37
5.1 5.2 5.3 5.4 5.5	Critical Success Factors for LNP Ordering  Pre-Order Information  LSR Order Forms for LNP  Supplemental LSRs  Clarifications  Standard Intervals  NPAC Communication	39 39 39 40 40 40

# **Local Number Portability Ordering Guide** for CLECs

CG-LNCL-001

# **Table of Contents**

# Issue 1b, October 1999

5.7	E911 Lock Down	41
<b>6.</b> 6.1 6.2	System Interfaces	<b>43</b> 43 43
7.	Frequently Asked Questions	47
7.1	General	47
7.2	Ordering Options	48
7.3	LSR Error Notices	48
7.4	Due Dates	49
7.5	NPAC Communication	49
<b>8.</b> 8.1	LNP Ordering Checklist	<b>51</b> 51
<b>9.</b> 9.1	Glossary of LNP Terms	<b>53</b>

# Introduction

# **Purpose**

This document contains information on Local Number Portability for CLECs interested in ordering this service from BellSouth. The Guide is intended to increase the CLEC's understanding of LNP Order Process at BellSouth; to provide guidelines for LSR completion; and to offer information on critical success factors for LSR submission.

This guide is intended to be used as a supplement to, not a replacement for, the **BellSouth Ordering Guide for CLECs** and the **LEO Implementation Guide**, which are available on-line through the BellSouth Interconnection website at: http://www.interconnection.bellsouth.com/guides/guides.html

# Information resources reviewed for this guide include, but are not limited to:

- BellSouth CLEC Interconnections Web Site
- BellSouth Interconnection Services Ordering Guide for CLECs
- BellSouth LNP Documentation
- North American Numbering Council (NANC) Architecture and Administrative Plan for Local Number Portability
- North American Numbering Council (NANC) Inter-Service Provider LNP Operations Flows
- www.fcc.gov
- www.npac.com/home.htm
- www.ported.com

## **Version Information**

**Table A Revision History** 

Chapter	Action Request #	Date/Issue	Description
Various	N/A	October 1999/ 1b	General Revision
Various	N / A	April 2, 1999 / 1a	General Revisions
All	N / A	March, 1999 / 1	First Issue

<b>Local Number Portability Ordering Guide</b> for CLECs	CG-LNCL-001	
	Issue 1b, October 1999	

# 1. Introduction to Local Number Portability

# 1.1 Description of LNP

#### Local Service Provider Portability

Local Number Portability (LNP) is a part of local competition that provides end users with the ability to retain their phone numbers when they change their Local Service Provider.

Phase	Description
	Allows customers to keep their current telephone number(s) if they chose to switch from their current Local Service Provider to another.

The Telecommunications Act of 1996 requires BellSouth to provide a mechanism for customers to retain their current telephone numbers when they change their Local Service Provider.

Orders of the FCC pursuant to the Telecommunications Act of 1996 provide deadlines for implementing Local Service Provider Portability (SPP) in the top 100 metropolitan areas in the United States. The BellSouth territory includes 21 of the top 100 metropolitan areas. To learn more about BellSouth's implementation schedule plan , please visit us at:

**Note:** http://g8058183.ga.bst.bls.com/ibu/files/infra\_lnp/LNP/LNPtrack.xls

# 1.2 Network Provisioning for Local Number Portability

**Interim Number Portability (INP)** is a temporary solution for porting numbers which involves two telephone numbers to route calls to the serving wire center using one of the following methods:

- Remote Call Forwarding
- Direct Inward Dialing
- Route Index Hubbing

**Local Number Portability (LNP)** is the long range solution for Service Provider Portability (SPP) and includes the following characteristics:

- uses only one telephone number.
- requires significant network architecture hardware and software upgrades.
- uses the Advanced Intelligent Network (AIN).
- requires new routing methodology to send calls to the wire center of the company currently providing the local service.

Issue 1b, October 1999

**Note:** All calls to a port eligible NPA NXX will route using the AIN to look up the correct routing information (LRN) for the telephone number.

The LNP Gateway (LNP GW) is a major link in the LNP process for BellSouth since it provides both internal and external communications with various interfaces and processes, including:

- linking BellSouth to the Number Portability Administration Center (NPAC).
- allowing for inter-company communications between BellSouth and the CLECs for electronic ordering.
- providing interface between NPAC and AIN SMS for LNP routing processes.

The **Number Portability Administration Center (NPAC)** is a neutral third party organization that oversees the porting of telephone numbers for Local Number Portability. The NPAC maintains and communicates LNP-related data including

- Old Service Provider ID (OCN)
- New Service Provider ID (OCN)
- Local Routing Number (LRN)
- Due Dates
- CLASS-DPC
- CLASS-SSN
- LIDB-DPC
- LIDB-SSN
- CNAM-DPC
- CNAM-SSN
- ISVM-DPC
- ISVM-SSN

The BellSouth LNP Gateway must communicate with the NPAC as to whether numbers are porting out or porting in. The messages sent to and from the NPAC are called Subscription Versions (SVs). Subscription Versions are the messages that flow through the NPAC to provide information for routing calls to ported numbers. The SV can only contain one telephone number (TN), which means that one LSR may have many TNs and SVs associated with it.

#### LSRs for INP

LSRs requesting Interim Number Portability (INP) will not be accepted with due dates by BellSouth after the completion for each phase. If the due date is between ready to port and completion date, the CLEC may request INP or LNP.

Issue 1b, October 1999

#### 1.3 LNP Order Status

#### Online Order Status Information For Faxed LSR's

CLEC PON Status Reports for faxed LNP LSRs are now available via BellSouth's website at **https://clec.bellsouth.com**. This report is located in the same location as your company's measurement reports. The information can be found as report number 00 (PON Report) on the CLEC reports page.

The report will provide status for all orders tracked into BellSouth's Local Order Number (LON) systems for the most recent 31 days. The report is CLEC specific. This will answer the majority of questions CLECs have about orders that have been submitted.

Each CLEC will be required to have a specific login and password to access these reports. The application for this report is also found on the web. Once the form is completed, it should be sent to the account team for processing.

#### EDI/TAG POS and CN

Users submitting LSR's through EDI or TAG receive Pending Order Statuses (POS) and Jeopardy Notifications back through the return path for these systems. Completion notification (CN) is sent when all service orders associated with the LSR are complete.

Local Number Portability Ordering Guide for CLECs	CG-LNCL-001	
IOI CLECS	Issue 1b, October 1999	
	,	

# 2. LNP Order Process Flows

# 2.1 High Level LNP Order Process Flow and Narrative

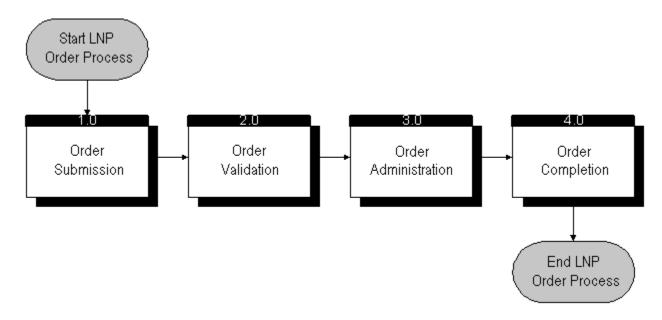


Figure 1 High Level LNP Order Process Flow

Step	Action
1.0 Order Submission:	CLEC sends LNP LSR to BellSouth LCSC via fax, EDI, or TAG.
2.0 Order Validation:	BellSouth validates CLEC LSR for errors, and requests clarification when necessary.

**LNP Order Process Flows** 

Issue 1b, October 1999

Step	Action
3.0 Order Administration:	BellSouth sends FOC to CLEC if clarification is not needed. CLEC receives FOC and immediately sends Create SV to NPAC. BellSouth then sends Concur SV to NPAC. The CLEC sends the Activate SV to NPAC on the Due Date, porting the number.
4.0 Order Completion:	BellSouth completes the Disconnect order and sends E911 Unlock message to SCC. CLEC sends E911 Migrate message to SCC.

#### 2.2 Detailed LNP Order Process Flow and Narrative

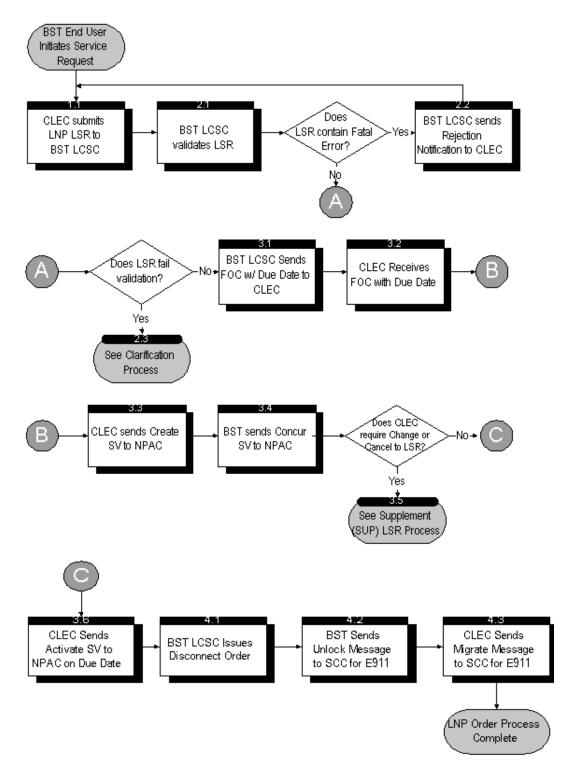


Figure 2 Detailed LNP Order Process Flow

#### 2.2.1 LNP Order Process - Port Out and Port Out with Loop

#### 1.0 Order Submission

**LNP Order Process Flows** 

1.1

Step	Action
Process Step	CLEC sends LNP LSR to BST LCSC via fax, EDI or TAG
Predecessor	Bell South End User initiates LNP Request with CLEC
Input	End-user CSR; BellSouth Ordering Guide for CLECs; order forms; BellSouth Standard Interval information; BellSouth LNP Ordering Checklist (Section 8.0 of BellSouth LNP Ordering Guide for CLECs)
Output	BellSouth LCSC receives paper copy LSR via fax server OR digital LSR for EDI or TAG orders
Key Interface	Fax; EDI; TAG
Notes	LSR format defined by OBF
2.0 Order Validation	

Step	Action
Process Step	BST LCSC validates LSR
Predecessor	CLEC submission of LSR
Input	CLEC LSR
Output	Validated LSR

Step	Action
Key Interface	BellSouth LNP-Gateway
Notes	CLECs may access pre-order support using a web browser and the <b>LENS</b> interface. Use the Inquiry function to confirm the accuracy of customer record information, address, etc.
Decision Point	
Step	Action
Process Step	Does LSR contain Fatal Error*?
If YES:	Proceed to 2.2 "BST LCSC sends Rejection Notification to CLEC"
If NO:	Proceed to Decision Point "Does LSR fail validation?"
Notes	*Fatal Reject errors include missing required fields, duplicate PON, and invalid entries.
2.2	
Step	Action
Process Step	BST LCSC sends Rejection Notification to CLEC
Predecessor	CLEC LNP LSR contains fatal errors (e.g., missing fields, duplicate PON, invalid entries)
Input	Rejected LSR
Output	Notification of fatal errors sent to CLEC
Key Interface	Fax, EDI, TAG, BellSouth LNP-Gateway
Notes	Fatal reject notices for EDI or TAG orders will be transmitted electronically via EDI or TAG. Fatal reject notices for faxed orders will be transmitted via fax.

#### **LNP Order Process Flows**

Issue 1b, October 1999

### **Decision Point**

Step	Action
Process Step	Does LSR fail validation?
If YES:	Proceed to 2.3 "Clarification Process"
If NO:	Proceed to 3.1 "BellSouth LCSC Sends FOC with Due Date to CLEC"
2.3 See Clarification Process	
3.0 Order Administration	

Step	Action
Process Step	BST LCSC Sends FOC with Due Date to CLEC
Predecessor	CLEC LSR passes BellSouth LNP Gateway validation.
Input	Valid LSR
Output	FOC is sent to CLEC via EDI, TAG, or fax; BellSouth LCSC issues 10 digit trigger order if applicable
Key Interface	EDI; TAG; fax; BellSouth LNP Gateway
Notes	"Trigger" may not be applicable for all types of service. See Local Number Portability Rules in section 4.0 for more details.

### Local Number Portability Ordering Guide for CLECs LNP Order Process Flows

### Issue 1b, October 1999

Step	Action
Process Step	<b>CLEC receives FOC with Due Date</b>
Predecessor	BellSouth LCSC sends CLEC FOC via fax, EDI, or TAG
Input	Valid LSR with FOC
Output	CLEC receives FOC with Due Date
Key Interface	Fax; EDI; TAG
3.3	
Step	Action
Process Step	CLEC sends Create SV to NPAC with Due Date on
•	FOC and Time set to 00:00
Predecessor	
•	FOC and Time set to 00:00
Predecessor	FOC and Time set to 00:00 FOC received by CLEC
Predecessor Input	FOC and Time set to 00:00  FOC received by CLEC  FOC with Due Date sent by BellSouth LCSC  NPAC notifies BellSouth LCSC that CLEC has sent

**LNP Order Process Flows** 

### Issue 1b, October 1999

3.4

Step	Action
Process Step	BST LCSC sends Concur SV to NPAC with Due Date on FOC and Time set to 00:00
Predecessor	BellSouth receives notification of Create SV from NPAC
Input	Create SV sent by CLEC to NPAC
Output	NPAC notifies CLEC that Concur SV has been sent by BellSouth
Key Interface	NPAC - Service Order Administration (SOA); BellSouth LNP Gateway
Notes	BellSouth LCSC has <u>18 hours</u> after Create SV to send Concur SV to NPAC.
Decision Point	
Step	Action
Process Step	Does CLEC require Change* or Cancel to Original LSR?
If YES:	Proceed to 3.5 "Supplement (SUP) LSR Process"
If NO:	Proceed to 3.6 "CLEC sends Activate SV to NPAC with Due Date on FOC"
Notes	*Change to original LSR includes: Due Date change; Add/Remove TNs
3.5 See Supplement (SUP) LSR Process	

See Supplement (SUP) LSR Process

#### CG-LNCL-001

### Local Number Portability Ordering Guide for CLECs LNP Order Process Flows

### Issue 1b, October 1999

3.6

Step	Action
Process Step	CLEC Sends Activate SV to NPAC on Due Date on FOC
Predecessor	BellSouth LCSC sends Concur SV to NPAC
Input	CLEC receives Concur SV from NPAC
Output	NPAC receives Activate SV from CLEC on Due Date on FOC
Key Interface	NPAC - Service Management System (SMS); BellSouth LNP Gateway
Notes	BellSouth is no longer responsible for customer after CLEC sends Activate SV to port the number. Activate SV should be sent for <u>all</u> telephone numbers on the LSR.
4001.0.14	

### 4.0 Order Completion

Step	Action
Process Step	BST LCSC Issues Disconnect Order
Predecessor	CLEC sends Activate SV to port number.
Input	NPAC notification of CLEC Activate SV sent to BellSouth
Output	Disconnect service orders issued by BellSouth LCSC

<b>LNP</b>	Order	<b>Process</b>	<b>Flows</b>
------------	-------	----------------	--------------

Step	Action
Key Interface	NPAC - Service Management System (SMS); BellSouth LNP Gateway
Notes	Following this point, questions regarding maintenance & repair should go to the UNE Center.  LCSC will not issue disconnect until the Activate SV is received for <u>all</u> telephone numbers on LSR.
4.2	
Step	Action
Process Step	BST sends Unlock Message to SCC for E911
Predecessor	BellSouth completes Disconnect service order
Input	Disconnect service order
Output	SCC receives BellSouth's Unlock message
Key Interface	SCC
Notes	BellSouth will not send the Unlock message to SCC before the Disconnect service order is complete. BellSouth will not send the Unlock message for E911 until Activate SV is received for <u>all</u> telephone numbers on LSR.
4.3	
Step	Action
Process Step	CLEC Sends Migrate Message to SCC for E911
Predecessor	BellSouth Unlock message has been received by E911 SCC
Input	BellSouth Unlock message

**LNP Order Process Flows** 

### Issue 1b, October 1999

Step	Action
Output	E911 record locked
Key Interface	SCC
Notes	If CLEC Migrate (Lock) message makes it to SCC before BellSouth's Unlock Message, then the CLEC message goes on an error report.  BellSouth will not send Unlock message to SCC until CLEC has sent Activate SVs to NPAC for <u>all</u> telephone numbers on LSR.

<b>Local Number Portability Ordering Guide</b> for CLECs	CG-LNCL-001
	Issue 1b, October 1999

## 3. LNP Clarification and Supplement (SUP) LSR Process Flows

#### 3.1 Detailed LNP Clarification Process Flow and Narrative

#### Clarifications

Any LSR will be returned to the CLEC for clarification when BellSouth is not able to issue the orders requested due to:

- incomplete information
- incorrect information
- conflicting information

For faxed requests, clarifications will be sent via fax. Clarifications for EDI or TAG orders are sent via EDI or TAG. The CLEC has 10 business days to respond to the request for clarification by submitting a supplemental LSR. (SUP)\* If no response is received, the LSR will be canceled on the eleventh day. If canceled by BellSouth, a new LSR (PON) must be submitted.

Note: \* SUP LSRs must be sent using the same ordering method as the original LSR (i.e., Fax, EDI, TAG)

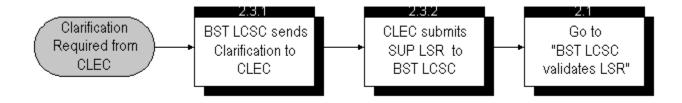


Figure 3 Detailed LNP Clarification Process Flow

#### 3.1.1 Clarification Process

#### 2.3.1

Step	Action	
Process Step	BST LCSC sends Clarification to CLEC via Fax, EDI, or TAG	
Predecessor	LSR falls out of BellSouth LNP-Gateway and requires clarification	

LNP Clarification and Supplement (SUP) LSR Process Flows

Step	Action
Input	LSR rejected by BellSouth LNP-Gateway for clarification
Output	Clarification sent to CLEC via fax, EDI, or TAG
Key Interface	Fax; EDI; TAG
2.3.2	
Step	Action
Process Step	CLEC submits SUP LSR via fax, EDI, or TAG to BST LCSC
Predecessor	LSR falls out of LNP-Gateway and requires clarification
Input	Clarification sent by LCSC via fax, EDI, or TAG to CLEC
Output	SUP LSR sent to LCSC
Key Interface	Fax; EDI; TAG
Notes	SUP must be sent via the same channel (EDI, TAG or fax) as the original LSR.
2.1	

2.1

Go to "BST LCSC validates LSR"

### 3.2 Detailed Supplement (SUP) LSR Process Flow and Narrative

#### Supplement (SUP) LSR

A supplemental change (SUP) LSR will be required if a CLEC:

- · has been asked for clarification on an LNP LSR,
- is requesting a Due Date Change,

LNP Clarification and Supplement (SUP) LSR Process Flows

- would like to cancel an LSR,
- would like to add/remove telephone numbers for porting on LSR.

If a CLEC is changing the original LSR, a SUP LSR must be filed with BellSouth prior to any contact with NPAC.

**Note:** SUP LSRs must be sent using the same ordering method as the original LSR (i.e., Fax, EDI, TAG)

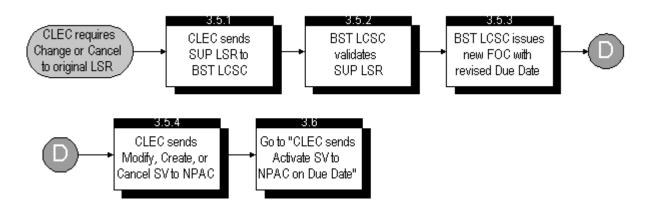


Figure 4 Detailed Supplement (SUP) LSR Process Flow

#### 3.2.1 Supplement (SUP) LSR Change Process

### 3.5.1

Step	Action	
Process Step	CLEC sends SUP LSR to BST LCSC	
Predecessor	Create and Concur SV received by NPAC for original LSR	
Input	Original FOC and LSR; SUP LSR	
Output	BST LCSC receives SUP LSR via fax, EDI, or TAG	

LNP Clarification and Supplement (SUP) LSR Process Flows

Step	Action
Key Interface	EDI; TAG; Fax
Notes	SUP LSR must be sent to BellSouth LCSC and revised FOC received by CLEC prior to CLEC sending Modify SV to NPAC.  CLEC must complete SUP field and VER field on LSR form.
3.5.2	
Step	Action
Process Step	BST LCSC validates SUP LSR
Predecessor	CLEC submission of SUP LSR
Input	CLEC SUP LSR
Output	Validated SUP LSR; BellSouth updates internal records with supplemental information on LSR
Key Interface	BellSouth LNP-Gateway
3.5.3	
Step	Action
Process Step	
Predecessor	BellSouth receives and validates SUP LSR from CLEC
Input	SUP LSR; original LSR and FOC
Output	BellSouth LCSC updates internal records with new Due Date; new FOC sent to CLEC via fax, EDI, or TAG

LSR Process Flows

Step	Action
Key Interface	BST LNP-Gateway; EDI; TAG; fax
Notes	CLEC must receive FOC prior to sending Modify SV to NPAC Revised Due Date on FOC will be based on the receipt of SUP LSR and the BST Standard Intervals.
3.4	
Step	Action
Process Step	CLEC sends Modify, Create or Cancel SV to NPAC
Predecessor	CLEC receives revised FOC with new Due Date
Input	SUP LSR; Revised FOC with new Due Date
Output	NPAC receives Modify, Create, or Cancel SV
Key Interface	NPAC - Service Order Administration (SOA)
Notes	If changing the Due Date on LSR, CLEC sends a Modify SV If removing TNs to port from original LSR, CLEC sends a Cancel SV for each TN. If adding TNs for porting, CLEC sends Create SVs for each new TN on the SUP LSR. If canceling the original LSR, CLEC sends Cancel SV to NPAC.

3.6

Go to "CLEC Sends Activate SV to NPAC on Due Date"

Local Number Portability Ordering Guide for CLECs	CG-LNCL-001
IOI CLECS	Issue 1b, October 1999

### 4.1 Requirements for LNP Ordering

A telephone number may port out when all of the fllowing are true:

- NPA NXX is portable.
- telephone number is a working number or end user is paying to reserve the number.
- end user name on the LSR matches the BellSouth customer record.
- end user address on the LSR is in the same Toll Message Rate Center (TMRC) as the address on the BellSouth customer record.
- number is associated with a line type that is portable. (Refer to Local Number Portability Rules Section 4.2 below to determine if service type is portable and if a trigger order is necessary)

The responsibilities for porting out telephone numbers are described in the following table.

Issue 1b, October 1999

**Requirements for LNP Ordering** 

Table B The responsibilities for porting out telephone numbers are described in the following table

Work Group	Responsibilities
CLEC	<ul> <li>Send LSR to BellSouth to request number(s) to be ported.</li> <li>Receives FOC before sending SVs to NPAC.</li> <li>Provide service to end user.</li> <li>Notify the NPAC when ready to port the number.</li> <li>Update E911 information.</li> <li>Send SUP LSR to change Due Date, Cancel LSR, or modify TN on LSR.</li> </ul>
LCSC	<ul> <li>Process LSR and FOC for port out requests.</li> <li>Issue trigger/port out/listing/loop service orders.</li> <li>Send and receive NPAC messages.</li> </ul>
UNE Center	<ul> <li>Coordinate port out with loop orders with CLEC as needed.</li> <li>Complete port out with loop orders as needed.</li> <li>Note: UNE Center is involved in provisioning only if loop is requested.</li> </ul>

### 4.2 Local Number Portability Rules

The following table may be used to determine if the service type is portable and if a trigger order is required. The existing service or line type is for reference only because the service is not portable. Only the number is ported.

Table C Local Number Portability Rules

Service / Line Type	Portable - w/ LRN	Trigger	Notes
AdWatch	Y		The number will no longer work for AdWatch once it is Ported.
Choke Codes	N		Does not involve LRN

Table C Local Number Portability Rules (continued)

Service / Line Type	Portable - w/ LRN	Trigger	Notes
Denied for Non-Pay	Y	N	
DID (Block of 20)	Y	N	To Port a portion of a range will require special assembly.
ESSX / MultiServ	Y	Y	If lines are in a hunting arrangement, see hunting Lines below.
FX / FCO	Y	Y	The number can be ported within the same Toll Message Rate Center (TMRC). The BST designed circuit will be disconnected and the new service provider must establish the service.
Hunting Lines	Y	Y	If not all of the numbers in the hunt group are porting, the numbers porting must be removed from the hunt group the day before the port due date. CLEC can determine Frame Due Time or use BST default of 9:00 PM day before Port.
ISDN	Y	Y	
N11	N		
Out dial trunks	Y	N	
Party Line	Y	N	The number may be ported without loop. The BST service must be disconnected
Remote Call Forwarding / Interim Number Portability	Y	N	
Reserved numbers	Y	N	Only numbers reserved with chargeable USOCs may be ported
RingMaster	Y	N	
Sub-Let	Y	Y	
Surrogate Client Number	Y	N	
Suspend for season	Y	N	
Uniserve	N		

Table C Local Number Portability Rules (continued)

Service / Line Type	Portable - w/ LRN	Trigger	Notes
Warm Line	N		
ZipCONNECT	N		

### 4.3 Required Forms

#### **Required Forms for Port Out**

The CLEC submits the following forms to the LCSC to request telephone numbers to Port Out:

- Local Service Request (LSR)
- End User (EU)
- Number Portability (NP) or Loop Service with Number Portability (LSNP)

#### **Conditional Forms for Porting Out**

• Directory Listing Request (DLR)

If listings are required, the Directory Listing Request (DLR) will be needed unless the ACT code is  $\mathbf{W}$ . The  $\mathbf{W}$  ACT code is a switch as is for listings and directory delivery requirements. This activity code is only valid when porting out all numbers on an account. Without a  $\mathbf{W}$  ACT code on a full port, all listings are deleted unless the CLEC submits a DLR.

#### **LNP Order Form Matrix**

Table D LNP Order Form Matrix

When Ordering:	These Fo	These Forms Are:			
	LSR	EU	NP	LSNP	DLR
Number Portability	R	R	R	P	C*
Loop Service with Number Portability	R	R	Р	R	C*

Form Names:	Form Requirements:
LSR = Local Service Request Form	R=Required
EU = End User Form	P=Prohibited
NP = Number Portability Form	C=Conditional

#### - continued -

LSNP = Loop Service with Number Portability Form	O=Optional
DLR = Directory Listing Request Form	

<sup>\*</sup> If all the telephone numbers for the Account are converting (Full Migration) and no change is being made to the listing, the DLR is not required. (This requires an ACT code of **W**.) However, if only a portion of the lines on the account are converting (Partial Migration), the DLR should be submitted to request listings. A DLR is **not required** when associated with LNP (Local Number Portability), even for partial migration. However, directory listings or directory delivery will not be established without a DLR.

#### **Required Forms for SUPs**

A supplemental change (SUP) LSR will be required if a CLEC:

- has been asked for clarification on an LNP LSR,
- is requesting a Due Date Change,
- would like to cancel an LSR,
- would like to add/remove telephone numbers for porting on LSR.

Use the LNP Order Matrix Form above to determine which order forms must be used.

A supplemental change LSR (SUP) should contain complete information and will supersede the original LSR. The SUP must reflect the same PON and CC from the original request. It must also have a higher version number in the VER field. The SUP field must be populated with:

- (1) to Cancel. (Prohibited if CLEC has sent Activate SV to NPAC for any numbers on the LSR)
- (2) for Desired Due Date changes. The new date is specified in the DDD field. If the request is to establish a due date less than the standard interval (from the date the SUP is sent), the EXP field must also be populated.
- (3) for other types of changes. This includes adding or removing porting numbers. Also includes requests for a change in desired due date in conjunction with other changes to a pending order. The standard interval should be used to establish a new due date when adding or removing ported numbers.

EDI, TAG and Fax requests may not be combined for the same PON. If an LSR is submitted via:

- EDI all SUPs for the PON must be sent through EDI.
- Fax all SUPs for the PON must be faxed.
- TAG all SUPs for the PON must be sent through TAG.

#### 4.4 Minimum Required Fields for Faxed LNP Orders

#### Minimal Required Fields on the Faxed LSR for LNP

Please review the notes for each field, as they may highlight common errors on LNP LSRs. The fields below are those required for LNP orders. They may be required, conditional, or optional for other types of orders.

# 4.4.1 LSR Minimal Required Fields for Faxed Orders (LNP Port-out With or Without Loop)

Table E LSR Minimal Required Fields for Faxed Orders (LNP Port-out With or Without Loop)

Field Abbreviation	Field Name	Explanation
	Customer Carrier Name Abbreviation	Refer to CLEC Order Guide 9.1.2.1
		<b>Note:</b> Required for orders with loop.
PON	Purchase Order Number	Refer to CLEC Ordering Guide 9.1.2.2
		<b>Note:</b> Every new request requires a unique PON number.
		<b>Note:</b> When issuing a SUP, the same PON number on the original LSR should be used; however, the (VER) must be different.
VER	Version Identification	Refer to CLEC Ordering Guide 9.1.2.3
		<b>Note:</b> This field is conditional. When submitting a supplement (SUP) LSR, the CLEC must populate this field to uniquely distinguish this LSR from any other version.
		<b>Note:</b> If VER is entered, CLEC must also complete SUP field.
SC	Service Center	Refer to CLEC Ordering Guide 9.1.2.7
PG_OF_	Page number / Total pages	Refer to CLEC Ordering Guide 9.1.2.8
D / TSENT	Date and Time Sent	Refer to CLEC Ordering Guide 9.1.2.9

Table E LSR Minimal Required Fields for Faxed Orders (LNP Port-out With or Without Loop) (continued)

Field Abbreviation	Field Name	Explanation
DDD	Desired Due Date	Refer to CLEC ordering guide 9.1.2.10
		<b>Note:</b> Reference BST Standard Intervals for LNP when completing this field.
DFDT	Desired Frame Due Time	Refer to CLEC Ordering guide 9.1.2.14
REQTYP	Requisition Type and Status	Refer to CLEC Ordering Guide 9.1.2.17  Note: LNP with loop, will always be BB. LNP without loop, will always be CB
ACT	Activity	Refer to CLEC Ordering Guide 9.1.2.18.
		<b>Note:</b> Will be <b>V</b> to indicate conversion to another local service provider or <b>C</b> for INP to LNP conversion or <b>W</b> for Conversion Listing as Is (LNP Full Migrations Only)
SUP	Supplement Type	Refer to CLEC Ordering Guide 9.1.2.19
		<b>Note:</b> This field is conditional. When submitting a supplement (SUP) LSR, this field must be populated.
CC	Company Code	Refer to CLEC Ordering Guide 9.1.2.23
		<b>Note:</b> This code must be the code used for the NPAC and for CLEC Q-accounts. The CC is also known as the four digit OPERATING COMPANY NUMBER (OCN)
ACTL	Access Customer	Refer to CLEC Ordering Guide 9.1.2.30
	Terminal Location	<b>Note:</b> Required for orders with designed loop.
LSO	Local Service Office	Refer to CLEC Ordering Guide 9.1.2.34
		<b>Note:</b> Required for loop orders or when a directory listing is requested on the end user telephone number which is from a CLEC assigned NPA NXX.

Table E LSR Minimal Required Fields for Faxed Orders (LNP Port-out With or Without Loop) (continued)

Field Abbreviation	Field Name	Explanation
TOS	Type of Service	Refer to CLEC Ordering Guide 9.1.2.35
		<b>Note:</b> Identifies type of service (business, residential, or government) for the existing account which is porting out.
		<b>Note:</b> Be sure to use D as the second character for Complex service.
NC	Network Channel	Refer to CLEC Ordering Guide 9.1.2.37
		<b>Note:</b> Required for loop orders.
NCI	Network Channel Interface	Refer to CLEC Ordering Guide 9.1.2.38
	Interrace	<b>Note:</b> Required for designed loop orders.
SECNCI	Secondary Network Channel Interface	Refer to CLEC Ordering Guide 9.1.2.40
	Channel Interface	<b>Note:</b> Required for designed loop orders.
CIC	Carrier Identification Code	Refer to CLEC Ordering Guide 9.1.2.48
CUST	Customer Name	Refer to CLEC Ordering Guide 9.1.2.49
BAN1	Billing Account Number 1	Refer to CLEC Ordering Guide 9.1.2.51
ACNA		Refer to CLEC Ordering Guide 9.1.2.54
	Abbreviation	<b>Note:</b> Required for orders with loop.
TE	Tax Exemption	Generated by BST
INIT	Initiator Identification	Refer to CLEC Ordering Guide 9.1.2.69
TEL NO (INIT)	Telephone Number	Refer to CLEC Ordering Guide 9.1.2.70
FAX NO	Initiator Fax Number	Refer to CLEC Ordering Guide 9.1.2.72
		<b>Note:</b> Required to send FOC via fax
STREET	Initiator Street Address	Refer to CLEC Ordering Guide 9.1.2.73
CITY	City	Refer to CLEC Ordering Guide 9.1.2.76

Table E LSR Minimal Required Fields for Faxed Orders (LNP Port-out With or Without Loop) (continued)

Field Abbreviation	Field Name	Explanation
STATE	State	Refer to CLEC Ordering Guide 9.1.2.77
ZIPCODE	Zip Code	Refer to CLEC Ordering Guide 9.1.2.78
MPCON	Implementation Contact	Refer to CLEC Ordering Guide 9.1.2.79
		<b>Note:</b> : Required for orders with loop and for ACT of <b>V</b> (indicates conversion to another local service provider)
TEL NO	Telephone Number	Refer to CLEC Ordering Guide 9.1.2.80
		<b>Note:</b> Required for orders with loop and for ACT of <b>V</b> (indicates conversion to another local service provider)
DRC	Design Routing Code	Refer to CLEC Ordering Guide 9.1.2.86
		<b>Note:</b> Required on orders with non-designed loop when requesting a Loop Make-up.

#### Critical Fields on LSR

There are certain critical fields on the LSR that cannot be changed once the LSR has been validated. If these fields are to be changed, the first LSR must be canceled and a new LSR issued on a different PON. The critical fields are:

- PON
- CC
- ATN
- AN
- EATN
- EAN
- ACT
- NPT

#### 4.4.2 Faxed End User Information Form Fields

Please review the notes for each field, as they may highlight common errors on LNP LSRs. The fields below are those required for LNP orders. They may be required, conditional, or optional for other types of orders

Table F Minimal Required Fields for Faxed End User Form

Field Abbreviations	Field Name	Explanation
PON	Purchase Order Number	Refer to CLEC Ordering Guide 9.2.2.1
		<b>Note:</b> This entry must be identical to the PON entry on the LSR form.
VER	Version Identification	Refer to CLEC Ordering Guide 9.2.2.2
		Note: This field is conditional. When submitting a supplement (SUP) LSR, this entry must be identical to VER entry on the SUP LSR.
PG_OF_	Page Number / Total Pages	Refer to CLEC Ordering Guide 9.2.2.6
NAME	End User Name	Refer to CLEC Ordering Guide 9.2.3.1
SANO*	Service Address House Number	Refer to CLEC Ordering Guide 9.2.3.4
SASN	Service Address Street Name	Refer to CLEC Ordering Guide 9.2.3.7
CITY	City	Refer to CLEC Ordering Guide 9.2.3.14
STATE	State / Province	Refer to CLEC Ordering Guide 9.2.3.15
ZIP CODE	Zip Code	Refer to CLEC Ordering Guide 9.2.3.16

**Note:** Depending on the address associated with the order, conditional address fields may be required to provide a complete and valid end user location.

**Note:** The CLEC must advise BellSouth how to handle additional telephone numbers on the end user account. The additional telephone numbers may be associated with features such as:

- Ringmaster
- Surrogate Client MemoryCall
- Flexible Call Forwarding Dial Around (FCPAN)

If these telephone numbers are not porting, use the disconnect section on the End User Form to detail this information.

#### 4.4.3 Faxed Number Portability Form Fields

#### **Faxed Number Portability Form Fields**

Note:

The PS Form must always be associated with the Local Service Request (LSR) and End User (EU) forms. Please review the notes for each field, as they may highlight common errors on LNP LSRs. The fields below are those required for LNP orders. They may be required, conditional, or optional for other types of orders.

Table G Minimal Required Fields for the Faxed Number Portability Form

Field Abbreviation	Field Name	Explanation
PON	Purchase Order Number	Refer to CLEC Ordering Guide 9.8.2.1
		<b>Note:</b> This entry must be identical to the PON entry on the LSR form.
VER	Version Identification	Refer to CLEC Ordering Guide 9.8.2.2
		<b>Note:</b> This field is conditional. When submitting a supplement (SUP) LSR, this entry must be identical to VER entry on the SUP LSR.
NPQTY	Number Portability Quantity	Refer to CLEC Ordering Guide 9.8.2.5
PG_OF_	Page Number / Total Pages	Refer to CLEC Ordering Guide 9.8.2.6
REF NUM	Reference Number	Refer to CLEC Ordering Guide 9.8.3.1
		<b>Note:</b> REF NUMs must be unique on each form associated with the LSR. REF NUMs may not be duplicated and are associated with porting numbers, disconnecting numbers, and directory listings.

Issue 1b, October 1999

Table G Minimal Required Fields for the Faxed Number Portability Form (continued)

Field Abbreviation	Field Name	Explanation
LNA	Line Activity	Refer to CLEC Ordering Guide 9.8.3.3
		<b>Note:</b> V= conversion of service to new LSP C= change existing account (e.g. INP to LNP)
PORTED #	Ported Telephone Number	Refer to CLEC Ordering Guide 9.8.3.7
NPT	Number Portability Type	Refer to CLEC Ordering Guide 9.8.3.10
		Note: D= Local Number Portability

#### 4.4.4 Faxed Loop Service with Number Portability Form Fields

#### **Faxed Loop Service with Number Portability Form Fields**

Note:

The LSNP form must always be associated with the Local Service Request (LSR) and End User (EU) forms. Please review the notes for each field, as they may highlight common errors on LNP LSRs. The fields below are those required for LNP orders. They may be required, conditional, or optional for other types of orders.

Table H Minimal Required Fields for Faxed Loop Service with Number Portability Form

Field	Abbreviation Field	Name Explanation
PON	Purchase Order Number	Refer to CLEC Ordering Guide 9.10.2.1
		<b>Note:</b> This entry must be identical to the PON entry on the LSR form.
VER	Version Identification	Refer to CLEC Ordering Guide 9.10.2.2
		<b>Note:</b> This field is conditional. When submitting a supplement (SUP) LSR, this entry must be identical to VER entry on the SUP LSR.
LQTY	Loop Quantity	Refer to CLEC Ordering Guide 9.10.2.5
PG_OF_	Page Number / Total Pages	Refer to CLEC Ordering Guide 9.10.2.6

Table H Minimal Required Fields for Faxed Loop Service with Number Portability Form (continued)

Field	Abbreviation Field	Name Explanation
REF NUM	Reference Number	Refer to CLEC Ordering Guide 9.10.3.1
		<b>Note:</b> For LNP, REF NUMs must be unique on each form associated with the LSR. REF NUMs may not be duplicated and are associated with porting numbers, disconnecting numbers, and directory listings.
LNA	Line Activity	Refer to CLEC Ordering Guide 9.10.3.3
		<b>Note:</b> V= conversion of service to new LSP
SYSTEM ID	System Identification	Refer to CLEC Ordering Guide 9.10.3.8
CABLE ID	Cable Identification	Refer to CLEC Ordering Guide 9.10.3.11
		<b>Note:</b> Required for port-out with loop orders.
		Note:
		<b>Note:</b> In some wire centers, CFA (Connecting Facility Assignment) may be used instead of cable ID and chain/pair. Refer to CLEC Ordering Guide 9.10.3.9
SHELF		Refer to CLEC Ordering Guide 9.10.3.12
SLOT		Refer to CLEC Ordering Guide 9.10.3.13
RELAY RACK		Refer to CLEC Ordering Guide 9.10.3.14

Table H Minimal Required Fields for Faxed Loop Service with Number Portability Form (continued)

Field	Abbreviation Field	Name Explanation
CHAN / PAIR	Channel / Pair	Refer to CLEC Ordering Guide 9.10.3.15
		Note: Identifies the customer's system to be used in a collocation arrangement. Required when the customer has assignment control in a collocation arrangement, otherwise prohibited.  Note: Required for port-out with loop orders.
		In some wire centers, CFA (Connecting Facility Assignment) may be used instead of cable ID and chain/pair.  Refer to CLEC Ordering Guide 9.10.3.9
PORTED #	Ported Telephone Number	Refer to CLEC Ordering Guide 9.10.3.23
NPT	Number Portability Type	Refer to CLEC Ordering Guide 9.10.3.26
		<b>Note:</b> D= Local Number Portability

### 4.5 Complex LNP Orders

#### **Definition of Complex Services**

The Local Number Portability (LNP) request is classified as complex if the number(s) being ported out is working on a complex class of service. Requests to port out telephone numbers working on the following types of service are considered complex:

- ESSEX / MultiServ
- Primary Rate ISDN
- Basic Rate ISDN
- Channelized Megalink
- PBX DID, Inward/Outward/Combination trunks
- Pathlink

#### 4.6 Faxed Loop Service with Number Portability Fields

**Faxed Loop Service with Number Portability Fields** 

Issue 1b, October 1999

Note:

The LSNP form must always ber associated with the Local Service Request (LSR) and End User (EU) forms. Please review the notes for each field, as they may highlight common errors on LNP LSRs. The fields below are those required for LNP orders. They may be required, conditional, or optional for other types of orders.

Field	Abbreviation Field	Name Explanantion
PON	Purchase Order Number	Refer to CLEC Ordering Guide 9.10.2.1
		<b>Note:</b> This entry must be identical to the PON entry on the LSR form.
VER	Version Identification	Refer to CLEC Ordering Guide 9.10.2.2
		Note: This field is conditional. When submitting a supplement (SUP) LSR, this enbtry must be identical to VER entry on the SUP LSR.
LQTY	Loop Quantity	Refer to CLEC Ordering Guide 9.10.2.5
PG_OF_	Page Number/Total Pages	Refer to CLEC Ordering Guide 9.10.2.6
REF NUM	Reference Number	Refer to CLEC Ordering Guide 9.10.3.1
		<b>Note:</b> For LNP, REF Nums must be unique on each form associated with porting numbers, and directory listings.
LNA	Line Activity	Refer to CLEC Ordering Guide 9.10.3.3
		Note: V= conversion of service to new LSP N= new loop
System ID	System Identification	Refer to CLEC Ordering Guide 9.10.3.8

#### 4.7 Project Managed LNP Orders and Standard Intervals

Note:

For information on project management and due date inetrvals, refer to BellSouth Products and Services Interval Guide Interconnection Services @ http://interconnection.bellsouth.com/guides/guides\_html

<b>Local Number Portability Ordering Guide</b> for CLECs	CG-LNCL-001	
	Issue 1b, October 1999	

### 5. Critical Success Factors for LNP Ordering

#### 5.1 Pre-Order Information

- 1. CLEC can proactively check the following points in the LSR before submitting via fax, EDI, or TAG.
  - a. Customer address is RSAG valid and within the rate center;
  - b. NPA-NXX is marked portable in the LERG;
  - c. TNs on LSR match TNs on end user account;
  - d. Due Date intervals are based on BellSouth Standard Intervals.
- 2. CLEC must have a Q-account for each OCN registered with NPAC and stated on LSR. All new OCNs registered with NPAC should be updated with BellSouth and a Q-account should be established.
- 3. CLEC should use correct OCN. OCN used at NPAC must match OCN used in CC field on CSR and OCN for Q account in BAN field.
- 4. CLEC must obtain end-user authorization to request LNP before submitting LNP LSR.

#### 5.2 LSR Order Forms for LNP

- CLEC should complete all required fields. Refer to Section 4.2, Minimum Required Fields, in this Guide.
- 2. CLEC should provide previously unassigned PON on LSR.
- 3. If CLEC is porting on any day other than the Due Date stated on the FOC, the CLEC should send BellSouth a SUP LSR prior to the Due Date stated on the LSR. BellSouth will then send a revised FOC with the new due date to the CLEC.
- 4. Per the BellSouth Ordering Guide for CLECs, a REF NUM may not be duplicated on an individual PON. **REF NUMs are associated with:** 
  - porting numbers
  - disconnecting numbers
  - directory listings

**Example:** If a REF NUM is used on the Directory Listing Request form, it may not be repeated on the Number Portability/Loop form or the End User Disconnect form.

- PONs containing duplicate REF NUMs are placed in clarification.
- 5. The CLEC must advise BellSouth how to handle additional telephone numbers on the end user account. The additional telephone numbers may be associated with features such as:
  - Ringmaster
  - Surrogate Client MemoryCall
  - Flexible Call Forwarding Dial Around

- If these telephone numbers are not porting, use the disconnect section on the End User Form to detail this information.
- 6. For all LNP orders, the LSR must provide the initiator's fax number in the FAX NO field, even for EDI or TAG LSRs.
- 7. CLEC should provide accurate cable & pair information for loop orders to avoid provisioning delays.
- 8. An LSR must contain numbers on one CSR. An LSR must be sent for each CSR..

### 5.3 Supplemental LSRs

- 1. If CLEC intends to port on any day other than the Due Date stated on the FOC, the CLEC should send BellSouth a SUP LSR prior to the due date originally stated on the FOC.
- 2. A supplemental change LSR (SUP) must reflect the same PON, CC, ATN, AN, EATN, EAN, ACT, and NPT as the original request.
- 3. SUP must also have a higher VER number and SUP field entry complete
- 4. EDI/TAG vs. FAX: EDI or TAG and Fax requests may not be combined for the same PON. If an LSR is submitted via:
  - EDI all SUPs for the PON must be sent through EDI.
  - TAG all SUPs for the PON must be sent through TAG.
  - Fax all SUPs for the PON must be faxed.

**Example:** The original LSR is sent via EDI and then placed in clarification by the LCSC. CLEC must send a SUP through EDI to change or cancel the request.

#### 5.4 Clarifications

- 1. The CLEC has 10 business days to respond to the request for clarification by submitting a supplemental LSR.
- 2. If no response is received by BellSouth LCSC within 10 business days, the LSR will be canceled on the eleventh business day.
- 3. If original LSR is canceled by BellSouth, a new LSR with new PON must be submitted.
- 4. CLEC should not send Create SV to NPAC until an FOC has been received.
- 5. BellSouth will place SVs in Conflict if CLEC sends Create before FOC is received.

#### 5.5 Standard Intervals

- 1. CLEC should review BellSouth Standard Interval Guide prior to submitting LSR.
- 2. The minimum Due Date for port-out is five business days after the FOC receipt date. The first TN ported in an NPA-NXX is no earlier than five business days after FOC receipt date.

#### 5.6 NPAC Communication

- 1. CLEC must receive FOC from BellSouth prior to sending any NPAC SV messages (Create or Modify).
- 2. The CLEC should send the Create SV immediately upon receipt of FOC.
- 3. The Due Date on the Create SV sent to NPAC by the CLEC must match Due Date on FOC sent by BellSouth
- 4. The Due Time on the Create SV must be set to 00:00.
- 5. CLEC should send Activate SV to NPAC on FOC due date.
- 6. BellSouth LCSC does not issue the Disconnect service order until notification of CLEC Activate SV is received from NPAC for all TNs on the LSR. This is done to avoid disruption to end-user service.
- 7. For any change in the Due Date to port numbers, to cancel port, or to add/remove telephone numbers, a SUP LSR must be sent to BellSouth LCSC and CLEC must receive revised FOC prior to sending a Modify message to NPAC.

#### 5.7 E911 Lock Down

- 1. CLEC must send Activate SV to NPAC before BellSouth LCSC will issue the Disconnect.
- 2. BellSouth will not send the Unlock Message until Disconnect service order is complete.
- 3. If CLEC Migrate message reaches SCC before BellSouth's Unlock Message, the CLEC Migrate message will be shown on an error report which is sent to CLECs daily. CLEC must be sure they have sent Activate SVs to NPAC for all TNs which appear on error reports from SCC. (Refer to Section 7.2 of this guide for more details)
- 4. CLEC and BellSouth should send Migrate and Unlock messages to SCC with the same due date as the Activate SV to NPAC.

Local Number Portability Ordering Guide for CLECs	CG-LNCL-001	
of CLECS	Issue 1b, October 1999	

# 6. System Interfaces

### 6.1 Interface Options for Order Submission

### **Ordering Options for LSRs**

The CLEC must send the Local Service Request (LSRs) for Local Number Portability or Loop Service with Number Portability to the BellSouth LCSC for processing. The request may be faxed or sent electronically through Electronic Data Interchange (EDI) or Telecommunication Access Gateway (TAG).

If the LSR is received electronically, the FOC is sent to the CLEC automatically through EDI or TAG. The CLEC also receives completion notices through EDI or TAG once the service orders are complete. EDI, TAG and Fax requests may not be combined on the same PON. If an LSR is originally submitted via EDI, then all SUPS for this PON must be sent through EDI.

For further information on EDI, refer to **BellSouth Ordering Guide for CLECs**, Section 6.2.1 on Electronic Data Interchange. (EDI)

### 6.2 System Interface Descriptions

Local Exchange Navigational System (LENS)

Step	Action
Description	Front-end GUI application which provides pre-ordering support for LNP orders using the Inquiry function.
Inputs	Customer address, customer information
Outputs	RSAG Address Validation Service availability for a particular NPA NXX Customer record information
Notes	LNP LSRs can not be submitted via LENS.

Issue 1b, October 1999

### PON Order Status via the Web

Step	Action
Description	Supports on-line viewing of faxed LSR order status.
Inputs	Faxed LSRs
Outputs	CLEC-specific LSR status by PON
Notes	For faxed LSRs
Fax	
Step	Action
Step  Description	Action  Supports the transmission of manual CLEC orders.
Description	Supports the transmission of manual CLEC orders.

### **Electronic Date Interchange (EDI)**

Step	Action
Description	Supports the CLEC transmission of orders to BellSouth, and the acknowledgment of receipt of orders to CLEC by BellSouth.
Inputs	Digital LSR
Outputs	Clarifications; Rejects, FOCs, Pending Order Statuses, Completion Notices

### **Telecommunications Access Gateway (TAG)**

Step	Action
Description	Supports the CLEC transmission of orders to BellSouth, and the acknowledgment of receipt of orders to CLEC by BellSouth. CLEC has access to ordering and pre-ordering functionality via TAG.
Inputs	Digital LSR
Outputs	Clarifications; Rejects, FOCs, Pending Order Statuses, Completion Notices

Issue 1b, October 1999

### **BellSouth LNP Gateway**

**System Interfaces** 

Step	Action
Description	Supports both internal and external communications with various interfaces and processes, including NPAC (SOA & SMS), EDI, and TAG.
Inputs	· LNP LSRs, NPAC messages, EDI and TAG orders
Outputs	Rejects; Clarifications; FOCs NPAC concurrence messages Service orders to provisioning
NPAC	
Step	Action

Portability.

NPAC is the third party organization that oversees the porting of telephone numbers for Local Number

CLEC and BellSouth subscription versions.

CLEC and BellSouth subscription versions.

Note: Interface descriptions are specific to LNP orders only.

Description

Inputs

Outputs

**Frequently Asked Questions** 

### **Frequently Asked Questions** 7.

### 7.1 General

1. What should be done if it is determined that some numbers sent on an LSR are not to be ported?

A sup should be sent immediately to delete the telephone numbers from the NP or LSNP form if they are not porting. The account will not be disconnected until all telephone numbers on the NP or LSNP form have been ported.

2. 2. How is a CLEC LSR validated?

The validation process includes the following steps to ensure that the requested number(s) may be ported out.

Step	Action
1	Are the porting number(s) on the LSR working number(s) on the CSR (or customer is paying to reserve the numbers)? If yes, go to step 2. If no, go to step 7.
2	Does the end user name on the LSR match the listed name and/or billing name on the CSR? If yes, go to step 3. If no, go to step 7.
3	Are the telephone number(s) on the LSR associated with a line type that is portable? Refer to Local Number Portability Rules (Section 4.2 of this guide). If yes, go to step 4. If no, go to step 7.
4	Does the service address information on the LSR match the LA or SA on the CSR? If yes, go to step 6. If no, go to step 5.
	<b>Note:</b> If the line type on the existing end user service is FX/FCO, go to step 5.
5	Is the Toll Message Rate Center (TMRC) for the porting number(s) shown on the LSR the same as the TMRC for the address shown on the LSR? If yes, go to step 6. If no, go to step 7.
6	Is LNP available for the NPA NXX at this time? If yes, go to step 8. If no, go to step 7.
7	Send CLEC Clarification request and wait for receipt of SUP LSR.
8	Proceed with Service Order Issuance Process.

3. What CLEC actions would cause an LNP request to fall out of the order process at Bell-

Some reasons for an LSR to fall out of the order process are:

CLEC sent a create SV before receiving an FOC. BellSouth will put SV in Conflict with NPAC

Issue 1b, October 1999

- CLEC sent a create on the wrong TN
- CLEC sent create with due date different than FOC due date
- CLEC sent create with time other than 00:00
- CLEC ported number before or after Due Date on the FOC

If the CLEC LSR has fallen out of the order process, BellSouth will not be able to automatically send Concur SV to the CLEC Create SV.

- 4. What CLEC actions should be taken if the end user is continuing to receive a bill from BST after the account is ported out?
- CLEC should verify that the activate SV has been sent on all telephone numbers provided on the LSR. If yes, refer the account to the LCSC for investigation. If no, send the activate SV to the NPAC.

### 7.2 Ordering Options

- 1. In what form should a CLEC expect to receive an FOC, Clarification, or Reject response?
  - If an order was sent via EDI, the response will be sent via EDI.
  - If an order was send via TAG, the response will be sent via TAG
  - If an order was send via fax, the response will be sent via fax.
- 2. Why can't the status of an LSR submitted via EDI be viewed in the PON Status Reports which are available on-line?

The PON Status Reports are for orders which were submitted via fax. Status for orders submitted via EDI/TAG are received via EDI/TAG.

### 7.3 LSR Error Notices

- 1. What types of errors would require clarification? Some examples of errors for which BellSouth will request clarification:
  - Some numbers on an account are being ported, but information/instruction has not been provided on **ALL** numbers listed on the account (i.e., Ringmaster; Surrogate Client MemoryCall; Flexible Call Forwarding Dial Around (FCPAN))
  - REF NUM are duplicated on the LSR
  - LSR does not contain the minimum required fields
  - Duplicate PON
  - Data was entered into a prohibited field
  - Busy cable & pair
  - Incorrect address
  - End user & central office are not in same wire center (may be wrong ACTL)
  - Invalid ACT
  - Invalid Q-account

- TN listed is not a working BellSouth TN
- Listing 2 numbers to port from two different CSRs on one LSR
- 2. Why would the CLEC receive error reports from SCC, Manager of the E911 database? If the CLEC sends the Migrate message to the SCC to lock E911 prior to SCC receiving Bell-South's Unlock message, the CLEC Migrate message will be placed on an error report (755) which is distributed daily to CLECs from SCC. SCC will mechanically process the Migrate/Unlock record match for 7 days for all 755 error messages. After 7 days the record will move to a 760 error file. SCC will manually continue to look for the record match there.
- CLEC should be sure that the Activate SV has been sent to NPAC for the Migrate messages which appear on the 755 or 760 error reports.

### 7.4 Due Dates

- 1. What are the key steps to changing the Due Date for a previously submitted LNP LSR? The most important part of a Due Date change is submitting a SUP LSR to the BellSouth LCSC and receipt of a revised FOC prior to sending the Modify SV to NPAC. If the Modify SV is sent to NPAC prior to receipt of the revised FOC from BellSouth, the LSR will fall out of the order process at BellSouth. Due Date changes should be requested prior to the due date and not later than the due date originally stated.
- 2. Why does the FOC have a Due Date which is different than the Desired Due Date? If the Desired Due Date on the original LSR did not adhere to BellSouth Standard Intervals for LNP orders, then the Due Date on the FOC would reflect the appropriate interval. Refer to BellSouth Standard Interval Guide for more details.
- 3. Why does the CLEC have to send the Activate SV on the Due Date? If the CLEC sends the Activate SV before or after the Due Date on the FOC, end user service could be impacted.

### 7.5 NPAC Communication

- 1. What does it mean when a CLEC receives an SV with Authorization set to NO (Conflict) from NPAC?
- This SV indicates that the CLEC sent a Create SV to NPAC prior to receipt of an FOC for the TN. CLEC should check for receipt of an FOC for the TN.
- 2. Why can't the CLEC send the Create SV to NPAC prior to receiving an FOC from Bell-South?
- If the CLEC sends the Create SV to NPAC prior to receiving an FOC from BellSouth, Bell-South will send SV with Authorization set to NO (Conflict) to NPAC. CLEC should follow industry flow for successful porting.
- 3. How does CLEC know BellSouth is ready to port number?
- CLEC should complete the following steps at least the day before the due date:
  - · verify FOC was received
  - verify FOC due date
  - verify SV is Pending with Concurrence for all TNs on LSR

Issue 1b, October 1999

- verify SV due date is same as FOC due date for all TNs on LSR
- 4. What happens if the NPAC telephone number disconnect option is used after sending the activate (number ported) message?

The telephone number and not the end user is returned to BellSouth. The CLEC must arrange to provide service for the end user because upon receipt of the Activate SV, BST will proceed with the disconnect order.

# 8. LNP Ordering Checklist

### 8.1 LNP Ordering Checklist

### 1. Pre- Submission: The LSR Form for LNP

Has the pre-order information been validated? CLECs may access pre-order support using a web browser and the LENS interface. Use the Inquiry function to confirm the accuracy of the following information:

- TNs on LSR match TNs on CSR
- LSR address is RSAG valid
- 2. Have you included/checked the following items:
  - Previously unassigned PON on LSR
  - Unique REF NUMs on all associated forms for LSR
  - Minimum required fields are complete
- 3. Is there a Q-account for each OCN registered at the NPAC and stated on the LSR in the CC field?
- 4. Were BellSouth Standard Due Date Intervals followed when assigning the Desired Due Date? (Refer to BellSouth Products and Services Interval Guide.)

### 5. NPAC Communication

Do not send NPAC messages (e.g., Create or Modify) prior to receipt of FOC. (For original LSR or SUP LSR)

- 6. The Create SV should be sent immediately upon receipt of FOC by the CLEC for all TNs on the LSR.
- 7. Does the Due Date on Create message must match Due Date on FOC sent by BST?
- 8. For any change in the Due Date to port numbers, a SUP LSR must be sent to BellSouth LCSC prior to sending a Modify message to NPAC. Any other changes, such as Cancellations, also require a SUP LSR.
- 9. Does the Due Time have setting of 00:00?

### 10. **E911 Lockdown**

The Migrate message to lock records at an E911 SCC should be sent after the Activate message is sent to NPAC.

**Note:** This list is not all inclusive, but highlights the actions which would most contribute to the submission of a valid LSR.

Local Number Portability Ordering Guide for CLECs	CG-LNCL-001
ioi clecs	Issue 1b, October 1999

**Glossary of LNP Terms** 

### 9. **Glossary of LNP Terms**

### 9.1 Glossary of LNP Terms

Advanced Intelligent Network (AIN) Evolving, service-independent network architecture that

> provides important new capabilities for rapid creation of customized telecommunications services. AIN offers one way for a network element to query a central database to obtain local number portability routing

information.

**BST** Acronym used to indicate BellSouth.

Central Office (CO) An environmentally controlled space in which a

> telecommunications network switching system and other associated operating systems are installed.

A telephone service offered by LSPs that provides the Central Office Exchange (CENTREX)

end-user with advanced features and services from the

LSPs EO

Clarification Requested by BellSouth LCSC when an CLEC LSR

> contains incomplete or inaccurate information which requires further documentation from the CLEC to allow

order processing to continue.

Competitive Local Exchange Carrier

(CLEC)

Conflict

A new entrant into a market where there is already an incumbent LEC (ILEC) providing local phone service.

An SV status which indicates that an error has occurred

in the ordering process which will require further CLEC action for BellSouth to resume order processing. For example, BST will place SV in conflict if CLEC sends a Create SV before an FOC has been issued.

Directory Number (DN) An end-user's telephone number, also known as a TN.

In its most restrictive definition, an end-user number

which is listed in a directory or with directory

assistance.

Donor Switch Switch/Office/Exchange Refers to the local switch from

which an end-user was served, prior to changing SPs.

Page 53

**Glossary of LNP Terms** 

Issue 1b, October 1999

End Office (EO) A switching system used to provide local service for a

local telephone company; also known as a central office. End offices are typically equipped with both line

and trunk terminations.

Fall-Out Human eyes are needed to review the order, e.g. with a

partial migration.

Fatal Reject A type of error which suggests that the minimal

requirements of an LSR were not fulfilled. For example, a missing required field or a duplicate PON. A Fatal Reject will not allow the CLEC order to be

processed further by the BellSouth LCSC.

Federal Communications Commission

(FCC)

Congressionally credited governmental agency with the

responsibility to direct the U.S. national and international telecommunications regulatory

environment.

Firm Order Confirmation (FOC) Verification/acknowledgment from one SP to another of

receipt of a valid Local Service Request (LSR)

Incumbent Local Exchange Carrier

(ILEC)

Typically, the RBOC or independent who services local

end-users (prior to a market opening up to local

competition)

Intelligent Network (IN) Hardware and software platform used to provide

enhanced voice, video and data services. IN offers one way for a network element to query a central database to obtain local number portability routing information.

Inter-Exchange Carrier (IXC) A carrier that provides connections between LATAs,

between serving areas, and between LATAs and serving areas where the calling or called end-user is located in

the United States.

Interim Number Portability (INP)

A temporary solution for porting telephone numbers

that routes calls to the CLEC wire center using:

Remote Call Forwarding (RCF)Direct Inward Dialing (DID)

• Route Index Hubbing (RTI)

Local Exchange Carrier (LEC) A company that provides local telephone service. LECs

also include independent local telephone companies.

### CG-LNCL-001

### Local Number Portability Ordering Guide for CLECs Glossary of LNP Terms

### Issue 1b, October 1999

Local Exchange Routing Guide (LERG)	Bellcore administered Network Routing and V&H Coordinate information for U.S. Telecommunications Industry and others.
Local Number Portability (LNP)	Provides end users with the ability to retain their numbers when they change their local service provider.
Local Number Portability Gateway (LNP GW)	A BellSouth System created to support LNP that:  • includes desktop application for LCSC Service Representatives.  • is used to process LNP LSR's on-line.  • communicates with the NPAC.  • interfaces with the AIN database to update call routing information.
Local Service Management System (LSMS)	The LSP owned network database which holds downloaded ported number information.
Local Service Provider (LSP)	A company that provides basic local telephone service.
Location Routing Number (LRN)	A routing code that is:  • unique  • 10 digits  • identifies the switch in which a ported number resides.  LRN utilizes AIN triggers, SS7 signaling, and unique 10-digit code for switch identification.
Lockheed-Martin IMS (LM-IMS)	The neutral third-party administrator for the LNP database NPAC.
New Service Provider (NSP)	Subscribers selection of exchange carrier that will be providing dial tone. This will usually be the exchange carrier that is not the default SP for the NPA NXX. This would be the recipient switch for the porting of a number when the end-user is being ported. When the end-user is changing from ported to non-ported the NSP would be the donor switch.
Non-Portable Number	Numbers are those that have not been designated as ported exchanges or portable capabilities in the LERG.
North American Numbering Council (NANC)	FCC -mandated task force assigned to oversee NPAC and NANP administration for the U.S.

telecommunications industry.

**Glossary of LNP Terms** 

Issue 1b, October 1999

North American Numbering Plan (NANP)

A plan for the allocation of unique 10 digit address numbers. The numbers consist of a 3 digit area (numbering plan area) code, a 3 digit office code, and a 4 digit line number. The plan also extends to format variations (e.g., 3 digit and 7 digit address), prefixes (e.g., 1, 0, 01 and 011), and special code applications (e.g., Service Access Codes).

Number Portability Administration Center (NPAC) A neutral third party vendor contracted by BellSouth and the CLEC's to:

- maintain the master database for LNP.
- coordinate the flow of information between service providers.

Numbering Plan Area (NPA)

A defined geographic area identified by a unique three digit code used in the North American Numbering Plan Area.

NXX

End Office Code

A three digit code used to identify a central office exchange. However, in a portable environment the last 4 digits or the 7-digit telephone number may not always reside in the central office exchange to which the NXX was natively assigned.

Plain Old Telephone Service (POTS)

Basic residence or business telephone service which provides users with simple telephone features or service.

Port In

A term used with Local Number Portability to indicate that a customer is changing his facility based local service provider from a CLEC to BellSouth and wishes to keep his same telephone number.

Port Out

A term used with Local Number Portability to indicate that a BellSouth customer is taking his telephone number with him to another facility based local service provider.

**Portability** 

The ability of the user to change local telephone companies, location and/or service without changing the telephone number.

### CG-LNCL-001

### **Local Number Portability Ordering Guide** for CLECs **Glossary of LNP Terms**

### Issue 1b, October 1999

Portable Number	Those numbers within an exchange that have portable capabilities and are assigned to a designated portable exchange. These are the numbers that are assigned to the designated default switch and have not been ported to another LSP. These numbers are commonly identified as working on the "Donor" switch.  Portable numbers are all numbers in an NXX where portability is allowed. Numbers will be declared portable on an NXX basis.
Ported Number	Those that have been assigned to other LSPs providing recipient switch access for Portable exchanges. This is commonly termed as the numbers assigned to the "Recipient" switches. The "Recipient" switch is not the default switch in the SCP. Ported numbers are the subset of portable numbers that have actually been moved from the LERG based switch (donor) to another switch (recipient).
Private Branch Exchange (PBX)	System typically installed in a business that serves as the central telephone system for that business and which may provide certain enhanced services for that business.
Recipient Switch	Switch/Office/Exchange — Refers to local end office switch to which an end-user is served, after changing SPs.
Remote Call Forwarding (RCF)	LNP deployment model generally viewed as an interim solution. For customers changing their local telephone company and wanting to keep their phone number, routes all incoming calls to the old company switch first. Then the calls are forwarded to a new phone
SCC	Neutral third party responsible for the E911 database administration. (SCC is not an abbreviation.)
Service Management System (SMS)	Computer facility permitting access to records contained in the number portability database. Receives Number Ported messages from NPAC.
Service Order Administration (SOA)	Interface to the NPAC for porting end-user TNs. Receives create and sends concurrence SVs.
Service Provider (SP)	A company that provides telephone service.
Subscription Version (SV)	A message that flows through the NPAC to provide information regarding LNP.

**Glossary of LNP Terms** 

Issue 1b, October 1999

Telecommunications Access Gateway (TAG)

TAG is a transaction based messaging system with data translation. TAG provides a by-directional flow of information between the CLEC and BellSouth, and gives the CLEC access to pre-ordering and ordering functionality.

Toll Message Rate Center (TMRC)

A uniquely defined geographic area:

- created to allow for the proper rating of toll and message charges.
- appears in LERG for a wire center/switch.

Trigger Order

6-Digit Trigger – identifies NPA XXX that is portable and causes querying. 10-Digit Trigger – end-users' telephone number. This trigger causes look up process so when the 10-digit trigger is dialed the call is routed through AIN to the SS7 database.

**Note:** "Trigger" is not available for all service types.

# BELLSOUTH / TCG RATES SERVICE PROVIDER NUMBER PORTABILITY Kentucky

		_
	CATEGORY	
	NOTES	
	RATES ELEMENT	
Inte	Interim Indicator	
ਤੋਂ 	rim Zone	
	BCS	
	USOC	
	Rec	
Non	First	
ecurring	Nonrecurring Add'I	RAIES
Nonrecurring Disconnect	Nonrect Discon	
urring	nrect Add'i	
Svc Order Submitted Elec per LSR	Svc Order Submitted Elec per LSR SOMEC	
Svc Order Submitted Manually per LSR		
horemental horemental Charge Manual Charge Manual Charge Manual Charge Svc Order vs.  Svc Order vs.  Electronic-1st Electronic-Add'	Incremental Charge - Manual Svc Order vs. Electronic-1st SOMAN	OSS
Incremental Charge - Manual Svc Order vs. Electronic-Add'l	Incremental Charge - Manual Svc Order vs. Electronic-Add'l	CSS RAIES
Incremental Charge - Charge - Manual Svc Manual Svc Manual Svc Charge - Manual Svc Charge - Manual Svc Charge - Manual Charge - Manual Svc Charge - Manual Charge - Manual Charge - Manual Svc Charge - Manual Charge - Manual Charge - Manual Charge - Manual Svc Charge	Incremental Charge - Manual Svc Order vs. Electronic-Disc E 1st SOMAN	
Increment Charge - Manual Sv Order vs Electronic-D Add'l	Incremental Charge - Manual Svc Order vs. Electronic-Disc Add'I SOMAN	

# ATTACHMENT 6 CONNECTIVITY BILLING AND RECORDING

# **ATTACHMENT 6**

### **CONNECTIVITY BILLING AND RECORDING**

## **TABLE OF CONTENTS**

1.1	GENERAL	3
1.2	BILLABLE INFORMATION AND CHARGES	5
1.3	MEET POINT BILLING	6
1.4	COLLOCATION	8
1.5	RIGHT-OF-WAY	9
1.6	INFORMATION SERVICES	
1.7	LOCAL NUMBER PORTABILITY	9
1.8	ISSUANCE OF BILLS - GENERAL	9
1.9	ELECTRONIC TRANSMISSIONS	10
1.10	TAPE OR PAPER TRANSMISSIONS	12
1.11	TESTING REQUIREMENTS	18
1.12	ADDITIONAL REQUIREMENTS	19
1.13	BILL ACCURACY CERTIFICATION	19
1.14	PAYMENT OF CHARGES	20
1.15	BILLING DISPUTES	20
1.16	LATE PAYMENT CHARGES	22
1.17	DISCONTINUANCE OF SERVICE	22
1.18	ADJUSTMENTS	23
2.	PROVISION OF CUSTOMER USAGE DATA	24
2.1	INTRODUCTION	
3.	LOCAL ACCOUNT MAINTENANCE	25
EXHIE	BIT A, LINE INFORMATION DATA BASE ("LIDB") STORAGE AGREEMENT	26
		20
EXHIE	BIT B, RAO HOSTING	31
EXHIE	BIT C, OPTIONAL DAILY USAGE FILE	36
EXHIE	BIT D, ENHANCED OPTIONAL DAILY USAGE FILE	.40
EXHIE	BIT E, RATES	

### **CONNECTIVITY BILLING AND RECORDING**

### 1.1 General

- 1.1.1 This Section describes the requirements for BellSouth to bill and record all charges TCG incurs for purchasing: (a) telecommunications services that BellSouth currently provides, or may offer hereafter for resale; (b) interconnection of BellSouth's network to TCG's network; (c) certain unbundled Network Elements and certain combinations of such unbundled Network Elements (Network Elements and Combinations) (resale, interconnection, Network Elements and Combinations shall collectively be referred to as "Billed Services"); and to provide Meet Point Billing and Mutual Compensation.
- 1.1.2 After receiving certification as a local exchange company from the appropriate regulatory agency, TCG will provide the appropriate BellSouth service center the necessary documentation in order for BellSouth to establish service for TCG.
- 1.1.3 Prior to submitting orders to BellSouth for local service, a master account must be established for TCG. TCG is required to provide the following before a master account is established: proof of PSC/PUC certification, the Application for Master Account, an Operating Company Number ("OCN") assigned by the National Exchange Carriers Association ("NECA") and a tax exemption certificate, if applicable.
- 1.1.4 Payment of all charges will be the responsibility of TCG. TCG shall make payment to BellSouth for all services billed. BellSouth is not responsible for payments not received by TCG from TCG's end user. BellSouth will not become involved in billing disputes that may arise between TCG and its end user. Payments made to BellSouth as payment on account will be credited to an accounts receivable master account and not to an end user's account.
- 1.1.5 Upon proof of tax exempt certification from TCG, the total amount billed to TCG will not include any taxes due from the end user to reflect the tax exempt certification and local tax laws. TCG will be solely responsible for the computation, tracking, reporting, and payment of taxes applicable to TCG's end user.
- 1.1.6 BellSouth will not perform billing and collection services for TCG as a result of the execution of this Agreement. All requests for billing services should be referred to the appropriate entity or operational group within BellSouth.

- 1.1.7 In order to safeguard its interest, BellSouth reserves the right to secure the account with a suitable form of security deposit, unless satisfactory credit has already been established. A CLEC may be deemed to have satisfactory credit if it rates a 5.0 or better on the Dun & Bradstreet Risk Assessment Monitor. In addition, in determining satisfactory credit, BellSouth evaluates factors such as payment history with suppliers, bank relationships, audited financial statement ratios, years in business, management history, number of liens, suits or judgments and pay history with BellSouth. To the extent not required as of the effective date of this Agreement, TCG shall not be required to furnish a security deposit or letter of credit to BellSouth absent an adverse material change in financial circumstances thereafter as determined in accordance with the foregoing factors. Such adverse material changes may be measured based upon changes that alone would not be deemed material but when considered in conjunction with past adverse trends, including adverse trends occurring prior to the effective date hereof, constitute an adverse material change.
- 1.1.7.1 Such security deposit shall take the form of an irrevocable Letter of Credit or other forms of security acceptable to BellSouth. Any such security deposit may be held during the continuance of the service as security for the payment of any and all accounts accruing for the service.
- 1.1.7.2 If a security deposit is required, such security deposit shall be made prior to the inauguration of service.
- 1.1.7.3. Such security deposit may not exceed two months' estimated billing.
- 1.1.7.4. The fact that a security deposit has been made in no way relieves TCG from complying with BellSouth's regulations as to advance payments and the prompt payment of bills on presentation nor does it constitute a waiver or modification of the regular practices of BellSouth providing for the discontinuance of service for non-payment of any sums due BellSouth.
- 1.1.7.5 BellSouth reserves the right to increase the security deposit requirements when, in its reasonable judgment, material changes in TCG's financial circumstances so warrant and/or gross monthly billing has increased significantly beyond the level initially used to determine the security deposit.
- 1.1.7.6 In the event that TCG defaults on its account, service to TCG will be terminated in accordance with Section 1.7 of this Attachment and any security deposits held will be applied to its account.
- 1.1.7.7 Interest on a security deposit shall accrue and be paid in accordance with the terms in the appropriate BellSouth tariff.

### 1.2 Billable Information and Charges

- 1.2.1 BellSouth will bill and record in accordance with this Agreement those charges TCG incurs as a result of TCG's purchasing Billed Services from BellSouth. BellSouth will bill charges for Billed Services through Carriers Access Billing System ("CABS") or in the CABS format. BellSouth will format all bills in CBOS Standard or CRIS/CLUB format, depending on the type of service ordered, and will include sufficient bill detail to identify the particular services ordered. For those Billed Services where standards have not yet been developed, BellSouth's billing format will change as necessary when standards are finalized by the industry forum.
- 1.2.2 BellSouth shall provide TCG a monthly bill that includes all charges incurred by and credits and/or adjustments due to TCG for those Billed Services ordered, established, utilized, discontinued or performed pursuant to this Agreement. Each bill provided by BellSouth to TCG shall include: (1) all non-usage sensitive charges incurred for the period beginning with the day after the current bill date and extending to, and including, the next bill date; (2) any known unbilled non-usage sensitive charges for prior periods; (3) unbilled usage sensitive charges for the period beginning with the last bill date and extending through the current bill date, except for detail usage for resold services which could extend beyond the current bill date, which are: per use vertical services, directory services, operator charges, IntraLATA toll and optional calling plans, excluding Watsaver® Service; (4) any known unbilled usage sensitive charges for prior periods; and (5) any known unbilled adjustments. Each bill shall set forth the quantity and description of each such Billed Services billed to TCG. All charges billed to TCG must indicate the state from which such charges were incurred except in cross boundary state situations. A listing of cross boundary exchanges has been provided to TCG.
- 1.2.3 The Bill Date, as defined herein, must be present on each bill transmitted by BellSouth to TCG and must be a valid calendar date. Bills should not be rendered for any charges which are incurred under this agreement on or before one (1) year proceeding the bill date. However, both parties recognize that situations exist which would necessitate billing beyond the one (1) year limit, as permitted by law. These exceptions are:
- 1.2.3.1 Charges connected with jointly provided services whereby meet point billing guidelines require either party to rely on records provided by a third party;
- 1.2.3.2 Charges incorrectly billed due to error in or omission of customer provided data such as PIU and PLU factors, or other ordering data.

- 1.2.3.3 Both parties agree that these limits will be superceded by any Bill Accuracy Certification Agreement which might be negotiated between the parties.
- 1.2.4 Charges for Billed Services shall be in conversation seconds for those services that are billed based on conversation time. For resold services, charges will be billed in accordance with retail billing standards. For other than resold services, the total seconds per chargeable rate element per end office will be totaled and rounded to the nearest whole minute. The incremental seconds per chargeable rate element per end office will be totaled and rounded to the next whole minute. Self reporting factors such as PLU and PIU will be used to determine jurisdiction of unidentifiable traffic.
- 1.2.5 Billing Account Numbers ("BANS") will be established in accordance with BellSouth billing policy and OBF standards. The BellSouth billing policy in effect at the time this Agreement is signed will govern the billing account structure during the term of this Agreement. BellSouth will provide such policy to TCG at such time. Changes to the BellSouth billing policy will be co-ordinated with TCG and the TCG Account Team to ensure that TCG will not be adversely impacted by such changes. TCG may request that certain categories of charges be included in separate bills which are to be sent to different billing addresses. TCG will submit such request through the Bona Fide Request/New Business Request ("BFR/NBR") process set forth in Attachment 10 of this Agreement, incorporated herein by this reference.
- 1.2.6 Each Party shall provide the other Party, at no additional charge, a contact person for the handling of any billing questions or problems that may arise during the implementation and performance of the terms and conditions of this Attachment 6. Billing questions subsequent to implementation will be directed to the appropriate BellSouth billing specialist.

### 1.3 Meet Point Billing

1.3.1 Where appropriate, TCG and BellSouth will establish meet-point billing ("MPB") arrangements in accordance with the Meet-Point Billing guidelines adopted by and contained in the OBF's MECAB and MECOD documents, except as modified herein. Both Parties will individually and collectively maintain provisions in their respective federal and state access tariffs, and/or provisions within the National Exchange Carrier Association ("NECA") Tariff No. 4, or any successor tariff to reflect the MPB arrangements identified in this Agreement, in MECAB and in MECOD.

- 1.3.2 TCG and BellSouth will implement the "Multiple Bill/Multiple Tariff" option in order to bill any interexchange carrier ("IXC") for that portion of the jointly provided switched exchange access service provided by TCG or BellSouth.
- 1.3.3 BellSouth shall provide to TCG the billing name, billing address, and carrier identification code ("CIC") of the IXCs that may utilize any portion of TCG's network in an TCG/BellSouth MPB arrangement in order to comply with the MPB Notification process as outlined in the MECAB document. Such information shall be provided to TCG in the format and via the medium that the Parties agree. If BellSouth does not have a CIC for any IXC that will utilize a portion of TCG's network in an TCG/BellSouth MPB arrangement, and for whom BellSouth must supply to TCG MPB billing information, BellSouth agrees that it will assist such carrier in obtaining a CIC expeditiously. Until such carrier has obtained a CIC, BellSouth will submit BellSouth's CIC on those MPB records provided to TCG for MPB. BellSouth understands and agrees that it will be solely responsible for obtaining any reimbursements from those carriers who have utilized the jointly provided networks of BellSouth and TCG.
- 1.3.4 BellSouth and TCG agree that in an MPB arrangement where one Party provides local transport and the other Party provides the end office switching, the Party who provides the end office switching is entitled to bill any residual interconnection charges ("RIC") and common carrier line ("CCL") charges associated with the traffic. The Parties further agree that in those MPB situations where one Party sub-tends the other Party's access tandem, the Party providing the access tandem is only entitled to bill the access tandem fee and any associated local transport charges. The Parties also agree that the Party who provides the end office switching is entitled to bill end office switching fees, local transport charges, RIC and CCL charges, as appropriate, and such other applicable charges. BellSouth and TCG agree that in a MPB arrangement, where transport is jointly provided, and/or the tandem is owned by one Party and the end office is owned by the other Party, charges will be billed using tariff rates and in accordance to MECAB guidelines.
- 1.3.5 BellSouth and TCG will record and transmit switched exchange access service records in accordance with the MECAB standards. Such data shall be transmitted to the other Party within ten (10) days of its recording. BellSouth and TCG will coordinate and exchange the billing account reference ("BAR") and billing account cross reference ("BACR") numbers or Operating Company Number ("OCN"), as appropriate, for the MPB arrangements described in this Agreement. Each Party will notify the other if the level of billing or other BAR/BACR elements change, resulting in a new BAR/BACR number.

- 1.3.6 If MPB data is not processed and delivered by either BellSouth or TCG and sent to the other Party within ten (10) days of their recording and in turn such Party is unable to bill the IXC for the appropriate charges, the Party who failed to deliver the data will be held liable for the amount of the unbillable charges.
- 1.3.7 If MPB data is not submitted within ten (10) days of their recording or is not in the proper format as set forth in this Agreement, and if as a result the other Party is delayed in billing the IXC for the appropriate charges it incurs, the delaying Party shall pay the other Party a late MPB data delivery charge which will be the total amount of the delayed charges times the highest interest rate (in decimal value) which may be levied by law for commercial transactions, compounded daily for the number of days from the date the MPB charges should have been received to and including the date the MPB charge information is actually received.
- 1.3.8 Errors in MPB data exchanged by the Parties may be discovered by TCG, BellSouth or the billable IXC. Both TCG and BellSouth agree to provide the other Party with notification of any discovered errors within two (2) business days of the discovery. The other Party shall correct the error within eight (8) business days of notification and resubmit the data. In the event the errors cannot be corrected within the time period specified above, the erroneous data shall be considered lost. If MPB data is lost due to incorrectable errors or otherwise, the Parties shall follow the procedures set forth in Section 1.15 of this Attachment 6.
- 1.3.9 Both Parties will provide the other a single point of contact to handle any MPB questions.
- 1.3.10 MPB will apply for all traffic bearing the 500, 700, 900, 8YY or any other non-geographic NPA which may be likewise designated for such traffic in the future.

### 1.4 Collocation

1.4.1 When TCG collocates with BellSouth in BellSouth's facility as described in this Agreement, capital expenditures (e.g., costs associated with building the "cage"), shall not be included in the bill provided to TCG pursuant to this Attachment 6. All such capital expenses shall be given a unique BAN and invoice number. All invoices for capital expenses shall be sent to the location specified by TCG for payment. All other non-capital recurring collocation expenses shall be billed to TCG in accordance with this Agreement. The CABS Billing Output Specifications ("BOS") documents provide the guidelines on how to bill the charges associated with collocation. The bill label for those collocation charges shall be entitled "Expanded Interconnection"

Service." For those nonmechanized bills, the bill label for non-capital recurring collocation expenses shall be entitled "Collocation".

### 1.5 Right-of-Way

1.5.1 Billing for right-of-way, poles and conduits will be addressed in Attachment 8 of this Agreement, incorporated herein by this reference.

### 1.6 Information Services

1.6.1 The transport for 976 and other information services calls will be billed in accordance with the reciprocal compensation arrangement described in Attachment 3 of this Agreement, incorporated herein by this reference.

### 1.7 Local Number Portability

1.7.1 When an IXC terminates an interLATA or intraLATA toll call to an TCG local exchange customer whose telephone number has been ported from BellSouth, the Parties agree that TCG shall receive those IXC access charges associated with end office switching, local transport, RIC and CCL, as appropriate. BellSouth shall receive any access tandem fees, dedicated and common transport charges, to the extent provided by BellSouth, and any Service Provider Number Portability ("SPNP") fees (i.e., such as RCF charges) set forth in this Agreement. When a call for which access charges are not applicable is terminated to an TCG local exchange customer whose telephone number has been ported from BellSouth, and is terminated on TCG's own switch, the Parties agree that the mutual compensation arrangements described in this Agreement shall apply.

### 1.8 Issuance of Bills - General

BellSouth and TCG will issue all bills in accordance with the terms and 1.8.1 conditions set forth in this Section. BellSouth and TCG will establish monthly billing dates ("Bill Date") for each Billing Account Number ("BAN"). Each BAN shall remain constant from month to month, unless changed as agreed to by the Parties. Each Party shall provide the other Party at least thirty (30) calendar days written notice prior to changing, adding or deleting a BAN. The Parties will provide one billing invoice associated with each BAN. Each invoice must contain an invoice number (which will vary from month to month). The bill date is the only varying invoice number available on the Resale bill. On each bill associated with a BAN, the appropriate invoice number and the charges contained on such invoice must be reflected. All bills must be received by the other Party no later than ten (10) calendar days from Bill Date and at least twenty (20) calendar days prior to the payment due date, whichever is earlier. Any bill received on a

Saturday, Sunday or a day designated as a holiday by the Chase Manhattan Bank of New York (or such other bank as TCG shall specify) will be deemed received the next business day. If either Party fails to receive billing data and information within the time period specified above, the payment due date will be extended by the number of days the bill is late.

- 1.8.2 BellSouth and TCG shall issue all CABS bills or bills in CBOS format containing such billing data and information in accordance with the most current version of CBOS, or if development time is required, within two (2) versions of the current CBOS standard. To the extent that there are no CBOS or MECAB standards governing the formatting of certain data, such data shall be issued in the format as mutually agreed upon by the parties.
- 1.8.3 Within thirty (30) days of finalizing the chosen billing media, each Party will provide the other Party written notice of which bills are to be deemed the official bills to assist the Parties in resolving any conflicts that may arise between the official bills and other bills received via a different media which purportedly contain the same charges as are on the official bill. If either Party requests an additional copy(ies) of a bill, such Party shall pay the other Party a reasonable fee per additional bill copy, unless such copy was requested due to errors, omissions, or corrections or the failure of the transmission to comply with the specifications set forth in this Agreement.
- 1.8.4 When sending bills via electronic transmission, to avoid transmission failures or the receipt of billing information that cannot be processed, the Parties shall provide each other with their respective process specifications. Each Party shall comply with the mutually acceptable billing processing specifications of the other. TCG and BellSouth shall provide each other reasonable notice if a billing transmission is received that does not meet such Party's specifications or that such Party cannot process. Such transmission shall be corrected and resubmitted to the other Party, at the resubmitting Party's sole expense, in a form that can be processed. The payment due date for such resubmitted transmissions will be twenty (20) days from the date that the transmission is received in a form that can be processed and that meets the specifications set forth in this Attachment 6.

### 1.9 Electronic Transmissions

1.9.1 BellSouth and TCG agree that each Party will transmit billing information and data in the appropriate CABS format electronically via CONNECT:Direct to the other Party at the location specified by such Party. The Parties agree that a T1.5 or 56kb circuit to Gateway for CONNECT:Direct is required. TCG data centers will be responsible for

originating the calls for data transmission via switched 56kb or T1.5 lines. If BellSouth has an established CONNECT:Direct link with TCG, that link can be used for data transmission if the location and applications are the same for the existing link. Otherwise, a new link for data transmission must be established. BellSouth must provide TCG/Alpharetta its CONNECT:Direct Node ID and corresponding VTAM APPL ID before the first transmission of data via CONNECT:Direct. TCG's CONNECT:Direct Node ID is "NDMATTA4" and VTAM APPL ID is "NDMATTA4" and must be included in BellSouth's CONNECT:Direct software. TCG will supply to BellSouth its RACF ID and password before the first transmission of data via CONNECT:Direct. Any changes to either Party's CONNECT:Direct Node ID must be sent to the other Party no later than twenty-one (21) calendar days before the changes take effect.

1.9.2 The following dataset format shall be used as applicable for those charges transmitted via CONNECT:Direct in CABS format:

### **Production Dataset**

AF25.AXXXXYYY.AZZZ.DDDEE	Production Dataset Name
AF25 =	Job Naming Convention
AXXXX =	Numeric Company Code
YYY =	LEC Remote
AZZZ =	RAO (Revenue Accounting Office)
DDD =	BDT (Billing Data Tape with or without CSR),
	MEGA, JBILL,
	TCGXX (XX=Bill Period),
	or CSR (Customer Service Record)
EE =	01 thru 31 (Bill Period) (optional)
	or
	GA (US Postal-State Code)

### **Test Dataset**

AF25.ATEST.AXXXX.DDD	Test Dataset Name
AF25.ATEST =	Job Naming Convention
AXXXX =	Numeric Company Code
DDD =	BDT (Billing Data Tape with or without CSR)
	or
	CSR (Customer Service Record)

### 1.10 Tape or Paper Transmissions

1.10.1 In the event either Party does not temporarily have the ability to send or receive data via CONNECT:Direct, that Party will transmit billing information to the other party via magnetic tape or paper, as agreed to by TCG and BellSouth. Billing information and data contained on magnetic tapes or paper for payment shall be sent to the Parties at the following locations. The Parties acknowledge that all tapes transmitted to the other Party via U.S. Mail or Overnight Delivery and which contain billing data will not be returned to the sending Party.

# TO TCG:

Tape Transmissions via U.S. Mail:	TCG	Attention: Bill Access Coordinator 300 North Point Parkway FLOC 144C09 Alpharetta, Georgia 30005
Tape Transmissions via Overnight Delivery:	TCG	Attention: Bill Access Coordinator 500 North Point Parkway FLOC 144C09 Alpharetta, Georgia 30005

Paper Transmissions via U.S. Mail:	TCG	Attention: Bill Access Coordinator Caller Service 6908 Alpharetta, Georgia 30009
Paper Transmissions via Overnight Delivery:	TCG	Attention: Bill Access Coordinator 500 North Point Parkway FLOC B1404 Alpharetta, Georgia 30005

### TO BellSouth:

Tape Transmissions:	BellSouth
	600 N. 19th Street
	7th Floor
	Birmingham, Alabama
	35203
	Attn: Interconnection
	Purchasing Center
Paper	BellSouth
Transmissions:	600 N. 19th Street
	7th Floor
	Birmingham, Alabama
	35203
	Attn: Interconnection
	Purchasing Center

- 1.10.2 Each Party will adhere to the tape packaging requirements set forth in this subsection. Where magnetic tape shipping containers are transported in freight compartments, adequate magnetic field protection shall be provided by keeping a typical 6-inch distance from any magnetic field generating device (except a magnetron-tape device). The Parties agree that they will only use those shipping containers that contain internal insulation to prevent damage. Each Party will clearly mark on the outside of each shipping container its name, contact and return address. Each Party further agrees that it will not ship any billing tapes in tape canisters.
- 1.10.3 All billing data transmitted via tape must be provided on a cartridge (cassette) tape and must be of high quality, conform to the Parties' record and label standards, 9-track, odd parity, 6250 BPI, group coded recording mode and extended binary-coded decimal interchange code ("EBCDIC"). Each reel of tape must be 100% tested at 20% or better "clipping" level with full width certification and permanent error free at final inspection. TCG reserves the right to destroy a tape that has been determined to have unrecoverable errors. TCG also reserves the right to replace a tape with one of equal or better quality.
- 1.10.4 Billing data tapes shall follow CBOS standards.
- 1.10.5 A single 6-digit serial number must appear on the external (flat) surface of the tape for visual identification. This number shall also appear in the "dataset serial number field" of the first header record of the IBM standard tape label. This serial number shall consist of the character "V" followed by the reporting location's four digit Originating Company Code and a numeric character chosen by the sending company. The external and internal label shall be the same. The dataset name shall appear on the flat side of the reel and also in the "data set name field" on the first header record of the IBM standard tape label. BellSouth's name, address, and contact shall appear on the flat side of the cartridge or reel.
- 1.10.6 Tape labels shall conform to IBM OS/VS Operating System Standards contained in the IBM Standard Labels Manual (GC26-3795-3). IBM standard labels are 80-character records recorded in EBCDIC, odd parity. The first four characters identify the labels:

Volume 1	Volume label
HDR1 and HDR2	Data set header labels
EOV1 and EOV2	Data set trailer labels (end-of-volume for multi-reel
	files)
EOF1 and EOF2	Data set trailer labels (end-of-data-set)

The HDR1, EOV1, and EOF1 labels use the same format and the HDR2, EOV2, and EOF2 labels use the same format.

### 1.10.7 The Standard Volume Label Format (Vol. 1) is described below:

FIELD NAME	CONTENTS
Label Identifier	The characters "VOL" identify this label as a volume label.
(3 bytes)	
Label Number (1 byte)	The relative position of this label within a set of labels of the
	same type; it is always a 1 for the IBM standard volume
	label.
Volume Serial Number	A unique identification code, normally numeric characters
(6 bytes)	(000001-999999), but may be alpha-numeric; if fewer
	than 6 characters, must be left-justified. This same code
	should also appear on the external (flat) surface of the
	volume for visual identification.
Reserved (1 byte)	Reserved for future use - should be recorded as blanks.
VTOC Pointer	Direct-access volumes only. This field is not used for tape
(10 bytes)	volumes and should be recorded as blanks.
Reserved (10 bytes)	Reserved for future use - should be recorded as blanks.
Owner Name and	Indicates a specific customer, person, installation, department,
Address	etc., to which the volume belongs. Any code or name is
Code(10 bytes)	acceptable.
Reserved (29 bytes)	Reserved for future use - should be recorded as blanks.

# 1.10.8 The IBM Standard Dataset Label 1 Format (HDR1, EOV1, EOF1) is described below:

FIELD NAME	CONTENTS
Label Identifier	Three characters that identify the label are:
(3 bytes)	HDR Header label (at the beginning of a dataset)
	EOV Trailer label (at the end of a tape volume, when the dataset
	continues on another volume)
	EOF Trailer label (at the end of a dataset).
Label Number (1 byte)	The relative position of this label within a set of labels of the same
	type; it is always a 1 for dataset label 1.
Dataset Identifier	The rightmost 17 bytes of the dataset name (includes GnnnnVnn
(17 bytes)	if the dataset is part of a generation data group). If the
	dataset name is less than 17 bytes, it is left-justified and
	the remainder of this field is padded with blanks.

FIELD NAME	CONTENTS
Dataset Serial Number (6 bytes)	The volume serial number of the tape volume containing the dataset. For multi-volume datasets, this field contains the serial number of the first volume of the aggregate created at the same time. The serial number can be any 6 alphanumeric characters, normally numeric (000001-999999). If the number of characters is fewer than 6 characters, the code must be left-justified and followed by blanks.
Volume Sequence Number (4 bytes)	A number (0001-9999) that indicates the order of volume within the multi-volume group created at the same time. This number is always 0001 for a single volume dataset.
Dataset Sequence Number (4 bytes)	A number (0001-9999) that indicates the relative position of the dataset within a multi-dataset group. This number is always 0001 for a single dataset organization.
Generation Number (4 bytes)	If the dataset is part of a generation data group, this field contains a number from 0001 to 9999 indicating the absolute generation number (the first generation is recorded as 0001). If the dataset is not part of a generation data group, this field contains blanks.
Version Number Of Generation (2 bytes)	If the dataset is part of a generation data group, this field a number from 00 to 99 indicating the version number of the generation (the first version is recorded as 00). If the dataset is not part of a generation data group, this field contains blanks.
Creation Date (6 bytes)	Year and day of the year when the dataset was created. The date is shown in the format byyddd where:  b = blank  yy = year(00-99)  ddd = day(001-366)
Expiration Date (6 bytes)	Year and day of the year when the dataset may be scratched or overwritten. The data is shown in the format byyddd where:  b = blank yy = year (00-99) ddd = day (001-366)
Dataset Security (1 byte)	<ul> <li>A code number indicating the security status of the dataset is as follows:</li> <li>No password protection</li> <li>Password protection Additional identification of the dataset is required before it can be read, written, or deleted (ignored if volume is RACF-defined)</li> <li>Password protection Additional identification of the dataset is required before it can be read, written, or deleted (ignored if volume is RACF-defined).</li> </ul>

FIELD NAME	CONTENTS
Block Count (6 bytes)	This field in the trailer label shows the number of data blocks in
	the dataset on the current volume. This field in the header
	label is always zeros (000000).
System Code	Unique code that identifies the system.
(13 bytes)	
Reserved (7 bytes)	Reserved for future use - should be recorded as blanks.

1.10.9 The IBM Standard Dataset Label 2 Format (HDR2, EOV2, EOF2) always follows dataset label 1 and contains additional information about the associated dataset as described below:

Label Identifier	Three characters that identify the label are as follows:
(3 bytes)	HDR Header label (at the beginning of a dataset)
(3 bytes)	, ,
	EOV Trailer label (at the end of a tape volume, when
	the dataset continues on another volume)
	EOF Trailer label (at the end of a dataset).
Label Number (1 byte)	The relative position of this label within a set of labels of the same
	type; it is always a 2 for dataset label 2.
Record Format	An alphabetic character that indicates the format of records in the
(1 byte)	associated dataset as follows:
	F Fixed length
	V Variable length
	U Undefined length.
Block Length (5 bytes)	A number up to 32760 that indicates the block length, in bytes.
	Interpretation of the number depends on the following
	associated record format in Field 3:
	Format F - Block length (must be a multiple of the logical
	record length in Field 5)
	Format V - Maximum block length (including the 4 byte
	length indicator in the block)
	Format U - Maximum block length.
Record Length	A number that indicates the record length, in bytes. Interpretation
(5 bytes)	of the number depends on the following associated record
(3 bytes)	format in Field 3:
	Format F - Logical record length
	Format V - Maximum logical record length (including the
	4 byte length indicator in the records)
	Format U - Zeros.

Tape Density (1 byte)	A code indicating the record density of the tape, as follows:
	Recording Density DEN Value 9-Track Tape
	DEN Value 9-Track Tape 3 1600 (PE)
	4 6250 (GCR)
	PE - is for phase encoded mode
	GCR - is for group coded recording mode.
Dataset Position	A code, indicating a volume switch, is as follows:
(1 byte)	0 - No volume switch has occurred
(1 byte)	1 - A volume switch previously occurred.
Job/Job Step	Identification of the job and job step that created the dataset. The
(17 bytes)	first 8 bytes contain the name of the job, the ninth byte is a
(17 bytes)	slash (/), and the final 8 bytes contain the name of the job
	step.
Tape Recording	A code or blanks indicating the tape recording technique used.
Technique	This field is recorded as blanks for 9-track tape. The only
(2 bytes)	technique available for 9-track tape is odd parity and no
	translation.
Control Characters	A code indicating whether a control character set was used to
(1 byte)	create the dataset and the type of control characters used:
	A Contains ASCII control characters
	M Contains machine control characters
	b Contains no control characters.
Reserved (1 byte)	Reserved for future use - should be recorded as blanks.
Block Attribute	A code indicating the block attribute used to create the dataset:
(1 byte)	B Blocked records
	S Spanned records
	R Blocked and spanned records
	b No blocked and no spanned records.
Reserved (8 bytes)	Bytes 40-42 - reserved for future use –should be blanks. Bytes
	43-47 - (3420 tape units only) serial number of creating
Observation Detect	tape unit. Blank for other units.
Checkpoint Dataset	In VS2-Release 2, this byte contains the identifier character C if
(1 byte)	the dataset is a checkpoint dataset; the byte is blank if the
	dataset is not a check point dataset or in other releases of
Reserved (32 hytos)	the VS systems.  Reserved for future use - should be recorded as blanks.
Reserved (32 bytes)	ועפטבועבע וטו וענעוב עטב - טווטעוע של ופנטועפע מט שומוועט.

## 1.11 Testing Requirements

1.11.1 At least thirty (30) calendar days prior to any BellSouth software releases that affect the mechanized bill format, BellSouth shall send to TCG bill data in the appropriate mechanized format for testing to ensure that the bills can be processed and that the bills comply with CBOS standards. After receipt of the test data from BellSouth, TCG

will notify BellSouth at least ten (10) days prior to the software release implementation date of any processing problems as a result of the software changes. If the transmission fails to meet CBOS standards, BellSouth shall make the necessary corrections prior to implementation to meet such CBOS standards.

- 1.11.2 BellSouth shall provide to TCG's Company Manager, located at 500 North Point Parkway, FLOC B1104B, Alpharetta, Georgia 30005, BellSouth's originating or state level company code so that it may be added to TCG's internal tables at least thirty (30) calendar days prior to testing or prior to a change in BellSouth's originating or state level company code.
- 1.11.3 Test tapes containing the transmitted TCG billing data and information will be sent during the testing period, per request, to the following location:

Test Tapes:	TCG
1 001 1 4 001	Attention: Bill Access
	Testing Coordinator
	500 North Point Parkway
	FLOC B1104B
	Alpharetta, Georgia 30005

## 1.12 Additional Requirements

- 1.12.1 BellSouth agrees that if it transmits data to TCG in a mechanized format, BellSouth will also comply with the following specifications which are not contained in CABS guidelines but which are necessary for TCG to process billing information and data:
- 1.12.1.1 The BAN shall not contain embedded spaces or low values.
- 1.12.1.2 The Bill Date shall not contain spaces or non-numeric values.
- 1.12.1.3 Each bill must contain at least one detail record.
- 1.12.1.4 Any "From" Date should be less than the associated "Thru" Date and neither date can contain spaces.
- 1.12.1.5 The Invoice Number must not have embedded spaces or low values.

## 1.13 Bill Accuracy Certification

1.13.1 The Parties agree that in order to ensure the proper performance and integrity of the entire billing process, BellSouth will be responsible and accountable for transmitting to TCG an accurate and current bill.

BellSouth agrees to implement control mechanisms and procedures to render a bill that accurately reflects the Billed Services ordered and used by TCG. Accordingly, at TCG's option on a connectivity by connectivity basis, TCG and BellSouth agree to model, for the purposes of this Agreement, the process and methodology for access certification set forth in the Access Billing Supplier Quality Certification Operating Agreement dated August 13, 1993, executed by TCG and BellSouth which governs certification of access bills for interLATA and intraLATA calls. At the point TCG and BellSouth mutually agree that pre-certification is complete, all billing disputes will be handled pursuant to a billing supplier quality certification operating agreement to be executed by the Parties.

#### 1.14 Payment Of Charges

- 1.14.1 Subject to the terms of this Agreement, TCG and BellSouth will pay each other within thirty (30) calendar days from the Bill Date, or twenty (20) calendar days from the receipt of the bill, whichever is later. If the payment due date is a Sunday or is a Monday that has been designated a bank holiday by the Chase Manhattan Bank of New York (or such other bank as TCG specifies), payment will be made the next business day. If the payment due date is a Saturday or is on a Tuesday, Wednesday, Thursday or Friday that has been designated a bank holiday by the Chase Manhattan Bank of New York (or such other bank as TCG specifies), payment will be made on the preceding business day.
- 1.14.2 Payments shall be made in U.S. Dollars via electronic funds transfer ("EFT") to the other Party's bank account. At least thirty (30) days prior to the first transmission of billing data and information for payment, BellSouth and TCG shall provide each other the name and address of its bank, its account and routing number and to whom billing payments should be made payable. If such banking information changes, each Party shall provide the other Party at least sixty (60) days written notice of the change and such notice shall include the new banking information. The Parties will render payment via EFT. TCG will provide BellSouth with one address to which such payments shall be rendered and BellSouth will provide TCG with one address to which such payments shall be rendered. In the event TCG receives multiple bills from BellSouth which are payable on the same date, TCG may remit one payment for the sum of all bills payable to BellSouth's bank account specified in this subsection if TCG provides payment advice to BellSouth. Each Party shall provide the other Party with a contact person for the handling of billing payment questions or problems.

#### 1.15 Billing Disputes

- 1.15.1 On a connectivity by connectivity basis and until such time as a precertification process is in place, each party agrees to notify the other party in writing upon the discovery of a billing dispute. The disputing party agrees to provide the billing party sufficient documentation to investigate the dispute and may withhold any disputed amounts supported by such documentation. Until documentation is provided all outstanding billed amounts will be considered past due. In the event of a billing dispute, the parties will endeavor to resolve the dispute within sixty (60) calendar days of the dispute notification date. Resolution of the dispute is expected to occur at the first level of management resulting in a recommendation for settlement of the dispute.
- 1.15.2 If the issues are not resolved within the allotted time frame, each of the parties shall appoint a designated representative who has authority to settle the dispute and who is at a higher level of management than the persons with direct responsibility for administration of this Agreement. The designated representatives shall meet as often as they reasonably deem necessary in order to discuss the dispute and negotiate in good faith in an effort to resolve such dispute. The specific format for such discussions will be left to the discretion of the designated representatives, however all reasonable requests for relevant information made by one Party to the other Party shall be honored.
- 1.15.3 If the Parties are unable to resolve issues related to the disputed amounts within forty-five (45) days after the parties' appointment of designated representatives, the dispute will be resolved in accordance with the dispute resolution procedure set forth in Section 16 of the General Terms and Conditions of this Agreement, incorporated herein by this reference.
- 1.15.4 If a party disputes a charge and does not pay such charge by the payment due date, such charges shall be subject to late payment charges as set forth in Section 1.16 of this Attachment 6. If a party disputes charges and the dispute is resolved in favor of such party, the other party shall credit the bill of the disputing party for the amount of the disputed charges along with any late payment charges assessed no later than the second Bill Date after the resolution of the dispute. Accordingly, if a party disputes charges and the dispute is resolved in favor of the other party, the disputing party shall pay the other party the amount of the disputed charges and any associated late payment charges assessed no later than the second bill payment due date after the resolution of the dispute.

#### 1.16 Late Payment Charges

1.16.1 If either Party fails to remit payment for any charges described in this Attachment 6 by the payment due date, or if a payment or any portion of a payment is received by either Party after the payment due date, or if a payment or any portion of a payment is received in funds which are not immediately available to the other Party, then a late payment penalty shall be assessed. For bills rendered by BellSouth for payment by TCG, the late payment charge shall be calculated based on the portion of the payment not received by the payment due date times the late factor as set forth in the following BellSouth tariffs, based upon the service for which payment was not received: for general subscriber services, Section A2 of the General Subscriber Services Tariff; for private line service, Section B2 of the Private Line Service Tariff: and for access service. Section E2 of the Access Service Tariff. For bills rendered by TCG for payment by BellSouth the late payment charge shall be calculated based on the portion of the payment not received by the payment date times the lesser of (i) .one and one-half percent (1 1/2%) per month or (ii) the highest interest rate (in decimal value) which may be charged by law for commercial transactions, compounded daily for the number of days from the payment date to and including the date that payment is actual made. In no event, however, shall interest be assessed by TCG on any previously assessed late payment charges. BellSouth shall only assess interest on previously assessed late payment charges in a state where it has the authority pursuant to its tariffs. Bill disputes shall not be submitted by either party for any charge on or after one (1) year following the bill date of the bill on which the charge first appears.

#### 1.17 Discontinuance of Service

- 1.17.1 The procedures for discontinuing service to an end user are as follows:
- 1.17.1.1 Where possible, BellSouth will deny service to TCG's end user on behalf of, and at the request of, TCG. Upon restoration of the end user's service, restoral charges will apply and will be the responsibility of TCG.
- 1.17.1.2 At the request of TCG, BellSouth will disconnect an TCG end user.
- 1.17.1.3 All requests by TCG for denial or disconnection of an end user for nonpayment must be in writing.
- 1.17.1.4 TCG will be made solely responsible for notifying the end user of the proposed disconnection of the service.
- 1.17.1.5 BellSouth may disconnect and reuse facilities when the facility is in a denied state and BellSouth has received an order to establish new

service or transfer of service from an end user or an end user's CLEC at the same address served by the denied facility.

- 1.17.2 The procedures for discontinuing service to TCG are as follows:
- 1.17.2.1 BellSouth reserves the right to suspend or terminate service for nonpayment of undisputed amounts or in the event of prohibited, unlawful or improper use of the facilities or service.
- 1.17.2.2 If payment of undisputed amounts is not received by the bill day in the month after the original bill day, BellSouth may provide written notice to TCG, that additional applications for service will be refused and that any pending orders for service will not be completed if payment of undisputed amounts is not received by the fifteenth day following the date of the notice. In addition BellSouth may, at the same time, give thirty days notice to the person designated by TCG to receive notices of noncompliance, and discontinue the provision of existing services to TCG at any time thereafter.
- 1.17.2.3 In the case of such discontinuance, all billed undisputed charges, as well as applicable termination charges, shall become due.
- 1.17.2.4 If BellSouth does not discontinue the provision of the services involved on the date specified in the thirty (30) days' notice and TCG's noncompliance continues, nothing contained herein shall preclude BellSouth's right to discontinue the provision of the services to TCG without further notice.
- 1.17.2.5 If payment of undisputed charges is not received or arrangements made for payment by the date given in the written notification, TCG's services will be discontinued. Upon discontinuance of service on a TCG's account, service to TCG's end users will be denied. BellSouth will also reestablish service at the request of the end user or TCG upon payment of the appropriate connection fee and subject to BellSouth's normal application procedures. TCG is solely responsible for notifying the end user of the proposed disconnection of the service.
- 17.2.6 If within fifteen days after an end user's service has been denied, TCG has not contacted BellSouth in reference to restoring service, the end user's service will be disconnected.

#### 1.18 Adjustments

1.18.1 Subject to the terms of this Attachment 6, BellSouth will adjust incorrect billing charges to TCG. Such adjustments shall be set forth in the appropriate section of the bill pursuant to CBOS or CLUB/EDI standards.

#### 1.19 Revenue Protection

- 1.19.1 Where BellSouth services are being resold and where TCG is using a BellSouth port, TCG will have the use of all present and future fraud prevention or revenue protection features, including prevention, detection, or control functionality embedded within any of the network elements available to BellSouth. These features include, but are not limited to, screening codes, call blocking of international, 900, and 976 numbers.
- 1.19.2 The Party causing a provisioning, maintenance or signal network routing error that results in uncollectible or unbillable revenues to the other Party shall be liable for the amount of the revenues lost by the Party unable to bill or collect the revenues less costs that would have been incurred from gaining such revenues.
- 1.19.3 Uncollectible or unbillable revenues resulting from the accidental or malicious alteration of software underlying Network Elements or their subtending operational support systems by unauthorized third parties shall be the responsibility of the Party having administrative control of access to said Network Element or operational support system software to the extent such unbillable or uncollectible revenue results from the gross negligence or willful act or omission of the Party having such administrative control.
- 1.19.4 BellSouth shall be responsible for any uncollectible or unbillable revenues resulting from the unauthorized physical attachment to loop facilities from the Main Distribution Frame up to and including the Network Interface Device, including clip-on fraud to the extent such unbillable or uncollectible revenue results from the gross negligence or willful act or omission of BellSouth. BellSouth shall provide soft dial tone to allow only the completion of calls to final termination points required by law.

#### 2. PROVISION OF CUSTOMER USAGE DATA

#### 2.1 Introduction

- 2.1.1 This Section sets forth the terms and conditions for BellSouth's provision of Recorded Usage Data to TCG.
- 2.1.2 Line Information Database ("LIDB") is a database system designed to provide for validation of calling card and other billing information. LIDB provides screening validation on operator assisted calls on billing number records and is offered under a separate agreement. The Parties' agreement relating to LIDB Storage is included as Exhibit A to this Attachment 6, incorporated herein by this reference.

- 2.1.3 RAO Hosting is the process by which a telecommunications company agrees to "host" another company solely for the purpose of message exchange over the Centralized Message Distribution System ("CMDS"). RAO Hosting includes the following: RAO Code Assignment, Message Exchange via the CMDS system, and Inter-Company Settlements. The Parties' RAO Hosting Agreement is included as Exhibit B to this Attachment 6, incorporated herein by this reference.
- 2.1.4 Optional Daily Usage File ("ODUF") contains billable messages that were carried over the BellSouth Network and processed in the BellSouth Billing System, but billed to the TCG account. The Parties' ODUF agreement is included as Exhibit C to this Attachment 6, incorporated herein by this reference.
- 2.1.5 Enhanced Optional Daily Usage File ("EODUF") provides usage data for local calls originating from resold Flat Rate Business and Residential Lines. The Parties' EODUF agreement is included as Exhibit D to this Attachment 6, incorporated herein by this reference.
- 2.1.6 Access Daily Usage File ("ADUF") contains access messages associated with a port that TCG has purchased from BellSouth. The Parties' ADUF agreement is included as Exhibit E to this Attachment 6, incorporated herein by this reference.

#### 3. LOCAL ACCOUNT MAINTENANCE

- 3.1 When BellSouth provides local switching to TCG (e.g., where TCG is reselling BellSouth's services or is employing loop port combination to provide local service) BellSouth shall provide local account maintenance information and service as described herein.
- 3.2 When notified by a CLEC (or from the end user to change to BellSouth service) that an TCG end user has switched its local service to the other CLEC's service (or to BellSouth), BellSouth shall send TCG a loss notification message to inform TCG that its end user has switched to another CLEC (or to BellSouth). The Parties agree to utilize LSOG4 or the most current industry ordering guideline standard established by the OBF that contains the loss notification message.
- 3.3 BellSouth shall send loss notification messages to TCG six (6) days a week using the applicable release of EDI as the electronic medium for transmitting the loss notification message.
- 3.4 BellSouth shall accept and process intraLATA and interLATA PIC changes sent by TCG. When an TCG local end user switches its IXC, TCG will enter the PIC change into the current local order system, and

will generate an intraLATA or interLATA PIC Service Change Order that will be sent to BellSouth for provisioning over the existing ordering gateway.

3.5 When TCG is notified by an intraLATA or interLATA carrier using a Transaction Code ("TC") "01" PIC order record than an TCG local end user has changed its intraLATA or interLATA PIC, BellSouth shall reject the order and notify the intraLATA or interLATA carrier that a CARE PIC record should be sent to TCG. BellSouth shall notify the intraLATA or interLATA carrier by creating a '3148' (for resale or UNE-P) or a '3150' (for ported numbers) reject transaction record, and shall populate the TCG provided TCG Operating Company Code on the reject record. The intraLATA and interLATA carrier should redirect the TC01 order to TCG for processing the PIC.

Exhibit A, Page 1 of 5

## LINE INFORMATION DATA BASE ("LIDB") STORAGE AGREEMENT

#### I. SCOPE

This Exhibit sets forth the terms and conditions pursuant to which BellSouth agrees to store in its LIDB certain information at the request of TCG and pursuant to which BellSouth, its LIDB customers and TCG shall have access to such information. TCG understands that BellSouth provides access to information in its LIDB to various telecommunications service providers pursuant to applicable tariffs and agrees that information stored at the request of Local Exchange Carrier, pursuant to this Exhibit, shall be available to those telecommunications service providers.

#### 1.2 Definitions

- 1.2.1 Billing number a number used by BellSouth for the purpose of identifying an account liable for charges. This number may be a line or a special billing number.
- 1.2.2 Line number a ten-digit number assigned by BellSouth that identifies a telephone line associated with a resold local exchange service, or with a SPNP arrangement.
- 1.2.3 Special billing number a ten-digit number that identifies a billing account established by BellSouth in connection with a resold local exchange service or with a SPNP arrangement.
- 1.2.4 Calling Card number a billing number plus PIN number assigned by BellSouth.
- 1.2.5 PIN number a four digit security code assigned by BellSouth which is added to a billing number to compose a fourteen digit calling card number.
- 1.2.6 Toll billing exception indicator associated with a billing number to indicate that it is considered invalid for billing of collect calls or third number calls or both, by the Local Exchange Company.

Exhibit A, Page 2 of 5

- 1.2.7 Billed Number Screening refers to the activity of determining whether a toll billing exception indicator is present for a particular billing number.
- 1.2.8 Calling Card Validation refers to the activity of determining whether a particular calling card number exists as stated or otherwise provided by a caller.
- 1.2.9 Billing number information information about billing number or Calling Card number as assigned by BellSouth and toll billing exception indicator provided to BellSouth by the Local Exchange Company.
- 1.3 LIDB is accessed for the following purposes:

Billed Number Screening Calling Card Validation Fraud Control

- 1.4.1 BellSouth will provide seven days per week, 24-hours per day, fraud monitoring on Calling Cards, bill-to-third and collect calls made to numbers in BellSouth's LIDB, provided that such information is included in the LIDB query. BellSouth will establish fraud alert thresholds and will notify TCG within 2 hours of fraud alerts so that the TCG may take action it deems appropriate. At TCG's request, BellSouth shall block and restrict calling card, third party billing and collect call, and validation in its LIDB within two (2) hours of receiving TCG's request. Local Exchange Company understands and agrees BellSouth will administer all data stored in the LIDB, including the data provided by Local Exchange Company pursuant to this Exhibit, in the same manner as BellSouth's data for BellSouth's end users. BellSouth shall not be responsible to TCG for any lost revenue which may result from BellSouth's administration of the LIDB pursuant to its established practices and procedures as they exist and as they may be changed by BellSouth in its sole discretion from time to time.
- 1.4.2 TCG understands that BellSouth currently has in effect numerous billing and collection agreements with various interexchange carriers and billing clearing houses. TCG further understands that these billing and collection customers of BellSouth query BellSouth's LIDB to determine whether to accept various billing options from end users. Additionally, TCG understands that presently BellSouth has no method to differentiate between BellSouth's own billing and line data in

Exhibit A, Page 3 of 5

the LIDB and such data which it includes in the LIDB on TCG's behalf pursuant to this Exhibit. Therefore, until such time as BellSouth can and does implement in its LIDB and its supporting systems the means to differentiate TCG's data from BellSouth's data and the Parties execute appropriate amendments hereto, the following terms and conditions shall apply:

- 1.4.2.1 TCG agrees that it will accept responsibility for telecommunications services billed by BellSouth for its billing and collection customers for TCG's end user accounts which are resident in LIDB pursuant to this Exhibit. TCG's authorizes BellSouth to place such charges on TCG's bill from BellSouth and agrees that it shall pay all such charges. Charges for which TCG hereby takes responsibility include, but are not limited to, collect and third number calls.
- 1.4.2.2 Charges for such services shall appear on a separate BellSouth bill page identified with the name of the entity for which BellSouth is billing the charge.
- 1.4.2.3 TCG shall have the responsibility to render a billing statement to its end users for these charges, but TCG's obligation to pay BellSouth for the charges billed shall be independent of whether TCG is able or not to collect from the TCG's end users.
- 1.4.2.4 BellSouth shall not become involved in any disputes between TCG and the entities for which BellSouth performs billing and collection. BellSouth will not issue adjustments for charges billed on behalf of an entity to TCG. It shall be the responsibility of the TCG and the other entity to negotiate and arrange for any appropriate adjustments.

#### 2. FEES FOR SERVICE AND TAXES

2.1 TCG will not be charged a fee for storage services provided by BellSouth to TCG, as described in Section I of this Exhibit.

#### 3. MISCELLANEOUS

- It is understood and agreed to by the parties that BellSouth may provide similar services to other companies.
- 3.2 All terms, conditions and operations under this Agreement shall be performed in accordance with, and subject to, all applicable local, state

Exhibit A, Page 4 of 5

or federal legal and regulatory tariffs, rulings, and other requirements of the federal courts, the U. S. Department of Justice and state and federal regulatory agencies. Nothing in this Agreement shall be construed to cause either party to violate any such legal or regulatory requirement and either party's obligation to perform shall be subject to all such requirements.

This Exhibit constitutes the entire agreement between TCG and BellSouth which supersedes all prior agreements or contracts, oral or written representations, statements, negotiations, understandings, proposals and undertakings with respect to the subject matter hereof.

#### 4. RESALE

- 4.1 This Section sets forth the terms and conditions for TCG's provision of billing number information to BellSouth for inclusion in BellSouth's LIDB. BellSouth will store in its LIDB the billing number information provided by TCG, and BellSouth will provide responses to on-line, call-by-call queries to this information for purposes specified in Section 1.3 of this Exhibit A.
- 4.2 Responsibilities of Parties
- 4.2.1 BellSouth will include billing number information associated with resold exchange lines or SPNP arrangements in its LIDB. The TCG will request any toll billing exceptions via the Local Service Request ("LSR") form used to order resold exchange lines, or the SPNP service request form used to order SPNP arrangements.
- 4.2.2 Under normal operating conditions, BellSouth shall include the billing number information in its LIDB upon completion of the service order establishing either the resold local exchange service or the SPNP arrangement, provided that BellSouth shall not be held responsible for any delay or failure in performance to the extent such delay or failure is caused by circumstances or conditions beyond BellSouth's reasonable control. BellSouth will store in its LIDB an unlimited volume of the working telephone numbers associated with either the resold local exchange lines or the SPNP arrangements. For resold local exchange lines or for SPNP arrangements, BellSouth will issue line-based calling cards only in the name of TCG. BellSouth will not issue line-based calling cards in the name of TCG's individual end users. In the event

Exhibit A, Page 5 of 5

that TCG wants to include calling card numbers assigned by TCG in the BellSouth LIDB, a separate agreement is required.

- 4.2.3 BellSouth will provide responses to on-line, call-by-call queries to the stored information for the specific purposes listed in the next paragraph.
- 4.2.4 BellSouth is authorized to use the billing number information to perform the following functions for authorized users on an on-line basis:
- 4.2.4.1 Validate a 14 digit Calling Card number where the first 10 digits are a line number or special billing number assigned by BellSouth, and where the last four digits (PIN) are a security code assigned by BellSouth.
- 4.2.4.2 Determine whether the TCG has identified the billing number as one which should not be billed for collect or third number calls, or both.

Exhibit B, Page 1 of 5

#### **RAO HOSTING**

- 1 RAO Hosting, Calling Card and Third Number Settlement System ("CATS") and Non-Intercompany Settlement System ("NICS") services provided to TCG by BellSouth will be in accordance with the methods and practices regularly adopted and applied by BellSouth to its own operations during the term of this Agreement, including such revisions as may be made from time to time by BellSouth. BellSouth shall provide TCG with notice of such revisions sixty (60) days prior to implementation.
- TCG shall furnish all relevant information required by BellSouth for the provision of RAO Hosting, CATS and NICS.
- Applicable compensation amounts will be billed by BellSouth to TCG on a monthly basis in arrears. Amounts due from one Party to the other (excluding adjustments) are payable within thirty (30) days of receipt of the billing statement.
- TCG must have its own unique RAO code. Requests for establishment of RAO status where BellSouth is the selected Centralized Message Distribution System ("CMDS") interfacing host, require written notification from TCG to the BellSouth RAO Hosting coordinator at least eight (8) weeks prior to the proposed effective date. The proposed effective date will be mutually agreed upon between the Parties with consideration given to time necessary for the completion of required Telcordia (formerly BellCore) functions. BellSouth will request the assignment of an RAO code from its connecting contractor, currently Telcordia (formerly BellCore), on behalf of TCG and will coordinate all associated conversion activities.
- BellSouth will receive messages from TCG that are to be processed by BellSouth, another LEC or CLEC in the BellSouth region or a LEC outside the BellSouth region.
- BellSouth will perform invoice sequence checking, standard EMI format editing, and balancing of message data with the EMI trailer record counts on all data received from TCG.
- All data received from TCG that is to be processed or billed by another LEC or CLEC within the BellSouth region will be distributed to

Exhibit B, Page 2 of 5

that LEC or CLEC in accordance with the agreement(s) which may be in effect between BellSouth and the involved LEC or CLEC.

- All data received from TCG that is to be placed on the CMDS network for distribution outside the BellSouth region will be handled in accordance with the agreement(s) which may be in effect between BellSouth and its connecting contractor [currently Telcordia (formerly BellCore)].
- 9 BellSouth will receive messages from the CMDS network that are destined to be processed by TCG and will forward them to TCG on a daily basis.
- Transmission of message data between BellSouth and TCG will be via CONNECT: Direct.
- All messages and related data exchanged between BellSouth and TCG will be formatted in accordance with accepted industry standards for EMI formatted records and packed between appropriate EMI header and trailer records, also in accordance with accepted industry standards.
- TCG will ensure that the recorded message detail necessary to recreate files provided to BellSouth will be maintained for back-up purposes for a period of three (3) calendar months beyond the related message dates.
- Should it become necessary for TCG to send data to BellSouth more than sixty (60) days past the message date(s), TCG will notify BellSouth in advance of the transmission of the data. If there will be impacts outside the BellSouth region, BellSouth will work with its connecting contractor and TCG to notify all affected Parties.
- In the event that data to be exchanged between the two Parties should become lost or destroyed, both Parties will work together to determine the source of the problem. Once the cause of the problem has been jointly determined and the responsible Party (BellSouth or TCG) identified and agreed to, the company responsible for creating the data (BellSouth or TCG) will make every effort to have the affected data restored and retransmitted. If the data cannot be retrieved, the responsible Party will be liable to the other Party for any resulting lost revenue. Lost revenue may be a combination of revenues that could

Exhibit B, Page 3 of 5

not be billed to the end users and associated access revenues. Both Parties will work together to estimate the revenue amount based upon historical data through a method mutually agreed upon. The resulting estimated revenue loss will be paid by the responsible Party to the other Party within three (3) calendar months of the date of problem resolution, or as mutually agreed upon by the Parties.

- Should an error be detected by the EMI format edits performed by BellSouth on data received from TCG, the entire pack containing the affected data will not be processed by BellSouth. BellSouth will notify TCG of the error condition. TCG will correct the error(s) and will resend the entire pack to BellSouth for processing. In the event that an out-of-sequence condition occurs on subsequent packs, TCG will resend these packs to BellSouth after the pack containing the error has been successfully reprocessed by BellSouth.
- In association with message distribution service, BellSouth will provide TCG with associated intercompany settlements reports (CATS and NICS) as appropriate.
- In no case shall either Party be liable to the other for any direct or consequential damages incurred as a result of the obligations set out in this agreement.
- 18 RAO Compensation
- 18.1 Rates for message distribution service provided by BellSouth for TCG are as set forth in Exhibit F to this Attachment 6, incorporated herein by this reference.
- 18.2 Rates for data transmission associated with message distribution service are as set forth in Exhibit F to this Attachment 6, incorporated herein by this reference.
- Data circuits (private line or dial-up) will be required between BellSouth and TCG for the purpose of data transmission. Where a dedicated line is required, TCG will be responsible for ordering the circuit, overseeing its installation and coordinating the installation with BellSouth. TCG will also be responsible for any charges associated with this line. Equipment required on the BellSouth end to attach the line to the mainframe computer and to transmit successfully ongoing will be negotiated on a case by case basis. Where a dial-up facility is

Exhibit B, Page 4 of 5

required, dial circuits will be installed in the BellSouth data center by BellSouth and the associated charges assessed to TCG. Additionally, all message toll charges associated with the use of the dial circuit by TCG will be the responsibility of TCG. Associated equipment on the BellSouth end, including a modem, will be negotiated on a case by case basis between the Parties.

- 18.4 All equipment, including modems and software, that is required on TCG's end for the purpose of data transmission will be the responsibility of TCG.
- 19 Intercompany Settlements Messages
- This Section addresses the settlement of revenues associated with traffic originated from or billed by TCG as a facilities based provider of local exchange telecommunications services outside the BellSouth region. Only traffic that originates in one Bell operating territory and bills in another Bell operating territory is included. Traffic that originates and bills within the same Bell operating territory will be settled on a local basis between TCG and the involved company(ies), unless that company is participating in NICS.
- Both traffic that originates outside the BellSouth region by TCG and is billed within the BellSouth region, and traffic that originates within the BellSouth region and is billed outside the BellSouth region by TCG, is covered by this Agreement (CATS). Also covered is traffic that either is originated by or billed by TCG, involves a company other than TCG, qualifies for inclusion in the CATS settlement, and is not originated or billed within the BellSouth region (NICS).
- 19.3 Once TCG is operating within the BellSouth territory, revenues associated with calls originated and billed within the BellSouth region will be settled via Telcordia's (formerly BellCore), its successor or assign, NICS system.
- 19.4 BellSouth will receive the monthly NICS reports from Telcordia (formerly BellCore), its successor or assign, on behalf of TCG. BellSouth will distribute copies of these reports to TCG on a monthly basis.
- 19.5 BellSouth will receive the monthly CATS reports from Telcordia (formerly BellCore), its successor or assign, on behalf of TCG.

Exhibit B, Page 5 of 5

BellSouth will distribute copies of these reports to TCG on a monthly basis.

- 19.6 BellSouth will collect the revenue earned by TCG from the Bell operating company in whose territory the messages are billed (CATS), less a per message billing and collection fee of five cents (\$0.05), on behalf of TCG. BellSouth will remit the revenue billed by TCG to the Bell operating company in whose territory the messages originated, less a per message billing and collection fee of five cents (\$0.05), on behalf of TCG. These two amounts will be netted together by BellSouth and the resulting charge or credit issued to TCG via a monthly Carrier Access Billing System ("CABS") miscellaneous bill.
- 19.7 BellSouth will collect the revenue earned by TCG within the BellSouth territory from another CLEC also within the BellSouth territory (NICS) where the messages are billed, less a per message billing and collection fee of five cents (\$0.05), on behalf of TCG. BellSouth will remit the revenue billed by TCG within the BellSouth region to the CLEC also within the BellSouth region, where the messages originated, less a per message billing and collection fee of five cents (\$0.05). These two amounts will be netted together by BellSouth and the resulting charge or credit issued to TCG via a monthly CABS miscellaneous bill.
- 19.8 BellSouth and TCG agree that monthly netted amounts of less than fifty dollars (\$50.00) will not be settled.

Exhibit C, Page 1 of 4

#### **OPTIONAL DAILY USAGE FILE**

- Upon written request from TCG, BellSouth will provide the Optional Daily Usage File ("ODUF") service to TCG pursuant to the terms and conditions set forth in this section.
- TCG shall furnish all relevant information required by BellSouth for the provision of the Optional Daily Usage File.
- The Optional Daily Usage Feed will contain billable messages that were carried over the BellSouth Network and processed in the BellSouth Billing System, but billed to an TCG end user.

Charges for delivery of the Optional Daily Usage File will appear on the TCGs' monthly bills. The charges are as set forth in Exhibit A to this Attachment 6, incorporated herein by this reference.

- The Optional Daily Usage Feed will contain both rated and unrated messages. All messages will be in the standard Alliance for Telecommunications Industry Solutions ("ATIS") EMI record format.
- Messages that error in the billing system of the TCG will be the responsibility of the TCG. If, however, the TCG should encounter significant volumes of errored messages that prevent processing by the TCG within its systems, BellSouth will work with the TCG to determine the source of the errors and the appropriate resolution.
- The following specifications shall apply to the Optional Daily Usage Feed.
- 6.1 Usage To Be Transmitted
- 6.1.1 The following messages recorded by BellSouth will be transmitted to the TCG:
  - message recording for per use/per activation type services (examples: Three Way Calling, Verify, Interrupt, Call Return, ETC.)
  - measured billable Local
  - Directory Assistance messages
  - intraLATA Toll
  - WATS & 800 Service

Exhibit C, Page 2 of 4

- -N11
- -Information Service Provider Messages
- -Operator Services Messages
- -Operator Services Message Attempted Calls (UNE only)
- -Credit/Cancel Records
- -Usage for Voice Mail Message Service
- Rated Incollects (originated in BellSouth and from other companies) can also be on Optional Daily Usage File. Rated Incollects will be intermingled with BellSouth recorded rated and unrated usage. Rated Incollects will not be packed separately.
- 6.1.3 BellSouth will perform duplicate record checks on records processed to Optional Daily Usage File. Any duplicate messages detected will be deleted and not sent to TCG.
- 6.1.4 In the event that TCG detects a duplicate on Optional Daily Usage File they receive from BellSouth, TCG will drop the duplicate message (TCG will not return the duplicate to BellSouth).
- 6.2 Physical File Characteristics
- 6.2.1 The Optional Daily Usage File will be distributed to TCG via an agreed medium with CONNECT:Direct being the preferred transport method. The Daily Usage Feed will be a variable block format (2476) with an LRECL of 2472. The data on the Daily Usage Feed will be in a noncompacted EMI format (175 byte format plus modules). It will be created on a daily basis (Monday through Friday except holidays). Details such as dataset name and delivery schedule will be addressed during negotiations of the distribution medium. There will be a maximum of one dataset per workday per OCN.
- Data circuits (private line or dial-up) may be required between BellSouth and TCG for the purpose of data transmission. Where a dedicated line is required, TCG will be responsible for ordering the circuit, overseeing its installation and coordinating the installation with BellSouth. TCG will also be responsible for any charges associated with this line. Equipment required on the BellSouth end to attach the line to the mainframe computer and to transmit successfully ongoing will be negotiated on a case by case basis. Where a dial-up facility is required, dial circuits will be installed in the BellSouth data center by

Exhibit C, Page 3 of 4

BellSouth and the associated charges assessed to TCG. Additionally, all message toll charges associated with the use of the dial circuit by TCG will be the responsibility of TCG. Associated equipment on the BellSouth end, including a modem, will be negotiated on a case by case basis between the parties. All equipment, including modems and software, that is required on TCG end for the purpose of data transmission will be the responsibility of TCG.

- 6.3 Packing Specifications
- 6.3.1 A pack will contain a minimum of one message record or a maximum of 99,999 message records plus a pack header record and a pack trailer record. One transmission can contain a maximum of 99 packs and a minimum of one pack.
- 6.3.2 The OCN, From RAO, and Invoice Number will control the invoice sequencing. The From RAO will be used to identify to TCG which BellSouth RAO that is sending the message. BellSouth and TCG will use the invoice sequencing to control data exchange. BellSouth will be notified of sequence failures identified by TCG and resend the data as appropriate.

THE DATA WILL BE PACKED USING ATIS EMI RECORDS.

- 6.4 Pack Rejection
- 6.4.1 TCG will notify BellSouth within one business day of rejected packs (via the mutually agreed medium). Packs could be rejected because of pack sequencing discrepancies or a critical edit failure on the Pack Header or Pack Trailer records (i.e., out-of-balance condition on grand totals, invalid data populated). Standard ATIS EMI Error Codes will be used. TCG will not be required to return the actual rejected data to BellSouth. Rejected packs will be corrected and retransmitted to TCG by BellSouth.
- 6.5 Control Data

TCG will send one confirmation record per pack that is received from BellSouth. This confirmation record will indicate TCG received the pack and the acceptance or rejection of the pack. Pack Status Code(s) will be populated using standard ATIS EMI error codes for

Exhibit C, Page 4 of 4

packs that were rejected by TCG for reasons stated in the above section.

- 6.6 Testing
- Optional Daily Usage File. The parties agree to review and discuss the file's content and/or format. For testing of usage results, BellSouth shall request that TCG set up a production (LIVE) file. The live test may consist of TCG's employees making test calls for the types of services TCG requests on the Optional Daily Usage File. These test calls are logged by TCG, and the logs are provided to BellSouth. These logs will be used to verify the files. Testing will be completed within 30 calendar days from the date on which the initial test file was sent.

Exhibit D, Page 1 of 3

#### **ENHANCED OPTIONAL DAILY USAGE FILE**

- Upon written request from TCG, BellSouth will provide the Enhanced Optional Daily Usage File ("EODUF") service to TCG pursuant to the terms and conditions set forth in this section. EODUF will only be sent to existing ODUF subscribers who request the EODUF option.
- TCG shall furnish all relevant information required by BellSouth for the provision of the Enhanced Optional Daily Usage File.
- The EODUF will provide usage data for local calls originating from resold Flat Rate Business and Residential Lines.
- 4 Charges for delivery of the Enhanced Optional Daily Usage File will appear on the TCGs' monthly bills. The charges are as set forth in Exhibit A to this Attachment 6, incorporated herein by this reference.
- All messages will be in the standard Alliance for Telecommunications Industry Solutions ("ATIS") EMI record format.
- Messages that error in the billing system of the TCG will be the responsibility of the TCG. If, however, the TCG should encounter significant volumes of errored messages that prevent processing by the TCG within its systems, BellSouth will work with the TCG to determine the source of the errors and the appropriate resolution.
- 7 The following specifications shall apply to the Optional Daily Usage Feed.
- 7.1 Usage To Be Transmitted
- 7.1.1 The following messages recorded by BellSouth will be transmitted to TCG:

Customer usage data for flat rated local call originating from CLEC end user lines (1FB or 1FR). The EODUF record for flat rate messages will include:

Date of Call From Number To Number Connect Time Conversation Time Method of Recording From RAO Rate Class Message Type Billing Indicators Bill to Number

- 7.1.2 BellSouth will perform duplicate record checks on EODUF records processed to Optional Daily Usage File. Any duplicate messages detected will be deleted and not sent to TCG.
- 7.1.3 In the event that TCG detects a duplicate on Enhanced Optional Daily Usage File they receive from BellSouth, TCG will drop the duplicate message (TCG will not return the duplicate to BellSouth).
- 7.2 Physical File Characteristics
- 7.2.1 The Enhanced Optional Daily Usage Feed will be distributed to TCG over their existing ODUF feed. The EODUF messages will be intermingled among TCG's ODUF messages. The EODUF will be a variable block format (2476) with an LRECL of 2472. The data on the EODUF will be in a non-compacted EMI format (175 byte format plus modules). It will be created on a daily basis (Monday through Friday except holidays).
- 7.2.2 Data circuits (private line or dial-up) may be required between BellSouth and TCG for the purpose of data transmission. Where a dedicated line is required, TCG will be responsible for ordering the circuit, overseeing its installation and coordinating the installation with BellSouth. TCG will also be responsible for any charges associated with this line. Equipment required on the BellSouth end to attach the line to the mainframe computer and to transmit successfully ongoing will be negotiated on a case by case basis. Where a dial-up facility is required, dial circuits will be installed in the BellSouth data center by BellSouth and the associated charges assessed to TCG. Additionally, all message toll charges associated with the use of the dial circuit by TCG will be the responsibility of TCG. Associated equipment on the BellSouth end, including a modem, will be negotiated on a case by case basis between the parties. All equipment, including modems and software, that is required on TCG end for the purpose of data transmission will be the responsibility of TCG.

- 7.3 Packing Specifications
- 7.3.1 A pack will contain a minimum of one message record or a maximum of 99,999 message records plus a pack header record and a pack trailer record. One transmission can contain a maximum of 99 packs and a minimum of one pack.
- 7.3.2 The Operating Company Number ("OCN"), From Revenue Accounting Office ("RAO"), and Invoice Number will control the invoice sequencing. The From RAO will be used to identify to TCG which BellSouth RAO that is sending the message. BellSouth and TCG will use the invoice sequencing to control data exchange. BellSouth will be notified of sequence failures identified by TCG and resend the data as appropriate.
- 7.3.3 THE DATA WILL BE PACKED USING ATIS EMI RECORDS.

# BELLSOUTH / TCG RATES ODUF/ADUF/CMDS Kentucky

Ī
RATES
=
oss
OSSRATES

# ATTACHMENT 7 INTERFACE REQUIREMENTS FOR ORDERING AND PROVISIONING, MAINTENANCE AND REPAIR AND PRE-ORDERING

#### **TABLE OF CONTENTS**

1	General Conditions	3
2	Pre-ordering	5
3	Ordering and Provisioning	6
4	Maintenance	9
5	Operational Readiness Test ("ORT")	10

## INTERFACE REQUIREMENTS FOR ORDERING AND PROVISIONING, MAINTENANCE AND REPAIR AND PRE-ORDERING

#### 1 General Conditions

1.1 This Attachment 7 sets forth the terms and conditions under which BellSouth will provide TCG access to the following BellSouth Operations Support Systems ("OSS") functions. Access to these functions shall be via various interfaces and personnel and may be used by TCG for pre-ordering, ordering, provisioning, maintenance and repair, and billing functions, which are supported by BellSouth databases, information, and personnel.

In addition to the electronic interfaces, BellSouth shall provide to TCG any manual processes available to other CLECs for preordering, ordering, provisioning, and billing functions via BellSouth's Local Service Center, and for repair and maintenance functions through BellSouth's Local Operations Center. TCG shall use its best efforts to utilize BellSouth's electronic interfaces. However, should TCG use manual processes, TCG shall pay BellSouth the additional charges associated with these manual processes, as set forth in this Agreement.

Interfaces	Function
EDI, TAG, LENS, LENS99	Ordering
TAG, LENS, LENS99	Pre-order
EDI, TAG, LENS, LENS99, CSOTS	Provisioning
EBI (ECTA), TAFI	Maintenance and Repair
CABS, CRIS, BIBS	Billing and Recording

1.2 BellSouth will provide TCG with access to the interfaces twenty-four (24) hours a day, seven (7) days a week, except for scheduled maintenance. BellSouth shall provide TCG a minimum of fifteen (15) calendar days advance notice of any scheduled maintenance.

- 1.3 Downtime shall be scheduled when systems experience minimum usage.
- 1.4 Single Point of Contact ("SPOC")
- 1.4.1 BellSouth will provide a SPOC to provide technical support for the interfaces described herein. TCG will also provide a SPOC for technical issues related to said interfaces.
- 1.4.2 BellSouth will provide a SPOC for all ordering and provisioning contacts and order flow involved in the purchase and provisioning of BellSouth's Services and Elements.
- 1.4.3 BellSouth and TCG will provide one another with toll-free contact numbers for their respective SPOCs.
- 1.5 The Parties agree that the current Change Control Process will be used to manage changes to existing interfaces, introduction of new interfaces and retirements of interfaces. TCG and BellSouth agree to comply with the provisions of the current Change Control Process.
- Throughout the term of this Agreement, the quality of the technology, equipment, facilities, processes, and techniques (including, without limitation, such new architecture, equipment, facilities, and interfaces as BellSouth may deploy) that BellSouth provides to TCG under this Agreement must be at least equal in quality to that provided by BellSouth to itself and its affiliates. The service standards, measurements and performance incentives applicable to the interfaces are set forth in Attachment 9 of this Agreement, incorporated herein by this reference.
- 1.7 TCG and BellSouth will utilize standard industry formats and data elements developed by the Alliance for Telecommunications Industry Solutions ("ATIS"), including without limitation to the Ordering and Billing Forum ("OBF") ("ATIS and its associated committees"). Where standard industry formats and data elements are not developed by ATIS and its associated committees, TCG and BellSouth will use the Change Control Process to address the specific format or data element requirements. When an ATIS and its associated committees standard or format is subsequently adopted, the Parties will utilize the Change Control Process to determine whether to continue to utilize the non-ATIS and its associated committees standard or format and when to implement the ATIS and its associated committees standard or format.

1.8 Subscription Functions. In cases where BellSouth performs subscription functions for an inter-exchange carrier [i.e., PIC, and LPIC changes via Customer Account Record Exchange ("CARE")], BellSouth will provide the affected inter-exchange carriers with the Operating Company Number ("OCN") of the local provider for the purpose of obtaining end user billing account and other end user information required under subscription requirements.

#### 2 Pre-ordering

- 2.1 BellSouth shall provide access to the following pre-ordering functions: service address validation, telephone number selection, service and feature availability, due date information, dispatch and available installation appointments, PIC options for intraLATA and interLATA toll, loop qualification information and end user record information.
- 2.2 BellSouth shall provide TCG with non-discriminatory access to the loop qualification information that is available to BellSouth, so that TCG can make an independent judgment about whether the loop is capable of supporting the advanced services equipment that TCG intends to install. Loop qualification information is defined as information, such as the composition of the loop material, including but not limited to: fiber optics or copper; the existence, location and type of any electronic or other equipment on the loop, including but not limited to, digital loop carrier or other remote concentration devices. feeder/distribution interfaces, bridge taps, load coils, pair-gain devices, disturbers in the same or adjacent binder groups; the loop length, including the length and location of each type of transmission media; the wire gauge(s) of the loop; and the electrical parameters of the loop, which may determine the suitability of the loop for various technologies.
- BellSouth and TCG will provide access to customer service record information where the Parties have the appropriate written authorization from the customer. Neither Party shall be required to present prior written authorization from each customer to the other Party before being allowed access to customer record information. Each Party will issue the other a blanket letter of authorization that states that TCG and BellSouth will obtain the customer's permission before accessing customer records. Each Party shall retain the letters of authorization from its end users. If BellSouth desires to request a Customer Service Record ("CSR") for an TCG customer, BellSouth is required to complete a Customer Service Information Query ("SCIQ") form and send via facsimile to TCG. TCG will accept CSR requests from BellSouth as acting agent for the customer (BellSouth should

retain Letter of Authorization ("LOA") on file). TCG will provide the CSR and return via facsimile both the CSIQ form and the CSR within 48 hours or 2 business days, if the first of the two days falls on a Friday or a holiday. The provisioning of local service for the territory served by BellSouth is handled by TCG's work center located in Atlanta, Georgia. The work center's facsimile telephone number is (404) 329-2169. Voice inquires on the CSIQ should be directed to (404) 982-6611.

#### 3 Ordering and Provisioning

- 3.1 BellSouth will recognize TCG as the customer of record for services ordered by TCG pursuant to this Agreement and will send all notices, invoices and pertinent information directly to TCG. Except as otherwise specifically provided in this Agreement, TCG shall be the single and sole point of contact for all TCG end users.
- 3.2 Each Party shall refer all questions regarding the other Party's services or products directly to the other Party at a telephone number specified by the other Party. Each Party shall ensure that all their representatives who receive inquiries regarding the other Party's services or products: (i) provide such numbers to callers who inquire about the other Party's services or products; and (ii) do not in any way disparage or discriminate against the other Party, or its products or services.
- 3.3 BellSouth will provide access to ordering and provisioning functions via the interfaces as set forth in Section 1.1 of this Attachment 7. To order the services, TCG will format the service request pursuant to the requirements of the interface utilized.
- TCG may submit, and BellSouth will accept, orders for Services and Elements on a single service request per end user account.
- 3.5 Currently all telecommunications services for resale; unbundled network elements, and interconnection are requested via BellSouth's Local Service Request ("LSR"). The exception to this is an industry wide exception dealing with ordering interconnection local trunking which is ordered on an Access Service Request ("ASR"). Ordering procedures are as outlined in the ordering guide posted on the web. Changes or additions to ordering procedures resulting from new Services and Elements shall be provided to TCG through its account team and BellSouth's Internet website.

- 3.6 BellSouth shall provide all ordering and provisioning services to TCG during the same business hours of operation that BellSouth provisions service to its affiliates or end users. Ordering and provisioning support required by TCG outside of these hours will be considered outside of normal business hours and will be subject to overtime billing.
- 3.7 If TCG requests that BellSouth perform provisioning services at times or on days other than as required in the preceding sentence, BellSouth shall provide TCG a quote for such services consistent with the provisions set forth in Attachment 2 of this Agreement, incorporated herein by this reference.
- To ensure the most efficient use of facilities and resources, orders placed in the hold or pending status by TCG will be held for a maximum of thirty (30) days from the date the order is placed on hold. After such time, if TCG wishes to reinstate an order, TCG may be required to submit a new service order.
- 3.9 Upon request from TCG, and consistent with the provisions set forth in Attachment 2 of this Agreement, incorporated herein by this reference, BellSouth will provide an intercept referral message for any order for Services and Elements which include any new TCG telephone number.
- 3.10 BellSouth will provide TCG with a Firm Order Confirmation ("FOC") in compliance with the provisions of Attachment 9 of this Agreement, incorporated herein by this reference. The FOC will provide TCG with the BellSouth order number, the negotiated service due date, telephone/circuit numbers (as applicable to the service). Additional specific data may also be provided, if appropriate.
- 3.11 TCG will specify on each order its Desired Due Date ("DDD") for completion of that particular order. BellSouth shall not complete the order prior to DDD unless early turn-up is needed for testing purposes. BellSouth will notify TCG if the DDD cannot be met. BellSouth will make best effort to meet the DDD for service requests.
- If, during the provisioning visit to the TCG end user premises, the TCG end user requests additional work, BellSouth will contact TCG for authorization to perform said work; will provide an estimate of time and materials required; will quote time and charges at the completion of the visit; and will notify TCG if a subsequent visit is required.
- 3.13 Expedite and Escalation Procedures:

- 3.14 Requests for due dates that are earlier than the BellSouth offered date will be treated as an expedite request. In order to request an expedited due date, TCG must request the expedite through the appropriate BellSouth service center on the appropriate service request form. The BellSouth service center will coordinate the request internally with the appropriate groups within BellSouth in order to establish the date BellSouth will target as the offered date. The BellSouth service center will advise TCG of this date on the FOC. If the date on the FOC does not meet TCG's expedited request, TCG may escalate to the appropriate center. BellSouth may bill expedite charges for expedited due date and will advise TCG of any charges at the time the offered date is provided. BellSouth will provide an escalation list to TCG containing the names and numbers of the appropriate personnel escalations are to be referred.
- 3.15 When TCG orders Services and Elements pursuant to this Agreement, BellSouth shall provide notification electronically of any instances when (1) BellSouth's Committed Due Dates are in jeopardy of not being met by BellSouth on any service, (2) an order contains Rejections/Errors in any of the data element(s) fields, or (3) completion notice. When TCG orders Services and Elements pursuant to this Agreement manually, BellSouth shall provide notification in the same manner in which it was sent of any instances when an order contains Rejections/Errors in any of the data element(s) fields. Any other notification or request for manual orders shall be available through BellSouth's Internet web site. Such notice will be made as soon as the jeopardy or reject is identified.
- 3.16 BellSouth and TCG will perform co-operative testing (including trouble shooting to isolate problems) to test any Services and Elements purchased by TCG pursuant to this Agreement in order to identify any performance problems identified at turn-up of the Services and Elements.
- 3.17 Where BellSouth provides installation on behalf of TCG, BellSouth shall advise the TCG end user to notify TCG immediately if the TCG end user requests a service change at the time of installation.
- 3.18 Upon TCG's request through a Suspend/Restore Order, BellSouth shall suspend or restore the functionality of any Services and Elements provided pursuant to this Agreement.
- 3.19 Unless otherwise ordered by TCG, when TCG orders Services and Elements pursuant to this Agreement, all pre-assigned trunk or telephone numbers currently associated with those Services and

Elements shall be retained without loss of switched based features where such features exist. TCG shall be responsible for ensuring that associated functions (e.g., entries to databases and 911/E911 capability) are properly ordered or retained on the service request.

#### 4 Maintenance

- 4.1 BellSouth shall perform maintenance functions for all Services and Elements provided pursuant to this Agreement in accordance with the terms and conditions of this Attachment 7 and as set forth in the Operational Understanding between BellSouth and TCG Maintenance Centers ("Operational Understanding"), incorporated herein by this reference.
- 4.2 BellSouth shall provide TCG with access to matineannce and repair function through its TAFI and EBI/ECTA interfaces.
- **4.2.1** The functionality provided through the EBI/ECTA interface shall be as set forth in the adopted applicable national standards.
- 4.2.2 When providing repair service for an TCG end user, the TAFI interface shall allow TCG personnel to: (i) enter a trouble ticket into the BellSouth maintenance system; (ii) track the current status on all TCG end user repair tickets: (iii) receive "estimated time to repair" on a real time basis; (iv) if the trouble is feature related, display a list of the products and services that are programmed on a resold line or loop/port combination; (v) cause TAFI to perform an electronic test at the time of ticket entry and to display the test results on the screen; (vi) display pending orders associated with a resold line or loop/port combination; (vii) view the LMOS trouble report; (viii) guery the switch serving the resold line or loop/port combination and view the current central office translations associated with said line or combination; (ix) view both abbreviated and extended trouble histories for a resold line or loop/port combination record in LMOS; (x) view the end user's resold line or loop/port combination record in LMOS; (xi) if the trouble is feature related, add or delete features to a resold line or loop/port combination; and (xii) route a repair ticket to the appropriate BellSouth work group for trouble handling (e.g., field dispatch, central office dispatch, further analysis of trouble by BellSouth personnel).
- 4.3 BellSouth service technicians shall provide to TCG end users repair service that is at least equal in quality to that provided to BellSouth end users and trouble calls from TCG shall receive response time priority that is at least equal to that of BellSouth end users and shall

be handled on a "first come first served" basis regardless of whether the end user is an TCG end user or a BellSouth end user.

- For services provided through resale, BellSouth agrees to provide TCG with scheduled maintenance for residence and small business end users consistent with the Operational Understanding. BellSouth agrees to provide TCG written notification of Central Office conversions and such conversions consistent with the Operational Understanding.
- 4.5 Maintenance charges for premises visits by BellSouth technicians shall be billed by TCG to its end user, and not by BellSouth. The BellSouth technician shall, (i) contact TCG for authorization, (ii) provide an estimate of time and materials required, (iii) quote time and charges at the completion of the repair visit to the end user, (iv) notify TCG if a subsequent visit is required. BellSouth will bill maintenance charges for premises visits to TCG.
- When maintenance charges are incurred during premises visits, the BellSouth technician shall present the end user with a form that is consistent with Section 19 of the General Terms and Conditions of this Agreement, incorporated herein by this reference, detailing the time spent, the materials used, and an indication that the trouble has either been resolved, or that additional work will be necessary, in which case, BellSouth technician shall make an additional appointment with the end user. The BellSouth technician shall obtain the end user's signature upon said form, and then use the signed form to input maintenance charges into BellSouth's billing database.
- 4.7 BellSouth shall use best efforts to provide TCG with prior notification, in the event that a BellSouth repair person is unable to keep a scheduled repair visit. If prior notice is not given and a scheduled repair visit is missed, TCG may escalate to BellSouth for expedited repair or a revised estimated completion time.

#### 5 Operational Readiness Test ("ORT")

Prior to initial live access to interface functionality and subject to mutual agreement, the Parties shall conduct Operational Readiness Testing ("ORT") which will allow for the testing of the systems, interfaces, and processes for the OSS functions.

- 5.2 For each OSS training class offered by BellSouth, TCG shall receive at no cost, one seat per class per year. Job aids for updates to such OSS training information are available to TCG on the BST Website
- 5.3 Prior to live system usage, TCG will complete user education classes for BellSouth-provided interfaces that affect the BellSouth network.

# **ATTACHMENT 8**

# RIGHTS OF WAY (ROW), CONDUITS, AND POLE ATTACHMENTS

## Between

# BELLSOUTH TELECOMMUNICATIONS, INC.

(Licensor)

And

TCG COMMUNICATIONS OF THE SOUTHERN STATES, INC.

	(Licensee)		
-			
BELLSOUTH L	_icense Agreement Number -		

# CONTENTS

SECTION		PAGE	
1	Definitions	3	
2	Scope of Agreement	6	
3	Requirements and Specifications	11	
4	Additional Legal Requirements	18	
5	Facilities and Licenses	19	
6	Make-Ready Work	20	
7	Application Forms and Fees	21	
8	Processing of Applications	23	
9	Issuance of Licenses	24	
10	Construction of Licensee's Facilities	25	
11	Use and Routine Maintenance of Licensee's Facilities	27	
12	Modification and Replacement of Licensee's Facilities	29	
13	Rearrangement of Facilities at request of Another	29	
14	Emergency Repairs and Pole Replacements	31	
15	Inspection by BellSouth of Licensee's Facilities	31	
16	Notice of Noncompliance	31	
17	Unauthorized Occupancy or Utilization of BellSouth's Facilities	33	
18	Removal of Licensee's Facilities	34	
19	Fees, Charges, and Billing	34	
20	Advance Payment and Imputation	35	
21	Assurance of Payment	35	
22	Insurance	35	
23	Authorization Not Exclusive	36	
24	Assignment of Rights	36	
25	Failure to Enforce	37	
26	Dispute Resolution	37	
27	Supersedure of Agreement(s)	37	
EXHIBIT	-s		
Α	2000 FCC Formula Support Fees	38	
В	Records Maintenance Centers	39	

## RIGHTS OF WAY (ROW), CONDUITS AND POLE ATTACHMENTS

This Attachment 8 sets forth the terms and conditions under which BellSouth shall afford to Licensee access to BellSouth's poles, ducts, conduits and rights-of-way, pursuant to the Act.

#### 1. DEFINITIONS

<u>Definitions in General</u>. Except as the context otherwise requires, the terms defined in this Section shall, as used herein, have the meanings set forth in Sections 1.1 through 1.29.

- Anchor. The term "anchor" refers to a device, structure, or assembly which stabilizes a pole and holds it in place. An anchor assembly may consist of a rod and fixed object or plate, typically embedded in the ground, which is attached to a guy strand or guy wire, which, in turn, is attached to the pole. The term "anchor" does not include the guy strand which connects the anchor to the pole and includes only those anchors which are owned by BellSouth, as distinguished from anchors which are owned and controlled by other persons or entities.
- Anchor/guy strand. The term "anchor/guy strand" refers to supporting wires, typically stranded together, or other devices attached to a pole and connecting that pole to an anchor or to another pole for the purpose of increasing pole stability. The term "anchor/guy strand" includes, but is not limited to, strands sometimes referred to as "anchor strands," "down guys," "guy strands," and "pole-to-pole guys."
- 1.3 Communications Act of 1934. The terms "Communications Act of 1934" and "Communications Act" refer to the Communications Act of June 19, 1934, 48 Stat. 1064, as amended, including the provisions codified as 47 U.S.C. Sections 151, et seq. The Communications Act includes the Pole Attachment Act of 1978, as defined in Section 1.23 following.
- Assigned. The term "assigned", when used with respect to conduit or duct space or pole attachment space, refers to any space in such conduit or duct or on such pole that is occupied by a telecommunications service provider or a municipal or other governmental authority. To ensure the judicious use of poles and conduits, space "assigned" to a telecommunications service provider must be physically occupied by the service provider, be it BellSouth or a new entrant, within twelve (12) months of the space being "assigned".
- 1.5 <u>Available</u>. The term "available", when used with respect to conduit or duct space or pole attachment space, refers to any usable space in such conduit or duct or on such pole not assigned to a specific provider at the applicable time.

- 1.6 <u>Conduit occupancy</u>. The terms "conduit occupancy" and "occupancy" refer to the presence of wire, cable, optical conductors, or other facilities within any portion of BellSouth's conduit system.
- 1.7 <u>Conduit system</u>. The term "conduit system" refers to any combination of ducts, conduits, manholes, and handholes joined to form an integrated whole. In thisAttachment 8, the term refers to conduit systems owned or controlled by BellSouth.
- 1.8 Cost. The term "cost" as used herein refers to charges made by BellSouth to Licensee for specific work performed, and shall be (a) the actual charges made by subcontractors to BellSouth for work and/or, (b) if the work was performed by BellSouth employees, the rates set forth in the Price Schedule of the General Terms and Conditions of BellSouth.
- 1.9 <u>Duct</u>. The term "duct" refers to a single enclosed tube, pipe, or channel for enclosing and carrying cables, wires, and other facilities. As used in thisAttachment 8, the term "duct" includes "inner ducts" created by subdividing a duct into smaller channels.
- 1.10 <u>Facilities</u>. The terms "facility" and "facilities" refer to any property or equipment utilized in the provision of telecommunication services.
- 1.11 The acronym "FCC" refers to the Federal Communications Commission.
- 1.12 <u>Inner-Duct</u>. The term "inner-duct" refers to a pathway created by subdividing a duct into smaller channels.
- 1.13 <u>Joint User</u>. The term "joint user" refers to a utility which has entered into an agreement with BellSouth providing reciprocal rights of attachment of facilities owned by each party to the poles, ducts, conduits and rights-ofway owned by the other party.
- 1.14 <u>Licensee</u>. The term "licensee" refers to a person or entity which has entered or may enter into an agreement or arrangement with BellSouth permitting such person or entity to place its facilities in BellSouth's conduit system or attach its facilities to BellSouth's poles or anchors.
- 1.15 <u>Lashing</u>. The term "lashing" refers to the attachment of a licensee's sheath or inner-duct to a supporting strand.
- 1.16 <u>License</u>. The term "license" refers to any license issued pursuant to this Attachment 8 and may, if the context requires, refer to conduit occupancy or pole attachment licenses issued by BellSouth prior to the date of this Attachment 8.
- 1.17 <u>Make-Ready work</u>. The term "make-ready work" refers to all work performed or to be performed to prepare BellSouth's conduit systems, poles or anchors and related facilities for the requested occupancy or attachment of Licensee's facilities. "Make-Ready work" includes, but is not limited to, clearing obstructions (e.g., by "rodding" ducts to ensure clear passage), the rearrangement, transfer, replacement, and removal of

existing facilities on a pole or in a conduit system where such work is required solely to accommodate Licensee's facilities and not to meet BellSouth's business needs or convenience. "Make-Ready work" may require "dig-ups" of existing facilities and may include the repair, enlargement or modification of BellSouth's facilities (including, but not limited to, conduits, ducts, handholes and manholes) or the performance of other work required to make a pole, anchor, conduit or duct usable for the initial placement of Licensee's facilities.

- 1.18 Manhole. The term "manhole" refers to an enclosure, usually below ground level and entered through a hole on the surface covered with a cast iron or concrete manhole cover, which personnel may enter and use for the purpose of installing, operating, and maintaining facilities in a conduit.
- 1.19 <u>Occupancy</u>. The term "occupancy" shall refer to the physical presence of telecommunication facilities in a duct, on a pole, or within a Right-of-way.
- 1.20 Person acting on Licensee's behalf. The terms "person acting on Licensee's behalf," "personnel performing work on Licensee's behalf," and similar terms include both natural persons and firms and ventures of every type, including, but not limited to, corporations, partnerships, limited liability companies, sole proprietorships, and joint ventures. The terms "person acting on Licensee's behalf," "personnel performing work on Licensee's behalf," and similar terms specifically include, but are not limited to, Licensee, its officers, directors, employees, agents, representatives, attorneys, contractors, subcontractors, and other persons or entities performing services at the request of or as directed by Licensee and their respective officers, directors, employees, agents, and representatives.
- 1.21 Person acting on BellSouth's behalf. The terms "person acting on BellSouth's behalf," "personnel performing work on BellSouth's behalf," and similar terms include both natural persons and firms and ventures of every type, including but not limited to corporations, partnerships, limited liability companies, sole proprietorships, and joint ventures. The terms "person acting on BellSouth's behalf," "personnel performing work on BellSouth's behalf," and similar terms specifically include, but are not limited to, BellSouth, its officers, directors, employees, agents, representatives, attorneys, contractors, subcontractors, and other persons or entities performing services at the request or on behalf of BellSouth and their respective officers, directors, employees, agents, and representatives.
- 1.22 <u>Pole</u>. The term "pole" refers to both utility poles and anchors but only to those utility poles and anchors owned or controlled by BellSouth, and does not include utility poles or anchors with respect to which BellSouth has no legal authority to permit attachments by other persons or entities.

- 1.23 Pole Attachment Act. The terms "Pole Attachment Act" and "Pole Attachment Act of 1978" refer to those provisions of the Communications Act of 1934, as amended, now codified as 47 U.S.C. § 224.
- 1.24 Prelicense survey. The term "prelicense survey" refers to all work and activities performed or to be performed to determine whether there is adequate capacity on a pole or in a conduit or conduit system (including manholes and handholes) to accommodate Licensee's facilities and to determine what make-ready work, if any, is required to prepare the pole, conduit or conduit system to accommodate Licensee's facilities.
- 1.25 Right of Way (ROW). The term "right of way" refers to the right to use the land or other property of another party to place poles, conduits, cables, other structures and equipment, or to provide passage to access such structures and equipment. A Right of Way may run under, on, or above public or private property (including air space above public or private property) and may include the right to use discrete space in buildings, building complexes, or other locations.
- 1.26 <u>Sheath</u>. The term "sheath" refers to a single outer covering containing communications wires, fibers, or other communications media.
- 1.27 Spare Capacity. The term "spare capacity" refers to any pole attachment space, conduit, duct or inner-duct not currently assigned or subject to a pending application for attachment/occupancy. Spare capacity does not include an inner-duct (not to exceed one inner-duct per party) reserved by BellSouth, Licensee, or a third party for maintenance, repair, or emergency restoration.
- 1.28 State. When capitalized, the term "State" (as used in terms such as "this State") refers to the State in which the access to BellSouth poles, ducts, conduits or rights-of-way, granted pursuant to this Attachment 8, occurs or attachment is located.
- 1.29 Third Party. The terms "third party" and "third parties" refer to persons and entities other than Licensee and BellSouth. Use of the term "third party" does not signify that any such person or entity is a party to this Attachment 8 or has any contractual rights hereunder.

## 2. SCOPE OF AGREEMENT

2.1 <u>Undertaking of BellSouth</u>. BellSouth shall provide Licensee with equal and nondiscriminatory access to pole space, conduits, ducts, and rights-of-way on terms and conditions equal to those provided by BellSouth to itself, subsidiaries or affiliates, or to any other telecommunications service provider. Further, BellSouth shall not withhold or delay assignment of such facilities to Licensee because of the potential or forecasted needs of itself or other parties.

- 2.2 Attachments and Occupancies Authorized by this Attachment 8.

  BellSouth shall issue one or more licenses to Licensee authorizing
  Licensee to attach facilities to BellSouth's owned or controlled poles and
  to place facilities within BellSouth's owned or controlled conduits, ducts or
  rights-of-way under the terms and conditions set forth in this Section and
  the Telecommunications Act of 1996.
- 2.2.1 Unless otherwise provided herein, authority to attach facilities to BellSouth's owned or controlled poles, to place facilities within BellSouth's owned or controlled conduits, ducts or rights-of-way shall be granted only in individual licenses granted under this Attachment 8 and the placement or use of such facilities shall be determined in accordance with such licenses and procedures established in this Attachment 8.
- 2.2.2 Licensee agrees that its attachment of facilities to BellSouth's owned or controlled poles, occupancy of BellSouth's owned or controlled conduits, ducts or rights-of-way shall take place pursuant to the licensing procedures set forth herein, and BellSouth agrees that it shall not unreasonably withhold or delay issuance of such licenses.
- 2.3 Licenses. Subject to the terms and conditions set forth in this Attachment 8. BellSouth shall issue to Licensee one or more licenses authorizing Licensee to place or attach facilities in or to specified poles, conduits, ducts or rights-of-way owned or controlled by BellSouth located within this state on a first come, first served basis. BellSouth may deny a license application if BellSouth determines that the pole, conduit or duct space specifically requested by Licensee is necessary to meet BellSouth's present needs, or is licensed by BellSouth to another licensee, or is otherwise unavailable based on reasonable engineering concerns. BellSouth shall provide written notice to Licensee within forty-five (45) days of the request as per ¶ 1224 of the FCC Docket 96-98 specifying in detail the reasons for denying Licensee's request. BellSouth shall have the right to designate the particular duct(s) to be occupied, the location and manner in which Licensee's facilities will enter and exit BellSouth's conduit system and the specific location and manner of installation for any associated equipment which is permitted by BellSouth to occupy the conduit system.
- 2.4 Access and Use of Rights-of-Way. BellSouth acknowledges that it is required by the Telecommunications Act of 1996 to afford Licensee access to and use of all associated rights-of-way to any sites where BellSouth's owned or controlled poles, manholes, conduits, ducts or other parts of BellSouth's owned or controlled conduit systems are located.
- 2.4.1 BellSouth shall provide Licensee with access to and use of such rights-ofway to the same extent and for the same purposes that BellSouth may access or use such rights-of-way, including but not limited to access for ingress, egress or other access and to construct, utilize, maintain, modify,

and remove facilities for which pole attachment, conduit occupancy, or ROW use licenses have been issued, provided that any agreement with a third party under which BellSouth holds such rights expressly or impliedly grants BellSouth the right to provide such rights to others.

- 2.4.2 Where BellSouth notifies Licensee that BellSouth's agreement with a third party does not expressly or impliedly grant BellSouth the ability to provide such access and use rights to others, upon Licensee's request, BellSouth will use its best efforts to obtain the owner's consent and to otherwise secure such rights for Licensee. Licensee agrees to reimburse BellSouth for the reasonable and demonstrable costs incurred by BellSouth in obtaining such rights for Licensee.
- 2.4.3 In cases where a third party agreement does not grant BellSouth the right to provide access and use rights to others as contemplated in Section 2.4.1 and BellSouth, despite its best efforts, is unable to secure such access and use rights for Licensee in accordance with Section 2.4.2, or, in the case where Licensee elects not to invoke its rights under Section 2.4.1 or Section 2.4.2, Licensee shall be responsible for obtaining such permission to access and use such rights-of-way. BellSouth shall cooperate with Licensee in obtaining such permission and shall not prevent or delay any third party assignment of ROW's to Licensee.
- 2.4.4 Where BellSouth has any ownership or rights-of-way to buildings or building complexes, or within buildings or building complexes, BellSouth shall offer to Licensee through a license or other attachment:
- 2.4.4.1 The right to use any available space owned or controlled by BellSouth in the building or building complex to install Licensee equipment and facilities; and
- 2.4.4.2 Ingress and egress to such space.
- 2.4.5 Except to the extent necessary to meet the requirements of the Telecommunications Act of 1996, neither this Attachment 8 nor any license granted hereunder shall constitute a conveyance or assignment of any of either party's rights to use any public or private rights-of-way, and nothing contained in this Attachment 8 or in any license granted hereunder shall be construed as conferring on one party any right to interfere with the other party's access to any such public or private rights-of-way.
- 2.5 No Effect on BellSouth's Right to Convey Property. Nothing contained in this Attachment 8 or in any license issued hereunder shall in any way affect the right of BellSouth to convey to any other person or entity any interest in real or personal property, including any poles, conduit or ducts to or in which Licensee has attached or placed facilities pursuant to licenses issued under this Attachment 8 provided however that BellSouth

shall give Licensee reasonable advance written notice of such intent to convey.

- 2.6 No Effect on BellSouth's Rights to Manage its Own Facilities. This Attachment 8 shall not be construed as limiting or interfering with BellSouth's rights set forth below, except to the extent expressly provided by the provisions of this Attachment 8 or licenses issued hereunder or by the Telecommunications Act of 1996 or other applicable laws, rules or regulations:
- 2.6.1 To locate, relocate, move, replace, modify, maintain, and operate BellSouth's own facilities within BellSouth's conduits, ducts or rights-of way or any of BellSouth's facilities attached to BellSouth's poles at any time and in any reasonable manner which BellSouth deems appropriate to serve its customers, avail itself of new business opportunities, or otherwise meet its business needs; or
- 2.6.2 To enter into new agreements or arrangements with other persons or entities permitting them to attach or place their facilities to or in BellSouth's poles, conduits or ducts; provided, however, that such relocations, moves, replacements, modifications, maintenance and operations or new agreements or arrangements shall not substantially interfere with Licensee's pole attachment, conduit occupancy or ROW use, rights provided by licenses Issued pursuant to this Attachment 8.
- 2.7 No Effect on Licensee's Rights to Manage its Own Facilities. This Attachment 8 shall not be construed as limiting or interfering with Licensee's rights set forth below, except to the extent expressly provided by the provisions of this Attachment 8 or licenses issued hereunder or by the Telecommunications Act of 1996 or other applicable laws, rules or regulations:
- 2.7.1 To locate, relocate, move, replace, modify, maintain, and operate its own facilities within BellSouth's conduits, ducts or rights-of-way or its facilities attached to BellSouth's poles at any time and in any reasonable manner which Licensee deems appropriate to serve its customers, avail itself of new business opportunities, or otherwise meet its business needs; or
- 2.7.2 To enter into new agreements or arrangements with other persons or entities permitting Licensee to attach or place its facilities to or in such other persons' or entities' poles, conduits or ducts, or rights-of-way; provided, however, that such relocations, moves, replacements, modifications, maintenance and operations or new agreements or arrangements shall not conflict with Licensee's obligations under licenses issued pursuant to this Attachment 8.
- 2.8 No Right to Interfere with Facilities of Others. The provisions of this Attachment 8 or any license issued hereunder shall not be construed as authorizing either party to this Attachment 8 to rearrange or interfere in

any way with any of the other party's facilities, with the facilities of other persons or entities, or with the use of or access to such facilities by such other party or such other persons or entities, except to the extent expressly provided by the provisions of this Attachment 8 or any license issued hereunder or by the Telecommunications Act of 1996 or other applicable laws, rules or regulations.

- 2.8.1 Licensee acknowledges that the facilities of persons or entities other than BellSouth and Licensee may be attached to or occupy BellSouth's poles, conduits, ducts and rights-of-way.
- 2.8.2 BellSouth shall not attach, or give permission to any third parties to attach facilities to, existing Licensee facilities without Licensee's prior written consent. If BellSouth becomes aware of any such unauthorized attachment to Licensee facilities, BellSouth shall use its best efforts to rectify the situation as soon as practicable.
- 2.8.3 With respect to facilities occupied by Licensee or the subject of an application for attachment by Licensee, BellSouth will give to Licensee 60 days' written notice for conduit extensions or reinforcements, 60 days' written notice for pole line extensions, 60 days' written notice for pole replacements, and 60 days' written notice of BellSouth's intention to construct, reconstruct, expand or place such facilities or of BellSouth's intention not to maintain or use any existing facility and, in the case of an existing facility which BellSouth elects not to maintain or use, BellSouth will grant to Licensee a right to maintain and use such facility. If an emergency or provisions of an applicable joint use agreement require BellSouth to construct, reconstruct, expand or replace poles, conduits or ducts occupied by Licensee or the subject of an application for attachment by Licensee, BellSouth will notify Licensee as soon as reasonably practicable of such proposed construction, reconstruction, expansion or replacement to enable Licensee, if it so desires, to request that a pole, conduit or duct of greater height or capacity be utilized to accommodate an anticipated facility need of Licensee.
- 2.8.4 At Licensee's expense, BellSouth shall remove any retired cable from conduit systems to allow for the efficient use of conduit space within a reasonable period of time.
- 2.9 <u>Assignment of Space.</u> Assignment of space on poles, in conduits or ducts and within ROW's will be made pursuant to licenses granted by BellSouth on an equal basis to BellSouth, Licensee and other telecommunication service providers.

## 3. REQUIREMENTS AND SPECIFICATIONS

3.1 <u>Published Standards Incorporated in this Section by Reference.</u>
Licensee agrees that its facilities shall be placed, constructed,
maintained, repaired, and removed in accordance with current (as of the

- date when such work is performed) editions of the following publications, each of which is incorporated by reference as part of this Section:
- 3.1.1 The Blue Book Manual of Construction Procedures, Special Report SR-TAP-001421, published by Bell Communications Research, Inc. ("BellCore"), and sometimes referred to as the "Blue Book";
- 3.1.2 The National Electrical Code (NEC); and
- 3.1.3 The National Electrical Safety Code (NESC).
- 3.2 <u>Changes in Published Standards</u>. Licensee agrees to rearrange its facilities in accordance with changes in the standards published in the publications specified in Section 3.1 of this Attachment 8 if required by law to do so or upon the mutual agreement of the parties.
- 3.3 <u>Additional Electrical Design Specifications</u>. Licensee agrees that, in addition to specifications and requirements referred to in Section 3.1 above, Licensee's facilities placed in BellSouth's conduit system shall meet all of the following electrical design specifications:
- 3.3.1 No facility shall be placed in BellSouth's conduit system in violation of FCC regulations.
- 3.3.2 Licensee's facilities placed in BellSouth's conduit system shall not be designed to use the earth as the sole conductor for any part of Licensee's circuits.
- 3.3.3 Licensee's facilities carrying more than 50 volts AC (rms) to ground or 135 volts DC to ground shall be enclosed in an effectively grounded sheath or shield.
- 3.3.4 No coaxial cable of Licensee shall occupy a conduit system containing BellSouth's cable unless such cable of Licensee meets the voltage limitations of Article 820 of the National Electrical Code.
- 3.3.5 Licensee's coaxial cable may carry continuous DC voltages up to 1800 volts to ground where the conductor current will not exceed one-half amperes and where such cable has two separate grounded metal sheaths or shields and a suitable insulating jacket over the outer sheath or shield. The power supply shall be so designed and maintained that the total current carried over the outer sheath shall not exceed 200 micro amperes under normal conditions. Conditions which would increase the current over this level shall be cleared promptly.
- 3.3.6 Neither party shall circumvent the other party's corrosion mitigation measures. Each party's new facilities shall be compatible with the other party's facilities so as not to damage any facilities of the other party by corrosion or other chemical reaction.

- 3.4 <u>Additional Physical Design Specifications</u>. Licensee's facilities placed in BellSouth's conduit system must meet all of the following physical design specifications:
- 3.4.1 Cables bound or wrapped with cloth or having any kind of fibrous coverings or impregnated with an adhesive material shall not be placed in BellSouth's conduit or ducts.
- 3.4.2 The integrity of BellSouth's conduit system and overall safety of BellSouth's personnel and other personnel working in BellSouth's conduit system requires that "dielectric cable" be required when Licensee's cable facility utilizes an alternative duct or route that is shared in the same trench by any current carrying facility of a power utility.
- 3.4.3 New construction splices in Licensee's fiber optic and twisted pair cables shall be located in manholes, pull boxes or handholes.
- 3.5 <u>Additional Specifications Applicable to Connections</u>. The following specifications apply to connections of Licensee's conduit to BellSouth's conduit system:
- 3.5.1 Licensee will be permitted to connect its conduit or duct only at the point of a BellSouth manhole. No attachment will be made by entering or breaking into conduit between manholes. All necessary work to install Licensee facilities will be performed by Licensee or its contractor at Licensee's expense. In no event shall Licensee or its contractor "core bore" or make any other modification to BellSouth manhole(s) without the prior written approval of BellSouth, which approval will not be unreasonably delayed or withheld.
- 3.5.2 BellSouth may monitor, at Licensee's expense, the entrance and exit of Licensee's facilities into BellSouth's manholes and the placement of Licensee's facilities in BellSouth's manholes.
- 3.5.3 If Licensee constructs or utilizes a duct connected to BellSouth's manhole, the duct and all connections between that duct and BellSouth's manhole shall be sealed, to the extent practicable, to prevent the entry of gases or liquids into BellSouth's conduit system. If Licensee's duct enters a building, it shall also be sealed where it enters the building and at all other locations necessary to prevent the entry of gases and liquids from the building into BellSouth's conduit system.
- 3.6 Requirements Relating to Personnel, Equipment, Material, and Construction Procedures Generally. Duct clearing, rodding or modifications required to grant Licensee access to BellSouth's conduit systems may be performed by BellSouth at Licensee's expense at charges which represent BellSouth's actual costs. Alternatively (at Licensee's option) such work may be performed by a contractor who demonstrates compliance with BellSouth certification requirements, which certification requirements shall be consistent with FCC rules. The parties

acknowledge that Licensee, its contractors, and other persons acting on Licensee's behalf will perform work for Licensee (e.g., splicing Licensee's facilities) within BellSouth's conduit system. Licensee represents and warrants that neither Licensee nor any person acting on Licensee's behalf shall permit any person to climb or work on or in any of BellSouth's poles or to enter BellSouth's manholes or work within BellSouth's conduit system unless such person has the training, skill, and experience required to recognize potentially dangerous conditions relating to pole or the conduit systems and to perform the work safely.

- 3.6.1 Licensee's facilities within BellSouth's conduit system shall be constructed, placed, rearranged, modified, and removed upon receipt of license specified in Section 5.1. However, no such license will be required for the inspection, maintenance, repair or non-physical modifications of Licensee's facilities.
- 3.6.2 "Rodding" or clearing of ducts in BellSouth's conduit system shall be done only when specific authorization for such work has been obtained in advance from BellSouth, which authorization shall not be unreasonably delayed or withheld by BellSouth. The parties agree that such rodding or clearing shall be performed according to existing industry standards and practices. Licensee may contract with BellSouth for performance of such work or (at Licensee's option) with a contractor who demonstrates compliance with BellSouth certification requirements.
- 3.6.3 Personnel performing work on BellSouth's or Licensee's behalf in BellSouth's conduit system shall not climb on, step on, or otherwise disturb the other party's or any third party's cables, air pipes, equipment, or other facilities located in any manhole or other part of BellSouth's conduit system.
- 3.6.4 Personnel performing work on BellSouth's or Licensee's behalf within BellSouth's conduit system (including any manhole) shall, upon completing their work, make reasonable efforts to remove all tools, unused materials, wire clippings, cable sheathing and other materials brought by them to the work site.
- 3.6.5 All of Licensee's facilities shall be firmly secured and supported in accordance with BellCore and industry standards.
- 3.6.6 Licensee's facilities shall be plainly identified with Licensee's name in each manhole with a firmly affixed permanent tag that meets standards set by BellSouth for its own facilities.
- 3.6.7 Manhole pumping and purging required in order to allow Licensee's work operations to proceed shall be performed by a vendor approved by BellSouth in compliance with BellSouth Practice Sec. 620-145-011BT, "Manhole Contaminants, Water, Sediment or Debris Removal and Reporting Procedures," and any amendments, revisions or supplements

thereto and in compliance with all regulations and standards established by the United States Environmental Protection Agency and by any applicable state or local environmental regulators.

- 3.6.8 Planks or other types of platforms shall not be installed using cables, pipes or other equipment as a means of support. Platforms shall be supported only by cable racks.
- 3.6.9 Any leak detection liquid or device used by Licensee or personnel performing work on Licensee's facilities within BellSouth's conduit system shall be of a type approved by BellSouth or BellCore.
- 3.6.10 When Licensee or personnel performing work on Licensee's behalf are working within or in the vicinity of any part of BellSouth's poles or conduit system which is located within, under, over, or adjacent to streets, highways, alleys or other traveled rights-of-way, Licensee and all personnel performing work on Licensee's behalf shall follow procedures which Licensee deems appropriate for the protection of persons and property. Licensee shall be responsible, at all times, for determining and implementing the specific steps required to protect persons and property at the site. Licensee will provide all traffic control and warning devices required to protect pedestrian and vehicular traffic, workers and property from danger. Licensee has sole responsibility for the safety of all personnel performing work on Licensee's behalf, for the safety of bystanders, and for insuring that all operations conform to current OSHA regulations and all other governmental rules, ordinances or statutes. BellSouth reserves the right to suspend Licensee's activities on, in or in the vicinity of BellSouth's poles or conduit system if, in BellSouth's reasonable judgment, any hazardous condition arises due to the activity (including both acts and omissions) of Licensee or any personnel performing work on Licensee's behalf, which suspension shall cease when the condition has been rectified.
- 3.6.11 Except for protective screens, no temporary cover shall be placed by Licensee or personnel performing work on Licensee's behalf over an open manhole unless it is at least four feet above the surface level of the manhole opening.
- 3.6.12 Smoking or the use of any open flame is prohibited in BellSouth's manholes, in any other portion of BellSouth's conduit system, or within 10 feet of any open manhole entrance; provided that this provision will not prohibit the use of spark producing tools such as electric drills, fusion splicers, etc.
- 3.6.13 Artificial lighting, when required, will be provided by Licensee. Only explosion-proof lighting fixtures shall be used.
- 3.6.14 Neither Licensee nor personnel performing work on Licensee's behalf shall allow any combustible gas, vapor, liquid, or material to accumulate

in BellSouth's conduit system (including any manhole) during work operations performed within or in the vicinity of BellSouth's conduit system.

- 3.6.15 Licensee will abide by any laws, regulations or ordinances regarding the use of spark producing tools, equipment or devices in BellSouth's manholes, in any other portions of BellSouth's conduit system, or within 10 feet of any open manhole opening. This includes, but is not limited to, such tools as electric drills and hammers, meggers, breakdown sets, induction sets, and the like.
- 3.7 <u>Opening of Manholes</u>. The following requirements apply to the opening of BellSouth's manholes and the authority of BellSouth personnel present when work on Licensee's behalf is being performed within or in the vicinity of BellSouth's conduit system.
- 3.7.1 BellSouth's manholes shall be opened only as permitted by BellSouth's authorized employees or agents, which permission shall not be unreasonably denied or delayed.
- 3.7.2 Licensee shall notify BellSouth forty-eight (48) hours in advance of any routine work operation requiring entry into any of BellSouth's manholes.
- 3.7.3 Licensee shall be responsible for obtaining any necessary authorization from appropriate authorities to open manholes for conduit work operations therein.
- 3.7.4 BellSouth's authorized employee or agent shall not direct or control the conduct of Licensee's work at the work site. The presence of BellSouth's authorized employee or agent at the work site shall not relieve Licensee or personnel performing work on Licensee's behalf of their responsibility to conduct all work operations within BellSouth's conduit system in a safe and workmanlike manner.
- 3.7.5 Although BellSouth's authorized employee or agent shall not direct or control the conduct of Licensee's work at the work site, BellSouth's employee or agent shall have the authority to suspend Licensee's work operations within BellSouth's conduit system if, in the reasonable discretion of such BellSouth employee or agent, it appears that any hazardous conditions arise or any unsafe practices are being followed by Licensee or personnel performing work on Licensee's behalf.
- 3.7.6 When an emergency situation arises which necessitates Carrier access to a manhole, Carrier should call BellSouth's Access Customer Advocate Center ("ACAC") or the Unbundled Network Element (UNE) Center. BellSouth will then contact the Maintenance Supervisor who will return the Carrier's call and will arrange for access with on-call maintenance field personnel during the emergency condition on an emergency basis. (A list of contact telephone numbers is available to each CLEC for this purpose.)

- 3.8 <u>OSHA Compliance: Notice to BellSouth of Unsafe Conditions</u>. Licensee agrees that:
- 3.8.1 Its facilities shall be constructed, placed, maintained, repaired, and removed in accordance with the Occupational Safety and Health Act (OSHA) and all rules and regulations promulgated thereunder;
- 3.8.2 All persons acting on Licensee's behalf, including but not limited to Licensee's employees, agents, contractors, and subcontractors shall, when working on or within BellSouth's poles or conduit system, comply with OSHA and all rules and regulations thereunder:
- 3.8.3 Licensee shall establish appropriate procedures and controls to assure compliance with all requirements of this section; and
- 3.8.4 Licensee (and any person acting on Licensee's behalf) may report unsafe conditions on, in or in the vicinity of BellSouth's poles or conduit system to BellSouth.
- 3.9 Compliance with Environmental Laws and Regulations. Licensee acknowledges that, from time to time, environmental contaminants may enter BellSouth's conduit system and accumulate in manholes or other conduit facilities and that certain conduits (transite) are constructed with asbestos-containing materials. If BellSouth has knowledge of the presence of such contaminants in a conduit for which Licensee has applied for or holds a license, BellSouth will promptly notify Licensee of such fact.

Notwithstanding any of BellSouth's notification requirements in this Attachment, Licensee acknowledges that some of BellSouth's conduit is fabricated from asbestos-containing materials. Such conduit is generally marked with a designation of "C Fiber Cement Conduit, " "Transite," or "Johns-Manville." Until proven otherwise, Licensee will presume that all conduit not fabricated of plastic, tile, or wood is asbestos-containing and will handle it pursuant to all applicable regulations relating to worker safety and protection of the environment. BellSouth makes no representations to Licensee or personnel performing work on Licensee's behalf that BellSouth's conduit system or any specific portions thereof will be free from environmental contaminants at any particular time. The acknowledgments and representations set forth in the two preceding sentences are not intended to relieve BellSouth of any liability which it would otherwise have under applicable law for the presence of environmental contaminants in its conduit facilities. Licensee agrees to comply with the following provisions relating to compliance with environmental laws and regulations:

3.9.1 TCG may, at its expense, perform such inspections and tests at the site of any pole, duct, conduit, or right-of-way occupied by or assigned to TCG as TCG may deem necessary to determine the presence at such sites of

environmental contaminants. BellSouth will assist TCG, at TCG's request and expense, in the performance of such inspections and tests.

- 3.9.2 Licensee's facilities shall be constructed, placed, maintained, repaired, and removed in accordance with all applicable federal, state, and local environmental statutes, ordinances, rules, regulations, and other laws, including but not limited to the Resource Conservation and Recovery Act (42 U.S.C. §§ 9601, et seq.), the Toxic Substance Control Act (15 U.S.C. §§ 2601-2629), the Clean Water Act (33 U.S.C. §§ 1251, et seq.), and the Safe Drinking Water Act (42 U.S.C. §§ 300f-300j).
- 3.9.3 All persons acting on Licensee's behalf, including but not limited to Licensee's employees, agents, contractors, and subcontractors, shall, when working on, within or in the vicinity of BellSouth's poles or conduit system, comply with all applicable federal, state, and local environmental laws, including but not limited to all environmental statutes, ordinances, rules, and regulations.
- 3.9.4 Licensee shall establish appropriate procedures and controls to assure compliance with all requirements of this section. BellSouth will be afforded a reasonable opportunity to review such procedures and controls and provide comments that will be reasonably considered in advance of their implementation. Review and comment by BellSouth pursuant to this section will be provided in a timely manner.
- 3.9.5 Licensee and all personnel performing work on Licensee's behalf shall comply with such standards and practices as BellSouth and Licensee may from time to time mutually agree to adopt to comply with environmental laws and regulations including, without limitation, BellSouth Practice Sec. 620-145-011BT, "Manhole Contaminants, Water, Sediment or Debris Removal and Reporting Procedures". Pursuant to this practice, neither Licensee nor BellSouth nor personnel performing work on either party's behalf shall discharge water or any other substance from any BellSouth manhole or other conduit facility onto public or private property, including any storm water drainage system, without first testing such water or substance for contaminants in accordance with mutually agreed standards and practices and determining that such discharge would not violate any environmental law, create any environmental risk or hazard, or damage the property of any person. No such waste material shall be deposited on BellSouth premises for storage or disposal.
- 3.10 Compliance with Other Governmental Requirements. Licensee agrees that its facilities attached to BellSouth's facilities shall be constructed, placed, maintained, and removed in accordance with the ordinances, rules, and regulations of any governing body having jurisdiction of the subject matter. Licensee shall comply with all statutes, ordinances, rules, regulations and other laws requiring the marking and lighting of aerial wires, cables and other structures to ensure that such wires, cables and

structures are not a hazard to aeronautical navigation. Licensee shall establish appropriate procedures and controls to assure such compliance by all persons acting on Licensee's behalf, including but not limited to, Licensee's employees, agents, contractors, and subcontractors.

- 3.11 <u>Differences in Standards or Specifications</u>. To the extent that there may be differences in any applicable standards or specifications referred to in this Section 3, the most stringent standard or specification shall apply.
- 3.12 Licensee Solely Responsible for the Condition of Its Facilities. Licensee shall be responsible at all times for the condition of its facilities and its compliance with the requirements, specifications, rules, regulations, ordinances, and laws specified above. In this regard, BellSouth shall have no duty to Licensee to inspect or monitor the condition of Licensee's facilities (including but not limited to splices and other facilities connections) located within BellSouth's conduit and ducts or any attachment of Licensee's facilities to BellSouth's poles, anchors, anchor/guy strands or other pole facilities. BellSouth may, however, conduct such inspections and audits of its poles and conduit system as BellSouth determines reasonable or necessary. Such inspection and audits shall be conducted at BellSouth's expense with the exception of (1) follow-up inspection to confirm remedial action after an observed Licensee violation of the requirements of this Attachment 8; and (2) inspection of Licensee facilities in compliance with a specific mandate of appropriate governmental authority for which inspections the cost shall be borne by Licensee. Either party may audit the other party's compliance with the terms of this Section. Observed safety hazards or imminent facility failure conditions of another party shall be reported to the affected party where such party can be readily identified.
- 3.13 <u>Efficient use of Conduit</u>. BellSouth will install inner-ducts to increase duct space in existing conduit as facilities permit. The full complement of inner-ducts will be installed which can be accommodated under sound engineering principles. The number of inner-ducts which can reasonably be installed will be determined by BellSouth.

## 4. ADDITIONAL LEGAL REQUIREMENTS

- 4.1 <u>Third Party Property Owners</u>. Licenses granted under this Section authorize Licensee to place facilities in, or attach facilities to, poles, conduits and ducts owned or controlled by BellSouth but do not affect the rights of landowners to control terms and conditions of access to their property.
- 4.1.1 Licensee agrees that neither Licensee nor any persons acting on Licensee's behalf, including but not limited to Licensee's employees, agents, contractors, and subcontractors, shall engage in any conduct which damages public or private property in the vicinity of BellSouth's poles or conduit system, interferes in any way with the use or enjoyment

of public or private property except as expressly permitted by the owner of such property, or creates a hazard or nuisance on such property (including, but not limited to, a hazard or nuisance resulting from any abandonment or failure to remove Licensee's facilities or any construction debris from the property, failure to erect warning signs or barricades as may be necessary to give notice to others of unsafe conditions on the premises while work performed on Licensee's behalf is in progress, or failure to restore the property to a safe condition after such work has been completed).

- 4.2 Required Permits, Certificates and Licenses. Licensee shall be responsible for obtaining any building permits or certificates from governmental authorities necessary to construct, operate, maintain and remove its facilities on public or private property.
- 4.2.1 Licensee shall not attach or place its facilities to or in BellSouth's poles, conduit or duct located on any property for which it or BellSouth has not first obtained all required authorizations.
- 4.2.2 BellSouth shall have the right to request evidence that all appropriate authorizations have been obtained. However, such request shall not delay BellSouth's prelicense survey work.
- 4.3 <u>Lawful Purposes</u>. All facilities placed by Licensee in BellSouth's conduit and ducts or on BellSouth's poles, anchors or anchor/guy strands must serve a lawful purpose and the uses made of Licensee's facilities must comply with all applicable federal, state, and local laws and with all federal, state, and local regulatory rules, regulations, and requirements. In this regard, Licensee shall not utilize any facilities occupying or attached to BellSouth's conduits, ducts or poles for the purpose of providing any services which it is not authorized by law to provide or for the purpose of enabling any other person or entity to provide any such services.

#### 5. FACILITIES AND LICENSES

- 5.1 <u>Licenses Required</u>. Before placing any facilities in BellSouth's conduits or ducts or attaching any facilities to BellSouth's poles, anchors or anchor/guy strands, Licensee must first apply for and receive a written license from BellSouth. BellSouth shall not unreasonably deny or delay issuance of any license.
- 5.2 Provision of Records and Information to Licensee. In order to obtain information regarding facilities, Licensee shall make a written request to BellSouth, identifying with reasonable specificity the geographic area for which facilities are required, the types and quantities of the required facilities and the required in-service date. In response to such request, BellSouth shall provide Licensee with information regarding the types, quantity and location (which may be provided by provision of route maps)

and availability of BellSouth poles, conduit and right-of-way located within the geographic area specified by Licensee. Provision of information under the terms of this section shall include the right of Licensee employees or agents to inspect and copy engineering records or drawings which pertain to those facilities within the geographic area identified in Licensee's request. Such inspection and copying shall be done at a time and place mutually agreed upon by the parties. See Exhibit B, attached hereto and incorporated herein by this reference, for records location centers.

- No Warranty of Record Information. Licensee acknowledges that records and information provided by BellSouth pursuant to paragraph 5.2 may not reflect field conditions and that physical inspection is necessary to verify presence and condition of outside plant facilities and right of way. In providing such records and information, BellSouth assumes no liability to Licensee or any third party for errors/omissions contained therein.
- Determination of Availability. BellSouth shall provide pole, conduit and right-of-way availability information in response to a request from Licensee which identifies with reasonable specificity the facilities for which such information is desired. Licensee may elect to be present at any field based survey of facilities identified pursuant to this paragraph and BellSouth shall provide Licensee at least forty-eight (48) hours notice prior to initiating such field survey. Licensee employees or agents shall be permitted to enter BellSouth manholes and inspect such structures to confirm usability and/or evaluate condition of the structure(s) with at least forty-eight (48) hours notice to BellSouth, with a BellSouth representative present and at Licensee's expense.

#### 6. MAKE-READY WORK

- Work Performed by BellSouth. If performed by BellSouth, make-ready work to accommodate Licensee's facilities shall be included in the normal work load schedule of BellSouth with construction responsibilities in the geographic areas where the relevant poles or conduit systems are located and shall not be subjugated to BellSouth work, nor entitled to priority, advancement, or preference over other work to be performed by BellSouth in the ordinary course of BellSouth's business.
- 6.1.1 If Licensee desires make-ready work to be performed on an expedited basis and BellSouth agrees to perform the work on such a basis, BellSouth shall recalculate the estimated make-ready charges. If Licensee accepts BellSouth's offer, Licensee shall pay such additional charges.
- 6.2 All charges for make-ready work performed by BellSouth are payable in advance, with the amount of any such advance payment to be due within sixty (60) days after receipt of an invoice from BellSouth.

- 6.3 Work Performed by Certified Contractor. In lieu of obtaining performance of make-ready work by BellSouth, Licensee at its option may arrange for the performance of such work by a contractor certified by BellSouth to work on or in its facilities. Certification shall be granted based upon reasonable and customary criteria employed by BellSouth in the selection of its own contract labor. Notwithstanding any other provisions of this Section, Licensee may not employ a contractor to accomplish make-ready work if BellSouth is likewise precluded from contractor selection under the terms of an applicable joint use agreement or collective bargaining agreement. In accordance with Section 3.6.7, all manhole pumping and purging shall be performed by a vendor approved by BellSouth.
- 6.4 <u>Completion of Make-Ready Work</u>. BellSouth will issue a license to Licensee at the time all make-ready work necessary to Licensee's attachment or occupancy has been completed.

## 7. APPLICATION FORM AND FEES

- Application Process. To apply for a license under this Section, Licensee shall submit to BellSouth two signed copies of an Application and Conduit Occupancy License form or an Application and Pole Attachment License form. BellSouth will process license applications in the order in which they are received; provided, however, that when Licensee has multiple applications on file with BellSouth, Licensee may designate its desired priority of completion of prelicense surveys and make-ready work with respect to all such applications.
- 7.1.1 Each application for a license under this Section shall specify the proposed route of Licensee's facilities and identify the conduits and ducts or poles and pole facilities along the proposed route in which Licensee desires to place or attach its facilities, and describe the physical size, weight and jacket material of the cable which Licensee desires to place in each conduit or duct or the number and type of cables, apparatus enclosures and other facilities which Licensee desires to attach to each pole.
- 7.1.2 Each application for a license under this Section shall be accompanied by a proposed (or estimated) construction schedule containing the information specified below in Section 10.1 of this Attachment 8, and an indication of whether Licensee will, at its option, perform its own makeready work.
- 7.2 Multiple Cables, Multiple Services, Lashing or Placing Additional Cables, and Replacement of Facilities. Licensee may include multiple cables in a single license application and multiple services (e.g., CATV and non-CATV services) may be provided by Licensee in the same cable sheath. Licensee's lashing additional cable to existing facilities and placing additional cables in conduits or ducts already occupied by Licensee's facilities shall be permitted, and no additional fees will be

applied; provided, however, that if Licensee desires to lash additional cable to existing facilities of a third party Licensee shall provide BellSouth with reasonable notice, and shall obtain written permission from the owner of the existing facilities. If BellSouth determines that the requested lashing would violate safety or engineering requirements, BellSouth shall provide written notice to Licensee within a reasonable time specifying in detail BellSouth's findings. If Licensee desires to place additional cables in conduits or ducts which are already occupied, or to replace existing facilities with new facilities substantially different from those described in licenses in effect, Licensee must apply for and acquire a new license specifically describing the physical size, weight and jacket material of the cable to be placed in BellSouth's conduits and ducts or the physical size, weight, and jacket type of cables and the size and weight of apparatus enclosures and other facilities to be attached to BellSouth poles.

7.3 Each party hereby designates the employees named below as their single point of contact for any and all purposes of this Section, including, but not limited to, processing licenses and applications and providing records and information. Each party may at any time designate a new point of contact by giving written notice of such change.

	Notices	Billing Address			
To Licensee as follows:					
Contact	Bill C. Peacock				
Title	District Manager				
Company	TCG				
Address	Promenade I, Room 12254				
Address	1200 Peachtree St., N.E.				
City, State, and Zip Code	Atlanta, GA 30309				
Telephone	(404) 810-6710				
Facsimile	(404) 810-8605				
and to Licensor as follows:					
Contact	Arthur Wiliams				
Title	Manager				
Company	BellSouth Telecommunication	s, Inc.			
Address	North W3D2				
Address	3535 Colonnade Parkway	· · · · · · · · · · · · · · · · · · ·			
City, State, and Zip	Birmingham, AL 35243				

Code	
Telephone	(205) 977-5068
Facsimile	(205) 977-7997

# 8. PROCESSING OF APPLICATIONS (INCLUDING PRELICENSE SURVEYS AND FIELD INSPECTIONS)

- 8.1 <u>Licensee's Priorities</u>. When Licensee has multiple applications on file with BellSouth, Licensee shall designate its desired priority of completion of prelicense surveys and make-ready work with respect to all such applications.
- 8.2 Prelicense Survey. After Licensee has submitted its written application for a license, a prelicense survey (including a field inspection) will be performed by either party, in the company of a representative of the other party as mutually agreed, to determine whether BellSouth's poles, anchors and anchor/guy strands, or conduit system, in their present condition, can accommodate Licensee's facilities, without substantially interfering with the ability of BellSouth or any other authorized person or entity to use or access the pole, anchor or anchor/guy strand or any portion of BellSouth's conduit system or facilities attached to BellSouth's pole or placed within or connected to BellSouth's conduit system. If Licensee gives its prior written consent in writing, the determination of duct availability may include the "rodding" of ducts at Licensee's expense.
- 8.2.1 The purpose of the prelicense survey is to determine whether Licensee's proposed attachments to BellSouth's poles or occupancy of BellSouth's conduit and ducts will substantially interfere with use of BellSouth's facilities by BellSouth and others with facilities occupying, connected or attached to BellSouth's pole or conduit system; and to provide information to Licensee for its determination of whether the pole, anchor, anchor/guy strand, conduit, duct, or right-of-way is suitable for its use.
- 8.2.2 Based on information provided by BellSouth and the survey, Licensee shall determine whether BellSouth's pole, anchor, anchor/guy strand, conduit and duct facilities are suitable to meet Licensee's needs.
- 8.2.3 BellSouth may not unreasonably refuse to continue to process an application based on BellSouth's determination that Licensee's proposed use of BellSouth's facilities will not be in compliance with applicable requirements, specifications, rules, regulations, ordinances, and laws. Licensee shall be responsible for making its own, independent determination that its use of such facilities will be in compliance with such requirements, specifications, rules, regulations, ordinances and laws. Licensee acknowledges that BellSouth is not explicitly or implicitly warranting to Licensee that Licensee's proposed use of BellSouth's

facilities will be in compliance with applicable requirements, specifications, rules, regulations, ordinances, and laws.

8.3 Administrative Processing. The administrative processing portion of the prelicense survey (which includes without limitation processing the application, preparing make-ready work orders, notifying joint users and other persons and entities of work requirements and schedules, coordinating the relocation/rearrangement of BellSouth and/or other licensed facilities) will be performed by BellSouth at Licensee's expense. Anything to the contrary herein notwithstanding, BellSouth shall bear no responsibility for the relocation, rearrangement or removal of facilities used for the transmission or distribution of electric power.

## 9. ISSUANCE OF LICENSES

- 9.1 Obligation to Issue Licenses. BellSouth shall issue a license to Licensee pursuant to this Section 9. BellSouth and Licensee acknowledge that each application for a license shall be evaluated on an individual basis. Nothing contained in this section shall be construed as abridging any independent pole attachment rights or conduit or duct access rights which Licensee may have under the provisions of any applicable federal or state laws or regulations governing access to BellSouth's poles, conduits and ducts, to the extent the same are not inconsistent with the Telecommunications Act of 1996. Each license issued hereunder shall be for an indefinite term, subject to Licensee's compliance with the provisions applicable to such license and further subject to Licensee's right to terminate such license at any time for any reason upon at least thirty (30) days' prior written notice.
- 9.2 <u>Multiple Applications</u>. Licensee acknowledges that multiple parties including BellSouth may seek to place their facilities in BellSouth's conduit and ducts at or about the same time, that the make-ready work required to prepare BellSouth's facilities to accommodate multiple applicants may differ from the make-ready work required to accommodate a single applicant, that issues relating to the proper apportionment of costs arise in multi-applicant situations that do not arise in single-applicant situations, and that cooperation and negotiations between all applicants and BellSouth may be necessary to resolve disputes involving multiple applications for permission to place facilities in/on the same pole, conduit, duct, or right-of-way.
- 9.2.1 All applications will be processed on a first-come, first-served basis.
- 9.3 <u>Agreement to Pay for All Make-Ready Work Completed</u>. Licensee's submission of written authorization for make-ready work shall also constitute Licensee's agreement to pay additional cost-based charges, if any, for completed make-ready work.

- 9.4 Payments to Others for Expenses Incurred in Transferring or Arranging Their Facilities. Licensee shall make arrangements with the owners of other facilities located in or connected to BellSouth's conduit system or attached to BellSouth's poles, anchors or anchor/guy strands regarding reimbursement for any expenses incurred by them in transferring or rearranging their facilities to accommodate the placement or attachment of Licensee's facilities in or to BellSouth's structures.
- 9.5 <u>Make-Ready Work on an Expedited Basis</u>. If Licensee is willing to authorize BellSouth to perform make-ready work on an expedited basis, and if BellSouth agrees to perform the work on such a basis, BellSouth shall recalculate the estimated make-ready charges. If Licensee accepts BellSouth's offer, Licensee shall pay such additional charges, if any.
- 9.6 <u>License</u>. When Licensee's application for a pole attachment or conduit occupancy license is approved, and all required make-ready work completed, BellSouth will execute and return a signed authorization to Licensee, as appropriate, authorizing Licensee to attach or place the specified facilities on BellSouth's poles or in BellSouth's conduit or ducts.
- 9.6.1 Each license issued under this Section shall authorize Licensee to attach to BellSouth's poles or place or maintain in BellSouth's conduit or ducts only those facilities specifically described in the license, and no others.
- 9.6.2 Except as expressly stated to the contrary in individual licenses issued hereunder, each license issued pursuant to this Section shall incorporate all terms and conditions of this Section whether or not such terms or conditions are expressly incorporated by reference on the face of the license itself.

## 10. CONSTRUCTION OF LICENSEE'S FACILITIES

- 10.1 Construction Schedule. Licensee shall submit with Licensee's license application a proposed or estimated construction schedule. Promptly after the issuance of a license permitting Licensee to attach facilities to BellSouth's poles or place facilities in BellSouth's conduit or ducts, Licensee shall provide BellSouth with an updated construction schedule and shall thereafter keep BellSouth informed of significant anticipated changes in the construction schedule. Construction schedules required by this Section shall include, at a minimum, the following information:
- 10.1.1 The name, title, business address, and business telephone number of the manager responsible for construction of the facilities;
- 10.1.2 The names of each contractor and subcontractor which will be involved in the construction activities:
- 10.1.3 The estimated dates when construction will begin and end; and

- 10.1.4 The approximate dates when Licensee or persons acting on Licensee's behalf will be performing construction work in connection with the placement of Licensee's facilities in BellSouth's conduit or ducts.
- 10.2 <u>Additional Pre-construction Procedures for Facilities Placed in Conduit System.</u> The following procedures shall apply before Licensee places facilities in BellSouth's conduit system:
- 10.2.1 Licensee shall give written notice of the type of facilities which are to be placed; and
- BellSouth shall designate the particular duct or ducts or inner ducts (if available) to be occupied by Licensee's facilities, the location and manner in which Licensee's facilities will enter and exit BellSouth's conduit system, and the specific location and manner of installation of any associated equipment which is permitted by BellSouth to occupy the conduit system. Licensee may not occupy a duct other than the specified duct without the express written consent of BellSouth. BellSouth shall provide to Licensee space in manholes for racking and storage of up to fifty (50) feet of cable, provided space is available.
- 10.3 BellSouth Not Responsible for Constructing or Placing Facilities.

  BellSouth shall have no obligation to construct any facilities for Licensee or to attach Licensee's facilities to, or place Licensee's facilities in, BellSouth's poles or conduit system, except as may be necessary to facilitate the interconnection of unbundled network elements or except to the extent expressly provided in this Section, any license issued hereunder, or by the Telecommunications Act of 1996 or any other applicable law.
- Licensee Responsible for Constructing, Attaching and Placing Facilities. Except where otherwise mutually agreed by Licensee and BellSouth, Licensee shall be responsible for constructing its own facilities and attaching those facilities to, or placing them in BellSouth's poles, conduit or ducts at Licensee's sole cost and expense. Licensee shall be solely responsible for paying all persons and entities who provide materials, labor, access to real or personal property, or other goods or services in connection with the construction and placement of Licensee's facilities and for directing the activities of all persons acting on Licensee's behalf while they are physically present on BellSouth's pole, in any part of BellSouth's conduit system or in the vicinity of BellSouth's poles or conduit system.
- 10.5 <u>Compliance with Applicable Standards, Health and Safety Requirements, and Other Legal Requirements</u>. Licensee shall construct its facilities in accordance with the provisions of this Section and all licenses issued hereunder.

- 10.5.1 Licensee shall construct, attach and place its facilities in compliance with all Requirements and Specifications set forth above in this Attachment 8.
- 10.5.2 Licensee shall satisfy all Legal Requirements set forth above in this Attachment 8.
- Licensee shall not permit any person acting on Licensee's behalf to perform any work on BellSouth's poles or within BellSouth's conduit system without first verifying, to the extent practicable, on each date when such work is to be performed, that the condition of the pole or conduit system is suitable for the work to be performed. If Licensee or any person working on Licensee's behalf determines that the condition of the pole or conduit system is not suitable for the work to be performed, Licensee shall notify BellSouth of the condition of the pole or conduit system in question and shall not proceed with construction activities until Licensee is satisfied that the work can be safely performed.
- 10.6 <u>Construction Notices</u>. If requested to do so, Licensee shall provide BellSouth with information to reasonably assure BellSouth that construction has been performed in accordance with all applicable standards and requirements.
- 10.7 <u>Points for Attachment</u>. BellSouth shall specify, using the same selection criteria it uses for its own operating company, the point of attachment of each pole or anchor to be occupied by Licensee's facilities. When the facilities of more than one applicant are involved, BellSouth will attempt, to the extent practicable, to designate the same relative position on each pole or anchor for each applicant's facilities.
- 10.8 <u>Manhole and Conduit Break-Outs.</u> Licensee shall be permitted to add conduit ports to BellSouth manholes when existing conduits do not provide the pathway connectivity needed by Licensee; provided the structural integrity of the manhole is maintained, and sound engineering judgment is employed.

#### 11. USE AND ROUTINE MAINTENANCE OF LICENSEE'S FACILITIES

- 11.1 <u>Use of Licensee's Facilities</u>. Each license granted under this Section authorizes Licensee to have access to Licensee's facilities on or in BellSouth's poles, conduits and ducts as needed for the purpose of serving Licensee's customers, including, but not limited to, powering electronics, monitoring facilities, or transporting signaling.
- 11.2 Routine Maintenance of Licensee's Facilities. Each license granted under this Section authorizes Licensee to engage in routine maintenance of Licensee's facilities located on or in BellSouth's poles, conduits, ducts and ROW pursuant to such license. Licensee shall give reasonable notice to the affected public authority or private landowner as appropriate before commencing the construction or installation of its attachments or making any material alterations thereto. Licensee shall give reasonable notice to

BellSouth before performing any work, whether or not of a routine nature, in BellSouth's conduit system.

- 11.3 <u>Licensee Responsible for Maintenance of Licensee's Facilities</u>. Licensee shall maintain its facilities in accordance with the provisions of this Section (including but not limited to all requirements set forth above in this Attachment 8) and all licenses issued hereunder. Licensee shall be solely responsible for paying all persons and entities who provide materials, labor, access to real or personal property, or other goods or services in connection with the maintenance of Licensee's facilities and for directing the activities of all persons acting on Licensee's behalf while they are physically present on BellSouth's poles, within BellSouth's conduit system or in the immediate vicinity of such poles or conduit system.
- 11.4 BellSouth Not Responsible for Maintaining Licensee's Facilities.

  BellSouth shall have no obligation to maintain any facilities which Licensee has attached or connected to, or placed in, BellSouth's poles, conduits, ducts or any portion of BellSouth's conduit system, except to the extent expressly provided by the provisions of this Section or any license issued hereunder, or by the Telecommunications Act of 1996 or other applicable laws, rules or regulations.
- 11.5 Information Concerning the Maintenance of Licensee's Facilities. Promptly after the issuance of a license permitting Licensee to attach facilities to, or place facilities in BellSouth's poles, conduits or ducts, Licensee shall provide BellSouth with the name, title, business address, and business telephone number of the manager responsible for routine maintenance of Licensee's facilities, and shall thereafter notify BellSouth of changes to such information. The manager responsible for routine maintenance of Licensee's facilities shall, on BellSouth's request, identify any contractor, subcontractor, or other person performing maintenance activities on Licensee's behalf at a specified site and shall, on BellSouth's request, provide such additional documentation relating to the maintenance of Licensee's facilities as reasonably necessary to demonstrate that Licensee and all persons acting on Licensee's behalf are complying with the requirements of this Section and licenses issued hereunder.
- 11.6 Identification of Personnel Authorized to Have Access to Licensee's Facilities. All personnel authorized to have access to Licensee's facilities shall, while working on BellSouth's poles, in its conduit system or ducts or in the vicinity of such poles, ducts or conduit systems, carry with them suitable identification and shall, upon the request of any BellSouth employee, produce such identification.
- 12. MODIFICATION AND REPLACEMENT OF LICENSEE'S FACILITIES

- 12.1 Notification of Planned Modification or Replacement of Facilities.

  Licensee shall, when practicable, notify BellSouth in writing at least 60 days before adding to, relocating, replacing or otherwise modifying its facilities attached to a BellSouth pole, anchor or anchor/guy strand or located in any BellSouth conduit or duct. The notice shall contain sufficient information to enable BellSouth to determine whether the proposed addition, relocation, replacement, or modification is permitted under Licensee's present license or requires a new or amended license.
- 12.2 <u>New or Amended License Required</u>. A new or amended license will be required if the proposed addition, relocation, replacement, or modification:
- 12.2.1 Requires that Licensee use additional space on BellSouth's poles or in its conduits or ducts (including but not limited to any additional ducts, inner ducts, or substantial space in any handhole or manhole) on either a temporary or permanent basis; or
- 12.2.2 Results in the size or location of Licensee's facilities on BellSouth's poles or in its conduit or ducts being appreciably different from those described and authorized in Licensee's present license (e.g., different duct or size increase causing a need to re-calculate storm loadings, guying, or pole class).

## 13. REARRANGEMENT OF FACILITIES AT THE REQUEST OF ANOTHER

- 13.1 Make-Ready Work at the Request of Licensee. If, prior to the issuance of a license, Licensee determines that any pole, anchor, anchor/guy strand, conduit or duct is inadequate to accommodate Licensee's proposed pole attachment or conduit occupancy or that it will be necessary or desirable for BellSouth or any other person or entity to rearrange existing facilities or structures to accommodate Licensee, Licensee shall promptly advise BellSouth of the make-ready work it believes necessary to enable the accommodation of Licensee's facilities.
- 13.1.1 BellSouth shall determine, in the exercise of sound engineering judgment, whether or what make-ready work is necessary or possible. In determining whether make-ready work is necessary or what make-ready work is necessary, BellSouth shall endeavor to minimize its costs to Licensee. If it is determined that such make-ready work is required, BellSouth shall provide Licensee with the estimated costs for make-ready work and a Make Ready Due Date.
- Licensee shall be solely responsible for negotiating with persons or entities other than BellSouth for the rearrangement of such persons' or entities' facilities or structures and, except where such rearrangement is for the benefit of BellSouth and/or other licensees as well as Licensee, shall be solely responsible for paying all charges attributable to the rearrangement of such facilities; provided, however, that if facilities rearrangements require new licenses from BellSouth, BellSouth shall

issue such licenses in conjunction with the issuance of the applied-for license to Licensee.

- 13.2 Rearrangement of Licensee's Facilities at BellSouth's Request. Licensee acknowledges that, from time to time, it may be necessary or desirable for BellSouth to change out poles, relocate, reconstruct, or modify portions of its conduit system or rearrange facilities contained therein or connected thereto and that such changes may be necessitated by BellSouth's business needs or authorized application of another entity seeking access to BellSouth's poles or conduit systems. Licensee agrees that Licensee will, upon BellSouth's request, and at BellSouth's expense, but at no cost to Licensee, participate with BellSouth (and other licensees) in the relocation, reconstruction, or modification of BellSouth's conduit system or facilities rearrangement. Licensee acknowledges that, from time to time, it may be necessary or desirable for BellSouth to change out poles. relocate, reconstruct, or modify portions of its conduit system or rearrange facilities contained therein or connected thereto as a result of an order by a municipality or other governmental authority. Licensee shall, upon BellSouth's request, participate with BellSouth (and other licensees) in the relocation, reconstruction, or modification of BellSouth's conduit system or facilities rearrangement and pay its proportionate share of any costs of such relocation, reconstruction, or modification that are not reimbursed by such municipality or governmental authority.
- 13.2.1 Licensee shall make all rearrangements of its facilities within such period of time as is jointly deemed reasonable by the parties based on the amount of rearrangements necessary and a desire to minimize chances for service interruption or facility-based service denial to a Licensee customer.
- If Licensee fails to make the required rearrangements within the time prescribed or within such extended periods of time as may be granted by BellSouth in writing, BellSouth may perform such rearrangements with written notice to Licensee, and Licensee shall reimburse BellSouth for actual costs and expenses incurred by BellSouth in connection with the rearrangement of Licensee's facilities; provided, however, that nothing contained in this Section or any license issued hereunder shall be construed as requiring Licensee to bear any expenses which, under the Telecommunications Act of 1996 or other applicable federal or state laws or regulations, are to be allocated to persons or entities other than Licensee; and provided further, however, that Licensee shall have no responsibility for rearrangement costs and expenses relating to rearrangements performed for the purpose of meeting BellSouth's business needs.

#### 14. EMERGENCY REPAIRS AND POLE REPLACEMENTS

14.1 <u>Licensee Responsible for Emergency Repairs to its Own Facilities</u>. In general, Licensee shall be responsible for making emergency repairs to its own facilities and for formulating appropriate plans and practices which will enable it to make such emergency repairs. BellSouth shall be under no obligation to perform any repair or service restoration work of any kind with respect to Licensee's facilities.

## 15. INSPECTION BY BELLSOUTH OF LICENSEE'S FACILITIES

- 15.1 BellSouth's Right to Make Periodic or Spot Inspections. BellSouth shall have the right to make periodic or spot inspections at any time of any part of Licensee's facilities attached to BellSouth's poles, anchors or anchor/guy strands or occupying any BellSouth conduit or duct for the limited purpose of determining whether Licensee's facilities are in compliance with the terms of this Section and licenses hereunder; provided that such inspections must be non-invasive (e.g., no splice cases may be opened).
- 15.1.1 BellSouth will give Licensee advance written notice of such inspections, and Licensee shall have the right to have a representative attend such inspections, except in those instances where safety considerations justify the need for such inspection without the delay of waiting until written notice has been forwarded to Licensee.
- 15.1.2 Such inspections shall be conducted at BellSouth's expense; provided, however, that Licensee shall bear the cost of inspections as delineated in Section 3.12.
- No Duty to Licensee. Neither the act of inspection by BellSouth of Licensee's facilities nor any failure to inspect such facilities shall operate to impose on BellSouth any liability of any kind whatsoever or to relieve Licensee of any responsibility, obligations or liability under this Section or otherwise existing.

## 16. NOTICE OF NONCOMPLIANCE

- Notice of Noncompliance. If, at any time, BellSouth determines that Licensee's facilities or any part thereof have not been placed or maintained or are not being used in accordance with the requirements of this Attachment 8, BellSouth may send written notice to Licensee specifying the alleged noncompliance. Licensee agrees to acknowledge receipt of the notice as soon as practicable. If Licensee does not dispute BellSouth's assertion that such facilities are not in compliance, Licensee agrees to provide BellSouth with a schedule for bringing such facilities into compliance, to bring the facilities into compliance within a reasonable time, and to notify BellSouth in writing when the facilities have been brought into compliance.
- 16.2 <u>Disputes over Alleged Noncompliance</u>. If Licensee disputes BellSouth's assertion that Licensee's facilities are not in compliance, Licensee shall

notify BellSouth in writing of the basis for Licensee's assertion that its facilities are in compliance.

- 16.3 Failure to Bring Facilities into Compliance. If Licensee has not brought the facilities into compliance within a reasonable time or provided BellSouth with proof sufficient to persuade BellSouth that BellSouth erred in asserting that the facilities were not in compliance, and if BellSouth determines in good faith that the alleged noncompliance causes or is likely to cause material damage to BellSouth's facilities or those of other users, BellSouth may, at its option and Licensee's expense, take such non-service affecting steps as may be required to bring Licensee's facilities into compliance, including but not limited to correcting any conditions which do not meet the specifications of this Attachment 8.
- 16.4 <u>Correction of Conditions by BellSouth</u>. If BellSouth elects to bring Licensee's facilities into compliance, the provisions of this Section shall apply.
- 16.4.1 BellSouth will, whenever practicable, notify Licensee in writing before performing such work. The written notice shall describe the nature of the work to be performed and BellSouth's schedule for performing the work.
- If Licensee's facilities have become detached or partially detached from supporting racks or wall supports located within a BellSouth manhole, BellSouth may, at Licensee's expense, reattach them but shall not be obligated to do so. If BellSouth does not reattach Licensee's facilities, BellSouth shall endeavor to arrange with Licensee for the reattachment of any facilities affected.
- BellSouth shall, as soon as practicable after performing the work, advise Licensee in writing of the work performed or action taken. Upon receiving such notice, Licensee shall inspect the facilities and take such steps as Licensee may deem necessary to insure that the facilities meet Licensee's performance requirements.
- 16.5 <u>Licensee to Bear Expenses</u>. Licensee shall bear all expenses arising out of or in connection with any work performed to bring Licensee's facilities into compliance with this Section; provided, however that nothing contained in this Section or any license issued hereunder shall be construed as requiring Licensee to bear any expenses which, under applicable federal or state laws or regulations, must be borne by persons or entities other than Licensee.

# 17. UNAUTHORIZED OCCUPANCY OR UTILIZATION OF BELLSOUTH'S FACILITIES

17.1 <u>Licensing or Removal of Unauthorized Attachments</u>. If any of Licensee's attachments shall be found attached to pole(s) or occupying conduit systems for which no license is outstanding, BellSouth, without prejudice to its other rights or remedies under this Attachment 8, including

termination of licenses, may impose a charge and require Licensee to submit in writing, within thirty (30) days after receipt of written notification from BellSouth of the unauthorized attachment or conduit occupancy, a pole attachment or conduit occupancy license application. If such application is not received by BellSouth within the specified time period, Licensee may be required at BellSouth's option to remove its unauthorized attachment or occupancy within sixty (60) days of the final date for submitting the required application, or BellSouth may at BellSouth's option remove Licensee's facilities without liability, and the expense of such removal shall be borne by Licensee. Charges for any such unauthorized occupancy shall be equal to the applicable license fees and charges which would have been payable from and after the date such facilities were first placed on BellSouth's poles or in BellSouth's conduit system, if Licensee provides reasonable documentation of such placement. If Licensee is unable to provide such reasonable documentation, then Licensee will pay two years worth of the applicable charges.

- 17.1.1 Nothing contained in the Attachment 8 or any license issued hereunder shall be construed as requiring Licensee to bear any expenses which, under applicable federal or state laws or regulations, must be borne by persons or entities other than Licensee.
- 17.2 <u>Prompt Payment of Applicable Fees and Charges</u>. Fees and charges for pole attachments and conduit system occupancies, as specified herein and as modified from time to time, shall be due and payable immediately whether or not Licensee is permitted to continue the pole attachment or conduit occupancy. See Exhibit A, attached hereto and incorporated herein by this reference, for applicable annual rental fees.
- 17.3 No Implied Waiver or Ratification of Unauthorized Use. No act or failure to act by BellSouth with regard to said unlicensed use shall be deemed as a ratification of the unlicensed use; and if any license should be subsequently issued, said license shall not operate retroactively or constitute a waiver by BellSouth of any of its rights or privileges under this Attachment 8 or otherwise; provided, however, that Licensee shall be subject to all liabilities, obligations and responsibilities of this Attachment 8 in regard to said unauthorized use from its inception.

#### 18. REMOVAL OF LICENSEE'S FACILITIES

Pole Attachments. Licensee, at its expense, will remove its attachments from any of BellSouth's poles within thirty (30) days after termination of the license covering such attachments. If Licensee fails to remove its attachments within such thirty (30) day period, BellSouth shall have the right to remove such attachments at Licensee's expense and without any liability on the part of BellSouth for damage or injury to Licensee's

attachments unless caused by the negligence or intentional misconduct of BellSouth.

- 18.2 <u>Conduit Occupancy</u>. Licensee, at its expense, will remove its communications facilities from a conduit system within sixty (60) days after:
- 18.2.1 Termination of the license covering such conduit occupancy; or
- 18.2.2 The date Licensee replaces its existing facilities in one duct with substitute facilities in another duct.
- 18.2.3 If Licensee fails to remove its facilities within the specified period,
  BellSouth shall have the right to remove such facilities at Licensee's
  expense and without any liability on the part of BellSouth for damage or
  injury to such facilities unless caused by the negligence or intentional
  misconduct of BellSouth.
- 18.3 <u>Continuing Responsibility for Fees and Charges</u>. Licensee shall remain liable for and pay to BellSouth all fees and charges pursuant to provisions of this Attachment 8 until all of Licensee's facilities are physically removed from BellSouth's poles or conduit system.

# 19. FEES, CHARGES, AND BILLING

- 19.1 <u>License Charges</u>. License charges commence on the first day of the calendar month following the date a license is issued. Such charges cease as of the final day of the calendar month preceding the month in which the attachment or occupancy is physically removed or the utilization is discontinued. A one-month minimum charge is applicable to all licenses.
- Notice of Rate and Computation of Charges. On or about November 1 of each year, BellSouth will notify Licensee by certified mail, return receipt requested, of the rental rate and pole transfer rate to be applied in the subsequent calendar year. The letter of notification shall be incorporated in, and governed by, the terms and conditions of this Attachment 8. Attachment and occupancy rates shall be applied to the number of pole(s) and duct feet of conduit for which licenses have been issued before December 1 of each calendar year. Charges for attachment(s) and occupancy which commenced during the preceding twelve (12) month period will be prorated accordingly.

#### 20. ADVANCE PAYMENT AND IMPUTATION

20.1 <u>Attachment and Occupancy Fees</u>. Fees for pole attachment and conduit occupancy shall be based on the facilities for which licenses have been issued as of the date of billing by BellSouth, shall be computed as set forth herein.

- 20.1.1 Charges associated with newly licensed attachments or occupancies and other attachments or occupancies of less than the entire annual billing period shall be prorated.
- 20.1.2 Charges shall be prorated retroactively in the event of the removal of Licensee's facilities.
- 20.1.3 The amount of any advance payment required shall be due within sixty (60) days after receipt of an invoice from BellSouth.
- 20.2 <u>Imputation</u>. BellSouth shall impute to its costs of providing telecommunications services (and charge any affiliate, subsidiary, or associate company engaged in the provision of such services) an equal amount to the charges set forth in this Section for all of the conduits, ducts, and poles it occupies and uses.

## 21. ASSURANCE OF PAYMENT

21.1 Necessity and Level of Security. In the event Licensee fails to demonstrate credit worthiness, Licensee may be required to furnish a bond, letter of credit or other evidence of financial security having a minimum face amount of \$10,000.00 per state or \$50,000.00 per region. Such bond, letter of credit or other security shall be in a form satisfactory to BellSouth and may be increased from time to time as reasonably required by BellSouth to guarantee the performance of all obligations of Licensee hereunder. The amount of the bond, letter of credit or other security shall not operate as a limitation upon the obligations of Licensee hereunder.

#### 22. INSURANCE

- Licensee shall obtain and maintain insurance (or provide written evidence of being self-insured), including endorsements insuring the contractual liability and indemnification provisions of this Attachment 8, issued by an insurance carrier reasonably satisfactory to Licensor to protect the Licensor, other authorized Licensees, and Joint User(s) from and against all claims demands, causes of action, judgments, costs, including reasonable attorneys' fees, expenses and liabilities of every kind and nature which may arise or result, directly or indirectly from or by reason of such loss, injury or damage as covered in this Attachment 8.
- 22.2 Licensee shall maintain the following amounts of insurance in compliance with Section 22.1 above:
- 22.2.1 Commercial General Liability Insurance with limits of not less than \$1,000,000 per occurrence and \$1,000,000 annual aggregate.
- 22.2.2 Umbrella or Excess Liability Insurance with limits of not less than \$10,000,000 per occurrence and in the aggregate.
- 22.3 Licensee shall submit to Licensor certificates by each company insuring Licensee with respect to any insurance required hereunder, such

certificate(s) to specify the coverage provided and that such company will not cancel or change any such policy of insurance issued to Licensee except after sixty (60) days written notice to Licensor.

- 22.4 Licensee shall also carry such insurance as will protect it from all claims under any Worker's Compensation Law in effect that may be applicable to it as a result of work performed pursuant to this Attachment 8.
- 22.5 All insurance required in accordance with Sections 22.2 and 22.3 preceding must be effective before Licensor will authorize attachment to a Pole and/or Anchor, or occupancy of a Conduit System and shall remain in force until such Licensee's facilities have been removed from all such Pole(s), Anchor(s), Conduit System, or Right of Way. In the event that the Licensee shall fail to maintain the required insurance coverage, Licensor may pay any premium thereon falling due, and the Licensee shall forthwith reimburse the Licensor for any such premium paid.
- 22.6 Licensee may self-insure any or all of the insurance coverages required in this Attachment 8.

## 23. AUTHORIZATION NOT EXCLUSIVE

23.1 Nothing herein contained shall be construed as a grant of any exclusive authorization, right or privilege to Licensee. BellSouth shall have the right to grant, renew and extend rights and privileges to others not parties to this Attachment 8, by contract or otherwise, to use any Pole, Anchor, or Conduit System covered by this Attachment 8 and Licensee's rights hereunder.

## 24. ASSIGNMENT OF RIGHTS

- Any assignment by either party of any right, obligation, or duty, in whole or part, or of any interest, without the written consent of the other party (such consent not to be unreasonably withheld) shall be void. Notwithstanding the above, either party, upon written notice to the other party, may assign this agreement and any of its rights and privileges under this Attachment 8, in whole or in part, to: (1) its parent, partners or their respective subsidiaries, affiliates or successors; (2) any entity which controls, is under the control of, or is under common control with the assigning party; or 3) any entity that purchases all or substantially all of the assets of the assigning party by way of merger, acquisition, or consolidation.
- In the event such consent or consents are granted by BellSouth, then the provisions of this Attachment 8 shall apply to and bind the successors and assigns of the Licensee. Form NT-13 shall be used for this purpose.

#### 25. FAILURE TO ENFORCE

25.1 Failure of BellSouth to enforce or insist upon compliance with any of the terms or conditions of this Attachment 8 or to give notice or declare this

Attachment 8 or any authorization granted hereunder terminated shall not constitute a general waiver or relinquishment of any term or condition of this Attachment 8, but the same shall be and remain at all times in full force and effect.

#### 26. DISPUTE RESOLUTION

When a dispute arises under this Attachment, either Party may avail itself of the complaint procedures set forth in 47 C.F.R. Ch. I, Subpart J--Pole Attachment Complaint Procedures, ¶¶ 1.1401-1.1416.

26.1 Termination of this Attachment 8 or any licenses issued hereunder shall not affect Licensee's liabilities and obligations incurred hereunder prior to the effective date of such termination.

# 27. SUPERSEDURE OF PREVIOUS AGREEMENT(S)

27.1 This Attachment 8 supersedes all previous agreements, whether written or oral, between BellSouth and Licensee for attachment and maintenance of Licensee's Communications Facilities on Pole(s), Anchor(s), and in Conduit Systems within the geographical area covered by this Attachment 8; and there are no other provisions, terms or conditions to this Attachment 8 except as expressed herein. All currently effective licenses heretofore granted pursuant to such previous agreements shall be subject to the terms and conditions of this Attachment 8.

# 2000 FCC Formula Supported Fees

# for attachments and/or occupancy effective 1/1/2000

(Re-calculated annually)

Licensee shall pay to Licensor the following fees:

State	Poles	Anchors	Con	duit
	(ea. / yr.)	(ea. / yr.)		(\$ / ft. / yr.)
			T	
Alabama	\$ 3.35	\$ 4.89		\$ 0.23
Kentucky ①				0.70
2-user	9.45	\$ 12.90		
3-user	5.35	8.60		
			I	
Louisiana	6.90 ②			0.44
Mississippi	4.30		Ι	2.50 ③
Wiississippi	7.50			2.50 @
Tennessee 4	4.57			0.30
	I		I	
Florida	3.74			0.36
		Miami Ri	ver crossing	17.13
~	1		T T	0.07
Georgia 5	4.69			0.35
North Carolina	3.55			0.35
Tiorn caronia	3.33			0.55
South Carolina	2.93			0.30

- ① All rates in Kentucky are by tariff
- 2 March 12, 1999 order placed a freeze on existing, approved rate until December 31, 2002. Therefore, \$6.90 rate remains in effect.
- ③ Tariff rate in Mississippi
- Tennessee rates are negotiated with CATV Association; conduit rates were established in 1998 and fixed indefinitely
- ⑤ FCC formula calculated rates; differs from Docket 7061-U

Conduit rates have been developed using the one-half (1/2) duct convention for 2000. This rate will apply to each passageway (innerduct).

- i) For the purpose of determining the Duct feet chargeable, the Duct considered occupied shall be measured from the center to center of adjacent Manhole(s), or from the center of a Manhole to the end of a Duct not terminated in a Manhole.
- ii) The above rates are not applicable for crossings of any navigable waterway. Rates for navigable waterway crossings will be calculated on an individual case basis.

# **Pole Attachment Transfer Rate**

Per pole (throughout BellSouth region)

\$41.00

#### **Records Maintenance Centers**

## For **Alabama** plant and right of way records:

Records Maintenance Center S04 1876 Data Drive Birmingham, AL 35244

## For **Kentucky** plant and right of way records:

Records Maintenance Center Room 2-SW 601 W. Chestnut Street Louisville, KY 40203

## For **Louisiana** plant and right of way records:

Records Maintenance Center 2nd Floor North 6767 Bundy Road New Orleans, LA 70140

## For **Mississippi** plant and right of way records:

Records Maintenance Center 5723 Hwy. 18 S Jackson, MS 39209

## For **Tennessee** plant and right of way records:

Records Maintenance Center Room 9 B 15 333 Commerce Street Nashville, TN 37201

## For Georgia, Florida, North Carolina, and South Carolina:

Plant Records

Right of Way Records

Records Maintenance Center

5228 Central Avenue

Charlotte, NC 28212

Regional Landbase Admin. Center

Attn.: Right of Way Records

16 GG 1 BST

301 W. Bay Street Jacksonville, FL 32201

# Attachment 9 Service Quality Measurements

# **TABLE OF CONTENTS**

1.	Scope	3
2.	Reporting	3
3.	Modifications to Measurements	3
4.	Dispute Resolution	4

## **Service Quality Measurements**

# 1. Scope

- 1.1 This Attachment includes all Service Quality Measurements applicable to this Agreement.
- 1.2 If the Commission issues an order mandating certain service quality measurements or performance measurements and associated remedies, such order will supercede this Attachment on the effective date of the order. Such order will only be effective in the state in which the ordered was issued.

## 2. Reporting

2.1 In providing services pursuant to this Agreement, BellSouth will report its performance to TCG in accordance with BellSouth's Service Quality Measurements, which are contained in Exhibit A, located on the BellSouth Internet web site.

#### 3. Modifications to Measurements

- 3.1 Service Quality Measurements
  - 3.1.1 BellSouth will update the Service Quality Measurements contained in Exhibit A, located on the BellSouth Internet web site, each calendar quarter. BellSouth will not delete any Service Quality Measurement without prior written consent of TCG. TCG may provide input to BellSouth regarding any suggested additions, deletions or other modifications to the Service Quality Measurements. BellSouth will provide notice of all changes to the Service Quality Measurements via BellSouth's internet website.
  - 3.1.2 Notwithstanding the foregoing, BellSouth may, from time to time, be ordered by a regulatory or judicial body to modify or amend the Service Quality Measurements. BellSouth will make all such changes to the Service Quality Measurements pursuant to Section 16.3 of the General Terms and Conditions of this Agreement, incorporated herein by this reference. Nothing herein shall preclude either party from participating in any proceeding involving BellSouth's Service Quality Measurements or from advocating that those Measurements be modified from those contained herein.
  - 3.1.3 Notwithstanding any other provision of this Agreement, in the event a dispute arises regarding the modification or amendment of the Service Quality Measurements, the parties will refer the dispute to the Commission.

TCG-KY 07/20/01

# 4. Dispute Resolution

4.1 Notwithstanding any other provision of this Agreement, any dispute regarding BellSouth's performance or obligations pursuant to this Attachment shall be resolved by the Commission.

# **Attachment 10**

**Bona Fide Request/New Business Request Process** 

## Bona Fide Request/New Business Request Process

- When applicable. Bona Fide Request/New Business Requests ("BFR/NBR") are to be used when TCG requests any Services and Elements not already provided in this Agreement or the process needed to provide the Services and Elements, which process is not provided in this Agreement, (collectively for purposes of this Attachment 10, "the Services"). TCG may also utilize this process to make a request not already provided in this Agreement where said request does not constitute a request under the Telecommunications Act of 1996. This Attachment 10 does not apply to Section 9 of the General Terms and Conditions of this Agreement, incorporated herein by this reference.
- 1.1 <u>Details required</u>. A BFR/NBR shall be submitted in writing by TCG and shall specifically identify: (i) the date requested for the Services; (ii) the Services requested; (iii) the associated technical requirements; (iv) space requirements; and (v) other specifications necessary to clearly define the request. If applicable, such a request also shall include TCG's designation of the request as being an obligation of BellSouth pursuant to the Telecommunications Act of 1996.
- 1.2 <u>TCG cancellation</u>. TCG may cancel a BFR/NBR in writing at any time. BellSouth will then cease analysis of the request. If TCG cancels a BFR/NBR after BellSouth has received TCG's written "notice to proceed" as described in Section 1.6 of this Attachment 10, TCG agrees to pay BellSouth the reasonable, demonstrable, and actual costs directly related to complying with TCG's BFR/NBR up to the date of cancellation.
- 1.3 <u>BellSouth acknowledgment</u>. Within two (2) business days of receipt of a BFR/NBR, BellSouth shall acknowledge in writing its receipt and identify its single point of contact responsible for responding to the request and shall request any additional information needed to process the request. Notwithstanding the foregoing, BellSouth may reasonably request additional information from TCG at any time during the processing of the BFR/NBR.
- 1.4 Preliminary analysis delivery. Unless otherwise agreed by both parties in writing, within thirty-five (35) calendar days of its receipt of a BFR/NBR, BellSouth shall either provide to TCG a preliminary analysis of the BFR/NBR or notify TCG that it needs more time to provide TCG with its preliminary analysis, at which time TCG and BellSouth will then determine a mutually agreeable date for delivery of the preliminary analysis.

- 1.5 Preliminary analysis details. The preliminary analysis will state whether BellSouth can meet TCG's requirements and shall include BellSouth's proposed price plus or minus 25 percent ("the Preliminary Analysis Range") and the date the request can be met. If BellSouth cannot provide the Services by the requested date, it shall provide an alternative proposed date together with a detailed explanation as to why BellSouth is not able to meet TCG's requested date. The preliminary analysis also will include a detailed breakdown of the costs supporting the proposed price, including the development costs, as defined in Section 1.7 below, necessary to complete TCG's BFR/NBR. BellSouth also shall indicate in the preliminary analysis its agreement or disagreement with TCG's designation of the request as an obligation under the Telecommunications Act of 1996. If BellSouth does not agree with TCG's designation, it may use the dispute resolution process set forth in Section 18 of the General Terms and Conditions of this Agreement, incorporated herein by this reference. In no event, however, shall any dispute delay BellSouth's processing of the request.
- 1.6 Notice to proceed. After providing the preliminary analysis to TCG, BellSouth shall proceed with TCG's BFR/NBR upon receipt of TCG's written "notice to proceed." This "notice to proceed" shall not be construed by BellSouth as a waiver of TCG's right to invoke dispute resolution process set forth in Section 16 of the General Terms and Conditions of this Agreement, incorporated herein by this reference, as to any issue, including BellSouth's proposed price, the reasonable, demonstrable, and actual costs incurred in the event of TCG's cancellation of a BFR/NBR, or the amount of development costs paid. All payments are subject to adjustment according to the outcome of the dispute resolution process set forth in Section 16 of the General Terms and Conditions of this Agreement, incorporated herein by this reference. In no event shall any dispute delay BellSouth proceeding with completing the BFR/NBR.
- 1.7 <u>Development costs.</u> Subject to the provision of Section 1.6 above, after receipt and review of BellSouth's preliminary analysis, if TCG decides to proceed, TCG agrees to pay the fixed amount identified in the preliminary analysis for the initial work required to develop the project plan, create the design parameters, and establish all activities and resources required to complete the BFR/NBR. These costs will be referred to as "development" costs. The development costs identified in the preliminary analysis are fixed. TCG will begin processing the payment of development costs at the time it issues the

written "notice to proceed" with payment due to BellSouth within 15 days of the issuance of the notice to proceed.

- Interim payment in the event of price dispute. In the event of a dispute over payments made by TCG or requested by BellSouth, including development costs and any interim progress payment, upon BellSouth's written request, TCG agrees to negotiate an interim lump sum progress payment to compensate BellSouth for its reasonable, demonstrable and actual costs incurred in processing TCG's BFR/NBR. The interim lump sum progress payment shall be calculated by determining the average between BellSouth's proposed price and TCG's estimate of the price for processing its BFR/NBR. TCG agrees to pay 50% of this amount as the interim lump sum progress payment. If TCG's proposed price is less than 50% of BellSouth's proposed price, the average shall be calculated by assuming that TCG's price is exactly 50% of BellSouth's proposed price.
- 1.9 <u>Firm quote delivery</u>. As soon as possible, but in no event later than sixty-five (65) calendar days after receipt of the request, BellSouth shall provide TCG with a firm BFR/NBR response that will include, at a minimum, the firm availability date, the installation intervals, a binding price quote, which shall not exceed the Preliminary Analysis Range, and a final detailed breakdown of all costs supporting the final price.
- 1.10 Acceptance or rejection of firm quote. Within thirty (30) calendar days after receipt of the firm BFR/NBR response from BellSouth, TCG will notify BellSouth in writing of its acceptance or rejection of BellSouth's proposal. If BellSouth receives no response to the firm quote from TCG within the thirty day time frame, BellSouth shall issue a written request for confirmation that TCG does not wish to proceed with the BFR/NBR. If BellSouth receives no response from TCG within five (5) calendar days of its written request for confirmation, BellSouth may consider the BFR/NBR canceled. BellSouth may recover any costs incurred to the extent permitted under the provision of Section 1.2 of this Attachment 10.
- 1.11 Pricing Principles. Unless TCG agrees otherwise, all proposed prices shall be derived in accordance with the Act and any applicable Commission rules and regulations. Payments for Services purchased under a BFR/NBR will be made as specified in thisAttachment 10, unless otherwise agreed to by TCG.
- 1.12 <u>Amendment</u>. Upon TCG's acceptance of the firm quote by BellSouth, the parties shall amend the Agreement to incorporate the Services

contemplated by the BFR/NBR. The amendment shall include all pertinent rates, terms and conditions and shall be filed with the appropriate regulatory commission pursuant to the requirements of the Act.

# ATTACHMENT 11

# **ACRONYMS**

ACRONYM	DEFINITION
AAA	American Arbitration Association
AABS	Automated Alternate Billing System (AABS)
ACAC	Access Customer Advocate Center
ADA	Americans with Disabilities Act
ADSL	Asynchronous Digital Subscriber Line
ADUF	Access Daily Usage File
AIN	Advanced Intelligent Network
ALEC	Alternative Local Exchange Carrier
ALI/DMS	Automatic Location Identification/Data Management
	Systems
AMA	Automatic Message Accounting
AMI	Alternate Marked Inversion
ANI	Automatic Number Identification
ANSI	American National Standards Institute
ASPR	TCG Security Policy and Requirements
ASR	Access Services Request
ASWC	TCG Serving Wire Center
ATIS	Alliance for Telecommunications Industry Solutions
ATM	Asynchronous Transfer Mode
BACR	Billing Account Cross Reference
BAN	Billing Account Number
BAPCO	BellSouth Advertising and Publishing Company
BAR	Billing Account Reference
BFR/NBR	Bona Fide Request/New Business Request
BLV	Busy Line Verification
BLV/BLI	Busy Line Verification/Busy Line Interrupt
BLV/BLVI	Busy Line Verification/Busy Line Verification Interrupt
BLV/ELI	Busy Line Verification/Emergency Line Interrupt
BNS	Billed Number Screening
BOC	Bell Operating Company
BOS	Billing Output Specifications
BRI	Basic Rate ISDN
BSWC	BellSouth Serving Wire Center
CABS	Carrier Access Billing Systems
CAMA	Centralized Automatic Message Accounting
CARE	Customer Account Record Exchange
CATS	Calling Card and Third Number Settlement System
CATV	Cable Television
CBOS	CABS Billing Output Specifications
CCC	Clear Channel Capability
CCITT	Consultative Committee on International Telegraph &
	Telephone

CCL	Common Carrier Line
CCS	Common Channel Signaling
CCSAS	Common Channel Signaling Access Service
CCSNIS	Common Channel Signaling Network Interface
0001110	Specification
CERCLA	Comprehensive Environmental Response
OLIKOLIK	Compensation and Liability Act
CI	Customer Interface
CIC	Carrier Identification Code
CF/B	Call Forward on Busy
CF-B/DA	Call Forward on Busy/Don't Answer
CF/DA	Call Forward Don't Answer
CFR	Code of Federal Regulations
CPN	Calling Party Number
CLASS	Custom Local Area Signaling Service
CLEC	Competitive Local Exchange Carrier
CLLI	Common Language Location Identifier
CLLIC	Common Language Location Identifier Code
CLUB	Customized Large User Bill
CMDS	Centralized Message Distribution System
CMRS	Commercial Mobile Radio Service
CNAM	Calling Name Delivery Database Service
CO	Central Office
CPE	Customer Premises Equipment
CPR	CPR Institute for Dispute Resolution
CRIS	Customer Record Information System
CSA	Contract Service Arrangement
CSIQ	Customer Service Information Query
CSOTS	Customer Service Order Trouble System
CSR	Customer Service Record
СТ	Common Transport
CY	Current Year
DA	Directory Assistance
DADAS	Direct Access to Directory Assistance Service
DADS	Directory Assistance Database Service
DB	Database
DCC	Data Communications Channel
DCS	Digital Cross-Connect System
DDD	Desired Due Date
DID	Direct Inward Dialing
DLC	Digital Loop Carrier
DLR	Design Layout Record
DMOQs	Direct Measures of Quality
DN	Directory Numbers

DN-RI	Directory Number - Route Index
DS-0	Digital Signal Level Zero
DS-1	Digital Signal Level One
DS-3	Digital Signal Level Three
DRAM	Digital Recorded Announcement Machine
DSLAM	Digital Subscriber Line Access Multiplexer
DSN	Data Set Name
DSX	Digital Cross Connect
DT	Dedicated Transport
DTMF	Dual-Tone Multi Frequency
DTN	Destination Telephone Number
E&M	Ear & Mouth Signaling
EAMF	Equal Access Multi-Frequency
EBAS	Enhanced Billing and Access Service
EBCDIC	Extended Binary-Coded Decimal Interchange Code
ECTA	Exchange Carrier Trouble Analysis
EDI	Electronic Data Interface
EDI-PC	Electronic Data Interface – Personal Computer
EFT	Electronic Funds Transfer
EI	Electronic Interface
EI	Emergency Interrupt
ELI	Emergency Line Interrupt
EMI	Exchange Message Interface
EMR	Exchange Message Record
EO	End Office
EODUF	Enhanced Optional Daily Usage File
E/O	Electrical to Optical
EPA	Environmental Protection Agency
ESF	Extended Super Frame
ESIT	Exchange Service Interconnection Traffic
ESP	Enhanced Service Provider
ETTR	Estimated Time to Repair
FB	Flat Rate Business Line
FCC	Federal Communications Commission
FDI	Feeder Distribution Interface
FGA	Feature Group A
FGB	Feature Group B
FGD	Feature Group D
FL	Foreign Listing
FOC	Firm Order Confirmation
FR	Flat Rate Residential Line
FRS	Functional Requirements Specification
FSPOI	Facilities Signaling Point of Interconnection
GSST	General Subscriber Services Tariff
0001	Concrai Oubscriber Oervices Tariii

GTT	Global Title Translation
HDSL	High-bit-rate Digital Subscriber Line
HFC	Hybrid Fiber Coax
HVAC	Heating/Ventilation/Air Conditioning
IAM	Initial Address Message
IBC	Initial Billing Company
ID	Remote Identifiers
IDLC	Integrated Digital Loop Carrier
IEEE	Institute of Electrical and Electronic Engineers
IITP	Internetwork Interoperability Test Plan
ILEC	Incumbent Local Exchange Carrier
INC	Industry Numbering Committee
INP	Interim Number Portability
IOF	Interoffice Facility
IP	Internet Protocol
IPP	Independent Payphone Provider
ISDN	Integrated Services Digital Network
ISDNUP	Integrated Services Digital Network User Part
ISNI	Intermediate Signaling Network Identifier
ISP	Internet Service Provider
ISUP	Integrated Services User Part
ITU	International Telecommunications Union
IVS	Interactive Voice Subsystem
IVMS	Interswitch Voice Messaging Service
IXC	Interexchange Carrier
JIA	Joint Implementation Agreement
JIP	Jurisdiction Information Parameter
LATA	Local Access Transport Area
LCC	Line Class Code
LCSC	Local Carrier Service Center
LEC	Local Exchange Carrier
LENS	Local Exchange Navigation System
LERG	Local Exchange Routing Guide
LGX	Lightguide Cross-Connect
LIDB	Line Information Database
LNP	Local Number Portability
LPIC	Local (IntraLata) Primary Exchange Carrier
LRN	Local Routing Number
LRN-LNP	Local Routing Number-Local Number Portability
LRN-PNP	Local Routing Number-Permanent Number Portability
LSR	Local Service Request
LSSGR	LATA Switching Systems Generic Requirements
MDF	Main Distribution Frame
MDU	Multiple Dwelling Unit

MECAB	Multiple Exchange Carrier Access Billing
MECOD	Multiple Exchange Carrier Ordering and Design
MF	Multi-Frequency
MLT	Mechanized Loop Tests
MPB	Meet-Point Billing
MPOE	Minimum Point of Entry
MRVT	MTP Routing Verification Test
MSAG	Master Street Address Guide
MTA	Multiple Tandem Access
MTP	Message Transfer Port
MTTR	Mean Time to Repair
MWI	Message Waiting Indicator
NANC	North American Numbering Council
NAV	Network Applications Vehicle
NC	Network Cable
NEBS	Network Equipment Building System
NEC	National Electrical Code
NECA	National Exchange Carrier Association
NESC	National Electrical Safety Code
NGDLC	Next Generation Digital Loop Carrier
NICS	Non-Intercompany Settlement System
NID	Network Interface Device
NIU	Network Interface Unit
NPA	Numbering Plan Area
NPAC	Number Portability Administration Center
NRC	Non-recurring Charge
NTW	Network Terminating Wire
NXX	Three-Digit Central Office Code (N=2-9, X=0-9)
OAM	Operation and Maintenance
OAM&P	Operations Administration Maintenance & Provisioning
OBF	Ordering and Billing Forum
OC	Order Coordination
OC-TS	Order Coordination Time Specific
OC-N	Optical Circuit – (Number)
OCN	Operating Company Number
OSHA	Occupational Safety and Health Act
ODUF	Optional Daily Usage File
OLI	Originating Line Information
OMAP	Operations, Maintenance & Administration Part
ORT	Operational Readiness Test
OS	Operator Services
OSS	Operational Support Systems
OTS	Operator Transfer Service
PBX	Private Branch Exchange

PCBs	Polychlorinated biphenyls
PDH	Plesiochronous Digital Hierarchy
PIC	Primary Interexchange Carrier
PIN	Personal Identification Number
PIU	Percent Interstate Usage
PLU	Percent Local Usage
PNP	Permanent Number Portability
POI	Point of Interface
POI	Points of Interconnection
PON	Purchase Order Number
POP	Point of Presence
POT	Point of Termination
POTS	Plain Old Telephone Service
PSAP	Public Safety Answering Point
PSTN	Public Switched Telecommunications Network
PUC	Public Utilities Commission
RACF	Remote Access Call Forwarding
RAO	Revenue Accounting Office
RCF	Remote Call Forwarding
RCRA	Resource Conservation and Recovery Act
RI	Route Index
RIC	Residual Interconnection Charges
RI-PH	Route Index - Portability Hub
ROW	Right of Way
RSAG	Regional Street Address Guide
RSM	Remote Switch Module
RT	Remote Terminal
SAG	Street Address Guide
SBC	Subsequent Billing Company
SCCP	Signaling Connection Control Point
SCE	Service Creation Environment
SCE/SMS	Service Creation Environment and Service Management
	System
SCP	Service Control Points
SDH	Synchronous Digital Hierarchy
SEC LOC	Secondary Location
SECAB	Small Exchange Carrier Access Billing
SIC	Standard Industrial Code
SL1	Service Level One
SL2	Service Level Two
SMDI	Simplified Message Desk Interface
SMDI-E	Simplified Message Desk Interface - Enhanced
SMS	Service Management System
SONET	Synchronous Optical Network

SP	Signaling Point
SPID	Service Profile Identifier
SPNP	Service Provider Number Portability
SPNP-RCF	Service Provider Number Portability-Remote Call
	Forwarding
SPNP-LERG	Service Provider Number Portability-Local Exchange
	Routing Guide
SPNP-DID	Service Provider Number Portability-Direct Inward
	Dialing
SPNP-RI	Service Provider Number Portability-Route Indexing
SPOC	Single Point of Contact
SPOI	Signaling Point of Interconnection
SQM	Service Quality Measurement
SRVT	SCCP Routing Verification Test
SS7	Signaling System 7
SSP	Switching Service Point
STP	Signaling Transfer Point
STPS	Signaling Transfer Point Switch
STS	Synchronous Transport Signal
SWA	Interexchange Carrier Switched Access
TAFI	Trouble Analysis Facilitation Interface
TAG	Telecommunications Access Gateway
TC	Transaction Code
TCAP	Transaction Capabilities Application Port
TELRIC	Total Element Long Run Incremental Cost
TGSR	Trunk Group Service Request
TIA/EIA	Telecommunications Industries Association/Electronic
	Industries Association
TLN	Telephone Line Number
TNS	Transit Network Selection
TOPS	Traffic Operator Position System
TR	Technical Requirements
TS	Tandem Switching
TSGR	Transport System Generic Requirements
UCL	Unbundled Copper Loop
UDL	Unbundled Digital Loop
UDLC	Universal Digital Loop Carrier
UNE	Unbundled Network Element
USL	Unbundled Subloop
USLC	Unbundled Subloop Concentration System
USOC	Universal Service Order Code
UVL	Unbundled Voice-grade Loop
V&H	Vertical and Horizontal
WTN	Working Telephone Number
I	· ·

^DSI	Digital Subscriber Line
ADOL	Digital Subscriber Line

# **ATTACHMENT 12**

**NETWORK SECURITY** 

## **NETWORK SECURITY**

- 1. Network Security Protection of Service and Property
- 1.1 BellSouth agrees to take reasonable and prudent steps to ensure adequate protection of TCG property located with BellSouth Premises including, but not limited to:
- 1.1.1 Controlling all approved system and modem access through security servers. Access to, or connection with, a network element shall be established through a secure network or security gateway and/or firewall. Dial-up access to modems connected to network entry points must be protected by individual authentication of the user, e.g., via Network Access passwords, smart cards, tokens;
- 1.1.2 A security software package will be used, or at a minimum, perform manual checks that monitor user and machine integrity and confidentiality, such as password assignment and aging, directory and permission configuration, and system accounting data; and
- 1.1.3 Maintain accurate and complete records detailing the individual data connections and systems to which they have granted the other party access or interface privileges. These records will include, but are not limited to, login identification, user request records, system configuration, time limits of user access or system interfaces.

# **ATTACHMENT 13**

**BAPCO AGREEMENT** 

#### AGREEMENT

In consideration of the mutual promises contained herein, BellSouth Advertising & Publishing Corporation, a Georgia corporation ("BAPCO") and AT&T Corp., a New York corporation ("CARRIER") agree as follows:

1. RECITALS. BAPCO is the publisher of alphabetical and classified directories for certain communities in the southeastern region of the U.S (the "Directories"). CARRIER provides, or intends to provide, local exchange telephone service in communities in which BAPCO publishes Directories. BAPCO and CARRIER hereby establish the terms by which BAPCO will include listings of CARRIER subscribers in such Directories and by which BAPCO will provide such Directories to CARRIER subscribers. BAPCO agrees that it will treat CARRIER as well as all other local exchange carriers consistent with BAPCO's internal standards.

# 2. CARRIER OBLIGATIONS. CARRIER agrees as follows:

- can carried shall provide to BAPCO, or its designee, at CARRIER's expense and at no charge, listing information concerning its subscribers (designating any who do not desire published listings), consisting of customer name, address, telephone number and all other information reasonably requested by BAPCO as set forth on Exhibit A for use by BAPCO or its affiliates or agents in publishing Directories of whatever type and format and for other derivative purposes such as electronic directories or publishing. Such subscriber listing information shall be provided in the format and on the schedule set forth in said Exhibit, or as otherwise mutually agreed between the parties from time to time.
- (b) CARRIER shall also provide directory delivery information to BAPCO as set forth in Exhibit A for all subscribers.
- (c) CARRIER shall advise BAPCO promptly of any directory-related inquiries, requests or complaints which it may receive from CARRIER subscribers and shall provide reasonable cooperation to BAPCO in response to or resolution of the same.
- (d) CARRIER shall respond promptly regarding corrections or queries raised by BAPCO to process listing changes requested by subscribers.
- 3. BAPCO OBLIGATIONS. Provided that CARRIER: (1) is certified by the applicable state's public service commission for provision of local exchange service; (2) has established appropriate resale or interconnection arrangements with BellSouth Telecommunications, Inc. ("BellSouth") or is pursuing the same in good faith; (3) warrants in writing its good faith intent to commence offering local exchange service in the relevant Directory coverage area (except as otherwise provided in Exhibit C hereto)

for no less than five months of the effective Directory service period; (4) warrants in writing that it shall notify BAPCO when CARRIER actually commences provision of local exchange service in the Directory service area; (5) warrants in writing that all CARRIER telephone numbers listed will be answered by service representatives during normal business hours during the Directory service period; BAPCO agrees as follows:

- (a) BAPCO shall include at no charge to CARRIER or CARRIER's subscribers one standard listing for each CARRIER subscriber per hunting group in BAPCO's appropriate local alphabetical Directory as published periodically by BAPCO unless nonlisted or nonpublished status is designated by subscribers. Such listings shall be interfiled with the listings of other local exchange telephone company subscribers and otherwise published in the manner of such other listings in accordance with and subject to BAPCO's generally applicable publishing policies and standards without designation or differentiation as to the subscriber's exchange carrier.
- (b) BAPCO shall publish additional listings, foreign listings and all other alphabetical Directory listings offered by BellSouth, for CARRIER subscribers upon their request, consistent with BAPCO's generally applicable policies in BAPCO's alphabetical Directories. BAPCO shall publish all listings for all carriers' subscribers in an identical manner and upon the same terms, conditions and applicable policies.
- (c) BAPCO will distribute its regularly published alphabetical and classified Directories to local CARRIER subscribers in accordance with BAPCO's prevailing practices, including delivery following Directory publication and upon establishment of new CARRIER service, if a current Directory for that geographic area has not previously been provided. Such deliveries may include separate advertising materials accompanying the Directories.
- (d) Except as otherwise provided herein, BAPCO will include for CARRIER, in the same manner as that included for all other carriers, information relating to establishment of service, repair and billing in the generic customer guide pages of its alphabetical Directories in accordance with BAPCO's prevailing standards for the same. BAPCO shall not include any carrier logos in CARRIER's generic customer guide pages; provided, however, that CARRIER shall have the option of including its own logo in such pages in the event that BAPCO allows any other carrier to include its logo in the generic customer guide pages. CARRIER will provide information requested by BAPCO for such purpose on a timely basis.
- (e) BAPCO shall make available at no charge to CARRIER or its subscribers one listing for CARRIER business customers per hunting group in one appropriate heading in BAPCO's appropriate local classified directory as published periodically by BAPCO. Such listings shall be published according to BAPCO's generally applicable publishing policies and standards.

- business subscribers of CARRIER in communities for which BAPCO publishes classified Directories in the same manner and upon the same terms as it solicits, accepts and publishes advertising from advertisers who are not CARRIER subscribers. Except for subscriber information actually published in a Directory, BAPCO shall not use any subscriber information provided to it by CARRIER, for the solicitation of business for other carriers.
- (g) BAPCO shall not provide listing information relating to CARRIER subscribers to other local exchange service providers or independent directory publishers without CARRIER approval, except as may be required in relation to this Agreement or as otherwise required by law.
- 4. <u>PUBLISHING POLICIES</u>. BAPCO shall maintain full authority over its publishing schedules, policies, standards, and practices and over the scope and publishing schedules of its Directories. BAPCO shall periodically provide CARRIER with changes by BAPCO in the same which in BAPCO's judgment affect CARRIER's conduct in BAPCO's publishing of listings for CARRIER's subscribers. Such policy updates shall include, without limitation, the subjects described in Exhibit C.

# 5. **LIABILITY AND INDEMNITY.**

- (a) CARRIER agrees to defend, indemnify and hold harmless BAPCO from all damages, claims, suits, losses or expenses, including without limitation reasonable costs and attorneys' fees, arising out of or resulting from any error in or omission of any residential or business listing for subscribers of CARRIER to the extent such error or omission is caused by CARRIER's failure to provide accurate subscriber information to BAPCO.
- damages, claims, suits, losses or expenses, including without limitation reasonable costs and attorneys' fees, arising out of or resulting from: (i) any error in or omission of any paid advertising for subscribers of CARRIER other than those errors caused by CARRIER's failure to provide accurate subscriber information to BAPCO; provided, however, that BAPCO agrees that, where permitted by law, its advertising contracts with CARRIER's subscribers shall limit liability of BAPCO and CARRIER for errors and omissions to a rebate of advertising charges for the advertising containing the error or omission (inclusion of such limitation of CARRIER's liability to be undertaken in BAPCO's normal course of business); or (ii) any error in or omission of any business listing for subscribers of CARRIER to the extent such error or omission is caused by BAPCO's failure to publish correctly such subscriber information provided by CARRIER; provided, however, that notwithstanding the foregoing, BAPCO's liability to CARRIER for any claims relating to or arising from errors in or omissions of residential subscriber listings shall be limited to One Dollar (\$1.00) for each such claim.

- (c) Except as provided above, each party agrees to defend, indemnify and hold harmless the other from all damages, claims, suits, losses or expenses, including without limitation reasonable costs and reasonable attorney's fees, to the extent of such party's relative fault, arising out of or resulting from any error, omission or act of such party hereunder. Each party shall notify in writing the other promptly of any act or omission which may give rise to a claim hereunder, and of any claim or suit arising hereunder. Each party shall provide reasonable and timely cooperation in its resolution of any claim or lawsuit arising hereunder. Without waiver of any rights hereunder, the indemnified party may at its expense undertake its own defense in any such claim or suit.
- (d) Notwithstanding anything in this Section 5 to the contrary, in no event shall either party be liable to the other or to any third party for any special, incidental or consequential damages or any loss of profits.
- (e) CARRIER agrees to include in any local service tariff it files a provision limiting its liability and that of BAPCO, for any claims relating to directory listings or advertisements, to the subscribers' cost of local service or to the charge for any such listing, whichever is less.
- 6. TERM. This Agreement shall be effective on the date of the last signature hereto for a term of two (2) years and shall relate to Directories published by BAPCO during such period. Thereafter, it shall continue in effect unless terminated by either party upon sixty days prior written notice.
- 7. ASSIGNMENT. This Agreement shall be binding upon any successors or assigns of the parties during its Term.
- 8. <u>RELATIONSHIP OF THE PARTIES</u>. This Agreement does not create any joint venture, partnership or employment relationship between the parties or their employees, and the relationship between the parties shall be that of an independent contractor. There shall be no intended third party beneficiaries to this Agreement.

## 9. NONDISCLOSURE.

(a) During the term of this Agreement it may be necessary for the parties to provide each other with certain information ("Information") considered to be private or proprietary. The recipient shall protect such Information from distribution, disclosure or dissemination to anyone except its employees or contractors with a need to know such Information in conjunction herewith, except as otherwise authorized in writing. All such Information shall be in writing or other tangible form and clearly marked with a confidential or proprietary legend. Information conveyed orally shall be designated as proprietary or confidential at the time or such oral conveyance and shall be reduced to writing within forty-five (45) days.

- (b) The parties will not have an obligation to protect any portion of Information which: (1) is made publicly available lawfully by a nonparty to this Agreement; (2) is lawfully obtained from any source other than the providing party; (3) is previously known without an obligation to keep it confidential; (4) is released by the providing party in writing; or (5) commencing two (2) years after the termination date of this Agreement if such Information is not a trade secret under applicable law.
- (c) Each party will make copies of the Information only as necessary for its use under the terms hereof, and each such copy will be marked with the same proprietary notices as appear on the originals. Each party agrees to use the Information solely in support of this Agreement and for no other purpose.
- 10. FORCE MAJEURE. Neither party shall be responsible to the other for any delay or failure to perform hereunder to the extent caused by fire, flood, explosion, war, strike, riot, embargo, governmental requirements, civic or military authority, act of God, or other similar cause beyond its reasonable control. Each party shall use best efforts to notify the other promptly of any such delay or failure and shall provide reasonable cooperation to ameliorate the effects thereof.
- 11. PUBLICITY. Neither party shall disclose the terms of this Agreement nor use the trade names or trademarks of the other without the prior express written consent of the other.

#### 12. REPRESENTATIVES AND NOTICES.

- (a) Each party shall name one or more representatives for contacts between the parties which shall be authorized to act on its behalf. Such representatives may be changed from time to time upon written notice to the other party.
- (b) Notices required by law or under this Agreement shall be given in writing by hand delivery, certified or registered mail, or by facsimile followed by certified or registered mail, addressed to the named representatives of the parties with copies to:

If to BAPCO:

Director-LEC/BST Interface

BellSouth Advertising & Publishing Corporation

**Room 270** 

59 Executive Park South Atlanta, GA 30329 With Copy to:

Vice President and General Counsel

BellSouth Advertising & Publishing Corporation

**Room 430** 

59 Executive Park South Atlanta, GA 30329

If to CARRIER:

Bill White

1200 Peachtree Street, NE

Atlanta, GA 30309

With Copy to:

Norman H. Rosner Senior Attorney

1200 Peachtree St., NE

Room 4080

Atlanta, GA 30309

- 13. <u>BINDING NATURE</u>. AT&T agrees to provide a letter substantially in the form attached as Exhibit "D" to all regulatory or legal bodies in which it has filed requests for arbitration or other action concerning directory issues affecting BAPCO.
- 14. <u>MISCELLANEOUS</u>. This Agreement represents the entire Agreement between the parties with respect to the subject matter hereof and supersedes any previous oral or written communications, representations, understandings, or agreements with respect thereto. It may be executed in counterparts, each of which shall be deemed an original. All prior and contemporaneous written or oral agreements, representations, warranties, statements, negotiations, and /or understandings by and between the parties, whether express or implied, are superseded, and there are no representations or warranties, either oral or written, express or implied, not herein contained. This Agreement shall be governed by the laws of the state of Georgia.

IN WITNESS WHEREOF, the parties have executed this Agreement by their duly authorized representatives in one or more counterparts, each of which shall constitute an original, on the dates set forth below.

BELLSOUTH ADVERTISING & PUBLISHING CORPORATION	AT&T CORP
By: Www.der Do	By: Will Cauch
Title: Execute lice President	Title: VICE PLES DENT
Date: 3/14/96	Date: 8 14 96

#### EXHIBIT A

# ACCOUNT INFORMATION SECTION (Items in this section are mandatory)

- 1. Main Telephone Number: Main line of telephone service that all other numbers are associated to. (Area Code/NXX/Line Numbers)
- 2. Published Telephone Number: Telephone number to appear in the directory.
- 3. Old Telephone Number: If the number is changing, enter the OLD Telephone Number.
- 4. Type of Directory Service: Bus (Business) or Res (Residence)
- 5. Order Type: N New connect order; D Disconnect service order; C Change of listings; R Directory delivery only.
- 6. Due Date: Date that service is requested.
- 7. Carrier Name: The name of the local exchange carrier and operating company code.
- 8. Carrier Number. Operating Company Number

# PRIMARY LISTING INFORMATION SECTION (Items in this section are mandatory)

- 9. <u>Listed Name</u>: The way the listing is to appear in the directory. (maximum 1,000 characters including spaces) Caption arrangements should be formatted per guidelines. Non-Pub or Non-List situations should be indicated.
- 10. <u>Listed Address</u>: Current address may include street number street name, city, state, and zip code. (Note: P.O. Box or Route not acceptable). Omitted address shown as (OAD). (maximum 250 characters)
- 11. Service Address: Physical location of the telephone.
- 12. <u>Community Name</u>: The name of the community where the listing appears. (i.e.: the Atlanta Directory may have a Community name of Buckhead).
- 13. Zip code: 5 or 9 character code.
- 14. Yellow Pages Heading: The Yellow Page heading where customer wants his listing to appear. (Valid for Business Primary Listings only).
- 15. <u>Directory Name</u>: Name of the directory where Customer desires listing to appear (including town section if applicable). If consistent with existing central office and directory configuration, listing will be included. If different, a Foreign Listing will be charged. Directory appearance entitled free is based on the central office prefix. Entitlement for appearance in other directories will be at the rate of a Foreign Listing (FL).

## BILLING INFORMATION SECTION (Items in this section are requested but optional)

- 16. Billing: Name to appear on bill.
- 17. Billing Address: Street number, street name, city, state, zip.
- 18. Contact Telephone Number: Telephone number to contact regarding billing.
- 19. Responsible Person: Owner's name or partners' names or 2 corporate officers.
- 20. Type of Ownership: Sole owner; Partnership or Corporation
- 21. Tax ID Number or Social Security Number: If sole owner, must have social security number.

# DIRECTORY DELIVERY INFORMATION SECTION (Items in this section are mandatory)

- 22. Name: Personal or business name.
- 23. <u>Delivery Address</u>: Street number, street name, city, state, zip code of where directories are to be delivered.

- 24. Directory (Book ID): Bolt code of the directory.
- 25. Number of books now: for immediate delivery/replacement.
- 26. Number of books annually: 0 3 residence, 0 5 business, then negotiated.

# REMARKS SECTION (As required)

27. Remarks: Free flow field used by Carrier for any additional information

#### PRIVATE/PROPRIETARY

Contains private and/or proprietary information. May not be used or disclosed outside the BellSouth companies except pursuant to a written agreement.

#### **BAPCO** Deliverables

## Publication Schedules

BAPCO will provide to all carriers a printed copy of the publication schedules for all directories within the area served by the carrier. This schedule will include the name of the directory, the directory bolt code, the business office close date and the issue date. The business office close date represents the last day to receive activity for appearance in the subsequent directory. This date also represents the close date for advertising activity into the Yellow Pages.

The issue date represents the mid-point of delivery of the new directory and the date at which new directory billing will begin for the directory being delivered. The length of the delivery period will vary depending upon the size of directory.

# Yellow Pages Headings

BAPCO will provide a printed version of the Yellow Pages Heading file which will include all Yellow Pages headings allowed by BAPCO, the Yellow Pages heading code and the associated SIC code. This material would be utilized to assist the business customer in identifying where they would like representation in BAPCO's classified Yellow Pages directories.

# Coverage Mans

BAPCO will provide a coverage map for its major directories identifying broadly the geographic area served by the major directory. These maps will be provided only for the major directories in the area served by the carrier.

# Central Office Table

BAPCO will provide two printed versions of what is called the ABC table. Version 1 of this report, identifies by NPA and in sequence by central office in which directory a customer is entitled to appear. Version 2 of this report reflects the directory name and all central offices appearing within that directory.

# Listing Specifications

BAPCO will provide a condensed printed version of listing specifications reflecting the rules and regulations regarding listing appearance in both the white and yellow pages.

# Abbreviation Table

BAPCO will provide a printed copy of the standard abbreviations utilized for given names, titles of address, titles of lineage, military titles, degrees and professional affiliations standards. This information can be used to assist in effectively processing various listed name requests.

# Foreign Directory Name Table

BAPCO will provide a list of all foreign directory names to be used in the processing of foreign listing requests. This field is a required element in the establishment of foreign listings.

# Customer Guide Pages Appearance Procedures

BAPCO will provide free listing appearance under the areas of Establishing Service, Billing and Repair in the Customer Guide Section of the White Pages for directories where a carrier operates. These procedures identify how to get your listing to appear and procedures for purchasing LEC specific pages.

The parties acknowledge and agree that for the Directory coverage areas listed below, CARRIER shall warrant to BAPCO in writing its good faith intent to commence offering local exchange service in such Directory coverage areas for no less than three (3) months of the effective Directory service period:

[LIST AREAS]

# AT&T LETTER TO PSC'S

Dear	
Dear	•

This is to advise that AT&T has reached agreement with BellSouth Advertising & Publishing Corporation ("BAPCO") concerning any and all directory issues raised in our previous filings requesting arbitration by the Commission (Authority in Tennessee) other than AT&T's right to place its name on the cover of directories published by BAPCO on the same terms and conditions and in the same size and format as that of BellSouth Communications, Inc. We withdraw all other directory issues from the prior requests submitted to the Commission.

cc: BAPCO

Tele

# FIRST AMENDMENT TO THE INTERCONNECTION AGREEMENT BETWEEN TCG OHIO

## AND BELLSOUTH TELECOMMUNICATIONS, INC. FOR THE STATE OF KENTUCKY DATED JULY 20, 2001

Pursuant to this Agreement, ("Amendment") TCG Ohio ("TCG") and BellSouth Telecommunications, Inc. ("BellSouth"), hereinafter referred to collectively as the "Parties," hereby agree to amend that certain Interconnection Agreement between the Parties dated July 20, 2001, 2001 ("Interconnection Agreement").

NOW THEREFORE, in consideration of the mutual provisions contained herein and other good and valuable consideration, the receipt and sufficiency of which are hereby acknowledged, the Parties hereby covenant and agree as follows:

Pursuant to this Amendment the "Parties", hereby agree to amend the Interconnection Agreement to reflect the following:

- 1. The Parties agree to delete Section 5 of Attachment 2 in its entirety and replace with the following provisions for subloops set forth in Exhibit 1 of this Amendment attached hereto and incorporated herein by this reference.
- 2. The Parties agree to delete Section 3.9 of Attachment 2 in its entirety and replace with the following provisions for Line Sharing and Line Splitting as set forth in Exhibit 2 of this Amendment attached hereto and incorporated herein by this reference.
- 3. The Parties further agree to add the Unbundled Port Loop Combinations-Market Rates to Attachment 2, Exhibit A, as set forth in Exhibit 4 of this Amendment. The Parties further agree to delete the ODUF Recording per message rate as set forth in Attachment 6, Exhibit E and replace it with the rate set forth in Exhibit 3 of this Amendment. Exhibit 3 is attached hereto and incorporated herein by this reference.
- 4. The Parties agree to delete Attachment 3, Section 5.3.2.2 and replace it with the following:

For the purposes of this Attachment 3, Tandem Switching is defined as the function that establishes a communications path between two switching offices through a third switching office (the Tandem switch).

5. The Parties agree to delete the preface in its entirety and replace it with the following:

This Agreement, which shall become effective as of the 20<sup>th</sup> day of July, 2001, is entered into by and between TCG Ohio, a Delaware corporation ("AT&T"), having an office at 1200 Peachtree Street, N.E., Atlanta, Georgia, 30309, and BellSouth Telecommunications, Inc. ("BellSouth") a Georgia corporation, having an office at 675 West Peachtree Street, Atlanta, Georgia 30375, on behalf of itself and its successors and assigns.

- 6. The Parties agree to delete the title "Preferred Interconnection Architecture" of Exhibits C-F in Attachment 3, and replace it with a new title of "Standard Interconnection Architecture."
- 7. The Table of Contents in Attachment 3 is hereby deleted in its entirety and replaced with the following:
  - 1. Network Interconnection
  - 2. Methods of Interconnection
  - 3. Interconnection Trunking and Routing
  - 4. Network Design and Management for Interconnection
  - Network Maintenance

Exhibit A

Exhibit B

Exhibit C

Exhibit D

Exhibit E

Exhibit F

8. The Parties Agree to delete paragraph 1.8.1 of Attachment 3 and replace it with the following:

Additional Points of Interface in a particular LATA may be established by mutual agreement of the Parties. Absent mutual agreement, in order to establish additional Points of Interface in a LATA, the traffic originated from TCG or BellSouth destined to the other Party at the proposed additional Point of Interface must exceed 8.9 million minutes of local or ISP-bound traffic per month for three consecutive months. Additionally, any end office to be designated as a Point of Interface must be more than 25 miles from an existing Point of Interface. TCG may designate one additional Point of Interface per state without qualification during the term of this Agreement. BellSouth will not designate a Point of Interface at a Central Office where physical or virtual collocation space or BellSouth fiber connectivity is not available. In addition, if TCG

installs a new switch at an existing POI location, the new switch will be considered part of the existing POI.

- 9. All of the other provisions of the Interconnection Agreement, dated July 20, 2001, shall remain in full force and effect.
- 10. Either or both of the Parties is authorized to submit this Amendment to each Public Service Commission for approval subject to Section 252(e) of the Federal Telecommunications Act of 1996.

IN WITNESS WHEREOF, the Parties hereto have caused this Amendment to be executed by their respective duly authorized representatives on the date indicated below.

TCG Ohio	BellSouth Telecommunications, Inc
Ву:	By:
Name:	Name:
Title:	Title:
Date:	Date:

#### 5. <u>Unbundled Subloop</u>

- 5.1 Definitions
- 5.1.1 BellSouth defines USL-INC (a.k.a. riser cable) as the distribution facility inside a multi-dwelling unit, multi-story building. USL-INC includes the facility from the cross-connect device in the main equipment room up to the Network Interface Device ("NID") or demarcation point on a particular floor in a multi tenant environment. Access to USL-INC includes access to UNTW that is connected to the USL-INC pair to serve an end-user.
- Pursuant to 47 CFR 51.319 (a)(2) the subloop network element is defined as any portion of the loop that is technically feasible to access at terminals in BellSouth's outside plant, including inside wire. An accessible terminal is any point on the loop where technicians can access the wire or fiber within the cable without removing a splice case to reach the wire or fiber within. Such points may include, but are not limited to, the pole or pedestal, the NID, the minimum point of entry ("MPOE"), the single point of interconnection ("SPOI"), the main distribution frame ("MDF"), the remote terminal ("RT"), and the feeder/distribution interface ("FDI").
- 5.1.3 Multi Tenant Environment ("MTE"), Multi Tenant Unit ("MTU"), or Multiple Dwelling Unit ("MDU") collectively referenced as "MDUs" A single premises where multiple businesses or residences are located in physically separated units.
- Pursuant to 47 CFR 51.319 (a)(2)(i), Inside wire is defined as all loop plant owned by BellSouth on end-user customer premises as far as the point of demarcation as defined in 47 C.F.R § 68.3, including the loop plant near the end-user customer premises. TCG may access the inside wire subloop at any technically feasible point including, but not limited to, the NID, the MPOE, the SPOI, the pedestal, or the pole.
- 5.1.5 MPOE shall be either the closest practicable point to where the wiring crosses a property line or the closest practicable point to where the wiring enters a multiunit building or buildings.
- 5.1.6 Unbundled Network Terminating Wire ("UNTW") is twisted copper wire or any future type of facility other than copper that BellSouth deploys for UNTW and if technically feasible to be unbundled, that extends from BellSouth's garden terminal on the side of a building or telecommunication equipment room or wiring closet that is typically located on each floor of a multi-story building to the point of demarcation at the end-user's location. UNTW is the "last" part of the loop on the BellSouth network side of the demarcation point.

- 5.1.7 Demarcation Point is that point on the loop where BellSouth's control of the wire ceases, and the subscriber's control (or, in the case of some multiunit premises, the landlord's control) of the wire begins. The demarcation point is defined by control, it is not a fixed location on the network, but rather a point where BellSouth's and a property owner's responsibilities meet.
- 5.1.8 Intermediary Access Terminal ("IAT") A terminal to be constructed by BellSouth that provides access to UNTW that will be fully accessible and suitable for use by multiple carriers at no additional cost to the carriers.
- 5.1.9 SPOI is a cross-connect device, known as an IAT, where multiple carriers may access UNTW that is owned and or controlled by BellSouth on a multi-unit premise.

#### 5.1.10 **General Requirements**

- 5.1.10.1 BellSouth shall provide all subloop elements or subloop element combinations to TCG in good working order such that they are capable of supporting transmission of at least the same quality as when the same or similar configuration is employed by BellSouth within its own network. To the extent a subloop element does not perform to this standard, BellSouth will perform all necessary work, at its own cost, to bring the subloop element into conformance within the appropriate time intervals as stated in Attachment 9 of this Agreement. During the period when a subloop element fails to meet this standard, TCG will not be held responsible for any payments to BellSouth for its use.
- 5.1.10.2 BellSouth must provide unbundled access to subloops to TCG at any technically feasible point. BellSouth will not in any manner restrict or delay access to such technically feasible points.
- 5.1.10.3 Subloop elements include, but are not limited to, the following:
  Distribution (including concentration multiplexing functionality), UNTW,
  USL-INC, and feeder. At its option, TCG may purchase from BellSouth
  on an unbundled basis the entire loop which includes the NID, or any
  technically feasible subloop element. Any existing combined subloop
  elements, as defined in Section 2.7.1 of this Attachment 2, shall not be
  separated.
- 5.1.10.4 Where facilities permit, BellSouth shall offer access to its Unbundled Subloop ("USL") and unbundled subloop functionalities such as Unbundled Subloop Concentration System ("USLC"). BellSouth shall provide non-discriminatory access, in accordance with FCC Rule 51.311 and Section 251(c) (3) of the Act to the subloop on an unbundled basis and pursuant to the following terms and conditions and the rates approved by the Commission and set forth in this Attachment.

### 5.2 <u>Unbundled Subloop Distribution Facilities</u>

#### 5.2.1 Definition

The Unbundled Subloop Distribution ("USLD") facility is a dedicated transmission facility that BellSouth provides from a customer's point of demarcation to a BellSouth cross-connect device regardless of the specific nomenclature employed when referring to the device. The BellSouth cross-connect device may be located within a RT or a standalone cross-box in the field or in the equipment room of a building. TCG will request access to USLD or Unbundled Copper Subloop ("UCSL") through the Service Inquiry ("SI") Process described in Section 5.2.3.6.2.

- 5.2.2 The USLD Facilities may be provided using copper twisted pair, and/or any other existing type facility if technically feasible.
- 5.2.3 The following are the current USLD offerings:
- 5.2.3.1 Voice grade analog USLD is a subloop facility from the cross-box in the field up to and including the point of demarcation, at the end user's premises.
- 5.2.3.2 USLD facilities were originally part of the entire voice grade analog loop from the BellSouth central office to the customer network interface. Therefore, the voice grade analog USLD may have load coils, which are necessary for transmission of voice grade services.
- 5.2.3.3 UCSL is a non-loaded copper facility of any length provided from the cross-box in the field up to and including the end user's point of demarcation.
- 5.2.3.4 If available, UCSL will not have any intervening equipment such as load coils between the end user and the cross-box.
- 5.2.3.5 If TCG requests an UCSL and a non-loaded pair is unavailable, TCG may order unbundled subloop modification to remove load coils and/or bridge tap from an existing subloop facility. If load coils are removed from an existing subloop, that subloop will be classified as a UCSL. TCG may order, at its option, the Loop Make-Up, at the applicable rates, to determine what loop modifications will be required, and should TCG request a loop that requires modification, TCG will be charged the applicable rate for that loop modification.
- 5.2.3.6 Access to voice grade USLD and UCSL pairs will be provided in the BellSouth cross-box as follows:

- 5.2.3.6.1 For access to voice grade USLD and UCSL, TCG will be required to deliver a cable to the BellSouth cross-box in the field to provide continuity to TCG's feeder facilities. This cable will be connected, by a BellSouth technician within the BellSouth cross-box during the set-up process. TCG's cable pairs can then be connected to BellSouth's USLD within the BellSouth cross-box by the BellSouth technician.
- 5.2.3.6.2 Through the Service Inquiry ("SI") process, BellSouth will determine whether access to USLD at the location requested by TCG is technically feasible and whether sufficient capacity exists in the cross-box. If existing capacity is sufficient to meet TCG's request, then BellSouth will perform the set-up as described in the section that follows. Where access to the cross box is infeasible, BellSouth will notify TCG in writing within five (5) to seven (7) business days through the SI process. Where modifications are necessary to permit access to the cross box, the Parties will work cooperatively to assess the applicability of special construction charges. If the Parties cannot agree regarding such charges, the Parties will escalate to the appropriate level of management or seek resolution pursuant to the dispute resolution process section of the General Terms and Conditions of this Agreement.
- 5.2.3.6.3 Set-up work must be completed before TCG can order sub-loop pairs. For the site set-up in a BellSouth cross-connect box in the field, BellSouth will perform the necessary work to splice TCG's cable into the BellSouth cross-connect box. For the set-up inside a building equipment room, BellSouth will perform the necessary work to install the cross-connect panel and the connecting block(s) that will be used to provide access to the requested USLs. The Estimated Completion date ("ECD") for set up at the cross-box will be sixty (60) days subject to the terrain, and/or obtaining work permits, and equipment delivery. In the event that BellSouth cannot meet the sixty (60) day ECD, BST will notify TCG in writing via the SI process. BellSouth and TCG will work cooperatively to establish a mutually agreeable installation date on an individual case basis.
- 5.2.3.6.4 Once the set-up is complete, TCG will request subloop pairs through submission of a Local Service Request ("LSR") form to the Local Carrier Service Center ("LCSC"). The provisioning of the order will include the physical removal of the BellSouth feeder wired to the BellSouth central office, and no additional charges will be assessed to TCG for this removal. For expedite requests by TCG for subloop pairs, expedite charges will apply for intervals less than five (5) days.
- 5.2.3.6.5 The rates for USLD are as set forth in Exhibit A of this Attachment and are interim and subject to true-up.

- 5.2.3.6.6 In the case of BellSouth facilities serving a single unit installation (e.g. a single residence or single business location), distribution facility consists of all such facilities providing connectivity between the end user's point of demarcation, including the point of demarcation, and the end user side of the FDI and can be accessed at any technically feasible point.
- 5.2.3.6.7 In the case of BellSouth facilities serving MDUs, distribution media shall be furnished to TCG depending on the location at which TCG intends to interconnect its facilities and where it is technically feasible to access a sub-loop element, as requested by TCG pursuant to the SI.
- 5.2.3.6.8 The USLD element shall be capable of transmitting any signal(s) that is technically feasible to carry on the particular distribution facility used, and shall support transmission signals with at least the same quality as when the same or similar distribution configuration is employed by BellSouth.
- 5.2.3.6.9 Unbundled subloop shall be equal to or better than each of the applicable requirements set forth in the applicable industry standard technical references.

### 5.2.4 **UNTW**

- 5.2.4.1 BellSouth will install the IAT within sixty (60) days from the submission of the SI or as mutually agreed to by the parties. BellSouth shall install the IAT in properties identified by TCG in a SI process.
- In garden apartment or campus MDU environments, the IAT shall be installed adjacent to BellSouth's garden terminal unless TCG and BellSouth mutually agree otherwise. Each IAT installed in garden apartments or campus MDU environments will provide access to all UNTW pairs connected to the BellSouth garden terminal with which it is associated.
- In high-rise environments IATs will be installed in the wiring closet adjacent to BellSouth's distribution and riser cable terminals unless TCG and BellSouth mutually agree otherwise. Each IAT installed in a wiring closet will provide access to UNTW pairs at rates set forth in Exhibit A.
- 5.2.4.4 Once the IATs are installed, TCG's employees will have access to the IAT without the necessity of coordinating such efforts with BellSouth's employees or agents.
- 5.2.4.5 BellSouth's provision of IATs shall fulfill BellSouth's obligation to provide a SPOI.

5.2.4.6 Upon request by BellSouth, TCG will engage in negotiations with BellSouth for the purpose of defining mutually agreeable terms, conditions and charges that grant BellSouth access to retail customers in MDUs where TCG owns the network terminating wire available to serve the retail customer. The terms and conditions set forth in Subsections 5.2.4.7.12 - 5.2.4.7.15 of this Section shall be incorporated in any agreement negotiated between BellSouth and TCG for BellSouth's access to TCG's NTW. If the Parties are unable to reach agreement as to such terms, conditions and charges within sixty (60) days following BellSouth's request, then either Party, at its option, shall petition the Commission for resolution of the disputed terms.

#### 5.2.4.7 Requirements

- 5.2.4.7.1 Except as noted below, upon request of TCG, BellSouth will provide access to any IAT in all instances involving UNTW MDU premises, including garden style MDU complexes.
- 5.2.4.7.2 Upon receipt of the SI form requesting access to BellSouth's UNTW pairs at a MDU, representatives of both Parties will participate in a meeting at the site of the requested access. The purpose of the site visit will include discussion of the procedures for installation and location of the IAT(s). By request of TCG, an IAT will be installed either adjacent to BellSouth's garden terminal, telecommunications equipment room, or inside each wiring closet. TCG will deliver and connect its central office facilities to the UNTW pairs within the IAT. TCG may access all pairs on an IAT. TCG will only access pairs that are not being utilized to provide service or where the end user has requested a change in its local service provider to TCG. Prior to connecting TCG's service on a pair previously used by BellSouth, TCG is responsible for ensuring the enduser is no longer using BellSouth's service or another CLEC's service before accessing UNTW pairs.
  - 5.2.4.7.3 BellSouth shall notify TCG of the ECD for installation of the IATs and access to the UNTW pairs and will commence installation of the IATs. In the event BellSouth cannot meet the ECDs set forth in this attachment BellSouth will notify TCG in writing via the SI process, BellSouth and TCG will work cooperatively to establish a mutually agreeable installation date on an individual case basis to accommodate the layout of the property, number of terminals to be installed, condition of the property, or availability of IAT equipment.
- 5.2.4.7.4 If the ECD reaches jeopardy status and BellSouth is unable to complete the installation and provide access by the ECD, BellSouth will immediately notify TCG of such status and negotiate a revised ECD.

- 5.2.4.7.5 BellSouth will not be required to install new or additional UNTW or other wire pairs in connection with the installation of an IAT unless otherwise agreed.
- 5.2.4.7.6 BellSouth will seek the property owner's permission for installation of the IAT(s). If the property owner refuses to allow the installation of the IAT, TCG will be responsible for submitting a cancel via the SI process. BellSouth will not be found in non-compliance of the Commission's order if the property owner refuses the IAT installation.
- 5.2.4.7.7 BellSouth shall install the IATs, if IATs have not been previously installed, in accordance with generally accepted telephone industry standards. TCG may install a separate connecting block in the IAT for its central office facilities; however, the connecting block must be of a size that will allow it to fit physically in the IAT (SPOI) and must meet the technical specifications for the IAT of the vendor(s) selected by BellSouth to provide the IAT. Such connecting block shall be used to connect the MDU pairs activated by TCG with TCG's network facilities.
- 5.2.4.7.8 BellSouth will record the completion of the IAT(s) and send TCG a FOC. The FOC will contain the information necessary for TCG to report UNTW pair activation to BellSouth. Additionally, BellSouth will comply with the applicable Service Quality Measurements ("SQMs") found in Attachment 9 of this agreement.
- TCG may access, at the IAT, any UNTW pair connected to the IAT to provide service to an end-user customer of TCG. TCG is responsible for obtaining the end-user's authorization to disconnect service with BellSouth before using a UNTW pair that BellSouth was using to provide service to the end-user. If the end-user wishes to maintain concurrent service with both BellSouth and TCG, TCG shall not access the UNTW garden terminal MDU pair(s) that BellSouth is using to provide its concurrent service. TCG will submit any Local Number Portability ("LNP") orders associated with changes in service providers for its end-users pursuant to Attachment 5 of this Agreement.
- 5.2.4.7.10 Once TCG has accessed a UNTW pair to serve its end-user, TCG will submit a Local Service Request ("LSR") to BellSouth within five (5) business days of UNTW pair activation to report activation of that UNTW pair using the information provided to TCG on the FOC. TCG may submit a single LSR to activate multiple UNTW pairs on the same IAT. If TCG deactivates a UNTW pair, TCG shall also submit an LSR within five (5) business days of UNTW pair deactivation to report such deactivation. LSRs shall be submitted to BellSouth manually until such time as an electronic interface is deployed.

- TCG must test and isolate any repair problem on existing UNTW pairs. TCG will be responsible for reporting repair problems on existing UNTW pairs to the appropriate BellSouth department. Response to trouble and repair reports will be on a nondiscriminatory basis unless specific performance standards have been established for BellSouth. In that case, those performance standards will apply to BellSouth for the activities described in this Section. If BellSouth dispatches a technician on a UNTW trouble reported by TCG and no trouble is found on the BellSouth facility, BellSouth will charge TCG for time spent on the dispatch and UNTW testing.
- 5.2.4.7.12 If TCG has not activated at least one (1) pair on each IAT installed, as requested on the SI within six (6) months of completion of IAT installation, BellSouth will issue an order for activation/billing of one (1) pair at each IAT excluding extraordinary conditions such as conditions stated in the "Force Majeure" language established in the General Terms and Conditions of this Agreement.
- 5.2.4.7.13 TCG will pay a non-recurring charge per pair for UNTW pair activation, a monthly recurring charge per pair for use of a UNTW MDU pair and a non-recurring charge per pair for each UNTW garden terminal MDU pair disconnected when TCG is no longer providing service to the end-user.
- 5.2.4.7.14 If BellSouth determines that TCG is using a UNTW pair without reporting activation to BellSouth, the following charges shall apply in addition to any fines which may be established by the Commission and any other remedies at law or in equity available to BellSouth.
- 5.2.4.7.15 If TCG activated a UNTW pair on which BellSouth was not previously providing service, TCG will be billed for the use of that UNTW pair back to the date the end-user began receiving service using that UNTW pair. Upon reasonable request, TCG will provide copies of billing records to substantiate such date. BellSouth may bill back to the date of the IAT installation if TCG fails to provide such records.
- 5.2.4.7.16 Other Forms of MDU Premises Access to UNTW. In the event that TCG requests a form of MDU premises access using UNTW pairs in a manner other than as set forth herein or that is substantially different from the process described in this Agreement, then TCG will utilize the Bona Fide Request Process set forth in Attachment 10 of this Agreement to determine the appropriate terms and conditions for access to UNTW and to establish rates.
- 5.2.4.7.17 Any information about TCG's multiunit premises access that BellSouth obtains pursuant to the activities described in this Section is specifically designated as Confidential Information pursuant to Section 9 of the General Terms and Conditions of this Agreement. In addition to the

restrictions on disclosure of Confidential Information set forth in that Section, BellSouth hereby agrees that this information will not be shared with any of BellSouth's retail marketing or sales personnel.

5.2.4.7.18 The Parties acknowledge that BellSouth may describe procedures for the provision of UNTW in the CLEC Information Package provided by BellSouth Interconnection Services. To the extent that such procedures conflict with the procedures described in this Agreement, this Agreement will control; provided, however, that, at the request of BellSouth, TCG will negotiate in good faith to amend this Agreement to incorporate any BellSouth procedures that differ from the procedures in this Agreement. To the extent the Parties cannot agree on such an amendment, either Party may pursue the dispute resolution process set forth in the General Terms and Conditions of this Agreement. BellSouth shall provide notice to TCG of changes in the CLEC Information Package via the carrier notification process prior to implementing such changes.

#### 5.2.5 **Subloop Intra-building Network Cable**

- 5.2.5.1 BellSouth will install the IAT within sixty (60) days after the submission of the SI or as mutually agreed to by the Parties. BellSouth shall install the IAT in properties identified by TCG in a SI process.
- 5.2.5.2 Through the Service Inquiry ("SI") process, BellSouth will determine whether access to USL-INC at the location requested by TCG is technically feasible and whether sufficient capacity exists in the crossbox. If existing capacity is sufficient to meet TCG's request, then BellSouth will perform the set-up as described in the section that follows. Where access to the cross box is infeasible, BellSouth will notify TCG in writing within five (5) to seven (7) business days through the SI process. Where modifications are necessary to permit access to the cross box, the Parties will work cooperatively to assess the applicability of special construction charges. If the Parties cannot agree regarding such charges, the Parties will escalate to the appropriate level of management or seek resolution pursuant to the dispute resolution process section of the General Terms and Conditions of this Agreement
- 5.2.5.3 If the ECD reaches jeopardy status and BellSouth is unable to complete the installation and provide access by the ECD, BellSouth will immediately notify TCG of such status and negotiate a revised ECD.
- 5.2.5.4 BellSouth shall notify TCG of the ECD for installation of the IATs and access to the USL-INC pairs and will commence installation of the IATs. In the event BellSouth cannot meet the ECDs set forth in this Attachment BellSouth will notify TCG in writing via the SI process, BellSouth and TCG will work cooperatively to establish a mutually agreeable installation date on an individual case basis to accommodate the layout of the

11/01/2001

property, number of terminals to be installed, condition of the property, or availability of IAT equipment.

- 5.2.5.5 BellSouth will install a cross connect panel in the building equipment room for the purpose of accessing USL-INC pairs from a building equipment room. The cross-connect panel will function as a SPOI for USL-INC and will be accessible by multiple carriers as space permits. BellSouth will place cross-connect blocks in 25-pair increments for TCG's use on this cross-connect panel. TCG will be responsible for connecting its facilities to the 25-pair cross-connect block(s).
- 5.2.5.6 The site set-up must be completed before TCG can order subloop pairs. For the site set-up in a BellSouth cross-connect box in the field, BellSouth will perform the necessary work to splice TCG's cable into the cross-connect box. For the site set-up inside a building equipment room, BellSouth will perform the necessary work to install the cross-connect panel and the connecting block(s) that will be used to provide access to the requested USLs.
- 5.2.5.7 Once the site set-up is complete, TCG will request subloop pairs through submission of a LSR form to the LCSC. For expedite requests by TCG for subloop pairs, expedite charges will apply for intervals less than 5 days.
- 5.2.5.8 Unbundled Subloops will be provided in accordance with the applicable industry standards.

#### 5.3 Subloop Concentration Multiplexing Functionality

- 5.3.1 Where facilities permit, BellSouth will provide to TCG the ability to concentrate its subloops onto multiple DS1s back to the BellSouth central office.
- 5.3.2 Definition
- 5.3.2.1 The Subloop Concentration Multiplexing Functionality: (1) aggregates lower bit rate or bandwidth signals to higher bit rate or bandwidth signals (multiplexing); (2) disaggregates higher bit rate or bandwidth signals to lower bit rate or bandwidth signals (demultiplexing); (3) aggregates a specified number of signals or channels to fewer channels (concentrating); (4) performs signal conversion, including encoding of signals (e.g., analog to digital and digital to analog signal conversion); and (5) where available, performs electrical to optical (E/O) conversion.
- 5.3.2.2 The Subloop Concentration Multiplexing Functionality may be provided through a Digital Loop Carrier ("DLC") system, multiplexer or other

equipment at which traffic is encoded and decoded, multiplexed and demultiplexed, or concentrated.

- 5.3.3 Technical Requirements
- 5.3.3.1 The Subloop Concentration Multiplexing Functionality, if deployed, is used to concentrate and or multiplex the TCG distribution media to the BellSouth feeder media. BellSouth's feeder media can be copper, coaxial (if deployed) or fiber. To the extent unbundling involves "concentration," BellSouth and TCG will work cooperatively to establish concentration ratios for the specific application within the technical limits that may exist with deployed equipment and facilities. If concentration ratios are established which result in reengineering of the facilities, special construction charges will apply.
- 5.3.3.2 When BellSouth provides a Subloop Concentration Multiplexing Functionality or Loop repeaters, BellSouth shall provide power for subloop equipment through a non-interruptible source with battery backup unless otherwise mutually agreed upon by the Parties.
- 5.3.3.3 The Subloop Concentration Multiplexing Functionality shall be provided to TCG in accordance with applicable industry standard technical references.
- 5.3.3.4 The Subloop Concentration Multiplexing Functionality shall continuously monitor protected circuit packs and redundant common equipment in the same manner which BellSouth provides such functionality to itself.
- 5.3.3.5 The redundant common equipment shall also automatically switch to a protection circuit pack on detection of a failure or degradation of normal operation where technically feasible.
- 5.3.3.6 The Subloop Concentration Multiplexing Functionality shall be capable of performing its functions on the signals needed to provide telecommunications services capable of being transmitted through said Subloop Concentration Multiplexing Functionality.
- 5.3.3.7 BellSouth shall provide power for the Subloop Concentration Multiplexing Functionality, through a non-interruptible source if the function is performed in a central office, or from a commercial AC power source with battery backup if the equipment is located outside a central office, where BellSouth provides such functionality to itself.
- 5.3.3.8 With the Effective Date of this Agreement, Subloop Concentration Multiplexing Functionality, using the Lucent Series 5 equipment, will be offered in two different systems. System A will allow up to 96 of TCG's subloops to be concentrated onto multiple DS1s. System B will allow an

additional 96 of TCG's subloops to be concentrated onto multiple DS1s. One System A may be supplemented with one System B and they both must be physically located in a single Series 5 dual channel bank. A minimum of two DS1s is required for each system (i.e., System A requires two DS1s and System B would require an additional two DS1s or four in total). The DS1 level facility that connects the RT site with the BSWC is known as a feeder interface. Except where the Subloop Concentration Multiplexing Functionality is currently combined with other Network Elements. All DS1 Feeder Interfaces will terminate to TCG's Collocation Space within the BSWC that serves the RT where TCG's subloops are connected. Subloop Concentration Multiplexing Functionality service is offered with or without concentration and with or without a protection DS1. If BellSouth deploys a different technology for Subloop Concentration Multiplexing Functionality in its network, the Parties will negotiate rates, terms and conditions for TCG's access to such Subloop Concentration Multiplexing Functionality.

- 5.3.3.9 If technically feasible, BellSouth shall provide TCG access to the Subloop Concentration Multiplexing Functionality in response to a specific TCG request. Otherwise, TCG would be required to place a cross-box, remote terminal, or other similar device and deliver a cable to the BellSouth remote terminal. This cable would be connected, by a BellSouth technician, to a cross-connect panel within the BellSouth RT/cross-box and would allow TCG's subloops to then be placed on the Subloop Concentration Multiplexing Functionality.
- 5.3.3.10 The Subloop Concentration Multiplexing Functionality shall be provided to TCG in accordance with applicable industry standard technical references.
- 5.3.3.11 BellSouth shall provide TCG real time performance and alarm data that may affect TCG's traffic, if and when technically feasible and to partition such data for TCG where feasible.
- 5.3.3.12 At TCG's option BellSouth shall provide TCG with real time ability to initiate non service-affecting tests on the underlying device that provides Subloop Concentration Multiplexing Functionality.

#### 5.3.4 Subloop Feeder

- 5.3.4.1 Definition
- 5.3.4.1.1 The Subloop Feeder is the Network Element that provides connectivity between (1) a FDI associated with Subloop Distribution and a termination point appropriate for the media in a central office, or (2) a Subloop Concentration Multiplexing Functionality provided in a remote terminal and a termination point appropriate for the media in a central

office. If technically feasible, BellSouth shall provide TCG physical access to the FDI, and the right to connect the Subloop Feeder to the FDI in response to a specific TCG request. Otherwise, BellSouth shall provide the necessary cabling between BellSouth's equipment (i.e., FDI) and TCG's equipment.

- 5.3.4.1.2 The physical medium of the Subloop Feeder may be copper twisted pair, coaxial (if deployed), or single or multi-mode fiber. In certain cases, BellSouth must provide a copper twisted pair loop even in instances where the medium of the Subloop Feeder for services that BellSouth offers is other than a copper facility, and in such cases, the special construction process will be used to determine the cost of placing new copper facilities.
- 5.3.4.2 Requirements for Subloop Feeder
- 5.3.4.2.1 The Subloop Feeder shall be capable of transmitting analog voice frequency, basic rate ISDN, digital data, or analog radio frequency signals, where available in BellSouth's network.
- 5.3.4.2.2 BellSouth shall provide appropriate power for all active elements in the Subloop Feeder. BellSouth will provide appropriate power from a central office source, or from a commercial AC source with rectifiers for AC to DC conversion and 8-hour battery back-up when the equipment is located in an outside plant RT, where BellSouth provides such functionality to itself.
- 5.3.4.3 Additional Requirements for Special Copper Subloop Feeder Medium
- 5.3.4.3.1 In addition to requirements set forth in Section 5.3.4.2 above, and where available in the BellSouth network, TCG may require BellSouth to provide copper twisted pair Subloop Feeder which are unfettered by any intervening equipment (e.g. filters, load coils, and range extenders), so that TCG can use these Subloop Feeders for a variety of services by attaching appropriate terminal equipment at the ends.
- 5.3.4.4 Additional Technical Requirements for DS1 Conditioned Subloop Feeder
- In addition to the requirements set forth in this Section and where available in the BellSouth network, TCG may designate that the Subloop Feeder be conditioned to transport a DS1 signal. The requirements for such transport are defined in the applicable industry standard technical references.
- 5.3.4.5 Additional Technical Requirements for Optical Subloop Feeder

5.3.4.5.1 Where available in BellSouth's network TCG may designate that Subloop Feeder will transport DS3 and OCn (where n is defined in the industry standard technical reference). The requirements for such transport are defined in the applicable industry standard technical references. 5.3.4.6 Interface Requirements 5.3.4.6.1 If TCG desires access to unbundled Subloop Feeder in a BellSouth Central Offices, the Subloop Feeder point of termination ("POT") will be as follows: 5.3.4.6.2 Copper twisted pairs shall terminate on the MDF; 5.3.4.6.3 DS1 Subloop Feeder shall terminate on a DSX1, DCS1/0 or DCS3/1; and

Fiber Optic cable shall terminate on a LGX.

5.3.4.6.4

#### 3.9 Access to High Frequency Portion of the Loop

#### 3.9.1 Definitions

- 3.9.1.1 High Frequency Spectrum Network Element ("High Frequency Spectrum")— The frequency range above the voice band on a copper loop facility used to carry analog circuit switched voice band transmissions. Although the high frequency portion of the loop network element is limited by technology, i.e., is only available on a copper loop facility, access to this network element is not limited to the copper loop facility itself.
- 3.9.1.2 Line Sharing Refers to the provision of Digital Subscriber Line ("xDSL") based service by a competitive Local Exchange Carrier ("LEC") and voice band service by an incumbent LEC on the same loop.
- 3.9.1.3 Line Splitting a competing carrier (a CLEC or data LEC, but not an incumbent LEC) seeks to provide combined voice and data services on the same unbundled loop, or two competing carriers join to provide voice and data services.
- 3.9.1.4 Digital Loop Carrier ("DLC") DLC systems digitally encode and aggregate, i.e. "multiplex", the traffic from subscribers' loops into DS1 signals or higher for more efficient transmission or extended range beyond that traditionally permitted by copper loops. The analog signals are carried from the customer premises to a remote terminal where they are converted to digital signals, multiplexed with other signals, and carried, generally over fiber, to the LEC central office.
- 3.9.1.5 Remote Terminal ("RT") A Remote Terminal as used in this Amendment is the BellSouth remote site locations including cabinets, huts, and Controlled Environmental Vaults ("CEV") owned or leased by BellSouth that house BellSouth's Network Facilities. The RT will meet the technical specifications of industry accepted Guidelines.
- 3.9.1.6 Line Conditioning The removal from the loop of any devices that may diminish the capability of the loop to deliver high speed switched wireline telecommunications capability, including xDSL service. Such devices include, but are not limited to, bridge taps, low pass filters, and range extenders.

- 3.9.1.7 Splitter The splitter's primary function is to separate the high frequency, xDSL signals, from low frequency (voiceband) analog signals traversing the cooper loop. In some circumstances, the Digital Subscriber Line Access Multiplexer ("DSLAM") and the splitter are combined in the same piece of equipment. BellSouth provided splitters are all separate from the DSLAM.
- 3.9.1.8 Cross Connects A connection scheme between cabling runs, subsystems, and equipment using patch cords or jumpers that attach to connecting hardware at each end.
- 3.9.1.9 Significantly Degrades An action that noticeably impairs a service from a user's perspective.
- 3.9.1.10 Termination Point the point of termination for TCG on the toll main distributing frame in the central office and is not the demarcation point set forth in Attachment 4 of this Agreement.

#### 3.9.2 <u>Line Sharing</u>

#### General

- 3.9.2.1 In a line-sharing environment, BellSouth shall provide TCG access to the high frequency portion of the local loop as an unbundled network element ("High Frequency Spectrum") at the rates set forth in Exhibit A. The Parties recognize that the high frequency portion of the loop network element is limited by technology, i.e., is only available on a copper loop facility. However, access to the network element is not limited to the copper loop facility itself. Currently, BellSouth Line Sharing requires a copper analog loop over which BellSouth provides the voice service.
- 3.9.2.2 Line Sharing applies to the entire loop, even where BellSouth has deployed fiber in the loop (e.g. where the loop is served by a remote terminal). Additionally, BellSouth is required to unbundle the High Frequency Spectrum of the local loop even where BellSouth's voice customer is served by DLC facilities.

BellSouth shall provide TCG access to the high frequency spectrum of the copper analog loop at the remote terminals, as well as the central office. TCG has the option to access the loop at either location, where technically feasible in the existing BellSouth network, and can engage in line sharing using DSLAM facilities if already deployed in central offices rather than having to duplicate those facilities at remote terminals.

11/1/2001 2

### 3.9.3 <u>Loop</u> Conditioning

- 3.9.3.1 Access to the High Frequency Spectrum is intended to allow TCG the ability to provide xDSL data services to the end user for which BellSouth provides voice services. The High Frequency Spectrum shall be available for any version of xDSL complying with Spectrum Management Class 5 of ANSI T1.417, American National Standard for Telecommunications, Spectrum Management for Loop Transmission Systems. BellSouth will continue to have access to the low frequency portion of the loop spectrum (from 300 Hertz to at least 3000 Hertz, and potentially up to 3400 Hertz, depending on equipment and facilities) for the purpose of providing voice service. TCG shall only use xDSL technology (some forms of xDSL such as ADSL use a higher frequency range, generally above 20,000 Hertz, that does not interfere with the voice band transmissions) that is within the Power Spectral Density ("PSD") mask for Spectrum Management Class 5 as found in the above-mentioned document.
- 3.9.3.2 Currently, for an existing loop, access to the High Frequency Spectrum requires an unconditioned xDSL compatible copper loop. A conditioned loop is a loop with no load coils, low-pass filters, range extenders, Digital Added Main Lines ("DAML"), or similar devices and minimal bridge taps consistent with the applicable industry standard technical references. BellSouth will provide loop conditioning to TCG in accordance with the High Frequency Spectrum (CO Based) Unbundled Loop Modification CLEC Information Package. Nonrecurring rates for this UNE offering may be found in Exhibit A of this Attachment.
- 3.9.3.3 BellSouth must condition loops to enable TCG to provide xDSL-based services on the same loops BellSouth is providing analog voice service, regardless of loop length. BellSouth is required to condition loops even if BellSouth itself is not offering xDSL services to the customer on that loop. BellSouth is not required to condition a loop for access to the High Frequency Spectrum if conditioning of that loop significantly degrades BellSouth's voice service. Should BellSouth refuse to condition a loop because it will significantly degrade voiceband services, BellSouth must make an affirmative showing to the state commission that conditioning the specific loop in question will significantly degrade the voiceband service. The state commission will determine on a case-by-case basis whether or not a specific loop will significantly degrade the voice service on that loop.

3.9.3.4 BellSouth's position is that conditioning a loop greater than 18,000 feet is likely to degrade the voice service. If, however, TCG requests that BellSouth condition a loop longer than 18,000 feet. BellSouth will condition the loop or make an affirmative showing to the Commission as outlined in Section 3.9.3.3 above. If such conditioning degrades the voice service such that the end user cannot place a call or the degradation is E911 service effecting, BellSouth shall restore the service to its original state and TCG shall pay for such restoration at the loop conditioning rate. If such conditioning significantly degrades the voice services on the loop from an end user perspective, and BellSouth has isolated the trouble to TCG, BellSouth will notify TCG. TCG will provide no more than two (2) verbal Connecting Facility Assignments ("CFA") pair changes to BellSouth in an attempt to resolve the voice trouble. In the event a CFA pair change resolves the voice trouble, TCG will provide BellSouth an LSR with the new CFA pair information within twenty-four (24) hours. If TCG fails to resolve the trouble by providing BellSouth with the verbal CFA pair changes, BellSouth may discontinue TCG's access to the High Frequency Spectrum on such loop.

### 3.9.4 Splitters

#### 3.9.4.1 <u>Central Office ("CO") Based Splitters</u>

- 3.9.4.1.1 TCG may order splitters in a central office, or provide its own splitter in its collocation space once it has installed its DSLAM in that central office. TCG shall use BellSouth's Line Splitter Ordering Document ("LSOD") to order splitters from BellSouth and to activate and deactivate DSO collocation connecting facility assignments for use with High Frequency Spectrum.
- 3.9.4.1.2 TCG may order central office splitters from BellSouth, which shall be installed within thirty-six (36) calendar days from the date that the complex resale support group receives an error free LSOD.
- 3.9.4.1.3 Once a splitter is installed on behalf of TCG in a central office in which TCG is located, TCG shall be entitled to order the High Frequency Spectrum on lines served out of that central office. BellSouth will bill and TCG shall pay the electronic or manual ordering charges as applicable when TCG orders High Frequency Spectrum for end-user service.
- 3.9.4.1.4 TCG has the following options regarding splitter ownership in a line sharing environment: 1) BellSouth will offer the BellSouth owned/BellSouth maintained splitter option, 2), BellSouth will offer

11/1/2001 4

the TCG owned/TCG maintained splitter ownership option no later than sixty (60) days after the successful completion of end-to-end testing of this option with a CLEC that provides its own splitter in collocation space, and 3) BellSouth will offer the TCG owned/BellSouth maintained splitter ownership option with TCG providing its own virtually collocated splitter no later than sixty (60) days after the successful completion of end-to-end testing of this option with a CLEC that provides its own virtually collocated splitter. In option one (1), BellSouth will select, purchase, install, and maintain a central office Plain Old Telephone Service ("POTS") splitter and provide TCG access to data ports on the splitter. The splitter will route the High Frequency Spectrum on the circuit to TCG's xDSL equipment in TCG's collocation space. At least thirty (30) days before making a change in splitter suppliers, BellSouth will provide TCG with a carrier notification letter, informing TCG of such change. BellSouth will use commercially reasonable efforts to deploy splitters that comply with industry standards. TCG may purchase ports on the splitter in increments of eight (8) ports unless otherwise ordered by the Commission.

#### 3.9.4.2 TCG Owned Splitters

- 3.9.4.2.1 BellSouth shall provide TCG with the option of purchasing, installing, maintaining central office splitters in its collocation arrangements, and shall enable TCG to obtain access to, and provide digital subscriber line services to TCG customers via, High Frequency Spectrum network elements that utilize such splitters. Existing collocation rules and procedures shall apply.
- 3.9.4.2.2 Any splitters installed by TCG in its collocation arrangement shall comply with the applicable industry standard technical references. BellSouth shall also permit TCG to install any splitters that BellSouth deploys or permits to be deployed for itself or any BellSouth affiliate.
- 3.9.4.2.3 When BellSouth receives a voice trouble such that the end user cannot make an E-911 call, and the BellSouth technician isolates the trouble to the physical collocation arrangement belonging to TCG, BellSouth will notify TCG. TCG will provide no more than two (2) verbal CFA pair changes to BellSouth in an attempt to resolve the voice trouble. In the event the CFA pair is changed and resolves the trouble, TCG will provide BellSouth an LSR with the new CFA pair information within twenty-four (24) hours to correct the existing records. BellSouth may discontinue TCG's access to the High Frequency Spectrum on such loop. BellSouth will not be responsible for any loss of data as a result of this action.

11/1/2001 5

3.9.4.2.4 BellSouth will install the splitter in (i) a common area close to the TCG collocation area, if possible; or (ii) in a BellSouth relay rack as close to the TCG DS0 termination point as possible. Placement of the splitter shall not increase TCG's cost of cabling or other activities related to the installation of a splitter.

#### 3.9.4.3 Splitter Ordering Requirements

- 3.9.4.3.1 In a line sharing environment scenario, the High Frequency Spectrum shall only be available on loops on which BellSouth is also providing, and continues to provide, analog voice service directly to the end user. In the event the end-user terminates its BellSouth provided voice service for any reason, or in the event BellSouth disconnects the end user's voice service pursuant to its tariffs or applicable law, and TCG desires to continue providing xDSL service on such loop, TCG shall be required to purchase a full stand-alone loop unbundled network element. To the extent commercially practicable, BellSouth shall give TCG notice in a reasonable time prior to disconnect, which notice shall give TCG an adequate opportunity to notify BellSouth of its intent to purchase such loop. In those cases in which BellSouth no longer provides voice service to the end user and TCG purchases the full standalone loop, TCG may elect the type of loop it will purchase. TCG will pay the appropriate recurring and non-recurring rates for such loop as set forth in Exhibit A to Attachment 2. In the event TCG purchases a voice grade loop, TCG acknowledges that such loop may not remain xDSL compatible.
- 3.9.4.3.2 Only one competitive local exchange carrier shall be permitted access to the High Frequency Spectrum of any particular loop.
- 3.9.4.3.3 TCG shall have access to the bantam test jack located at the BellSouth owned splitter for test purposes, regardless of where the splitter is placed in the BellSouth premises and will have the ability to conduct tests through the bantam jack or any other mutually agreed upon place from the splitter to the NID. For purposes of this section, a common area is defined as an area in the central office in which both Parties have access to a common test access point. BellSouth should cooperate with TCG to ensure that TCG has access to the loop facility for testing, maintenance and repair activities. BellSouth's cooperation in ensuring that TCG has access to the loop facility for testing, maintenance and repair activities does not necessarily mean BellSouth will participate in cooperative testing.

3.9.4.4	Remote Terminal (	"Damata Cita	Location"	Doood Califford
. 7 9 4 4	Remole Terminal (	Remole Sile	I OCAHOH	i paseo Sonneis

- 3.9.4.4.1 Upon request by TCG, BellSouth and TCG shall negotiate rates, terms, and conditions to govern Remote Site Collocation. Such collocation provisions shall be incorporated into Attachment 4 of this Agreement.
- 3.9.4.4.2 Splitter options for Remote Terminals are being developed by BellSouth. Processes, rates, terms and conditions for ordering and provisioning of this product have not been finalized. BellSouth will develop the process, terms, and conditions required to implement the various splitter ownership options for Remote Terminals. Upon finalization of the appropriate and required processes, rates, terms, and conditions, the Parties agree to amend the Agreement to incorporate those processes, rates, terms, and conditions.
- 3.9.4.4.3 Where TCG has collocated a DSLAM at the remote terminal, BellSouth must enable TCG to transmit its data traffic from the remote terminal to the central office. BellSouth can do this, at a minimum, by leasing access to the dark fiber element or by leasing access to the subloop element.

### 3.9.5 <u>High Frequency Spectrum Loop Ordering</u>

- 3.9.5.1 BellSouth will provide TCG access to Preordering Loop Makeup ("LMU"), in accordance with the terms of this Agreement. BellSouth shall bill and TCG shall pay the rates as ordered by the commission for such services, as described in Exhibit A of Attachment 2.
- 3.9.5.2 BellSouth will provide TCG the Local Service Request ("LSR") format to be used when ordering the High Frequency Spectrum.
- 3.9.5.3 BellSouth will return a Firm Order Confirmation ("FOC") consistent with Attachment 9 of this agreement.
- 3.9.5.4 BellSouth will provide TCG with access to the High Frequency Spectrum at the following target intervals:
- 3.9.5.4.1 For one (1) to five (5) lines at the same address within three (3) business days from BellSouth's issuance of a FOC; six (6) to ten (10) lines at the same address within five (5) business days from BellSouth's issuance of a FOC; and more than ten (10) lines at the same address is to be negotiated.
- 3.9.5.5 BellSouth will provide TCG access to the Loop Qualification System ("LQS") that BellSouth uses to qualify loops for its own xDSL

11/1/2001 7

offerings. TCG acknowledges that it fully understands that BellSouth's LQS is an internal system used by BellSouth, and authorized sales representatives, to provide information relating to the loop for the sole purpose of providing BellSouth's ADSL service. Accordingly, responses/results obtained from LQS may not be accurate for TCG's intended purposes.

3.9.5.6 BellSouth shall test the data portion of the loop to ensure the continuity of the wiring for TCG's data transmission.

#### 3.9.6 <u>Maintenance and Repair</u>

- 3.9.6.1 TCG shall have access for repair and maintenance purposes, to any loop for which it has access to the High Frequency Spectrum. If TCG is using a BellSouth splitter, TCG may test the loop at the bantam test jack as described in section 3.9.4.3.3 of this Attachment. If TCG owns the splitter, it may test from the Termination Point in its collocation space.
- 3.9.6.2 BellSouth will be responsible for repairing voice services and the physical line between the NID at the customer's premises and the Termination Point. TCG will be responsible for repairing data services. Each Party will be responsible for maintaining its own equipment.
- 3.9.6.3 TCG shall inform its end users to direct data problems to TCG, unless both voice and data services are impaired, in which event the end users should call BellSouth.

Once a party has isolated a trouble to the other Party's portion of the loop, the Party isolating the trouble shall notify the end user that the trouble is on the other Party's portion of the loop.

In the event that TCG's deployment of xDSL on the High Frequency Spectrum degrades the voice service such that the end user cannot place a call or the degradation is E911 service affecting, BellSouth will restore the service to its original state and TCG shall pay for such restoration at the loop conditioning rate. When BellSouth receives a voice trouble and isolates the trouble to the physical collocation arrangement belonging to TCG, BellSouth will notify TCG. TCG will provide no more than two (2) verbal CFA pair changes to BellSouth in an attempt to resolve the voice trouble. In the event a CFA pair change resolves the voice trouble, TCG will provide BellSouth an LSR with the new CFA pair information within twenty-four (24) hours. If TCG fails to resolve the trouble by

11/1/2001 8

providing BellSouth with the verbal CFA pair changes, BellSouth may discontinue TCG's access to the High Frequency Spectrum on such loop and BellSouth will provide TCG verbal notice of such discontinuance during the repair process. BellSouth will not be responsible for any loss of data as a result of this action.

#### 3.9.7 <u>Line Splitting</u>

- 3.9.7.1 BellSouth will develop the methods and procedures to provide virtual collocation of splitters (i.e. relay rack in the BellSouth equipment line-up near the Main Distribution Frame ("MDF")). This placement shall not increase TCG's cost of cabling or other activities related to the installation of the splitter.
- 3.9.7.2 BellSouth shall operationalize the methods and procedures to electronically process line splitting orders, with testing to commence no later than December 11, 2001.
- 3.9.7.3 BellSouth has a current obligation to provide TCG with the ability to engage in a line splitting arrangement. Where TCG seeks to provide combined voice and data services on the same loop, or where TCG and another competing carrier join to provide voice and data services on the same loop, BellSouth shall permit TCG to engage in line splitting using the UNE-platform where TCG purchases the entire loop and provides its own splitter. Where TCG is providing voice service using the UNE-platform, it can order an unbundled xDSL capable loop terminated to a collocated splitter, via cross connects, DSLAM equipment and unbundled switching combined with shared transport to replace its existing UNE platform arrangement with a configuration that allows provisioning of both data and voice services. BellSouth must provide the loop that was part of the existing UNE platform as the unbundled xDSL capable loop, unless the loop that was used for the UNE platform is not capable of providing xDSL service.
- 3.9.7.4 In those situations where the data provider is different from the voice provider, BellSouth requires and will retain on file a signed Letter of Authorization ("LOA") between the Data and Voice CLEC's as authorization to provision Line Splitting services.
- 3.9.7.5 BellSouth shall make all necessary network modifications to facilitate line splitting, including, but not limited to, providing non-discriminatory access to OSS necessary for maintenance and repair, for loops used in line splitting arrangements.

11/1/2001

- 3.9.7.6 When a line sharing arrangement is in place such that a customer receives voice service from BellSouth and xDSL service from TCG, and TCG leases a BellSouth owned splitter, if the customer switches voice service from BellSouth to another CLEC, TCG may continue to lease the BellSouth owned/maintained splitter to provide xDSL service and the CLEC may lease the unbundled network elements necessary to provide voice service. In such situations, BellSouth requires and will retain on file a signed LOA between the data and the voice providers as authorization to provision Line Splitting services on the CLEC owned loop.
- 3.9.7.7 In addition to the above circumstances, it is appropriate for BellSouth to own and maintain the splitter when TCG wants to serve a new customer with voice and data service. The applicable rates shall be the recurring and non-recurring rates established by the state commission.
- 3.9.8.8 Other
- 3.9.8.8.1 Currently, both parties understand and agree that nothing contained herein shall in any way be interpreted or construed in any manner to mean, and/or imply, or require BellSouth to unbundled its switched packet network, except as specifically required by the FCC or state commissions.

#### Unbundled Network Elements KENTUCKY

ATEGORY	NOTES UNBUNDLED NETWORK ELEMENT	Interim	Zone	BCS	USOC		R/	TES (\$)	,				U55 R	ATES (\$)		
											Svc Order Submitted	Svc Order	Incremental Charge - Manual	Incremental	Incremental Charge - Manual Svc Order vs.	Incremental Charge - Manual Svc Order vs.
											Elec	Manually per	Svc Order vs.	Svc Order vs.	Electronic-	Electronic-Dis
							Nonreci	and an			per LSR	LSR	Electronic-1st	Electronic-Add'l	Disc 1st	Add'l
							Nonrect	iring					connect			
						Rec	First	Add'l	First	Add'l	SOMEC	SOMAN	SOMAN	SOMAN	SOMAN	SOMAN
	The "Zone" shown in the sections for stand-alone loops or loops as part of a combination refers to http://www.interconnection.bellsouth.com/become_a_clec/html/interconnection.htm	Geograp	hically D	Deaveraged UNE 2	Zones. To v	riew Geographic	L ally Deaveraged	UNE Zone	Designations	by Central (	Dffice, refer t	o Internet W	ebsite:			
UNDLE	D EXCHANGE ACCESS LOOP															
IF/FDOL	JF/ADUF/CMDS															
DI /LDOC	T/ADGI/ONDG															
	OPTIONAL DAILY USAGE FILE (ODUF)															
	ODUF: Recording, per message					0.0000152										
IIIIDI E	D PORT LOOP COMBINATIONS - MARKET RATES		-													
UNDLE	D FORT LOUP COMBINATIONS - MARKET RATES															
	Market Rates shall apply where BellSouth is not required to provide unbundled local switching or su	witch port	ts per FC	CC and/or State Co	mmission r	ules.										
	These scenarios include:			1 6 0: 1	T											
	<ol> <li>Unbundled port/loop combinations that are Not Currently Combined in all of the BellSouth state</li> <li>Unbundled port/loop combinations that are Currently Combined or Not Currently Combined in Z</li> </ol>					for end users w	ith 4 or more DS	O equivalen	lines							
	The Top 8 MSAs in BellSouth's region are: FL (Orlando, Ft. Lauderdale, Miami); GA (Atlanta); LA (I	New Orle	ans); NO	C (Greensboro-Wi	nston Salen	n-Highpoint/Cha	lotte-Gastonia-	Rock Hill); TI	N (Nashville)							
			- //			J			,				ļ.	'		1
	BellSouth currently is developing the billing capability to mechanically bill the recurring and non-re-	curring N	larket Ra	ates in this section	. In the inte	erim. BellSouth s	hall bill the rate	s in the Cost	-Based section	on preceding	in lieu of th	e Market Ra	tes and reserv	es the right to	true-up the	billina diffe
	The Market Rate for unbundled ports includes all available features in all states.					, = 55										
	End Office and Tandem Switching Usage and Common Transport Usage rates in the Port section of	of this rat	e exhibit	shall apply to all	combination	ns of loop/port ne	twork elements	except for l	JNE Coin Poi	rt/Loop Coml	binations wh	ich have a fl	at rate usage	charge (USOC	: URECU).	
	For Not Currently Combined scenarios where Market Rates apply, the Nonrecurring charges are lis	ted in the	First an	d Additional NRC	columna fo	b D t I I C O	0 5 0	Combined	scenarios the	Nonrecurri	ng charges a	are listed in t	he NRC - Cur	ently Combine	ed section A	Additional N
				ia maailionai i ii to	COIUIIIIS IO	reach Port USU	C. For Currenti	y Combined		c recinic cuirii			iic ivito ouii		, , ,	taditional it
	apply also and are categorized accordingly.			ia Additional 1410	columns to	r each Port USO	C. For Currenti	y Combined		o raomicoum			ne mo oun	,	74 0001101111 7	- Taditional I
				a Additional Mico	Columns to	reach Port USO	C. For Currenti	Combined		2 Nome Com			ne wito our		74 000110111 7	idalional i
	apply also and are categorized accordingly.  2-WIRE VOICE GRADE LOOP WITH 2-WIRE LINE PORT (RES)			a Additional Nice	Columns to	r each Port USO	C. For Currenti	Combined		. Tromecum			ne rike Gun			aditional is
	2-WIRE VOICE GRADE LOOP WITH 2-WIRE LINE PORT (RES) UNE Port/Loop Combination Rates			o Additional Tive	Columns to		C. For Currenti	Combined		. Wolfieddin			ne vivo out			
	2-WIRE VOICE GRADE LOOP WITH 2-WIRE LINE PORT (RES)  UNE Port/Loop Combination Rates  [2-Wire VG Loop/Port Combo - Zone		1	o Additional Title	Columns to	27.54	C. For Currenti	Combined		Nomedani						voutorial 1
	2-WIRE VOICE GRADE LOOP WITH 2-WIRE LINE PORT (RES)  UNE Port/Loop Combination Rates  2-Wire VG Loop/Port Combo - Zone 2-Wire VG Loop/Port Combo - Zone :		1 2	o Additional Wice	Columns to	27.54 33.73	C. For Currenti	Combined		Nomedani						
	2-WIRE VOICE GRADE LOOP WITH 2-WIRE LINE PORT (RES)  UNE Port/Loop Combination Rates  [2-Wire VG Loop/Port Combo - Zone		1	o Additional Title		27.54	C. For Currenti	Combined		- Nomedum						
	2-WIRE VOICE GRADE LOOP WITH 2-WIRE LINE PORT (RES)  UNE Port/Loop Combination Rates  2-Wire VG Loop/Port Combo - Zone 2-Wire VG Loop/Port Combo - Zone :		1 2	o Additional Title	Columns to	27.54 33.73	C. For Currenti	Combined		- Normedum						
	2-WIRE VOICE GRADE LOOP WITH 2-WIRE LINE PORT (RES)  UNE Port/Loop Combination Rates  2-Wire VG Loop/Port Combo - Zone 2-Wire VG Loop/Port Combo - Zone : 2-Wire VG Loop/Port Combo - Zone : UNE Loop Rates  2-Wire Voice Grade Loop (SL1) - Zone		1 2 3	UEPRX	UEPLX	27.54 33.73 42.27	C. For Currenti	Combined		. Nomedani						
	2-WIRE VOICE GRADE LOOP WITH 2-WIRE LINE PORT (RES)  UNE Port/Loop Combination Rates  2-Wire VG Loop/Port Combo - Zone 2-Wire VG Loop/Port Combo - Zone :  2-Wire VG Loop/Port Combo - Zone :  UNE Loop Rates  2-Wire Voice Grade Loop (SL1) - Zone  2-Wire Voice Grade Loop (SL1) - Zone		1 2 3	UEPRX UEPRX	UEPLX UEPLX	27.54 33.73 42.27 13.54 19.73	C. For Currenti	Combined		- Normedani			III III O OII			
	2-WIRE VOICE GRADE LOOP WITH 2-WIRE LINE PORT (RES)  UNE Port/Loop Combination Rates  2-Wire VG Loop/Port Combo - Zone 2-Wire VG Loop/Port Combo - Zone : 2-Wire VG Loop/Port Combo - Zone : UNE Loop Rates  2-Wire Voice Grade Loop (SL1) - Zone		1 2 3	UEPRX	UEPLX	27.54 33.73 42.27	C. For Currenti	Combined		Concedin			III III O OUI			
	2-WIRE VOICE GRADE LOOP WITH 2-WIRE LINE PORT (RES)  UNE Port/Loop Combination Rates  2-Wire VG Loop/Port Combo - Zone 2-Wire VG Loop/Port Combo - Zone : 2-Wire VG Loop/Port Combo - Zone :  UNE Loop Rates  2-Wire Voice Grade Loop (SL1) - Zone 2-Wire Voice Grade Loop (SL1) - Zone 2-Wire Voice Grade Loop (SL1) - Zone		1 2 3	UEPRX UEPRX	UEPLX UEPLX	27.54 33.73 42.27 13.54 19.73	C. For Current	Combined		Conceding						
	2-WIRE VOICE GRADE LOOP WITH 2-WIRE LINE PORT (RES)  UNE Port/Loop Combination Rates  2-Wire VG Loop/Port Combo - Zone 2-Wire VG Loop/Port Combo - Zone:  2-Wire VG Loop/Port Combo - Zone:  UNE Loop Rates  2-Wire Voice Grade Loop (SL1) - Zone 2-Wire Voice Grade Loop (SL1) - Zone 2-Wire Voice Grade Loop (SL1) - Zone 2-Wire Voice Grade Loop (SL1) - Zone 2-Wire Voice Grade Loop (SL1) - Zone		1 2 3	UEPRX UEPRX UEPRX	UEPLX UEPLX UEPLX	27.54 33.73 42.27 13.54 19.73 28.27				- Nonecount						
	2-WIRE VOICE GRADE LOOP WITH 2-WIRE LINE PORT (RES)  UNE Port/Loop Combination Rates  2-Wire VG Loop/Port Combo - Zone 2-Wire VG Loop/Port Combo - Zone : 2-Wire VG Loop/Port Combo - Zone :  UNE Loop Rates  2-Wire Voice Grade Loop (SL1) - Zone 2-Wire Voice Grade Loop (SL1) - Zone 2-Wire Voice Grade Loop (SL1) - Zone		1 2 3	UEPRX UEPRX UEPRX UEPRX	UEPLX UEPLX UEPLX UEPLX	27.54 33.73 42.27 13.54 19.73	90	90		Conceding		19.99				
	2-WIRE VOICE GRADE LOOP WITH 2-WIRE LINE PORT (RES)  UNE Port/Loop Combination Rates  2-Wire VG Loop/Port Combo - Zone 2-Wire VG Loop/Port Combo - Zone:  2-Wire VG Loop/Port Combo - Zone:  UNE Loop Rates  2-Wire Voice Grade Loop (SL1) - Zone 2-Wire Voice Grade Loop (SL1) - Zone 2-Wire Voice Grade Loop (SL1) - Zone 2-Wire Voice Grade Loop (SL1) - Zone 2-Wire Voice Grade Loop (SL1) - Zone		1 2 3	UEPRX UEPRX UEPRX	UEPLX UEPLX UEPLX	27.54 33.73 42.27 13.54 19.73 28.27				Nonecount						
	2-WIRE VOICE GRADE LOOP WITH 2-WIRE LINE PORT (RES)  UNE Port/Loop Combination Rates  2-Wire VG Loop/Port Combo - Zone  2-Wire VG Loop/Port Combo - Zone :  2-Wire VG Loop/Port Combo - Zone :  2-Wire VG Loop/Port Combo - Zone :  UNE Loop Rates  2-Wire Voice Grade Loop (SL1) - Zone  2-Wire Voice Grade Loop (SL1) - Zone  2-Wire Voice Grade Loop (SL1) - Zone  2-Wire Voice Grade Loop (SL1) - Zone  2-Wire voice unbundled port - residenc  2-Wire voice unbundled port with Caller ID - re		1 2 3	UEPRX UEPRX UEPRX UEPRX UEPRX	UEPLX UEPLX UEPLX UEPRL UEPRC	27.54 33.73 42.27 13.54 19.73 28.27	90	90		- Nonecount		19.99				
	2-WIRE VOICE GRADE LOOP WITH 2-WIRE LINE PORT (RES)  UNE Port/Loop Combination Rates  2-Wire VG Loop/Port Combo - Zone 2-Wire VG Loop/Port Combo - Zone :  2-Wire VG Loop/Port Combo - Zone :  UNE Loop Rates  2-Wire Voice Grade Loop (SL1) - Zone 2-Wire Voice Grade Loop (SL1) - Zone 2-Wire Voice Grade Loop (SL1) - Zone 2-Wire Voice Grade Loop (SL1) - Zone 2-Wire Voice Grade Loop (SL1) - Zone 2-Wire voice unbundled port - residenc  2-Wire voice unbundled port with Caller ID - re  2-Wire voice unbundled port outgoing only - re		1 2 3	UEPRX UEPRX UEPRX UEPRX UEPRX UEPRX	UEPLX UEPLX UEPLX UEPRL UEPRC UEPRO	27.54 33.73 42.27 13.54 19.73 28.27 14	90 90 90	90 90 90				19.99				
	2-WIRE VOICE GRADE LOOP WITH 2-WIRE LINE PORT (RES)  UNE Port/Loop Combination Rates  2-Wire VG Loop/Port Combo - Zone  2-Wire VG Loop/Port Combo - Zone :  2-Wire VG Loop/Port Combo - Zone :  2-Wire VG Loop/Port Combo - Zone :  UNE Loop Rates  2-Wire Voice Grade Loop (SL1) - Zone  2-Wire Voice Grade Loop (SL1) - Zone  2-Wire Voice Grade Loop (SL1) - Zone  2-Wire Voice Grade Loop (SL1) - Zone  2-Wire voice unbundled port - residenc  2-Wire voice unbundled port with Caller ID - re		1 2 3	UEPRX UEPRX UEPRX UEPRX UEPRX	UEPLX UEPLX UEPLX UEPRL UEPRC	27.54 33.73 42.27 13.54 19.73 28.27	90	90		- Nonecount		19.99				
	2-WIRE VOICE GRADE LOOP WITH 2-WIRE LINE PORT (RES)  UNE Port/Loop Combination Rates  2-Wire VG Loop/Port Combo - Zone 2-Wire VG Loop/Port Combo - Zone :  2-Wire VG Loop/Port Combo - Zone :  UNE Loop Rates  2-Wire Voice Grade Loop (SL1) - Zone 2-Wire Voice Grade Loop (SL1) - Zone 2-Wire Voice Grade Loop (SL1) - Zone 2-Wire Voice Grade Loop (SL1) - Zone 2-Wire Voice Grade Loop (SL1) - Zone 2-Wire voice unbundled port - residenc  2-Wire voice unbundled port with Caller ID - re  2-Wire voice unbundled port outgoing only - re		1 2 3	UEPRX UEPRX UEPRX UEPRX UEPRX UEPRX UEPRX UEPRX UEPRX	UEPLX UEPLX UEPLX UEPRL UEPRC UEPRO	27.54 33.73 42.27 13.54 19.73 28.27 14	90 90 90	90 90 90				19.99				
	2-WIRE VOICE GRADE LOOP WITH 2-WIRE LINE PORT (RES)  UNE Port/Loop Combination Rates  2-Wire VG Loop/Port Combo - Zone 2-Wire VG Loop/Port Combo - Zone : 2-Wire VG Loop/Port Combo - Zone :  2-Wire VG Loop/Port Combo - Zone :  UNE Loop Rates  2-Wire Voice Grade Loop (SL1) - Zone 2-Wire Voice Grade Loop (SL1) - Zone 2-Wire Voice Grade Loop (SL1) - Zone 2-Wire Voice Grade Loop (SL1) - Zone 2-Wire Voice Grade Loop (SL1) - Zone  2-Wire voice unbundled port - residenc  2-Wire voice unbundled port with Caller ID - re  2-Wire voice unbundled port outgoing only - re 2-Wire voice unbundled port outgoing only - re 2-Wire voice unbundled port outgoing only - re		1 2 3	UEPRX UEPRX UEPRX UEPRX UEPRX UEPRX	UEPLX UEPLX UEPLX UEPRL UEPRC UEPRO	27.54 33.73 42.27 13.54 19.73 28.27 14	90 90 90	90 90 90				19.99				
	2-WIRE VOICE GRADE LOOP WITH 2-WIRE LINE PORT (RES)  UNE POrt/Loop Combination Rates  2-Wire VG Loop/Port Combo - Zone 2-Wire VG Loop/Port Combo - Zone : 2-Wire VG Loop/Port Combo - Zone :  2-Wire VG Loop/Port Combo - Zone :  UNE Loop Rates  2-Wire Voice Grade Loop (SL1) - Zone 2-Wire Voice Grade Loop (SL1) - Zone 2-Wire Voice Grade Loop (SL1) - Zone 2-Wire Voice Grade Loop (SL1) - Zone 2-Wire voice unbundled port - residenc  2-Wire voice unbundled port with Caller ID - re  2-Wire voice unbundled port outgoing only - re 2-Wire voice unbundled port outgoing only - re 2-Wire voice unbundled port outgoing only - re 2-Wire voice unbundled port outgoing only - re 1-Wire voice unbundled port outgoing only - re		1 2 3	UEPRX UEPRX UEPRX UEPRX UEPRX UEPRX UEPRX UEPRX UEPRX	UEPLX UEPLX UEPLX UEPLX UEPRC UEPRC UEPRO UEPAP	27.54 33.73 42.27 13.54 19.73 28.27 14 14	90 90 90	90 90 90				19.99				
	2-WIRE VOICE GRADE LOOP WITH 2-WIRE LINE PORT (RES)  UNE Port/Loop Combination Rates  2-Wire VG Loop/Port Combo - Zone 2-Wire VG Loop/Port Combo - Zone : 2-Wire VG Loop/Port Combo - Zone : 2-Wire VG Loop/Port Combo - Zone :  UNE Loop Rates  2-Wire Voice Grade Loop (SL1) - Zone 2-Wire Voice Grade Loop (SL1) - Zone 2-Wire Voice Grade Loop (SL1) - Zone 2-Wire Voice Grade Loop (SL1) - Zone 2-Wire voice Grade Loop (SL1) - Zone 2-Wire voice unbundled port - residenc 2-Wire voice unbundled port outgoing only - re 2-Wire voice unbundled port outgoing only - re 2-Wire voice unbundled port outgoing only - re 2-Wire voice unbundled port outgoing only - re 2-Wire voice unbundled port outgoing only - re 2-Wire voice unbundled port outgoing only - re 2-Wire voice unbundled port outgoing only - re 2-Wire voice unbundled port outgoing only - re 2-Wire voice unbundled port outgoing only - re 2-Wire voice unbundled port outgoing only - re 2-Wire voice unbundled port outgoing only - re 2-Wire voice unbundled port outgoing only - re 2-Wire voice unbundled port outgoing only - re 2-Wire voice unbundled port outgoing only - re 2-Wire voice unbundled port outgoing only - re 3-Wire voice unbundled port outgoing only - re		1 2 3	UEPRX UEPRX UEPRX UEPRX UEPRX UEPRX UEPRX UEPRX UEPRX UEPRX	UEPLX UEPLX UEPLX UEPLX UEPRC UEPRC UEPRO UEPAP	27.54 33.73 42.27 13.54 19.73 28.27 14 14 14 14	90 90 90 90	90 90 90 90				19.99				
	2-WIRE VOICE GRADE LOOP WITH 2-WIRE LINE PORT (RES)  UNE POrt/Loop Combination Rates  2-Wire VG Loop/Port Combo - Zone 2-Wire VG Loop/Port Combo - Zone : 2-Wire VG Loop/Port Combo - Zone :  2-Wire VG Loop/Port Combo - Zone :  UNE Loop Rates  2-Wire Voice Grade Loop (SL1) - Zone 2-Wire Voice Grade Loop (SL1) - Zone 2-Wire Voice Grade Loop (SL1) - Zone 2-Wire Voice Grade Loop (SL1) - Zone 2-Wire voice unbundled port - residenc  2-Wire voice unbundled port with Caller ID - re  2-Wire voice unbundled port outgoing only - re 2-Wire voice unbundled port outgoing only - re 2-Wire voice unbundled port outgoing only - re 2-Wire voice unbundled port outgoing only - re 1-Wire voice unbundled port outgoing only - re		1 2 3	UEPRX UEPRX UEPRX UEPRX UEPRX UEPRX UEPRX UEPRX UEPRX	UEPLX UEPLX UEPLX UEPLX UEPRC UEPRC UEPRO UEPAP	27.54 33.73 42.27 13.54 19.73 28.27 14 14	90 90 90	90 90 90				19.99				
	2-WIRE VOICE GRADE LOOP WITH 2-WIRE LINE PORT (RES)  UNE Port/Loop Combination Rates  2-Wire VG Loop/Port Combo - Zone 2-Wire VG Loop/Port Combo - Zone : 2-Wire VG Loop/Port Combo - Zone : 2-Wire VG Loop/Port Combo - Zone :  UNE Loop Rates  2-Wire Voice Grade Loop (SL1) - Zone 2-Wire Voice Grade Loop (SL1) - Zone 2-Wire Voice Grade Loop (SL1) - Zone 2-Wire Voice Grade Loop (SL1) - Zone 2-Wire voice Grade Line Port (Res)  2-Wire voice unbundled port - residenc  2-Wire voice unbundled port with Caller ID - re  2-Wire voice unbundled port outgoing only - re 2-Wire voice unbundled port outgoing only - re 2-Wire voice unbundled port outgoing only - re 2-Wire voice unbundled port outgoing only - re 1-Wire voice unbundled port outgoing only - re 2-Wire voice unbundled port outgoing only - re 1-Wire voice unbundled port outgoing only - re		1 2 3	UEPRX UEPRX UEPRX UEPRX UEPRX UEPRX UEPRX UEPRX UEPRX UEPRX	UEPLX UEPLX UEPLX UEPLX UEPRC UEPRC UEPRO UEPAP	27.54 33.73 42.27 13.54 19.73 28.27 14 14 14 14	90 90 90 90	90 90 90 90				19.99				
	2-WIRE VOICE GRADE LOOP WITH 2-WIRE LINE PORT (RES)  UNE Port/Loop Combination Rates  2-Wire VG Loop/Port Combo - Zone 2-Wire VG Loop/Port Combo - Zone : 2-Wire VG Loop/Port Combo - Zone : 2-Wire VG Loop/Port Combo - Zone :  UNE Loop Rates  2-Wire Voice Grade Loop (SL1) - Zone 2-Wire Voice Grade Loop (SL1) - Zone 2-Wire Voice Grade Loop (SL1) - Zone 2-Wire Voice Grade Loop (SL1) - Zone 2-Wire Voice Grade Loop (SL1) - Zone 2-Wire voice unbundled port - residenc  2-Wire voice unbundled port with Caller ID - re  2-Wire voice unbundled port outgoing only - re 2-Wire voice unbundled port outgoing only - re 2-Wire voice unbundled res, low usage line port with Caller ID (LUI  LOCAL NUMBER PORTABILITY  Local Number Portability (1 per port  FEATURES  All Features Offerex		1 2 3	UEPRX UEPRX UEPRX UEPRX UEPRX UEPRX UEPRX UEPRX UEPRX UEPRX	UEPLX UEPLX UEPLX UEPLX UEPRC UEPRC UEPRO UEPAP	27.54 33.73 42.27 13.54 19.73 28.27 14 14 14 14	90 90 90 90 90	90 90 90 90				19.99				
	2-WIRE VOICE GRADE LOOP WITH 2-WIRE LINE PORT (RES)  UNE Port/Loop Combination Rates  2-Wire VG Loop/Port Combo - Zone 2-Wire VG Loop/Port Combo - Zone : 2-Wire VG Loop/Port Combo - Zone : 2-Wire VG Loop/Port Combo - Zone :  UNE Loop Rates  2-Wire Voice Grade Loop (SL1) - Zone 2-Wire Voice Grade Loop (SL1) - Zone 2-Wire Voice Grade Loop (SL1) - Zone 2-Wire Voice Grade Loop (SL1) - Zone 2-Wire voice Grade Line Port (Res)  2-Wire voice unbundled port - residenc  2-Wire voice unbundled port with Caller ID - re  2-Wire voice unbundled port outgoing only - re 2-Wire voice unbundled port outgoing only - re 2-Wire voice unbundled port outgoing only - re 2-Wire voice unbundled port outgoing only - re 1-Wire voice unbundled port outgoing only - re 2-Wire voice unbundled port outgoing only - re 1-Wire voice unbundled port outgoing only - re		1 2 3	UEPRX UEPRX UEPRX UEPRX UEPRX UEPRX UEPRX UEPRX UEPRX UEPRX	UEPLX UEPLX UEPLX UEPLX UEPRC UEPRC UEPRO UEPAP	27.54 33.73 42.27 13.54 19.73 28.27 14 14 14 14	90 90 90 90	90 90 90 90				19.99				
	2-WIRE VOICE GRADE LOOP WITH 2-WIRE LINE PORT (RES)  UNE Port/Loop Combination Rates  2-Wire VG Loop/Port Combo - Zone 2-Wire VG Loop/Port Combo - Zone : 2-Wire VG Loop/Port Combo - Zone : 2-Wire VG Loop/Port Combo - Zone :  UNE Loop Rates  2-Wire Voice Grade Loop (SL1) - Zone 2-Wire Voice Grade Loop (SL1) - Zone 2-Wire Voice Grade Loop (SL1) - Zone 2-Wire Voice Grade Loop (SL1) - Zone 2-Wire Voice Grade Loop (SL1) - Zone 2-Wire voice unbundled port - residenc  2-Wire voice unbundled port with Caller ID - re  2-Wire voice unbundled port outgoing only - re 2-Wire voice unbundled port outgoing only - re 2-Wire voice unbundled res, low usage line port with Caller ID (LUI  LOCAL NUMBER PORTABILITY  Local Number Portability (1 per port  FEATURES  All Features Offerex		1 2 3	UEPRX UEPRX UEPRX UEPRX UEPRX UEPRX UEPRX UEPRX UEPRX UEPRX	UEPLX UEPLX UEPLX UEPLX UEPRC UEPRC UEPRO UEPAP	27.54 33.73 42.27 13.54 19.73 28.27 14 14 14 14	90 90 90 90 90	90 90 90 90				19.99				
	2-WIRE VOICE GRADE LOOP WITH 2-WIRE LINE PORT (RES)  UNE Port/Loop Combination Rates  2-Wire VG Loop/Port Combo - Zone  2-Wire VG Loop/Port Combo - Zone :  2-Wire VG Loop/Port Combo - Zone :  2-Wire VG Loop/Port Combo - Zone :  2-Wire Voice Grade Loop (SL1) - Zone  2-Wire Voice Grade Loop (SL1) - Zone  2-Wire Voice Grade Loop (SL1) - Zone  2-Wire Voice Grade Loop (SL1) - Zone  2-Wire Voice Grade Loop (SL1) - Zone  2-Wire voice unbundled port residenc  2-Wire voice unbundled port with Caller ID - re  2-Wire voice unbundled port outgoing only - re  2-Wire voice unbundled port outgoing only - re  2-Wire voice unbundled port outgoing only - re  2-Wire voice unbundled port outgoing only - re  2-Wire voice unbundled port outgoing only - re  2-Wire voice unbundled port outgoing only - re  2-Wire voice unbundled port outgoing only - re  2-Wire voice unbundled port outgoing only - re  3-Wire voice Grade Loop view outgoing only - re  3-Wire voice unbundled port outgoing only - re  3-Wire voice outgoing only - re  3-Wire voice outgoing only - re  3-Wire voice outgoing only - re  3-Wire voice outgoing only - re  3-Wire voice outgoing only - re  3-Wire voice outgoing only - re  3-Wire voice outgoing only - re  3-Wire voice outgoing only - re  3-Wire voice outgoing only - re  3-Wire voice outgoing only - re  3-Wire voice outgoing only - re  3-Wire voice outgoing onl		1 2 3	UEPRX UEPRX UEPRX UEPRX UEPRX UEPRX UEPRX UEPRX UEPRX UEPRX	UEPLX UEPLX UEPLX UEPLX UEPRC UEPRC UEPRO UEPAP	27.54 33.73 42.27 13.54 19.73 28.27 14 14 14 14	90 90 90 90 90	90 90 90 90				19.99				
	2-WIRE VOICE GRADE LOOP WITH 2-WIRE LINE PORT (RES)  UNE Port/Loop Combination Rates  2-Wire VG Loop/Port Combo - Zone 2-Wire VG Loop/Port Combo - Zone: 2-Wire VG Loop/Port Combo - Zone: 2-Wire VG Loop/Port Combo - Zone:  UNE Loop Rates 2-Wire Voice Grade Loop (SL1) - Zone 2-Wire Voice Grade Loop (SL1) - Zone 2-Wire Voice Grade Loop (SL1) - Zone 2-Wire Voice Grade Loop (SL1) - Zone 2-Wire voice unbundled port - residenc 2-Wire voice unbundled port outgoing only - re 2-Wire voice unbundled port outgoing only - re 2-Wire voice unbundled port outgoing only - re 2-Wire voice unbundled port outgoing only - re 2-Wire voice unbundled port outgoing only - re 3-Wire voice unbundled port outgoing only - re 2-Wire voice unbundled port outgoing only - re 3-Wire voice outgoing only - re 3-Wire voice of ade Loop Vire Voice only - re 3-Wire voice of ade Loop Vire Voice only - re 3-Wire voice of ade Loop Vire Voice only - re 3-Wire voice of ade Loop Vire Voice only - re 3-Wire voice of ade Loop Vire Voice only -		1 1 2 3 3 3 3 3 3 3 3 3 3 3 3 3 3 3 3 3	UEPRX UEPRX UEPRX UEPRX UEPRX UEPRX UEPRX UEPRX UEPRX UEPRX	UEPLX UEPLX UEPLX UEPLX UEPRC UEPRC UEPRO UEPAP	27.54 33.73 42.27 13.54 19.73 28.27 14 14 14 14 0.35	90 90 90 90 90	90 90 90 90				19.99				
	2-WIRE VOICE GRADE LOOP WITH 2-WIRE LINE PORT (RES)  UNE Port/Loop Combination Rates  2-Wire VG Loop/Port Combo - Zone 2-Wire VG Loop/Port Combo - Zone : 2-Wire VG Loop/Port Combo - Zone : 2-Wire VG Loop/Port Combo - Zone : 2-Wire Voice Grade Loop (SL1) - Zone 2-Wire Voice Grade Loop (SL1) - Zone 2-Wire Voice Grade Loop (SL1) - Zone 2-Wire Voice Grade Loop (SL1) - Zone 2-Wire voice Grade Loop (SL1) - Zone 2-Wire voice unbundled port - residenc 2-Wire voice unbundled port with Caller ID - re 2-Wire voice unbundled port outgoing only - re 2-Wire voice unbundled port outgoing only - re 2-Wire voice unbundled port with Caller ID (LUI  LOCAL NUMBER PORTABILITY Local Number Portability (1 per port  FEATURES All Features Offerex  ADDITIONAL NRCs NRC - 2-Wire Voice Grade Loop/Line Port Combination - Subseque 2-WIRE VOICE GRADE LOOP WITH 2-WIRE LINE PORT (BUS)  UNE Port/Loop Combination Rates 2-Wire Volce DoryPort Combo - Zone		1 1 2 3 3 3 3 3 3 3 3 3 3 3 3 3 3 3 3 3	UEPRX UEPRX UEPRX UEPRX UEPRX UEPRX UEPRX UEPRX UEPRX UEPRX	UEPLX UEPLX UEPLX UEPLX UEPRC UEPRC UEPRO UEPAP	27.54 33.73 42.27 13.54 19.73 28.27 14 14 14 14 0.35	90 90 90 90 90	90 90 90 90				19.99				
	2-WIRE VOICE GRADE LOOP WITH 2-WIRE LINE PORT (RES)  UNE Port/Loop Combination Rates  2-Wire VG Loop/Port Combo - Zone 2-Wire VG Loop/Port Combo - Zone: 2-Wire VG Loop/Port Combo - Zone: 2-Wire VG Loop/Port Combo - Zone:  UNE Loop Rates 2-Wire Voice Grade Loop (SL1) - Zone 2-Wire Voice Grade Loop (SL1) - Zone 2-Wire Voice Grade Loop (SL1) - Zone 2-Wire Voice Grade Loop (SL1) - Zone 2-Wire voice unbundled port - residenc 2-Wire voice unbundled port outgoing only - re 2-Wire voice unbundled port outgoing only - re 2-Wire voice unbundled port outgoing only - re 2-Wire voice unbundled port outgoing only - re 2-Wire voice unbundled port outgoing only - re 3-Wire voice unbundled port outgoing only - re 2-Wire voice unbundled port outgoing only - re 3-Wire voice outgoing only - re 3-Wire voice of ade Loop Vire Voice only - re 3-Wire voice of ade Loop Vire Voice only - re 3-Wire voice of ade Loop Vire Voice only - re 3-Wire voice of ade Loop Vire Voice only - re 3-Wire voice of ade Loop Vire Voice only -		1 1 2 3 3 3 3 3 3 3 3 3 3 3 3 3 3 3 3 3	UEPRX UEPRX UEPRX UEPRX UEPRX UEPRX UEPRX UEPRX UEPRX UEPRX	UEPLX UEPLX UEPLX UEPLX UEPRC UEPRC UEPRO UEPAP	27.54 33.73 42.27 13.54 19.73 28.27 14 14 14 14 0.35	90 90 90 90 90	90 90 90 90				19.99				
	2-WIRE VOICE GRADE LOOP WITH 2-WIRE LINE PORT (RES)  UNE Port/Loop Combination Rates  2-Wire VG Loop/Port Combo - Zone  2-Wire VG Loop/Port Combo - Zone :  2-Wire VG Loop/Port Combo - Zone :  2-Wire VG Loop/Port Combo - Zone :  2-Wire Voice Grade Loop (SL1) - Zone  2-Wire Voice Grade Loop (SL1) - Zone  2-Wire Voice Grade Loop (SL1) - Zone  2-Wire Voice Grade Loop (SL1) - Zone  2-Wire Voice Grade Loop (SL1) - Zone  2-Wire voice unbundled port - residenc  2-Wire voice unbundled port outgoing only - re  2-Wire voice unbundled port outgoing only - re  2-Wire voice unbundled port outgoing only - re  2-Wire voice unbundled port outgoing only - re  2-Wire voice unbundled port outgoing only - re  2-Wire voice unbundled port outgoing only - re  3-Wire	1 2 3 3 3 3 3 3 3 3 3 3 3 3 3 3 3 3 3 3	UEPRX UEPRX UEPRX UEPRX UEPRX UEPRX UEPRX UEPRX UEPRX UEPRX	UEPLX UEPLX UEPLX UEPLX UEPRC UEPRC UEPRO UEPAP	27.54 33.73 42.27 13.54 19.73 28.27 14 14 14 10.35	90 90 90 90 90	90 90 90 90				19.99					
	2-WIRE VOICE GRADE LOOP WITH 2-WIRE LINE PORT (RES)  UNE Port/Loop Combination Rates  2-Wire VG Loop/Port Combo - Zone 2-Wire VG Loop/Port Combo - Zone : 2-Wire VG Loop/Port Combo - Zone : 2-Wire VG Loop/Port Combo - Zone :  UNE Loop Rates  2-Wire Voice Grade Loop (SL1) - Zone 2-Wire Voice Grade Loop (SL1) - Zone 2-Wire Voice Grade Loop (SL1) - Zone 2-Wire Voice Grade Loop (SL1) - Zone 2-Wire voice Grade Loop (SL1) - Zone 2-Wire voice unbundled port - residenc 2-Wire voice unbundled port with Caller ID - re 2-Wire voice unbundled port outgoing only - re 2-Wire voice unbundled port outgoing only - re 2-Wire voice unbundled port outgoing only - re 2-Wire voice unbundled port outgoing only - re 2-Wire voice unbundled port outgoing only - re 2-Wire voice unbundled port outgoing only - re 3-Wire voice unbundled port outgoing only - re 4-Wire voice unbundled port o		1 2 3 3 3 3 3 3 3 3 3 3 3 3 3 3 3 3 3 3	UEPRX UEPRX UEPRX UEPRX UEPRX UEPRX UEPRX UEPRX UEPRX UEPRX	UEPLX UEPLX UEPLX UEPLX UEPRC UEPRC UEPRO UEPAP	27.54 33.73 42.27 13.54 19.73 28.27 14 14 14 10.35	90 90 90 90 90	90 90 90 90				19.99				

#### Unbundled Network Elements KENTUCKY

2	2-Wire Voice Grade Loop (SL1) - Zone 2-Wire Voice Grade Loop (SL1) - Zone	3	UEPBX UEPBX	UEPLX	19.73 28.27								
2 Wire Veine	Grade Line Port (Bus)	-								<del></del>		1	
	2-Wire voice unbundled port without Caller ID - bu	-+-+	UEPBX	UEPBL	14	90	90		19.99	<del>                                     </del>	+		
	2-Wile Voice dribunded port without Caller 15 - 50		OLI DX	OLFBL	14	90	30		13.33		+		
2	2-Wire voice unbundled port with Caller + E484 ID - bu		UEPBX	UEPBC	14	90	90		19.99	1			
2	2-Wire voice unbundled port outgoing only - bu	$\longrightarrow$	UEPBX	UEPBO	14	90	90		19.99	<b></b>			
LOCAL NUME	BER PORTABILITY	$\longrightarrow$											
	Local Number Portability (1 per port	$\rightarrow$	UEPBX	LNPCX	0.35					<del>                                     </del>	+		
	Local Number Fortability (1 per por		OLI DX	LINITOX	0.55						+		
FEATURES													
NONRECURR	RING CHARGES - CURRENTLY COMBINED												
ADDITIONAL	NDO:	$\longrightarrow$								<del>                                     </del>	+		
ADDITIONAL	NRC - 2-Wire Voice Grade Loop/Line Port Combination - Subseque	$\rightarrow$	UEPBX	USAS2		0	0			<del></del>	+		
IN	NRC - 2-Wire Voice Grade Loop/Line Port Combination - Subseque	-+-+	UEPBA	USASZ		U	U				+		
2-WIRE VOICE	E GRADE LOOP WITH 2-WIRE LINE PORT (RES - PBX)										+		
	(1.2.1.1.1.1.1.1.1.1.1.1.1.1.1.1.1.1.1.1												
	op Combination Rates												
	2-Wire VG Loop/Port Combo - Zone	1			27.54								
2	2-Wire VG Loop/Port Combo - Zone :	2			33.73	1				<del></del>	+		-
2	2-Wire VG Loop/Port Combo - Zone :	3			42.27	<del> </del>					+		-
UNE Loop Ra	ates	+++				<b> </b>					+	1	+
	2-Wire Voice Grade Loop (SL1) - Zone	1	UEPRG	UEPLX	13.54	<b> </b>					+		
2	2-Wire Voice Grade Loop (SL1) - Zone	2	UEPRG	UEPLX	19.73								╧
2	2-Wire Voice Grade Loop (SL1) - Zone	3	UEPRG	UEPLX	28.27								
										<b></b>			
2-Wire Voice	Grade Line Port Rates (RES - PBX)												
	Nine VC Hebrardiad Combination C Way DDV Trust Day		UEPRG	UEPRD	4.4	00	00		40.00				
2	2-Wire VG Unbundled Combination 2-Way PBX Trunk Port - Re	$\rightarrow$	UEPRG	UEPRD	14	90	90		19.99	<del>                                     </del>	+		
LOCAL NUME	BER PORTABILITY										+		
	ocal Number Portability (1 per port		UEPRG	LNPCP	3.15								
FEATURES										<b></b>			
NONDEGUED	RING CHARGES - CURRENTLY COMBINED	$\longrightarrow$								<del> </del>	4		
NONKECUKK	RING CHARGES - CURRENTLY COMBINED	$\rightarrow$								<del></del>	+		
ADDITIONAL	NRCs	$\rightarrow$									+		
	2 Wire Loop/Line Side Port Combination - Non feature - Subsequent Activity-										1		
N	Nonrecurring					0	0			1			
P	PBX Subsequent Activity - Change/Rearrange Multiline Hunt Grou					14.64	14.64		19.99				
		$\longrightarrow$								<del> </del>	4		
2-WIRE VOICE	E GRADE LOOP WITH 2-WIRE LINE PORT (BUS - PBX)	$\longrightarrow$											
LINE Port/Loo	op Combination Rates	$\rightarrow$								<del>                                     </del>	+		
	2-Wire VG Loop/Port Combo - Zone	1			27.54						+		
2	2-Wire VG Loop/Port Combo - Zone :	2			33.73								
2	2-Wire VG Loop/Port Combo - Zone	3			42.27								
UNE Loop Ra		$\rightarrow$	HEDDY	LIEDLY	10.51					<del>                                     </del>	+		
	2-Wire Voice Grade Loop (SL1) - Zone 2-Wire Voice Grade Loop (SL1) - Zone	1 2	UEPPX UEPPX	UEPLX	13.54 19.73						+	1	
2	2-Wire Voice Grade Loop (SL1) - Zone 2-Wire Voice Grade Loop (SL1) - Zone	3	UEPPX	UEPLX	28.27	<del> </del>				<b>—</b>	+		+
		-   -	02	02. 2.	LUILI						1		
2-Wire Voice	Grade Line Port Rates (BUS - PBX)												
				1									
L	Line Side Unbundled Combination 2-Way PBX Trunk Port - Bu	$\longrightarrow$	UEPPX	UEPPC	14	90	90		19.99		4		
	Line Side Unbundled Outward PBX Trunk Port - Bu		UEPPX	UEPPO	14	90	90		19.99	1			
	Line Side Unbundled Outward PBX Trunk Port - Bu	-+-+	UEPPX	UEPPO UEPP1	14	90	90		19.99	<del>                                     </del>	+	1	+
2	2-Wire Voice Unbundled PBX LD Terminal Port	-+	UEPPX	UEPLD	14	90	90		19.99		+		
	2-Wire Voice Unbundled 2-Way Combination PBX Usage Pc		UEPPX	UEPXA	14	90	90		19.99		+		1
	2-Wire Voice Unbundled PBX Toll Terminal Hotel Por		UEPPX	UEPXB	14	90	90		19.99		1		
										I			
2	2-Wire Voice Unbundled PBX LD DDD Terminals Po	$\longrightarrow$	UEPPX	UEPXC	14	90	90		19.99		4		
	Wire Vales Helmadled DDV I D Terminal Co. 2011 1 1 1 D		HEDDY	LIEDVO	4.4		00		40.00	1			
	2-Wire Voice Unbundled PBX LD Terminal Switchboard Pc 2-Wire Voice Unbundled PBX LD Terminal Switchboard IDD Capable Pc	++	UEPPX UEPPX	UEPXD UEPXE	14 14	90 90	90 90		19.99 19.99	<del>                                     </del>	+		+
	2-Wire Voice Unbundled PBX LD Terminal Switchboard IDD Capable Pt 2-Wire Voice Unbundled 2-Way PBX Kentucky Room Area Calling Port without LL	++	UEPPX	UEPXE	14	90	90		19.99	<b>—</b>	+		+
2.			JEI I A	OLI AI		50	30		. 5.55		+		+
2													
2	2-Wire Voice Unbundled PBX Kentucky LUD Area Calling Pc 2-Wire Voice Unbundled PBX Kentucky Premium Calling Pc		UEPPX	UEPXG	14	90	90 90		19.99				

#### Unbundled Network Elements KENTUCKY

	2-Wire Voice Unbundled 2-Way Kentucky Area Calling Port without LU	UEPPX	UEPXJ	14	90	90		19	9.99			1	4
	2-Wire Voice Unbundled 2-Way PBX Hotel/Hospital Economy Administrative Calling												
	Port	UEPPX	UEPXL	14	90	90		19	9.99				4
	2-Wire Voice Unbundled 2-Way PBX Hotel/Hospital Economy Room Calling P	UEPPX	UEPXM	14	90	90		10	9.99				
	2-Wire Voice Unbundled 1-Way Outgoing PBX Hotel/Hospital Discount Room Calling	UEFFX	UEFAIVI	14	90	90		- 18	9.99				-
	Port	UEPPX	UEPXO	14	90	90		10	9.99				
	2-Wire Voice Unbundled 1-Way Outgoing PBX Measured Po	UEPPX	UEPXS	14	90	90			9.99				-
	2-Wire voice Unbundled 1-Way Outgoing PBX Measured Po	UEPPX	UEPAS	14	90	90		18	1.99				-
LOCAL NUM	MBER PORTABILITY												-
LOCAL NON	Local Number Portability (1 per port	UEPPX	LNPCP	3.15									-
	Local Number Fortability (1 per pon	UEFFX	LINECE	3.13									-
FEATURES													-
													Т
NONRECUR	RRING CHARGES - CURRENTLY COMBINED												
													4
ADDITIONAL					_	_							4
	2-Wire Voice Grade Loop/ Line Port Combination - Subseque	UEPPX	USAS2		0	0							_
	2 Wire Loop/Line Side Port Combination - Non feature - Subsequent Activity-												
	Nonrecurring PBX Subsequent Activity - Change/Rearrange Multiline Hunt Grou				0 14.64	0 14.64		46	9.99			1	_
	PBX Subsequent Activity - Change/Rearrange Multiline Hunt Grot				14.64	14.64		18	9.99				-
2-WIRE VOI	CE GRADE LOOP WITH 2-WIRE ANALOG LINE COIN PORT												-
													П
	oop Combination Rates												٦
	2-Wire VG Coin Port/Loop Combo – Zone 1			27.54									
	2-Wire VG Coin Port/Loop Combo – Zone 2			33.73									
	2-Wire VG Coin Port/Loop Combo – Zone 3			42.27									П
													_
UNE Loop R	Rates												Т
	2-Wire Voice Grade Loop (SL1) - Zone	UEPCO	UEPLX	13.54									_
	2-Wire Voice Grade Loop (SL1) - Zone	UEPCO	UEPLX	19.73									$\neg$
	2-Wire Voice Grade Loop (SL1) - Zone	UEPCO	UEPLX	28.27									Т
	e Grade Line Port Rates (Coin)												
	2-Wire Coin 2-Way without Operator Screening and without Blocking (AL, KY, LA, MS)												
		UEPCO	UEPRF	14	90	90		19	9.99				
	2-Wire Coin 2-Way with Operator Screening (AL, KY)	UEPCO	UEPRE	14	90	90			19.99				
	2-Wire Coin 2-Way with Operator Screening and Blocking: 011, 900/976, 1+DDD (AL,												
	KY, LA, MS, SC)	UEPCO	UEPRA	14	90	90		19	9.99				
	2-Wire Coin 2-Way with Operator Screening and 011 Blocking (KY)	UEPCO	UEPKA	14	90	90				33.67	7.88		
	2-Wire Coin 2-Way with Operator Screening & Blocking: 900/976, 1+DDD, 011+, &												٦
	Local (AL, KY, LA, MS)	UEPCO	UEPCD	14	90	90			9.99				
	2-Wire Coin Outward without Blocking and without Operator Screening (KY, LA, MS)	UEPCO	UEPRN	14	90	90			9.99				
	2-Wire Coin Outward with Operator Screening and 011Blocking (GA, KY, MS)	UEPCO	UEPRJ	14	90	90		19	9.99				
	2-Wire Coin Outward with Operator Screening and Blocking: 011, 900/976, 1+DDD (AL,												٦
	KY, LA, MS)	UEPCO	UEPRH	14	90	90		19	9.99				
	2-Wire Coin Outward Operator Screening & Blocking: 900/976, 1+DDD, 011+, & Loca								T				Ī
	(AL, KY, LA, MS)	UEPCO	UEPCN	14	90	90		19	9.99				
				·									_]
LOCAL NUM	MBER PORTABILITY								-			-	-
	Local Number Portability (1 per port	UEPCO	LNPCX	0.35			 -						-
	Local Number Fortability (1 per por	UEPCO	LINPUX	0.35									۲
	RRING CHARGES - CURRENTLY COMBINED		+										٦
ADDITIONAL	L NRCs												П
	2-Wire Voice Grade Loop/ Line Port Combination - Subseque	UEPCO	USAS2		0	0							

# SECOND AMENDMENT TO THE INTERCONNECTION AGREEMENT BETWEEN TCG OHIO

# AND BELLSOUTH TELECOMMUNICATIONS, INC. FOR THE STATE OF KENTUCKY DATED JULY 20, 2001

Pursuant to this Agreement, ("Amendment") TCG Ohio ("TCG") and BellSouth Telecommunications, Inc. ("BellSouth"), hereinafter referred to collectively as the "Parties," hereby agree to amend that certain Interconnection Agreement between the Parties dated July 20, 2001 ("Interconnection Agreement").

NOW THEREFORE, in consideration of the mutual provisions contained herein and other good and valuable consideration, the receipt and sufficiency of which are hereby acknowledged, the Parties hereby covenant and agree as follows:

Pursuant to this Amendment, the Parties hereby agree to amend the Interconnection Agreement to reflect the following:

- 1. The Parties agree to delete Section 5.3 of Attachment 3 in its entirety and replace it with the provisions set forth in Exhibit 1 of this Amendment, attached hereto and incorporated herein by this reference.
- 2. The Parties agree to delete Exhibit A of Attachment 3 in its entirety and replace it with a new Exhibit A, set forth in Exhibit 2 of this Amendment, attached hereto and incorporated herein by this reference.
- 3. The Parties agree to delete Section 3.7.4 of Attachment 2 in its entirety and replace it with the following provision:
  - 3.7.4 TCG or BellSouth ("Petitioner") shall notify the other Party ("Respondent") in writing via TCG's Local Services and Access Management ("LSAM") Group or BellSouth's TCG Account Team ("Account Team") of the needed areas of improvement and any proposed changes to the current hot cut process provided for in the Interconnection Agreement ("Agreement").

- 3.7.4.1 The Respondent shall submit a written response to Petitioner within fifteen (15) calendar days of the requested change.
- 3.7.4.2 Upon receipt of the response, Petitioner shall either:
  - 3.7.4.2.1 schedule a meeting between representatives of each party with authority to identify areas of improvement and, if applicable, to develop and implement process changes resulting from such mutual cooperation; or
  - 3.7.4.2.2 accept all proposed changes by Respondent, if any, and notify Respondent with a written response within seven (7) calendar days that the changes, if any, will be accepted.
- 3.7.4.3 If Section 3.7.4.2.1 is implemented, the Parties agree to negotiate the requested change in good faith within ninety (90) calendar days of the day Petitioner requested the proposed change.
- 3.7.4.4 A mutually agreed upon process under either Section 3.7.4.2.1 or Section 3.7.4.2.2 shall be implemented upon a mutually agreed upon timeframe.
- 3.7.4.5 Should the Parties be unable to agree on a mutually acceptable change to the process and or an agreeable date to implement such change within one hundred and twenty (120) days of the day Petitioner requested the proposed change, the Parties agree to resolve any disputes in accordance with the dispute resolution process provided in Section 16 of the General Terms and Conditions of this Agreement.
- 3.7.4.6 At no such time, shall either Party waive any rights that it may have with respect to the Agreement in its entirety.
- 3.7.4.7 Nothing in this Process Improvement Plan is deemed to amend or modify any other terms in the Interconnection Agreement.

- 4. The Parties agree to add provisions consistent with the FCC's 4th Report and Order, dated August 8, 2000, to delete Attachment 4 –Collocation and replace in its entirety with a new Attachment 4 –Collocation, attached hereto as Exhibit 3 and incorporated herein by reference. Except as otherwise set forth herein, the original Exhibits to Attachment 4 are unaffected by this Amendment and shall remain in full force and effect.
- 5. The Parties further agree to make the following revisions to Attachment 4-Collocation Rates Exhibit B, attached herein as Exhibit 4:
  - A. Delete the Co-Carrier cross connect rates and replace it with the rates set forth in Exhibit 4 to this Amendment, attached hereto and incorporated herein by reference.
  - B. Delete the USOC description and abbreviation of PE1PL for -48V DC power and replace with the new USOC description and abbreviation of PE1FJ for the –48V DC power as set forth in Exhibit 4 to this Amendment, attached hereto and incorporated herein by reference.
  - C. Delete the USOC description and abbreviation of XXXX for -48V DC power and replace with the new USOC description and abbreviation of PE1PL for the –48V DC power as set forth in Exhibit 4 to this Amendment, attached hereto and incorporated herein by reference.
- 6. All of the other provisions of the Interconnection Agreement, dated July 20, 2001, shall remain in full force and effect.
- 7. Either or both of the Parties is authorized to submit this Amendment to the respective Public Service Commission for approval subject to Section 252(e) of the Federal Telecommunications Act of 1996.

IN WITNESS WHEREOF, the Parties hereto have caused this Amendment to be executed by their respective duly authorized representatives on the date indicated below.

TCG Ohio	BellSouth Telecommunications, Inc.
Ву:	By:
Name:	Name:
Title:	Title:
Date:	Date:

#### Exhibit 1

#### 5.3 Interconnection Compensation

### 5.3.1 Intercarrier Compensation for Call Transport and Termination of Local and ISP-bound Traffic

- 5.3.1.1 The Parties agree to apply a "LATAwide" local concept to this Attachment 3, meaning that traffic that has traditionally been treated as intraLATA toll traffic will now be treated as local for intercarrier compensation purposes, except for those calls that are originated or terminated through switched access arrangements as established by the State Commission or FCC. Nothing in this Agreement shall be construed in any way to constrain either Party's choices regarding the size of the local calling areas that it may establish for its end users.
- 5.3.1.2 The Parties recognize and agree that the compensation for the transport and termination of Local Traffic is intended to allow each Party to recover costs associated with such traffic. The Parties recognize and agree that such compensation will not be billed and shall not be paid for calls where a Party sets up a call, or colludes with a third party to set up a call, to the other Party's network for the purpose of receiving reciprocal compensation, and not for the purposes of providing a telecommunications service to an end user.
- 5.3.2 ISP-bound Traffic is defined as calls to an information service provider or Internet service provider ("ISP") that are dialed by using a local dialing pattern (7 or 10 digits) by a calling party in one LATA to an ISP server or modem in the same LATA and is a subset of "information access". Information access is defined as the provision of specialized exchange telecommunications services in connection with the origination, termination, transmission, switching, forwarding or routing of telecommunications traffic to or from the facilities of a provider of information services. ISP-bound Traffic is not Local Traffic or IP Telephony as set forth in 5.3.10 of this agreement, subject to reciprocal compensation, but instead is information access traffic subject to the FCC's jurisdiction. Notwithstanding the definitions of Local Traffic and ISP-bound traffic above, and pursuant to the FCC's Order on Remand and Report and Order in CC Docket 99-68 released April 27, 2001 ("ISP Order on Remand"), BellSouth and TCG agree to the rebuttable presumption that all combined circuit switched Local and ISP-bound Traffic delivered to BellSouth or TCG that exceeds a 3:1 ratio of terminating to originating traffic on a statewide basis shall be considered ISP-bound traffic for compensation purposes. BellSouth and TCG further agree to the rebuttable presumption that all combined circuit switched Local and ISP-bound Traffic delivered to BellSouth or TCG that does not exceed a 3:1 ratio of terminating to originating traffic on a statewide basis shall be considered Local Traffic for compensation purposes.

5.3.3	All Local and ISP Traffic that is exchanged pursuant to this Agreement shall be compensated as follows:
5.3.3.1	Commencing on July 1, 2001 and continuing until December 31, 2001, \$.0015 per minute of use.
5.3.3.2	Commencing on January 1, 2002 and continuing until June 30, 2003, \$.0010 per minute of use.
5.3.3.3	Commencing on July 1, 2003 and continuing until June 30, 2004, or until further FCC action (whichever is later), \$.0007 per minute of use.
5.3.3.4	No other per MOU charges shall apply to the carriage of Local and ISP Traffic by either Party for the other Party except as set forth above. Compensation for Transit Traffic shall be as set forth in Section 5.3.20.

- 5.3.4 The ability of either Party to collect a credit for intercarrier compensation paid for ISP Traffic, as described in section 5.3.5, following, shall be limited as follows based on "growth caps" on compensation for ISP Traffic ordered by the FCC. The Parties shall first determine the total number of minutes of use of ISP Traffic (as defined in this Agreement) terminated by one Party for the other Party for the three-month period commencing January 1, 2001 and ending March 31, 2001. The Parties shall then multiply this number of minutes by 4.4, and the resulting product shall be the terminating Party's "2001 ISP Annualized Traffic Cap." The total number of minutes of use of ISP Traffic for which one Party may receive compensation from the other Party during the period July 1, 2001 through December 31, 2001 shall equal 50% of that Party's 2001 ISP annualized traffic cap, due to the Parties' mid-year one-time The total number of minutes of use of ISP compensation payment. Traffic for which one Party may receive compensation from the other Party during the period January 1, 2002 through December 31, 2002 or for any calendar year thereafter shall equal 1.1 times that Party's 2001 ISP Annualized Traffic Cap.
- 5.3.5 For the period commencing July 1, 2001, each party will bill the other for all minutes of use specified in 5.3.3, above. The parties will meet in February 2002 on a trial basis to determine if annual meetings are sufficient for determining the number of ISP-bound minutes. If such trial proves successful, the parties will meet each succeeding February, thereafter, for the duration of this Agreement to determine the number of ISP-bound minutes and there will be no need to amend this Agreement. If the trial proves unsuccessful, no later than June 2002, the parties will develop a subsequent process and amend this Agreement Intercarrier Compensation paid for any ISP-bound minutes of use that exceeds the caps described in 5.3.4, above, will be credited to that party in the March bill. At this same meeting, the Parties will reach agreement on the ISP-bound minutes of use cap for the next time period.
- 5.3.6 For the purposes of this Attachment 3, Common (Shared) Transport is defined as the transport of one Party's traffic by the other Party over the other Party's common (shared) facilities between the other Party's tandem switch and end office switch and/or between the other Party's tandem switches.
- 5.3.7 For the purposes of this Attachment 3, Tandem Switching is defined as the function that establishes a communications path between two switching offices through a third switching office (the Tandem switch).
- 5.3.8 For the purposes of this Attachment 3, End Office Switching is defined as the function that establishes a communications path between the trunk side and line side of the End Office switch.
- 5.3.9 In the event that TCG elects to offer service within a LATA using a switch located in another LATA, TCG agrees to provide the transport for both

Parties' traffic between the remote TCG switch and a point (i.e., a facility point of presence) within the LATA in which TCG offers service. Such facility point of presence shall be deemed to be an TCG switch for the purposes of this Attachment.

5.3.10 Switched Access Traffic. Switched Access Traffic is defined as telephone calls requiring local transmission or switching services for the purpose of the origination or termination of Intrastate InterLATA and Interstate InterLATA traffic. Switched Access Traffic includes, but is not limited to, the following types of traffic: Feature Group A, Feature Group B, Feature Group D, toll free access (e.g., 800/877/888), 900 access, and their successors. Additionally, If BellSouth or TCG is the other Party's end user's presubscribed interexchange carrier or if an end user uses BellSouth or TCG as an interexchange carrier on a 101XXXX basis, BellSouth or TCG will charge the other Party the appropriate tariff charges for originating switched access services. The Parties have been unable to agree as to whether Voice over Internet Protocol ("VOIP") transmissions which cross local calling area boundaries constitute Switched Access Traffic. Notwithstanding the foregoing, and without waiving any rights with respect to either Party's position as to the jurisdictional nature of VOIP, the Parties agree to abide by any effective and applicable FCC rules and orders regarding the nature of such traffic and the compensation payable by the Parties for such traffic, if any; provided however, that any VOIP transmission which originates in one LATA and terminates in another LATA (i.e., the end-to-end points of the call), shall not be compensated as Local Traffic. This Section is interrelated to Section 5.3.1.1.

5.3.11 The Parties have been unable to agree as to the appropriate compensation for calls which originate in a LATA and terminate to a physical location outside of that LATA but to a number assigned to a rate center within that LATA. However, without prejudice to either Party's position concerning the application of reciprocal compensation or access charges to such traffic, the Parties agree for purposes of this Agreement only and subject to the Parties' agreement to the terms of Sections 5.3.1.1 and 5.3.3, and on an interim basis until the FCC issues an Order addressing this issue, neither Party shall bill the other reciprocal compensation, intercarrier compensation or switched access in connection with the exchange of any traffic as described in the first sentence of this paragraph. Once the FCC issues an Effective Order addressing this issue, the Parties agree to amend this Interconnection Agreement to comply with the Order on a prospective basis only within thirty (30) days of either Party's written request. No "true-up" shall be required in connection with such an Effective Order. Nothing in this Section 5.3.4 is intended to change the way that the Parties treat ISP-bound traffic in accordance with the FCC's ISP Order on Remand.

- 5.3.12 Billing Point of Interface Compensation. If BellSouth establishes a BPOI, TCG agrees to pay to BellSouth Interoffice Dedicated Transport and any associated Multiplexing for BellSouth to transport BellSouth's originated Local and ISP-bound Traffic over BellSouth facilities from the BPOI as described in Section 1.8.3 of this Attachment to the Physical Point of Interface. Such Interoffice Dedicated Transport shall be priced as set forth in Exhibit A. The Interoffice Dedicated Transport mileage shall be the airline mileage between the Vertical and Horizontal ("V&H") coordinates of the BPOI and the V&H coordinates of the BellSouth Point of Interface. The Interoffice Dedicated Transport charges for BPOI shall be billed based on the actual volume of traffic in increments of 8.9M minutes, which is a DS3 equivalent. BellSouth will not assess charges for an additional DS3 until the additional 8.9M-minute threshold is met.
- 5.3.13 <u>Charges for Trunks and Associated Dedicated Facilities.</u> Compensation for trunks and associated dedicated facilities shall be handled in accordance with Section 1.9-1.9.2 of this Attachment.
- 5.3.14 Percent Local Use. Each Party will report to the other a Percentage Local Usage ("PLU"). The application of the PLU will determine the amount of local minutes to be billed to the other Party. For purposes of developing the PLU, each Party shall consider every local call and every long distance call, excluding intermediary traffic. BellSouth shall report quarterly PLU factors to TCG. BellSouth will accept from TCG monthly PLU factors provided under the previous agreement until the third quarter of 2001, at which time TCG shall report quarterly PLU factors. BellSouth and TCG shall also provide a positive report updating the PLU. Detailed requirements associated with PLU reporting shall be as set forth in BellSouth's Standard Percent Local Use Reporting Platform for Interconnection Purchasers, as it is amended from time to time during this Agreement. Notwithstanding the foregoing, where the terminating company has message recording technology that identifies the traffic terminated, such information, in lieu of the PLU factor, shall at the company's option be utilized to determine the appropriate reciprocal compensation to be paid.
- 5.3.15

  Percent Local Facility. Each Party shall report to the other a PLF. The application of the PLF will determine the portion of switched dedicated transport to be billed per the local jurisdiction rates. The PLF shall be applied to multiplexing, local channel and interoffice channel switched dedicated transport utilized in the provision of local interconnection trunks. Each Party shall update its PLF on the first of January, April, July and October of the year and shall send it to the other Party to be received no later than thirty (30) calendar days after the first of each such month to be effective the first bill period the following month, respectively. Requirements associated with PLU and PLF calculation and reporting shall be as set forth in BellSouth's Percent Local Use/Percent Local Facility Reporting Guidebook, as it is amended from time to time.

- 5.3.16

  Percentage Interstate Usage. For combined interstate and intrastate TCG traffic terminated by BellSouth over the same facilities, TCG will be required to provide a projected Percentage Interstate Usage ("PIU") to BellSouth. All jurisdictional report requirements, rules and regulations for Interexchange Carriers specified in BellSouth's Intrastate Access Services Tariff will apply to TCG. After interstate and intrastate traffic percentages have been determined by use of PIU procedures, the PLU factor will be used for application and billing of local interconnection. Notwithstanding the foregoing, where the terminating company has message recording technology that identifies the traffic terminated, such information, in lieu of the PLU factor, shall at the company's option be utilized to determine the appropriate reciprocal compensation to be paid.
- 5.3.17 Audits. On thirty (30) days' written notice, each Party must provide the other the ability and opportunity to conduct an annual audit of the traffic reported. BellSouth and TCG shall retain records of call detail for a minimum of nine months from which a PLU and/or PIU can be ascertained. The audit shall be accomplished during normal business hours at an office designated by the Party being audited. Audit requests shall not be submitted more frequently than one (1) time per calendar year. Audits shall be performed by a mutually acceptable independent auditor paid for by the Party requesting the audit. The PLU and/or PIU shall be adjusted based upon the audit results and shall apply to the usage for the quarter the audit was completed, to the usage for the quarter prior to the completion of the audit, and to the usage for the two quarters following the completion of the audit. If, as a result of an audit, either Party is found to have overstated the PLU and/or PIU by twenty percentage points (20%) or more, that Party shall reimburse the auditing Party for the cost of the audit.
- 5.3.18 Compensation for 800 Traffic. Each Party shall compensate the other pursuant to the appropriate switched access charges, including the database query charge as set forth in the each Party's intrastate or interstate switched access tariffs.
- 5.3.19 Records for 8YY Billing. Each Party will provide to the other the appropriate records necessary for billing intraLATA 8YY customers. Records required for billing end users purchasing 8YY Services shall be provided pursuant to Attachment 6 of this Agreement, incorporated herein by this reference.
- 5.3.20 <u>Transit Traffic Service</u>. BellSouth shall provide tandem switching and transport services for TCG's transit traffic. Transit traffic is traffic originating on TCG's network that is switched and/or transported by BellSouth and delivered to a third party's network, or traffic originating on a third Party's network that is switched and/or transported by BellSouth and delivered to TCG's network. Transit traffic consists of local transit traffic and Switched Access transit traffic. Rates for local transit traffic

shall be the applicable call transport and termination charges as set forth in Exhibit A to this Attachment. Switched Access transit traffic shall be meet-point billed in accordance with the BellSouth Interstate or Intrastate Switched Access tariffs. Switched Access transit traffic presumes that TCG's end office is subtending the BellSouth Access Tandem for switched access traffic to and from TCG's end users utilizing BellSouth facilities, either by direct trunks with the IXC, or via the BellSouth Access Tandem. Billing associated with all transit traffic shall be pursuant to MECAB procedures. Wireless Type 1 traffic shall not be treated as transit traffic from a routing or billing perspective. Wireless Type 2A traffic shall not be treated as transit traffic from a routing or billing perspective until BellSouth and the Wireless carrier have the capability to properly meet-point-bill in accordance with Multiple Exchange Carrier Access Billing ("MECAB") guidelines. Transit traffic does not include traffic originating from or terminating to TCG end-users utilizing resold BellSouth services.

#### LOCAL INTERCONNECTION Kentucky

		RATES										OSS RATES						
																	Incremental	Incremental
		LOCAL INTERCONNECTION	Interim	Zone	BCS	USOC				Nonrecurring			Svc Order	Svc Order Submitted	Incremental Charge - Manual	Incremental Charge - Manual	Charge - Manual Svc Order vs.	Charge - Manual Svc Order vs.
								Nonre	curring		connect		Submitted Elec per LSR	Manually per LSR	Svc Order vs. Electronic-1st	Svc Order vs. Electronic-Add'l	Electronic-Disc	Electronic-Disc
CATEGORY	NOTES						Rec	First	Add'l	First	Add'I	Source	SOMEC	SOMAN	SOMAN	SOMAN	SOMAN	SOMAN
	LEGEND: CA-COMN	MISSION APPROVED; CE=COMMISSION EFFECTIVE; CF=CO	MPLIANCE	FILED; C	S=COST	STUDY; F=	FILED.											
LOCAL INTERC	ONNECTION (CA	LL TRANSPORT AND TERMINATION)									ļ							<u> </u>
EGGAL INTERC				<b>—</b> ——							ļ							
	COMPENSATION																	
		Single Rate for Local and ISP-bound Traffic (07/01/2001 - 12/31/2001)					\$0.0015000											
		Single Rate for Local and ISP-bound Traffic (01/01/2002 - 06/30/2003)					\$0.0010000											
		Single Rate for Local and ISP-bound Traffic (07/01/2003 - expiration of agreement)					\$0.0007000											
	COMPENSATION	I FOR TRANSIT AND MTA TRAFFIC					\$0.0007000											
		Tandem Switching Function Per MOU			OHD		\$0.0007555				T							
		Multiple Tandem Switching, per MOU (applies to intial																
		tandem only)			OHD		\$0.0007555				ļ							
		Tandem Intermediary Charge, per MOU*			OHD		\$0.001096				ļ							<u> </u>
		oplicable only to transit traffic and is applied in addition																
	to applicable switch	hing and/or interconnection charges.		-							-							
	TRUNK CHARGE										İ							
		Installation Trunk Side Service - per DS0			OHD	TPP++		\$334.09bk	\$57.12bk									
		Dedicated End Office Trunk Port Service-per DS0**			OHD	TDE0P	\$0.00											
		Dedicated End Office Trunk Port Service-per DS1**			0H1	TDE1P	\$0.00				ļ							
		Dedicated Tandem Trunk Port Service-per DS0**			OHD	TDW0P	\$0.00											
		Dedicated Tandem Trunk Port Service-per DS1**			OHIME	TDW1P	\$0.00											
	** This rate elemen	nt is recovered on a per MOU basis and is included in t	he End Offi					IOI I rate elem	ents		<b> </b>							
LOCAL INTERC	ONNECTION (TRA	ANSPORT)	no Ena Om	I Owner	illig and	random	Jwitoring, per iv	Tate elem	STRO									
	COMMON TRANS										ļ							<del></del>
		Common Transport - Per Mile, Per MOU		-	OHD		\$0.0000031				<del> </del>							<del></del>
		Common Transport - Facilities Termination Per MOU		L	OHD		\$0.000757				ļ	ļ						
	INTEROFFICE CH	HANNEL - DEDICATED TRANSPORT - VOICE GRA	DE															
		Interoffice Channel - Dedicated Transport - 2-Wire Voice Grade - Per Mile per month		ОН	IL OH1N	1L5NF	\$0.0118bk											
		Interoffice Channel - Dedicated Transport- 2- Wire																
		Voice Grade - Facility Termination per month		OH	IL OH1N	1L5NF	\$27.66bk	\$142.31bk				<u> </u>						
	INTEROFFICE CL	 		$\vdash \vdash$							<del> </del>						ļ	<del></del>
	IN I ENOFFICE OF	Interoffice Channel - Dedicated Transport - 56 kbps -	·	<del>                                     </del>								1						
		per mile per month		ОН	M OH1M	I 1L5NK	\$0.0118bk											
		Interoffice Channel - Dedicated Transport - 56 kbps - Facility Termination per month		ОН	M OH1N	I 1L5NK	\$29.51bk	\$114.36bk										
		Interoffice Channel - Dedicated Transport - 64 kbps - per mile per month				I 1L5NK	\$0.0118bk											
		Interoffice Channel - Dedicated Transport - 64 kbps - Facility Termination per month				I 1L5NK	\$29.51bk	\$114.36bk										
	INTEROFFICE CH	IANNEL - DEDICATED TRANSPORT - DS1 Interoffice Channel - Dedicated Channel - DS1 - Per																
		Mile per month		OH	11 OH1N	1L5NL	\$0.45bk				ļ							<u> </u>
		Interoffice Channel - Dedicated Tranport - DS1 - Facility Termination per month		ОН	11 OH1N	1L5NL	\$55.05bk	\$298.18bk			ļ							
	INTEROFFICE OF	HANNEL - DEDICATED TRANSPORT- DS3		<del>                                     </del>								<del> </del>						<del></del>
	IN I EKUFFICE CF	Interoffice Channel - Dedicated Transport - DS3 -																
		Per Mile per month Interoffice Channel - Dedicated Transport - DS3 -			I3 OH3N		\$5.10bk					1						
	l	Facility Termination per month		OH	I3 OH3N	1L5NM	\$1191.53bk	\$677.69bk		l	<u>                                     </u>	1	l			l	l	<u></u> '

#### LOCAL INTERCONNECTION Kentucky

		RATES OSS RATES																
	NOTES	LOCAL INTERCONNECTION	Interim	Zone	BCS	USOC					ecurring		Svc Order Submitted Elec	Svc Order Submitted Manually per	Incremental Charge - Manual Svc Order vs.	Incremental Charge - Manual Svc Order vs.	Incremental Charge - Manual Svc Order vs. Electronic-Disc	Svc Order vs. Electronic-Disc
CATEGORY							Rec	Nonre First	curring Add'l	Disc	onnect Add'l	Source	per LSR SOMEC	LSR	Electronic-1st SOMAN	Electronic-Add'l SOMAN	1st SOMAN	Add'I SOMAN
CATEGORT		│ MISSION APPROVED; CE=COMMISSION EFFECTIVE; CF=CO	MPLIANCE	FILED:	CS=COST S	STUDY: F=		FIRSt	Addi	FIFSt	Addi	Source	SOWEC	SUMAN	SOWAN	SOWAN	SOMAN	SOWAN
		EL - DEDICATED TRANSPORT			<b></b>							<b>_</b>						<del> </del>
		Local Channel - Dedicated - 2-Wire Voice Grade per month			OHL	TEFV2	\$18.16bk	\$459.37bk										
		Local Channel - Dedicated - 4-Wire Voice Grade per			OHL	TEFV4	\$20.12bk	\$461.18bk										
		Local Channel - Dedicated - DS1 per month			OH1	TEFHG	\$44.63bk	\$399.3bk				1						
		Local Channel - Dedicated - DS3 Facility																
		Termination per month(assumes 1 mile)		<u> </u>	OH3	TEFHJ	\$595.5bk	\$1141.54bk										
	LOCAL INTERCO	DNNECTION MID-SPAN MEET																
		service ride Mid-Span Meet, one-half the tariffed s	ervice Lo	cal Ch							<u> </u>							
	<u> </u>	Local Channel - Dedicated - DS1 per month			OH1MS		\$0.00	\$0.00			<u> </u>					ļ		
		Local Channel - Dedicated - DS3 per month			OH3MS	TEFHJ	\$0.00	\$0.00										ļJ
	MULTIPLEXERS																	
		Channelization - DS1 to DS0 Channel System		0	H1 OH1N	SATN1	\$139.65	\$103.14										
		DS3 to DS1 Channel System per month			OH3 OH3MS	SATNS	\$194.82	\$423.03										
		DS3 Interface Unit (DS1 COCI) per month			OH1 OH1MS	SATCO	\$14.43	\$13.16										
	applicable BellSou	is identified in the contract, the rate for the specific serv th tariff or as negotiated by the Parties upon request by element is or is not subject to bill and keep as described	either Part	ty. "BK	" by a rate	element												

Exhibit 3 Attachment 4 Page 1

# **EXHIBIT 3**

**Attachment 4** 

Collocation

# **TABLE OF CONTENTS**

1.	SCOPE OF ATTACHMENT	3
2.	SPACE NOTIFICATION	4
3.	COLLOCATION OPTIONS	6
4.	OCCUPANCY	11
5.	USE OF COLLOCATION SPACE	13
6.	ORDERING AND PREPARATION OF COLLOCATION SPACE	20
7.	RATES AND CHARGES	27
8.	INSURANCE	28
9.	MECHANICS LIENS	28
10.	INSPECTIONS	29
11.	SECURITY AND SAFETY REQUIREMENTS	29
12.	NOTIFICATION OF SERVICE AFFECTING ACTIVITY WITHIN THE	
BEL	LSOUTH PREMISES	33
13.	DESTRUCTION OF COLLOCATION SPACE	33
14.	EMINENT DOMAIN	34
15.	RELOCATION OF AT&T'S EQUIPMENT	35
16.	NONEXCLUSIVITY	35
EXH	HIBIT A-Environmental	
EXH	HIBIT B-CLEC Forecast	
Exh	ibit C-Rates	

## 1. SCOPE OF ATTACHMENT

- 1.1 Scope of Attachment. BellSouth shall offer to AT&T collocation on rates, terms and conditions that are just, reasonable, nondiscriminatory and consistent with the rules and regulations of the FCC. If BellSouth provides any collocation to its own customers, to a BellSouth affiliate or to any other entity, BellSouth will provide the same collocation to AT&T at rates, terms and conditions no less favorable to AT&T than those provided by BellSouth to itself or to any other party. The rates, terms, and conditions contained within this Attachment shall only apply when AT&T is occupying the collocation space as a sole occupant or as a Host, as defined below, pursuant to Section 3 of this Attachment.
- 1.1.1 The Parties agree that for the purposes of this Attachment, "Day" means calendar day, unless otherwise specifically noted.
- 1.2 Right to occupy. Subject to Section 4 of this Attachment, BellSouth hereby grants to AT&T a right to occupy that certain area designated by BellSouth within a BellSouth Premises, of a size which is specified by AT&T and agreed to by BellSouth (hereinafter "Collocation Space"). "Premises" refers to BellSouth's central offices and serving wire centers, as well as all buildings or similar structures owned, or leased, or otherwise controlled by BellSouth that house its network facilities, and all structures that house BellSouth's facilities on public rights-of-way, including but not limited to vaults containing loop concentrators or similar structures; and all land owned, leased, or otherwise controlled by BellSouth that is adjacent to these central offices, wire centers, buildings, and structures. To the extent this Attachment does not include all the necessary rates, terms and conditions for BellSouth Premises other than BellSouth central offices, the Parties will negotiate said rates, terms and conditions at the request for collocation at other than a central office. Notwithstanding the foregoing, BellSouth shall consider in its designation for cageless collocation any unused space within the BellSouth Premises. The size specified by AT&T may contemplate a request for space sufficient to accommodate AT&T's growth within a two (2) year period unless otherwise agreed to by the Parties.
- 1.2.1 Space Reclamation. In the event of space exhaust within a Premise, BellSouth may provide notice, which must be in writing, to AT&T requesting that AT&T release non-utilized Collocation Space to BellSouth to be allocated to other physical collocation applicants when 100% of the space in AT&T's collocation arrangement is not being utilized by the end of the second year from the date

AT&T accepted the Collocation Space. AT&T, within twenty (20) days of receipt of a written notification from BellSouth, shall either: (i) return the non-utilized Collocation Space to BellSouth, in which case AT&T shall be relieved of all obligation for charges for that portion of the Collocation Space so released; (ii) provide BellSouth evidence that equipment is on order which will be installed in the non-utilized Collocation Space; or (iii) enter into a sharing relationship with another telecommunications carrier who will utilize the non-utilized Collocation Space.

- 1.3 <u>Use of Space</u>. AT&T shall use the Collocation Space for the purposes of installing, provisioning, maintaining and operating AT&T's equipment (to include testing and monitoring equipment) necessary to gain access to Network Elements and Combinations and to interconnect with BellSouth services and facilities, for the provision of telecommunications services, as specifically set forth in this Attachment. Pursuant to Section 5 of this Attachment, AT&T may at its option, place AT&T-owned or AT&T-leased entrance facilities to the Collocation Space. The Collocation Space may be used for no other purposes except as specifically described herein or authorized in writing by BellSouth.
- 1.4 BellSouth will offer virtual or adjacent, where technically feasible, collocation of the equipment where BellSouth is prepared to demonstrate that physical collocation is not practical for technical reasons or because of space limitations as provided in § 251(c)(6) of the Act and FCC orders.
- 1.4.1 BellSouth shall relinquish any space held for future use before denying a request for virtual collocation on the grounds of space limitations, unless BellSouth proves to the state commission that virtual collocation at that point is not technically feasible.
- 1.5 <u>Rates and charges</u>. AT&T agrees to pay the rates and charges identified at Exhibit C attached hereto.
- 1.6 <u>Due Dates</u>. If any due date contained in this Attachment falls on a weekend or National holiday, then the due date will be the next business day thereafter.

## 2. SPACE NOTIFICATION

2.1 <u>Availability of Space</u>. Upon submission of an application pursuant to Section 6 of this Attachment, BellSouth will permit AT&T to physically collocate, pursuant to the terms of this Attachment, at any BellSouth Premises, unless BellSouth has determined that there is no space available due to space

limitations or no space available due to technical infeasibility. BellSouth will respond to an application within ten (10) calendar days as to whether space is available or not available within a BellSouth Premises. If BellSouth responds that requested space is not available within the requested BellSouth Premises, BellSouth will inform AT&T of the amount of space that is available. If no space is available, BellSouth will inform AT&T virtual or adjacent collocation is an option at the requested Premises.

- Space Availability Report. Upon request from AT&T, BellSouth will provide a written report ("Space Availability Report") describing in detail the space that is available for collocation in a particular BellSouth Premises. The report must specify the amount of collocation space available at the Premises requested, the number of collocators present at the Premises, any modifications in the use of the space since the last report for the Premises requested and the measures BellSouth is taking to make additional space available for collocation arrangements. A Space Availability Report does not reserve space at the Premises.
- 2.2.1 The request from AT&T must be written and must include the Premises and Common Language Location Identification ("CLLI") code of the Premises where applicable. Such information regarding Premises and CLLI code is located in the National Exchange Carriers Association ("NECA") Tariff FCC No. 4.
- 2.2.2 BellSouth will respond to a request for a particular Premises within ten (10) calendar days of receipt of such request. BellSouth will respond in ten (10) calendar days to a request for up to and including five (5) Premises within the same state. The response time for a request of more than five (5) Premises shall be negotiated between the Parties. If BellSouth cannot meet the ten (10) calendar-day response time, BellSouth shall notify AT&T and inform AT&T of the time frame under which it can respond.
- 2.3 <u>Denial of Application</u>. After notifying AT&T that BellSouth has no available space in the requested Premises ("Denial of Application"), BellSouth will allow AT&T, upon request, to tour the entire Premises within ten (10) calendar days of such Denial of Application. In order to schedule said tour within ten (10) calendar days; the request for a tour of the central office must be received by BellSouth within five (5) calendar days of the Denial of Application. Notwithstanding the foregoing, the Parties may agree to conduct the tour outside of the ten (10)-day period.

- 2.4 <u>Filing of Petition for Waiver</u>. Upon Denial of Application BellSouth will timely file a petition with the Commission pursuant to 47 U.S.C. § 251(c)(6) and the appropriate state and federal rules and regulations.
- Waiting List. On a first come first served basis, BellSouth will maintain a waiting list of requesting carriers who have either received a Denial of Application or, where it is publicly known that the Premises is out of space, have submitted a letter of intent to collocate. BellSouth will notify the telecommunications carriers on the waiting list when space becomes available according to how much space becomes available and the position of the telecommunications carrier on said waiting list. Upon request BellSouth will advise AT&T as to its position on the list.
- 2.6 <u>Public Notification</u>. BellSouth will maintain on its Interconnection Services website a notification document that will indicate all Premises that are without available space. BellSouth shall update such document within ten (10) calendar days of the date at which a Premises runs out of physical collocation space. BellSouth will also post a document on its Interconnection Services website that contains a general notice where space has become available in a central office previously on the space exhaust list. BellSouth shall allocate said available space pursuant to the waiting list referenced in Section 2.5 of this Attachment.

# 3 COLLOCATION OPTIONS

- 3.1 Cageless. Except where local building code does not allow cageless collocation, BellSouth shall allow AT&T to collocate AT&T's equipment and facilities without requiring the construction of a cage or similar structure to enclose said equipment and without requiring the creation of a separate entrance to the Collocation Space. BellSouth shall allow AT&T to have direct access to its equipment and facilities but may require AT&T to use a central entrance to the BellSouth Premises. BellSouth shall make cageless collocation available in single bay increments pursuant to Section 7.4 of this Attachment. BellSouth shall assign cageless Collocation Space in conventional equipment rack lineups where feasible. For equipment requiring special technical considerations, AT&T must provide the equipment layout, including spatial dimensions for such equipment pursuant to Section 5.1 of this Attachment and shall be responsible for constructing all special technical requirements associated with such equipment pursuant to Section 5 of this Attachment.
- 3.1.1 <u>Shared Cageless Collocation</u>. AT&T may allow other telecommunications carriers to share AT&T's cageless collocation arrangements pursuant to the

terms and conditions of Section 3.1 and Section 3.3 of this Attachment. Notwithstanding the forgoing, sharing of cageless space within the cageless arrangement shall not be authorized (1) where local building codes do not allow shared cageless collocation; or (2) where the BellSouth Premises is located within a leased space and BellSouth is prohibited by that lease from offering shared cageless collocation or (3) where the only remaining space of AT&T's cageless collocation arrangement requires AT&T's equipment to be commingled with BellSouth equipment. For purposes of this section, commingled means that the location of the AT&T cageless arrangement in the BellSouth equipment lineup is such that BellSouth is not able to enclose BellSouth's equipment. AT&T shall coordinate with its Guest, as defined below, and BellSouth to limit the number of parties working within the shared cageless collocation arrangement at the same time. BellSouth agrees to waive this provision in the event a specific project requires the presence of multiple parties all at the same time.

- Cages and Adjacent Arrangement Enclosures. At AT&T's option and upon request, BellSouth shall construct cages in compliance with AT&T's collocation request. At AT&T's request, BellSouth shall permit AT&T to subcontract the construction of physical collocation arrangements with BellSouth Certified Vendors, provided however, that BellSouth shall not unreasonably withhold approval of contractors.
- 3.2.1 When AT&T subcontracts the construction, AT&T must arrange with a BellSouth Certified Vendor to construct a collocation arrangement enclosure in accordance with BellSouth's guidelines and specifications and at AT&T's expense. BellSouth will provide guidelines and specifications upon request. Where local building codes require enclosure specifications more stringent than BellSouth's standard enclosure specification, AT&T and AT&T's BellSouth Certified Vendor must comply with local building code requirements. AT&T's BellSouth Certified Vendor shall be responsible for filing and receiving any and all necessary permits and/or licenses for such construction. BellSouth shall cooperate with AT&T and provide, at AT&T's expense, the documentation, including architectural drawings, necessary for AT&T to obtain the zoning, permits and/or other licenses. BellSouth shall pass on to AT&T the costs of providing the documentation. The Certified Vendor shall bill AT&T directly for all work performed for AT&T pursuant to this Attachment and BellSouth shall have no liability for nor responsibility to pay such charges invoiced by the Certified Vendor.
- 3.2.2 BellSouth has the right to inspect the enclosure after construction to make sure it is designed and constructed according to BellSouth's specifications and to

require AT&T to remove or correct at AT&T's cost any structure that does not meet these standards.

- 3.2.3 AT&T must provide the local BellSouth building\_contact with two Access Keys used to enter the locked enclosure. Access Keys provided to BellSouth shall not be duplicated under any circumstances. Except in case of emergency, BellSouth will not access AT&T's locked enclosure prior to notifying AT&T. BellSouth shall notify AT&T in writing immediately in the case of lost or stolen Access Keys. BellSouth will reimburse AT&T the reasonable costs to replace each Access Key lost or stolen. Should it become necessary for AT&T to re-key locked enclosures as a result of a lost Access Key(s) or for failure to return an Access Key(s), BellSouth shall pay for all reasonable costs associated with the re-keying. AT&T shall have the right, at its expense, to have locks changed where deemed necessary for the protection and security of its locked enclosures, provided that AT&T shall immediately provide BellSouth with such new keys.
- Shared Caged Collocation. AT&T may allow other telecommunications carriers to share AT&T's caged collocation arrangement pursuant to terms and conditions agreed to by AT&T ("Host") and other telecommunications carriers ("Guests") and pursuant to this section with the following exceptions: (1) where local building code does not allow Shared Caged Collocation and (2) where the BellSouth Premises is located within a leased space and BellSouth is prohibited by said lease from offering such an option. The terms and conditions of the agreement between the Host and its Guests shall be written and AT&T shall provide written notice to BellSouth that it has entered into a shared arrangement prior to submitting an application for said Guest. Further, said agreement shall incorporate by reference the rates, terms, and conditions of this Attachment.
- 3.3.1 AT&T, as the host shall be the sole interface and responsible party to BellSouth for the purpose of submitting applications for initial and additional equipment placements of Guest; for assessment of rates and charges contained within this Attachment; and for the purposes of ensuring that the safety and security requirements of this Attachment are fully complied with by the Guest, its employees and agents. In the event the Host and Guest jointly submit an initial Application, only one Application Fee will be assessed. A separate initial Guest Application shall require the assessment of a Subsequent Application Fee, as set forth in Exhibit C, if this Application is not the initial Application made for the arrangement. Notwithstanding the foregoing, Guest may arrange directly with BellSouth for the provision of the interconnecting facilities

between BellSouth and Guest and for the provisions of the services and access to Network Elements.

- 3.3.2 AT&T shall indemnify and hold harmless BellSouth from any and all claims, actions, causes of action, of whatever kind or nature arising out of the presence of AT&T's Guests in the Collocation Space.
- 3.4 BellSouth will make available, where space is Adjacent Collocation. legitimately exhausted in a particular BellSouth Premises, collocation in adjacent controlled environmental vaults or similar structures to the extent technically feasible. BellSouth will permit AT&T to construct or otherwise procure such an adjacent structure, subject only to reasonable safety and maintenance requirements. BellSouth will provide power and physical collocation services and facilities, subject to the same nondiscrimination requirements as applicable to any other physical collocation arrangement. BellSouth will permit AT&T to place its own equipment, including, but not limited to, copper cables, coaxial cables, fiber cables, and telecommunications equipment, in adjacent facilities constructed by either BellSouth or by AT&T itself. The Adjacent Arrangement shall be constructed or procured by AT&T and in conformance with BellSouth's reasonable safety and maintenance requirements. BellSouth will provide specifications upon request. Further, AT&T shall construct, procure, maintain and operate said Adjacent Arrangement(s) pursuant to all of the terms and conditions set forth in this Attachment. Rates shall be as set forth in Exhibit C.
- 3.4.1 Should AT&T elect such option, AT&T must arrange with a BellSouth Certified Vendor to construct an Adjacent Arrangement structure. Where local building codes require enclosure specifications more stringent than BellSouth's standard specification, AT&T and AT&T's contractor must comply with local building code requirements. AT&T's contractor shall be responsible for filing and receiving any and all necessary zoning, permits and/or licenses for such construction. BellSouth shall cooperate with AT&T and provide, at AT&T's expense, the documentation necessary for AT&T to obtain the zoning, permits and/or other licenses. BellSouth shall pass on to AT&T the costs of providing the documentation. AT&T's BellSouth Certified Vendor shall bill AT&T directly for all work performed for AT&T pursuant to this Attachment and BellSouth shall have no liability for nor responsibility to pay such charges invoiced by the Certified Vendor.
- 3.4.2 BellSouth may inspect the Adjacent Arrangement(s) following construction and prior to the Commencement Date, as defined in Section 4.1 of this Attachment, to ensure the design and construction comply with BellSouth's specifications. BellSouth may require AT&T, at AT&T's sole cost, to correct

any deviations from BellSouth's specifications found during such inspection(s), up to and including removal of the Adjacent Arrangement, within five (5) business days of BellSouth's inspection, unless the Parties mutually agree to an alternative time frame.

- 3.4.3 AT&T shall provide a concrete pad, the structure housing the arrangement, HVAC, lighting, and all facilities that connect the structure (i.e. racking and conduit) to the BellSouth point of interconnection. At AT&T's option, BellSouth shall provide an AC power source and access to physical collocation services and facilities subject to the same nondiscriminatory requirements as applicable to any other physical collocation arrangement.
- 3.4.4 Where AT&T has elected to construct the adjacent enclosure itself, BellSouth shall deliver to AT&T the requested ground space thirty (30) days after BellSouth receives AT&T's Bona Fide Firm Order.
- 3.4.5 BellSouth shall allow other telecommunications carriers to share AT&T's Adjacent Arrangements pursuant to the terms and conditions set forth in Section 3.4 above.
- 3.4.6 If physical collocation space becomes available in a previously exhausted BellSouth structure, BellSouth must not require AT&T to move or prohibit AT&T from moving, a collocation arrangement into that structure in accordance with the rates terms and conditions of this Attachment. Instead, BellSouth must continue to allow AT&T to collocate in any adjacent controlled environmental vault, or similar structure that AT&T has constructed or procured unless otherwise agreed to by the Parties or as ordered by the Kentucky Public Service Commission.
- 3.5 Co-carrier Cross Connect (CCXC).
- 3.5.1 A cross-connection [cross-connect] is a cabling scheme between cabling runs (including dark fiber), subsystems, and equipment using patch cords or jumper wires that attach to connection hardware on each end.
- 3.5.2 The primary purpose of collocating CLEC equipment is to interconnect with BellSouth's network or access BellSouth's unbundled network elements for the provision of telecommunications services. BellSouth will permit AT&T to interconnect between its virtual or physical collocation arrangements and those of another collocated CLEC whose Agreement contains co-carrier cross-connect language. At no point in time shall AT&T use the Collocation Space for the sole or primary purpose of cross-connecting to other CLECs.

- 3.5.2.1 The CCXC shall be provisioned through facilities owned by AT&T. Such connections to other carriers may be made using either copper, fiber or other medium, where technically feasible. AT&T may deploy such copper, fiber or other medium directly between its own facilities and the facilities of other CLEC(s) without being routed through BellSouth equipment. AT&T may not self provision CCXC on any BellSouth distribution frame, Pot Bay, DSX or LGX. AT&T is responsible for ensuring the integrity of the signal.
- 3.5.2.2 AT&T shall be responsible for obtaining authorization from the other CLEC(s) involved. AT&T must use a BellSouth Certified Supplier to place the CCXC. There will be a recurring charge per linear foot of common cable support structure used. AT&T provisioned CCXC shall utilize common cable support structure. In the case of two contiguous collocation arrangements, AT&T may have the option of constructing its own dedicated support structure.
- 3.5.2.3 In the event that BellSouth does not permit AT&T to provide CCXC's, BellSouth shall provide CCXC's between AT&T and other collocated telecommunications carriers pursuant to §51.323 (h) and subject to space availability and technical feasibility.

# 4 OCCUPANCY

- 4.1 <u>Commencement Date</u>. The "Commencement Date" shall be the day AT&T's equipment becomes operational as described in Section 4.2 of this Attachment.
- 4.2 Occupancy. BellSouth will notify AT&T in writing that the Collocation Space is ready for occupancy. AT&T must place operational telecommunications equipment in the Collocation Space and begin either receiving access to Network Elements or interconnecting with BellSouth's network within one hundred eighty (180) days after receipt of such notice. AT&T must notify BellSouth in writing that collocation equipment installation is complete and is operational with BellSouth's network. If AT&T fails to place operational telecommunications equipment in the Collocation Space within 180 calendar days and such failure continues for a period of thirty (30) days after receipt of written notice from BellSouth, then BellSouth may, upon thirty (30) days written notice, request AT&T to return the space. AT&T is not required to return the space if, within that thirty (30) day period: (1) AT&T utilizes the space by placing equipment in the space; (2) AT&T provides BellSouth a legitimate business plan within fifteen (15) calendar days showing its intent to utilize the space within forty-five (45) days of submitting the business plan; or (3) AT&T enters into a sharing relationship for its space pursuant to Section

3.3 of this Attachment. In the event that AT&T does not satisfy any of the foregoing conditions, its right to occupy the Collocation Space terminates and BellSouth shall have no further obligations to AT&T with respect to said Collocation Space. However, for good cause shown, AT&T may request and BellSouth will grant an extension of up to thirty (30) days, unless otherwise mutually agreed to by the parties. Termination of AT&T's rights to the Collocation Space pursuant to this section shall not operate to release AT&T from its obligation to reimburse BellSouth for all unpaid costs reasonably incurred by BellSouth pursuant to Section 4.2.2 of this Attachment in preparing the Collocation Space, but rather such obligation shall survive this Attachment. For purposes of this Section 4.2, AT&T's telecommunications equipment will be deemed operational when cross-connected to BellSouth's network for the purpose of service provision.

- 4.2.1 If, after the initial installation of AT&T's equipment, the initial connections provided by BellSouth on BellSouth's side of the demarcation point do not allow AT&T's equipment to function in a manner that allows AT&T to provide telecommunications services to its end users, BellSouth will credit AT&T the floor space charges for the period of time that the AT&T equipment is not operational due to the faulty connections. Such credit will also include a pro rata credit for cross-connections and any Network Elements ordered and installed and will not apply if the malfunction results from BellSouth provisioning such connections in accordance with AT&T specifications.
- 4.2.2 <u>Termination</u>. Except where otherwise agreed to by the Parties, AT&T may terminate occupancy in a particular Collocation Space upon thirty (30) calendar days prior written notice to BellSouth. Upon termination of such occupancy, AT&T at its expense shall remove its equipment and other property from the Collocation Space. AT&T shall have thirty (30) calendar days from the termination date to complete such removal, including the removal of all equipment and facilities of any other occupant of AT&T's Collocation Space; provided, however, that AT&T shall continue payment of monthly fees to BellSouth until such date as AT&T has fully vacated the Collocation Space. Upon expiration of this Attachment, AT&T shall surrender the Collocation Space to BellSouth in the same condition as when first occupied by the AT&T except for ordinary wear and tear. Unless otherwise agreed upon by the Parties, AT&T shall be responsible for the cost of removing any enclosure, together with all support structures (e.g., racking, conduits), of an Adjacent Collocation arrangement at the termination of occupancy and restoring the grounds to their original condition.

# 5 USE OF COLLOCATION SPACE

- Equipment Type. BellSouth shall permit the collocation and use of any equipment necessary for interconnection or for access to Network Elements in the provision of telecommunications services. Equipment is necessary for interconnection if an inability to deploy that equipment would, as a practical, economic, or operational matter, preclude AT&T from obtaining interconnection with BellSouth at a level equal in quality to that which BellSouth obtains within its own network or BellSouth provides to any affiliate, subsidiary, or other party. Equipment is necessary for access to an unbundled network element if an inability to deploy that equipment would, as a practical, economic, or operational matter, preclude AT&T from obtaining nondiscriminatory access to that unbundled network element, including any of its features, functions, or capabilities
- 5.1.1 Multi Functional Equipment is equipment that combines one or more functions that are necessary for interconnection or access to unbundled network elements with one or more functions that would not meet that standard as stand-alone functions.
- Multi functional equipment shall be deemed necessary for interconnection or access to an unbundled network element if and only if the primary purpose and function of the equipment, as the requesting carriers seeks to deploy it, meets either or both of the standards set forth in paragraphs (b) (1) and (b) (2) of 47 C.F.R. Section 41.323(b)(3). For a piece of equipment to be utilized primarily to obtain equal in quality interconnection or nondiscriminatory access to one or more unbundled network elements, there also must be a logical nexus between the additional functions the equipment would perform and the telecommunication services the requesting carriers seeks to provide to its customers by means of the interconnection or unbundled network element. The collocation of those functions of the equipment that, as stand-alone functions, do not meet either of the standards set forth in paragraphs (b)(1) and (b) (2) of 47 C.F.R. Section 41.323(b)(3) must not cause the equipment to significantly increase the burden on the incumbent's property.
- 5.1.1.2 Traditional circuit switching equipment shall not generally be considered within the meaning of Section 251 (c) (6). However, the application of this equipment standard would allow for smaller types of switches and routers to be collocated. Examples of other equipment that would not be considered necessary include, but are not limited to, equipment used exclusively for call-related databases, computer servers used exclusively for providing information services, operations support system (OSS) equipment used to support CLEC network operations, equipment that generates customer orders, manages

trouble tickets or inventory, or stores customer records in centralized databases. Multi functional equipment placed on BellSouth's Premises must not place any greater relative burden on BellSouth's property than comparable single-function equipment. BellSouth has the obligation to permit collocation of any equipment on a nondiscriminatory basis.

- 5.1.1.3 Whenever BellSouth objects to collocation of equipment by AT&T for purposes within the scope of section 251 (c) (6) of the Act, BellSouth shall prove to the state commission that the equipment is not necessary for interconnection or access to unbundled network elements under the standards set forth in paragraph (b) of the section. BellSouth may not object to the collocation of equipment on the grounds that the equipment does not comply with safety or engineering standards that are more stringent than the safety or engineering standards that BellSouth applies to its own equipment. BellSouth may not object to the collocation of equipment on the ground that the equipment fails to comply with Network Equipment and Building Specifications performance standards or any other performance standards. If BellSouth denies collocation of AT&T's equipment, citing safety standards, BellSouth must provide to AT&T within five (5) business days of the denial a list of all equipment that BellSouth locates at the premises in question, together with an affidavit attesting that all of that equipment meets or exceeds the safety standard that Bellsouth contends AT&T's equipment fails to meet. This affidavit must set forth in detail: the exact safety requirement that AT&T's equipment does not satisfy; BellSouth's basis for concluding that AT&T's equipment does not meet this safety requirement; and BellSouth's basis for concluding why collocation of equipment not meeting this safety requirement would compromise network safety.
- 5.1.1.4 Such equipment must at a minimum meet the following BellCore (Telcordia) Network Equipment Building Specifications ("NEBS") General Equipment Requirements: Criteria Level 1 requirements as outlined in the BellCore (Telcordia) Special Report SR-3580, Issue 1; equipment design spatial requirements per GR-63-CORE, Section 2; thermal heat dissipation per GR-063-CORE, Section 4, Criteria 77-79; acoustic noise per GR-063-CORE, Section 4, Criterion 128, and National Electric Code standards. BellSouth may not object to the Collocation of equipment on the ground that the equipment fails to comply with NEBS performance standards.
- 5.1.2 AT&T shall not use the Collocation Space for marketing purposes nor shall it place any advertising signs or markings in the area surrounding the Collocation Space or on the grounds of the Premises.

- 5.1.3 AT&T shall place a plaque or other identification affixed to AT&T's equipment, cage or adjacent structure necessary to identify AT&T's equipment, including a list of emergency contacts with telephone numbers.
- BellSouth shall not impose any performance standards, except for safety, on AT&T equipment. These safety standards will not exceed the standards that BellSouth imposes on its own equipment, its subsidiaries' equipment, or to the equipment of any third person.
- For both Physical Collocation and Virtual Collocation, AT&T may either purchase unbundled facilities (and any necessary cross-connection) from BellSouth or provide its own or third-party leased facilities and terminate those facilities in its equipment located in its Collocation Space at BellSouth's Premises.
- Entrance Facilities. AT&T may elect to place AT&T-owned or AT&T-leased 5.3 entrance facilities into the Collocation Space. BellSouth will designate the point of interconnection as close as reasonably possible to the Premises housing the Collocation Space, such as an entrance manhole or a cable vault which are physically accessible by both Parties. AT&T will provide and place fiber cable at the point of interconnection of sufficient length to be pulled through conduit and into the splice location. If AT&T desires to place cable other than fiber, BellSouth shall permit interconnection using copper or coaxial cable if such interconnection is first approved by the Commission. AT&T will provide and install a sufficient length of fire retardant riser cable, to which the entrance cable will be spliced, which will extend from the splice location to the AT&T's equipment in the Collocation Space. AT&T must arrange for BellSouth to splice the entrance facility to AT&T-provided riser cable. In the event AT&T utilizes a non-metallic, riser-type entrance facility, a splice will not be required. Pursuant to the AT&T/BellSouth Right-of-Way ("ROW") Attachment, incorporated herein by this reference, AT&T must contact BellSouth for instructions prior to placing the entrance facility cable in the manhole. AT&T is responsible for maintenance of the entrance cable. In the case of adjacent collocation, unless BellSouth determines that limited space is available for the entrance facilities, copper facilities may be used between the adjacent collocation arrangement and the central office termination point.
- Dual Entrance. BellSouth will provide at least two (2) such Interconnection points at each BellSouth Premises at which there are at least two (2) entry points for BellSouth's cable facilities, and at which space is available for new facilities in at least two (2) of those entry points. In response to a request for physical collocation under this Attachment, BellSouth shall provide AT&T with information regarding BellSouth's capacity to accommodate dual entrance

facilities. Consistent with AT&T ROW Attachment, incorporated herein by this reference, if conduit in the serving manhole(s) is available and is not reserved for another purpose, BellSouth will make the requested conduit space available for installing a second entrance facility to AT&T's arrangement. The location of the serving manhole(s) will be determined at the sole discretion of BellSouth so long as the location selected is as close as reasonably possible. Where dual entrance is not available due to lack of capacity, BellSouth will so state in the Application Response.

- 5.4.1 Shared Use. AT&T may utilize spare capacity on an existing telecommunications service providers entrance facility for the purpose of providing an entrance facility to another AT&T collocation arrangement within the same Premises. AT&T must arrange for BellSouth to splice the entrance facility to AT&T—provided riser cable.
- Splicing in the Entrance Manhole. Although not generally permitted, should AT&T request a splice to occur in the entrance manhole(s), BellSouth, at its sole discretion, may grant such a request, provided that BellSouth will not unreasonably withhold approval of requests to make such a splice. When the request for a splice is granted to AT&T by BellSouth, AT&T shall ensure its employees or agents entering and/or performing work in the entrance manhole(s) are trained and comply with BellSouth procedures and Occupational Safety and Health Act ("OSHA") requirements regarding access to manholes and that BellSouth personnel are notified and present for all entrances and work performed in the entrance manhole(s). Manhole covers shall be properly closed and secured at the conclusion of entry and/or work. Advance notification to BellSouth shall occur at a minimum of forty-eight (48) hours prior to desired entry for normal work activities and at a minimum of two (2) hours prior to desired entry in an out of service condition.
- Demarcation Point. For the purposes of this Attachment, BellSouth will designate the point(s) of interconnection between AT&T's equipment and/or network and BellSouth's network located as close as reasonably possible to AT&T's Collocation Space. Each Party will be responsible for maintenance and operation of all equipment/facilities on its side of the demarcation point. BellSouth will not require AT&T to use an intermediate interconnection arrangement in lieu of direct connection to BellSouth's network, if technically feasible. For 2-wire and 4-wire connections to BellSouth's network, the demarcation point shall be a common block on the BellSouth designated conventional distributing frame. AT&T shall be responsible for providing, and AT&T's BellSouth Certified Vendor shall be responsible for installing and properly labeling/stenciling, the common block, and necessary cabling pursuant to Section 6 of this Attachment 4. For all other terminations BellSouth shall

designate a demarcation point on a per arrangement basis. AT&T or its agent must perform all required maintenance to equipment/facilities on its side of the demarcation point, pursuant to Section 5.7 of this Attachment 4, and may self-provision cross-connects that may be required within the collocation space to activate service requests. At AT&T's option, expense, and if space permits, a Point of Termination ("POT") bay or frame may be placed in the Collocation Space but shall not serve as the demarcation point, but may serve as a testing point.

- AT&T's Equipment and Facilities. AT&T, or if required by this Attachment, AT&T's BellSouth certified vendor, is solely responsible for the design, engineering, installation, testing, provisioning, performance, monitoring, maintenance and repair of the equipment and facilities used by AT&T. Such equipment and facilities may include but are not limited to cable(s); equipment; and point of termination connections. Before beginning delivery, installation, replacement or removal work for equipment and/or facilities located within the Collocation Space, AT&T shall obtain BellSouth's approval of AT&T's proposed scheduling of the work in order to coordinate use of temporary staging areas and other building facilities. BellSouth may request additional information before granting approval.
- Easement Space. From time to time BellSouth may require access to the Collocation Space. BellSouth retains the right to access such space for the purpose of making BellSouth equipment and building modifications (e.g., running, altering or removing racking, ducts, electrical wiring, HVAC, and cables). BellSouth will give reasonable notice to AT&T when access to the Collocation Space is required and provide a list of names of individuals authorized to enter said space. AT&T may elect to be present whenever BellSouth performs work in the Collocation Space. The Parties agree that AT&T will not bear any of the expense associated with this work.
- 5.9 Access. Pursuant to Section 11 of this Attachment, AT&T shall have access to the Collocation Space twenty-four (24) hours a day, seven (7) days a week. AT&T agrees to provide the name and either Driver's License, social security number, or date of birth of each employee, contractor, or agents provided with Access Keys or cards ("Access Keys") prior to the issuance of said Access Keys. Access Keys shall not be duplicated under any circumstances. AT&T agrees to be responsible for all Access Keys and for the return of all said Access Keys in the possession of AT&T employees, contractors, other occupants of AT&T's Collocation Space, or agents after termination of the employment relationship, contractual obligation with AT&T or upon the termination of this Attachment or the termination of occupancy of an individual collocation arrangement. Within sixty (60) days of the Effective Date of this

Attachment, BellSouth and AT&T shall establish an agreed upon procedure for the return and confirmation of the return of Access Keys. Within ten (10) business days after receipt of AT&T's Bona Fide Order, BellSouth and AT&T will visit, without charge, AT&T's designated collocation arrangement location. BellSouth must allow AT&T reasonable access to its selected collocation space during construction after receipt of a Bona Fide Firm Order.

- 5.9.1 <u>Security Escort</u>. A security escort will be required whenever AT&T or its agent desires access to the entrance manhole or must have access to the Premises after the one (1) accompanied site visit allowed after Bona Fide Firm Order without charge to AT&T prior to completing BellSouth's Security Training requirements and/or prior to Space Acceptance. Rates for a security escort are assessed in one-half (1/2) hour increments according to the schedule appended hereto as Exhibit C.
- Lost or Stolen Access Keys. AT&T shall notify BellSouth in writing immediately in the case of lost or stolen Access Keys. AT&T will reimburse BellSouth the reasonable costs to replace each Access Key lost or stolen. Should it become necessary for BellSouth to re-key buildings as a result of a lost Access Key(s) or for failure to return an Access Key(s), AT&T shall pay for all reasonable costs associated with the re-keying. AT&T must submit to BellSouth the completed Access Control Request Form (RF-2906-C) for all employees or agents requiring access to the BellSouth Premises a minimum of thirty (30) calendar days prior to the date AT&T desires access to the Collocation Space.
- 5.9.3 AT&T authorized personnel will have immediate access to health related facilities (e.g., bathrooms, eyewash stations, shower stations, drinking water, etc., within the collocated facility), as well as access to parking.
- 5.10 Interference or Impairment. Notwithstanding any other provisions of this Attachment, equipment and facilities placed in the Collocation Space by AT&T shall not interfere with or impair service provided by BellSouth or by any other telecommunications carriers located in the Premises; shall not endanger or damage the facilities of BellSouth or of any other telecommunications carrier located in the Premises, the Collocation Space, or the Premises; shall not compromise the privacy of any communications carried in, from, or through the Premises; and shall not create an unreasonable risk of injury or death to any individual or to the public. If BellSouth reasonably determines that any equipment or facilities of AT&T violates the provisions of this paragraph, BellSouth shall give written notice to AT&T, which notice shall direct AT&T to cure the violation within forty-eight (48) hours of AT&T's actual receipt of written notice or, at a minimum, to commence curative measures within

twenty-four (24) hours and to exercise reasonable diligence to complete such measures as soon as possible thereafter. After receipt of the notice, the Parties agree to consult immediately and, if necessary, to inspect the arrangement. If AT&T fails to take any action within forty-eight (48) hours of receipt of the written notice or if the violation is of a character which poses an immediate and substantial threat of damage to property, injury or death to any person, or interference/impairment of the services provided by BellSouth or any other telecommunications carrier located in the Premises, then and only in that event BellSouth may take such action as it deems appropriate to correct the violation, including without limitation the interruption of electrical power to AT&T's equipment. BellSouth will endeavor, but is not required, to provide notice to AT&T prior to taking such action and shall have no liability to AT&T for any damages arising from such action, except to the extent that such action by BellSouth constitutes willful misconduct.

- 5.10.1 AT&T will be responsible for notifying BellSouth of any significant outages of AT&T's equipment which could impact any of the services offered by BellSouth, and provide estimated clearing time for restoration.
- Personalty and its Removal. Subject to requirements of this Attachment, AT&T may place or install in or on the Collocation Space such facilities and equipment, including storage for and spare equipment, as it deems desirable for the conduct of business, provided that such equipment is telecommunications equipment, does not violate floor loading requirements, imposes or could impose or contains or could contain environmental conditions or hazards. Personal property, facilities and equipment placed by AT&T in the Collocation Space shall not become a part of the Collocation Space, even if nailed, screwed or otherwise fastened to the Collocation Space, but shall retain their status as personalty and may be removed by AT&T at any time. Any damage caused to the Collocation Space by AT&T's employees, agents or representatives during the removal of such property shall be promptly repaired by AT&T at its expense.
- Alterations. In no case shall AT&T or any person acting on behalf of AT&T make any rearrangement, modification, improvement, addition, repair, or other alteration to the Collocation Space or the BellSouth Premises without the written consent of BellSouth, which consent shall not be unreasonably withheld. The cost of any such specialized alterations shall be paid by AT&T.
- 5.13 <u>Janitorial Service</u>. AT&T will not be responsible for costs associated with maintenance and upkeep of the building. AT&T shall be responsible for the general upkeep and cleaning of the Caged Collocation Space and shall arrange

directly with a BellSouth Certified Vendor for janitorial services. BellSouth shall provide a list of such contractors on a site-specific basis upon request.

## 6 ORDERING AND PREPARATION OF COLLOCATION SPACE

- Application for Space. AT&T shall submit an application document when AT&T or AT&T's Guest(s), as defined in Section 3.3 of this Attachment, desires to request or modify the use of the Collocation Space. BellSouth shall provide AT&T with a single point of contact for all inquiries regarding collocation.
- 6.1.1 Initial Application. For AT&T or AT&T's Guest(s) initial equipment placement, AT&T shall submit to BellSouth a complete and accurate (complete and accurate means all required fields are filled in with the appropriate type of information) Application and Inquiry document ("Bona Fide Application"). The Bona Fide Application shall contain a detailed description and schematic drawing of the equipment to be placed in AT&T's Collocation Space(s) and an estimate of the amount of square footage required.
- 6.1.2 Subsequent Application Fee. In the event AT&T or AT&T's Guest(s) desire to modify the use of the Collocation Space, AT&T shall complete a Bona Fide Application detailing all information regarding the modification to the Collocation Space. BellSouth shall determine what modifications, if any, to the Premises are required to accommodate the change requested by AT&T in the Bona Fide Application. Such necessary modifications to the Premises may include but are not limited to, floor loading changes, changes necessary to meet HVAC requirements, changes to power plant requirements, and equipment additions. The fee paid by AT&T for its request to modify the use of the Collocation Space shall be dependent upon the modification requested. Where the subsequent application does not require provisioning or construction work by BellSouth, no Subsequent Application Fee will be required. The fee for an application where the modification requested has limited effect (e.g., does not require capital expenditure by BellSouth) shall be the Subsequent Application Fee as set forth in Exhibit C to this Attachment. In the event that the modification requires a capital expenditure by BellSouth, the Application Fee set forth in Exhibit C to this Attachment shall be assessed.
- Application Response. In addition to the notice of space availability pursuant to Section 2.1 of this Attachment 4, BellSouth will include in its response whether the application is Bona Fide, and if it is not Bona Fide, the items necessary to cause the application to become Bona Fide. When space has

been determined to be available, BellSouth will provide a written response ("Application Response") within twenty-three (23) business days of receipt of a Bona Fide Application. The Application Response will include, at a minimum, the configuration of the space, the Cable Installation Fee, Cable Records Fee, and the space preparation fees, as described in Section 7. When BellSouth's response includes an amount of space less than that requested by AT&T or differently configured, AT&T must amend its application to reflect the actual space available prior to submitting a Bona Fide Firm Order..

- 6.2.1 <u>Space Preferences</u>. If AT&T has previously requested and received a Space Availability Report for the Premises, AT&T may submit up to three (3) space preferences on their application identifying specific space identification numbers as referenced on the Space Availability Report.
- At a minimum, BellSouth's space assignment policies and practices must meet the following principles: BellSouth space assignment policies and practices must not materially increase AT&T's collocation costs; must not materially delay AT&T's occupation and use of BellSouth's premises; must not assign physical collocation space that will impair the quality of service or impose other limitations on the service AT&T wishes to offer; and must not reduce unreasonably the total space available for physical collocation or preclude unreasonably physical collocation within BellSouth's premises.
- 6.2.1.2 In the event that BellSouth cannot accommodate AT&T's preference(s), AT&T may elect to accept the space allocated by BellSouth or may cancel its application and submit another application requesting additional preferences, which will be treated as a subsequent application and a subsequent application fee will apply.
- Bona Fide Firm Order. AT&T shall indicate its intent to proceed with equipment installation in a BellSouth Premises by submitting a Bona Fide Firm Order to BellSouth. A Bona Fide Firm Order requires AT&T to complete the Bona Fide Application process described in Section 6.1.1 of this Attachment, and submit the Expanded Interconnection Bona Fide Firm Order document (BSTEI-1P-F) indicating acceptance of the written application response provided by BellSouth ("Bona Fide Firm Order"). The Bona Fide Firm Order must be received by BellSouth no later than five (5) business days after BellSouth's response to AT&T's Bona Fide Application.
- 6.3.1 The firm order date will be the date BellSouth receives a Bona Fide Firm Order. BellSouth will acknowledge the receipt of AT&T's Bona Fide Firm Order within seven (7) calendar days of receipt indicating that the Bona Fide

Firm Order has been received. A BellSouth response to a Bona Fide Firm Order will include a Firm Order Confirmation containing the firm order date.

- Within ten (10) business days after receipt of AT&T's Bona Fide Order, BellSouth and AT&T will visit, without charge, AT&T's designated collocation arrangement location.
- 6.4 Construction and Provisioning Interval. BellSouth will complete construction for collocation arrangements within seventy-six (76) business days from receipt of an Application or as agreed to by the Parties. Under extraordinary conditions, BellSouth will complete construction for collocation arrangements within ninety-one (91) business days. Examples of extraordinary conditions include, but are not limited to, extended license or permitting intervals; major BellSouth equipment rearrangement or addition; power plant addition or upgrade; major mechanical addition or upgrade; major upgrade for ADA compliance; environmental hazard or hazardous materials abatement; and arrangements for which equipment shipping intervals are extraordinary in length. In the event AT&T submits a forecast as described in the following section three (3) months or more prior to the application date, the above intervals shall apply. In the event AT&T submits such a forecast between two (2) months and three (3) months prior to the application date, the above intervals may be extended by one (1) additional month. In the event AT&T submits such a forecast less than two (2) months prior to the application date, the above intervals may be extended by sixty (60) calendar days. BellSouth will attempt to meet standard intervals for unforecasted requests and any interval adjustments will be discussed with AT&T at the time the application is received. Raw space, which is space lacking the necessary infrastructure to provide collocation space including but not limited to HVAC, Power, etc.), conversion time frames fall outside the normal intervals and are negotiated on an individual case basis. Additionally, augments and installations to existing collocation arrangements for line sharing or line splitting, which include adding cable, adding cable and splitter, and adding a splitter, will be forty five (45) business days from receipt of an Application.
- 6.4.1 To be considered a timely and accurate forecast, AT&T must submit to BellSouth the CLEC Forecast Form contained in Exhibit B of this Attachment, containing the following information: Central Office/Serving Wire Center CLLI, number of Caged square feet and/or Cageless bays, number of DS0, DS1, DS3 frame terminations, number of fused amps and planned application date.
- 6.4.2 <u>Joint Planning Meeting</u>. Unless otherwise agreed to by the Parties, a joint planning meeting or other method of joint planning between BellSouth and

AT&T will commence within a maximum of fifteen (15) business days from BellSouth's receipt of a Bona Fide Firm Order. At such meeting, the Parties will agree to the preliminary design of the Collocation Space and the equipment configuration requirements as reflected in the Application and affirmed in the Bona Fide Firm Order. The Collocation Space Completion time period will be provided to AT&T during the joint planning meeting or as soon as possible thereafter. BellSouth will complete all design work following the joint planning meeting.

- 6.4.3 <u>Permits</u>. Each Party or its agents will diligently pursue filing for the permits required for the scope of work to be performed by that Party or its agents within seven (7) business days of the completion of finalized construction designs and specifications.
- Acceptance Walk Through. AT&T and BellSouth will complete an acceptance walk through of each Collocation Space requested from BellSouth by AT&T. The acceptance walk through shall occur within fifteen (15) calendar days of BellSouth's notification to AT&T that the collocation space is ready for occupancy. BellSouth will correct any deviations to AT&T's original or jointly amended requirements within five (5) business days after the walk through, unless the Parties jointly agree upon a different time frame. The correction of these deviations from AT&T's original request for collocation shall be at BellSouth's expense. At the end of the acceptance walk through or after any deviations are corrected, AT&T will execute a written document accepting the Collocation Space.
- 6.5 <u>Use of Certified Vendor</u>. A "BellSouth Certified Vendor" is a vendor that has been certified by BellSouth to perform certain activities pursuant to BellSouth's certified vendor program. AT&T shall select a vendor which has been approved as a BellSouth Certified Vendor to perform all engineering and installation work required in the Collocation Space. In some cases, AT&T must select separate BellSouth Certified Vendors for equipment, switching equipment and power equipment. BellSouth shall provide AT&T with a list of Certified Vendors upon request. The Certified Vendor(s) shall be responsible for installing AT&T's equipment and components, extending power cabling to the BellSouth power distribution frame, performing operational tests after installation is complete, and notifying BellSouth's equipment engineers and AT&T upon successful completion of installation. The Certified Vendor shall bill AT&T directly for all work performed for AT&T pursuant to this Attachment and BellSouth shall have no liability for nor responsibility to pay such charges imposed by the Certified Vendor. BellSouth shall certify AT&T or any vendor proposed by AT&T when either satisfactorily completes BellSouth's certified vendor program.

Alarm and Monitoring. BellSouth shall place environmental alarms in the Premises for the protection of BellSouth's and AT&T's equipment and facilities. Should AT&T elect to place alarms within its Collocation Space, AT&T shall be responsible for placement, monitoring and removal of environmental and equipment alarms used to service AT&T's Collocation Space. Upon request, BellSouth will provide AT&T with applicable tariffed service(s) to facilitate remote monitoring of collocated equipment by AT&T. Both Parties shall use best efforts to notify the other of any verified environmental hazard known to that Party. The Parties agree to utilize and adhere to the Environmental and Safety Principles identified as Exhibit A attached hereto.

6.7

Power. BellSouth shall supply -48 Volt (-48V) DC power, including back-up power, for AT&T's Collocation Space within the Premises and shall make available AC power at AT&T's option for Adjacent Arrangement collocation. The power provided to AT&T by BellSouth shall be at least equal in quality and service level as that which is provided by BellSouth to itself or to any third party. When obtaining AC power from a BellSouth Service Panel, fuses and power cables must be engineered (sized) and installed by AT&T's BellSouth Certified Vendor. AT&T's BellSouth Certified Vendor must also provide a copy of the engineering power specification prior to the Commencement Date. When obtaining power from a BellSouth Battery Distribution Fuse Bay, fuses and power cables (A&B) must be engineered (sized) and installed by AT&T's BellSouth Certified Vendor. Electrical engineering standards require that the fuse positions for power feeders must exceed the actual drain (or expected consumption) by 50%. When obtaining power from a BellSouth Power Board, power cables (A&B) must be engineered (sized) and installed by AT&T's BellSouth Certified Vendor. AT&T's BellSouth Certified Vendor must also provide a copy of the engineering power specification prior to the Commencement Date. BellSouth may be required to construct additional DC power plant or upgrade the existing DC power plant in a Premises as a result of AT&T's request to collocate in that Premises ("Power Plant Construction"). The determination of whether Power Plant Construction is necessary shall be within BellSouth's sole, but reasonable, discretion. BellSouth shall comply with all Telcordia and ANSI Standards regarding power cabling, including Telcordia Network Equipment Building System (NEBS) Standard GR-63-CORE. If BellSouth has not previously provided for power plant capacity for collocation at a specific site, then AT&T has the option to add its own dedicated power plant; provided, however, that such work shall be performed by a BellSouth Certified Vendor and such contractor shall comply with BellSouth's guidelines and specifications. Where AT&T performs its own dedicated Power Plant Construction, upon termination of this Attachment

AT&T shall have the right to remove its equipment from the power plant room, but shall otherwise leave the room intact. The termination and grounding locations shall be as mutually agreed upon by the Parties.

- 6.8 <u>Basic Telephone Service</u>. Upon request of AT&T, BellSouth will provide basic telephone service to the Collocation Space under the rates, terms and conditions of the current tariff offering for the service requested.
- 6.9 Space Preparation. Space preparation fees include a nonrecurring charge for Firm Order Processing and monthly recurring charges for Central Office Modifications, assessed per arrangement, per square foot, and Common Systems Modifications, assessed per arrangement, per square foot for cageless and per cage for caged collocation. AT&T shall remit payment of the nonrecurring Firm Order Processing Fee coincident with submission of a Bona Fide Firm Order. The recurring charges for space preparation apply beginning on the date on which BellSouth releases the Collocation Space for occupancy or on the date AT&T first occupies the Collocation Space, whichever is sooner. The charges recover the costs associated with preparing the Collocation Space, which includes survey, engineering of the Collocation Space, design and modification costs for network, building and support systems. In the event AT&T opts for cageless space, space preparation fees will be assessed based on the total floor space dedicated to AT&T as prescribed in Section 7.4. BellSouth will reimburse AT&T in an amount equal to AT&T's reasonable, demonstrative and mitigated expenditures incurred as a direct result of delays to the completion and turnover dates caused by BellSouth, but only to the extent such expenditures are not recovered through AT&T's Performance Measures Attachment.
- 6.10 Virtual Collocation Transition. BellSouth offers Virtual Collocation pursuant to the rates, terms and conditions set forth in its F.C.C. Tariff No. 1, in addition to meeting the standards applicable to Virtual Collocation set forth in §51.323 (b) For the interconnection to BellSouth's network and access to BellSouth Network Elements, AT&T may purchase Cross-Connects as set forth in Exhibit C, and AT&T may designate within its Virtual Collocation arrangements the placement of telecommunications equipment set forth in Section 5.1 of this Attachment. In the event physical collocation space was previously denied at a location due to technical reasons or space limitations, and that physical collocation space has subsequently become available, AT&T may transition its virtual collocation arrangements to physical collocation arrangements and pay the appropriate non-recurring fees for physical collocation and for the rearrangement or reconfiguration of services terminated in the virtual collocation arrangement. In the event that BellSouth knows when additional space for physical collocation may become available at the

location requested by AT&T, such information will be provided to AT&T in BellSouth's written denial of physical collocation. To the extent that (i) physical collocation space becomes available to AT&T within one hundred eighty (180) days of BellSouth's written denial of AT&T's request for physical collocation, and (ii) AT&T was not informed in the written denial that physical collocation space would become available within such one hundred eighty (180) days, then AT&T may transition its virtual collocation arrangement to a physical collocation arrangement and will receive a credit for any nonrecurring charges previously paid for such virtual collocation. AT&T must arrange with a BellSouth certified vendor for the relocation of equipment from its virtual collocation space to its physical collocation space and will bear the cost of such relocation.

- BellSouth will authorize the conversion of virtual collocation arrangements to physical collocation arrangements without requiring the relocation of the virtual arrangement where there are no extenuating circumstances or technical reasons that would cause the arrangement to become a safety hazard within the Premises or otherwise being in conformance with the terms and conditions of this Attachment and where (1) there is no change to the arrangement; (2) the conversion of the virtual arrangement would not cause the arrangement to be located in the area of the Premises reserved for BellSouth's forecast of future growth; and (3) due to the location of the virtual collocation arrangement, the conversion of said arrangement to a physical arrangement would not impact BellSouth's ability to secure its own facilities. Notwithstanding the foregoing, if the BellSouth Premises is at or nearing space exhaust, BellSouth may authorize the conversion of the virtual arrangement to a physical arrangement even though BellSouth could no longer secure its own facilities.
- 6.11 <u>Cancellation</u>. If, at anytime, AT&T cancels its order for the Collocation Space(s), BellSouth shall return that portion of the charges paid by AT&T which exceed any expenses incurred up to the date that written notice of the cancellation is received. If BellSouth can demonstrate that BellSouth's expenses exceeded the estimated charges paid by AT&T, AT&T will pay BellSouth the additional charges. In no event will the level of reimbursement under this paragraph exceed the maximum amount AT&T would have otherwise paid for work undertaken by BellSouth if no cancellation of the order had occurred.
- 6.12 <u>Licenses.</u> AT&T, at its own expense, will be solely responsible for obtaining from governmental authorities, and any other appropriate agency, entity, or person, all rights, privileges, and licenses necessary or required to operate as a provider of telecommunications services to the public or to occupy the Collocation Space.

# 7 RATES AND CHARGES

- 7.1 BellSouth may begin billing AT&T for recurring charges for the Collocation Space on the date that AT&T executes the written document accepting the Collocation Space pursuant to Section 6.4.3 of this Attachment, or on the date AT&T first occupies the Collocation Space whichever is sooner. If AT&T fails to schedule and complete a walkthrough pursuant to Section 6.4.3, then BellSouth shall begin billing AT&T for recurring charges as of the day after expiration of the timeframe in which AT&T is required to schedule and complete the acceptance walkthrough.
- 7.2 <u>Documentation.</u> BellSouth shall provide documentation to establish the actual Space Preparation Fee.
- 7.3 <u>Cable Installation</u>. Cable Installation Fee(s) are assessed per entrance cable placed.
- 7.4 Floor Space. The floor space charge includes reasonable charges for lighting, heat, air conditioning, ventilation and other allocated expenses associated with maintenance of the Premises but does not include amperage necessary to power AT&T's equipment. When the Collocation Space is enclosed, AT&T shall pay floor space charges based upon the number of square feet so enclosed. When the Collocation Space is not enclosed, AT&T shall pay floor space charges based upon the following floor space calculation: [(depth of the equipment lineup in which the rack is placed) + (0.5 x maintenance aisle depth)+ (0.5 x wiring aisle depth)] X (width of rack and spacers). For purposes of this calculation, the depth of the equipment lineup shall consider the footprint of equipment racks plus any equipment overhang. BellSouth will assign unenclosed Collocation Space in conventional equipment rack lineups where feasible. In the event AT&T's collocated equipment requires special cable racking, isolated grounding or other treatment which prevents placement within conventional equipment rack lineups, AT&T shall be required to request an amount of floor space sufficient to accommodate the total equipment arrangement. Floor space charges are due beginning with the date on which BellSouth releases the Collocation Space for occupancy or on the date AT&T first occupies the Collocation Space, whichever is sooner.
- 7.5 <u>Power</u>. BellSouth shall make available –48 Volt (-48V) DC power for AT&T's Collocation Space at a BellSouth Power Board or BellSouth Battery Distribution Fuse Bay ("BDFB") at AT&T's option within the Premises.

- 7.5.1 The determination of the specific BellSouth Power Board or specific BellSouth BDFB as the power source will be made at BellSouth's sole, but reasonable discretion. BellSouth reserves the right to make this determination in the event of a potential overload condition or for other technical reasons.
- 7.5.2 Charges for -48V DC power will be assessed per ampere per month based upon the BellSouth Certified Vendor engineered and installed power feed fused ampere capacity. Recurring power charges begin on the Space Ready Date, or on the date AT&T first occupies the Collocation Space, whichever is sooner. Rates include redundant feeder fuse positions (A&B) and cable rack to AT&T's equipment or space enclosure.
- 7.5.3 Charges for AC power will be assessed per breaker ampere per month based upon the BellSouth Certified Vendor engineered and installed power feed fused ampere capacity. Rates include the provision of commercial and standby AC power. Charges for AC power shall be assessed pursuant to the rates specified in Exhibit C of this Attachment, incorporated herein by this reference. AC power voltage and phase ratings shall be determined on a per location basis.
- Other. If no rate is identified in the contract, the rate for the specific service or function will be negotiated by the Parties upon request by either Party. Payment of all other charges under this Attachment shall be due thirty (30) days after receipt of the bill (payment due date). AT&T will pay a late payment charge of one and one-half percent (1-1/2%) assessed monthly on any balance which remains unpaid after the payment due date.

# 8 INSURANCE

8.1 Insurance coverage shall be maintained pursuant to Section 21 of the General Terms and Conditions of this Agreement, incorporated herein by this reference.

# 9 MECHANICS LIENS

9.1 If any mechanics lien or other liens shall be filed against property owned by either Party (BellSouth or AT&T), or any improvement thereon by reason of or arising out of any labor or materials furnished or alleged to have been furnished or to be furnished to or for the other Party or by reason of any changes, or additions to said property made at the request or under the direction of the other Party, the other Party directing or requesting those changes shall, within thirty (30) days after receipt of written notice from the

Party against whose property said lien has been filed, either pay such lien or cause the same to be bonded off the affected property in the manner provided by law. The Party causing said lien to be placed against the property of the other shall also defend, at its sole cost and expense, on behalf of the other, any action, suit or proceeding which may be brought for the enforcement of such liens and shall pay any damage and discharge any judgment entered thereon.

#### 10 INSPECTIONS

BellSouth shall conduct an inspection of AT&T's equipment and facilities in the Collocation Space(s) prior to the activation of facilities between AT&T's equipment and equipment of BellSouth. BellSouth may conduct an inspection if AT&T adds equipment and may otherwise conduct routine inspections at reasonable intervals mutually agreed upon by the Parties. BellSouth shall provide AT&T with a minimum of forty-eight (48) hours or two (2) business days, whichever is greater, advance notice of all such inspections. All costs of such inspection shall be borne by BellSouth. If, as a result of the inspection by BellSouth, AT&T is found to be in non-compliance with the terms and conditions of this section, AT&T must modify its installation to achieve compliance.

#### 11 SECURITY AND SAFETY REQUIREMENTS

11.1 The security and safety requirements set forth in this section are as stringent as the security requirements that BellSouth will maintain at its own premises either for its own employees or for authorized contractors. Only BellSouth employees, BellSouth Certified Vendors and authorized employees, authorized Guests, pursuant to Section 3.3 of this Attachment, or authorized agents of AT&T will be permitted in the BellSouth Premises. AT&T shall provide its employees and agents with picture identification which must be worn and visible at all times while in the Collocation Space or other areas in or around the Premises. The photo identification card shall bear, at a minimum, the employee's or agent's name and photo, and AT&T's name. BellSouth reserves the right to remove from its Premises any employee or agent of AT&T not possessing identification issued by AT&T. AT&T shall hold BellSouth harmless for any damages resulting from such removal of its personnel from BellSouth Premises in accordance with Section 6 of the General Terms and Conditions of this Attachment, incorporated herein by this reference. AT&T shall be solely responsible for ensuring that any Guest of AT&T is in compliance with all subsections of this Section 11.

- 11.2 AT&T will be required, at its own expense, to conduct a statewide investigation of criminal history records for each AT&T employee or agent hired by AT&T within two (2) years prior to being considered for work on the BellSouth Premises, for the states/counties where the AT&T employee or agent has worked and lived for the past five years. Where state law does not permit statewide collection or reporting, an investigation of the applicable counties is acceptable.
- 11.3 AT&T will administer to their personnel assigned to the BellSouth Premises security training either provided by BellSouth or meeting criteria defined by BellSouth.
- 11.4 AT&T shall not assign to the BellSouth Premises any personnel with records of felony criminal convictions. AT&T shall not assign to the BellSouth Premises any personnel with records of misdemeanor convictions, except for misdemeanor traffic violations, without advising BellSouth of the nature and gravity of the offense(s). BellSouth reserves the right to refuse building access to any AT&T personnel who have been identified to have misdemeanor convictions. Notwithstanding the foregoing, in the event that AT&T chooses not to advise BellSouth of the nature and gravity of any misdemeanor conviction, AT&T may, in the alternative, certify to BellSouth that it shall not assign to the BellSouth Premises any personnel with records of misdemeanor convictions (other than misdemeanor traffic violations).
- 11.5 For each AT&T employee or agent hired by AT&T within five (5) years of being considered for work on the BellSouth Premises, who requires access to a BellSouth Premises pursuant to this agreement, AT&T shall furnish BellSouth, prior to an employee or agent gaining such access, a certification that the aforementioned background check and security training were completed. The certification will contain a statement that no felony convictions were found and certifying that the security training was completed by the employee or agent. If the employee's or agent's criminal history includes misdemeanor convictions, AT&T will disclose the nature of the convictions to BellSouth at that time. In the alternative, AT&T may certify to BellSouth that it shall not assign to the BellSouth Premises any personnel with records of misdemeanor convictions other than misdemeanor traffic violations.
- 11.5.1 For all other AT&T employees requiring access to a BellSouth Premises pursuant to this Attachment, AT&T shall furnish BellSouth, prior to an employee gaining such access, a certification that the employee is not subject to the requirements of Section 11.5 above and that security training was completed by the employee.

- 11.6 At BellSouth's request, AT&T shall promptly remove from the BellSouth Premises any employee or agent of AT&T's BellSouth does not wish to grant access to its Premises pursuant to any investigation conducted by BellSouth.
- 11.7 Notification to BellSouth. BST reserves the right to interview AT&T's employees, agents, or contractors in the event of wrongdoing in or around BellSouth's property or involving BellSouth's or another AT&T's property or personnel, provided that BellSouth shall provide reasonable notice to AT&T's Security contact of such interview and arranges for AT&T's Security personnel to participate. AT&T and its contractors shall reasonably cooperate with BellSouth's investigation into allegations of wrongdoing or criminal conduct committed by, witnessed by, or involving AT&T's employees, agents, or contractors. Additionally, BellSouth reserves the right to bill AT&T for all reasonable costs associated with investigations involving its employees, agents or contractors if it is established and mutually agreed in good faith that AT&T's employees, agents or contractors are responsible for the alleged act. BellSouth shall bill AT&T for BellSouth property which is stolen or damaged where an investigation determines the culpability of AT&T's employees, agents or contractors and where AT&T agrees, in good faith, with the results of such investigation. AT&T shall notify BellSouth in writing immediately in the event that AT&T discovers one of its employees or agents already working on the BellSouth Premises is a possible security risk. Upon request of the other Party, the Party who is the employer shall discipline consistent with its employment practices, up to and including removal from the BellSouth Premises, any employee or agent found to have violated the security and safety requirements of this section. AT&T shall hold BellSouth harmless for any damages resulting from such removal of its personnel from BellSouth premises in accordance with Section 10 of the General Terms and Conditions of this Agreement, incorporated herein by this reference.
- 11.8 <u>Use of Supplies</u>. Unauthorized use of telecommunications equipment or supplies by either Party, whether or not used routinely to provide telephone service (e.g. plug-in cards), will be strictly prohibited and handled appropriately. Costs associated with such unauthorized use may be charged to the offending Party, as may be all associated investigative costs.
- 11.9 <u>Use of Official Lines</u>. Except for non-toll calls necessary in the performance of their work, neither party shall use the telephones of the other Party on the BellSouth Premises. Charges for unauthorized telephone calls may be charged to the offending Party, as may be all associated investigative costs.

- 11.10 <u>Accountability</u>. Full compliance with the Security requirements of this section shall in no way limit the accountability of either Party to the other for the improper actions of its employees or agents.
- 11.11 BellSouth shall not use any information it collects in the course of implementing or operating security arrangements or other activities for marketing or any other purpose.
- BellSouth shall exercise the same level of care it provides to itself to prevent harm or damage to AT&T, its employees, agents or end users, or their property. BellSouth agrees to take reasonable and prudent steps to ensure the adequate protection of AT&T property located within BellSouth Premises including, but not limited to:
- 11.12.1 Agreeing not to use card access readers and devices that use cards that are encoded identically or mechanized coded locks on external doors or on internal doors to spaces that house AT&T equipment.
- Insure that the area that houses AT&T's equipment is adequately secured and monitored to prevent unauthorized entry.
- Assuring that the physical security and the means of ingress and admission to spaces that house AT&T equipment or equipment enclosures are equal to or exceed those provided for BellSouth pursuant to BellSouth admissions practices.
- Installing security studs in the hinge plates of doors having exposed hinges with removable pins if such leads to spaces that contain or house AT&T equipment or equipment enclosures.
- 11.12.5 Controlling access from passenger and freight elevators by continuous surveillance or by installing security partitions, security grills, locked gates or doors between elevator lobbies and spaces that contain or house AT&T equipment or equipment enclosures.
- BellSouth will provide notification to designated personnel of an actual or attempted security breach of AT&T's Collocation Space, upon BellSouth discovery of such breach.

## 12 NOTIFICATION OF SERVICE AFFECTING ACTIVITY WITHIN THE BELLSOUTH PREMISES

12.1 BellSouth shall provide AT&T with written notice five (5) business days prior to those instances where BellSouth or its subcontractors may be performing non-emergency work that may directly affect the Collocation Space occupied by AT&T or that is directly related to AT&T circuits that support AT&T equipment. BellSouth will inform AT&T by telephone of any emergencyrelated activity that BellSouth or its subcontractors may be performing that may directly affect the Collocation Space occupied by AT&T or that is directly related to AT&T circuits that support AT&T equipment. Notification of any emergency-related activity shall be made as soon as practicable after BellSouth learns that such emergency activity is necessary but in no event longer than thirty (30) minutes after such time. To the extent that the Emergency Notification Process requires BellSouth to incur additional costs, AT&T shall reimburse BellSouth for such costs. The Access Carrier Advocacy Center ("ACAC") shall be the single point of contact on all matters pertaining to the following areas:

> Equipment or Central Office Engineering Outside Plant Engineering Physical & Logical Security Provisioning Maintenance

> > Billing

Operations
Site and Building Managers
Environmental and Safety

#### 13 DESTRUCTION OF COLLOCATION SPACE

In the event a Collocation Space is wholly or partially damaged by fire, windstorm, tornado, flood or by similar causes to such an extent as to be rendered wholly unsuitable for AT&T's permitted use hereunder, then either Party may elect within ten (10) days after such damage, to terminate this Attachment, only with respect to the damaged Collocation Space, and if either Party shall so elect, by giving the other written notice of termination, both Parties shall stand released of and from further liability under the terms hereof. If a Collocation Space shall suffer only minor damage and shall not be rendered wholly unsuitable for AT&T's permitted use, or is damaged and the option to terminate is not exercised by either Party, BellSouth covenants and agrees to proceed promptly without expense to AT&T, except for improvements not the

property of BellSouth, to repair the damage. BellSouth shall have a reasonable time within which to rebuild or make any repairs, and such rebuilding and repairing shall be subject to delays caused by storms, shortages of labor and materials, government regulations, strikes, walkouts, and causes beyond the control of BellSouth, which causes shall not be construed as limiting factors, but as exemplary only. AT&T may, at its own expense, accelerate the rebuild of its Collocation Space and equipment, provided however, that a BellSouth Certified Vendor is used and the necessary space preparation has been completed. Rebuild of equipment must be performed by a BellSouth Certified Vendor. If AT&T's acceleration of the project increases the cost of the project, then those additional charges will be incurred by AT&T. Where allowed and where practical, AT&T may erect a temporary facility while BellSouth rebuilds or makes repairs. In all cases where a damaged Collocation Space shall be rebuilt or repaired, AT&T shall be entitled to an equitable abatement of rent and other charges, depending upon the unsuitability of such damaged Collocation Space for AT&T's permitted use, until such Collocation Space is fully repaired and restored and AT&T's equipment installed therein (but in no event later than thirty (30) days after the Collocation Space is fully repaired and restored). Where AT&T has placed an Adjacent Arrangement pursuant to Section 3.4 of this Attachment, AT&T shall have the sole responsibility to repair or replace said Adjacent Arrangement provided herein. Pursuant to this section, BellSouth will restore the associated services to the Adjacent Arrangement.

#### 14 EMINENT DOMAIN

14.1 If the whole of a Collocation Space or Adjacent Arrangement shall be taken by any public authority under the power of eminent domain, then this Attachment shall terminate only with respect to such taken Collocation Space or Adjacent Arrangement as of the day possession shall be taken by such public authority and rent and other charges for such taken Collocation Space or Adjacent Arrangement shall be paid up to that day with proportionate refund by BellSouth of such rent and charges as may have been paid in advance for a period subsequent to the date of the taking. If any part of the Collocation Space or Adjacent Arrangement shall be taken under eminent domain, BellSouth and AT&T shall each have the right to terminate this Attachment only with respect to such part of the Collocation Space or Adjacent Arrangement taken and declare the same null and void, by written notice of such intention to the other Party within ten (10) days after such taking.

#### 15 RELOCATION OF AT&T'S EQUIPMENT

Except as otherwise stated in this Attachment, BellSouth shall use its best efforts to prevent AT&T from having to relocate its equipment during the term of this Attachment. If AT&T, at BellSouth's request, agrees to relocate its equipment, then BellSouth shall reimburse AT&T for any and all costs reasonably associated with such relocation.

#### 16 NONEXCLUSIVITY

AT&T understands that this Attachment is not exclusive and that BellSouth may enter into similar agreements with other parties. Assignment of space pursuant to all such agreements shall be determined by space availability and made on a first come, first served basis in accordance with the procedures established in this Attachment of obtaining Collocation Space.

### ENVIRONMENTAL AND SAFETY PRINCIPLES

The following principles provide basic guidance on environmental and safety issues when applying for and establishing Physical Collocation arrangements.

#### 1. GENERAL PRINCIPLES

- 1.1 Compliance with Applicable Law. BellSouth and AT&T agree to comply with applicable federal, state, and local environmental and safety laws and regulations including U.S. Environmental Protection Agency ("USEPA") regulations issued under the Clean Air Act ("CAA"), Clean Water Act ("CWA"), Resource Conservation and Recovery Act ("RCRA"), Comprehensive Environmental Response, Compensation and Liability Act ("CERCLA"), Superfund Amendments and Reauthorization Act ("SARA"), the Toxic Substances Control Act ("TSCA"), and OSHA regulations issued under the Occupational Safety and Health Act of 1970, as amended and NFPA and National Electrical Codes ("NEC") and the NESC ("Applicable Laws"). Each Party shall notify the other if compliance inspections are conducted by regulatory agencies and/or citations are issued that relate to any aspect of this agreement.
- 1.2 <u>Notice</u>. BellSouth and AT&T shall provide notice to the other, including Material Safety Data Sheets ("MSDS"), of known and recognized physical hazards or Hazardous Chemicals existing on site or brought on site. Each Party is required to provide specific notice for known potential Imminent Danger conditions. AT&T should contact 1-800-743-6737 for BellSouth MSDS sheets.
- 1.3 <u>Practices/Procedures</u>. BellSouth may make available additional environmental control procedures for AT&T to follow when working at a BellSouth Premises (See Section 2, below). These practices/procedures will represent the regular work practices required to be followed by the employees and contractors of BellSouth for environmental protection. AT&T will require its contractors, agents and others accessing the BellSouth Premises to comply with these practices. Section 2 lists the Environmental categories where BST practices should be followed by AT&T when operating in the BellSouth Premises.
- 1.4 <u>Environmental and Safety Inspections</u>. BellSouth reserves the right to inspect the AT&T space with proper notification. BellSouth reserves the right to stop any AT&T work operation that imposes Imminent Danger to the environment, employees or other persons in the area or Facility.
- 1.5 <u>Hazardous Materials Brought On Site</u>. Any hazardous materials brought into, used, stored or abandoned at the BellSouth Premises by AT&T are owned by AT&T. AT&T will indemnify BellSouth for claims, lawsuits or damages to persons or property caused by these

materials. Without prior written BellSouth approval, no substantial new safety or environmental hazards can be created by AT&T or different hazardous materials used by AT&T at the BellSouth Facility. AT&T must demonstrate adequate emergency response capabilities for its materials used or remaining at the BellSouth Facility.

- 1.6 Spills and Releases. When contamination is discovered at a BellSouth Premises, the party discovering the condition must notify BellSouth. All Spills or Releases of regulated materials will immediately be reported by AT&T to BellSouth.
- 1.7 Coordinated Environmental Plans and Permits. BellSouth and AT&T will coordinate plans, permits or information required to be submitted to government agencies, such as emergency response plans, spill prevention control and countermeasures (SPCC) plans and community reporting. If fees are associated with filing, BellSouth and AT&T will develop a cost sharing procedure. If BellSouth's permit or EPA identification number must be used, AT&T must comply with all of BellSouth's permit conditions and environmental processes, including environmental "best management practices (BMP)" (see Section 2, below) and/or selection of BST disposition vendors and disposal sites.
- 1.8 Environmental and Safety Indemnification. BellSouth and AT&T shall indemnify, defend and hold harmless the other party from and against any claims (including, without limitation, third-party claims for personal injury or death or real or personal property damage), judgments, damages, (including direct and indirect damages, and punitive damages), penalties, fines, forfeitures, costs, liabilities, interest and losses arising in connection with the violation or alleged violation of any Applicable Law or contractual obligation or the presence or alleged presence of contamination arising out of the acts or omissions of the indemnifying party, its agents, contractors, or employees concerning its operations at the Facility.

#### 2. <u>CATEGORIES FOR CONSIDERATION OF ENVIRONMENTAL ISSUES</u>

When performing functions that fall under the following Environmental categories on BellSouth's Premises, AT&T agrees to comply with the applicable sections of the current issue of BellSouth's Environmental and Safety Methods and Procedures (M&Ps), incorporated herein by this reference. AT&T further agrees to cooperate with BellSouth to ensure that AT&T's employees, agents, and/or subcontractors are knowledgeable of and satisfy those provisions of BellSouth's Environmental M&Ps which apply to the specific Environmental function being performed by AT&T, its employees, agents and/or subcontractors.

The most current version of reference documentation must be requested from BellSouth.

#### 2. Categories for Consideration of Environmental Issues (cont.)

ENVIRONMENTAL CATEGORIES	ENVIRONMENTAL ISSUES	ADDRESSED BY THE FOLLOWING DOCUMENTATION
Disposal of hazardous material or other regulated material (e.g., batteries, fluorescent tubes, solvents & cleaning materials)	Pollution liability insurance  EVET approval of contractor	Std T&C 450 GU-BTEN-001BT, Chapter 4 Std T&C 660-3 GU-BTEN-001BT, Chapter 10
Emergency response	Hazmat/waste release/spill firesafety emergency	GU-BTEN-001BT, Chapter Building Emergency Operations Plan (EOP) (specific to Premises)
Contract labor/outsourcing for services with environmental implications to be performed on BellSouth Premises (e.g., disposition of hazardous material/waste; maintenance of storage tanks)	Performance of services in accordance with BST's environmental M&Ps  Insurance	Std T&C 450 Std T&C 450-B (Contact E/S or your DEC/LDEC for copy of appropriate E/S M&Ps.) Std T&C 660
Transportation of hazardous material	Pollution liability insurance EVET approval of contractor	Std T&C 450 GU-BTEN-001BT, Chapter 4 Std T&C 660-3 GU-BTEN-001BT, Chapter 10
Maintenance/operations work which may produce a waste  Other maintenance work	Protection of BST employees and equipment	Std T&C 450 GU-BTEN-001BT, Chapter 10 29CFR 1910.147 29CFR 1910 Subpart O

Janitorial services	All waste removal and disposal	P&SM Manager - Procurement
	must conform to all applicable	GU-BTEN-001BT, Chapter 4,
	federal, state and local	GU-BTEN-001BT, Chapter 3
	regulations	BSP 010-170-001BS
		(Hazcom)
	All HazMat & Waste	
	Asbestos notification	
	protection of BST employees	
	and equipment	
Manhole cleaning	Pollution liability insurance	Std T&C 450
		Std T&C 660-3
	Manhole entry requirements	BSP 620-145-011PR
		Issue A, August 1996
	EVET approval of contractor	GU-BTEN-001BT, Chapter 10
		RL9706008BT
Removing or disturbing	Asbestos work practices	GU-BTEN-001BT, Chapter 3
building materials that may		
contain asbestos		

#### 3. <u>DEFINITIONS</u>

Generator. Under RCRA, the person whose act produces a Hazardous Waste, as defined in 40 CFR 261, or whose act first causes a Hazardous Waste to become subject to regulation. The Generator is legally responsible for the proper management and disposal of Hazardous Wastes in accordance with regulations.

<u>Hazardous Chemical</u>. As defined in the U.S. Occupational Safety and Health (OSHA) hazard communication standard (29 CFR 1910.1200), any chemical which is a health hazard or physical hazard.

<u>Hazardous Waste</u>. As defined in section 1004 of RCRA.

<u>Imminent Danger</u>. Any conditions or practices at a facility which are such that a danger exists which could reasonably be expected to cause immediate death or serious harm to people or immediate significant damage to the environment or natural resources.

Spill or Release. As defined in Section 101 of CERCLA.

#### 4. <u>ACRONYMS</u>

## <u>DEC/LDEC</u> - Department Environmental Coordinator/Local Department Environmental Coordinator

<u>GU-BTEN-001BT</u> - BellSouth Environmental Methods and Procedures

**EVET** - Environmental Vendor Evaluation Team

<u>P&SM</u> - Property & Services Management

Std. T&C - Standard Terms & Conditions

NESC - National Electrical Safety Codes

#### THREE MONTH CLEC FORECAST

CLEC NAME	DATE
-----------	------

STATE	Central Office/City	CAG ED Sq. Ft.	CAGEI Ba Standard Bays*	ys Non-	FRAME TERMINATI ONS	CLEC Provided BDFB Amps Load		Proposed Applicatio n Date	NOTES
			Days	Bays**					

<sup>\*</sup>Standard bays are defined as racks, bays or cabinets, including equipment and cable, with measurements equal to or less than the following: Width - 26", Depth - 25". The standard height for all collocated equipment bays in BellSouth is 7'0".

Notes: Forecast information will be used for no other purpose than collocation planning.

Forecast with application dates greater than 3 months from the date of submission will not guarantee the reservation of space in the office requested.

<sup>\*\*</sup> Any forecast for non-standard cageless bays must include an attachment describing the quantity and width and depth measurements.

#### **EXHIBIT 4**

#### **EXHIBIT 4**

# ATTACHMENT 4 RATES

-		O A TI	NI Vtl												_			
CC	JLLC	CATI	DN - Kentucky			1	1						1		А	ttachment: 4		Exhibit: B
															Incremental	Incremental	Incremental	Incremental
															Charge -	Charge -	Charge -	Charge -
CA	TE,	NOTES	RATE ELEMENTS	Interi	Zone	BCS	USOC			RATES (\$)			Svc Order	Svc Order	Manual Svc	Manual Svc	Manual Svc	Manual Svc
GC	RY "	NOTES	RATE ELEMENTS	m	Zone	ВСЭ	0300			KAILS (4)					Order vs.			Order vs.
													Elec		Electronic-			Electronic-
													per LSR	_	1st	Add'I	Disc 1st	Disc Add'l
-		-					1				1		per LSK	per Lok	151	Auu i	טואל ואנ	DISC Add I
									Nonrec		Monroourrin	Disconnect			000	RATES (\$)		
	_							Rec	First	Add'l	First	Add'l	COMEC	SOMAN	SOMAN	SOMAN	SOMAN	SOMAN
-								Rec	FIRST	Addi	FIRST	Addi	SOMEC	SUMAN	SUMAN	SOWAN	SUMAN	SUMAN
-	VOIO		LOCATION															
РН	YSIC		LOCATION			L												
			Physical Collocation - Power per Fused Amp			CLO	PE1PL	8.77										
			Physical Collocation - Power per Fused Amp -48V DC Power.															
			(Note 1) ICB rate for existing arrangements provisioned when															
			the power rate included a NRC for power plant construction			CLO	PE1FJ	\$7.68	ICB	ICB								
			Physical Collocation - Co-Carrier Cross Connects - Fiber Cable															
			Support Structure, per linear ft.			CLO	PE1ES	0.003										
			Physical Collocation - Co-Carrier Cross Connects - Copper/Coax															
			Cable Support Structure, per lin. ft.			CLO	PE1DS	0.0045										
			Physical Collocation - Co-Carrier Cross Connects - Application															
			Fee, per application			CLO	PE1DT		535.55									

# AMENDMENT TO THE AGREEMENT BETWEEN TCG OHIO AND

#### BELLSOUTH TELECOMMUNICATIONS, INC. KENTUCKY DATED JULY 20, 2001

Pursuant to this Amendment, (the "Amendment"), TCG Ohio, ("TCG"), and BellSouth Telecommunications, Inc. ("BellSouth"), hereinafter referred to collectively as the "Parties," hereby agree to amend that certain Interconnection Agreement between the Parties dated July 20, 2001, ("Agreement") to be effective upon the date of the last signature executing the Amendment.

WHEREAS, BellSouth and TCG entered into the Agreement on July 20, 2001, and;

NOW THEREFORE, in consideration of the mutual provisions contained herein and other good and valuable consideration, the receipt and sufficiency of which are hereby acknowledged, the Parties hereby covenant and agree as follows:

- 1. The Parties agree to add to the rates in Exhibit A of Attachment 2, the rates set forth in Exhibit 1 of this Amendment, attached hereto and incorporated herein by this reference.
- 2. All of the other provisions of the Agreement, dated July 20, 2001, shall remain in full force and effect.
- 3. Either or both of the Parties is authorized to submit this Amendment to the respective state regulatory authorities for approval subject to Section 252(e) of the Federal Telecommunications Act of 1996.

IN WITNESS WHEREOF, the Parties hereto have caused this Amendment to be executed by their respective duly authorized representatives on the date indicated below.

TCG Ohio		BellSout	h Telecommunications, Inc.
Ву:	Signature on file	Ву:	Signature on file
Name:	Bill C. Peacock Director – Local Services &	Name:	Elizabeth R. A. Shiroishi
Title:	Access Mngt	Title:	Assistant Manager
Date:	September 19, 2002	Date:	September 27, 2002

JNBUNDLE	D NETWORK ELEMENTS - Kentucky			T	•							•		ment: 2		bit: B
CATEGORY	RATE ELEMENTS	Interim	Zone	BCS	USOC			RATES(\$)			Svc Order Submitted Elec per LSR	Svc Order Submitted Manually per LSR	Charge - Manual Svc Order vs. Electronic- 1st	Incremental Charge - Manual Svc Order vs. Electronic- Add'l	Incremental Charge - Manual Svc Order vs. Electronic- Disc 1st	Charge
						Rec		urring	Nonrecurring					Rates(\$)		
-		+					First	Add'l	First	Add'l	SOMEC	SOMAN	SOMAN	SOMAN	SOMAN	SOMAN
The "Z http://v	Zone" shown in the sections for stand-alone loops or loops as part of a www.interconnection.bellsouth.com/become_a_clec/html/interconnection	combination n.htm	n refers	to Geographically Dea	veraged UNE	Zones. To view	Geographically D	eaveraged UNI	E Zone Designat	ions by Central Of	fice, refer to I	nternet Webs	site:			
INBUNDLE	ED LOCAL EXCHANGE SWITCHING(PORTS)															
Eval	ange Porte	-				<b>-</b>										
	nange Ports E: Although the Port Rate includes all available features in GA, K	V I A 9 T	N thod	locited features will i	nood to be or	dorod using rot	ail HSOCs									
NOTE	Although the Fort Kate includes all available leatures in GA, F	LAGI	lw, the u	esireu reatures wiii i	lieed to be of	dered using ret	an osocs									
2-WI	RE VOICE GRADE LINE PORT RATES (RES)					<b>†</b>										
	Kentucky Extended Local Dialing Port without Caller ID capability			UEPSR	UEPWE	1.49	3.74	3.63	2.23	2.13		7.86				
	Low Usage Line Port without Caller ID capability			UEPSR	UEPRT	1.49	3.74	3.63	2.23	2.13		7.86				
				-												
	TUREO															1
FEA	TURES  All Available Vertical Features	-	<del>                                     </del>	UEPSR	UEPVF	0.00	0.00	0.00		<del>                                     </del>	-	7.86				<del>                                     </del>
	All Available vertical reatures	+	<b>-</b>	UEPSK	UEPVF	0.00	0.00	0.00				7.86				
2-WI	RE VOICE GRADE LINE PORT RATES (BUS)															
	Kentucky Extended Local Dialing Port without Caller ID capability			UEPSB	UEPWF	1.49	3.74	3.63	2.23	2.13		7.86				
	Incoming Only without Caller ID capability			UEPSB	UEPBE	1.49	3.74	3.63	2.23	2.13		7.86				
		+														
FEA	TURES															
	All Available Vertical Features			UEPSB	UEPVF	0.00	0.00	0.00				7.86				
IDI INDI E	_  ED PORT/LOOP COMBINATIONS - COST BASED RATE															
NBUNDLE	PORT/LOOP COMBINATIONS - COST BASED RATE	1	ļ													
> Cos	I t Based Rates are applied where BellSouth is required by FCC and/or \$	State Comn	nission r	ule to provide Unbundl	ed Local Switc	hing or Switch Po	orte		<u> </u>		l		<u>I</u>			
	tures shall apply to the Unbundled Port/Loop Combination - Cost Based			•		_		section of this R	ate Exhibit.							
	Office and Tandem Switching Usage and Common Transport Usage ra									n Port/Loop Comb	inations.					
> The	e first and additional Port nonrecurring charges apply to Not Currently C	ombined Co	ombos.	For Currently Combin	ed Combos, th	ne nonrecurring c	harges shall be t	nose identified in	the Nonrecurrir	ng - Currently Com	bined section	s. Additional	NRCs may			
apply	also and are categorized accordingly.			T	•		1					•				
			<u> </u>													
0.14"	DE VOICE CRADE I OOR WITH A WIRE LINE BORT (S	EC/	<u> </u>		1	1				1	-					1
2-1/1	RE VOICE GRADE LOOP WITH 2-WIRE LINE PORT (R	<u>=3)</u>	<del>                                     </del>			<del> </del>				<del>                                     </del>	-					<del>                                     </del>
UNF	 Port/Loop Combination Rates	+	1		1	1				+	-					<del>                                     </del>
0.1.2	2-Wire VG Loop/Port Combo - Zone 1	+	1		<del> </del>	10.79				+	1					<del>                                     </del>
	2-Wire VG Loop/Port Combo - Zone 2	+	2		<del> </del>	15.52				+	1					<b>†</b>
	2-Wire VG Loop/Port Combo - Zone 3	1	3			31.74										
UNE	Loop Rates															
	2-Wire Voice Grade Loop (SL1) - Zone 1		1	UEPRX	UEPLX	9.64										
	2-Wire Voice Grade Loop (SL1) - Zone 2		2	UEPRX	UEPLX	14.37										
	2-Wire Voice Grade Loop (SL1) - Zone 3		3	UEPRX	UEPLX	30.59										
			ļ							1						ļ
2-Wir	e Voice Grade Line Port Rates (Res)	<u> </u>	ļ		HEDWE	ļ			ļ		ļ					<u> </u>
	Kentucky Extended Local Dialing Port without Caller ID capability			UEPRX	UEPWE	1.15	21,29	15.49	2.85	2.67		7.86				
	Low Usage Line Port without Caller ID capability			UEPRX	UEPRT	1.15	21.29	15.49	2.85	2.67		7.86				
FEAT	URES		1	Ī	1	1			1	Ì	1		l		l	1

												:				1.
												Svc Order		Incremental	Incremental	Incremen
											Submitted	Submitted		Charge -	Charge -	Charge
											Elec	Manually	Manual Svc	Manual Svc	Manual Svc	Manual Sv
TEGORY	RATE ELEMENTS	Interim	Zone	BCS	USOC			RATES(\$)			per LSR	per LSR	Order vs.	Order vs.	Order vs.	Order vs.
											•		Electronic-	Electronic-	Electronic-	Electronic
													1st	Add'l	Disc 1st	Disc Add'
															2.00 .00	21007144
						Rec	Nonred		Nonrecurring					Rates(\$)		
							First	Add'l	First	Add'l	SOMEC		SOMAN	SOMAN	SOMAN	SOMAN
_	All Features Offered	-	-	UEPRX	UEPVF	0.00	0.00	0.00	1		1	7.86				
LOCAL	I . NUMBER PORTABILITY								1							
LOUAL	Local Number Portability (1 per port)			UEPRX	LNPCX	0.35										
	, , , , , , , , , , , , , , , , , , , ,															1
NONRI	ECURRING CHARGES (NRCs) - CURRENTLY COMBINED															
	2-Wire Voice Grade Loop / Line Port Combination - Conversion -															
	Switch-as-is			UEPRX	USAC2		0.10	0.10				7.86				
	2-Wire Voice Grade Loop / Line Port Combination - Conversion -															
	Switch with change	1	<b>.</b>	UEPRX	USACC		0.10	0.10			ļ	7.86				ļ
ADDIT	 ONAL NRCs															
AUUIII	2-Wire Voice Grade Loop/Line Port Combination - Subsequent		-						-		1					
	Activity			UEPRX	USAS2	0.00	0.00	0.00				7.86				
	rounty			OLITOX	CONOL	0.00	0.00	0.00				7.00				
2-WIRF	VOICE GRADE LOOP WITH 2-WIRE LINE PORT (BUS)															
UNE Po	ort/Loop Combination Rates															
	2-Wire VG Loop/Port Combo - Zone 1		1			10.79										
	2-Wire VG Loop/Port Combo - Zone 2		2			15.52										
	2-Wire VG Loop/Port Combo - Zone 3		3			31.74										
UNE Lo	pop Rates		<b>.</b>													<u> </u>
	2-Wire Voice Grade Loop (SL1) - Zone 1		1	UEPBX	UEPLX	9.64										<del> </del>
	2-Wire Voice Grade Loop (SL1) - Zone 2	-	2	UEPBX	UEPLX	14.37										ļ
_	2-Wire Voice Grade Loop (SL1) - Zone 3		3	UEPBX	UEPLX	30.59										
2-Wire	I Voice Grade Line Port (Bus)	+	<del>                                     </del>													<del>                                     </del>
Z-WIIG	T		<b>†</b>		<del> </del>											<b>———</b>
	Kentucky Extended Local Dialing Port without Caller ID capability			UEPBX	UEPWF	1.15	21.29	15.49	2.85	2.67		7.86				
	Incominy Only without Caller ID capability			UEPBX	UEPBE	1.15	21.29	15.49	2.85	2.67		7.86				
						_	_									
LOCAL	NUMBER PORTABILITY															
	Local Number Portability (1 per port)		<b>.</b>	UEPBX	LNPCX	0.35			<b>.</b>							ļ
											ļ					ļ
FEATU	All Features Offered	+	<del>                                     </del>	UEPBX	UEPVF	0.00	0.00	0.00	<del>                                     </del>		<b> </b>	7.86	<b> </b>			
+-	All Features Oriered	-	<del>}                                    </del>	UEPBX	UEPVF	0.00	0.00	0.00	+			7.86				<del>                                     </del>
NONRI	L ECURRING CHARGES (NRCs) - CURRENTLY COMBINED	+	<del>                                     </del>		+				<del>                                     </del>				<b> </b>			$\vdash$
HOME	2-Wire Voice Grade Loop / Line Port Combination - Conversion -	1	<del>                                     </del>		1				<u> </u>		1		1			
	Switch-as-is			UEPBX	USAC2		0.10	0.10				7.86				
	2-Wire Voice Grade Loop / Line Port Combination - Conversion -			-												
	Switch with change			UEPBX	USACC		0.10	0.10				7.86				
4007	ONAL NEC-															
ADDITI	ONAL NRCs  2-Wire Voice Grade Loop/Line Port Combination - Subsequent	+	<del>                                     </del>		+				<b>_</b>		<del>                                     </del>		-			
	12-vvire voice Grage Loop/Line Port Compination - Subsequent		1		1				I	ı	1	I			1	1

# THIRD AMENDMENT TO THE AGREEMENT BETWEEN TCG OHIO AND

# BELLSOUTH TELECOMMUNICATIONS, INC. KENTUCKY DATED JULY 20, 2001

Pursuant to this Amendment, (the "Amendment"), TCG Ohio ("TCG"), and BellSouth Telecommunications, Inc. ("BellSouth"), hereinafter referred to collectively as the "Parties," hereby agree to amend that certain Interconnection Agreement between the Parties dated July 20, 2001, ("Agreement").

WHEREAS, BellSouth and TCG entered into the Agreement on July 20, 2001, and;

NOW THEREFORE, in consideration of the mutual provisions contained herein and other good and valuable consideration, the receipt and sufficiency of which are hereby acknowledged, the Parties hereby covenant and agree as follows:

- 1. The Parties agree to delete the rates in Attachment 1, Exhibit A, Attachment 2, Exhibit A, Attachment 3, Exhibit A, Attachment 4, Exhibit C and Attachment 6, Exhibit E in their entirety for the state of Kentucky and replace with the rates ordered by the Kentucky Public Service Commission in Administrative Case No. 382, as set forth in Exhibit 1 attached hereto and incorporated herein by this reference.
- 2. The Parties agree to delete sections 2.7 2.11.9 of Attachment 2 in its entirety and replace it with the provisions as set forth in Exhibit 2 attached hereto and incorporated herein by this reference.
- 3. All of the other provisions of the Agreement, dated July 20, 2001, shall remain in full force and effect.
- 4. Either or both of the Parties is authorized to submit this Amendment to the respective state regulatory authorities for approval subject to Section 252(e) of the Federal Telecommunications Act of 1996.

IN WITNESS WHEREOF, the Parties hereto have caused this Amendment to be executed by their respective duly authorized representatives on the date indicated below.

# TCG Ohio BellSouth Telecommunications, Inc. By: Signature on file By: Signature on file Name: Bill C. Peacock Name: Elizabeth R. A. Shiroishi Director – Local Services & Title: Assistant Director Date: October 17, 2002 Date: October 23, 2002

RESA	LE DIS	COUNTS AND RATES - Kentucky												Attachr	ment: 1	Exhi	bit: C
												Svc Order	Svc Order	Incremental	Incremental	Incremental	Incremental
												Submitted	Submitted	Charge -	Charge -	Charge -	Charge -
			Interi									Elec	Manually	Manual Svc	Manual Svc	Manual Svc	Manual Svc
CATE	GORY	RATE ELEMENTS	m	Zone	BCS	USOC			RATES(\$)			per LSR	per LSR	Order vs.	Order vs.	Order vs.	Order vs.
												_	_	Electronic-	Electronic-	Electronic-	Electronic-
														1st	Add'l	Disc 1st	Disc Add'l
								Nonrec	urring	Nonrecurring	Disconnect			OSS	Rates(\$)		
							Rec	First	Add'l	First	Add'l	SOMEC	SOMAN	SOMAN	SOMAN	SOMAN	SOMAN
									7.44		71441						
APPLI	CABLE I	DISCOUNTS															
		Residence %					16.79										
		Business %					15.54										
		CSAs %					15.54										
OPER/	ATIONAL	SUPPORT SYSTEMS (OSS) RATES															
		Electronic LSR				SOMEC		7.88	7.88	6.82	6.82						
		Manual LSR				SOMAN		7.86	7.86	0.99	0.99						

LINIBURY		NETWORK ELEMENTO W															
UNBUN	ULE	NETWORK ELEMENTS - Kentucky		1	Т	1	T								ment: 2		bit: B
													1	Incremental		Incremental	
													Submitted		Charge -	Charge -	Charge -
		DATE ELEMENTO	Interi	<b>-</b>	500				D.4.T.F.O(A)			Elec			Manual Svc		Manual Svc
CATEGOR	KY	RATE ELEMENTS	m	Zone	BCS	USOC			RATES(\$)			per LSR	per LSR	Order vs.	Order vs.	Order vs.	Order vs.
														Electronic-	Electronic-	Electronic-	Electronic-
														1st	Add'l	Disc 1st	Disc Add'l
-								Mana		Name and a second	Di			000	Rates(\$)		
<b>—</b>			-				Rec		curring		g Disconnect	001150	001111			001141	001141
					<u> </u>	l		First	Add'l	First	Add'l			SOMAN		SOMAN	SOMAN
		ne" shown in the sections for stand-alone loops or loops as	-			eographically	y Deaveraged U	NE Zones. To	view Geograp	hically Deaver	aged UNE Zon	e Designation	ons by Cent	ral Office, refe	er to internet	Website:	
ht	tp://w	ww.interconnection.bellsouth.com/become_a_clec/html/inter	rconnec	tion.ht	m												
OPERATION	ONAL	SUPPORT SYSTEMS															
		1) Electronic Service Order: CLEC should contact its contract															is rate
		is the BellSouth regional electronic service ordering charge.															
		<ol><li>Any element that can be ordered electronically will be bill</li></ol>															
th	ose e	lements that cannot be ordered electronically at present per t	the BBR	R-LO, th	e listed SOMEC rate	e in this cate	gory reflects the	e charge that	would be billed	to a CLEC or	ce electronic	ordering cap	pabilities co	me on-line fo	r that element	t. Otherwise,	the manual
or	derin	g charge, SOMAN, will be applied to a CLECs bill when it sub	bmits ar	ı LSR t	o BellSouth.												
		Manual Service Order Charge, per LSR, Disconnect Only (KY)				SOMAN				0.99							
		Electronic OSS Charge, per LSR, submitted via BST's OSS															1
		interactive interfaces (Regional)				SOMEC		7.88									
		XCHANGE ACCESS LOOP						-									
2-	WIRE	ANALOG VOICE GRADE LOOP															
		2-Wire Analog Voice Grade Loop - Service Level 1- Zone 1		1	UEANL	UEAL2	10.56	46.66	22.57	26.65	7.65		7.86				
		2-Wire Analog Voice Grade Loop - Service Level 1- Zone 2		2	UEANL	UEAL2	15.34	46.66	22.57	26.65	7.65		7.86				
		2-Wire Analog Voice Grade Loop - Service Level 1- Zone 3		3	UEANL	UEAL2	31.11	46.66	22.57	26.65	7.65		7.86				
		Loop Testing - Basic 1st Half Hour			UEANL	URET1		46.88	46.88				7.86				
		Loop Testing - Basic Additional Half Hour			UEANL	URETA		24.16	24.16				7.86				
		CLEC to CLEC Conversion Charge Without Outside Dispatch															
		(UVL-SL1)			UEANL	UREWO		15.78	8.94				7.86				
		Engineering Information Document (EI)			UEANL	UEANM		13.49	13.49								
		Manual Order Coordination for UVL-SL1s (per loop)			UEANL	UEAMC		9.00	9.00								
		Order Coordination for Specified Conversion Time for UVL-SL1															
L		(per LSR)			UEANL	OCOSL		23.01	23.01								
2-		Unbundled COPPER LOOP	<u> </u>				10.50	44.00		0= 04							
		2-Wire Unbundled Copper Loop - Non-Designed Zone 1	- !	1	UEQ	UEQ2X	10.58	44.97	20.89	25.64	6.65		7.86				
		2 Wire Unbundled Copper Loop - Non-Designed - Zone 2	ı.	2	UEQ	UEQ2X	11.51	44.97	20.89	25.64	6.65		7.86				
-		2 Wire Unbundled Copper Loop - Non-Designed - Zone 3	I	3	UEQ	UEQ2X	13.19	44.97	20.89	25.64	6.65		7.86				
		Order Coordination 2 Wire Unbundled Copper Loop - Non-			LIFO	LICDMC		0.00	0.00								
-		Designed (per loop) Engineering Information Document	-		UEQ UEQ	USBMC		9.00 13.49	9.00 13.49								-
-		Loop Testing - Basic 1st Half Hour	-		UEQ	URET1		46.88	46.88				7.86				<del></del>
-		Loop Testing - Basic Tst Hall Hour  Loop Testing - Basic Additional Half Hour	-		UEQ	URETA		24.16	24.16				7.86				<del></del>
		CLEC to CLEC Conversion Charge Without Outside Dispatch	1		ULQ	UKLIA		24.10	24.10				7.00				-
		(UCL-ND)			UEQ	UREWO		14.27	7.43				7.86				
UNBUNDI	ED E	XCHANGE ACCESS LOOP			OLQ	OKEVVO		17.21	7.40				7.00				
		ANALOG VOICE GRADE LOOP															
<del>  -</del>		2 Wire Analog Voice Grade Loop-Service Level 1-Line Splitting-	1	<b>!</b>		1					<b>-</b>	<u> </u>	<u> </u>	1	<b> </b>	<b> </b>	<b>—</b>
		Zone 1		1	UEPSR UEPSB	UEALS	10.56	46.66	22.57	26.65	7.65		7.86				1
		2 Wire Analog Voice Grade Loop-Service Level 1-Line Splitting-		t i				.0.00	22.07	23.00					1	1	
		Zone 1		1	UEPSR UEPSB	UEABS	10.56	46.66	22.57	26.65	7.65		7.86		Ì	Ì	1
		2 Wire Analog Voice Grade Loop- Service Level 1-Line Splitting-	1			1				_3.00	1100				İ	İ	
		Zone 2		2	UEPSR UEPSB	UEALS	15.34	46.66	22.57	26.65	7.65		7.86		Ì	Ì	1
		2 Wire Analog Voice Grade Loop- Service Level 1-Line Splitting-		t -		<u> </u>					1				İ	1	
		Zone 2		2	UEPSR UEPSB	UEABS	15.34	46.66	22.57	26.65	7.65		7.86		1	1	1
		2 Wire Analog Voice Grade Loop-Service Level 1-Line Splitting-				1											
		Zone 3		3	UEPSR UEPSB	UEALS	31.11	46.66	22.57	26.65	7.65		7.86		Ì	Ì	1
		2 Wire Analog Voice Grade Loop-Service Level 1-Line Splitting-	1	1													
		Zone 3		3	UEPSR UEPSB	UEABS	31.11	46.66	22.57	26.65	7.65		7.86				1
UNBUNDL		XCHANGE ACCESS LOOP															
2-1	WIRE	ANALOG VOICE GRADE LOOP															
		2-Wire Analog Voice Grade Loop - Service Level 2 w/Loop or															
		Ground Start Signaling - Zone 1	<u> </u>	_1	UEA	UEAL2	12.67	134.89	81.87	73.65	14.88	<u></u>	7.86	<u> </u>	<u></u>	<u> </u>	1
		2-Wire Analog Voice Grade Loop - Service Level 2 w/Loop or															
		Ground Start Signaling - Zone 2	<u> </u>	2	UEA	UEAL2	17.45	134.89	81.87	73.65	14.88	<u></u>	7.86	<u> </u>	<u> </u>	<u> </u>	1
		2-Wire Analog Voice Grade Loop - Service Level 2 w/Loop or															
		Ground Start Signaling - Zone 3		3	UEA	UEAL2	33.22	134.89	81.87	73.65	14.88		7.86		<u> </u>		<u> </u>
		Order Coordination for Specified Conversion Time (per LSR)			UEA	OCOSL		23.01									

UNBUND	LED NETWORK ELEMENTS - Kentu	icky												Attachr	nent: 2	Exhi	bit: B
CATEGOR		S Int	teri n Zor	пе	BCS	USOC			RATES(\$)				Svc Order Submitted Manually per LSR	Charge - Manual Svc Order vs. Electronic- 1st	Incremental Charge - Manual Svc Order vs. Electronic- Add'I	Incremental Charge - Manual Svc Order vs. Electronic- Disc 1st	Incremental Charge - Manual Svo Order vs. Electronic- Disc Add'l
							Rec	Nonrec		Nonrecurring					Rates(\$)		
	2-Wire Analog Voice Grade Loop - Servio	no Lovel 2 w/Boverne						First	Add'l	First	Add'l	SOMEC	SOMAN	SOMAN	SOMAN	SOMAN	SOMAN
	Battery Signaling - Zone 1	ce Level 2 w/Reverse	1	UEA	1	UEAR2	12.67	134.89	81.87	73.65	14.88		7.86				
	2-Wire Analog Voice Grade Loop - Service	ce Level 2 w/Reverse		OL	`	OLAIVE	12.07	134.03	01.07	73.03	14.00		7.00				
	Battery Signaling - Zone 2		2	UEA	A	UEAR2	17.45	134.89	81.87	73.65	14.88		7.86				
	2-Wire Analog Voice Grade Loop - Service	ce Level 2 w/Reverse															
	Battery Signaling - Zone 3		3			UEAR2	33.22	134.89	81.87	73.65	14.88		7.86				
	Order Coordination for Specified Convers			UE/		OCOSL		23.01									ļ
4 14	CLEC to CLEC Conversion Charge witho	ut outside dispatch		UEA	4	UREWO		87.72	36.36				7.86				
4-1	VIRE ANALOG VOICE GRADE LOOP  4-Wire Analog Voice Grade Loop - Zone	1	1	UE/	\	UEAL4	29.26	164.11	112.36	78.91	18.66	1	7.86				<del> </del>
	4-Wire Analog Voice Grade Loop - Zone		2	UEA		UEAL4	34.25	164.11	112.36	78.91	18.66		7.86				
	4-Wire Analog Voice Grade Loop - Zone		3	UEA		UEAL4	85.06	164.11	112.36	78.91	18.66		7.86				
	Order Coordination for Specified Convers			UEA		OCOSL		23.01									
	CLEC to CLEC Conversion Charge witho			UEA	A	UREWO		87.72	36.36				7.86				
2-W	VIRE ISDN DIGITAL GRADE LOOP																
	2-Wire ISDN Digital Grade Loop - Zone 1		1			U1L2X	18.44	146.77	95.02	71.38	13.83		7.86				
	2-Wire ISDN Digital Grade Loop - Zone 2		2			U1L2X	25.08	146.77	95.02	71.38	13.83		7.86				
	2-Wire ISDN Digital Grade Loop - Zone 3 Order Coordination For Specified Conver		3	UDI		U1L2X OCOSL	42.87	146.77 23.01	95.02	71.38	13.83		7.86				1
-	CLEC to CLEC Conversion Charge witho		-	UDI		UREWO		91.63	44.16				7.86				
2-W	VIRE Universal Digital Channel (UDC) COMI			ODI	<u> </u>	UKLWO		91.03	44.10				7.00				
	2-Wire Universal Digital Channel (UDC) (																1
	1	. ,	1	UDO	2	UDC2X	18.44	146.77	95.02	71.38	13.83		7.86				
	2-Wire Universal Digital Channel (UDC) (	Compatible Loop - Zone															
	2		2	UDO	2	UDC2X	25.08	146.77	95.02	71.38	13.83		7.86				
	2-Wire Universal Digital Channel (UDC) (	Compatible Loop - Zone			-		40.0=			=, 00							
	CLEC to CLEC Conversion Charge witho	ut outside dispetab	3	UDO		UDC2X UREWO	42.87	146.77 91.63	95.02 44.16	71.38	13.83		7.86 7.86				1
2-W	VIRE ASYMMETRICAL DIGITAL SUBSCRIB		BLEIO		,	UKEWU		91.03	44.10				7.00				
	2 Wire Unbundled ADSL Loop including		DEE EO	<u> </u>		+						1					1
	& facility reservation - Zone 1		1	UAL	_	UAL2X	10.82	141.98	79.73	69.02	11.47		7.86				
	2 Wire Unbundled ADSL Loop including	manual service inquiry															1
	& facility reservation - Zone 2		2	UAL	-	UAL2X	11.79	141.98	79.73	69.02	11.47		7.86				
	2 Wire Unbundled ADSL Loop including	manual service inquiry															
	& facility reservation - Zone 3		3			UAL2X	12.87	141.98	79.73	69.02	11.47		7.86				
	Order Coordination for Specified Convers  2 Wire Unbundled ADSL Loop without m			UAL	-	OCOSL		23.01									
	facility reservaton - Zone 1	anual service inquiry &	1	UAL		UAL2W	10.82	121.18	69.00	69.09	11.54		7.86				
	2 Wire Unbundled ADSL Loop without m	anual service inquiry &		0, 12	-	O/ ILEVV	10.02	121.10	00.00	00.00	11.04		1.00				<del> </del>
	facility reservaton - Zone 2	, , , ,	2	UAL	_	UAL2W	11.79	121.18	69.00	69.09	11.54		7.86				
	2 Wire Unbundled ADSL Loop without m	anual service inquiry &															1
	facility reservaton - Zone 3		3			UAL2W	12.87	121.18	69.00	69.09	11.54		7.86				
	Order Coordination for Specified Convers			UAL		OCOSL		23.01									
	CLEC to CLEC Conversion Charge witho			UAL	-	UREWO		86.20	40.40				7.86				
2-W	VIRE HIGH BIT RATE DIGITAL SUBSCRIBE  2 Wire Unbundled HDSL Loop including		LE LOOI	Р													
	& facility reservation - Zone 1	manual service inquiry	1	UHL		UHL2X	8.75	151.54	89.29	69.09	11.54		7.86				
	2 Wire Unbundled HDSL Loop including	manual service inquiry		OTTE	_	OFFICER	0.73	101.04	03.23	03.03	11.54		7.00				
	& facility reservation - Zone 2	manda comoc mqui,	2	UHL	_	UHL2X	9.56	151.54	89.29	69.09	11.54		7.86				
	2 Wire Unbundled HDSL Loop including	manual service inquiry															
	& facility reservation - Zone 3		3			UHL2X	10.61	151.54	89.29	69.09	11.54	1	7.86				1
	Order Coordination for Specified Convers			UHL	_	OCOSL		23.01									ļ
	2 Wire Unbundled HDSL Loop without m	anual service inquiry	1.	,			0.75	400 71	70.50	20.02	44.51		7.00				
<b>-</b>	and facility reservation - Zone 1  2 Wire Unbundled HDSL Loop without m	anual carries inquire	1	UHL	_	UHL2W	8.75	130.74	78.56	69.09	11.54	<del>                                     </del>	7.86				<del>                                     </del>
	and facility reservation - Zone 2	anual service inquiry	2	UHL		UHL2W	9.56	130.74	78.56	69.09	11.54		7.86				
	2 Wire Unbundled HDSL Loop without m	anual service inquiry	-   -	OIIL		JI ILZ VV	5.50	130.74	10.30	09.09	11.34	1	1.00				<del>                                     </del>
	and facility reservation - Zone 3		3	UHL	_	UHL2W	10.61	130.74	78.56	69.09	11.54		7.86				
-	Order Coordination for Specified Convers	ion Time (ner LSR)		UHL		OCOSL		23.01	. ,,	1		i e		İ			

UNBUNDLE	ED NETWORK ELEMENTS - Kentucky												Attachi	nent: 2	Exhi	bit: B
CATEGORY	RATE ELEMENTS	Interi m	Zone	BCS	USOC			RATES(\$)				Svc Order Submitted Manually per LSR	Order vs. Electronic- 1st	Incremental Charge - Manual Svc Order vs. Electronic- Add'I	Incremental Charge - Manual Svc Order vs. Electronic- Disc 1st	Incremental Charge - Manual Svc Order vs. Electronic- Disc Add'l
						Rec	Nonrec		Nonrecurring		SOMEC	SOMAN	SOMAN	Rates(\$)	SOMAN	SOMAN
	CLEC to CLEC Conversion Charge without outside dispatch			UHL	UREWO	-	First 86.14	Add'I 40.40	First	Add'l	SOMEC	7.86	SOMAN	SOMAN	SOMAN	SOMAN
4-WIR	RE HIGH BIT RATE DIGITAL SUBSCRIBER LINE (HDSL) COMPA	TIRLE I	OOP	OFIL	OKEWO		00.14	40.40				7.00				+
7 1111	4 Wire Unbundled HDSL Loop including manual service inquiry		1		+											+
	and facility reservation - Zone 1		1	UHL	UHL4X	13.95	185.75	123.50	74.95	14.69		7.86				
	4-Wire Unbundled HDSL Loop including manual service inquiry			_												
	and facility reservation - Zone 2	1	2	UHL	UHL4X	15.68	185.75	123.50	74.95	14.69		7.86				
	4-Wire Unbundled HDSL Loop including manual service inquiry															
	and facility reservation - Zone 3		3	UHL	UHL4X	16.98	185.75	123.50	74.95	14.69		7.86				
	Order Coordination for Specified Conversion Time (per LSR)			UHL	OCOSL		23.01									
	4-Wire Unbundled HDSL Loop without manual service inquiry					10.05	404.05	444.04	77.00	45.00		7.00				
<del></del>	and facility reservation - Zone 1  4-Wire Unbundled HDSL Loop without manual service inquiry	-	1	UHL	UHL4W	13.95	164.95	114.04	77.32	15.80		7.86			-	
	and facility reservation - Zone 2	l	2	UHL	UHL4W	15.68	164.95	114.04	77.32	15.80		7.86				
<del>                                     </del>	4-Wire Unbundled HDSL Loop without manual service inquiry	1		J. IL	OI IL-7VV	10.00	104.33	114.04	11.02	15.50		7.00				<del> </del>
	and facility reservation - Zone 3		3	UHL	UHL4W	16.98	164.95	114.04	77.32	15.80		7.86				
	Order Coordination for Specified Conversion Time (per LSR)			UHL	OCOSL		23.01									
	CLEC to CLEC Conversion Charge without outside dispatch			UHL	UREWO		86.14	40.40				7.86				
4-WIR	RE DS1 DIGITAL LOOP															
	4-Wire DS1 Digital Loop - Zone 1			USL	USLXX	86.47	306.69	174.44	65.83	14.55		7.86				
	4-Wire DS1 Digital Loop - Zone 2			USL	USLXX	114.10	306.69	174.44	65.83	14.55		7.86				
	4-Wire DS1 Digital Loop - Zone 3		3	USL	USLXX	297.76	306.69	174.44	65.83	14.55		7.86				
	Order Coordination for Specified Conversion Time (per LSR)			USL	OCOSL		23.01									
4 14/15	CLEC to CLEC Conversion Charge without outside dispatch			USL	UREWO		101.09	43.04								
4-WIR	RE 19.2, 56 OR 64 KBPS DIGITAL GRADE LOOP		4	LIDI	UDL19	27.59	157.81	400.00	78.91	18.66		7.00				
	4 Wire Unbundled Digital 19.2 Kbps 4 Wire Unbundled Digital 19.2 Kbps			UDL UDL	UDL19	32.48	157.81	106.06 106.06	78.91	18.66		7.86 7.86				<b>+</b>
	4 Wire Unbundled Digital 19.2 Kbps			UDL	UDL19	36.37	157.81	106.06	78.91	18.66		7.86				1
	4 Wire Unbundled Digital Loop 56 Kbps - Zone 1			UDL	UDL56	27.59	157.81	106.06	78.91	18.66		7.86				1
	4 Wire Unbundled Digital Loop 56 Kbps - Zone 2			UDL	UDL56	32.48	157.81	106.06	78.91	18.66		7.86				<del>                                     </del>
	4 Wire Unbundled Digital Loop 56 Kbps - Zone 3			UDL	UDL56	36.37	157.81	106.06	78.91	18.66		7.86				
	Order Coordination for Specified Conversion Time (per LSR)			UDL	OCOSL		23.01									
	4 Wire Unbundled Digital Loop 64 Kbps - Zone 1		1	UDL	UDL64	27.59	157.81	106.06	78.91	18.66		7.86				
	4 Wire Unbundled Digital Loop 64 Kbps - Zone 2		2	UDL	UDL64	32.48	157.81	106.06	78.91	18.66		7.86				
	4 Wire Unbundled Digital Loop 64 Kbps - Zone 3		3	UDL	UDL64	36.37	157.81	106.06	78.91	18.66		7.86				
	Order Coordination for Specified Conversion Time (per LSR)			UDL	OCOSL		23.01									
	CLEC to CLEC Conversion Charge without outside dispatch			UDL	UREWO		102.13	49.75				7.86				
2-WIR	RE Unbundled COPPER LOOP															
	2-Wire Unbundled Copper Loop/Short including manual service inquiry & facility reservation - Zone 1	1	1	UCL	UCLPB	10.82	140.95	78.70	69.09	11.54		7.86				
<del>                                     </del>	2-Wire Unbundled Copper Loop/Short including manual service	1		UUL	UCLFD	10.82	140.95	10.70	69.09	11.54		7.80				<del> </del>
	inquiry & facility reservation - Zone 2	1	2	UCL	UCLPB	11.79	140.95	78.70	69.09	11.54		7.86				
<del>                                     </del>	2 Wire Unbundled Copper Loop/Short including manual service	1		OOL	OOLI-D	11.79	140.53	10.10	05.09	11.34		1.00				<del> </del>
	inquiry & facility reservation - Zone 3	l	3	UCL	UCLPB	12.87	140.95	78.70	69.09	11.54		7.86				
	Order Coordination for Unbundled Copper Loops (per loop)		Ť	UCL	UCLMC	.=/	9.00	9.00				1				
1	2-Wire Unbundled Copper Loop/Short without manual service															
	inquiry and facility reservation - Zone 1		1	UCL	UCLPW	10.82	120.15	67.97	69.09	11.54		7.86				
T	2-Wire Unbundled Copper Loop/Short without manual service	l										1				
	inquiry and facility reservation - Zone 2		2	UCL	UCLPW	11.79	120.15	67.97	69.09	11.54		7.86				ļ
	2-Wire Unbundled Copper Loop/Short without manual service	l			LIOI DW	40.67	400.45	07.07	00.00	44		7.00				
<del>-  </del> -	inquiry and facility reservation - Zone 3	<del>                                     </del>	3	UCL UCL	UCLPW	12.87	120.15 9.00	67.97 9.00	69.09	11.54	1	7.86			-	<del> </del>
<del>                                     </del>	Order Coordination for Unbundled Copper Loops (per loop)  2-Wire Unbundled Copper Loop/Long - includes manual srvc.	1		UUL	UCLIVIC	+	9.00	9.00	1		}	-			1	1
	inquiry and facility reservation - Zone 1	1	1	UCL	UCL2L	24.91	140.95	78.70	69.09	11.54		7.86				
<del>                                     </del>	2-Wire Unbundled Copper Loop/Long - includes manual svc.	1	<u> </u>			27.01	7-10.00	70.70	00.09	11.04		7.00				
	inquiry and facility reservation - Zone 2	1	2	UCL	UCL2L	36.94	140.95	78.70	69.09	11.54		7.86				
1	2-Wire Unbundled Copper Loop/Long - includes manual svc.									-						
	inquiry and facility reservation - Zone 3		3	UCL	UCL2L	69.95	140.95	78.70	69.09	11.54		7.86				
	Order Coordination for Unbundled Copper Loops (per loop)			UCL	UCLMC		9.00	9.00								

UNBUNDL	ED NETWORK ELEMENTS - Kentucky												Attachi	ment: 2	Exhi	bit: B
CATEGORY	RATE ELEMENTS	Interi m	Zone	BCS	usoc			RATES(\$)				Svc Order Submitted Manually per LSR	Incremental Charge -	Incremental Charge - Manual Svc Order vs. Electronic- Add'I		Incrementa Charge -
						Rec	Nonre	curring	Nonrecurring	Disconnect			oss	Rates(\$)		•
						Rec	First	Add'l	First	Add'l	SOMEC	SOMAN	SOMAN	SOMAN	SOMAN	SOMAN
	2-Wire Unbundled Copper Loop/Long - without manual service inquiry and facility reservation - Zone 1		1	UCL	UCL2W	24.91	120.15	67.97	69.09	11.54		7.86				
	2-Wire Unbundled Copper Loop/Long - without manual service															
	inquiry and facility reservation - Zone 2  2-Wire Unbundled Copper Loop/Long - without manual service		2	UCL	UCL2W	36.94	120.15	67.97	69.09	11.54		7.86				
	inquiry and facility reservation - Zone 3		3	UCL	UCL2W	69.95	120.15	67.97	69.09	11.54		7.86				
	Order Coordination for Unbundled Copper Loops (per loop)			UCL	UCLMC		9.00	9.00								
	CLEC to CLEC Conversion Charge without outside dispatch							10.10								
4 14/11	(UCL-Des) RE COPPER LOOP			UCL	UREWO		97.23	42.48				7.86				1
4-9911	4-Wire Copper Loop/Short - including manual service inquiry										1	-				<del>                                     </del>
	and facility reservation - Zone 1		1	UCL	UCL4S	16.92	170.31	108.06	74.95	14.69		7.86				
	4-Wire Copper Loop/Short - including manual service inquiry		2	UCL	UCL4S	17.36	170.31	108.06	74.95	14.69		7.86				
	and facility reservation - Zone 2  4-Wire Copper Loop/Short - including manual service inquiry			UCL	UCL4S	17.30	170.31	108.06	74.95	14.09		7.86				
	and facility reservation - Zone 3		3	UCL	UCL4S	28.10	170.31	108.06	74.95	14.69		7.86				
	Order Coordination for Unbundled Copper Loops (per loop)			UCL	UCLMC		9.00	9.00								
	4-Wire Copper Loop/Short - without manual service inquiry and															
	facility reservation - Zone 1		1	UCL	UCL4W	16.92	149.52	97.33	74.95	14.69		7.86				
	4-Wire Copper Loop/Short - without manual service inquiry and facility reservation - Zone 2		2	UCL	UCL4W	17.36	149.52	97.33	74.95	14.69		7.86				
	4-Wire Copper Loop/Short - without manual service inquiry and															
	facility reservation - Zone 3		3	UCL	UCL4W	28.10	149.52 9.00	97.33 9.00	74.95	14.69		7.86				
	Order Coordination for Unbundled Copper Loops (per loop)  4-Wire Unbundled Copper Loop/Long - includes manual svc.			UCL	UCLMC		9.00	9.00			1					<u> </u>
	inquiry and facility reservation - Zone 1		1	UCL	UCL4L	46.91	170.31	108.06	74.95	14.69		7.86				
	4-Wire Unbundled Copper Loop/Long - includes manual svc.					4= =0	.=	100.00								
	inquiry and facility reservation - Zone 2  4-Wire Unbundled Copper Loop/Long - includes manual svc.		2	UCL	UCL4L	45.78	170.31	108.06	74.95	14.69		7.86				
	inquiry and facility reservation - Zone 3		3	UCL	UCL4L	171.34	170.31	108.06	74.95	14.69		7.86				
	Order Coordination for Unbundled Copper Loops (per loop)			UCL	UCLMC		9.00	9.00								
	4-Wire Unbundled Copper Loop/Long - without manual svc.				1101.40	40.04	440.50	07.00	74.05	44.00		7.00				
	inquiry and facility reservation - Zone 1  4-Wire Unbundled Copper Loop/Long - without manual svc.		1	UCL	UCL4O	46.91	149.52	97.33	74.95	14.69		7.86				
	inquiry and facility reservation - Zone 2		2	UCL	UCL4O	45.78	149.52	97.33	74.95	14.69		7.86				
	4-Wire Unbundled Copper Loop/Long - without manual svc.															
	inquiry and facility reservation - Zone 3		3	UCL	UCL4O	171.34	149.52	97.33	74.95	14.69		7.86				
	Order Coordination for Unbundled Copper Loops (per loop)			UCL	UCLMC		9.00	9.00								
	CLEC to CLEC Conversion Charge without outside dispatch		1	UCL	UREWO		07.00	42.48				7.86				
LOOP MODIF	(UCL-Des)		-	UCL	UKEWU		97.23	42.48			<b> </b>	7.86	-	-		<del> </del>
LOOF WOODII	IOATION	1	<del>                                     </del>	UAL, UHL, UCL,							<u> </u>	-	<del> </del>	<del> </del>		<del>                                     </del>
				UEQ, ULS, UEA,												
	Unbundled Loop Modification, Removal of Load Coils - 2 Wire		1	UEANL, UDL, UDC,												
	pair less than or equal to 18k ft			UDN, UDL, USL	ULM2L		9.24	9.24				7.86				
	Unbundled Loop Modification, Removal of Load Coils - 2 wire															
	greater than 18k ft Unbundled Loop Modification Removal of Load Coils - 4 Wire			UCL, ULS, UEQ	ULM2G		342.24	342.24			<u> </u>	7.86				<del> </del>
	less than or equal to 18K ft		L	UHL, UCL	ULM4L		9.24	9.24				7.86				
	Unbundled Loop Modification Removal of Load Coils - 4 Wire			LICI	LILMAC		040.04	040.04				7.00				
<del>                                     </del>	pair greater than 18k ft		<del>                                     </del>	UCL UAL, UHL, UCL,	ULM4G		342.24	342.24			<b> </b>	7.86				<del> </del>
	Unbundled Loop Modification Removal of Bridged Tap Removal,			UEQ, UEF, ULS, UEA, UEANL, UDL, UDC, UDN, UDL,												
	per unbundled loop			USL	ULMBT		10.47	10.47				7.86				
SUB-LOOPS																<u> </u>
Sub-	Loop Distribution															L

HINBHINDI E	D NETWORK ELEMENTS - Kentucky												Attack	ment: 2	Exhib	sit. D
ONDUNDLE	DINETWORK ELEMENTS - Kentucky	1	1								Svc Order	Svc Order	Incremental		Incremental	Incremental
1		1									Submitted	Submitted		Charge -	Charge -	Charge -
											Elec		_	Manual Svc		•
CATEGORY	RATE ELEMENTS	Interi	Zone	BCS	USOC			RATES(\$)				,			Manual Svc	Manual Svc
GATEGORI	NATE ELEMENTO	m		200	0000			ππι Ευ(ψ)			per LSR	per LSR	Order vs.	Order vs.	Order vs.	Order vs.
													Electronic-	Electronic-	Electronic-	Electronic-
													1st	Add'l	Disc 1st	Disc Add'l
						B	Nonrec	urring	Nonrecurring	Disconnect			oss	Rates(\$)	U U	
						Rec	First	Add'l	First	Add'l	SOMEC	SOMAN	SOMAN	SOMAN	SOMAN	SOMAN
	Sub-Loop - Per Cross Box Location - CLEC Feeder Facility Set-															
	Up	1		UEANL	USBSA		207.91	207.91				7.86				
	Sub-Loop - Per Cross Box Location - Per 25 Pair Panel Set-Up	I		UEANL	USBSB		12.50	12.50				7.86				
	Sub-Loop - Per Building Equipment Room - CLEC Feeder															
	Facility Set-Up			UEANL	USBSC		80.87	80.87				7.86				
	Sub-Loop - Per Building Equipment Room - Per 25 Pair Panel Set-Up	١.		UEANL	USBSD		45.04	45.04				7.86				
-	Sub-Loop Distribution Per 2-Wire Analog Voice Grade Loop -	-	-	UEAINL	USBSD		45.04	45.04				7.00				
	Zone 1	l .	1	UEANL	USBN2	6.34	85.03	39.05	59.81	7.90		7.86				
	Sub-Loop Distribution Per 2-Wire Analog Voice Grade Loop -	<del></del>	<u> </u>	OLANE	OODIVE	0.54	05.05	33.03	33.01	7.50		7.00				
	Zone 2	1 1	2	UEANL	USBN2	9.06	85.03	39.05	59.81	7.90		7.86				
	Sub-Loop Distribution Per 2-Wire Analog Voice Grade Loop -	t i	† <u> </u>		- 2	2.00	22.00	22.00	22.01	. 100		50				
1 1	Zone 3	- 1	3	UEANL	USBN2	14.82	85.03	39.05	59.81	7.90		7.86				
	Order Coordination for Unbundled Sub-Loops, per sub-loop pair			UEANL	USBMC		9.00	9.00					<u> </u>			
	Sub-Loop Distribution Per 4-Wire Analog Voice Grade Loop -															
	Zone 1		1	UEANL	USBN4	8.14	102.31	56.32	65.24	10.88		7.86				
	Sub-Loop Distribution Per 4-Wire Analog Voice Grade Loop -															
	Zone 2		2	UEANL	USBN4	8.63	102.31	56.32	65.24	10.88		7.86				
	Sub-Loop Distribution Per 4-Wire Analog Voice Grade Loop -							=								
	Zone 3		3	UEANL	USBN4	25.60	102.31	56.32	65.24	10.88		7.86				
	Order Coordination for Unbundled Sub-Loops, per sub-loop pair			UEANL	USBMC		9.00	9.00								
h	Sub-Loop 2-Wire Intrabuilding Network Cable (INC)	<del></del>	1	UEANL	USBR2	2.57	68.35	22.36	59.81	7.90	1	7.86				
	Sub-Loop 2-wire intrabuliding Network Cable (INC)		1	OLANL	USBRZ	2.51	00.55	22.30	39.01	7.50		7.00				
	Order Coordination for Unbundled Sub-Loops, per sub-loop pair			UEANL	USBMC		9.00	9.00								
	Sub-Loop 4-Wire Intrabuilding Network Cable (INC)	1		UEANL	USBR4	4.98	76.49	30.51	65.24	10.88		7.86				
	Order Coordination for Unbundled Sub-Loops, per sub-loop pair			UEANL	USBMC		9.00	9.00								
	2 Wire Copper Unbundled Sub-Loop Distribution - Zone 1	ı		UEF	UCS2X	5.45	85.03	39.05	59.81	7.90		7.86				
	2 Wire Copper Unbundled Sub-Loop Distribution - Zone 2	- 1	2	UEF	UCS2X	7.06	85.03	39.05	59.81	7.90		7.86				
	2 Wire Copper Unbundled Sub-Loop Distribution - Zone 3	I	3	UEF	UCS2X	9.67	85.03	39.05	59.81	7.90		7.86				
	Order Coordination for Unbundled Sub-Loops, per sub-loop pair	<u> </u>		UEF	USBMC		9.00	9.00		10.00						
<b>—</b>	4 Wire Copper Unbundled Sub-Loop Distribution - Zone 1 4 Wire Copper Unbundled Sub-Loop Distribution - Zone 2	<u> </u>		UEF UEF	UCS4X UCS4X	7.09 8.66	102.31 102.31	56.32 56.32	65.24 65.24	10.88 10.88		7.86 7.86				
	4 Wire Copper Unbundled Sub-Loop Distribution - Zone 2  4 Wire Copper Unbundled Sub-Loop Distribution - Zone 3	H		UEF	UCS4X UCS4X	19.40	102.31	56.32	65.24	10.88	-	7.86				
$\vdash$	The Copper Oribunated Sub-Loop Distribution - 2016 3	+-	3	OLI	00047	19.40	102.31	30.32	05.24	10.68	-	7.00	1	1		
1 1	Order Coordination for Unbundled Sub-Loops, per sub-loop pair	1		UEF	USBMC		9.00	9.00	1			1		1		
Unbur	ndled Sub-Loop Modification			<u></u>	CODIVIO		3.00	3.00	1							
	Unbundled Sub-Loop Modification - 2-W Copper Dist Load	1							1				İ			
	Coil/Equip Removal per 2-W PR	1		UEF	ULM2X		5.23	5.23	1			7.86		1		
	Unbundled Sub-loop Modification - 4-W Copper Dist Load															
	Coil/Equip Removal per 4-W PR			UEF	ULM4X		5.23	5.23				7.86	<u> </u>			
	Unbundled Sub-loop Modification - 2-w/4-w Copper Dist Bridged															
	Tap Removal, per PR unloaded	<u> </u>		UEF	ULM4T		7.97	7.97				7.86				
Unbur	ndled Network Terminating Wire (UNTW)	ļ		LIENTON	LIENDS	0.50										
<del></del>	Unbundled Network Terminating Wire (UNTW) per Pair	1		UENTW	UENPP	0.53	23.51	23.51	-			7.86				
Netwo	rk Interface Device (NID)	<del>                                     </del>	1	UENTW	UND12		73.53	49.47	<del>                                     </del>		-	7.86	-	<del>                                     </del>		
$\vdash$	Network Interface Device (NID) - 1-2 lines  Network Interface Device (NID) - 1-6 lines	1	<u> </u>	UENTW	UND12 UND16		73.53 115.96	49.4 <i>7</i> 91.91	<del>                                     </del>		-	7.86 7.86	1	1		
$\vdash$	Network Interface Device (NID) - 1-6 lines  Network Interface Device Cross Connect - 2 W	1	1	UENTW	UNDC2		8.56	8.56	<del> </del>		-	7.86	1	1		
<del>                                     </del>	Network Interface Device Cross Connect - 2 W	<del>                                     </del>	1	UENTW	UNDC4		8.56	8.56	<del>                                     </del>		-	7.86		<del> </del>		
SUB-LOOPS	TION THE TION DO NOT COLOR CONTINUE TO	1		02.1144	3.1004		0.00	0.00	<b>-</b>			7.50				
	oop Feeder	1							1					1		
	USL-Feeder, DS0 Set-up per Cross Box location - CLEC	1		UEA,												
	Distribution Facility set-up	1		UDN,UCL,UDL,UDC	USBFW		207.91		I			7.86		1		

UNBUNDLE	D NETWORK ELEMENTS - Kentucky													ment: 2		bit: B
CATEGORY	RATE ELEMENTS	Interi m	Zone	BCS	USOC			RATES(\$)			Svc Order Submitted Elec per LSR	Svc Order Submitted Manually per LSR	Charge - Manual Svc Order vs. Electronic- 1st	Charge - Manual Svc Order vs. Electronic- Add'I	Incremental Charge - Manual Svc Order vs. Electronic- Disc 1st	Incremental Charge - Manual Svo Order vs. Electronic- Disc Add'l
						Rec	Nonre		Nonrecurring					Rates(\$)		
							First	Add'l	First	Add'l	SOMEC	SOMAN	SOMAN	SOMAN	SOMAN	SOMAN
	USL Feeder - DS0 Set-up per Cross Box location - per 25 pair			UEA, UDN.UCL.UDL.UDC	USBFX		12.50	12.50				7.86				
	set-up USL Feeder DS1 Set-up at DSX location, per DS1 termination			USL	USBFZ		527.98	11.32				7.86				-
	Unbundled Sub-Loop Feeder Loop, 2 Wire Ground Start, Voice			USL	USBFZ		527.90	11.32			1	7.00				
	Grade - Zone 1		1	UEA	USBFA	7.67	114.83	64.61	72.34	17.21		7.86				
	Unbundled Sub-Loop Feeder Loop, 2 Wire Ground-Start, Voice			0271	002.71	7.01	111100	01.01	12.01			7.00				
	Grade - Zone 2		2	UEA	USBFA	9.70	114.83	64.61	72.34	17.21		7.86				
	Unbundled Sub-Loop Feeder Loop, Per 2 Wire Ground-Start,															
	Voice Grade - Zone 3		3	UEA	USBFA	19.53	114.83	64.61	72.34	17.21		7.86				
	Order Coordination for Specified Conversion Time, per LSR			UEA	OCOSL		23.01									
	Unbundlde Sub-Loop Feeder Loop, 2 Wire Loop-Start, Voice	1	_	LIEA	LICDED	7.07	444.00	04.04	70.04	47.04		7.00		1		
	Grade - Zone 1 Unbundled Sub-Loop Feeder Loop, 2 Wire Loop-Start, Voice	<del>                                     </del>	1	UEA	USBFB	7.67	114.83	64.61	72.34	17.21	<del>                                     </del>	7.86		-		
	Grade - Zone 2	1	2	UEA	USBFB	9.70	114.83	64.61	72.34	17.21		7.86		1		
	Unbundled Sub-Loop Feeder Loop, 2 Wire Start Loop, Voice			J-I	200, 0	3.10	114.03	04.01	12.34	17.21	1	7.00				<del>                                     </del>
	Grade - Zone 3	l	3	UEA	USBFB	19.53	114.83	64.61	72.34	17.21		7.86				
	Order Coordination for Specified Time Conversion, per LSR			UEA	OCOSL		23.01									
	Unbundled Sub-Loop Feeder Loop, 2 Wire Reverse Battery,															
	Voice Grade - Zone 1		1	UEA	USBFC	7.67	114.83	64.61	72.34	17.21		7.86				
	Unbundled Sub-Loop Feeder Loop, 2 Wire Reverse Battery,															
	Voice Grade - Zone 2		2	UEA	USBFC	9.70	114.83	64.61	72.34	17.21		7.86				
	Unbundled Sub-Loop Feeder Loop, 2 Wire Analog Reverse		2	UEA	LICEC	19.53	444.00	04.04	70.04	47.04		7.00				
	Battery, Voice Grade - Zone 3 Order Coordination For Specified Conversion Time, per LSR		3	UEA	USBFC OCOSL	19.53	114.83 23.01	64.61	72.34	17.21		7.86				ļ
	Unbundled Sub-Loop Feeder Loop, 4 Wire Ground-Start, Voice			OLA	OCCOL		25.01									
	Grade - Zone 1		1	UEA	USBFD	22.82	131.73	79.98	81.82	51.56		7.86				
	Unbundled Sub-Loop Feeder Loop, 4 Wire Ground-Start, Voice									31.90						
	Grade - Zone 2		2	UEA	USBFD	27.24	131.73	79.98	81.82	51.56		7.86				
	Unbundled Sub-Loop Feeder Loop, 4 Wire Ground Start, Voice															
	Grade - Zone 3		3	UEA	USBFD	61.41	131.73	79.98	81.82	51.56		7.86				
	Order Coordination For Specified Conversion Time, Per LSR			UEA	OCOSL		23.01									
	Unbundled Sub-Loop Feeder Loop, 4 Wire Loop-Start, Voice			1154	LICDEE	22.02	404.70	70.00	04.00	54.50		7.00				
	Grade - Zone 1 Unbundled Sub-Loop Feeder Loop, 4 Wire Loop-Start, Voice		1	UEA	USBFE	22.82	131.73	79.98	81.82	51.56		7.86				-
	Grade - Zone 2		2	UEA	USBFE	27.24	131.73	79.98	81.82	51.56		7.86				
	Unbundled Sub-Loop Feeder Loop, 4 Wire Loop-Start, Voice			OLA	OOD! L	27.24	101.70	70.00	01.02	01.00		7.00				
	Grade - Zone 3		3	UEA	USBFE	61.41	131.73	79.98	81.82	51.56		7.86				
	Order Coordination For Specified Conversion Time, Per LSR			UEA	OCOSL		23.01									
	Unbundled Sub-Loop Feeder Loop, 2 Wire ISDN BRI - Zone 1			UDN	USBFF	13.00	131.79	80.04	74.16	16.60		7.86				
	Unbundled Sub-Loop Feeder Loop, 2-Wire ISDN BRI - Zone 2			UDN	USBFF	16.95	131.79	80.04	74.16	16.60	<u> </u>	7.86				
	Unbundled Sub-Loop Feeder Loop, 2-Wire ISDN BRI - Zone 3	<b> </b>	3	UDN	USBFF	28.95	131.79	80.04	74.16	16.60	<u> </u>	7.86	-	<b> </b>	-	<del>                                     </del>
	Order Coordination For Specified Conversion Time, Per LSR Unbundled Sub-Loop Feeder, 2 Wire UDC (IDSL compatible)	<del>                                     </del>	1	UDN UDC	OCOSL USBFS	13.00	23.01 131.79	80.04	74.16	16.60	<del>                                     </del>	7.86		-		
+	Unbundled Sub-Loop Feeder, 2 Wire UDC (IDSL compatible)  Unbundled Sub-Loop Feeder, 2 Wire UDC (IDSL compatible)	1		UDC	USBFS	16.95	131.79	80.04	74.16	16.60	1	7.86	1	1	1	-
	Unbundled Sub-Loop Feeder, 2 Wire ODC (IDSL compatible)	1	3	UDC	USBFS	28.95	131.79	80.04	74.16	16.60	<b> </b>	7.86				<del>                                     </del>
1	Unbundled Sub-Loop Feeder Loop, 4-Wire DS1 - Zone 1			USL	USBFG	62.57	125.43	73.68	81.82	21.56		7.86		Ì		<b>†</b>
j	Unbundled Sub-Loop Feeder Loop, 4-Wire DS1 - Zone 2		2	USL	USBFG	87.71	125.43	73.68	81.82	21.56		7.86				
	Unbundled Sub-Loop Feeder Loop, 4-Wire DS1 - Zone 3		3	USL	USBFG	273.33	125.43	73.68	81.82	21.56		7.86				
	Order Coordination For Specified Conversion Time, Per LSR			USL	OCOSL		23.01									
	Unbundled Sub-Loop Feeder, 2-Wire Copper Loop - Zone 1	ļ	1	UCL	USBFH	6.44	105.31	53.57	71.16	13.61		7.86				
1	Unbundled Sub-Loop Feeder Loop, 2-Wire Copper Loop - Zone	1	_	LICI	LICDELL	F 70	405.04	50.53	74.40	40.04		7.00		1		
	Unbundled Sub-Loop Feeder Loop, 2-Wire Copper Loop - Zone	ļ	2	UCL	USBFH	5.78	105.31	53.57	71.16	13.61		7.86				
	3	1	3	UCL	USBFH	4.25	105.31	53.57	71.16	13.61		7.86		1		
	Order Coordination For Specified Conversion Time, per LSR	1	-	UCL	OCOSL	7.23	23.01	55.57	71.10	13.01	<b> </b>	7.00				<del>                                     </del>
İ	Sub-Loop Feeder - Per 4-Wire Copper Loop - Zone 1		1	UCL	USBFJ	11.33	125.55	73.80	77.12	16.86		7.86		İ		
	Sub-Loop Feeder - Per 4-Wire Copper Loop - Zone 2			UCL	USBFJ	10.18	125.55	73.80	77.12	16.86		7.86				
	Sub-Loop Feeder - Per 4-Wire Copper Loop - Zone 3			UCL	USBFJ	10.32	125.55	73.80	77.12	16.86		7.86				
	Order Coordination For Specified Conversion Time, per LSR			UCL	OCOSL		23.01									

UNBUNDLI	ED NETWORK ELEMENTS - Kentucky												Attachr	nent: 2	Exhi	bit: B
CATEGORY	RATE ELEMENTS	Interi m	Zone	BCS	usoc			RATES(\$)				Svc Order Submitted Manually per LSR	Charge -	Incremental Charge - Manual Svc Order vs. Electronic- Add'I	Incremental Charge - Manual Svc Order vs. Electronic- Disc 1st	Incremental Charge - Manual Svo Order vs. Electronic- Disc Add'l
						Rec	Nonrec		Nonrecurring					Rates(\$)		
							First	Add'l	First	Add'l	SOMEC		SOMAN	SOMAN	SOMAN	SOMAN
	Sub-Loop Feeder - Per 4-Wire 19.2 Kbps Digital Grade Loop			UDL	USBFN	20.78	125.43	73.68	81.82	21.56		7.86				
	Sub-Loop Feeder - Per 4-Wire 19.2 Kbps Digital Grade Loop Sub-Loop Feeder - Per 4-Wire 19.2 Kbps Digital Grade Loop			UDL UDL	USBFN USBFN	26.41 23.10	125.43 125.43	73.68 73.68	81.82 81.82	21.56 21.56		7.86 7.86				
-	Sub-Loop Feeder - Per 4-Wire 19.2 Rbps Digital Grade Loop -		3	UDL	USBFIN	23.10	125.45	73.00	01.02	21.50		7.00				
	Zone 1		1	UDL	USBFO	20.78	125.43	73.68	81.82	21.56		7.86				
	Sub-Loop Feeder - Per 4-Wire 56 Kbps Digital Grade Loop -															
	Zone 2		2	UDL	USBFO	26.41	125.43	73.68	81.82	21.56		7.86				
	Sub-Loop Feeder - Per 4-Wire 56 Kbps Digital Grade Loop -							=								
	Zone 3		3	UDL	USBFO	23.10	125.43	73.68	81.82	21.56		7.86				
	Order Coordination For Specified Time Conversion, per LSR Sub-Loop Feeder - Per 4-Wire 64 Kbps Digital Grade Loop -		<u> </u>	UDL	OCOSL		23.01									
	Zone 1		1	UDL	USBFP	20.78	125.43	73.68	81.82	21.56		7.86				
	Sub-Loop Feeder - Per 4-Wire 64 Kbps Digital Grade Loop -	<u> </u>	Ė		1	200	.200	. 5.56	332	250						
	Zone 2		2	UDL	USBFP	26.41	125.43	73.68	81.82	21.56		7.86				
	Sub-Loop Feeder - Per 4-Wire 64 Kbps Digital Grade Loop -															
	Zone 3		3	UDL	USBFP	23.10	125.43	73.68	81.82	21.56		7.86				
	Order Coordination For Specified Conversion Time, per LSR			UDL	OCOSL		23.01									
SUB-LOOPS																
Sub-L	Sub Loop Feeder - DS3 - Per Mile Per Month		1	UE3	1L5SL	15.38										
-	Sub Loop Feeder - DS3 - Per Mile Per Month  Sub Loop Feeder - DS3 - Facility Termination Per Month	<u> </u>		UE3	USBF1	346.30	3,386.00	407.14	160.86	91.19		7.86				
	Sub Loop Feeder - STS-1 - Per Mile Per Month	+		UDLSX	1L5SL	15.38	3,300.00	407.14	160.66	91.19		7.00				
	Sub Loop Feeder - STS-1 - Facility Termination Per Month	<del>l i</del>		UDLSX	USBF7	372.80	3,386.00	407.14	160.86	91.19		7.86				
	Sub Loop Feeder – OC-3 – Per Mile Per Month	l i		UDLO3	1L5SL	11.67	0,000.00		100.00	01110		7.00				
	Sub Loop Feeder - OC-3 - Facility Termination Protection Per															
	Month	- 1		UDLO3	USBF5	58.27										
	Sub Loop Feeder - OC-3 - Facility Termination Per Month	I		UDLO3	USBF2	564.68	3,386.00	407.14	160.86	91.19		7.86				
	Sub Loop Feeder - OC-12 - Per Mile Per Month	I		UDL12	1L5SL	14.36										
	Sub Loop Feeder - OC-12 - Facility Termination Protection Per															
	Month	1		UDL12	USBF6	658.35			100.00			= 00				
	Sub Loop Feeder - OC-12 - Facility Termination Per Month	<u> </u>		UDL12 UDL48	USBF3	1,778.00 47.11	3,386.00	407.14	160.86	91.19		7.86				
	Sub Loop Feeder - OC-48 - Per Mile Per Month  Sub Loop Feeder - OC-48 - Facility Termination Protection Per	<u> </u>	<u> </u>	UDL48	1L5SL	47.11										
	Month			UDL48	USBF9	330.39										
	Sub Loop Feeder - OC-48 - Facility Termination Per Month	<del>i i</del>		UDL48	USBF4	1.533.00	3.571.00	407.14	160.86	91.19		7.86				
	Sub Loop Feeder - OC-12 Interface On OC-48	i i		UDL48	USBF8	372.76	788.37	407.14	160.86	91.19		7.86				
UNBUNDLED	LOOP CONCENTRATION			-						20			1			
	Unbundled Loop Concentration - System A (TR008)			ULC	UCT8A	423.72	359.34	359.34				7.86				
	Unbundled Loop Concentration - System B (TR008)			ULC	UCT8B	51.60	149.72	149.72				7.86		•		
	Unbundled Loop Concentration - System A (TR303)	ļ		ULC	UCT3A	460.27	359.34	359.34				7.86				
	Unbundled Loop Concentration - System B (TR303)	<u> </u>	ļ	ULC	UCT3B	86.95	149.72	149.72			<u> </u>	7.86	ļ			
	Unbundled Loop Concentration - DS1 Loop Interface Card	<b> </b>	<del>                                     </del>	ULC	UCTCO	4.90	71.69	51.51	22.99	6.00		7.86				1
	Unbundled Loop Concentration - ISDN Loop Interface (Brite Card)			UDN	ULCC1	7.78	16.59	16.50	8.42	8.37		7.86				
	Unbundled Loop Concentration - UDC Loop Interface (Brite	1	<del>                                     </del>	ODIN.	OLOG1	1.10	10.59	10.30	0.42	0.37	<del>                                     </del>	1.00				
	Card)	1	1	UDC	ULCCU	7.78	16.59	16.50	8.42	8.37		7.86				
	Unbundled Loop Concentration2 Wire Voice-Loop Start or					0	12.00					50				
	Ground Start Loop Interface (POTS Card)	1	1	UEA	ULCC2	1.95	16.59	16.50	8.42	8.37		7.86				
	Unbundled Loop Concentration - 2 Wire Voice - Reverse Battery															
	Loop Interface (SPOTS Card)	<u> </u>		UEA	ULCCR	11.58	16.59	16.50	8.42	8.37	ļ	7.86				
	Unbundled Loop Concentration - 4 Wire Voice Loop Interface	1	1	l			40.55	40 ==								
	(Specials Card)	<u> </u>	<u> </u>	UEA	ULCC4	6.90	16.59	16.50	8.42	8.37	1	7.86				
	Unbundled Loop Concentration - TEST CIRCUIT Card Unbundled Loop Concentration - Digital 19.2 Kbps Data Loop	<del>                                     </del>	-	ULC	UCTTC	33.74	16.59	16.50	8.42	8.37	1	7.86				1
	Interface			UDL	ULCC7	10.23	16.59	16.50	8.42	8.37		7.86				
<del>-  </del>	Unbundled Loop Concentration - Digital 56 Kbps Data Loop	<del>                                     </del>	<del>                                     </del>	UDL.	OLOG/	10.23	10.59	10.30	0.42	0.37		1.00				
1	Interface			UDL	ULCC5	10.23	16.59	16.50	8.42	8.37		7.86				
	Unbundled Loop Concentration - Digital 64 Kbps Data Loop												1			
1	Interface	I	I	UDL	ULCC6	10.23	16.59	16.50	8.42	8.37		7.86	l			1

UNBUNDI	ED NETWORK ELEMENTS - Kentucky												Attachi	ment: 2	Exhi	bit: B
CATEGORY		Interi m	Zone	BCS	usoc			RATES(\$)			1	Svc Order Submitted Manually per LSR	Incremental Charge - Manual Svc Order vs. Electronic- 1st	Incremental Charge - Manual Svc Order vs. Electronic- Add'I	Incremental Charge - Manual Svc Order vs. Electronic- Disc 1st	Incrementa Charge -
						Rec	Nonrec		Nonrecurring					Rates(\$)		
LINE OTHER	L R, PROVISIONING ONLY - NO RATE						First	Add'l	First	Add'l	SOMEC	SOMAN	SOMAN	SOMAN	SOMAN	SOMAN
ONE OTHER	NID - Dispatch and Service Order for NID installation			UENTW	UNDBX	0.00	0.00									<del>                                     </del>
-	UNTW Circuit Id Establishment, Provisioning Only - No Rate			UENTW	UENCE	0.00	0.00									1
<b>-</b>	ONT W Circuit to Establishment, 1 Tovisioning Only - No Itale			UEANL,UEF,UEQ,U	OLIVOL	0.00	0.00									
	Unbundled Contract Name, Provisioning Only - No Rate			ENTW	UNECN	0.00	0.00									
UNE OTHER	R, PROVISIONING ONLY - NO RATE															
	Unbundled Contact Name, Provisioning Only - no rate Unbundled Sub-Loop Feeder-2 Wire Cross Box Jumper - no			UAL,UCL,UDC,UDL, UDN,UEA,UHL,ULC	UNECN	0.00	0.00									
	rate			UEA.UDN.UCL.UDC	USBEO	0.00	0.00									
	Unbundled Sub-Loop Feeder-4 Wire Cross Box Jumper - no	<u> </u>		52, ,,0D14,00L,0D0	23Di Q	5.00	5.00							1		<del>                                     </del>
	rate	1		UEA,USL,UCL,UDL	USBFR	0.00	0.00							1		
	Unbundled DS1 Loop - Superframe Format Option - no rate			USL	CCOSF	0.00	0.00								İ	
	Unbundled DS1 Loop - Expanded Superframe Format option -															
	no rate	<u> </u>		USL	CCOEF	0.00	0.00				ļ			ļ		<u> </u>
HIGH CAPA	CITY UNBUNDLED LOCAL LOOP															
	High Capacity Unbundled Local Loop - DS3 - Per Mile per month			UE3	1L5ND	9.25										
	High Capacity Unbundled Local Loop - DS3 - Facility Termination per month			UE3	UE3PX	308.31	551.38	338.08	173.00	120.42		7.86				
	High Capacity Unbundled Local Loop - STS-1 - Per Mile per month			UDLSX	1L5ND	9.25										
	High Capacity Unbundled Local Loop - STS-1 - Facility						==		.=							
LOOP MAK	Termination per month			UDLSX	UDLS1	320.51	551.38	338.08	173.00	120.42	1	7.86				
LOOP WAK	Loop Makeup - Preordering Without Reservation, per working or															<del> </del>
	spare facility queried (Manual).  Loop Makeup - Preordering With Reservation, per spare facility			UMK	UMKLW		23.40	23.40								
	queried (Manual).  Loop Makeup:-With or Without Reservation, per working or			UMK	UMKLP		24.85	24.85								
UICH EREO	spare facility queried (Mechanized)  UENCY SPECTRUM			UMK	PSUMK		0.67	0.67								
	E SHARING															<del>                                     </del>
	ITTERS-CENTRAL OFFICE BASED															<del>                                     </del>
	Line Sharing Splitter, per System 96 Line Capacity	<b>1</b>		ULS	ULSDA	198.83	379.05	0.00	358.55	0.00		7.86		İ	Ì	
	Line Sharing Splitter, per System 24 Line Capacity	l		ULS	ULSDB	49.71	379.05	0.00	358.55	0.00		7.86		1	1	
	Line Sharing Splitter, Per System, 8 Line Capacity			ULS	ULSD8	16.94	377.71	0.00	357.29	0.00		7.86				
	Line Sharing-DLEC Owned Splitter in CO-CFA activaton-															
	deactivation (per LSOD)			ULS	ULSDG		173.62	0.00	100.40	0.00		7.86				ļ
END	USER ORDERING-CENTRAL OFFICE BASED-HIGH FREQUENCY	Y SPEC	TRUM		111.000	0.04	07.40	04.00	00.47	0.00		7.00				
	Line Sharing - per Line Activation (BST Owned Splitter)  Line Sharing - per Subsequent Activity per Line	<del>                                     </del>		ULS	ULSDC	0.61	37.16	21.28	20.17	9.90	<u> </u>	7.86		<del>                                     </del>	<del> </del>	<del>                                     </del>
	Rearrangement(BST Owned Splitter)			ULS	ULSDS		32.90	16.43				7.86				
	Line Sharing - per Subsequent Activity per Line Rearrangement(DLEC Owned Splitter)			ULS	ULSCS	[	32.90	16.43				7.86				
	Line Sharing - per Line Activation (DLEC owned Splitter)	-		ULS	ULSCC	0.61	47.44	19.31	20.67	12.74	1	7.86	1	1	1	<b>†</b>
LINI	E SPLITTING	<del></del>				5.51		.0.01	20.07	.2.74				1	1	<u> </u>
	USER ORDERING-CENTRAL OFFICE BASED												1			
	Line Splitting - per line activation DLEC owned splitter			UEPSR UEPSB	UREOS	0.61		-								
	Line Splitting - per line activation BST owned - physical	I		UEPSR UEPSB	UREBP	0.61	37.02	21.20	21.10	9.87		7.86				ļ
<u> </u>	Line Splitting - per line activation BST owned - virtual	1		UEPSR UEPSB	UREBV	0.61	37.02	21.20	21.10	9.87	ļ	7.86		ļ	ļ	<b></b>
	NOTE SITE HIGH FREQUENCY SPECTRUM	ļ	<u> </u>													<b></b>
SPL	Remote Site Line Share BellSouth Owned Splitter, 24 Port	-		ULS	ULSRB	50.83	377.71	0.00	357.29	0.00		7.86				-
	Remote Site Line Share BellSouth Owned Splitter, 24 Port Remote Site Line Share Cable Pair Activation CLEC Owned at		<b>-</b>	ULO	ULORB	50.83	3/1./1	0.00	351.29	0.00	1	7.86	1	1	1	<del>                                     </del>
	RS and Deactivation USER ORDERING-REMOTE SITE HIGH FREQUENCY SPECTRUI	1		ULS	ULSTG		74.38	0.00	46.77	0.00		7.86				

_																	
UNBU	NDLE	D NETWORK ELEMENTS - Kentucky													ment: 2		bit: B
													1	Incremental			
												Submitted	Submitted	Charge -	Charge -	Charge -	Charge -
			Interi									Elec	Manually	Manual Svc	Manual Svc	Manual Svc	Manual Svc
CATEG	ORY	RATE ELEMENTS	m	Zone	BCS	USOC			RATES(\$)			per LSR	per LSR	Order vs.	Order vs.	Order vs.	Order vs.
												_	_	Electronic-	Electronic-	Electronic-	Electronic-
														1st	Add'l	Disc 1st	Disc Add'l
							ı										
-							Rec	Nonrec First	urring Add'l		Disconnect	001150	001111		Rates(\$)	0011411	001141
		Remote Site Line Share Line Activationfor End User Served at		1				FIrst	Addi	First	Add'l	SOMEC	SOMAN	SOMAN	SOMAN	SOMAN	SOMAN
		RS, BST Splitter			ULS	ULSRC	0.61	37.16	21.28	20.17	9.90		7.86				
-		RS Line Share Line Activation for End User served at RS, CLEC	- 1		ULS	ULSKC	10.01	37.16	21.28	20.17	9.90		7.86				
		Splitter			ULS	ULSTC	0.61	37.16	21.28	20.17	9.90		7.86				
LINDLINI	DI ED I	DEDICATED TRANSPORT	-		OLS	OLSTO	0.01	37.10	21.20	20.17	9.90		7.00				
		INTEROFFICE CHANNEL DEDICATED TRANSPORT - minimu	m hillin	a nerio	d - helow DS3-one	month DS3/	STS-1-four mo	nths									
		OFFICE CHANNEL - DEDICATED TRANSPORT		g pono	a below boo-one	1	1 1 1 1 1 1 1 1 1 1 1 1 1 1 1 1 1 1 1 1	iiiii									
		Interoffice Channel - Dedicated Transport - 2-Wire Voice Grade -															
		Per Mile per month			U1TVX	1L5XX	0.01										
		Interoffice Channel - Dedicated Transport- 2- Wire Voice Grade -															
		Facility Termination			U1TVX	U1TV2	29.11	47.34	31.78	22.77	8.75		7.86				
		Interoffice Channel - Dedicated Transpor t- 2-Wire Voice Grade															
		Rev Bat Per Mile per month			U1TVX	1L5XX	0.01								1	1	I
		Interoffice Channel - Dedicated Transport- 2- Wire VG Rev Bat															
		Facility Termination			U1TVX	U1TR2	29.11	47.34	31.78	22.77	8.75		7.86				
		Interoffice Channel - Dedicated Transport - 4-Wire Voice Grade -															
		Per Mile per month			U1TVX	1L5XX	0.01										
		Interoffice Channel - Dedicated Transport - 4- Wire Voice Grade															
		- Facility Termination			U1TVX	U1TV4	25.86	47.34	31.78	22.77	8.75		7.86				
		Interoffice Channel - Dedicated Transport - 56 kbps - per mile															
		per month			U1TDX	1L5XX	0.0115										
		Interoffice Channel - Dedicated Transport - 56 kbps - Facility						4= 0=									
-		Termination			U1TDX	U1TD5	20.97	47.35	31.78	22.77	8.75		7.86				
		Interoffice Channel - Dedicated Transport - 64 kbps - per mile per month			LIATOV	1L5XX	0.0445										
		Interoffice Channel - Dedicated Transport - 64 kbps - Facility		1	U1TDX	1L5XX	0.0115										
		Termination			U1TDX	U1TD6	20.97	47.35	31.78	22.77	8.75		7.86				
		Interoffice Channel - Dedicated Channel - DS1 - Per Mile per			UTIDA	OTTEG	20.97	47.33	31.76	22.11	0.73		7.00				
		month			U1TD1	1L5XX	0.23										
		Interoffice Channel - Dedicated Tranport - DS1 - Facility			0.1.5.	120701	0.20										
		Termination			U1TD1	U1TF1	96.04	105.52	98.46	23.09	20.49		7.86				
		Interoffice Channel - Dedicated Transport - DS3 - Per Mile per															
		month			U1TD3	1L5XX	4.97										
		Interoffice Channel - Dedicated Transport - DS3 - Facility															
		Termination per month			U1TD3	U1TF3	1,175.15	335.40	219.24	89.57	87.75		7.86				
		Interoffice Channel - Dedicated Transport - STS-1 - Per Mile per															
		month			U1TS1	1L5XX	4.97										
		Interoffice Channel - Dedicated Transport - STS-1 - Facility													]		
		Termination			U1TS1	U1TFS	1,149.51	335.40	219.24	89.57	87.75		7.86				1
		CHANNEL - DEDICATED TRANSPORT		<u> </u>			<u> </u>										
$\vdash \vdash$	NOTE:	LOCAL CHANNEL DEDICATED TRANSPORT - minimum billin	g perio	d - belo				005.70	10.00	40 =0	1.00		7.00	-	<b> </b>	1	1
<b></b>		Local Channel - Dedicated - 2-Wire Voice Grade		<b></b>	ULDVX	ULDV2	18.57	265.78	46.96 46.96	46.79	4.98 4.98		7.86	ļ	<b> </b>	ļ	-
$\vdash$		Local Channel - Dedicated - 2-Wire Voice Grade Rev Bat Local Channel - Dedicated - 4-Wire Voice Grade			ULDVX UNDVX	ULDR2 ULDV4	18.57 19.86	265.78 266.48	46.96	46.79 47.54	4.98 5.73		7.86 7.86		<b> </b>	<b> </b>	<del>                                     </del>
$\vdash$		Local Channel - Dedicated - 4-Wire Voice Grade  Local Channel - Dedicated - DS1 - Zone 1	<b>-</b>	1	ULDD1	ULDV4 ULDF1	19.86 40.46	209.60	176.51	30.21	21.07		7.86		-	-	<del></del>
$\vdash$		Local Channel - Dedicated - DS1 - Zone 1 Local Channel - Dedicated - DS1 - Zone 2	-	2	ULDD1 ULDD1	ULDF1 ULDF1	40.46	209.60	176.51	30.21	21.07	-	7.86	1	1	1	+
+		Local Channel - Dedicated - DS1 - Zone 3	<b>-</b>	3	ULDD1	ULDF1	164.50	209.60	176.51	30.21	21.07		7.86		<b> </b>	<del> </del>	<del>                                     </del>
+		Local Channel - Dedicated - DS3 - Per Mile per month	<del></del>		ULDD3	1L5NC	8.74	203.00	170.51	50.21	21.07		7.00		<del> </del>	<del>                                     </del>	t
<del>                                     </del>		Local Channel - Dedicated - DS3 - Facility Termination			ULDD3	ULDF3	576.05	551.38	338.08	173.00	120.42	<u> </u>	7.86	1	<b> </b>	<b> </b>	<b>I</b>
		Local Channel - Dedicated - STS-1- Per Mile per month			ULDS1	1L5NC	8.74	3000	300.00		.20.72				1	1	1
		Local Channel - Dedicated - STS-1 - Facility Termination			ULDS1	ULDFS	543.24	551.38	338.08	173.00	120.42		7.86	İ			1
DARK F	IBER																
		Dark Fiber, Four Fiber Strands, Per Route Mile or Fraction				1											
		Thereof per month - Local Channel			UDF	1L5DC	47.01				<u></u>				<u> </u>		<u></u>
		NRC Dark Fiber - Local Channel			UDF	UDFC4		732.53	192.67	377.27	241.67		7.86				
		Dark Fiber, Four Fiber Strands, Per Route Mile or Fraction													]		
		Thereof per month - Interoffice Channel			UDF	1L5DF	30.74										
		NRC Dark Fiber - Interoffice Channel			UDF	UDF14		732.53	192.67	377.27	241.67		7.86		]	<u> </u>	l

UNBUND	LEC	NETWORK ELEMENTS - Kentucky	•			-	-	-		-				Attachr	nent: 2	Exhi	bit: B
CATEGOR	Y	RATE ELEMENTS	Interi m	Zone	BCS	USOC			RATES(\$)				Svc Order Submitted Manually per LSR	Charge - Manual Svc Order vs. Electronic- 1st	Incremental Charge - Manual Svc Order vs. Electronic- Add'I	Incremental Charge - Manual Svc Order vs. Electronic- Disc 1st	Incremental Charge - Manual Svc Order vs. Electronic- Disc Add'l
							Rec	Nonrec First	urring Add'l	Nonrecurring First	Disconnect Add'l	SOMEC	SOMAN	SOMAN	Rates(\$) SOMAN	SOMAN	SOMAN
		Dark Fiber, Four Fiber Strands, Per Route Mile or Fraction						FIISL	Add I	FIISL	Auu i	SOMEC	SUMAN	SOWAN	SOMAN	SOWAN	SOWAN
		Thereof per month - Local Loop			UDF	1L5DL	47.01										
		NRC Dark Fiber - Local Loop			UDF	UDFL4		732.53	192.67	377.27	241.67		7.86				
8XX ACCE		EN DIGIT SCREENING															
		8XX Access Ten Digit Screening, Per Call			OHD		0.0006478										ļ
		8XX Access Ten Digit Screening, Reservation Charge Per 8XX Number Reserved			OHD	N8R1X		4.14	0.70				7.86				
		8XX Access Ten Digit Screening, Per 8XX No. Established W/O POTS Translations			OHD			8.78	1.18	7.08	0.86		7.86				
		8XX Access Ten Digit Screening, Per 8XX No. Established With POTS Translations			OHD	N8FTX		8.78	1.18	7.08	0.86		7.86				
		8XX Access Ten Digit Screening, Customized Area of Service Per 8XX Number			OHD	N8FCX		4.14	2.07				7.86				
		8XX Access Ten Digit Screening, Multiple InterLATA CXR Routing Per CXR Requested Per 8XX No.			OHD	N8FMX		4.85	2.78				7.86				
		8XX Access Ten Digit Screening, Change Charge Per Request			OHD	N8FAX		4.85	0.70				7.86				
		8XX Access Ten Digit Screening, Call Handling and Destination															
		Features			OHD	N8FDX		4.14	4.14				7.86				
		8XX Access Ten Digit Screening w/ 8FL No. Delivery,			OHD		0.0006478										<u> </u>
LINE INCO		8XX Access Ten Digit Screening, w/ POTS No. Delivery, TION DATA BASE ACCESS (LIDB)			OHD		0.0006478										ļ
LINE INFO		LIDB Common Transport Per Query			OQT		0.000023										<del>                                     </del>
		LIDB Validation Per Query			OQU		0.0137322										+
		LIDB Originating Point Code Establishment or Change			OQT, OQU	NRPBX	0.0.0.0	55.12		67.59			7.86				
SIGNALING																	
		CCS7 Signaling Connection, Per 56 Kbps Facility			UDB	TPP++	20.71	43.56	43.56	22.45	22.45						<u> </u>
		CCS7 Signaling Termination, Per STP Port			UDB	PT8SX	151.39										<u> </u>
-		CCS7 Signaling Usage, Per TCAP Message			UDB	TPP++	0.0000656	42 EG	42 EG	22.45	22.45		7.00				ļ
		CCS7 Signaling Connection, Per link (A link) CCS7 Signaling Connection, Per link (B link) (also known as D			UDB	IPP++	20.71	43.56	43.56	22.45	22.45		7.86				<del> </del>
		link)			UDB	TPP++	20.71	43.56	43.56	22.45	22.45		7.86				
		CCS7 Signaling Usage, Per ISUP Message			UDB		0.0000164										
		CCS7 Signaling Usage Surrogate, per link per LATA			UDB	STU56	751.08										
		CCS7 Signaling Point Code, per Originating Point Code Establishment or Change, per STP affected			UDB	CCAPO		46.02	46.02	56.43	56.43		7.86				
		CCS7 Signaling Point Code, per Destination Point Code Establishment or Change, Per Stp Affected			UDB	CCAPD		46.02	46.02	56.43	56.43		7.86				
E911 SERV																	
		Local Channel - Dedicated - 2-wr Voice Grade					18.57	265.78	46.96	46.79	4.98			18.94	18.94		
		Interoffice Transport - Dedicated - 2-wr Voice Grade Per Mile				1	0.0115										
		Interoffice Transport - Dedicated - 2-wr Voice Grade Per Facility Termination					29.11	47.34	31.78	22.77	8.75			18.94	18.94		
		Local Channel - Dedicated - DS1 - Zone 1				+	40.46	209.60	176.51	30.21	21.07	1		18.94	18.94		<del>                                     </del>
		Local Channel - Dedicated - DS1 - Zone 2					43.39	209.60	176.51	30.21	21.07			18.94	18.94		İ
		Local Channel - Dedicated - DS1 - Zone 3					164.50	209.60	176.51	30.21	21.07			18.94	18.94		
		Interoffice Transport - Dedicated - DS1 Per Mile					0.23										ļ
		Interoffice Transport - Dedicated - DS1 Per Facility Termination					96.04	105.52	98.46	23.09	20.49			18.94	18.94		
CALLING I		E (CNAM) SERVICE			001/			25.34	25.34	23.30	23.30		7.86				<del>                                     </del>
-		CNAM For DB Owners - Service Establishment CNAM For Non DB Owners - Service Establishment			OQV OQV	+		25.34 25.34	25.34 25.34	23.30	23.30	}	7.86				<del>                                     </del>
		CNAM For DB Owners - Service Provisioning With Point Code				1											
		Establishment CNAM For Non DB Owners - Service Provisioning With Point			OQV	1		1,591.54	1,177.08	431.95	317.61		7.86				<del>                                     </del>
		Code Establishment	L		OQV	1	<u>                                      </u>	546.40	393.74	438.93	317.61		7.86	<u> </u>			
		CNAM for DB Owners, Per Query			OQV		0.0010348										
		CNAM for Non DB Owners, Per Query			OQV	1	0.0010348										<u> </u>
		CNAM (Non-Databs Owner), NRC, applies when using the Character Based User Interface (CHUI)			OQV	CDDCH		595.00	595.00				7.86				

UNBL	JNDLE	D NETWORK ELEMENTS - Kentucky													nent: 2		bit: B
CATEO	GORY	RATE ELEMENTS	Interi m	Zone	BCS	USOC			RATES(\$)				Svc Order Submitted Manually per LSR	Order vs. Electronic- 1st	Incremental Charge - Manual Svc Order vs. Electronic- Add'I	Incremental Charge - Manual Svc Order vs. Electronic- Disc 1st	Incremental Charge - Manual Svc Order vs. Electronic- Disc Add'l
							Rec	Nonrec		Nonrecurring					Rates(\$)		
							Nec	First	Add'l	First	Add'l	SOMEC	SOMAN	SOMAN	SOMAN	SOMAN	SOMAN
LNP Q	uery Se																ļ
		LNP Charge Per query					0.0008695										
		LNP Service Establishment Manual						13.82	13.82	12.71	12.71		7.86				
ODED	1700.0	LNP Service Provisioning with Point Code Establishment ALL PROCESSING						953.27	487.00	431.95	317.61		7.86				
OPERA	ATOR C.	Oper. Call Processing - Oper. Provided, Per Min Using BST LIDB					1.20										
		Oper. Call Processing - Oper. Provided, Per Min Using Foreign LIDB					1.24										
		Oper. Call Processing - Fully Automated, per Call - Using BST LIDB					0.20										
		Oper. Call Processing - Fully Automated, per Call - Using Foreign LIDB					0.20										
INWAF	D OPE	RATOR SERVICES				+	0.20										†
	1	Inward Operator Services - Verification, Per Call				1	1.00										
		Inward Operator Services - Verification and Emergency Interrupt - Per Call					1.95										
BRANI		PERATOR CALL PROCESSING															
	Facility	y based CLEC															
		Recording of Custom Branded OA Announcement				CBAOS		7,000.00	7,000.00				7.86				<del> </del>
	UNEP	Loading of Custom Branded OA Announcement per shelf/NAV per OCN				CBAOL		500.00	500.00				7.86				
	UNEF	Recording of Custom Branded OA Announcement				+		7,000.00	7,000.00				7.86				+
		Loading of Custom Branded OA Announcement per shelf/NAV per OCN						500.00	500.00				7.86				
	Unbrai	nding via OLNS for UNEP CLEC						000.00	000.00				7.00				
		Loading of OA per OCN (Regional)						1,200.00	1,200.00				7.86				
DIREC	TORY A	SSISTANCE SERVICES															
	DIREC	TORY ASSISTANCE ACCESS SERVICE															
		Directory Assistance Access Service Calls, Charge Per Call					0.275										
	DIREC	TORY ASSISTANCE CALL COMPLETION ACCESS SERVICE (D	DACC)														
		Directory Assistance Call Completion Access Service (DACC), Per Call Attempt					0.10										
DIREC		SSISTANCE SERVICES				+											<u> </u>
	DIKEC	TORY ASSISTANCE DATA BASE SERVICE (DADS)  Directory Assistance Data Base Service Charge Per Listing				+	0.04					1					<del> </del>
	1	Directory Assistance Data Base Service Charge Per Listing  Directory Assistance Data Base Service, per month		-		DBSOF	150.00										+
BRANI	DING - F	DIRECTORY ASSISTANCE		<del>                                     </del>		20001	130.00					1					†
		y Based CLEC				1											
		Recording and Provisioning of DA Custom Branded Announcement			AMT	CBADA		6,000.00	6,000.00				7.86				
		Loading of Custom Branded Announcement per DRAM Card/Switch			AMT	CBADC		1,170.00	1,170.00				7.86				
<del> </del>	UNEP			<u> </u>		+		2 000 00	2 222 22	1		1	7.00				<del>                                     </del>
	1	Recording of DA Custom Branded Announcement Loading of DA Custom Branded Announcement per DRAM				-		3,000.00	3,000.00				7.86				<del> </del>
	Unhra	Card/Switch per OCN nding via OLNS for UNEP CLEC						1,170.00	1,170.00				7.86				
<b>-</b>	Jiibiai	Loading of DA per OCN (1 OCN per Order)				+		420.00	420.00	<del> </del>			7.86				+
	1	Loading of DA per Switch per OCN				+		16.00	16.00				7.86				t
SELEC	TIVE R	OUTING				1		10.00	10.00				7.00				1
		Selective Routing Per Unique Line Class Code Per Request Per Switch				USRCR		93.53	93.53	15.58	15.58		7.86				
VIRTU	AL COL	LOCATION															1
		Virtual Collocation - Application Cost			AMTFS	EAF		2,419.86	2,419.86	1.01	1.01		7.86				
		Virtual Collocation - Cable Installation Cost, per cable			AMTFS	ESPCX		1,729.11	1,729.11	45.16	45.16		7.86				1
	<u> </u>	Virtual Collocation - Floor Space, per sq. ft.			AMTFS	ESPVX	7.99					<u> </u>					<u> </u>
ı		Virtual Collocation - Power, per fused amp		<u> </u>	AMTFS	ESPAX	8.06										J

LINBLINDI E	D NETWORK ELEMENTS - Kentucky												Attachi	ment: 2	Exhil	nit: B
ONDONDEL											Svc Order	Svc Order	Incremental		Incremental	
											Submitted			Charge -	Charge -	Charge -
		lutani									Elec	Manually		Manual Svc		Manual Svc
CATEGORY	RATE ELEMENTS	Interi	Zone	BCS	USOC			RATES(\$)			per LSR	per LSR	Order vs.	Order vs.	Order vs.	Order vs.
		m									per Lore	per Lore	Electronic-	Electronic-	Electronic-	Electronic-
													1st	Add'l	Disc 1st	Disc Add'l
															2.00 .01	2.007.444
						Rec	Nonrec		Nonrecurring					Rates(\$)		
	Martin I Calle and a Calle Comment Office of the Comment of the Calle						First	Add'l	First	Add'l	SOMEC	SOMAN	SOMAN	SOMAN	SOMAN	SOMAN
	Virtual Collocation - Cable Support Structure, per entrance cable			AMTFS	ESPSX	17.38										
<b>-</b>	cable			UEANL,UEA,UDN,U	ESPSA	17.30			-			-			-	
				DC,UAL,UHL,UCL,U												
				EQ, AMTFS, UDL,												
				UNCVX, UNCDX,												
	Virtual Collocation - 2-wire Cross Connects (loop)			UNCNX	UEAC2	0.0309	24.68	23.68	12.14	10.95		7.86				
	,															
				UEA,UHL,UCL,UDL,												
				AMTFS, UAL, UDN,												
	Virtual Collocation - 4-wire Cross Connects (loop)			UNCVX, UNCDX	UEAC4	0.0619	24.88	23.82	12.77	11.46		7.86				
				AMTFS,UDL12, UDLO3, U1T48,												
				UDLO3, U1148, U1T12, U1T03,					1				1	1		
				ULDO3, ULD12,					I				1	1	I	
	Virtual Collocation - 2-Fiber Cross Connects			ULD48, UDF	CNC2F	3.80	41.94	30.51	14.76	11.84		7.86				
				AMTFS,UDL12,		0.00										
				UDLO3, U1T48,												
				U1T12, U1T03,												
				ULDO3, ULD12,												
	Virtual Collocation - 4-Fiber Cross Connects			ULD48, UDF	CNC4F	7.59	51.29	39.87	19.41	16.49		7.86				
				USL,ULC,AMTFS,												
				ULR, UXTD1, UNC1X, ULDD1,												
				U1TD1, USLEL,												
	Virtual collocation - DS1 Cross Connects			UNLD1	CNC1X	1.48	44.23	31.98	12.81	11.57						
	Virtual concoation DC1 cross connects			USL,ULC,AMTFS,U	ONOTA	1.40	77.20	01.00	12.01	11.07						
				E3, U1TD3, UXTS1,												
				UXTD3, UNC3X,												
				UNCSX, ULDD3,												
				U1TS1, ULDS1,												
	Virtual collocation - DS3 Cross Connects			UDLSX, UNLD3	CND3X	18.89	41.93	30.51	14.75	11.83						
	Virtual Collocation - Co-Carrier Cross Connects - Fiber Cable			AMTEO	\/E40D	0.000										
-	Support Structure, per linear foot			AMTFS	VE1CB	0.003			1							
	Virtual Collocation - Co-Carrier Cross Connects - Copper/Coax Cable Support Structure, per linear ft			AMTFS	VE1CD	0.0045			1				1	1		
	Virtual Collocation - Co-Carrier Cross Connects - Fiber Cable	1	<b>†</b>	, 11 0		3.00-3			<b>†</b>		1		1	1	<b>†</b>	
	Support Structure,per cable			AMTFS	VE1CC		535.55		1				1	1		
	Virtual Collocation - Co-Carrier Cross Connects - Copper/Coax	1									Ì		1	1		
	Cable Support Structure, per cable			AMTFS	VE1CE		535.55									
	Virtual Collocation Cable Records - per request			AMTFS	VE1BA		1,524.45	980.01	267.02	267.02			ļ	ļ	ļ	
	Virtual Collocation Cable Records - VG/DS0 Cable, per cable			AMETEO	\/E4DE		c== ==						1	1		
	record Virtual Collocation Cable Records - VG/DS0 Cable, per each	1	<u> </u>	AMTFS	VE1BB		656.37	656.37	379.70	379.70	1		<b> </b>	<b> </b>	1	
	100 pair			AMTFS	VE1BC		9.65	9.65	11.84	11.84			1	1		
<del>                                     </del>	Virtual Collocation Cable Records -DS1, per T1TIE	1	<del>                                     </del>	AMTFS	VE1BC VE1BD		4.52	4.52	5.54	5.54	1	-	<del> </del>	<del> </del>	t	
	Virtual Collocation Cable Records - DS3, per T3TIE	1	<b>†</b>	AMTFS	VE1BE	1	15.81	15.81	19.39	19.39			1	1	1	
	Virtual Collocation Cable Records - Fiber Cable, per 99 fiber			-					12.50				İ	İ	1	
	records		<u>L</u>	AMTFS	VE1BF		169.63	169.63	154.85	154.85			<u> </u>	<u> </u>	<u></u>	
	Virtual collocation - Security Escort - Basic, per half hour			AMTFS	SPTBX		33.98	21.53								
$\vdash$	Virtual collocation - Security Escort - Overtime, per half hour	1	<u> </u>	AMTFS	SPTOX		44.26	27.81								
	Virtual collocation - Security Escort - Premium, per half hour	1	1	AMTES	SPTPX	ļļ	54.54	34.09	-						-	
$\vdash$	Virtual collocation - Maintenance in CO - Basic, per half hour	1	<b> </b>	AMTFS	CTRLX	<b></b>	56.07	21.53	<b>_</b>		1	-	-		<del>                                     </del>	
	Virtual collocation - Maintenance in CO - Overtime, per half hour			AMTFS	SPTOM		73.23	27.81	1				1	1		
	virtual concocation - iniainternance in co - overtime, per main moun	1		7 WY111 O	O. TOW	-	13.23	21.01							<b>—</b>	
	Virtual collocation - Maintenance in CO - Premium per half hour			AMTFS	SPTPM	[	90.39	34.09							1	
VIRTUAL COL		1						- 32								
			•						•			•	•	•	•	

IINRIINDI =	D NETWORK ELEMENTS - Kentucky												Attach	ment: 2	Exhil	sit: B
ONBONDLE					1	l					Svc Order	Svc Order	Incremental		Incremental	
											Submitted	Submitted		Charge -	Charge -	Charge -
		Intori									Elec		Manual Svc	Manual Svc		Manual Svc
CATEGORY	RATE ELEMENTS	Interi m	Zone	BCS	USOC			RATES(\$)			per LSR	per LSR	Order vs.	Order vs.	Order vs.	Order vs.
		m									p =	p = = = = = = = = = = = = = = = = = = =	Electronic-	Electronic-	Electronic-	Electronic-
													1st	Add'l	Disc 1st	Disc Add'l
							Nonrec	urrina	Nonrocurring	Disconnect			088	Rates(\$)		
						Rec	First	Add'l	First	Add'l	SOMEC	SOMAN	SOMAN	SOMAN	SOMAN	SOMAN
	Virtual Collocation - 2-wire Cross Connect, Exchange Port 2-				1		THOL	Auu i	11130	Addi	JOINLO	JOHAN	JONAN	JONAN	JONIAN	JOINAN
	Wire Analog - Res			UEPSR	VE1R2	0.0309	24.68	23.68	12.14	10.95		7.86				
	Virtual Collocation 2-Wire Cross Connect, Exchange Port 2-															
	Wire Line Side PBX Trunk - Bus			UEPSP	VE1R2	0.0309	24.68	23.68	12.14	10.95		7.86				
	Virtual Collocation 2-Wire Cross Connect, Exchange Port 2-Wire				l											
	Voice Grade PBX Trunk - Res Virtual Collocation 2-Wire Cross Connect, Exchange Port 2-Wire			UEPSE	VE1R2	0.0309	24.68	23.68	12.14	10.95		7.86				
	Analog Bus			UEPSB	VE1R2	0.0309	24.68	23.68	12.14	10.95		7.86				
	Virtual Collocation 2-Wire Cross Connect, Exchnage Port 2-Wire			OLI OB	VETIVE	0.0303	24.00	25.00	12.14	10.33		7.00				
	ISDN			UEPSX	VE1R2	0.0309	24.68	23.68	12.14	10.95		7.86				
	Virtual Collocation 2-Wire Cross Connect, Exchange Port 2-Wire															
	ISDN			UEPTX	VE1R2	0.0309	24.68	23.68	12.14	10.95		7.86				
	Virtual Collocation 4-Wire Cross Connect, Exchange Port 4-Wire			HEDEV	VE4D:											
VIRTUAL COL	ISDN DS1	1	-	UEPEX	VE1R4	1.48	44.23	31.98	12.81	11.57		7.86		-	-	
VIKTUAL COL	Virtual Collocation-2 Wire Cross Connects (Loop) for Line	-	-		}				1		-	-				
	Splitting			UEPSR, UEPSB	VE1LS	0.309	24.68	23.68	12.14	10.95		7.86				
PHYSICAL CO				02. 0.4, 02. 03	72.20	0.000	2	20.00		10.00		7.00				
	Physical Collocation-2 Wire Cross Connects (Loop) for Line															
	Splitting			UEPSR, UEPSB	PE1LS	0.0333	24.68	23.68	12.14	10.95		7.86				
AIN SELECTIV	E CARRIER ROUTING															
	Regional Service Establishment			SRC	SRCEC		193,401.00	193,401.00	9,483.34	9,483.34		7.86				
	End Office Establishment Line/Port NRC, per end user			SRC SRC	SRCEO SRCLP		194.09 2.06	194.09 2.06	0.85	0.85		7.86 7.86				
	Query NRC, per query			SRC	SKCLP	0.0037502	2.06	2.06				7.00				
AIN - BELLSO	UTH AIN SMS ACCESS SERVICE			ono	1	0.0037302										
	AIN SMS Access Service - Service Establishment, Per State,															
	Initial Setup			A1N	CAMSE		43.55	43.55	44.93	44.93		7.86				
	AIN SMS Access Service - Port Connection - Dial/Shared Access			A1N	CAMDP		8.64	8.64	10.03	10.03		7.86				
	AIN SMS Access Service - Port Connection - ISDN Access AIN SMS Access Service - User Identification Codes - Per User			A1N	CAM1P		8.64	8.64	10.03	10.03		7.86				
	ID Code			A1N	CAMAU		38.65	38.65	29.88	29.88		7.86				
	AIN SMS Access Service - Security Card, Per User ID Code,			71111	C) UVII (C		00.00	00.00	20.00	20.00		7.00				
	Initial or Replacement			A1N	CAMRC		75.08	75.08	12.93	12.93		7.86				
	AIN SMS Access Service - Storage, Per Unit (100 Kilobytes)					0.0025										
	AIN SMS Access Service - Session, Per Minute					0.666										
	AIN SMS Access Service - Company Performed Session, Per Minute					0.4609										
AIN - RELLSO	IMINUTE UTH AIN TOOLKIT SERVICE	-	-		}	0.4608			1		-	-				
J. JEEESO	AIN Toolkit Service - Service Establishment Charge, Per State,															
	Initial Setup			CAM	BAPSC		43.55	43.55	44.93	44.93		7.86				
	AIN Toolkit Service - Training Session, Per Customer				BAPVX		8,436.93	8,436.93				7.86				
	AIN Toolkit Service - Trigger Access Charge, Per Trigger, Per				L											
	DN, Term. Attempt AIN Toolkit Service - Trigger Access Charge, Per Trigger, Per		-		BAPTT		8.64	8.64	10.03	10.03	-	7.86				
	DN, Off-Hook Delay				BAPTD		8.64	8.64	10.03	10.03		7.86				
	AIN Toolkit Service - Trigger Access Charge, Per Trigger, Per				טרו וט		0.04	0.04	10.03	10.03	<del>                                     </del>	1.00				<del> </del>
	DN, Off-Hook Immediate				BAPTM		8.64	8.64	10.03	10.03		7.86				
	AIN Toolkit Service - Trigger Access Charge, Per Trigger, Per						İ									
	DN, 10-Digit PODP	ļ			BAPTO		51.01	51.01	18.50	18.50		7.86				
	AIN Toolkit Service - Trigger Access Charge, Per Trigger, Per				DADTO		£4.0.	E4.01	10.50	10.50		7.00				
	DN, CDP AIN Toolkit Service - Trigger Access Charge, Per Trigger, Per	1	-		BAPTC		51.01	51.01	18.50	18.50		7.86		-	-	
	DN. Feature Code				BAPTF		51.01	51.01	18.50	18.50		7.86				
	AIN Toolkit Service - Query Charge, Per Query	<b> </b>	<b>-</b>		וו ואכ	0.0549207	31.01	31.01	10.30	10.30	<del>                                     </del>	1.00				
	AIN Toolkit Service - Type 1 Node Charge, Per AIN Toolkit															
	Subscription, Per Node, Per Query	<u> </u>				0.0066492							<u>                                     </u>	<u> </u>		
	•	•	•				l				•			•	•	

UNBU	NDLE	D NETWORK ELEMENTS - Kentucky												Attachi	ment: 2	Exhi	bit: B
CATEG		RATE ELEMENTS	Interi m	Zone	BCS	USOC		Non	RATES(\$)	Nonresuusiin	a Disconnect		Submitted	Incremental Charge - Manual Svc Order vs. Electronic- 1st		Incremental Charge -	Incremental Charge -
							Rec	First	Add'I	First	Add'l	SOMEC	SOMAN		SOMAN	SOMAN	SOMAN
		AIN Toolkit Service - SCP Storage Charge, Per SMS Access						11130	Addi	11130	Addi	OOMILO	JOHAN	JONIAN	JONIAN	JOHIAN	JOINAIN
		Account, Per 100 Kilobytes					0.07										ĺ
		AIN Toolkit Service - Monthly report - Per AIN Toolkit Service															
		Subscription			CAM	BAPMS	7.87	8.64	8.64	6.08	6.08		7.86				
		AIN Toolkit Service - Special Study - Per AIN Toolkit Service			CAM	BAPLS	2.20	0.50	0.50				7.00				İ
		Subscription AIN Toolkit Service - Call Event Report - Per AIN Toolkit Service			CAM	BAPLS	3.26	9.56	9.56				7.86		1		<del>                                     </del>
		Subscription			CAM	BAPDS	4.72	8.64	8.64	6.08	6.08		7.86				İ
		AIN Toolkit Service - Call Event Special Study - Per AIN Toolkit			-												
		Service Subscription			CAM	BAPES	0.11	9.56	9.56				7.86				
ENHAN		(TENDED LINK (EELs)		L		1	<u> </u>	<u> </u>									
-		New EELs available in GA, TN, KY, LA, MS, & SC and density Charlotte-Gastonia-Rockhill, NC; Greensboro-Winston Salem-													1		<del>                                     </del>
	NOTE:	In all states, EEL network elements shown below also apply t	o curre	ntly co	mbined facilities w	hich are conv	erted to UNF ra	ge. ates. A Switch	As Is Charge a	nnlies to curre	ntly combined	facilities co	onverted to	UNEs (Non-re	ecurring rates	do not apply	1
		In GA, TN, KY, LA, MS & SC the EEL network elements apply							As is onarge a	ppiles to curre		luomines o	I I I I I I I I I I I I I I I I I I I	ONES.(NON 10	l arming rates	ио пос ирргу	
		VOICE GRADE EXTENDED LOOP WITH DEDICATED DS1 INT				1	1	14. 90./									
		First 2-Wire VG Loop(SL2) in a DS1 Interofficed Transport															
		Combination - Zone 1		1	UNCVX	UEAL2	12.67	125.22	60.48	59.69	7.84		7.86				
		First 2-Wire VG Grade Loop(SL2) in a DS1 Interofficed								==							İ
		Transport Combination - Zone 2 First 2-Wire VG Grade Loop(SL2) in a DS1 Interofficed		2	UNCVX	UEAL2	17.45	125.22	60.48	59.69	7.84		7.86		-		<del></del>
		Transport Combination - Zone 3		3	UNCVX	UEAL2	33.22	125.22	60.48	59.69	7.84		7.86				ĺ
		Interoffice Transport - Dedicated - DS1 combination - Per Mile		3	ONOVA	OLALZ	33.22	125.22	00.40	39.09	7.04		7.00				<b>—</b>
		per month			UNC1X	1L5XX	0.19										ĺ
		Interoffice Transport - Dedicated - DS1 combination - Facility															
		Termination per month			UNC1X	U1TF1	79.02	181.24	123.53	56.72	22.32		7.86				
		DS1 Channelization System Per Month			UNC1X	MQ1	113.33	57.26	14.74	1.86	1.67		7.86				
-		Voice Grade COCI - DS1 To Ds0 Interface - Per Month Each Additional 2-Wire VG Loop(SL 2) in the same DS1			UNCVX	1D1VG	0.62	6.71	4.84				7.86				<del>                                     </del>
		Interoffice Transport Combination - Zone 1		1	UNCVX	UEAL2	12.67	125.22	60.48	59.69	7.84		7.86				İ
		Each Additional 2-Wire VG Loop(SL2) in the same DS1		† <u>'</u>	ONOVA	OLALL	12.07	120.22	00.40	00.00	7.04		7.00				
		Interoffice Transport Combination - Zone 2		2	UNCVX	UEAL2	17.45	125.22	60.48	59.69	7.84		7.86				İ
		Each Additional 2-Wire VG Loop(SL2) in the same DS1															
		Interoffice Transport Combination - Zone 3		3	UNCVX	UEAL2	33.22	125.22	60.48	59.69	7.84		7.86				
		Voice Grade COCI - DS1 to DS0 Channel System combination -			1110101	454)(0	0.00	0.74	4.04				7.00				İ
		per month Nonrecurring Currently Combined Network Elements Switch -As-			UNCVX	1D1VG	0.62	6.71	4.84				7.86				<del>                                     </del>
		Is Charge			UNC1X	UNCCC		8.98	8.98	11.17	11.17		7.86				İ
	4-WIRE	VOICE GRADE EXTENDED LOOP WITH DEDICATED DS1 INT	EROFF	ICE TR		-	1								İ		
		First 4-Wire Analog Voice Grade Loop in a DS1 Interoffice															
		Transport Combination - Zone 1		1	UNCVX	UEAL4	29.26	125.22	60.48	59.69	7.84		7.86				
		First 4-Wire Analog Voice Grade Loop in a DS1 Interoffice		2	LINOVO	UEAL4	24.05	405.00	60.40	50.00	7.04		7.00				ĺ
		Transport Combination - Zone 2 First 4-Wire Analog Voice Grade Loop in a DS1 Interoffice		2	UNCVX	UEAL4	34.25	125.22	60.48	59.69	7.84		7.86				<del></del>
		Transport Combination - Zone 3		3	UNCVX	UEAL4	85.06	125.22	60.48	59.69	7.84		7.86				ĺ
		Interoffice Transport - Dedicated - DS1 combination - Per Mile			ONOVA	OL/ IL-I	00.00	120.22	00.40	00.00	7.04		7.00				
L		Per Month		<u></u>	UNC1X	1L5XX	0.19						<u> </u>		<u> </u>		
		Interoffice Transport - Dedicated - DS1 - Facility Termination Per			l												
		Month		<u> </u>	UNC1X	U1TF1	79.02	181.24	123.53	56.72	22.32		7.86				
		Channelization - Channel System DS1 to DS0 combination Per Month			UNC1X	MQ1	113.33	57.26	14.74	1.86	1.67		7.86		1		
-		Voice Grade COCI - DS1 to DS0 Channel System combination -		<del>                                     </del>	UNCIA	IVIQI	113.33	31.20	14.74	1.80	1.07		1.80		<del> </del>		<del></del>
		per month			UNCVX	1D1VG	0.62	6.71	4.84				7.86		1		
		Additional 4-Wire Analog Voice Grade Loop in same DS1							1								
		Interoffice Transport Combination - Zone 1		1	UNCVX	UEAL4	29.26	125.22	60.48	59.69	7.84		7.86				
1		Additional 4-Wire Analog Voice Grade Loop in same DS1		_		l											
<u> </u>		Interoffice Transport Combination - Zone 2 Additional 4-Wire Analog Voice Grade Loop in same DS1		2	UNCVX	UEAL4	34.25	125.22	60.48	59.69	7.84		7.86		<del>                                     </del>		<u> </u>
		Interoffice Transport Combination - Zone 3		3	UNCVX	UEAL4	85.06	125.22	60.48	59.69	7.84		7.86		1		
		Interesses manaport combination Zone o	l		J	∪ L / \L¬	55.00	120.22	00.70	00.00	7.04	L	7.00		L		

UNBUNDL	ED NETWORK ELEMENTS - Kentucky			T							Ι -	T -		nent: 2		bit: B
CATEGORY	RATE ELEMENTS	Interi m	Zone	BCS	USOC			RATES(\$)				Svc Order Submitted Manually per LSR	Order vs. Electronic- 1st	Incremental Charge - Manual Svc Order vs. Electronic- Add'I	Incremental Charge - Manual Svc Order vs. Electronic- Disc 1st	Incremental Charge - Manual Svo Order vs. Electronic- Disc Add'l
						Rec	Nonred		Nonrecurring					Rates(\$)		
	Visit On It 0001 P04 to P00 01 and 10 at an analysis in						First	Add'l	First	Add'l	SOMEC	SOMAN	SOMAN	SOMAN	SOMAN	SOMAN
	Voice Grade COCI - DS1 to DS0 Channel System combination - per month			UNCVX	1D1VG	0.62	6.71	4.84				7.86				
	Nonrecurring Currently Combined Network Elements Switch -As-			ONOVA	IDIVO	0.02	0.71	4.04				7.00				
	Is Charge			UNC1X	UNCCC		8.98	8.98	11.17	11.17		7.86				
4-WIF	RE 56 KBPS EXTENDED DIGITAL LOOP WITH DEDICATED DS1	INTERC	FFICE	TRANSPORT (EEL)												
	First 4-Wire 56Kbps Digital Grade Loop in a DS1 Interoffice Transport Combination - Zone 1		1	UNCDX	UDL56	27.59	125.22	60.48	59.69	7.84		7.86				
	First 4-wire 56Kbps Digital Grade Loop in a DS1 Interoffice		1	UNCDX	UDLS6	27.59	125.22	60.48	59.69	7.84		7.80				
	Transport Combination - Zone 2		2	UNCDX	UDL56	32.48	125.22	60.48	59.69	7.84		7.86				
	First 4-Wire 56Kbps Digital Grade Loop in a DS1 Interoffice															
	Transport Combination - Zone 3		3	UNCDX	UDL56	36.37	125.22	60.48	59.69	7.84		7.86				
	Interoffice Transport - Dedicated - DS1 combination - Per Mile Per Month			UNC1X	1L5XX	0.19										
	Interoffice Transport - Dedicated - DS1 - combination Facility			ONCIX	ILJAA	0.19										
	Termination Per Month			UNC1X	U1TF1	79.02	181.24	123.53	56.72	22.32		7.86				
	Channelization - Channel System DS1 to DS0 combination Per															
	Month			UNC1X	MQ1	113.33	57.26	14.74	1.86	1.67		7.86				
	OCU-DP COCI (data) - DS1 to DS0 Channel System - per month (2.4-64kbs)			UNCDX	1D1DD	1.32	6.71	4.84				7.86				
	Additional 4-Wire 56Kbps Digital Grade Loopin same DS1			ONCDX	10100	1.32	0.71	4.04				7.00				
	Interoffice Transport Combination - Zone 1		1	UNCDX	UDL56	27.59	125.22	60.48	59.69	7.84		7.86				
	Additional 4-Wire 56Kbps Digital Grade Loopin same DS1															
	Interoffice Transport Combination - Zone 2		2	UNCDX	UDL56	32.48	125.22	60.48	59.69	7.84		7.86				
	Additional 4-Wire 56Kbps Digital Grade Loopin same DS1 Interoffice Transport Combination - Zone 3		3	UNCDX	UDL56	36.37	125.22	60.48	59.69	7.84		7.86				
	OCU-DP COCI (data) - DS1 to DS0 Channel System -		3	UNCDX	UDLS6	30.37	125.22	60.46	59.69	7.04		7.00				
	combination per month (2.4-64kbs)			UNCDX	1D1DD	1.32	6.71	4.84				7.86				
	Nonrecurring Currently Combined Network Elements Switch -As-															
	Is Charge	<u> </u>		UNC1X	UNCCC		8.98	8.98	11.17	11.17		7.86				
4-WIF	RE 64 KBPS EXTENDED DIGITAL LOOP WITH DEDICATED DS1 First 4-Wire 64Kbps Digital Grade Loop in a DS1 Interoffice	INTERC	FFICE	TRANSPORT (EEL)												
	Transport Combination - Zone 1		1	UNCDX	UDL64	27.59	125.22	60.48	59.69	7.84		7.86				
	First 4-Wire 64Kbps Digital Grade Loop in a DS1 Interoffice															
	Transport Combination - Zone 2		2	UNCDX	UDL64	32.48	125.22	60.48	59.69	7.84		7.86				
	First 4-Wire 64Kbps Digital Grade Loop in a DS1 Interoffice		3	UNCDX	UDL64	36.37	125.22	60.48	59.69	7.84		7.86				
	Transport Combination - Zone 3 Interoffice Transport - Dedicated - DS1 combination - Per Mile		3	UNCDX	UDL64	30.37	125.22	60.48	59.69	7.84		7.80				
	Per Month			UNC1X	1L5XX	0.19										
	Interoffice Transport - Dedicated - DS1 combination - Facility															
	Termination Per Month			UNC1X	U1TF1	79.02	181.24	123.53	56.72	22.32		7.86				
	Channelization - Channel System DS1 to DS0 combination Per Month			UNC1X	MQ1	113.33	57.26	14.74	1.86	1.67		7.86				
	OCU-DP COCI (data) - DS1 to DS0 Channel System			OI4OIA	14104 1	113.33	31.20	14.74	1.00	1.07		7.00				<del>                                     </del>
	combination - per month (2.4-64kbs)	<u> </u>		UNCDX	1D1DD	1.32	6.71	4.84				7.86				
	Additional 4-Wire 64Kbps Digital Grade Loopin same DS1															
	Interoffice Transport Combination - Zone 1 Additional 4-Wire 64Kbps Digital Grade Loopin same DS1		1	UNCDX	UDL64	27.59	125.22	60.48	59.69	7.84	ļ	7.86				ļ
	Interoffice Transport Combination - Zone 2		2	UNCDX	UDL64	32.48	125.22	60.48	59.69	7.84		7.86				
	Additional 4-Wire 64Kbps Digital Grade Loopin same DS1		É			52.40	120.22	5510	55.55	7.54		7.00				<b>†</b>
	Interoffice Transport Combination - Zone 3		3	UNCDX	UDL64	36.37	125.22	60.48	59.69	7.84		7.86				
	OCU-DP COCI (data) - DS1 to DS0 Channel System			LINIODY	10100											
	combination - per month (2.4-64kbs)  Nonrecurring Currently Combined Network Elements Switch -As-			UNCDX	1D1DD	1.32	6.71	4.84	1			7.86				<del>                                     </del>
	Is Charge			UNC1X	UNCCC		8.98	8.98	11.17	11.17		7.86				
4-WIF	RE DS1 DIGITAL EXTENDED LOOP WITH DEDICATED DS1 INTE	ROFFI	CE TRA					2.30								
	4-Wire DS1 Digital Loop in Combination with DS1 Interoffice															
	Transport - Zone 1 4-Wire DS1 Digital Loop in Combination with DS1 Interoffice		1	UNC1X	USLXX	86.47	210.70	114.60	63.96	17.97		7.86				<u> </u>
	14-your DST DIGITAL LOOD IN COMPINATION WITH DST INTEROFFICE	ı	1	UNC1X	1			1	i .	1	1	i	l		I	1

ONRONDLE	D NETWORK ELEMENTS - Kentucky		,	•	•	1							Attachr			bit: B
CATEGORY	RATE ELEMENTS	Interi m	Zone	BCS	USOC			RATES(\$)				Svc Order Submitted Manually per LSR	Manual Svc Order vs. Electronic- 1st	Incremental Charge - Manual Svc Order vs. Electronic- Add'I	Incremental Charge - Manual Svc Order vs. Electronic- Disc 1st	Incrementa Charge - Manual Svo Order vs. Electronic- Disc Add'l
						Rec	Nonrec		Nonrecurring					Rates(\$)		
-	4-Wire DS1 Digital Loop in Combination with DS1 Interoffice						First	Add'l	First	Add'l	SOMEC	SOMAN	SOMAN	SOMAN	SOMAN	SOMAN
	Transport - Zone 3		3	UNC1X	USLXX	297.76	210.70	114.60	63.96	17.97		7.86				
	Interoffice Transport - Dedicated - DS1 combination - Per Mile Per Month			UNC1X	1L5XX	0.19										
	Interoffice Transport - Dedicated - DS1 combination - Facility Termination Per Month			UNC1X	U1TF1	79.02	181.24	123.53	56.72	22.32		7.86				
	Nonrecurring Currently Combined Network Elements Switch -As- Is Charge			UNC1X	UNCCC		8.98	8.98	11.17	11.17		7.86				
4-WIR	E DS1 DIGITAL EXTENDED LOOP WITH DEDICATED DS3 INTE	ROFFI	CE TRA	NSPORT (EEL)												
	First DS1Loop in DS3 Interoffice Transport Combination - Zone		1	UNC1X	USLXX	86.47	210.70	114.60	63.96	17.97		7.86				
	First DS1Loop in DS3 Interoffice Transport Combination - Zone 2		2	UNC1X	USLXX	114.10	210.70	114.60	63.96	17.97		7.86				
	First DS1Loop in DS3 Interoffice Transport Combination - Zone 3		3	UNC1X	USLXX	297.76	210.70	114.60	63.96	17.97		7.86				
	Interoffice Transport - Dedicated - DS3 combination - Per Mile Per Month			UNC3X	1L5XX	4.09										
	Interoffice Transport - Dedicated - DS3 - Facility Termination per month			UNC3X	U1TF3	966.89	350.56	141.58	48.00	23.39		7.86				
	DS3 to DS1 Channel System combination per month			UNC3X	MQ3	158.20	115.48	56.53	15.12	5.30		7.86				
	DS3 Interface Unit (DS1 COCI) combination per month			UNC1X	UC1D1	11.80	6.71	4.84				7.86				
	Additional DS1Loop in DS3 Interoffice Transport Combination - Zone 1		1	UNC1X	USLXX	86.47	210.70	114.60	63.96	17.97		7.86				
	Additional DS1Loop in DS3 Interoffice Transport Combination - Zone 2		2	UNC1X	USLXX	114.10	210.70	114.60	63.96	17.97		7.86				
	Additional DS1Loop in DS3 Interoffice Transport Combination - Zone 3		3	UNC1X	USLXX	297.76	210.70	114.60	63.96	17.97		7.86				
	DS3 Interface Unit (DS1 COCI) combination per month			UNC1X	UC1D1	11.80	6.71	4.84				7.86				
	Nonrecurring Currently Combined Network Elements Switch -As- ls Charge			UNC3X	UNCCC		8.98	8.98	11.17	11.17		7.86				
2-WIR	E VOICE GRADE EXTENDED LOOP/ 2 WIRE VOICE GRADE INT	EROFF	ICE TR	ANSPORT (EEL)												
	2-WireVG Loop used with 2-wire VG Interoffice Transport Combination - Zone 1		1	UNCVX	UEAL2	12.67	125.22	60.48	59.69	7.84		7.86				
	2-WireVG Loop used with 2-wire VG Interoffice Transport Combination - Zone 2		2	UNCVX	UEAL2	17.45	125.22	60.48	59.69	7.84		7.86				
	2-WireVG Loop used with 2-wire VG Interoffice Transport Combination - Zone 3		3	UNCVX	UEAL2	33.22	125.22	60.48	59.69	7.84		7.86				
	Interoffice Transport - Dedicated - 2-wire VG combination - Per Mile Per Month			UNCVX	1L5XX	0.01										
	Interoffice Transport - Dedicated - 2- Wire Voice Grade combination - Facility Termination per month			UNCVX	U1TV2	23.95	98.09	53.67	56.31	22.42		7.86				
	Nonrecurring Currently Combined Network Elements Switch -As- ls Charge			UNCVX	UNCCC		8.98	8.98	11.17	11.17		7.86				
4-WIR	E VOICE GRADE EXTENDED LOOP/ 4 WIRE VOICE GRADE INT	EROFF	ICE TR	ANSPORT (EEL)												
	4-WireVG Loop used with 4-wire VG Interoffice Transport Combination - Zone 1		1	UNCVX	UEAL4	29.26	125.22	60.48	59.69	7.84		7.86				
	4-WireVG Loop used with 4-wire VG Interoffice Transport Combination - Zone 2		2	UNCVX	UEAL4	34.25	125.22	60.48	59.69	7.84		7.86				
	4-WireVG Loop used with 4-wire VG Interoffice Transport Combination - Zone 3			UNCVX	UEAL4	85.06	125.22	60.48	59.69	7.84		7.86				
	Interoffice Transport - Dedicated - 4-wire VG combination - Per Mile Per Month			UNCVX	1L5XX	0.01		53.10	23.30							
	Interoffice Transport - Dedicated - 4- Wire Voice Grade combination - Facility Termination per month			UNCVX	U1TV4	21.28	98.09	53.67	56.31	22.42		7.86				
	Nonrecurring Currently Combined Network Elements Switch -As- ls Charge			UNCVX	UNCCC	220	8.98	8.98	11.17	11.17		7.86				
DS3 D	IGITAL EXTENDED LOOP WITH DEDICATED DS3 INTEROFFIC	E TRAI	NSPOR		311000		0.30	0.36	11.17	11.17		1.00	1			<b>†</b>
2332	High Capacity Unbundled Local Loop - DS3 combination - Per Mile per month			UNC3X	1L5ND	9.25										

UNRI	JNDLF	D NETWORK ELEMENTS - Kentucky												Attach	ment: 2	Fyhil	bit: B
3,450	J. 10 LL	THE THORK ELLINER TO HORMONY										Svc Order	Svc Order	Incremental		Incremental	
												Submitted	Submitted		Charge -	Charge -	Charge -
			Interi									Elec	Manually	Manual Svc	Manual Svc	Manual Svc	Manual Svc
CATE	GORY	RATE ELEMENTS	m	Zone	BCS	USOC			RATES(\$)			per LSR	per LSR	Order vs.	Order vs.	Order vs.	Order vs.
														Electronic-	Electronic-	Electronic-	Electronic-
														1st	Add'l	Disc 1st	Disc Add'l
						1	_ 1	Nonrec	urring	Nonrecurring	Disconnect			OSS	Rates(\$)	l	
							Rec	First	Add'l	First	Add'l	SOMEC	SOMAN	SOMAN	SOMAN	SOMAN	SOMAN
		High Capacity Unbundled Local Loop - DS3 combination -															
		Facility Termination per month			UNC3X	UE3PX	308.31	237.36	147.69	83.43	32.67		7.86				
		Interoffice Transport - Dedicated - DS3 - Per Mile per month			UNC3X	1L5XX	4.09										<b></b>
		Interoffice Transport - Dedicated - DS3 combination - Facility			UNC3X	U1TF3	966.89	350.56	141.58	48.00	23.39		7.00				İ
		Termination per per month  Nonrecurring Currently Combined Network Elements Switch -As-			UNCSA	UTIF3	900.09	330.36	141.56	46.00	23.39		7.86				<del></del>
		Is Charge			UNC3X	UNCCC		8.98	8.98	11.17	11.17		7.86				İ
	STS1 D	IGITAL EXTENDED LOOP WITH DEDICATED STS1 INTEROF	FICE TF	RANSPO	ORT (EEL)												
		High Capacity Unbundled Local Loop - STS1 combination - Per															
		Mile per month	ļ		UNCSX	1L5ND	9.25			ļ							<b>1</b>
		High Capacity Unbundled Local Loop - STS1 combination -			LINCOV	LIDI C4	220 54	007.00	4.47.00	00.40	20.07		7.00				1
<u> </u>	+	Facility Termination per month Interoffice Transport - Dedicated - STS1 combination - Per Mile	<del>                                     </del>	<del>                                     </del>	UNCSX	UDLS1	320.51	237.36	147.69	83.43	32.67		7.86				<del></del>
		per month			UNCSX	1L5XX	4.09										1
	1	Interoffice Transport - Dedicated - STS1 combination - Facility								1							
		Termination per month	L_	<u>L</u>	UNCSX	U1TFS	945.79	350.56	141.58	48.00	23.39		7.86				<u> </u>
		Nonrecurring Currently Combined Network Elements Switch -As-															
		Is Charge	<u> </u>	<u> </u>	UNCSX	UNCCC		8.98	8.98	11.17	11.17		7.86				<b></b>
<u> </u>	2-WIRE	ISDN EXTENDED LOOP WITH DS1 INTEROFFICE TRANSPOR	RT (EEL	.)													-
		First 2-Wire ISDN Loop in a DS1 Interoffice Combination Transport - Zone 1		1	UNCNX	U1L2X	18.44	125.22	60.48	59.69	7.84		7.86				İ
		First 2-Wire ISDN Loop in a DS1 Interoffice Combination		'	UNCINA	UTLZX	10.44	125.22	00.48	39.09	7.04		7.00				<b>—</b>
		Transport - Zone 2		2	UNCNX	U1L2X	25.08	125.22	60.48	59.69	7.84		7.86				Ĭ
		First 2-Wire ISDN Loop in a DS1 Interoffice Combination															
		Transport - Zone 3		3	UNCNX	U1L2X	42.87	125.22	60.48	59.69	7.84		7.86				
		Interoffice Transport - Dedicated - DS1 combination - Per Mile			UNC1X	1L5XX	0.19										
		Interoffice Transport - Dedicated - DS1 combintion - Facility Termination per month			UNC1X	U1TF1	79.02	181.24	123.53	56.72	22.32		7.86				ĺ
		Channelization - Channel System DS1 to DS0 combination -			UNCIX	UTIFT	79.02	101.24	123.55	30.72	22.32		7.00				<del>                                     </del>
		per month			UNC1X	MQ1	113.33	57.26	14.74	1.86	1.67		7.86				ĺ
		2-wire ISDN COCI (BRITE) - DS1 to DS0 Channel System															
		combination - per month			UNCNX	UC1CA	2.84	6.71	4.84				7.86				
		Additional 2-wire ISDN Loop in same DS1Interoffice Transport						40= 00		== ==							İ
		Combination - Zone 1		1	UNCNX	U1L2X	18.44	125.22	60.48	59.69	7.84		7.86				<del>                                     </del>
	1	Additional 2-wire ISDN Loop in same DS1Interoffice Transport Combination - Zone 2		2	UNCNX	U1L2X	25.08	125.22	60.48	59.69	7.84		7.86				
<b> </b>	1	Additional 2-wire ISDN Loop in same DS1Interoffice Transport	<b>-</b>		OI YOI YA	JILZA	20.00	120.22	00.40	39.09	7.04		1.00				<b>F</b>
	1	Combination - Zone 3		3	UNCNX	U1L2X	42.87	125.22	60.48	59.69	7.84		7.86				1
		2-wire ISDN COCI (BRITE) - DS1 to DS0 Channel System															
	<del>                                     </del>	combintaion- per month			UNCNX	UC1CA	2.84	6.71	4.84				7.86				
	1	Nonrecurring Currently Combined Network Elements Switch -As- Is Charge	1		UNC1X	UNCCC		8.98	8.98	44 47	11.17		7.86				1
	4-WIRE	IS Charge DS1 DIGITAL EXTENDED LOOP WITH DEDICATED STS-1 IN	TEROF	FICE T		UNCCC		0.98	0.98	11.17	11.17		7.80				<del>                                     </del>
		First DS1 Loop in STS1 Interoffice Transport Combination -								<u> </u>							
		Zone 1	<u> </u>	1	UNC1X	USLXX	86.47	210.70	114.60	63.96	17.97		7.86				<u> </u>
		First DS1 Loop in STS1 Interoffice Transport Combination -						_									
	1	Zone 2	<u> </u>	2	UNC1X	USLXX	114.10	210.70	114.60	63.96	17.97		7.86				<b></b>
1	1	First DS1 Loop in STS1 Interoffice Transport Combination - Zone 3		3	UNC1X	USLXX	297.76	210.70	114.60	63.96	17.97		7.86				1
-	+	Interoffice Transport - Dedicated - STS1 combination - Per Mile		3	014017	JJLAA	291.10	210.70	114.00	63.96	17.97		7.00				<del>                                     </del>
	1	Per Month			UNCSX	1L5XX	4.09			1							1
		Interoffice Transport - Dedicated - STS1 combination - Facility															
		Termination			UNCSX	U1TFS	945.79	350.56	141.58	48.00	23.39		7.86				
		STS1 to DS1 Channel System conbination per month			UNCSX	MQ3	158.20	115.48	56.53	15.12	5.30		7.86				
	1	DS3 Interface Unit (DS1 COCI) combination per month	<u> </u>	<u> </u>	UNC1X	UC1D1	11.80	6.71	4.84	<del>                                     </del>			7.86				<b></b>
		Additional DS1Loop in STS1 Interoffice Transport Combination - Zone 1		1	UNC1X	USLXX	86.47	210.70	114.60	63.96	17.97		7.86				1
$\vdash$	+	Additional DS1Loop in STS1 Interoffice Transport Combination -		-	014017	JULAA	00.47	210.70	114.00	05.90	17.37		1.00				<del>                                     </del>
	1	Zone 2	1	2	UNC1X	USLXX	114.10	210.70	114.60	63.96	17.97		7.86	1	1		1
	•	1	•		-									1			

UNBU	NDLE	D NETWORK ELEMENTS - Kentucky													nent: 2		bit: B
CATEG	ORY	RATE ELEMENTS	Interi m	Zone	BCS	USOC			RATES(\$)				Svc Order Submitted Manually per LSR	Charge - Manual Svc Order vs. Electronic- 1st	Incremental Charge - Manual Svc Order vs. Electronic- Add'I	Incremental Charge - Manual Svc Order vs. Electronic- Disc 1st	Incremental Charge - Manual Svo Order vs. Electronic- Disc Add'l
							Rec	Nonrec		Nonrecurring					Rates(\$)		
		1000						First	Add'l	First	Add'l	SOMEC	SOMAN	SOMAN	SOMAN	SOMAN	SOMAN
		Additional DS1Loop in STS1 Interoffice Transport Combination - Zone 3		3	UNC1X	USLXX	297.76	210.70	114.60	63.96	17.97		7.86				
-		DS3 Interface Unit (DS1 COCI) combination per month		3	UNC1X	UC1D1	11.80	6.71	4.84	63.96	17.97		7.86				
		Nonrecurring Currently Combined Network Elements Switch -As-			ONOTA	00101	11.00	0.71	4.04				7.00				
		Is Charge			UNCSX	UNCCC		8.98	8.98	11.17	11.17		7.86				
į.	4-WIRE	56 KBPS DIGITAL EXTENDED LOOP WITH 56 KBPS INTERO	FFICE 1	RANS	PORT (EEL)												
		4-wire 56 kbps Loop/4-wire 56 kbps Interoffice Transport															
		Combination - Zone 1		1	UNCDX	UDL56	27.59	125.22	60.48	59.69	7.84		7.86				
		4-wire 56 kbps Loop/4-wire 56 kbps Interoffice Transport Combination - Zone 2		2	UNCDX	UDL56	32.48	125.22	60.48	59.69	7.84		7.86				
		4-wire 56 kbps Loop/4-wire 56 kbps Interoffice Transport			UNCDA	UDL36	32.40	125.22	00.40	59.69	7.04		7.00				
		Combination - Zone 3		3	UNCDX	UDL56	36.37	125.22	60.48	59.69	7.84		7.86				
1		Interoffice Transport - Dedicated - 4-wire 56 kbps combination -		<u> </u>					22.10	22.30							
		Per Mile		<u> </u>	UNCDX	1L5XX	0.01										
		Interoffice Transport - Dedicated - 4-wire 56 kbps combination -															
		Facility Termination		<u> </u>	UNCDX	U1TD5	17.25	98.09	53.67	56.31	22.42		7.86				
		Nonrecurring Currently Combined Network Elements Switch -As- Is Charge			UNCDX	UNCCC		8.98	8.98	11.17	11.17		7.86				
	4-WIRE	is charge 64 KBPS DIGITAL EXTENDED LOOP WITH 64 KBPS INTERO	FFICE 1	RANS		UNCCC		0.90	0.50	11.17	11.17		7.00				
	7 701111	4-wire 64 kbps Loop/4-wire 64 kbps Interoffice Transport			l OKT (EEE)												
		Combination - Zone 1		1	UNCDX	UDL64	27.59	125.22	60.48	59.69	7.84		7.86				
		4-wire 64 kbps Loop/4-wire 64 kbps Interoffice Transport															
		Combination - Zone 2		2	UNCDX	UDL64	32.48	125.22	60.48	59.69	7.84		7.86				
		4-wire 64 kbps Loop/4-wire 64 kbps Interoffice Transport			LINODY	LIDLOA	00.07	105.00	00.40	50.00	7.04		7.00				
		Combination - Zone 3 Interoffice Transport - Dedicated - 4-wire 64 kbps combination -		3	UNCDX	UDL64	36.37	125.22	60.48	59.69	7.84		7.86				
		Per Mile			UNCDX	1L5XX	0.01										
		Interoffice Transport - Dedicated - 4-wire 64 kbps combination -			ONOBA	120701	0.01										
		Facility Termination			UNCDX	U1TD6	17.25	98.09	53.67	56.31	22.42		7.86				
		Nonrecurring Currently Combined Network Elements Switch -As-															
		Is Charge			UNCDX	UNCCC		8.98	8.98	11.17	11.17		7.86				
		ETWORK ELEMENTS				Curitale As Is a											
		used as a part of a currently combined facility, the non-recurrused as ordinarily combined network elements in Tennessee,															
		urring Currently Combined Network Elements "Switch As Is"					ii As is charge	does not.									
		Nonrecurring Currently Combined Network Elements Switch -As-		1													
		Is Charge - 2 wire/4-Wire VG			UNCVX	UNCCC		8.98	8.98	11.17	11.17		7.86				
		Nonrecurring Currently Combined Network Elements Switch -As-															
$\longrightarrow$		Is Charge - 56/64 kbps		<u> </u>	UNCDX	UNCCC		8.98	8.98	11.17	11.17	1	7.86				
		Nonrecurring Currently Combined Network Elements Switch -As- Is Charge - DS1		1	UNC1X	UNCCC		8.98	8.98	11.17	11.17		7.86				
1		Nonrecurring Currently Combined Network Elements Switch -As-			OHOTA	514000		0.90	0.90	11.17	11.17		7.00				
		Is Charge - DS3			UNC3X	UNCCC		8.98	8.98	11.17	11.17		7.86				
		Nonrecurring Currently Combined Network Elements Switch -As-															
		Is Charge - STS1		<u> </u>	UNCSX	UNCCC		8.98	8.98	11.17	11.17		7.86				
	NOTE:	Local Channel - Dedicated Transport - minimum billing period	d - Belo	w DS3:						40.00			= 00				
		Local Channel - Dedicated - 2-Wire Voice Grade Local Channel - Dedicated - 4-Wire Voice Grade			UNCXV	ULDV2 ULDV4	18.57 19.86	265.78 266.48	46.96 47.65	46.79 47.54	4.98 5.73		7.86 7.86				
		Local Channel - Dedicated - 4-Wire Voice Grade  Local Channel - Dedicated - DS1 per month Zone 1		1	UNC1X	ULDF1	40.46	209.60	176.51	30.21	21.07	<del>                                     </del>	7.86				
		Local Channel - Dedicated -DS1 Per Month Zone 2			UNC1X	ULDF1	43.39	209.60	176.51	30.21	21.07		7.86				
		Local Channel - Dedicated - DS1- Per Month Zone 3			UNC1X	ULDF1	164.50	209.60	176.51	30.21	21.07		7.86				
		Local Channel - Dedicated - DS3 - Per Mile per month			UNC3X	1L5NC	8.74										
		Local Channel - Dedicated - DS3 - Facility Termination		<u> </u>	UNC3X	ULDF3	576.05	551.38	338.08	173.00	120.42		7.86				
		Local Channel - Dedicated - STS-1- Per Mile per month Local Channel - Dedicated - STS-1 - Facility Termination		<b>!</b>	UNCSX	1L5NC ULDFS	8.74 543.24	551.38	338.08	173.00	120.42		7.86				
	MUI TII	PLEXERS		1	UNCSX	ULDFS	543.24	551.38	338.08	1/3.00	120.42		7.86				
	OE 111	Channelization - DS1 to DS0 Channel System		<b>†</b>	UXTD1	MQ1	113.33	101.40	71.60	13.79	13.04		7.86				
		OCU-DP COCI (data) - DS1 to DS0 Channel System - per								120							
ı		month (2.4-64kbs)			UDL	1D1DD	1.32	10.07	7.08				7.86				

UNBU	NDLE	D NETWORK ELEMENTS - Kentucky													nent: 2		bit: B
CATEG	ORY	RATE ELEMENTS	Interi m	Zone	BCS	USOC			RATES(\$)				Svc Order Submitted Manually per LSR	Charge - Manual Svc Order vs. Electronic- 1st	Incremental Charge - Manual Svc Order vs. Electronic- Add'I	Incremental Charge - Manual Svc Order vs. Electronic- Disc 1st	Incremental Charge - Manual Svo Order vs. Electronic- Disc Add'I
							Rec	Nonrec		Nonrecurring					Rates(\$)		
							Nec	First	Add'l	First	Add'l	SOMEC	SOMAN	SOMAN	SOMAN	SOMAN	SOMAN
		2-wire ISDN COCI (BRITE) - DS1 to DS0 Channel Systsem - per															
		month			UDN	UC1CA	2.84	10.07	7.08				7.86				
		Voice Grade COCI - DS1 to DS0 Channel System - per month			UEA	1D1VG	0.6228	10.07	7.08	=0.10	10.50		7.86				
		DS3 to DS1 Channel System per month		<u> </u>	UXTD3	MQ3	158.20	199.23	118.62	50.16	48.59		7.86				
		STS1 to DS1 Channel System per month			UXTS1 USL	MQ3 UC1D1	158.20 11.80	199.23 10.07	118.62 7.08	50.16	48.59		7.86 7.86				<u> </u>
		DS3 Interface Unit (DS1 COCI) used with Loop per month DS3 Interface Unit (DS1 COCI) used with Local Channel per			USL	OCIDI	11.80	10.07	7.08				7.86				+
		month			ULDD1	UC1D1	11.80	10.07	7.08				7.86				
		DS3 Interface Unit (DS1 COCI) used with Interoffice Channel			OLDD1	OCIDI	11.00	10.07	7.00				7.00				
		per month			U1TD1	UC1D1	11.80	10.07	7.08				7.86				
UNBUN	DLED I	LOCAL EXCHANGE SWITCHING(PORTS)															
		nge Ports															
		Although the Port Rate includes all available features in GA, I	KY, LA	& TN, t	ne desired features	will need to b	e ordered usin	g retail USOCs	3								
	2-WIRE	VOICE GRADE LINE PORT RATES (RES)															
		Exchange Ports - 2-Wire Analog Line Port- Res.			UEPSR	UEPRL	1.49	3.74	3.63	2.23	2.13		7.86				
		Exchange Ports - 2-Wire Analog Line Port with Caller ID - Res.			UEPSR	UEPRC	1.49	3.74	3.63	2.23	2.13		7.86				
		Exchange Ports - 2-Wire Analog Line Port outgoing only - Res.		<u> </u>	UEPSR	UEPRO	1.49	3.74	3.63	2.23	2.13		7.86				
		Exchange Ports - 2-Wire VG unbundled KY extended local			LIEDOD	LIEDDIA	4.40	0.74	0.00	0.00	0.40		7.00				
		dialing parity Port with Caller ID - Res.  Exchange Ports - 2-Wire VG unbundled res, low usage line port		<u> </u>	UEPSR	UEPRM	1.49	3.74	3.63	2.23	2.13		7.86				-
		with Caller ID (LUM)			UEPSR	UEPAP	1.49	3.74	3.63	2.23	2.13		7.86				
		Subsequent Activity			UEPSR	USASC	0.00	0.00	0.00	2.23	2.13		7.86				
	FEATU				OLI OIL	00/100	0.00	0.00	0.00				7.00				<del>                                     </del>
	LAIC	All Available Vertical Features			UEPSR	UEPVF	0.00	0.00	0.00				7.86				
	2-WIRE	VOICE GRADE LINE PORT RATES (BUS)															
		Exchange Ports - 2-Wire Analog Line Port without Caller ID -															
		Bus			UEPSB	UEPBL	1.49	3.74	3.63	2.23	2.13		7.86				
		Exchange Ports - 2-Wire VG unbundled Line Port with															
		unbundled port with Caller+E484 ID - Bus.			UEPSB	UEPBC	1.49	3.74	3.63	2.23	2.13		7.86				
		Exchange Ports - 2-Wire Analog Line Port outgoing only - Bus.			UEPSB	UEPBO	1.49	3.74	3.63	2.23	2.13		7.86				
		Exchange Ports - 2-Wire VG unbundled KY extended local															
		dialing parity Port with Caller ID - Bus.		<u> </u>	UEPSB	UEPBM	1.49	3.74	3.63	2.23	2.13		7.86				
		Exhange Ports - 2-Wire VG unbundled incoming only port with			UEPSB	UEPB1	4.40	0.74	0.00	0.00	0.40		7.00				
		Caller ID - Bus Subsequent Activity			UEPSB	USASC	1.49 0.00	3.74 0.00	3.63 0.00	2.23	2.13		7.86 7.86				<del> </del>
	FEATU				OLFOD	USASC	0.00	0.00	0.00				7.00				
		All Available Vertical Features	1		UEPSB	UEPVF	0.00	0.00	0.00	<del>                                     </del>			7.86				<del> </del>
	EXCH/	ANGE PORT RATES (DID & PBX)	1			J = . VI	0.00	0.00	0.00	†			7.00				
		2-Wire VG Unbundled 2-Way PBX Trunk - Res			UEPSE	UEPRD	1.49	39.05	18.17	15.38	0.89		7.86				<b>†</b>
		2-Wire VG Line Side Unbundled 2-Way PBX Trunk - Bus			UEPSP	UEPPC	1.49	39.05	18.17	15.38	0.89		7.86				
		2-Wire VG Line Side Unbundled Outward PBX Trunk - Bus			UEPSP	UEPPO	1.49	39.05	18.17	15.38	0.89		7.86				
		2-Wire VG Line Side Unbundled Incoming PBX Trunk - Bus			UEPSP	UEPP1	1.49	39.05	18.17	15.38	0.89		7.86				
		2-Wire Analog Long Distance Terminal PBX Trunk - Bus			UEPSP	UEPLD	1.49	39.05	18.17	15.38	0.89		7.86				
		2-Wire Voice Unbundled PBX LD Terminal Ports			UEPSP	UEPLD	1.49	39.05	18.17	15.38	0.89		7.86				
		2-Wire Vice Unbundled 2-Way PBX Usage Port		<u> </u>	UEPSP	UEPXA	1.49	39.05	18.17	15.38	0.89		7.86				
		2-Wire Voice Unbundled PBX Toll Terminal Hotel Ports	<u> </u>		UEPSP	UEPXB	1.49	39.05	18.17	15.38	0.89		7.86				
		2-Wire Voice Unbundled PBX LD DDD Terminals Port	<b>!</b>	-	UEPSP	UEPXC	1.49	39.05	18.17	15.38	0.89		7.86				
		2-Wire Voice Unbundled PBX LD Terminal Switchboard Port 2-Wire Voice Unbundled PBX LD Terminal Switchboard IDD	<u> </u>	<u> </u>	UEPSP	UEPXD	1.49	39.05	18.17	15.38	0.89	-	7.86				
		Capable Port	1		UEPSP	UEPXE	1.49	39.05	18.17	15.38	0.89		7.86				
	-	2-Wire Voice Unbundled 2-Way PBX Kentucky Room Area	1		OLFOF	ULFAE	1.49	39.05	10.17	15.38	0.89	}	7.00				<b>}</b>
		Calling Port Without LUD	l		UEPSP	UEPXF	1.49	39.05	18.17	15.38	0.89		7.86				
	<b>-</b>	2-Wire Voice Unbundled PBX Kentucky LUD Area Calling Port			UEPSP	UEPXG	1.49	39.05	18.17	15.38	0.89	<b> </b>	7.86				<del>                                     </del>
		2-Wire Voice Unbundled PBX Kentucky Premium Callling Port	1		UEPSP	UEPXH	1.49	39.05	18.17	15.38	0.89		7.86				<b>†</b>
		2-Wire Voice Unbundled 2-Way PBX Kentucky Area Callling	1		- "			55.55	.0.17		0.50						
		Port Without LUD	l		UEPSP	UEPXJ	1.49	39.05	18.17	15.38	0.89		7.86				

UNBUNDLE	ED NETWORK ELEMENTS - Kentucky												Attachr	ment: 2	Exhil	oit: B
CATEGORY	RATE ELEMENTS	Interi m	Zone	BCS	USOC		N	RATES(\$)	Nonrecurring	N		Svc Order Submitted Manually per LSR	Incremental Charge - Manual Svc Order vs. Electronic- 1st	Incremental Charge - Manual Svc Order vs. Electronic- Add'I Rates(\$)	Incremental Charge - Manual Svc Order vs. Electronic- Disc 1st	
					+	Rec	Nonrec		First	Add'l	COMEC	SOMAN	SOMAN	SOMAN	SOMAN	SOMAN
	2-Wire Voice Unbundled 2-Way PBX Hotel/Hospital Economy						First	Add'l	First	Addi	SOMEC	SOMAN	SOMAN	SOMAN	SOMAN	SOMAN
	Administrative Calling Port			UEPSP	UEPXL	1.49	39.05	18.17	15.38	0.89		7.86				
	2-Wire Voice Unbundled 2-Way PBX Hotel/Hospital Economy			OLI OI	OLI AL	1.40	00.00	10.17	10.00	0.00		7.00				
	Room Calling Port			UEPSP	UEPXM	1.49	39.05	18.17	15.38	0.89		7.86				
	2-Wire Voice Unbundled 1-Way Outgoing PBX Hotel/Hospital															
	Discount Room Calling Port			UEPSP	UEPXO	1.49	39.05	18.17	15.38	0.89		7.86				
	2-Wire Voice Unbundled 1-Way Outgoing PBX Measured Port			UEPSP	UEPXS	1.49	39.05	18.17	15.38	0.89		7.86				
EEAT	Subsequent Activity URES			UEPSP	USASC	0.00	0.00	0.00				7.86				
FLAT	All Available Vertical Features			UEPSP UEPSE	UEPVF	0.00	0.00	0.00				7.86				
EXCH	IANGE PORT RATES (COIN)		<u> </u>	521 G. 521 GE	JL: VI	0.00	0.00	0.00				7.00				
	Exchange Ports - Coin Port					1.49	3.74	3.63	2.23	2.13		7.86				
	Switching Features offered with Port															
	: Transmission/usage charges associated with POTS circuit sv															
NOTE	: Access to B Channel or D Channel Packet capabilities will be	availal	ble onl	y through BFR/New	Business Re	quest Process.	Rates for the	packet capabi	ities will be de	termined via t	he Bona Fid	le Request/	New Business	Request Pro	cess.	
	Exchange port - 4-wire ISDN trunk port -all available features included				UEPEX	101.60	188.36	95.15	61.92	22.67		7.86				
	LOCAL EXCHANGE SWITCHING(PORTS)															
EXCH	IANGE PORT RATES  Exchange Ports - 2-Wire DID Port			UEPEX	UEPP2	10.51	92.18	15.82	52.16	5.30		7.86				
-	Exchange Ports - 2-Wire DID Port  Exchange Ports - DDITS Port - 4-Wire DS1 Port with DID			UEPEX	UEPP2	10.51	92.18	15.82	52.16	5.30		7.80				
	capability			UEPDD	UEPDD	74.77	164.86	77.74	60.69	3.86		7.86				
	Exchange Ports - 2-Wire ISDN Port (See Notes below.)			UEPTX UEPSX	U1PMA	13.46	60.60	50.67	32.83	14.17		7.86				
	All Features Offered			UEPTX UEPSX	UEPVF	0.00	0.00	0.00								
	: Transmission/usage charges associated with POTS circuit sv															
NOTE	: Access to B Channel or D Channel Packet capabilities will be	availal	ble onl						ities will be de	termined via t	he Bona Fid	le Request/	New Business	Request Pro	cess.	
	Exchange Ports - 2-Wire ISDN Port Channel Profiles			UEPTX UEPSX	U1UMA	0.00	0.00	0.00								
	Exchange Ports - 4-Wire ISDN DS1 Port			UEPEX	UEPEX	101.60			61.92							
LIMIDII		,	-			101.00	188.36	95.15	01.02	22.67	ļ	7.86				
	INDLED PORT with REMOTE CALL FORWARDING CAPABILITY					101.00	100.50	95.15	01.02	22.01		7.86				
	INDLED PORT with REMOTE CALL FORWARDING CAPABILITY INDLED REMOTE CALL FORWARDING SERVICE - RESIDENCE								01.02	22.01						
	INDLED PORT with REMOTE CALL FORWARDING CAPABILITY			UEPVR	UERAC	1.49	3.74	3.63	01.02	22.01		7.86				
	INDLED PORT with REMOTE CALL FORWARDING CAPABILITY INDLED REMOTE CALL FORWARDING SERVICE - RESIDENCE								01.02	22.01						
	INDLED PORT with REMOTE CALL FORWARDING CAPABILITY INDLED REMOTE CALL FORWARDING SERVICE - RESIDENCE Unbundled Remote Call Forwarding Service, Area Calling, Res			UEPVR	UERAC	1.49	3.74	3.63	01.02	22.01		7.86				
	INDLED PORT with REMOTE CALL FORWARDING CAPABILITY INDLED REMOTE CALL FORWARDING SERVICE - RESIDENCE Unbundled Remote Call Forwarding Service, Area Calling, Res Unbundled Remote Call Forwarding Service, Local Calling - Res			UEPVR UEPVR	UERAC UERLC	1.49	3.74	3.63	01.02	22.01		7.86 7.86				
UNBU	INDLED PORT with REMOTE CALL FORWARDING CAPABILITY INDLED REMOTE CALL FORWARDING SERVICE - RESIDENCE Unbundled Remote Call Forwarding Service, Area Calling, Res Unbundled Remote Call Forwarding Service, Local Calling - Res Unbundled Remote Call Forwarding Service, InterLATA - Res Unbundled Remote Call Forwarding Service, IntraLATA - Res Recurring			UEPVR UEPVR UEPVR	UERAC UERLC UERTE	1.49 1.49 1.49	3.74 3.74 3.74	3.63 3.63 3.63	01.02	22.01		7.86 7.86 7.86				
UNBU	INDLED PORT with REMOTE CALL FORWARDING CAPABILITY INDLED REMOTE CALL FORWARDING SERVICE - RESIDENCE Unbundled Remote Call Forwarding Service, Area Calling, Res Unbundled Remote Call Forwarding Service, Local Calling - Res Unbundled Remote Call Forwarding Service, InterLATA - Res Unbundled Remote Call Forwarding Service, IntraLATA - Res Recurring Unbundled Remote Call Forwarding Service - Conversion -			UEPVR UEPVR UEPVR UEPVR	UERAC UERLC UERTE UERTR	1.49 1.49 1.49	3.74 3.74 3.74 3.74	3.63 3.63 3.63 3.63	01.02	22.01		7.86 7.86 7.86 7.86				
UNBU	INDLED PORT with REMOTE CALL FORWARDING CAPABILITY INDLED REMOTE CALL FORWARDING SERVICE - RESIDENCE Unbundled Remote Call Forwarding Service, Area Calling, Res Unbundled Remote Call Forwarding Service, Local Calling - Res Unbundled Remote Call Forwarding Service, InterLATA - Res Unbundled Remote Call Forwarding Service, IntraLATA - Res Recurring Unbundled Remote Call Forwarding Service - Conversion - Switch-as-is			UEPVR UEPVR UEPVR	UERAC UERLC UERTE	1.49 1.49 1.49	3.74 3.74 3.74	3.63 3.63 3.63	01.02	22.07		7.86 7.86 7.86				
UNBU	INDLED PORT with REMOTE CALL FORWARDING CAPABILITY INDLED REMOTE CALL FORWARDING SERVICE - RESIDENCE Unbundled Remote Call Forwarding Service, Area Calling, Res Unbundled Remote Call Forwarding Service, Local Calling - Res Unbundled Remote Call Forwarding Service, InterLATA - Res Unbundled Remote Call Forwarding Service, IntraLATA - Res Recurring Unbundled Remote Call Forwarding Service - Conversion - Switch-as-is Unbundled Remote Call Forwarding Service - Conversion with			UEPVR UEPVR UEPVR UEPVR	UERAC UERLC UERTE UERTR USAC2	1.49 1.49 1.49	3.74 3.74 3.74 3.74 0.10	3.63 3.63 3.63 3.63	01102	22.01		7.86 7.86 7.86 7.86				
Non-F	INDLED PORT with REMOTE CALL FORWARDING CAPABILITY INDLED REMOTE CALL FORWARDING SERVICE - RESIDENCE Unbundled Remote Call Forwarding Service, Area Calling, Res Unbundled Remote Call Forwarding Service, Local Calling - Res Unbundled Remote Call Forwarding Service, InterLATA - Res Unbundled Remote Call Forwarding Service, IntraLATA - Res Recurring Unbundled Remote Call Forwarding Service - Conversion - Switch-as-is Unbundled Remote Call Forwarding Service - Conversion with allowed change (PIC and LPIC)			UEPVR UEPVR UEPVR UEPVR	UERAC UERLC UERTE UERTR	1.49 1.49 1.49	3.74 3.74 3.74 3.74	3.63 3.63 3.63 3.63	01:02	22.01		7.86 7.86 7.86 7.86				
Non-F	INDLED PORT with REMOTE CALL FORWARDING CAPABILITY INDLED REMOTE CALL FORWARDING SERVICE - RESIDENCE Unbundled Remote Call Forwarding Service, Area Calling, Res Unbundled Remote Call Forwarding Service, Local Calling - Res Unbundled Remote Call Forwarding Service, InterLATA - Res Unbundled Remote Call Forwarding Service, IntraLATA - Res Recurring Unbundled Remote Call Forwarding Service - Conversion - Switch-as-is Unbundled Remote Call Forwarding Service - Conversion with			UEPVR UEPVR UEPVR UEPVR	UERAC UERLC UERTE UERTR USAC2	1.49 1.49 1.49	3.74 3.74 3.74 3.74 0.10	3.63 3.63 3.63 3.63	01.02	22.01		7.86 7.86 7.86 7.86				
Non-F	INDLED PORT with REMOTE CALL FORWARDING CAPABILITY INDLED REMOTE CALL FORWARDING SERVICE - RESIDENCE Unbundled Remote Call Forwarding Service, Area Calling, Res Unbundled Remote Call Forwarding Service, Local Calling - Res Unbundled Remote Call Forwarding Service, InterLATA - Res Unbundled Remote Call Forwarding Service, IntraLATA - Res Recurring Unbundled Remote Call Forwarding Service - Conversion - Switch-as-is Unbundled Remote Call Forwarding Service - Conversion with allowed change (PIC and LPIC)			UEPVR UEPVR UEPVR UEPVR	UERAC UERLC UERTE UERTR USAC2	1.49 1.49 1.49	3.74 3.74 3.74 3.74 0.10	3.63 3.63 3.63 3.63	01.02	22.01		7.86 7.86 7.86 7.86				
Non-F	INDLED PORT with REMOTE CALL FORWARDING CAPABILITY INDLED REMOTE CALL FORWARDING SERVICE - RESIDENCE Unbundled Remote Call Forwarding Service, Area Calling, Res Unbundled Remote Call Forwarding Service, Local Calling - Res Unbundled Remote Call Forwarding Service, InterLATA - Res Unbundled Remote Call Forwarding Service, InterLATA - Res Unbundled Remote Call Forwarding Service - Conversion - Switch-as-is Unbundled Remote Call Forwarding Service - Conversion with allowed change (PIC and LPIC) INDLED REMOTE CALL FORWARDING - Bus Unbundled Remote Call Forwarding Service, Area Calling - Bus			UEPVR UEPVR UEPVR UEPVR UEPVR UEPVR	UERAC UERLC UERTE UERTR USAC2 USACC UERAC	1.49 1.49 1.49 1.49	3.74 3.74 3.74 0.10	3.63 3.63 3.63 3.63 0.10	01:02	22.01		7.86 7.86 7.86 7.86				
Non-F	INDLED PORT with REMOTE CALL FORWARDING CAPABILITY INDLED REMOTE CALL FORWARDING SERVICE - RESIDENCE Unbundled Remote Call Forwarding Service, Area Calling, Res Unbundled Remote Call Forwarding Service, Local Calling - Res Unbundled Remote Call Forwarding Service, InterLATA - Res Unbundled Remote Call Forwarding Service, IntraLATA - Res Recurring Unbundled Remote Call Forwarding Service - Conversion - Switch-as-is Unbundled Remote Call Forwarding Service - Conversion with allowed change (PIC and LPIC) INDLED REMOTE CALL FORWARDING - Bus Unbundled Remote Call Forwarding Service, Area Calling - Bus Unbundled Remote Call Forwarding Service, Local Calling - Bus			UEPVR UEPVR UEPVR UEPVR UEPVR UEPVR UEPVR	UERAC UERLC UERTE UERTR USAC2 USACC UERAC	1.49 1.49 1.49 1.49	3.74 3.74 3.74 0.10 0.10 3.74 3.74	3.63 3.63 3.63 0.10 0.10 3.63	01.02	22.01		7.86 7.86 7.86 7.86 7.86				
Non-F	INDLED PORT with REMOTE CALL FORWARDING CAPABILITY INDLED REMOTE CALL FORWARDING SERVICE - RESIDENCE Unbundled Remote Call Forwarding Service, Area Calling, Res Unbundled Remote Call Forwarding Service, Local Calling - Res Unbundled Remote Call Forwarding Service, InterLATA - Res Unbundled Remote Call Forwarding Service, IntraLATA - Res Recurring Unbundled Remote Call Forwarding Service - Conversion - Switch-as-is Unbundled Remote Call Forwarding Service - Conversion with allowed change (PIC and LPIC) INDLED REMOTE CALL FORWARDING - Bus Unbundled Remote Call Forwarding Service, Area Calling - Bus Unbundled Remote Call Forwarding Service, Local Calling - Bus Unbundled Remote Call Forwarding Service, Local Calling - Bus Unbundled Remote Call Forwarding Service, Local Calling - Bus Unbundled Remote Call Forwarding Service, InterLATA - Bus			UEPVR UEPVR UEPVR UEPVR UEPVR UEPVR UEPVR	UERAC UERTE UERTR USAC2 USACC UERAC UERAC	1.49 1.49 1.49 1.49 1.49	3.74 3.74 3.74 3.74 0.10 0.10 3.74 3.74	3.63 3.63 3.63 0.10 0.10 3.63 3.63	01.02	22.01		7.86 7.86 7.86 7.86 7.86 7.86				
Non-F	INDLED PORT with REMOTE CALL FORWARDING CAPABILITY INDLED REMOTE CALL FORWARDING SERVICE - RESIDENCE Unbundled Remote Call Forwarding Service, Area Calling, Res Unbundled Remote Call Forwarding Service, Local Calling - Res Unbundled Remote Call Forwarding Service, InterLATA - Res Unbundled Remote Call Forwarding Service, IntraLATA - Res Recurring Unbundled Remote Call Forwarding Service - Conversion - Switch-as-is Unbundled Remote Call Forwarding Service - Conversion with allowed change (PIC and LPIC) INDLED REMOTE CALL FORWARDING - Bus Unbundled Remote Call Forwarding Service, Area Calling - Bus Unbundled Remote Call Forwarding Service, Local Calling - Bus Unbundled Remote Call Forwarding Service, Local Calling - Bus Unbundled Remote Call Forwarding Service, Local Calling - Bus Unbundled Remote Call Forwarding Service, InterLATA - Bus Unbundled Remote Call Forwarding Service, InterLATA - Bus			UEPVR UEPVR UEPVR UEPVR UEPVR UEPVR UEPVR	UERAC UERLC UERTE UERTR USAC2 USACC UERAC	1.49 1.49 1.49 1.49	3.74 3.74 3.74 0.10 0.10 3.74 3.74	3.63 3.63 3.63 0.10 0.10 3.63	01.02	22.01		7.86 7.86 7.86 7.86 7.86				
Non-F	INDLED PORT with REMOTE CALL FORWARDING CAPABILITY INDLED REMOTE CALL FORWARDING SERVICE - RESIDENCE Unbundled Remote Call Forwarding Service, Area Calling, Res Unbundled Remote Call Forwarding Service, Local Calling - Res Unbundled Remote Call Forwarding Service, InterLATA - Res Unbundled Remote Call Forwarding Service, IntraLATA - Res Recurring Unbundled Remote Call Forwarding Service - Conversion - Switch-as-is Unbundled Remote Call Forwarding Service - Conversion with allowed change (PIC and LPIC) INDLED REMOTE CALL FORWARDING - Bus Unbundled Remote Call Forwarding Service, Area Calling - Bus Unbundled Remote Call Forwarding Service, Local Calling - Bus Unbundled Remote Call Forwarding Service, InterLATA - Bus Unbundled Remote Call Forwarding Service, InterLATA - Bus Unbundled Remote Call Forwarding Service, IntraLATA - Bus Unbundled Remote Call Forwarding Service, IntraLATA - Bus Unbundled Remote Call Forwarding Service, Expanded and			UEPVR UEPVR UEPVR UEPVR UEPVR UEPVR UEPVR UEPVB UEPVB UEPVB UEPVB UEPVB	UERAC UERLC UERTE UERTR USAC2 USACC UERAC UERAC UERLC UERTE UERTR	1.49 1.49 1.49 1.49 1.49 1.49	3.74 3.74 3.74 0.10 0.10 3.74 3.74 3.74 3.74	3.63 3.63 3.63 0.10 0.10 3.63 3.63 3.63 3.63	01.02	22.01		7.86 7.86 7.86 7.86 7.86 7.86 7.86 7.86				
Non-F	INDLED PORT with REMOTE CALL FORWARDING CAPABILITY INDLED REMOTE CALL FORWARDING SERVICE - RESIDENCE Unbundled Remote Call Forwarding Service, Area Calling, Res Unbundled Remote Call Forwarding Service, Local Calling - Res Unbundled Remote Call Forwarding Service, InterLATA - Res Unbundled Remote Call Forwarding Service, IntraLATA - Res Recurring Unbundled Remote Call Forwarding Service - Conversion - Switch-as-is Unbundled Remote Call Forwarding Service - Conversion with allowed change (PIC and LPIC) INDLED REMOTE CALL FORWARDING - Bus Unbundled Remote Call Forwarding Service, Area Calling - Bus Unbundled Remote Call Forwarding Service, Local Calling - Bus Unbundled Remote Call Forwarding Service, InterLATA - Bus Unbundled Remote Call Forwarding Service, IntraLATA - Bus Unbundled Remote Call Forwarding Service, IntraLATA - Bus Unbundled Remote Call Forwarding Service Expanded and Exception Local Calling			UEPVR UEPVR UEPVR UEPVR UEPVR UEPVR UEPVR	UERAC UERTE UERTR USAC2 USACC UERAC UERAC	1.49 1.49 1.49 1.49 1.49	3.74 3.74 3.74 3.74 0.10 0.10 3.74 3.74	3.63 3.63 3.63 0.10 0.10 3.63 3.63	01.02	22.01		7.86 7.86 7.86 7.86 7.86 7.86				
Non-F	INDLED PORT with REMOTE CALL FORWARDING CAPABILITY INDLED REMOTE CALL FORWARDING SERVICE - RESIDENCE Unbundled Remote Call Forwarding Service, Area Calling, Res Unbundled Remote Call Forwarding Service, Local Calling - Res Unbundled Remote Call Forwarding Service, InterLATA - Res Unbundled Remote Call Forwarding Service, IntraLATA - Res Recurring Unbundled Remote Call Forwarding Service - Conversion - Switch-as-is Unbundled Remote Call Forwarding Service - Conversion with allowed change (PIC and LPIC) INDLED REMOTE CALL FORWARDING - Bus Unbundled Remote Call Forwarding Service, Area Calling - Bus Unbundled Remote Call Forwarding Service, Local Calling - Bus Unbundled Remote Call Forwarding Service, InterLATA - Bus Unbundled Remote Call Forwarding Service, IntraLATA - Bus Unbundled Remote Call Forwarding Service Expanded and Exception Local Calling Recurring			UEPVR UEPVR UEPVR UEPVR UEPVR UEPVR UEPVR UEPVB UEPVB UEPVB UEPVB UEPVB	UERAC UERLC UERTE UERTR USAC2 USACC UERAC UERAC UERLC UERTE UERTR	1.49 1.49 1.49 1.49 1.49 1.49	3.74 3.74 3.74 0.10 0.10 3.74 3.74 3.74 3.74	3.63 3.63 3.63 0.10 0.10 3.63 3.63 3.63 3.63	01.02	22.01		7.86 7.86 7.86 7.86 7.86 7.86 7.86 7.86				
Non-F	INDLED PORT with REMOTE CALL FORWARDING CAPABILITY INDLED REMOTE CALL FORWARDING SERVICE - RESIDENCE Unbundled Remote Call Forwarding Service, Area Calling, Res Unbundled Remote Call Forwarding Service, Local Calling - Res Unbundled Remote Call Forwarding Service, InterLATA - Res Unbundled Remote Call Forwarding Service, IntraLATA - Res Recurring Unbundled Remote Call Forwarding Service - Conversion - Switch-as-is Unbundled Remote Call Forwarding Service - Conversion with allowed change (PIC and LPIC) INDLED REMOTE CALL FORWARDING - Bus Unbundled Remote Call Forwarding Service, Area Calling - Bus Unbundled Remote Call Forwarding Service, Local Calling - Bus Unbundled Remote Call Forwarding Service, InterLATA - Bus Unbundled Remote Call Forwarding Service, IntraLATA - Bus Unbundled Remote Call Forwarding Service, IntraLATA - Bus Unbundled Remote Call Forwarding Service Expanded and Exception Local Calling			UEPVR UEPVR UEPVR UEPVR UEPVR UEPVR UEPVR UEPVB UEPVB UEPVB UEPVB UEPVB	UERAC UERLC UERTE UERTR USAC2 USACC UERAC UERAC UERLC UERTE UERTR	1.49 1.49 1.49 1.49 1.49 1.49	3.74 3.74 3.74 0.10 0.10 3.74 3.74 3.74 3.74	3.63 3.63 3.63 0.10 0.10 3.63 3.63 3.63 3.63	01.02	22.01		7.86 7.86 7.86 7.86 7.86 7.86 7.86 7.86				
Non-F	INDLED PORT with REMOTE CALL FORWARDING CAPABILITY INDLED REMOTE CALL FORWARDING SERVICE - RESIDENCE Unbundled Remote Call Forwarding Service, Area Calling, Res Unbundled Remote Call Forwarding Service, Local Calling - Res Unbundled Remote Call Forwarding Service, InterLATA - Res Unbundled Remote Call Forwarding Service, IntraLATA - Res Recurring Unbundled Remote Call Forwarding Service - Conversion - Switch-as-is Unbundled Remote Call Forwarding Service - Conversion with allowed change (PIC and LPIC) UNDLED REMOTE CALL FORWARDING - Bus Unbundled Remote Call Forwarding Service, Area Calling - Bus Unbundled Remote Call Forwarding Service, Local Calling - Bus Unbundled Remote Call Forwarding Service, IntraLATA - Bus Unbundled Remote Call Forwarding Service (IntraLATA - Bus Unbundled Remote Call Forwarding Service Expanded and Exception Local Calling Recurring Unbundled Remote Call Forwarding Service - Conversion - Switch-as-is Unbundled Remote Call Forwarding Service - Conversion - Switch-as-is			UEPVR UEPVR UEPVR UEPVR UEPVR UEPVR UEPVB UEPVB UEPVB UEPVB UEPVB UEPVB UEPVB	UERAC UERTE UERTE USAC2 USACC UERAC UERAC UERTE UERTE UERTE UERTE UERTE UERTE UERTE UERVJ	1.49 1.49 1.49 1.49 1.49 1.49	3.74 3.74 3.74 0.10 0.10 3.74 3.74 3.74 3.74	3.63 3.63 3.63 0.10 0.10 3.63 3.63 3.63 3.63	01.02	22.01		7.86 7.86 7.86 7.86 7.86 7.86 7.86 7.86				
Non-F	INDLED PORT with REMOTE CALL FORWARDING CAPABILITY INDLED REMOTE CALL FORWARDING SERVICE - RESIDENCE Unbundled Remote Call Forwarding Service, Area Calling, Res Unbundled Remote Call Forwarding Service, Local Calling - Res Unbundled Remote Call Forwarding Service, InterLATA - Res Indundled Remote Call Forwarding Service, IntraLATA - Res Recurring Unbundled Remote Call Forwarding Service - Conversion - Switch-as-is Unbundled Remote Call Forwarding Service - Conversion with allowed change (PIC and LPIC) INDLED REMOTE CALL FORWARDING - Bus Unbundled Remote Call Forwarding Service, Area Calling - Bus Unbundled Remote Call Forwarding Service, Local Calling - Bus Unbundled Remote Call Forwarding Service, InterLATA - Bus Unbundled Remote Call Forwarding Service (IntraLATA - Bus Unbundled Remote Call Forwarding Service (Expanded and Exception Local Calling Recurring Unbundled Remote Call Forwarding Service - Conversion - Switch-as-is			UEPVR UEPVR UEPVR UEPVR UEPVR UEPVR UEPVR UEPVB UEPVB UEPVB UEPVB UEPVB UEPVB	UERAC UERTE UERTR USAC2 USACC UERAC UERAC UERAC UERLC UERTE UERTR	1.49 1.49 1.49 1.49 1.49 1.49	3.74 3.74 3.74 0.10 0.10 3.74 3.74 3.74 3.74 3.74	3.63 3.63 3.63 0.10 0.10 3.63 3.63 3.63 3.63 3.63	01.02	22.01		7.86 7.86 7.86 7.86 7.86 7.86 7.86 7.86				
Non-F	INDLED PORT with REMOTE CALL FORWARDING CAPABILITY INDLED REMOTE CALL FORWARDING SERVICE - RESIDENCE Unbundled Remote Call Forwarding Service, Area Calling, Res Unbundled Remote Call Forwarding Service, Local Calling, Res Unbundled Remote Call Forwarding Service, InterLATA - Res Unbundled Remote Call Forwarding Service, InterLATA - Res Unbundled Remote Call Forwarding Service - Conversion - Switch-as-is Unbundled Remote Call Forwarding Service - Conversion with allowed change (PIC and LPIC) INDLED REMOTE CALL FORWARDING - Bus Unbundled Remote Call Forwarding Service, Area Calling - Bus Unbundled Remote Call Forwarding Service, InterLATA - Bus Unbundled Remote Call Forwarding Service, InterLATA - Bus Unbundled Remote Call Forwarding Service IntraLATA - Bus Unbundled Remote Call Forwarding Service IntraLATA - Bus Unbundled Remote Call Forwarding Service Expanded and Exception Local Calling Recurring Unbundled Remote Call Forwarding Service - Conversion - Switch-as-is Unbundled Remote Call Forwarding Service - Conversion - Switch-as-is Unbundled Remote Call Forwarding Service - Conversion with allowed change (PIC and LPIC)			UEPVR UEPVR UEPVR UEPVR UEPVR UEPVR UEPVB UEPVB UEPVB UEPVB UEPVB UEPVB UEPVB	UERAC UERTE UERTE USAC2 USACC UERAC UERAC UERTE UERTE UERTE UERTE UERTE UERTE UERTE UERVJ	1.49 1.49 1.49 1.49 1.49 1.49	3.74 3.74 3.74 0.10 0.10 3.74 3.74 3.74 3.74	3.63 3.63 3.63 0.10 0.10 3.63 3.63 3.63 3.63	01.02	22.01		7.86 7.86 7.86 7.86 7.86 7.86 7.86 7.86				
Non-F	INDLED PORT with REMOTE CALL FORWARDING CAPABILITY INDLED REMOTE CALL FORWARDING SERVICE - RESIDENCE Unbundled Remote Call Forwarding Service, Area Calling, Res Unbundled Remote Call Forwarding Service, Local Calling, Res Unbundled Remote Call Forwarding Service, InterLATA - Res Unbundled Remote Call Forwarding Service IntraLATA - Res Unbundled Remote Call Forwarding Service - Conversion - Switch-as-is Unbundled Remote Call Forwarding Service - Conversion with allowed change (PIC and LPIC) INDLED REMOTE CALL FORWARDING - Bus Unbundled Remote Call Forwarding Service, Area Calling - Bus Unbundled Remote Call Forwarding Service, InterLATA - Bus Unbundled Remote Call Forwarding Service, InterLATA - Bus Unbundled Remote Call Forwarding Service IntraLATA - Bus Unbundled Remote Call Forwarding Service IntraLATA - Bus Unbundled Remote Call Forwarding Service Expanded and Exception Local Calling Recurring Unbundled Remote Call Forwarding Service - Conversion - Switch-as-is Unbundled Remote Call Forwarding Service - Conversion - Switch-as-is Unbundled Remote Call Forwarding Service - Conversion with allowed change (PIC and LPIC) LOCAL SWITCHING, PORT USAGE Office Switching Function, Per MOU			UEPVR UEPVR UEPVR UEPVR UEPVR UEPVR UEPVB UEPVB UEPVB UEPVB UEPVB UEPVB UEPVB	UERAC UERTE UERTE USAC2 USACC UERAC UERAC UERTE UERTE UERTE UERTE UERTE UERTE UERTE UERVJ	1.49 1.49 1.49 1.49 1.49 1.49 1.49 1.49	3.74 3.74 3.74 0.10 0.10 3.74 3.74 3.74 3.74	3.63 3.63 3.63 0.10 0.10 3.63 3.63 3.63 3.63	01102	22.01		7.86 7.86 7.86 7.86 7.86 7.86 7.86 7.86				
Non-F UNBU  Non-F  UNBU  Non-F  End C	INDLED PORT with REMOTE CALL FORWARDING CAPABILITY INDLED REMOTE CALL FORWARDING SERVICE - RESIDENCE Unbundled Remote Call Forwarding Service, Area Calling, Res Unbundled Remote Call Forwarding Service, Local Calling - Res Unbundled Remote Call Forwarding Service, InterLATA - Res Unbundled Remote Call Forwarding Service, IntraLATA - Res Recurring Unbundled Remote Call Forwarding Service - Conversion - Switch-as-is Unbundled Remote Call Forwarding Service - Conversion with allowed change (PIC and LPIC) INDLED REMOTE CALL FORWARDING - Bus Unbundled Remote Call Forwarding Service, Area Calling - Bus Unbundled Remote Call Forwarding Service, Local Calling - Bus Unbundled Remote Call Forwarding Service, InterLATA - Bus Unbundled Remote Call Forwarding Service, InterLATA - Bus Unbundled Remote Call Forwarding Service (Expanded and Exception Local Calling Recurring Unbundled Remote Call Forwarding Service - Conversion - Switch-as-is Unbundled Remote Call Forwarding Service - Conversion - Switch-as-is Unbundled Remote Call Forwarding Service - Conversion with allowed change (PIC and LPIC) LOCAL SWITCHING, PORT USAGE  Office Switching (Port Usage)			UEPVR UEPVR UEPVR UEPVR UEPVR UEPVR UEPVB UEPVB UEPVB UEPVB UEPVB UEPVB UEPVB	UERAC UERTE UERTE USAC2 USACC UERAC UERAC UERTE UERTE UERTE UERTE UERTE UERTE UERTE UERVJ	1.49 1.49 1.49 1.49 1.49 1.49 1.49	3.74 3.74 3.74 0.10 0.10 3.74 3.74 3.74 3.74	3.63 3.63 3.63 0.10 0.10 3.63 3.63 3.63 3.63	01.02	22.01		7.86 7.86 7.86 7.86 7.86 7.86 7.86 7.86				

LINDUNE	ED NETWORK EI EMENTS - Mandred												***		F. 2 **	Lit. D
ONBONDE	.ED NETWORK ELEMENTS - Kentucky		1			ı					Sva Ord	Cua Ord		nent: 2		bit: B
			l										Incremental			
												Submitted	Charge -	Charge -	Charge -	Charge -
CATEGORY	RATE ELEMENTS	Interi	Zone	BCS	USOC			RATES(\$)			Elec		Manual Svc	Manual Svc	Manual Svc	
OAT LOOK!	NATE ELEMENTO	m		500	0000			ικτι Ευ(ψ)			per LSR	per LSR	Order vs.	Order vs.	Order vs.	Order vs.
													Electronic-	Electronic-	Electronic-	Electronic-
													1st	Add'l	Disc 1st	Disc Add'l
						Rec	Nonre	curring	Nonrecurring	Disconnect			oss	Rates(\$)		
							First	Add'l	First	Add'l	SOMEC	SOMAN	SOMAN	SOMAN	SOMAN	SOMAN
	Tandem Switching Function Per MOU					0.000194										
	Tandem Trunk Port - Shared, Per MOU					0.0002416										
Com	mon Transport															
	Common Transport - Per Mile, Per MOU					0.000003										
LINIDURIDUE	Common Transport - Facilities Termination Per MOU					0.0007466										-
	D PORT/LOOP COMBINATIONS - COST BASED RATES	-1/ C4	-4- 0-		uda Habu	dlad Laaal Cud	tabina an Cusit	ala Danta								<b></b>
	Based Rates are applied where BellSouth is required by FCC ar ures shall apply to the Unbundled Port/Loop Combination - Cos								d Port coction	of this Data E	yhihit					
	Office and Tandem Switching Usage and Common Transport Us											n Port/Loor	Combination	18		<del>                                     </del>
For	Alabama, Georgia, Kentucky, Louisiana, Mississippi, South Card	lina an	d Tenr	essee, the recurring	UNE Port ar	nd Loop charge	es listed apply	to Currently C	ombined and	lot Currently C	ombined C	ombos. Th	e first and ad	ditional Port r	onrecurring	charges
	y to Not Currently Combined Combos for all states. In AL, GA, K															
	ion. For Currently Combined Combos in all other states, the no											g 0.14. g00 4	· · · · · · · · · · · · · · · · · · ·		•	,
	RE VOICE GRADE LOOP WITH 2-WIRE LINE PORT (RES)						g - 2 U.A.									
	Port/Loop Combination Rates															
	2-Wire VG Loop/Port Combo - Zone 1		1			10.79										
	2-Wire VG Loop/Port Combo - Zone 2		2			15.52										
	2-Wire VG Loop/Port Combo - Zone 3		3			31.74										
UNE	Loop Rates															
	2-Wire Voice Grade Loop (SL1) - Zone 1		1	UEPRX	UEPLX	9.64										
	2-Wire Voice Grade Loop (SL1) - Zone 2		2	UEPRX	UEPLX	14.37										
	2-Wire Voice Grade Loop (SL1) - Zone 3		3	UEPRX	UEPLX	30.59										
2-Wi	re Voice Grade Line Port Rates (Res)															
	2-Wire voice unbundled port - residence			UEPRX	UEPRL	1.15	21.29	15.49	2.85	2.67		7.86				
-	2-Wire voice unbundled port with Caller ID - res			UEPRX	UEPRC UEPRO	1.15	21.29	15.49	2.85	2.67		7.86				<del></del>
	2-Wire voice unbundled port outgoing only - res			UEPRX	UEPRO	1.15	21.29	15.49	2.85	2.67		7.86				<del></del>
	2-Wire voice Grade unbundled Kentucky extended local dialing parity port with Caller ID - res			UEPRX	UEPRM	1.15	21.29	15.49	2.85	2.67		7.86				İ
	2-Wire voice unbundles res, low usage line port with Caller ID			OLFKA	OLFRIVI	1.13	21.29	13.45	2.00	2.07		7.00				<del>                                     </del>
	(LUM)			UEPRX	UEPAP	1.15	21.29	15.49	2.85	2.67		7.86				
FFA	TURES			02.100	02.7.		21120	10.10	2.00	2.01		7.00				
	All Features Offered			UEPRX	UEPVF	0.00	0.00	0.00				7.86				
LOC	AL NUMBER PORTABILITY															
	Local Number Portability (1 per port)			UEPRX	LNPCX	0.35										
NON	RECURRING CHARGES (NRCs) - CURRENTLY COMBINED															
	2-Wire Voice Grade Loop / Line Port Combination - Conversion -															
	Switch-as-is			UEPRX	USAC2		0.10	0.10				7.86				
	2-Wire Voice Grade Loop / Line Port Combination - Conversion -															İ
	Switch with change			UEPRX	USACC		0.10	0.10				7.86				
ADD	ITIONAL NRCs															
	2-Wire Voice Grade Loop/Line Port Combination - Subsequent			LIEDDY	USAS2	0.00	0.00	0.00				7.00				İ
2 14/1	Activity RE VOICE GRADE LOOP WITH 2-WIRE LINE PORT (BUS)			UEPRX	USAS2	0.00	0.00	0.00				7.86				
	Port/Loop Combination Rates		-													<del>                                     </del>
UNE	2-Wire VG Loop/Port Combo - Zone 1		1		<del>                                     </del>	10.79						-				<del>                                     </del>
$\vdash$	2-Wire VG Loop/Port Combo - Zone 2		2			15.52										<b>—</b>
	2-Wire VG Loop/Port Combo - Zone 3		3		<b>†</b>	31.74										
UNE	Loop Rates												l	l		
	2-Wire Voice Grade Loop (SL1) - Zone 1		1	UEPBX	UEPLX	9.64							l	l		
	2-Wire Voice Grade Loop (SL1) - Zone 2		2	UEPBX	UEPLX	14.37										
	2-Wire Voice Grade Loop (SL1) - Zone 3		3	UEPBX	UEPLX	30.59										
2-Wi	re Voice Grade Line Port (Bus)															
	2-Wire voice unbundled port without Caller ID - bus			UEPBX	UEPBL	1.15	21.29	15.49	2.85	2.67		7.86				
	2-Wire voice unbundled port with Caller + E484 ID - bus			UEPBX	UEPBC	1.15	21.29	15.49	2.85	2.67		7.86				
	2-Wire voice unbundled port outgoing only - bus			UEPBX	UEPBO	1.15	21.29	15.49	2.85	2.67		7.86				
	2-Wire voice Grade unbundled Kentucky extended local dialing		1	l	l				_	_		_				1
$\vdash$	parity port with Caller ID - bus		<u> </u>	UEPBX	UEPBM	1.15	21.29	15.49	2.85	2.67		7.86				<del></del>
<b>├</b>	2-Wire voice unbundled incoming only port with Caller ID - Bus		<u> </u>	UEPBX	UPEB1	1.15	21.29	15.49	2.85	2.67		7.86				<del></del>
LOC	AL NUMBER PORTABILITY			LIEDDY	LNDCV	0.05										<del></del>
oxdot	Local Number Portability (1 per port)			UEPBX	LNPCX	0.35	l				1	<u> </u>	l	l		

UNBUNDL	_ED NETWORK ELEMENTS - Kentucky										1			nent: 2		bit: B
CATEGORY	RATE ELEMENTS	Interi m	Zone	BCS	USOC			RATES(\$)				Svc Order Submitted Manually per LSR	Charge -	Incremental Charge - Manual Svc Order vs. Electronic- Add'I	Incremental Charge - Manual Svc Order vs. Electronic- Disc 1st	Incrementa Charge - Manual Sv Order vs. Electronic Disc Add'l
						Rec	Nonred		Nonrecurring					Rates(\$)		
						1100	First	Add'l	First	Add'l	SOMEC	SOMAN	SOMAN	SOMAN	SOMAN	SOMAN
FEA	TURES			HEDDY	LIED (E	0.00	0.00	0.00				7.00				
NON	All Features Offered  IRECURRING CHARGES (NRCs) - CURRENTLY COMBINED			UEPBX	UEPVF	0.00	0.00	0.00				7.86				
NON	2-Wire Voice Grade Loop / Line Port Combination - Conversion -															<del> </del>
	Switch-as-is			UEPBX	USAC2		0.10	0.10				7.86				
	2-Wire Voice Grade Loop / Line Port Combination - Conversion -							*****								
	Switch with change			UEPBX	USACC		0.10	0.10				7.86				
ADD	OITIONAL NRCs															
	2-Wire Voice Grade Loop/Line Port Combination - Subsequent															
0.147	Activity   IRE VOICE GRADE LOOP WITH 2-WIRE LINE PORT (RES - PBX)	-	-	UEPBX	USAS2		0.00	0.00	<del> </del>			7.86				<u> </u>
	PORT/Loop Combination Rates		-		+ -				1		}					+
OIAE	2-Wire VG Loop/Port Combo - Zone 1		1		+	10.79			<del>                                     </del>		1					<del>                                     </del>
	2-Wire VG Loop/Port Combo - Zone 1		2		1	15.52										
	2-Wire VG Loop/Port Combo - Zone 3		3		1	31.74										
UNE	Loop Rates															
	2-Wire Voice Grade Loop (SL 1) - Zone 1		1	UEPRG	UEPLX	9.64										
	2-Wire Voice Grade Loop (SL 1) - Zone 2		2	UEPRG	UEPLX	14.37										
	2-Wire Voice Grade Loop (SL 1) - Zone 3		3	UEPRG	UEPLX	30.59										
2-W	ire Voice Grade Line Port Rates (RES - PBX)  2-Wire VG Unbundled Combination 2-Way PBX Trunk Port -															
	Res			UEPRG	UEPRD	1.15	21.29	15.49	2.85	2.67		7.86				
1.00	AL NUMBER PORTABILITY			OLI IKO	OLITO	1.10	21.23	10.40	2.00	2.07		7.00				
	Local Number Portability (1 per port)			UEPRG	LNPCP	3.15	0.00	0.00				7.86				1
FEA	TURES															
	All Features Offered			UEPRG	UEPVF	0.00	0.00	0.00				7.86				
NON	IRECURRING CHARGES (NRCs) - CURRENTLY COMBINED															
	2-Wire Voice Grade Loop/ Line Port Combination (PBX) -															
	Conversion - Switch-As-Is			UEPRG	USAC2		8.45	1.91				7.86				
	2-Wire Voice Grade Loop/ Line Port Combination (PBX) - Conversion - Switch with Change			UEPRG	USACC		8.45	1.91				7.86				
ADD	OITIONAL NRCs			OLFING	USACC		0.43	1.51				7.00				
7,00	2-Wire Voice Grade Loop/ Line Port Combination (PBX) -															<del>                                     </del>
	Subsequent Activity			UEPRG	USAS2	0.00	0.00	0.00				7.86				
	PBX Subsequent Activity - Change/Rearrange Multiline Hunt															1
	Group						7.86	7.86				7.86				
	IRE VOICE GRADE LOOP WITH 2-WIRE LINE PORT (BUS - PBX)															
UNE	Port/Loop Combination Rates	ļ	_			40.70										<u> </u>
	2-Wire VG Loop/Port Combo - Zone 1 2-Wire VG Loop/Port Combo - Zone 2		1 2			10.79 15.52			<b>_</b>		1					<del>                                     </del>
	2-Wire VG Loop/Port Combo - Zone 2 2-Wire VG Loop/Port Combo - Zone 3		3		+	31.74			<del>                                     </del>		1					<del>                                     </del>
UNE	Loop Rates		Ť		1	51.74			<u> </u>							
	2-Wire Voice Grade Loop (SL 1) - Zone 1		1	UEPPX	UEPLX	9.64			1							
	2-Wire Voice Grade Loop (SL 1) - Zone 2		2	UEPPX	UEPLX	14.37										
	2-Wire Voice Grade Loop (SL 1) - Zone 3		3	UEPPX	UEPLX	30.59		•						-		
2-W	ire Voice Grade Line Port Rates (BUS - PBX)										1					<u> </u>
	Live O' to Hallow the LOuveline Starting O. West BBV T			LIEDDY	LIEBBO	ا ا	04.00	45.00				7.00				
	Line Side Unbundled Combination 2-Way PBX Trunk Port - Bus Line Side Unbundled Outward PBX Trunk Port - Bus	<b> </b>		UEPPX UEPPX	UEPPC UEPPO	1.15 1.15	21.29 21.29	15.49 15.49	2.85 2.85	2.67 2.67	ļ	7.86 7.86				<del>                                     </del>
	Line Side Unbundled Outward PBX Trunk Port - Bus  Line Side Unbundled Incoming PBX Trunk Port - Bus		-	UEPPX	UEPPO UEPP1	1.15	21.29	15.49	2.85	2.67		7.86				<del>                                     </del>
	2-Wire Voice Unbundled PBX LD Terminal Ports			UEPPX	UEPLD	1.15	21.29	15.49	2.85	2.67		7.86				<del>                                     </del>
	2-Wire Voice Unbundled 2-Way Combination PBX Usage Port			UEPPX	UEPXA	1.15	21.29	15.49	2.85	2.67		7.86				<b>†</b>
	2-Wire Voice Unbundled PBX Toll Terminal Hotel Ports			UEPPX	UEPXB	1.15	21.29	15.49	2.85	2.67		7.86				
	2-Wire Voice Unbundled PBX LD DDD Terminals Port			UEPPX	UEPXC	1.15	21.29	15.49	2.85	2.67		7.86				
	2-Wire Voice Unbundled PBX LD Terminal Switchboard Port			UEPPX	UEPXD	1.15	21.29	15.49	2.85	2.67		7.86				
	2-Wire Voice Unbundled PBX LD Terminal Switchboard IDD			HEDDY	LIEDY'E					•						
	Capable Port  2-Wire Voice Unbundled 2-Way PBX Kentucky Room Area		-	UEPPX	UEPXE	1.15	21.29	15.49	2.85	2.67	1	7.86				<del> </del>
	Calling Port without LUD	l	1	UEPPX	UEPXF	1.15	21.29	15.49	2.85	2.67		7.86				

UNBUNDL	ED NETWORK ELEMENTS - Kentucky			1							Ι			nent: 2		bit: B
CATEGORY	RATE ELEMENTS	Interi m	Zone	BCS	USOC			RATES(\$)				Svc Order Submitted Manually per LSR	Charge - Manual Svc Order vs. Electronic- 1st	Incremental Charge - Manual Svc Order vs. Electronic- Add'I	Incremental Charge - Manual Svc Order vs. Electronic- Disc 1st	Incremental Charge - Manual Svo Order vs. Electronic- Disc Add'I
						Rec	Nonrec		Nonrecurring					Rates(\$)		
							First	Add'l	First	Add'l	SOMEC	SOMAN	SOMAN	SOMAN	SOMAN	SOMAN
	2-Wire Voice Unbundled PBX Kentucky LUD Area Calling Port			UEPPX	UEPXG	1.15	21.29	15.49	2.85	2.67		7.86				
	2-Wire Voice Unbundled PBX Kentucky Premium Calling Port			UEPPX	UEPXH	1.15	21.29	15.49	2.85	2.67		7.86				
	2-Wire Voice Unbundled 2-Way Kentucky Area Calling Port without LUD			UEPPX	UEPXJ	1.15	21.29	15.49	2.85	2.67		7.86				
	2-Wire Voice Unbundled 2-Way PBX Hotel/Hospital Economy Administrative Calling Port			UEPPX	UEPXL	1.15	21.29	15.49	2.85	2.67		7.86				
	2-Wire Voice Unbundled 2-Way PBX Hotel/Hospital Economy															1
	Room Calling Port			UEPPX	UEPXM	1.15	21.29	15.49	2.85	2.67		7.86				
	2-Wire Voice Unbundled 1-Way Outgoing PBX Hotel/Hospital															
	Discount Room Calling Port			UEPPX	UEPXO	1.15	21.29	15.49	2.85	2.67		7.86				
	2-Wire Voice Unbundled 1-Way Outgoing PBX Measured Port			UEPPX	UEPXS	1.15	21.29	15.49	2.85	2.67		7.86				
LOC	AL NUMBER PORTABILITY															
	Local Number Portability (1 per port)	<u> </u>	<u> </u>	UEPPX	LNPCP	3.15	0.00	0.00	ļ							
FEA	TURES	<b> </b>	<u> </u>	LIEDDY	LIED) (E	0.00	0.00	0.00				7.00				+
NON	All Features Offered	<del>                                     </del>	<b>!</b>	UEPPX	UEPVF	0.00	0.00	0.00			ļ	7.86				+
NON	RECURRING CHARGES (NRCs) - CURRENTLY COMBINED  2-Wire Voice Grade Loop/ Line Port Combination (PBX) -															+
	Conversion - Switch-As-Is			UEPPX	USAC2		8.45	1.91				7.86				
	2-Wire Voice Grade Loop/ Line Port Combination (PBX) -															
	Conversion - Switch with Change			UEPPX	USACC		8.45	1.91				7.86				
ADD	ITIONAL NRCs															+
	2-Wire Voice Grade Loop/ Line Port Combination (PBX) -			UEPPX	LICACO	0.00	0.00	0.00				7.00				
	Subsequent Activity  PBX Subsequent Activity - Change/Rearrange Multiline Hunt			UEPPX	USAS2	0.00	0.00	0.00				7.86				+
	Group						7.86	7.86				7.86				
2-WI	RE VOICE GRADE LOOP WITH 2-WIRE ANALOG LINE COIN PO	PT .			+		7.00	7.00				7.00				+
	Port/Loop Combination Rates	ì														+
- 10.1.2	2-Wire VG Coin Port/Loop Combo – Zone 1		1			10.79										+
	2-Wire VG Coin Port/Loop Combo – Zone 2		2			15.52										+
	2-Wire VG Coin Port/Loop Combo – Zone 3		3			31.74										1
UNE	Loop Rates															
	2-Wire Voice Grade Loop (SL1) - Zone 1		1	UEPCO	UEPLX	9.64										
	2-Wire Voice Grade Loop (SL1) - Zone 2		2	UEPCO	UEPLX	14.37										
	2-Wire Voice Grade Loop (SL1) - Zone 3		3	UEPCO	UEPLX	30.59										
2-Wi	re Voice Grade Line Ports (COIN)															
	2-Wire Coin 2-Way without Operator Screening and without															
	Blocking (AL, KY, LA, MS)			UEPCO	UEPRF	1.15	21.29	15.49	2.85	2.67		7.86				
	2-Wire Coin 2-Way with Operator Screening (AL, KY)			UEPCO	UEPRE	1.15	21.29	15.49	2.85	2.67		7.86				
	2-Wire Coin 2-Way with Operator Screening and Blocking: 011,			LIEDOO	UEPRA	4.45	24.20	45.40	2.05	0.07		7.00				
	900/976, 1+DDD (AL, KY, LA, MS)  2-Wire Coin 2-Way with Operator Screening and 011 Blocking			UEPCO	UEPRA	1.15	21.29	15.49	2.85	2.67		7.86				+
	(KY)			UEPCO	UEPKA	1.15	21.29	15.49	2.85	2.67		7.86				
	2-Wire Coin 2-Way with Operator Screening & Blocking: 900/976, 1+DDD, 011+, & Local (AL, KY, LA, MS)			UEPCO	UEPCD	1.15	21.29	15.49	2.85	2.67		7.86				
	2-Wire Coin Outward without Blocking and without Operator															
	Screening (KY, LA, MS)			UEPCO	UEPRN	1.15	21.29	15.49	2.85	2.67		7.86				
	2-Wire Coin Outward with Operator Screening and 011 Blocking (GA, KY, MS)			UEPCO	UEPRJ	1.15	21.29	15.49	2.85	2.67		7.86				
	2-Wire Coin Outward with Operator Screening and Blocking: 011, 900/976, 1+DDD (AL, KY, LA, MS)			UEPCO	UEPRH	1.15	21.29	15.49	2.85	2.67		7.86				
	2-Wire Coin Outward Operator Screening & Blocking: 900/976,			1		5	220	10.10	2.30	2.37						<u>†                                      </u>
	1+DDD, 011+, and Local (AL, KY, LA, MS)			UEPCO	UEPCN	1.15	21.29	15.49	2.85	2.67		7.86				1
	2-Wire 2-Way Smartline with 900/976 (all states except LA)			UEPCO	UEPCK	1.15	21.29	15.49	2.85	2.67		7.86				
	2-Wire Coin Outward Smartline with 900/976 (all states except							-								
	LA)		<u> </u>	UEPCO	UEPCR	1.15	21.29	15.49	2.85	2.67		7.86				1
ADD	ITIONAL UNE COIN PORT/LOOP (RC)	ļ	<u> </u>						ļ							<del> </del>
	UNE Coin Port/Loop Combo Usage (Flat Rate)  AL NUMBER PORTABILITY			UEPCO	URECU	2.57	21.29	15.49	2.85	2.67						

UNBUN	DLED	NETWORK ELEMENTS - Kentucky														nent: 2		ibit: B
CATEGOR	RY	RATE ELEMENTS	Interi m	Zone	В	cs	USOC			RATES(\$)				Svc Order Submitted Manually per LSR	Charge - Manual Svc Order vs. Electronic- 1st	Incremental Charge - Manual Svc Order vs. Electronic- Add'I	Incremental Charge - Manual Svc Order vs. Electronic- Disc 1st	Order vs.
								Rec	Nonred		Nonrecurring					Rates(\$)		
								1100	First	Add'l	First	Add'l	SOMEC	SOMAN	SOMAN	SOMAN	SOMAN	SOMAN
NO		CURRING CHARGES - CURRENTLY COMBINED																
		2-Wire Voice Grade Loop / Line Port Combination - Conversion - Switch-as-is			UEPCO		USAC2		0.10	0.10				7.86				
		2-Wire Voice Grade Loop / Line Port Combination - Conversion -																
		Switch with change			UEPCO		USACC		0.10	0.10				7.86				
ΑI		DNAL NRCs																
		2-Wire Voice Grade Loop/Line Port Combination - Subsequent																
		Activity			UEPCO		USAS2		0.00	0.00				7.86				
		ORT/LOOP COMBINATIONS - COST BASED RATES																
		VOICE GRADE LOOP- BUS ONLY - WITH 2-WIRE DID TRUNK	PORT															
UN		rt/Loop Combination Rates																1
		2-Wire VG Loop/2-Wire DID Trunk Port Combo - UNE Zone 1		1				21.30										1
		2-Wire VG Loop/2-Wire DID Trunk Port Combo - UNE Zone 2		2				26.08										
		2-Wire VG Loop/2-Wire DID Trunk Port Combo - UNE Zone 3		3				41.85										
UN		op Rates																
		2-Wire Analog Voice Grade Loop - (SL2) - UNE Zone 1		1	UEPPX		UECD1	12.67						7.86				
		2-Wire Analog Voice Grade Loop - (SL2) - UNE Zone 2		2	UEPPX		UECD1	17.45						7.86				
		2-Wire Analog Voice Grade Loop - (SL2) - UNE Zone 3		3	UEPPX		UECD1	33.22						7.86				
UN	NE Po	rt Rate																
		Exchange Ports - 2-Wire DID Port			UEPPX		UEPD1	8.63	336.11	27.75	132.37	9.31		7.86				
NO	ONRE	CURRING CHARGES - CURRENTLY COMBINED																
		2-Wire Voice Grade Loop / 2-Wire DID Trunk Port Conversion																
	ŀ	with BellSouth Allowable Changes			UEPPX		USA1C		7.85	1.87				7.86				
ΑI	DDITIO	DNAL NRCs																
		2-Wire DID Subsequent Activity - Add Trunks, Per Trunk			UEPPX		USAS1		32.25	32.25				7.86				
Te	elepho	one Number/Trunk Group Establisment Charges																
		DID Trunk Termination (One Per Port)			UEPPX		NDT	0.00	0.00	0.00				7.86				
	l.	Additional DID Numbers for each Group of 20 DID Numbers			UEPPX		ND4	0.00	0.00	0.00				7.86				
		DID Numbers, Non- consecutive DID Numbers , Per Number			UEPPX		ND5	0.00	0.00	0.00				7.86				
		Reserve Non-Consecutive DID numbers			UEPPX		ND6	0.00	0.00	0.00				7.86				
		Reserve DID Numbers			UEPPX		NDV	0.00	0.00	0.00				7.86				
LC	OCAL	NUMBER PORTABILITY																
		Local Number Portability (1 per port)			UEPPX		LNPCP	3.15	0.00	0.00								
2-	WIRE	ISDN DIGITAL GRADE LOOP WITH 2-WIRE ISDN DIGITAL LII	NE SIDE	PORT														
UN	NE Po	rt/Loop Combination Rates																
		2W ISDN Digital Grade Loop/2W ISDN Digital Line Side Port -		1	UEPPB	UEPPR		25.60										
		UNE Zone 1 2W ISDN Digital Grade Loop/2W ISDN Digital Line Side Port -		1	UEPPB	UEPPR		25.69										+
		UNE Zone 2		2	UEPPB	UEPPR		31.92										<del> </del>
		2W ISDN Digital Grade Loop/2W ISDN Digital Line Side Port - UNE Zone 3		3	UEPPB	UEPPR		50.21										
UN		op Rates					1				İ						İ	1
		2-Wire ISDN Digital Grade Loop - UNE Zone 1	l	1	UEPPB	UEPPR	USL2X	16.10						7.86				1
			1	<del></del>	,,		1	.00									1	<del>                                     </del>
		2-Wire ISDN Digital Grade Loop - UNE Zone 2	1	2	UEPPB	UEPPR	USL2X	22.33						7.86				
		2-Wire ISDN Digital Grade Loop - UNE Zone 3	1		UEPPB	UEPPR		40.63						7.86			1	<del>                                     </del>
LIN		rt Rate	l	Ť		J 11		.0.00										1
- 1		Exchange Port - 2-Wire ISDN Line Side Port	1	1	UEPPB	UEPPR	UEPPB	9.59	320.53	289.13	92.19	17.56		7.86			1	+
NO		CURRING CHARGES - CURRENTLY COMBINED	1	1	,,		1	0.00	320.00	200.70	526	50					1	<del>                                     </del>
		2-Wire ISDN Digital Grade Loop / 2-Wire ISDN Line Side Port	l	<b>†</b>														1
		Combination - Conversion	1	1	UEPPB	UEPPR	USACB	0.00	22.77	17.00				7.86				
ΑI		DNAL NRCs																1
		NUMBER PORTABILITY		1			İ				İ						İ	1
	1	Local Number Portability (1 per port)			UEPPB	UEPPR	LNPCX	0.35	0.00	0.00			İ					1
B-		INEL USER PROFILE ACCESS:																1
		CVS/CSD (DMS/5ESS)		1	UEPPB	UEPPR	U1UCA	0.00	0.00	0.00	İ						İ	1
		CVS (EWSD)			UEPPB	UEPPR	U1UCB	0.00	0.00	0.00								1
			-	t			U1UCC	0.00	0.00	0.00	1		1					1
		CSD Inel Area Plus User Profile Access: (Al,Ky,La,Ms so			ULFFB													

UNBUNDL	ED NETWORK ELEMENTS - Kentucky														ment: 2		bit: B
CATEGORY	RATE ELEMENTS	Interi m	Zone	В	scs	USOC			RATES(\$)				Svc Order Submitted Manually per LSR	Charge - Manual Svc Order vs. Electronic- 1st	Incremental Charge - Manual Svc Order vs. Electronic- Add'I	Incremental Charge - Manual Svc Order vs. Electronic- Disc 1st	Incrementa Charge - Manual Svo Order vs. Electronic- Disc Add'I
							Rec	Nonrec		Nonrecurring					Rates(\$)		
								First	Add'l	First	Add'l	SOMEC	SOMAN	SOMAN	SOMAN	SOMAN	SOMAN
	CVS/CSD (DMS/5ESS)					U1UCD	0.00	0.00	0.00								
	CVS (EWSD)			UEPPB	UEPPR	U1UCE	0.00	0.00	0.00								
uoe.	CSD			UEPPB	UEPPR	U1UCF	0.00	0.00	0.00								
USEI	R TERMINAL PROFILE			LIEDDD	UEPPR	U1UMA	0.00	0.00	0.00								
VED	User Terminal Profile (EWSD only) TICAL FEATURES			UEPPB	UEPPR	UTUMA	0.00	0.00	0.00								
VER	All Vertical Features - One per Channel B User Profile	1		UEPPB	UEPPR	UEPVF	0.00	0.00	0.00								
INTE	ROFFICE CHANNEL MILEAGE			OLITE	OLITIK	OLI VI	0.00	0.00	0.00								
	Interoffice Channel mileage each, including first mile and																1
	facilities termination			UEPPB	UEPPR	M1GNC	29.12	47.34	31.78	22.77	8.75		7.86				
	Interoffice Channel mileage each, additional mile				UEPPR	M1GNM	0.01	0.00	0.00				7.86				
4-WI	RE DS1 DIGITAL LOOP WITH 4-WIRE ISDN DS1 DIGITAL TRUN	K PORT				1											1
UNE	Port/Loop Combination Rates																
	4W DS1 Digital Loop/4W ISDN DS1 Digital Trunk Port - UNE								-		-						
	Zone 1		1	UEPPP			170.06										
	4W DS1 Digital Loop/4W ISDN DS1 Digital Trunk Port - UNE																
	Zone 2		2	UEPPP			197.70										
	4W DS1 Digital Loop/4W ISDN DS1 Digital Trunk Port - UNE																
	Zone 3		3	UEPPP			381.35										
UNE	Loop Rates			HEDDD		LIOL 4D	00.47						7.00				
	4-Wire DS1 Digital Loop - UNE Zone 1		1	UEPPP		USL4P USL4P	86.47 114.10						7.86 7.86				
	4-Wire DS1 Digital Loop - UNE Zone 2 4-Wire DS1 Digital Loop - UNE Zone 3			UEPPP		USL4P USL4P	297.76						7.86				
LINE	Port Rate	+	3	OLFFF		USL4F	291.10						7.00				
ONE	Exchange Ports - 4-Wire ISDN DS1 Port			UEPPP		UEPPP	83.59	736.16	382.74	159.48	48.82		7.86				
NON	RECURRING CHARGES - CURRENTLY COMBINED			OLITI		OLITI	00.00	730.10	302.74	100.40	40.02		7.00				<del> </del>
	4-Wire DS1 Digital Loop / 4-Wire ISDN DS1 Digital Trunk Port																
	Combination - Conversion -Switch-as-is			UEPPP		USACP	0.00	81.70	1.37				7.86				
ADD	ITIONAL NRCs																
	4-Wire DS1 Loop/4-W ISDN Digtl Trk Port - Subsqt Actvy-																
	Inward/two way tel nos within Std Allowance (except NC)			UEPPP		PR7TF		0.54					7.86				
	4-Wire DS1 Loop / 4-Wire ISDN DS1 Digital Trunk Port -																
	Outward Tel Numbers (All States except NC)			UEPPP		PR7TO		12.71	12.71				7.86				
	4-Wire DS1 Loop / 4-Wire ISDN DS1 Digital Trk Port -																
	Subsequent Inward Tel Nos Above Std Allowance		<u> </u>	UEPPP		PR7ZT		25.41	25.41				7.86				
LOCA	AL NUMBER PORTABILITY			UEPPP		LNPCN	4.75										
INTE	Local Number Portability (1 per port)  RFACE (Provsioning Only)			UEPPP		LNPCN	1.75										<u> </u>
INTE	Voice/Data	1	<b>-</b>	UEPPP		PR71V	0.00	0.00	0.00	1		1			1	1	+
	Digital Data	1		UEPPP		PR71D	0.00	0.00	0.00	<del> </del>							<b>†</b>
	Inward Data	1		UEPPP		PR71E	0.00	0.00	0.00	1							<u> </u>
New	or Additional "B" Channel	1				T	5.50	5.50	2.30								1
	New or Additional - Voice/Data B Channel	1		UEPPP		PR7BV	0.00	15.48		1			7.86		İ	İ	İ
	New or Additional - Digital Data B Channel			UEPPP		PR7BF	0.00	15.48					7.86				1
	New or Additional Inward Data B Channel			UEPPP		PR7BD	0.00	15.48					7.86				
CALI	L TYPES								•		•						
	Inward	1		UEPPP		PR7C1	0.00	0.00	0.00								ļ
	Outward	ļ		UEPPP		PR7C0	0.00	0.00	0.00	ļ							ļ
	Two-way	<del>                                     </del>	ļ	UEPPP		PR7CC	0.00	0.00	0.00								<b>-</b>
Inter	office Channel Mileage	1	<del>                                     </del>	LIEDDE		41 114 4	00.07	405.50	00.40	22.22	20.42		7.00		1	1	<del> </del>
	Fixed Each Including First Mile  Each Airline-Fractional Additional Mile	1	-	UEPPP UEPPP		1LN1A 1LN1B	96.27 0.23	105.52	98.46	23.09	20.49	1	7.86			-	<del> </del>
4-18/11	RE DS1 DIGITAL LOOP WITH 4-WIRE DDITS TRUNK PORT	<del>                                     </del>	<del>                                     </del>	UEPPP		ILINIB	0.∠3			<del> </del>		<del>                                     </del>	-				<del> </del>
	Port/Loop Combination Rates	1	-			1	-			1		}	<b> </b>		1	1	1
OIVE	4W DS1 Digital Loop/4W DDITS Trunk Port - UNE Zone 1	1	1	UEPDC		1	147.99			1		1			1	1	1
	4W DS1 Digital Loop/4W DDITS Trunk Port - UNE Zone 2	+	2	UEPDC		<del> </del>	175.62			<del> </del>		<del>                                     </del>	<b> </b>				+
	4W DS1 Digital Loop/4W DDITS Trunk Port - UNE Zone 3	1	3	UEPDC		1	359.28										1
UNE	Loop Rates	1	Ť			1	222.20										
	4-Wire DS1 Digital Loop - UNE Zone 1	1	1	UEPDC		USLDC	86.47			1		1	7.86		1	1	t

ARANDLE	ED NETWORK ELEMENTS - Kentucky												Attachn			bit: B
TEGORY	RATE ELEMENTS	Interi m	Zone	BCS	USOC			RATES(\$)				Svc Order Submitted Manually per LSR	Charge - Manual Svc Order vs. Electronic- 1st	Incremental Charge - Manual Svc Order vs. Electronic- Add'I	Incremental Charge - Manual Svc Order vs. Electronic- Disc 1st	Charge -
						Rec	Nonrec		Nonrecurring		001150	0014411		Rates(\$)	0014411	001111
	4-Wire DS1 Digital Loop - UNE Zone 2		2	UEPDC	USLDC	114.10	First	Add'l	First	Add'l	SOMEC	<b>SOMAN</b> 7.86	SOMAN	SOMAN	SOMAN	SOMAN
	4-Wire DS1 Digital Loop - UNE Zone 3		3	UEPDC	USLDC	297.76						7.86				
UNE F	Port Rate			OLI DO	GGLBG	207.70						7.00				+
	4-Wire DDITS Digital Trunk Port			UEPDC	UDD1T	61.52	780.61	375.52	176.19	16.98		7.86				
NONR	RECURRING CHARGES - CURRENTLY COMBINED															1
	4-Wire DS1 Digital Loop / 4-Wire DDITS Trunk Port Combination - Switch-as-is			UEPDC	USAC4		92.84	46.70				7.86				
	4-Wire DS1 Digital Loop / 4-Wire DDITS Trunk Port Combination - Conversion with DS1 Changes			UEPDC	USAWA		92.84	46.70				7.86				
ADDIT	4-Wire DS1 Digital Loop / 4-Wire DDITS Trunk Port Combination - Conversion with Change - Trunk			UEPDC	USAWB		92.84	46.70				7.86				
ADDII	TIONAL NRCs  4-Wire DS1 Loop / 4-Wire DDITS Trunk Port - NRC -				+				-							<del>                                     </del>
_	4-Wire DST Loop / 4-Wire DDITS Trunk Port - NRC - Subsequent Channel Activation/Chan - 2-Way Trunk  4-Wire DS1 Loop / 4-Wire DDITS Trunk Port - Subsequent			UEPDC	UDTTA		15.09	15.09				7.86				<u> </u>
	Channel Activation/Chan - 1-Way Outward Trunk 4-Wire DS1 Loop / 4-Wire DDITS Trunk Port - Subsqnt Channel			UEPDC	UDTTB		15.09	15.09				7.86				
	Activation/Chan Inward Trunk w/out DID  4-Wire DS1 Loop / 4-Wire DDITS Trunk Port - Subsqnt Chan			UEPDC	UDTTC		15.09	15.09				7.86				
_	Activation Per Chan - Inward Trunk with DID  4-Wire DS1 Loop / 4-Wire DDITS Trunk Port - Subsqnt Chan			UEPDC	UDTTD		15.09	15.09				7.86				
BIPOL	Activation / Chan - 2-Way DID w User Trans  LAR 8 ZERO SUBSTITUTION			UEPDC	UDTTE		15.09	15.09				7.86				
	B8ZS -Superframe Format			UEPDC	CCOSF		0.00	730.00				7.86				
	B8ZS - Extended Superframe Format			UEPDC	CCOEF		0.00	730.00				7.86				
Altern	nate Mark Inversion			UEPDC	MCOSF		0.00	0.00								
	AMI - Superframe Format  AMI - Extended SuperFrame Format			UEPDC	MCOPO	-	0.00	0.00			1					
Teleni	hone Number/Trunk Group Establisment Charges			OLI DO	WOO! O		0.00	0.00								<del></del>
	Telephone Number for 2-Way Trunk Group			UEPDC	UDTGX	0.00	0.00	0.00	İ			7.86				
	Telephone Number for 1-Way Outward Trunk Group			UEPDC	UDTGY	0.00		0.00				7.86				
	Telephone Number for 1-Way Inward Trunk Group Without DID			UEPDC	UDTGZ	0.00	0.00	0.00				7.86				
	DID Numbers for each Group of 20 DID Numbers			UEPDC	ND4	0.00	0.00	0.00				7.86				
	DID Numbers, Non- consecutive DID Numbers , Per Number			UEPDC	ND5	0.00	0.00	0.00				7.86				
-	Reserve Non-Consecutive DID Nos.			UEPDC	ND6	0.00	0.00	0.00				7.86				
Dedic	Reserve DID Numbers rated DS1 (Interoffice Channel Mileage) - FX/FCO for 4-Wire DS1	Digital	Loon	UEPDC	NDV	0.00	0.00	0.00	<del>                                     </del>		<b> </b>	7.86				<del> </del>
Dedic	Interoffice Channel Mileage - Fixed rate 0-8 miles (Facilities Termination)	Digital	СООР	UEPDC	1LNO1	96.04	105.52	98.46	23.09	20.49		7.86				
	Interoffice Channel Mileage - Additional rate per mile - 0-8 miles			UEPDC	1LNOA	0.23	0.00	0.00	23.09	20.49		7.00				
	Interoffice Channel Mileage - Fixed rate 9-25 miles (Facilities Termination)			UEPDC	1LNO2	0.00	0.00	0.00								
	Interoffice Channel Mileage - Additional rate per mile - 9-25 miles			UEPDC	1LNOB	0.45	0.00	0.00								
	Interoffice Channel Mileage - Fixed rate 25+ miles (Facilities Termination)			UEPDC	1LNO3	0.00	0.00	0.00								
	Interoffice Channel Mileage - Additional rate per mile - 25+ miles			UEPDC	1LNOC	0.45	0.00	0.00								
	Local Number Portability, per DS0 Activated Central Office Termininating Point			UEPDC UEPDC	LNPCP CTG	3.15 0.00	0.00	0.00	<del>                                     </del>		<b> </b>					<del> </del>
4-WIR	RE DS1 LOOP WITH CHANNELIZATION WITH PORT			OLFDO	010	0.00			<del>                                     </del>		<del>                                     </del>					<del>                                     </del>
	m is 1 DS1 Loop, 1 D4 Channel Bank, and up to 24 Feature Acti	vations			+ +	-										<u> </u>
	System can have up to 24 combinations of rates depending on			ber of ports used	1	1			1							
	DS1 Loop															
	4-Wire DS1 Loop - UNE Zone 1		1	UEPMG	USLDC	86.47	0.00	0.00								
	4-Wire DS1 Loop - UNE Zone 2		2	UEPMG	USLDC	114.10	0.00	0.00	ļ		ļ					<b>↓</b>
	4-Wire DS1 Loop - UNE Zone 3		ı 3	UEPMG	USLDC	297.76	0.00	0.00	1		1	l				1

ATECORY  RATE ELEMENTS    Minimum   Conce   BCS   USOC	UNBUNDL	ED NETWORK ELEMENTS - Kentucky												Attachi	ment: 2	Exhil	bit: B
ATEORY RATE ELEMENTS   Interference												Svc Order	Svc Order				
ATTEMPS   Part																	Charge -
ATE ELEMENTS													1				Manual Svo
Non-Fearing   Non-Fearing	CATEGORY	RATE FLEMENTS	Interi	Zone	BCS	USOC			RATES(\$)				,				
1st   Act   Doc 1st	CATEGORI	KATE EEEMENTO	m	20116	БОО	0000			KATEO(ψ)			per LSR	per LSR				Order vs.
Page   Page																	Electronic-
CEPNS   CASE														1st	Add'l	Disc 1st	Disc Add'l
CEPNS   CASE								Nonrec	urring	Nonrecurring	Disconnect			088	Pates(\$)		
21 DSQ Charmed Capacity 1 per 20 Sts							Rec					SOMEC	SOMAN			NAMOS	SOMAN
March   Common   Co		24 DSO Channel Capacity, 1 per DS1			LIEDMC	V/LIM24	111 16			11130	Addi	JOHILO		JONAN	JOWAN	JOHIAN	JOINAIN
St. Disc Channet Capacity Figer 4 DSSts   UCPRIG   VAMABE   44.44   0.00   0.00   7.76   1.14   1.																	<del>                                     </del>
140 SSC Channel Capacity - 1 per 8 DS15																	<del> </del>
102 DSS Channel Capacity - 1 per 8 DS1s																	<del>                                     </del>
240 DSC Charred Capacity - 1 per 10 DS1s																	<del>                                     </del>
265 DSC Channel Copacity - 1 per 12 DS1s																	t
S84 D83 Channel Capacity - 1 per 20 D81s							,										<del>                                     </del>
880 DS Channel Capacity - 1 per 2 DE1s																	<del> </del>
SPEC   SPEC   Charmed Capacity - 1 per 24 DS1s   UEPNAC   VLARST   2,867.84   0.00   0.00   7,86																	<del>                                     </del>
																	<del>                                     </del>
Non-Recurring Charges (RRC) Associated with 4-Wire DST Loop with Channelization with Port - Conversion Charge Based on a System																	<del>                                     </del>
A Minimum System configuration is One (1) DSI, One (1) DA Channel Bank, and Up To 24 DSD Ports with Feature Activations.	Non		h Chan						0.00				7.00				<del>                                     </del>
Multiples of this configuration functioning as one are considered Add' later the minimum system configuration is counted.   New Conversion (Currently Combined) in or without   UEPMG   USACA   0.00   94.30   4.24   7.86								Sterri				1					<del>                                     </del>
NRC - Correstor Currently Combined) with or without   UEPMG   USAC4   0.00   94.30   4.24   7.86																	<del> </del>
BallSouth Allowed Changes	With		dd i arte	r the m	inimum system con	riguration is	countea.										+
System Additions at End User Locations Where 4-Wire DS1 Loop with Channelization with Port Combination Currently Exists and New (Not Currently Combined) in all states, except in Density 2 and 1 of Top 8 MSA's					LIEDMO	110404	0.00	04.00	4.04				7.00				i
New (Not Currently Combined) in all states, except in Density Zone 1 of Top 3 MSA's   UEPMG   VMD4   0.00   718.89   469.86   149.83   17.77   7.86	-			L.,					4.24				7.86				<b></b>
1 DS/I/DA Channel Bank - Additionally Add NRC for each Port   UEPMG   VUMD4   0.00   718.89   469.86   149.83   17.77   7.86   Replorar & Zero Substitution   VUMD4   0.00   718.89   469.86   149.83   17.77   7.86   Replorar & Zero Substitution   VUMD4   0.00   730.00   730.00   7.86   Replorar & Zero Substitution   VUMD4   0.00   0.00   0.00   730.00   7.86   Replorar & Zero Subsequent Activity Only   UEPMG   CCOSF   0.00   0.00   0.00   730.00   7.86   Replorar & Zero Subsequent Activity Only   UEPMG   CCOSF   0.00   0.00   0.00   730.00   7.86   Replorar & Zero Subsequent Activity Only   UEPMG   CCOSF   0.00   0.00   0.00   7.86   Replorar & Zero Subsequent Activity Only   UEPMG   MCOSF   0.00   0.00   0.00   0.00   Replorar & Zero Subsequent Activity Only   Replorar & Zero Subsequent Activity Only   UEPMG   MCOSF   0.00   0.00   0.00   0.00   Replorar & Zero Subsequent Activity Only   UEPMG   MCOSF   0.00   0.00   0.00   0.00   0.00   Exchange Ports & Subsequent Activity Delta Subsequent Activity Only   UEPMG   MCOSF   0.00   0.00   0.00   0.00   0.00   Exercised Superframe Format   UEPMG   MCOSF   0.00   0.00   0.00   0.00   0.00   0.00   Exercised Superframe Format   UEPMG   MCOSF   0.00   0.00   0.00   0.00   0.00   Exercised Subsequent Activity Only   UEPMG   MCOSF   0.00   0.00   0.00   0.00   0.00   0.00   Exercised Subsequent Activity Delta Subsequent Activity D						ination Curre	ently Exists and	1									<b></b>
Suplar & Zero Substitution	New		1 of Top	8 MSA	's												<b></b>
Biplor 2 Zero Substitution																	i
Clear Channel Capability Format, superframe - Subsequent   UEPMG   CCOSF   0.00   0.00   73,000   7,86					UEPMG	VUMD4	0.00	718.89	469.86	149.83	17.77		7.86				<b></b>
Activity Only	Bipo																<b></b>
Clear Channel Capability Pormat - Extended Superframe -   UEPMG   CCOEF   0.00   0.00   730.00   730.00   7.86																	i
Subsequent Activity Only					UEPMG	CCOSF	0.00	0.00	730.00				7.86				l
Alternate Mark Inversion (AMI)																	i
Superframe Format					UEPMG	CCOEF	0.00	0.00	730.00				7.86				<u> </u>
Extended Superframe Format	Alter																1
Exchange Ports Associated with 4-Wire DS1 Loop with Channelization with Port																	1
Exchange Ports					UEPMG	MCOPO	0.00	0.00	0.00								[
Line Side Combination Channelized PBX Trunk Port - Business  Line Side Uniward Channelized PBX Trunk Port - Business  Line Side Inward Only Channelized PBX Trunk Port without DID  Line Side Inward Only Channelized PBX Trunk Port without DID  Line Side Inward Only Channelized PBX Trunk Port without DID  Line Side Inward Only Channelized PBX Trunk Port without DID  Line Side Inward Only Channelized PBX Trunk Port without DID  Line Side Inward Only Channelized DID Trunk Port  Line Side Inward Only Channelized DID Trunk Port  Line Side Inward Only Channelized DID Trunk Port  Line Side Inward Only Channelized DID Trunk Port  Line Side Inward Only Channelized DID Trunk Port  Line Side Inward Only Channelized DID Trunk Port  Line Side Inward Only Channelized DID Trunk Port  Line Side Inward Only Channelized DID Trunk Port  Line Side Inward Only Channelized DID Trunk Port  Line Side Inward Only Channelized DID Trunk Port  Line Side Inward Only Channelized DID Trunk Port  Line Side Inward Only Channelized DID Trunk Port  Line Side Inward Only Channelized DID Trunk Port  Line Side Inward Only Channelized DID Trunk Port  Line Side Inward Only Channelized DID Trunk Port  Line Side Inward Only Channelized DID Trunk Port  Line Side Inward Channelized DID Service  Line Side Inward Only Only Only Only Only Only Only Only			on with	Port													[
Line Side Outward Channelized PBX Trunk Port - Business	Exch	ange Ports															[
Line Side Outward Channelized PBX Trunk Port - Business																	ſ
Line Side Inward Only Channelized PBX Trunk Port without DID  2-Wire Trunk Side Unbundled Channelized DID Trunk Port  UEPPX  UEPDM  8.65  0.00  0.00  0.00  0.00  7.86  Feature Activations - Unbundled Loop Concentration  Feature (Service) Activation for each Line Side Port Terminated in D4 Bank  Feature (Service) Activation for each Line Side Port Terminated in D4 Bank  UEPPX  1PQWM  1		Line Side Combination Channelized PBX Trunk Port - Business			UEPPX	UEPCX	1.15	0.00	0.00	0.00	0.00		7.86				i
2-Wire Trunk Side Unbundled Channelized DID Trunk Port   UEPPX   UEPDM   8.65   0.00   0.00   0.00   0.00   0.00   7.86		Line Side Outward Channelized PBX Trunk Port - Business			UEPPX	UEPOX	1.15	0.00	0.00	0.00	0.00		7.86				
2-Wire Trunk Side Unbundled Channelized DID Trunk Port   UEPPX   UEPDM   8.65   0.00   0.00   0.00   0.00   0.00   7.86       Feature Activations - Unbundled Loop Concentration																	
Feature Activations - Unbundled Loop Concentration		Line Side Inward Only Channelized PBX Trunk Port without DID			UEPPX	UEP1X	1.15	0.00	0.00	0.00	0.00		7.86				i
Feature (Service) Activation for each Line Side Port Terminated in D4 Bank		2-Wire Trunk Side Unbundled Channelized DID Trunk Port			UEPPX	UEPDM	8.65	0.00	0.00	0.00	0.00		7.86				1
In D4 Bank   UEPPX   IPQWM   0.62   25.40   13.41   4.17   4.15   7.86	Featu	re Activations - Unbundled Loop Concentration															1
Feature (Service) Activation for each Trunk Side Port Terminated in D4 Bank		Feature (Service) Activation for each Line Side Port Terminated															
In D4 Bank		in D4 Bank			UEPPX	1PQWM	0.62	25.40	13.41	4.17	4.15		7.86				1
In D4 Bank		Feature (Service) Activation for each Trunk Side Port Terminated															
Telephone Number/ Group Establishment Charges for DID Service   UEPPX NDT 0.00 0.00 0.00 0.00   7.86   DID Trunk Termination (1 per Port)   UEPPX NDT 0.00 0.00 0.00   7.86   DID Numbers - groups of 20 - Valid all States   UEPPX ND5 0.00 0.00 0.00   7.86   DID Numbers - per number   UEPPX ND5 0.00 0.00 0.00   7.86   DID Numbers - per number   UEPPX ND5 0.00 0.00 0.00   7.86   DID Numbers - per number   UEPPX ND5 0.00 0.00 0.00   0.00   7.86   DID Numbers   UEPPX ND6 0.00 0.00 0.00   0.00   0.00   DID Numbers   UEPPX ND6   DID Numbers   UEPPX ND6 0.00 0.00   0.00   DID Numbers   UEPPX ND6   DID Numbers   UEPPX ND6   DID Numbers   UEPPX ND6   DID Numbers   UEPPX ND7 0.00 0.00   DID Numbers   UEPPX ND6   DID Numbers   UEPPX ND6   DID Numbers   UEPPX ND6   DID Numbers   UEPPX ND7 0.00 0.00   DID Numbers   UEPPX ND7 0.00 0.00   DID Numbers   UEPPX ND7 0.00 0.00   DID Numbers   UEPPX UEPPX UEPPX DID Numbers   UEPPX UEPPX 0.00 0.00 0.00   DID NUmbers   UEPPX UEPPX 0.00 0.00 0.00   DID NUmbers   UEPPX UEPPX 0.00 0.00 0.00   DID NUmbers   UEPPX UEPPX 0.00 0.00 0.00   DID NUmbers   UEPPX UEPPX 0.00 0.00 0.00   DID NUmbers   UEPPX 0.00 0.00 0.00   DID NUmbers   UEPPX 0.00 0.00 0.00   DID NUmbers   UEPPX 0.00 0.00 0.00   DID NUmbers   UEPPX 0.00 0.00 0.00   DID NUmbers   UEPPX 0.00 0.00 0.00   DID NUmbers   UEPPX 0.00 0.00 0.00   DID NUmbers   UEPPX 0.00 0.00 0.00   DID NUmbers   UEPPX 0.00 0.00 0.00   DID NUmbers   UEPPX 0.00 0.00 0.00   DID NUmbers   UEPPX 0.00 0.00 0.00   DID NUmbers   UEPPX 0.00 0.00 0.00   DID NUmbers   UEPPX 0.00 0.00 0.00   DID NUmbers   UEPPX 0.00 0.00 0.00   DID NUmbers					UEPPX	1PQWU	0.62	78.15	19.68	59.05	11.54		7.86		Ì		1
DID Trunk Termination (1 per Port)	Telep	hone Number/ Group Establishment Charges for DID Service															
DID Numbers - groups of 20 - Valid all States					UEPPX	NDT	0.00	0.00	0.00				7.86				
Non-Consecutive DID Numbers - per number												1					
Reserve Non-Consecutive DID Numbers																	
Reserve DID Numbers																	
Local Number Portability  [Local Number Portability - 1 per port   UEPPX LNPCP 3.15 0.00 0.00   0.00																	
Local Number Portability - 1 per port	Loca		1			İ								İ	İ		ſ
FEATURES - Vertical and Optional					UEPPX	LNPCP	3.15	0.00	0.00			İ	1	İ	İ		
Local Switching Features Offered with Line Side Ports Only All Features Available UEPPX UEPVF 0.00 0.00 0.00	FEAT					İ						İ	1	İ	İ		
All Features Available UEPPX UEPVF 0.00 0.00 0.00						İ	İ					İ	1	İ	İ		
					UEPPX	UEPVF	0.00	0.00	0.00			İ			İ		
, , , , , , , , , , , , , , , , , , ,	Mark		unbun	lled lor								İ	1		1		
These scenarios include:				1								İ	1		1		
BellSouth currently is developing the billing capability to mechanically bill the recurring and non-recurring Market Rates in this section except for nonrecurring charges for not currently combined in FL and NC. In the interim where BellSouth cannot			ally bill	the rec	urring and non-recu	rring Market	Rates in this s	ection except f	or nonrecurring	g charges for	not currently	combined in	FL and NC	. In the interi	m where Bells	South cannot	bill Market
Rates. BellSouth shall bill the rates in the Cost-Based section preceding in lieu of the Market Rates and reserves the right to true-up the billing difference.										J							
2. Unbundled port/loop combinations that are Currently Combined or Not Currently Combined in Zone 1 of the Top 8 MSAS in BellSouth's region for end users with 4 or more DS0 equivalent lines.										rs with 4 or mo	re DS0 equiva	lent lines					
The Top 8 MSAs in BellSouth's region are: FL (Orlando, Ft. Lauderdale, Miami); GA (Atlanta); LA (New Orleans); NC (Greensboro-Winston Salem-Highpoint/Charlotte-Gastonia-Rock Hill); TN (Nashville).													e).				<b></b>

LINID	IINDI E	D NETWORK ELEMENTO - Kanturalina															
UNB	UNDLE	D NETWORK ELEMENTS - Kentucky	1		T	1	ı					00			ment: 2	Exhib	
														Incremental	Incremental		Incremental
												Submitted			Charge -	Charge -	Charge -
CATE	GORY	RATE ELEMENTS	Interi	Zone	BCS	USOC			RATES(\$)			Elec	Manually		Manual Svc		Manual Svc
-			m		200	0000			5(4)			per LSR	per LSR	Order vs. Electronic-	Order vs. Electronic-	Order vs. Electronic-	Order vs. Electronic-
														1st	Add'l	Disc 1st	Disc Add'l
																DISC 1St	DISC Add I
							Rec		curring	Nonrecurring					Rates(\$)		
			<u></u>	<u>.                                    </u>	<u> </u>	L		First	Add'l	First	Add'l		SOMAN			SOMAN	SOMAN
		uth currently is developing the billing capability to mechanical BellSouth shall bill the rates in the Cost-Based section preceives								ng charges for	not currently o	combined in	FL and NC	. In the interi	m where Bell	South cannot	bill Market
-		BellSouth shall bill the rates in the Cost-Based section precedures arket Rate for unbundled ports includes all available features			tne Market Rates and	reserves tr	ne right to true-	up the billing	airrerence.	1				1	1		
-		ffice and Tandem Switching Usage and Common Transport Us			e Port section of the	is rate exhib	it shall apply to	all combinati	ons of loon/no	rt network eler	nents except	for UNF Coi	n Port/Loor	Combinatio	l ns which have	a flat rate us	age charge (l
	For No	t Currently Combined scenarios where Market Rates apply, th	e Nonre	curring	g charges are listed	in the First a	and Additional	NRC columns	for each Port U	JSOC. For Cur	rently Combin	ed scenario	s, the Nonre	ecurring char	ges are listed	in the NRC - (	Currently
		ned section. Additional NRCs may apply also and are categor									•		,	ū			•
	Non-R	ecurring Charges (NRC) Associated with 4-Wire DS1 Loop with	h Chanı	neliztio	n with Port - Conver			/stem									
		mum System configuration is One (1) DS1, One (1) D4 Channe															
		les of this configuration functioning as one are considered Ac		r the m	inimum system con	figuration is	counted.										
UNBL		CENTREX PORT/LOOP COMBINATIONS - COST BASED RATE		L		L	<u> </u>	l	l <u> </u>							<b></b>	
		t Based Rates are applied where BellSouth is required by FCC										F. 1. 11. 12				$\vdash$	
		ures shall apply to the Unbundled Port/Loop Combination - C Office and Tandem Switching Usage and Common Transport											oin Bort/Lo	on Combinat	ione	<b> </b>	
-	For Ge	eorgia, Kentucky, Louisiana, MIssissippi and Tennessee, the r	ecurrin	UNF	Port and Loop chard	es listed an	nly to Currently	Combined an	d Not Current	v Combined Co	mbos. The th	e first and	additional P	ort nonrecur	ing charges a	apply to Not C	urrently
		ned Combos for all states. In GA, KY, LA, MS and TN these no															
		ned Combos in all other states, the nonrecurring charges sha							.,		9 0900	o mantot re					·
		ket Rates for Unbundled Centrex Port/Loop Combination will															
	UNE-P	CENTREX - 1AESS - (Valid in AL,FL,GA,KY,LA,MS,&TN only	<u>')</u>			1											
		VG Loop/2-Wire Voice Grade Port (Centrex) Combo															
	UNE P	ort/Loop Combination Rates (Non-Design)															
		2-Wire VG Loop/2-Wire Voice Grade Port (Centrex) Port Combo -	-													1	
		Non-Design		1	UEP91		10.79									<b></b>	
		2-Wire VG Loop/2-Wire Voice Grade Port (Centrex)Port Combo - Non-Design		2	LIEDO4		45.50									1	
-		2-Wire VG Loop/2-Wire Voice Grade Port (Centrex)Port Combo -			UEP91		15.52					-				<b> </b>	
		Non-Design		3	UEP91		31.74									1	
	UNF P	ort/Loop Combination Rates (Design)	1	5	OLI 91		31.74										
	OILL!	2-Wire VG Loop/2-Wire Voice Grade Port (Centrex) Port Combo -															
		Design		1	UEP91		13.82									1	
		2-Wire VG Loop/2-Wire Voice Grade Port (Centrex)Port Combo -															
		Design		2	UEP91		18.60									<u> </u>	
		2-Wire VG Loop/2-Wire Voice Grade Port (Centrex)Port Combo -														1	
		Design		3	UEP91		34.37										
	UNE L	oop Rate		1	LIEDOA	115004	0.04						7.00			$\vdash$	
		2-Wire Voice Grade Loop (SL 1) - Zone 1 2-Wire Voice Grade Loop (SL 1) - Zone 2		2	UEP91 UEP91	UECS1 UECS1	9.64 14.37					-	7.86 7.86			<b> </b>	
		2-Wire Voice Grade Loop (SL 1) - Zone 2  2-Wire Voice Grade Loop (SL 1) - Zone 3		3	UEP91	UECS1	30.59						7.86				
1	+	2-Wire Voice Grade Loop (SL 2) - Zone 1	1	1	UEP91	UECS2	12.67						7.86			<del>                                     </del>	
	+	2-Wire Voice Grade Loop (SL 2) - Zone 2	1	2	UEP91	UECS2	17.45	1		1			7.86	1	1		
		2-Wire Voice Grade Loop (SL 2) - Zone 3	1	3	UEP91	UECS2	33.22						7.86			[	
	UNE P																
	All Sta	tes (Except North Carolina and Sout Carolina)															
		2-Wire Voice Grade Port (Centrex ) Basic Local Area	<u> </u>		UEP91	UEPYA	1.15	21.29	15.49	2.85	2.67		7.86	ļ	ļ	igsquare	
1		2-Wire Voice Grade Port (Centrex 800 termination)Basic Local	1		LIEBOA	LIEDVS								1	1	1 1	
-	-	Area  2-Wire Voice Grade Port (Centrex with Caller ID)1Basic Local	l	-	UEP91	UEPYB	1.15	21.29	15.49	2.85	2.67		7.86	<b> </b>	ļ	$\vdash$	
1		Area	1		UEP91	UEPYH	1.15	21.29	15.49	2.85	2.67		7.86	1	1	1	
-	+	2-Wire Voice Grade Port (Centrex from diff Serving Wire	<del>                                     </del>	<del>                                     </del>	OLI 01	OLI III	1.15	21.29	15.49	2.05	2.07	-	7.00	<del> </del>	<del> </del>	<del>                                     </del>	
		Center)2 Basic Local Area	1		UEP91	UEPYM	1.15	21.29	15.49	2.85	2.67		7.86	1	1	1 1	
	1	2-Wire Voice Grade Port, Diff Serving Wire Center - 800 Service	1				1				,,			İ	1		
1		Term - Basic Local Area			UEP91	UEPYZ	1.15	21.29	15.49	2.85	2.67		7.86			1 1	
		2-Wire Voice Grade Port terminated in on Megalink or equivalent															
		- Basic Local Area			UEP91	UEPY9	1.15	21.29	15.49	2.85	2.67		7.86				
1		2-Wire Voice Grade Port Terminated on 800 Service Term -	1											]	]	ı — ¬	
	4	Basic Local Area	ļ		UEP91	UEPY2	1.15	21.29	15.49	2.85	2.67		7.86	ļ	ļ		
	AL, KY	Y, LA, MS, & TN Only	<u> </u>	ļ	LIEBOA	LIEDC 1		21.5-		0.5-			7.86	ļ	ļ	<b>└─</b> ──	
	-	2-Wire Voice Grade Port (Centrex )	<b>!</b>	<u> </u>	UEP91	UEPQA	1.15	21.29	15.49	2.85	2.67		7.86	<b> </b>	<b> </b>	$\vdash$	
<del></del>	-	2-Wire Voice Grade Port (Centrex 800 termination)     2-Wire Voice Grade Port (Centrex with Caller ID)1	<del>                                     </del>	-	UEP91 UEP91	UEPQB UEPQH	1.15	21.29 21.29	15.49 15.49	2.85 2.85	2.67 2.67	-	7.86 7.86	<del>                                     </del>	<del>                                     </del>	├──┤	
		z-vviie voice Grade Port (Centrex with Caller ID)1	1		UEF91	טברעח	1.15	21.29	15.49	∠.85	2.67	1	7.86	1		1	

Version 2Q02: 07/11/02 Page 28 of 37

<u>JNBU</u>	NDLE!	D NETWORK ELEMENTS - Kentucky													ment: 2		bit: B
ATEGO	ORY	RATE ELEMENTS	Interi m	Zone	BCS	USOC			RATES(\$)				Svc Order Submitted Manually per LSR	Charge - Manual Svc Order vs. Electronic- 1st	Incremental Charge - Manual Svc Order vs. Electronic- Add'I	Incremental Charge - Manual Svc Order vs. Electronic- Disc 1st	Incremental Charge - Manual Svo Order vs. Electronic- Disc Add'l
							Rec	Nonrec		Nonrecurring					Rates(\$)		
							1100	First	Add'l	First	Add'l	SOMEC	SOMAN	SOMAN	SOMAN	SOMAN	SOMAN
		2-Wire Voice Grade Port (Centrex from diff Serving Wire Center)2			UEP91	UEPQM	1.15	21.29	15.49	2.85	2.67		7.86				
		2-Wire Voice Grade Port, Diff Serving Wire Center - 800 Service Term			UEP91	UEPQZ	1.15	21.29	15.49	2.85	2.67		7.86				
		2-Wire Voice Grade Port terminated in on Megalink or equivalent			UEP91	UEPQ9	1.15	21.29	15.49	2.85	2.67		7.86				
		2-Wire Voice Grade Port Terminated in on Nieganik of equivalent			UEP91	UEPQ2	1.15	21.29	15.49	2.85	2.67		7.86				
— h	Local S	Switching			OLI 01	OLI QZ	1.10	21.25	10.40	2.00	2.07		7.00				<del> </del>
		Centrex Intercom Funtionality, per port			UEP91	URECS	0.8873						7.86				1
		lumber Portability															
		Local Number Portability (1 per port)			UEP91	LNPCC	0.35										
	Feature	es															
		All Standard Features Offered, per port			UEP91	UEPVF	0.00						7.86				
		All Select Features Offered, per port			UEP91	UEPVS	0.00	405.66					7.86				
		All Centrex Control Features Offered, per port			UEP91	UEPVC	0.00				-		7.86				
	NARS				L	1											ļ
		Unbundled Network Access Register - Combination			UEP91	UARCX	0.00	0.00	0.00				7.86				
		Unbundled Network Access Register - Indial			UEP91	UAR1X	0.00	0.00	0.00				7.86				
		Unbundled Network Access Register - Outdial		<u> </u>	UEP91	UAROX	0.00	0.00	0.00				7.86				
		aneous Terminations															<u> </u>
		Trunk Side Trunk Side Terminations, each			UEP91	CENA6	10.51	92.18	15.82	52.16	5.30		7.86				
		ice Channel Mileage - 2-Wire			UEP91	CENAB	10.51	92.18	15.82	52.16	5.30		7.86				
	interon	Interoffice Channel Facilities Termination - Voice Grade			UEP91	M1GBC	29.11						7.86				
		Interoffice Channel mileage, per mile or fraction of mile			UEP91	M1GBM	0.01						7.86				
h	Feature	Activations (DS0) Centrex Loops on Channelized DS1 Service	e		OLI 31	WITODIVI	0.01						7.00				<del> </del>
		nnel Bank Feature Activations	Ĭ														
		Feature Activation on D-4 Channel Bank Centrex Loop Slot			UEP91	1PQWS	0.62						7.86				
		Feature Activation on D-4 Channel Bank FX line Side Loop Slot			UEP91	1PQW6	0.62						7.86				
		Feature Activation on D-4 Channel Bank FX Trunk Side Loop															
		Slot			UEP91	1PQW7	0.62						7.86				
		Feature Activation on D-4 Channel Bank Centrex Loop Slot -															
		Different Wire Center			UEP91	1PQWP	0.62						7.86				
		Francis Authoritis on B.4.Okana 15, 151, 151, 151, 151, 151	l		LIEDOA	400117											
		Feature Activation on D-4 Channel Bank Private Line Loop Slot	<b> </b>	<del>                                     </del>	UEP91	1PQWV	0.62			1			7.86		1		<del> </del>
		Feature Activation on D-4 Channel Bank Tjie Line/Trunk Loop Slot	l	1	UEP91	1PQWQ	0.62						7.86				
+		Feature Activation on D-4 Channel Bank WATS Loop Slot		<b>-</b>	UEP91	1PQWQ	0.62			1		1	7.86		1		<del>                                     </del>
- 1	Non-Re	curring Charges (NRC) Associated with UNE-P Centrex	1		02.01		0.02						7.50				<del>                                     </del>
		Conversion - Currently Combined Switch-As-Is with allowed															1
		changes, per port	l	1	UEP91	USAC2		0.102	0.102				7.86				
		Conversion of Existing Centrex Common Block			UEP91	USACN		18.95	8.32								
	-	New Centrex Standard Common Block			UEP91	M1ACS	0.00	669.80	78.32	111.05	13.27		7.86				
		New Centrex Customized Common Block			UEP91	M1ACC	0.00	669.80	78.32	111.05	13.27		7.86				
		Secondary Block, per Block			UEP91	M2CC1	0.00	78.32	78.32	13.27	13.27		7.86				1
		NAR Establishment Charge, Per Occasion			UEP91	URECA	0.00	72.75					7.86				ļ
		CENTREX - 5ESS (Valid in All States)	ļ			1											<b>↓</b>
		VG Loop/2-Wire Voice Grade Port (Centrex) Combo	<b> </b>	<del>                                     </del>		1				1					1		<del> </del>
	UNE PO	ort/Loop Combination Rates (Non-Design) 2-Wire VG Loop/2-Wire Voice Grade Port (Centrex) Port Combo -				+				1		1					<del>                                     </del>
		Non-Design		1	UEP95		10.79										
		2-Wire VG Loop/2-Wire Voice Grade Port (Centrex)Port Combo - Non-Design		2	UEP95		15.52										
		2-Wire VG Loop/2-Wire Voice Grade Port (Centrex)Port Combo - Non-Design		3	UEP95		31.74										
	UNE Po	ort/Loop Combination Rates (Design)															
		2-Wire VG Loop/2-Wire Voice Grade Port (Centrex) Port Combo - Design		1	UEP95		13.82										

<u>INBUNDLE</u>	D NETWORK ELEMENTS - Kentucky													nent: 2	Exhi	bit: B
ATEGORY	RATE ELEMENTS	Interi m	Zone	BCS	USOC			RATES(\$)				Svc Order Submitted Manually per LSR	Manual Svc Order vs. Electronic- 1st	Incremental Charge - Manual Svc Order vs. Electronic- Add'I	Incremental Charge - Manual Svc Order vs. Electronic- Disc 1st	Incrementa Charge - Manual Sv Order vs. Electronic Disc Add'
						Rec	Nonrec First		Nonrecurring	Disconnect Add'l	SOMEC	SOMAN	OSS SOMAN	Rates(\$) SOMAN	SOMAN	SOMAN
	2-Wire VG Loop/2-Wire Voice Grade Port (Centrex)Port Combo -		1				FIRST	Add'l	First	Addi	SOMEC	SUMAN	SUMAN	SUMAN	SUMAN	SUMAN
	Design  2-Wire VG Loop/2-Wire Voice Grade Port (Centrex)Port Combo  2-Wire VG Loop/2-Wire Voice Grade Port (Centrex)Port Combo		2	UEP95		18.60										<u> </u>
	Design		3	UEP95		34.37										
UNE Lo	oop Rate		Ť	02. 00		0										1
	2-Wire Voice Grade Loop (SL 1) - Zone 1		1	UEP95	UECS1	9.64						7.86				1
	2-Wire Voice Grade Loop (SL 1) - Zone 2		2	UEP95	UECS1	14.37						7.86				
	2-Wire Voice Grade Loop (SL 1) - Zone 3		3	UEP95	UECS1	30.59						7.86				
	2-Wire Voice Grade Loop (SL 2) - Zone 1		1	UEP95	UECS2	12.67						7.86				1
	2-Wire Voice Grade Loop (SL 2) - Zone 2		2	UEP95	UECS2	17.45						7.86				
	2-Wire Voice Grade Loop (SL 2) - Zone 3		3	UEP95	UECS2	33.22				-		7.86		_		
	ort Rate															
All Sta																
	2-Wire Voice Grade Port (Centrex ) Basic Local Area			UEP95	UEPYA	1.15	21.29	15.49	2.85	2.67		7.86				
	2-Wire Voice Grade Port (Centrex 800 termination)	ļ		UEP95	UEPYB	1.15	21.29	15.49	2.85	2.67	ļ	7.86				
	2-Wire Voice Grade Port (Centrex with Caller ID)1Basic Local Area			UEP95	UEPYH	1.15	21.29	15.49	2.85	2.67		7.86				
	2-Wire Voice Grade Port (Centrex from diff Serving Wire Center)2 Basic Local Area			UEP95	UEPYM	1.15	21.29	15.49	2.85	2.67		7.86				
	2-Wire Voice Grade Port, Diff Serving Wire Center - 800 Service Term - Basic Local Area			UEP95	UEPYZ	1.15	21.29	15.49	2.85	2.67		7.86				
	2-Wire Voice Grade Port terminated in on Megalink or equivalent - Basic Local Area			UEP95	UEPY9	1.15	21.29	15.49	2.85	2.67		7.86				
	2-Wire Voice Grade Port Terminated on 800 Service Term - Basic Local Area			UEP95	UEPY2	1.15	21.29	15.49	2.85	2.67		7.86				
AL, KY	, LA, MS, SC, & TN Only															1
	2-Wire Voice Grade Port (Centrex )			UEP95	UEPQA	1.15	21.29	15.49	2.85	2.67		7.86				
	2-Wire Voice Grade Port (Centrex 800 termination)			UEP95	UEPQB	1.15	21.29	15.49	2.85	2.67		7.86				
	2-Wire Voice Grade Port (Centrex with Caller ID)1			UEP95	UEPQH	1.15	21.29	15.49	2.85	2.67		7.86				
	2-Wire Voice Grade Port (Centrex from diff Serving Wire Center)2			UEP95	UEPQM	1.15	21.29	15.49	2.85	2.67		7.86				
	2-Wire Voice Grade Port, Diff Serving Wire Center - 800 Service Term			UEP95	UEPQZ	1.15	21.29	15.49	2.85	2.67		7.86				
	2-Wire Voice Grade Port terminated in on Megalink or equivalent			UEP95	UEPQ9	1.15	21.29	15.49	2.85	2.67		7.86				
	2-Wire Voice Grade Port Terminated on 800 Service Term			UEP95	UEPQ2	1.15	21.29	15.49	2.85	2.67		7.86				
Local S	Switching															
	Centrex Intercom Funtionality, per port			UEP95	URECS	0.8873						7.86				
Local I	Number Portability															
	Local Number Portability (1 per port)	ļ		UEP95	LNPCC	0.35					ļ					
Feature		<b> </b>	_	LIEDOS	LIED) (E	0.00			1		ļ	7.00	1			+
	All Standard Features Offered, per port All Select Features Offered, per port	l	-	UEP95 UEP95	UEPVF UEPVS	0.00	405.66		<del>                                     </del>		1	7.86 7.86				+
	All Centrex Control Features Offered, per port	<u> </u>	1	UEP95	UEPVS	0.00	405.66		-		1	7.86				+
NARS		1	1	OE1:30	OLF VO	0.00					1	1.00				+
INAKS	Unbundled Network Access Register - Combination			UEP95	UARCX	0.00	0.00	0.00			1	7.86				+
	Unbundled Network Access Register - Indial	1		UEP95	UAR1X	0.00	0.00	0.00			1	7.86				<del>                                     </del>
	Unbundled Network Access Register - Outdial	1		UEP95	UAROX	0.00	0.00	0.00				7.86				<b>†</b>
Miscel	laneous Terminations															
	Trunk Side															
	Trunk Side Terminations, each			UEP95	CEND6	10.51	92.18	15.82	52.16	5.30		7.86				
4-Wire	Digital (1.544 Megabits)															
	DS1 Circuit Terminations, each			UEP95	M1HD1	74.77	164.86	77.74	60.69	3.86		7.86				
	DS0 Channels Activated, each			UEP95	M1HDO	0.00	15.09					7.86				
Interof	ffice Channel Mileage - 2-Wire			ļ	1											
	Interoffice Channel Facilities Termination	ļ		UEP95	MIGBC	29.11					ļ	7.86				
1	Interoffice Channel mileage, per mile or fraction of mile	I	1	UEP95	MIGBM	0.01					1	7.86	1			<u> </u>
<del>-  </del>	e Activations (DS0) Centrex Loops on Channelized DS1 Service	-														

IINRI	INDI F	D NETWORK ELEMENTS - Kentucky												Attach	ment: 2	Evhil	oit: B
CIVE	, NULE	DIALI WORK ELLINER TO - Remucky										Svc Order	Svc Order	Incremental			
													Submitted		Charge -	Charge -	Charge -
			Interi									Elec	Manually	Manual Svc	Manual Svc		Manual Svc
CATE	GORY	RATE ELEMENTS	Interi	Zone	BCS	USOC			RATES(\$)			per LSR	per LSR	Order vs.	Order vs.	Order vs.	Order vs.
			m									por zork	po. 2011	Electronic-	Electronic-	Electronic-	Electronic-
														1st	Add'I	Disc 1st	Disc Add'l
																2.00 .00	Dioc maa i
							Rec	Nonrec		Nonrecurring					Rates(\$)		
	1				LIEDAE	100110		First	Add'l	First	Add'l	SOMEC	SOMAN	SOMAN	SOMAN	SOMAN	SOMAN
		Feature Activation on D-4 Channel Bank Centrex Loop Slot			UEP95	1PQWS	0.62						7.86				
		End and Additional Burk EV to a City Language			LIEDOF	400140	0.00						7.00				
		Feature Activation on D-4 Channel Bank FX line Side Loop Slot Feature Activation on D-4 Channel Bank FX Trunk Side Loop			UEP95	1PQW6	0.62						7.86				
		Slot			UEP95	1PQW7	0.62						7.86				
		Feature Activation on D-4 Channel Bank Centrex Loop Slot -		1	OLF 93	IFQW/	0.02					1	7.00				
		Different Wire Center			UEP95	1PQWP	0.62						7.86				
		Silicitati Tilio Contoi			02. 00		0.02						7.00				
		Feature Activation on D-4 Channel Bank Private Line Loop Slot			UEP95	1PQWV	0.62						7.86				
		Feature Activation on D-4 Channel Bank Tjie Line/Trunk Loop															
	<u> </u>	Slot			UEP95	1PQWQ	0.62			<u> </u>		<u></u>	7.86		<u> </u>		<u> </u>
		Feature Activation on D-4 Channel Bank WATS Loop Slot			UEP95	1PQWA	0.62						7.86				
	Non-R	ecurring Charges (NRC) Associated with UNE-P Centrex															
	1	NRC Conversion Currently Combined Switch-As-Is with allowed													]		<u> </u>
	ļ	changes, per port			UEP95	USAC2		0.102	0.102				7.86				
	ļ	Conversion of Existing Centrex Common Block, each			UEP95	USACN		18.95	8.32				7.86				
	ļ	New Centrex Standard Common Block			UEP95	M1ACS	0.00	669.80	78.32	111.05	13.27		7.86		ļ		ļ
		New Centrex Customized Common Block			UEP95	M1ACC	0.00	669.80	78.32	111.05	13.27		7.86				
		NAR Establishment Charge, Per Occasion			UEP95	URECA	0.00	72.75					7.86				
		CENTREX - DMS100 (Valid in All States)				+				-		1					
		VG Loop/2-Wire Voice Grade Port (Centrex) Combo ort/Loop Combination Rates (Non-Design)				-											
-	UNE P	2-Wire VG Loop/2-Wire Voice Grade Port (Centrex) Port Combo -				+											
		Non-Design		1	UEP9D		10.79										
		2-Wire VG Loop/2-Wire Voice Grade Port (Centrex)Port Combo -		i i	OLI OD		10.70										
		Non-Design		2	UEP9D		15.52										
		2-Wire VG Loop/2-Wire Voice Grade Port (Centrex)Port Combo -			02.02	1	10.02										
		Non-Design		3	UEP9D		31.74										
	UNE P	ort/Loop Combination Rates (Design)															
		2-Wire VG Loop/2-Wire Voice Grade Port (Centrex) Port Combo -															
		Design		1	UEP9D		13.82										
		2-Wire VG Loop/2-Wire Voice Grade Port (Centrex)Port Combo -															
		Design		2	UEP9D		18.60										
		2-Wire VG Loop/2-Wire Voice Grade Port (Centrex)Port Combo -															
		Design		3	UEP9D		34.37										
	UNE L	oop Rate			LIEDAD	LIEGG!											
	<del> </del>	2-Wire Voice Grade Loop (SL 1) - Zone 1		1	UEP9D	UECS1	9.64						7.86				
$\vdash$	1	2-Wire Voice Grade Loop (SL 1) - Zone 2			UEP9D	UECS1 UECS1	14.37 30.59			<del>                                     </del>			7.86		-		<b></b>
<b>-</b>	1	2-Wire Voice Grade Loop (SL 1) - Zone 3 2-Wire Voice Grade Loop (SL 2) - Zone 1		3	UEP9D UEP9D	UECS1	30.59 12.67			<del>                                     </del>		-	7.86 7.86		-		-
<b>—</b>	1	2-Wire Voice Grade Loop (SL 2) - Zone 1 2-Wire Voice Grade Loop (SL 2) - Zone 2		2	UEP9D UEP9D	UECS2	12.67					1	7.86		1		<del>                                     </del>
<b> </b>	<del>                                     </del>	2-Wire Voice Grade Loop (SL 2) - Zone 2  2-Wire Voice Grade Loop (SL 2) - Zone 3		3	UEP9D	UECS2	33.22					<b> </b>	7.86		<b> </b>		<del>                                     </del>
<b> </b>	UNF P	ort Rate		-	OL: 3D	JL002	35.22					<b> </b>	7.00		<b> </b>		<del>                                     </del>
		TATES				+											
	1	2-Wire Voice Grade Port (Centrex ) Basic Local Area			UEP9D	UEPYA	1.15	21,29	15.49	2.85	2.67		7.86		1		
	1	2-Wire Voice Grade Port (Centrex 800 termination)Basic Local			- "	1	5	220	.0.10	2.30	2.57				1		
	1	Area			UEP9D	UEPYB	1.15	21.29	15.49	2.85	2.67		7.86		1		
		2-Wire Voice Grade Port (Centrex / EBS-PSET)3Basic Local					_		-			Ì					
	<u> </u>	Area		L	UEP9D	UEPYC	1.15	21.29	15.49	2.85	2.67	<u></u>	7.86		<u></u>		<u> </u>
		2-Wire Voice Grade Port (Centrex / EBS-M5009)3Basic Local												_		_	
		Area			UEP9D	UEPYD	1.15	21.29	15.49	2.85	2.67		7.86				
	1	2-Wire Voice Grade Port (Centrex / EBS-M5209))3 Basic Local													]		
	1	Area			UEP9D	UEPYE	1.15	21.29	15.49	2.85	2.67		7.86				
	1	2-Wire Voice Grade Port (Centrex / EBS-M5112))3 Basic Local			l	[									1		
	<b> </b>	Area			UEP9D	UEPYF	1.15	21.29	15.49	2.85	2.67	ļ	7.86				
1	1	2-Wire Voice Grade Port (Centrex / EBS-M5312))3Basic Local			LIEDOD	LIEDVO		04.00	45.0		0.00		7.00		1		
<u> </u>	<del> </del>	Area  2-Wire Voice Grade Port (Centrex / EBS-M5008))3 Basic Local			UEP9D	UEPYG	1.15	21.29	15.49	2.85	2.67	<u> </u>	7.86		<b> </b>		<b> </b>
	1			1	UEP9D	UEPYT	4 45	04.00	15.49	2.85	2.67		7.86		Ì		
L	1	Area		<u> </u>	OLFAD	UEFTI	1.15	21.29	15.49	∠.ช5	2.07	1	7.86		I		l

UNBUNDLE	D NETWORK ELEMENTS - Kentucky												Attachi	ment: 2	Exhil	bit: B
CATEGORY	RATE ELEMENTS	Interi m	Zone	BCS	usoc			RATES(\$)			Svc Order Submitted Elec per LSR		Incremental			
						Rec	Nonred First	urring Add'l	Nonrecurring First	Disconnect Add'l	SOMEC	SOMAN	OSS SOMAN	Rates(\$) SOMAN	SOMAN	SOMAN
	2-Wire Voice Grade Port (Centrex / EBS-M5208))3 Basic Local						FIISL	Auu i	FIISL	Addi	SOWIEC	SOWAN	SOWAN	SOWAN	SOWAN	SOWAN
	Area			UEP9D	UEPYU	1.15	21.29	15.49	2.85	2.67		7.86				
	2-Wire Voice Grade Port (Centrex / EBS-M5216))3 Basic Local Area			UEP9D	UEPYV	1.15	21.29	15.49	2.85	2.67		7.86				
	2-Wire Voice Grade Port (Centrex / EBS-M5316))3 Basic Local			-												
	Area  2-Wire Voice Grade Port (Centrex with Caller ID) Basic Local			UEP9D	UEPY3	1.15	21.29	15.49	2.85	2.67		7.86				<del> </del>
	Area			UEP9D	UEPYH	1.15	21.29	15.49	2.85	2.67		7.86				
	2-Wire Voice Grade Port (Centrex/Caller ID/Msg Wtg Lamp			LIEDOD	UEPYW	4.45	04.00	45.40	0.05	0.07		7.86				
	Indication))3 Basic Local Area 2-Wire Voice Grade Port (Centrex/Msg Wtg Lamp Indication))3			UEP9D	UEPYW	1.15	21.29	15.49	2.85	2.67		7.86				
	Basic Local Area			UEP9D	UEPYJ	1.15	21.29	15.49	2.85	2.67		7.86				
	2-Wire Voice Grade Port (Centrex from diff Serving Wire Center) 2 Basic Local Area			UEP9D	UEPYM	1.15	21.29	15.49	2.85	2.67		7.86				
	2-Wire Voice Grade Port (Centrex/differ SWC /EBS-PSET)2, 3															
	Basic Local Area  2-Wire Voice Grade Port (Centrex/differ SWC /EBS-M5009)2, 3			UEP9D	UEPYO	1.15	21.29	15.49	2.85	2.67		7.86				
	Basic Local Area			UEP9D	UEPYP	1.15	21.29	15.49	2.85	2.67		7.86				
	2-Wire Voice Grade Port (Centrex/differ SWC /EBS-5209)2, 3 Basic Local Area			UEP9D	UEPYQ	4.45	21.29	15.49	2.85	2.67		7.86				
	2-Wire Voice Grade Port (Centrex/differ SWC /EBS-M5112)2, 3			UEP9D	UEPYQ	1.15	21.29	15.49	2.85	2.07		7.86				
	Basic Local Area			UEP9D	UEPYR	1.15	21.29	15.49	2.85	2.67		7.86				
	2-Wire Voice Grade Port (Centrex/differ SWC /EBS-M5312)2, 3 Basic Local Area			UEP9D	UEPYS	1.15	21.29	15.49	2.85	2.67		7.86				
	2-Wire Voice Grade Port (Centrex/differ SWC /EBS-M5008)2, 3															
	Basic Local Area  2-Wire Voice Grade Port (Centrex/differ SWC /EBS-M5208)2, 3			UEP9D	UEPY4	1.15	21.29	15.49	2.85	2.67		7.86				
	Basic Local Area			UEP9D	UEPY5	1.15	21.29	15.49	2.85	2.67		7.86				
	2-Wire Voice Grade Port (Centrex/differ SWC /EBS-M5216)2, 3 Basic Local Area			UEP9D	UEPY6	1.15	21.29	15.49	2.85	2.67		7.86				
	2-Wire Voice Grade Port (Centrex/differ SWC /EBS-M5316)2, 3			OEF9D	UEP16	1.15	21.29	15.49	2.00	2.07		7.00				
	Basic Local Area			UEP9D	UEPY7	1.15	21.29	15.49	2.85	2.67		7.86				
	2-Wire Voice Grade Port, Diff Serving Wire Center - 800 Service Term			UEP9D	UEPYZ	1.15	21.29	15.49	2.85	2.67		7.86				
	2-Wire Voice Grade Port terminated in on Megalink or equivalent				1											
	Basic Local Area  2-Wire Voice Grade Port Terminated on 800 Service Term Basic			UEP9D	UEPY9	1.15	21.29	15.49	2.85	2.67		7.86				
	Local Area			UEP9D	UEPY2	1.15	21.29	15.49	2.85	2.67		7.86				
AL, KY	7, LA, MS, SC, & TN Only 2-Wire Voice Grade Port (Centrex)			UEP9D	UEPQA	1.15	21.29	15.49	2.85	2.67		7.86 7.86				
	2-Wire Voice Grade Port (Centrex)  2-Wire Voice Grade Port (Centrex 800 termination)			UEP9D	UEPQB	1.15	21.29	15.49	2.85	2.67		7.86				
	2-Wire Voice Grade Port (Centrex / EBS-PSET)3			UEP9D	UEPQC	1.15	21.29	15.49	2.85	2.67		7.86				
	2-Wire Voice Grade Port (Centrex / EBS-M5009)3			UEP9D	UEPQD	1.15	21.29	15.49	2.85	2.67		7.86				
	2-Wire Voice Grade Port (Centrex / EBS-M5209)3			UEP9D	UEPQE	1.15	21.29	15.49	2.85	2.67		7.86				
	2-Wire Voice Grade Port (Centrex / EBS-M5112)3			UEP9D	UEPQF	1.15	21.29	15.49	2.85	2.67		7.86				
	2-Wire Voice Grade Port (Centrex / EBS-M5312)3			UEP9D	UEPQG	1.15	21.29	15.49	2.85	2.67		7.86				
	2-Wire Voice Grade Port (Centrex / EBS-M5008)3			UEP9D	UEPQT	1.15	21.29	15.49	2.85	2.67		7.86				<b></b>
	2-Wire Voice Grade Port (Centrex / EBS-M5208)3	<b> </b>	<b> </b>	UEP9D	UEPQU	1.15	21.29	15.49	2.85	2.67 2.67		7.86 7.86	<del> </del>	ļ		<del>                                     </del>
$\vdash$	2-Wire Voice Grade Port (Centrex / EBS-M5216)3 2-Wire Voice Grade Port (Centrex / EBS-M5316)3	<del>                                     </del>	<del>                                     </del>	UEP9D UEP9D	UEPQV UEPQ3	1.15 1.15	21.29 21.29	15.49 15.49	2.85 2.85	2.67		7.86	-			<del> </del>
<del>                                     </del>	2-Wire Voice Grade Port (Centrex / EBS-M5316)3  2-Wire Voice Grade Port (Centrex with Caller ID)	<del>                                     </del>		UEP9D	UEPQ3	1.15	21.29	15.49	2.85	2.67		7.86				<del> </del>
	2-Wire Voice Grade Port (Centrex With Carler ID)  2-Wire Voice Grade Port (Centrex/Caller ID/Msg Wtg Lamp			021 00	JE1 (411	1.13	21.23	15.45	2.00	2.07		7.00				
	Indication)3	L		UEP9D	UEPQW	1.15	21.29	15.49	2.85	2.67	<u> </u>	7.86	<u> </u>			<u> </u>
	2-Wire Voice Grade Port (Centrex/Msg Wtg Lamp Indication)3			UEP9D	UEPQJ	1.15	21.29	15.49	2.85	2.67		7.86				
	2-Wire Voice Grade Port (Centrex from diff Serving Wire Center)			115000	UEDC:	=										
<b></b>	2 2-Wire Voice Grade Port (Centrex/differ SWC /EBS-PSET)2, 3		1	UEP9D UEP9D	UEPQM UEPQO	1.15 1.15	21.29 21.29	15.49 15.49	2.85 2.85	2.67 2.67	-	7.86 7.86				
	2 TYNG VOICE CHADE I OIT (CERTIENUME CWO/LDG-FSE1)2, 3			0L1 9D		1.13	21.29	13.49	2.00		<b>†</b>	7.00				
	2-Wire Voice Grade Port (Centrex/differ SWC /EBS-M5009)2, 3			UEP9D	UEPQP	1.15	21.29	15.49	2.85	2.67	I	7.86				

UNBUNDLE	ED NETWORK ELEMENTS - Kentucky												Attachr	nent: 2	Exhi	bit: B
CATEGORY	RATE ELEMENTS	Interi m	Zone	BCS	USOC			RATES(\$)				Svc Order Submitted Manually per LSR	Incremental Charge - Manual Svc Order vs. Electronic- 1st	Incremental Charge - Manual Svc Order vs. Electronic- Add'I	Incremental Charge - Manual Svc Order vs. Electronic- Disc 1st	Incrementa Charge - Manual Svo Order vs. Electronic- Disc Add'l
						Rec	Nonrec		Nonrecurring					Rates(\$)		
							First	Add'l	First	Add'l	SOMEC		SOMAN	SOMAN	SOMAN	SOMAN
	2-Wire Voice Grade Port (Centrex/differ SWC /EBS-5209)2, 3			UEP9D	UEPQQ	1.15	21.29	15.49	2.85	2.67		7.86				_
	2-Wire Voice Grade Port (Centrex/differ SWC /EBS-M5112)2, 3			UEP9D	UEPQR	1.15	21.29	15.49	2.85	2.67		7.86				
	2-Wire Voice Grade Port (Centrex/differ SWC /EBS-M5312)2, 3			UEP9D	UEPQS	1.15	21.29	15.49	2.85	2.67		7.86				
	2-Wire Voice Grade Port (Centrex/differ SWC /EBS-M5008)2, 3			UEP9D	UEPQ4	1.15	21.29	15.49	2.85	2.67		7.86				
	2-Wire Voice Grade Port (Centrex/differ SWC /EBS-M5208)2, 3			UEP9D	UEPQ5	1.15	21.29	15.49	2.85	2.67		7.86				
	2-Wire Voice Grade Port (Centrex/differ SWC /EBS-M5216)2, 3			UEP9D	UEPQ6	1.15	21.29	15.49	2.85	2.67		7.86				
	2-Wire Voice Grade Port (Centrex/differ SWC /EBS-M5316)2, 3			UEP9D	UEPQ7	1.15	21.29	15.49	2.85	2.67		7.86				
	2-Wire Voice Grade Port, Diff Serving Wire Center - 800 Service Term			UEP9D	UEPQZ	1.15	21.29	15.49	2.85	2.67		7.86				
	2-Wire Voice Grade Port terminated in on Megalink or equivalent			UEP9D	UEPQ9	1.15	21.29	15.49	2.85	2.67		7.86				
+	2-Wire Voice Grade Port Terminated in on Megalink of equivalent			UEP9D	UEPQ9	1.15	21.29	15.49	2.85	2.67		7.86				1
Local	Switching															
	Centrex Intercom Funtionality, per port			UEP9D	URECS	0.8873						7.86				
Local	Number Portability															
	Local Number Portability (1 per port)			UEP9D	LNPCC	0.35										
Featu				LIEDOD	UEPVF	0.00						7.00				ļ
	All Standard Features Offered, per port  All Select Features Offered, per port			UEP9D UEP9D	UEPVF	0.00	405.66				1	7.86 7.86				
	All Centrex Control Features Offered, per port			UEP9D	UEPVS	0.00	405.66		1		1	7.86				
NARS				OLI SB	OLI VO	0.00						7.00				
	Unbundled Network Access Register - Combination			UEP9D	UARCX	0.00	0.00	0.00				7.86				
	Unbundled Network Access Register - Inward			UEP9D	UAR1X	0.00	0.00	0.00				7.86				
	Unbundled Network Access Register - Outdial			UEP9D	UAROX	0.00	0.00	0.00				7.86				
	ellaneous Terminations															
2-Wire	e Trunk Side Trunk Side Terminations, each			UEP9D	CEND6	10.51	92.18	15.82	52.16	5.30		7.86				<u> </u>
4-Wire	e Digital (1.544 Megabits)			UEP9D	CENDO	10.51	92.10	15.62	52.16	5.30		7.00				
7 11	DS1 Circuit Terminations, each			UEP9D	M1HD1	74.77	164.86	77.74	60.69	3.86		7.86				<del>                                     </del>
	DS0 Channels Activiated per Channel			UEP9D	M1HDO	0.00	15.09					7.86				
Intero	ffice Channel Mileage - 2-Wire															
	Interoffice Channel Facilities Termination			UEP9D	MIGBC	29.11						7.86				
	Interoffice Channel mileage, per mile or fraction of mile			UEP9D	MIGBM	0.01						7.86				
	re Activations (DS0) Centrex Loops on Channelized DS1 Service	е			-											<b></b>
D4 Ch	Feature Activations Feature Activation on D-4 Channel Bank Centrex Loop Slot			UEP9D	1PQWS	0.62						7.86				
	Feature Activation on D-4 Channel Bank FX line Side Loop Slot			UEP9D	1PQW6	0.62						7.86				
+	Feature Activation on D-4 Channel Bank FX Trunk Side Loop			OLF3D	IFQWO	0.02						7.00				
	Slot Feature Activation on D-4 Channel Bank Centrex Loop Slot -			UEP9D	1PQW7	0.62						7.86				
	Different Wire Center			UEP9D	1PQWP	0.62						7.86				<u> </u>
	Feature Activation on D-4 Channel Bank Private Line Loop Slot Feature Activation on D-4 Channel Bank Tije Line/Trunk Loop			UEP9D	1PQWV	0.62						7.86				
1	Slot		ĺ	UEP9D	1PQWQ	0.62						7.86				
	Feature Activation on D-4 Channel Bank WATS Loop Slot			UEP9D	1PQWQ	0.62			<del>                                     </del>		<b> </b>	7.86				<del>                                     </del>
Non-F	Recurring Charges (NRC) Associated with UNE-P Centrex				1	3.32						7.00				
	NRC Conversion Currently Combined Switch-As-Is with allowed changes, per port			UEP9D	USAC2		0.102	0.102				7.86				
	Conversion of existing Centrex Common Block, each			UEP9D	USACN		18.95	8.32				7.86				
	New Centrex Standard Common Block			UEP9D	M1ACS	0.00	669.80	78.32	111.05	13.27		7.86				
	New Centrex Customized Common Block			UEP9D	M1ACC	0.00	669.80	78.32	111.05	13.27		7.86				

JNBUNDL	ED NETWORK ELEMENTS - Kentucky			1							,			nent: 2		ibit: B
CATEGORY	RATE ELEMENTS	Interi m	Zone	BCS	USOC			RATES(\$)				Svc Order Submitted Manually per LSR	Charge -	Incremental Charge - Manual Svc Order vs. Electronic- Add'I	Incremental Charge - Manual Svc Order vs. Electronic- Disc 1st	Charge -
						Rec	Nonred	curring	Nonrecurring	Disconnect				Rates(\$)		
							First	Add'l	First	Add'l	SOMEC		SOMAN	SOMAN	SOMAN	SOMAN
	NAR Establishment Charge, Per Occasion			UEP9D	URECA	0.00	72.75					7.86				
	-P CENTREX - EWSD (Valid in AL, FL, KY, LA, MS & TN)															
	re VG Loop/2-Wire Voice Grade Port (Centrex) Combo															
UNE	Port/Loop Combination Rates (Non-Design)		1													
	2-Wire VG Loop/2-Wire Voice Grade Port (Centrex) Port Combo Non-Design		1	UEP9E		10.79										
	2-Wire VG Loop/2-Wire Voice Grade Port (Centrex)Port Combo - Non-Design		2	UEP9E		15.52										
	2-Wire VG Loop/2-Wire Voice Grade Port (Centrex)Port Combo - Non-Design		3	UEP9E		31.74										
UNE	Port/Loop Combination Rates (Design)															
	2-Wire VG Loop/2-Wire Voice Grade Port (Centrex) Port Combo Design		1	UEP9E		13.82										
	2-Wire VG Loop/2-Wire Voice Grade Port (Centrex)Port Combo - Design		2	UEP9E		18.60										
	2-Wire VG Loop/2-Wire Voice Grade Port (Centrex)Port Combo - Design		3	UEP9E		34.37										
UNE	Loop Rate															
	2-Wire Voice Grade Loop (SL 1) - Zone 1		1	UEP9E	UECS1	9.64						7.86				1
	2-Wire Voice Grade Loop (SL 1) - Zone 2		2	UEP9E	UECS1	14.37						7.86				
	2-Wire Voice Grade Loop (SL 1) - Zone 3		3	UEP9E	UECS1	30.59						7.86				
	2-Wire Voice Grade Loop (SL 2) - Zone 1		1	UEP9E	UECS2	12.67						7.86				
	2-Wire Voice Grade Loop (SL 2) - Zone 2		3	UEP9E UEP9E	UECS2 UECS2	17.45 33.22			-			7.86 7.86				+
LINE	2-Wire Voice Grade Loop (SL 2) - Zone 3		3	UEF9E	UEUSZ	33.22						7.00				+
	FL, KY, LA, MS, & TN only		1		-											+
,, .	2-Wire Voice Grade Port (Centrex ) Basic Local Area			UEP9E	UEPYA	1.15	21.29	15.49	2.85	2.67		7.86				1
	2-Wire Voice Grade Port (Centrex 800 termination)Basic Local Area			UEP9E	UEPYB	1.15	21.29	15.49	2.85	2.67		7.86				
	2-Wire Voice Grade Port (Centrex with Caller ID)1Basic Local Area			UEP9E	UEPYH	1.15	21.29	15.49	2.85	2.67		7.86				
	2-Wire Voice Grade Port (Centrex from diff Serving Wire Center)2 Basic Local Area			UEP9E	UEPYM	1.15	21.29	15.49	2.85	2.67		7.86				
	2-Wire Voice Grade Port, Diff Serving Wire Center - 800 Service Term - Basic Local Area			UEP9E	UEPYZ	1.15	21.29	15.49	2.85	2.67		7.86				1
	Wire Voice Grade Port terminated in on Megalink or equivalent     Basic Local Area			UEP9E	UEPY9	1.15	21.29	15.49	2.85	2.67		7.86				
	2-Wire Voice Grade Port Terminated on 800 Service Term - Basic Local Area			UEP9E	UEPY2	1.15	21.29	15.49	2.85	2.67		7.86				+
AL. I	KY, LA, MS, & TN Only	1			J2. 12	1.10	21.23	10.49	2.00	2.01		7.00				<del>                                     </del>
	2-Wire Voice Grade Port (Centrex )			UEP9E	UEPQA	1.15	21.29	15.49	2.85	2.67		7.86				†
	2-Wire Voice Grade Port (Centrex 800 termination)			UEP9E	UEPQB	1.15	21.29	15.49	2.85	2.67		7.86				1
	2-Wire Voice Grade Port (Centrex with Caller ID)1			UEP9E	UEPQH	1.15	21.29	15.49	2.85	2.67		7.86				
	2-Wire Voice Grade Port (Centrex from diff Serving Wire Center)2			UEP9E	UEPQM	1.15	21.29	15.49	2.85	2.67		7.86				
	2-Wire Voice Grade Port, Diff Serving Wire Center - 800 Service Term			UEP9E	UEPQZ	1.15	21.29	15.49	2.85	2.67		7.86				
	2-Wire Voice Grade Port terminated in on Megalink or equivalent			UEP9E	UEPQ9	1.15	21.29	15.49	2.85	2.67		7.86				
	2-Wire Voice Grade Port Terminated on 800 Service Term			UEP9E	UEPQ2	1.15	21.29	15.49	2.85	2.67		7.86				
Loca	al Switching															
	Centrex Intercom Funtionality, per port	<u> </u>		UEP9E	URECS	0.8873					ļ	7.86				
Loca	al Number Portability	ļ		LIEDOE	LNDCC	2.05					ļ					1
F	Local Number Portability (1 per port)	<u> </u>	1	UEP9E	LNPCC	0.35						7.86				
Feat		<del>                                     </del>		UEP9E	UEPVF	0.00			<u> </u>		<del>                                     </del>	7.86				
-+	All Standard Features Offered, per port  All Select Features Offered, per port	1	1	UEP9E UEP9E	UEPVF	0.00	405.66				1	7.86				+
	All Centrex Control Features Offered, per port	1	1	UEP9E	UEPVS	0.00	403.00		-		<b> </b>	7.86				+

UNBUNDI	_ED NETWORK	ELEMENTS - Kentucky													ment: 2		bit: B
CATEGORY		RATE ELEMENTS	Interi m	Zone	BCS	USOC			RATES(\$)				Svc Order Submitted Manually per LSR	Charge - Manual Svc Order vs. Electronic- 1st	Charge - Manual Svc Order vs. Electronic- Add'I	Incremental Charge - Manual Svc Order vs. Electronic- Disc 1st	Charge -
							Rec	Nonrec		Nonrecurring					Rates(\$)		
								First	Add'l	First	Add'l	SOMEC	SOMAN	SOMAN	SOMAN	SOMAN	SOMAN
		ork Access Register - Combination			UEP9E	UARCX	0.00	0.00	0.00								
		ork Access Register - Indial			UEP9E	UAR1X	0.00	0.00	0.00								
		ork Access Register - Outdial			UEP9E	UAROX	0.00	0.00	0.00								
	cellaneous Termina	tions															
2-W	ire Trunk Side																
	Trunk Side Term				UEP9E	CEND6	10.51	92.18	15.82	52.16	5.30		7.86				
4-W	ire Digital (1.544 Me				LIEDAE			10100		20.00			=				
	DS1 Circuit Term			<u> </u>	UEP9E	M1HD1	74.77	164.86	77.74	60.69	3.86		7.86				
		tivated Per Channel			UEP9E	M1HDO	0.00	15.09					7.86				
inte	roffice Channel Mile				LIEDOE	MICDO	20.44						7.00				
		nel Facilities Termination	├	<del>                                     </del>	UEP9E UEP9E	MIGBC MIGBM	29.11 0.01					<del>                                     </del>	7.86 7.86		-		<del>                                     </del>
Ecol		nel mileage, per mile or fraction of mile  60) Centrex Loops on Channelized DS1 Servio	<u> </u>	<del>                                     </del>	OLFSE	IVIIGDIVI	0.01					<del>                                     </del>	7.86		-		<del>                                     </del>
	Channel Bank Featu		,e	-		+				+				-	-		<del> </del>
D4 (		n on D-4 Channel Bank Centrex Loop Slot	<del>                                     </del>		UEP9E	1PQWS	0.62			+		}	7.86	1	1		+
	i cature Activatio	II OII D-4 CHAIIIIEI DAIIK CEIRIEX LOOP SIOI	<del>                                     </del>		OLFBL	IFUVVO	0.62			1		1	7.00	1	1		<del>                                     </del>
	Feature Activation	n on D-4 Channel Bank FX line Side Loop Slot	1		UEP9E	1PQW6	0.62						7.86		1		
		n on D-4 Channel Bank FX Trunk Side Loop			OLI OL	11 00000	0.02						7.00				1
	Slot	ii oii b i oilainioi baint i x ii aint olao boop			UEP9E	1PQW7	0.62						7.86				
		n on D-4 Channel Bank Centrex Loop Slot -															
	Different Wire Co				UEP9E	1PQWP	0.62						7.86				
					<u> </u>												
	Feature Activation	n on D-4 Channel Bank Private Line Loop Slot			UEP9E	1PQWV	0.62						7.86				
	Feature Activation	n on D-4 Channel Bank Tjie Line/Trunk Loop															1
	Slot				UEP9E	1PQWQ	0.62						7.86				
	Feature Activation	n on D-4 Channel Bank WATS Loop Slot			UEP9E	1PQWA	0.62						7.86				
Non	-Recurring Charges	(NRC) Associated with UNE-P Centrex															
	NRC Conversion	Currently Combined Switch-As-Is with allowed															
	changes, per po				UEP9E	USAC2		0.102	0.102				7.86				
		sisting Centrex Common Block, each			UEP9E	USACN		18.95	8.32								
		ndard Common Block			UEP9E	M1ACS	0.00	669.80	78.32		13.27		7.86				
		stomized Common Block			UEP9E	M1ACC	0.00	669.80	78.32	111.05	13.27		7.86				
		ent Charge, Per Occasion			UEP9E	URECA	0.00	72.75					7.86				
		O - Valid in AL, KY, LA, MS, & TN)															1
		Voice Grade Port (Centrex) Combo															
UNE		ation Rates (Non-Design)		<u> </u>													
		2-Wire Voice Grade Port (Centrex) Port Combo	1				40.00										
	Non-Design	2 Wire Voice Crade Bort (Castras) Bart Castra	<b> </b>	1	UEP93	1	10.79			1				1	<del> </del>		<del>                                     </del>
		2-Wire Voice Grade Port (Centrex)Port Combo -	1	0	LIEDOS		45 50						1		1		
	Non-Design	2-Wire Voice Grade Port (Centrex)Port Combo -		2	UEP93		15.52			1							<u> </u>
	Non-Design	2-Wire voice Grade Port (Centrex)Port Combo -		3	UEP93		31.74										
LINE		ation Rates (Design)		3	OLF 93		31.74										1
ONL		2-Wire Voice Grade Port (Centrex) Port Combo															1
	Design	2 THIS TOOS CIAGE FOR (Centrex) FOR COMBO		1	UEP93		13.82										
-		2-Wire Voice Grade Port (Centrex)Port Combo -		<u> </u>	OLI 50		10.02										1
	Design	2 Wile voice Glade For (Gentlexy) of Combo		2	UEP93		18.60										
		2-Wire Voice Grade Port (Centrex)Port Combo -		l -	00	1	.0.00										1
	Design	the state of the s		3	UEP93		34.37										
UNE	Loop Rate					1				1					İ		
		ade Loop (SL 1) - Zone 1		1	UEP93	UECS1	9.64										1
		ade Loop (SL 1) - Zone 2		2	UEP93	UECS1	14.37										
	2-Wire Voice Gra	ade Loop (SL 1) - Zone 3		3	UEP93	UECS1	30.59										1
		ade Loop (SL 2) - Zone 1		1	UEP93	UECS2	12.67										
		ade Loop (SL 2) - Zone 2		2	UEP93	UECS2	17.45										
		ade Loop (SL 2) - Zone 3		3	UEP93	UECS2	33.22										
	Port Rate																ļ
AL,	KY, LA, MS, & TN c																1
	2-Wire Voice Gra	ade Port (Centrex ) Basic Local Area			UEP93	UEPYA	1.15	21.29	15.49	2.85	2.67		7.86				<u> </u>

ONRONDL	ED NETWORK ELEMENTS - Kentucky			,										nent: 2		bit: B
CATEGORY	RATE ELEMENTS	Interi m	Zone	BCS	USOC			RATES(\$)				Svc Order Submitted Manually per LSR	Charge - Manual Svc Order vs. Electronic- 1st	Incremental Charge - Manual Svc Order vs. Electronic- Add'I	Incremental Charge - Manual Svc Order vs. Electronic- Disc 1st	Incrementa Charge - Manual Svo Order vs. Electronic- Disc Add'l
						Rec	Nonred		Nonrecurring					Rates(\$)		
	2-Wire Voice Grade Port (Centrex 800 termination)Basic Local				-		First	Add'l	First	Add'l	SOMEC	SOMAN	SOMAN	SOMAN	SOMAN	SOMAN
	Area			UEP93	UEPYB	1.15	21.29	15.49	2.85	2.67		7.86				
	2-Wire Voice Grade Port (Centrex with Caller ID)1Basic Local			02. 00	025	0	21.20	10.10	2.00	2.01		7.00				
	Area			UEP93	UEPYH	1.15	21.29	15.49	2.85	2.67		7.86				
	2-Wire Voice Grade Port (Centrex from diff Serving Wire Center)2 Basic Local Area			UEP93	UEPYM	1.15	21.29	15.49	2.85	2.67		7.86				
	2-Wire Voice Grade Port, Diff Serving Wire Center - 800 Service			UEP93	UEPYM	1.15	21.29	15.49	2.85	2.07		7.86				
	Term - Basic Local Area			UEP93	UEPYZ	1.15	21.29	15.49	2.85	2.67		7.86				
	2-Wire Voice Grade Port terminated in on Megalink or equivalent															
	- Basic Local Area 2-Wire Voice Grade Port Terminated on 800 Service Term -			UEP93	UEPY9	1.15	21.29	15.49	2.85	2.67		7.86				
	Basic Local Area			UEP93	UEPY2	1.15	21.29	15.49	2.85	2.67		7.86				
	2-Wire Voice Grade Port (Centrex )			UEP93	UEPQA	1.15	21.29	15.49	2.85	2.67		7.86				
	2-Wire Voice Grade Port (Centrex 800 termination)			UEP93	UEPQB	1.15	21.29	15.49	2.85	2.67		7.86				
	2-Wire Voice Grade Port (Centrex with Caller ID)1			UEP93	UEPQH	1.15	21.29	15.49	2.85	2.67		7.86				
	2-Wire Voice Grade Port (Centrex from diff Serving Wire Center)2			UEP93	UEPQM	1.15	21.29	15.49	2.85	2.67		7.86				
	2-Wire Voice Grade Port, Diff Serving Wire Center - 800 Service			OLF 93	ULFQIVI	1.13	21.29	13.45	2.00	2.07		7.00				
	Term			UEP93	UEPQZ	1.15	21.29	15.49	2.85	2.67		7.86				
	2-Wire Voice Grade Port terminated in on Megalink or equivalent			UEP93	UEPQ9	1.15	21.29	15.49	2.85	2.67		7.86				
Loca	2-Wire Voice Grade Port Terminated on 800 Service Term  Switching			UEP93	UEPQ2	1.15	21.29	15.49	2.85	2.67		7.86				
Loou	Centrex Intercom Funtionality, per port			UEP93	URECS	0.8873						7.86				
Loca	Number Portability															
	Local Number Portability (1 per port)			UEP93	LNCCC	0.35										
Featu				UEP93	UEPVF	0.00						7.00				
	All Standard Features Offered, per port All Centrex Control Features Offered, per port			UEP93	UEPVC	0.00						7.86 7.86				
NARS				02. 00	02.70	0.00						7.00				
	Unbundled Network Access Register - Combination			UEP93	UARCX	0.00	0.00	0.00								
	Unbundled Network Access Register - Indial			UEP93	UAR1X	0.00	0.00	0.00								
Mico	Unbundled Network Access Register - Outdial ellaneous Terminations			UEP93	UAROX	0.00	0.00	0.00								
	e Trunk Side															
	Trunk Side Terminations, each			UEP93	CEND6	10.51	92.18	15.82	52.16	5.30		7.86				
4-Wir	e Digital (1.544 Megabits)															
	DS1 Circuit Terminations, each			UEP93	M1HD1	74.77	164.86	77.74	60.69	3.86		7.86				
Inter	DS0 Channels Activated, Per Channel office Channel Mileage - 2-Wire		<b> </b>	UEP93	M1HDO	0.00	15.09		1			7.86				<del> </del>
- Interv	Interoffice Channel Facilities Termination			UEP93	MIGBC	29.11						7.86				
	Interoffice Channel mileage, per mile or fraction of mile			UEP93	MIGBM	0.01						7.86				
	re Activations (DS0) Centrex Loops on Channelized DS1 Service	е						-								
D4 CI	nannel Bank Feature Activations  Feature Activation on D-4 Channel Bank Centrex Loop Slot			UEP93	1PQWS	0.62			<del> </del>		<del>                                     </del>	7.86				
	Treature Activation on 5-4 Channel Bank Centrex Loop Stot			OFLAO	IFWVVO	0.02			+			1.00				<del>                                     </del>
	Feature Activation on D-4 Channel Bank FX Line Side Loop Slot		<u> </u>	UEP93	1PQW6	0.62						7.86				
	Feature Activation on D-4 Channel Bank FX Trunk Side Loop			LIEDOS	400117											
	Slot Feature Activation on D-4 Channel Bank Centrex Loop Slot -		-	UEP93	1PQW7	0.62			1		<b> </b>	7.86				-
	Different Wire Center			UEP93	1PQWP	0.62						7.86				
	Feature Activation on D-4 Channel Bank Private Line Loop Slot			UEP93	1PQWV	0.62						7.86				
	Feature Activation on D-4 Channel Bank Tie Line/Trunk Loop															
	Slot		ļ	UEP93	1PQWQ	0.62					ļ	7.86				
NI	Feature Activation on D-4 Channel Bank WATS Loop Slot		<u> </u>	UEP93	1PQWA	0.62			1			7.86				<b></b>
Non-	Recurring Charges (NRC) Associated with UNE-P Centrex  NRC Conversion Currently Combined Switch-As-Is with allowed		<del>                                     </del>		+				<u> </u>							<del>                                     </del>
	changes, per port		1	UEP93	USAC2		0.102	0.102				7.86				

UNB	JNDLE	D NETWORK ELEMENTS - Kentucky												Attachi	nent: 2	Exhil	bit: B
												Svc Order	Svc Order	Incremental	Incremental	Incremental	Incremental
												Submitted	Submitted	Charge -	Charge -	Charge -	Charge -
_			Interi									Elec	Manually	Manual Svc	Manual Svc	Manual Svc	Manual Svc
CATE	GORY	RATE ELEMENTS	m	Zone	BCS	USOC			RATES(\$)			per LSR	per LSR	Order vs.	Order vs.	Order vs.	Order vs.
														Electronic-	Electronic-	Electronic-	Electronic-
														1st	Add'l	Disc 1st	Disc Add'l
							Rec	Nonrec	urring	Nonrecurring	Disconnect			oss	Rates(\$)	•	
							Rec	First	Add'l	First	Add'l	SOMEC	SOMAN	SOMAN	SOMAN	SOMAN	SOMAN
		Conversion of Existing Centrex Common Block, each			UEP93	USACN		18.95	8.32				7.86				
		New Centrex Standard Common Block			UEP93	M1ACS	0.00	669.80	78.32	111.05	13.27		7.86				
		New Centrex Customized Common Block			UEP93	M1ACC	0.00	669.80	78.32	111.05	13.27		7.86				
		NAR Establishment Charge, Per Occasion			UEP93	URECA	0.00	72.75					7.86				
	Note 1	- Required Port for Centrex Control in 1AESS, 5ESS & EWSD															
	Note 2	- Requres Interoffice Channel Mileage							•								
		- Requires Specific Customer Premises Equipment															
	Note:	Rates displaying an "R" in Interim column are interim and sub	ject to	rate tru	e-up as set forth in (	General Term	ns and Condition	ons.	•								

1.00	AI INIT!	TOONNECTION Kentucky												A44. *			
LOCA	AL IN I E	RCONNECTION - Kentucky				1	1						00		ment: 3		oit: A
														Incremental		Incremental	
												1	Submitted		Charge -	Charge -	Charge -
CATE	CORV	RATE ELEMENTS	Interi	Zone	BCS	USOC			RATES(\$)			Elec		Manual Svc	Manual Svc		Manual Svc
CATE	GURT	RATE ELEMENTS	m	Zone	всъ	USUC			KAIES(\$)			per LSR	per LSR	Order vs.	Order vs.	Order vs.	Order vs.
														Electronic-	Electronic-	Electronic-	Electronic-
														1st	Add'l	Disc 1st	Disc Add'l
	_							Nonrec		Nonrecurring	Dissennest		l	000	Rates(\$)		
-	+						Rec	First	Add'l	First	Add'l	SOMEC	SOMAN	SOMAN	SOMAN	SOMAN	SOMAN
	+							FIIST	Add I	FIRST	Addi	SOMEC	SUMAN	SOWAN	SOWAN	SUMAN	SUMAN
LOCAL	INTED	I CONNECTION (CALL TRANSPORT AND TERMINATION)															
LUCA		"bk" beside a rate indicates that the Parties have agreed to bil	l and k	oon for	that alamant nursu	ont to the ter	me and sanditi	one in Attachm	nont 2								
		CARRIER COMPENSATION FOR LOCAL TRAFFIC AND ISP-BO				T TO THE TEL	ilis and conditi	Olis III Attacili	iletit 3.			1					
	INTER	Single Rate for ISP-Bound Traffic, per MOU (June 14, 2001	OND II	\AI I IO								1					
		through December 13, 2001)					0.0015										ł '
		Single Rate for ISP-Bound Traffic, per MOU (December 14,				1	0.0010										
		2001 through June 13, 2003)					0.001										ł '
		Single Rate for ISP-Bound Traffic, per MOU (June 14, 2003					0.001										
		through December 31, 2003)	1				0.0007						1		Ì		1
	INTER	CARRIER COMPENSATION FOR LOCAL TRANSIT TRAFFIC AN	ID MTA	TRAF	FIC .	1	5.5007					1					(
		M SWITCHING				1						1			1		1
	1	Tandem Switching Function Per MOU			OHD	1	0.0006772					1					1
		Multiple Tandem Switching, per MOU (applies to intial tandem				1	0.0000112					1					1
		only)			OHD		0.0006772										í
	1	Tandem Intermediary Charge, per MOU*			OHD	1	0.0015								1		í
	* This	charge is applicable only to transit traffic and is applied in add	dition to	applic	able switching and	or interconr	ection charges										[
		CHARGE			•		1										[
		Installation Trunk Side Service - per DS0			OHD	TPP++		334.09bk	57.12bk								[
		Dedicated End Office Trunk Port Service-per DS0**			OHD	TDE0P	0.00										i
		Dedicated End Office Trunk Port Service-per DS1**			0H1 OH1MS	TDE1P	0.00										·
		Dedicated Tandem Trunk Port Service-per DS0**			OHD	TDW0P	0.00										·
		Dedicated Tandem Trunk Port Service-per DS1**			OH1 OH1MS	TDW1P	0.00										i
	** This	rate element is recovered on a per MOU basis and is included	in the	End Of	fice Switching and	Tandem Swit	ching, per MOL	J rate elements	5								
	COMM	ON TRANSPORT (Shared)															1
		Common Transport - Per Mile, Per MOU			OHD		0.000003										1
		Common Transport - Facilities Termination Per MOU			OHD		0.0007466										1
LOCA	L INTER	CONNECTION (DEDICATED TRANSPORT)															1
	INTER	OFFICE CHANNEL - DEDICATED TRANSPORT															i
		Interoffice Channel - Dedicated Transport - 2-Wire Voice Grade -															i
		Per Mile per month			OHL, OHM	1L5NF	0.01bk										<u> </u>
		Interoffice Channel - Dedicated Transport- 2- Wire Voice Grade -															í
		Facility Termination per month			OHL, OHM	1L5NF	29.11bk	47.34bk		22.77bk							l
		Interoffice Channel - Dedicated Transport - 56 kbps - per mile															ĺ
		per month			OHL, OHM	1L5NK	0.0115bk										<u> </u>
		Interoffice Channel - Dedicated Transport - 56 kbps - Facility															í
		Termination per month			OHL, OHM	1L5NK	20.97bk	47.35bk		22.77bk							
		Interoffice Channel - Dedicated Transport - 64 kbps - per mile	1			1							1		Ì		1
L	1	per month		ļ	OHL, OHM	1L5NK	0.0115bk					ļ			ļ		<b></b>
		Interoffice Channel - Dedicated Transport - 64 kbps - Facility	1					47.05					1		Ì		1
-	1	Termination per month		ļ	OHL, OHM	1L5NK	20.97bk	47.35bk		22.77bk		<b> </b>			<del> </del>		· · · · · · · · · · · · · · · · · · ·
		Interoffice Channel - Dedicated Channel - DS1 - Per Mile per			OU4 OU4840	41 EN!	0.001.1						1		1		1
-	+	month			OH1, OH1MS	1L5NL	0.23bk					ļ			ļ		<del></del>
		Interoffice Channel - Dedicated Tranport - DS1 - Facility	1		OH1. OH1MS	1L5NL	96.04bk	105.52bk		22.001.1			1		Ì		1
<b>-</b>	+	Termination per month Interoffice Channel - Dedicated Transport - DS3 - Per Mile per	<b>-</b>	<del>                                     </del>	Uni, UniMS	ILOINL	96.U4DK	1U5.52DK		23.09bk		1	<b> </b>		-		
		Interoffice Channel - Dedicated Transport - DS3 - Per Mile per Imonth			OH3, OH3MS	1L5NM	4.97bk						1		1		1
-	+	Interoffice Channel - Dedicated Transport - DS3 - Facility			Oi io, Oi ioivio	ILJINIVI	4.970K					<b> </b>			<b> </b>		<del></del>
		Termination per month	1		OH3, OH3MS	1L5NM	1175.15bk	335.40bk		89.57bk			1		Ì		1
-	LOCAL	. CHANNEL - DEDICATED TRANSPORT		<b>H</b>	OT 10, OT 10IVIO	LOINIVI	1175.150K	555.40DK		09.57 DK		<del>                                     </del>			1		
$\vdash$	LOCAL	Local Channel - Dedicated - 2-Wire Voice Grade per month	<b>-</b>	<del>                                     </del>	OHL, OHM	TEFV2	18.57bk	265.78bk	46.96bk	46.79bk	4.98bk		<b> </b>		<del> </del>		
	1	Local Channel - Dedicated - 2-Wire Voice Grade per month			OHL, OHM	TEFV4	19.86bk	266.48bk	47.65bk	47.54bk	5.73bk		l				ſ
-	1	Local Channel - Dedicated - 4-Wife Voice Grade per month		<del>                                     </del>	OH1	TEFHG	40.46bk	209.60bk	176.51bk		21.07bk				<del> </del>		
-	1	2004 ONATHOL DOGIOGIOG DOT POLITIONAL		$\vdash$	Ji		AGOF.OF	200.00DK	170.0108	30.2 IDK	21.070	1			<del>                                     </del>		
		Local Channel - Dedicated - DS3 Facility Termination per month	1		OH3	TEFHJ	576.05bk	551.38bk	338.08bk	173bk	120.42bk		1		Ì		1
<b> </b>	LOCAL	. INTERCONNECTION MID-SPAN MEET			JU		370.035K	331.300K	550.00DK	1755K	120.7201	1	<b> </b>		<b> </b>		ſ
		If Access service ride Mid-Span Meet, one-half the tariffed ser	vice Lo	cal Cha	nnel rate is applica	ble.						1			1		1
	1	Local Channel - Dedicated - DS1 per month			OH1MS	TEFHG	0.00	0.00				1			1		1
	1	Local Channel - Dedicated - DS3 per month			OH3MS	TEFHJ	0.00	0.00							1		í
								2.20				1		·		·	

LOCAL	. INTE	RCONNECTION - Kentucky												Attachr	nent: 3	Exhib	oit: A
		-										Svc Order	Svc Order	Incremental	Incremental	Incremental	Incremental
												Submitted	Submitted	Charge -	Charge -	Charge -	Charge -
			Interi									Elec	Manually	Manual Svc	Manual Svc	Manual Svc	Manual Svc
CATEG	DRY	RY RATE ELEMENTS INTERIOR BCS USOC RATES(\$)									per LSR	per LSR	Order vs.	Order vs.	Order vs.	Order vs.	
											Electronic-	Electronic-	Electronic-	Electronic-			
											1st	Add'l	Disc 1st	Disc Add'l			
							Rec	Nonrec	urring	Nonrecurring	Disconnect			oss	Rates(\$)		
							Rec	First	Add'l	First	Add'l	SOMEC	SOMAN	SOMAN	SOMAN	SOMAN	SOMAN
	MULTIF	PLEXERS															
	MULTIPLEXERS  Channelization - DS1 to DS0 Channel System  OH1, OH1MS						113.33	101.40	71.60	13.79	13.04						
		DS3 to DS1 Channel System per month			OH3, OH3MS	SATNS	158.20	199.23	118.62	50.16	48.59						
		DS3 Interface Unit (DS1 COCI) per month			OH1, OH1MS	SATCO	11.80	10.07	7.08								
	Notes:	If no rate is identified in the contract, the rates, terms, and o	ondition	s for th	ne specific service o	r function wi	II be as set forti	h in applicable	BellSouth tar	iff.							

COLLOCAT	TON - Kentucky												Attachi	nent: 4	Exhil	bit: D
CATEGORY	RATE ELEMENTS	Interi m	Zone	BCS	USOC			RATES(\$)				Svc Order Submitted Manually per LSR		Incremental Charge - Manual Svc Order vs. Electronic- Add'I		Incremental Charge -
						_ [	Nonrec	urrina	Nonrecurring	Disconnect			oss	Rates(\$)		
						Rec	First	Add'l	First	Add'l	SOMEC	SOMAN	SOMAN	SOMAN	SOMAN	SOMAN
PHYSICAL CO																
	Physical Collocation - Application Fee - Initial			CLO	PE1BA		3,773.54	3,773.54	1.01	1.01						
	Physical Collocation - Application Fee - Subsequent			CLO	PE1CA		3,145.35	3,145.35	1.01	1.01						
	Physical Collocation Administrative Only - Application Fee			CLO	PE1BL		742.12									
	Physical Collocation - Space Preparation - Firm Order			CLO	DE4C1		4 000 07	4 000 07								l
	Processing  Physical Collocation - Space Preparation - C.O. Modification per			CLO	PE1SJ		1,206.07	1,206.07								<b>—</b>
	square ft.			CLO	PE1SK	2.32										
	Physical Collocation - Space Preparation - Common Systems			CLO	FLISK	2.32										<del></del>
	Modification per square ft Cageless			CLO	PE1SL	3.26										ĺ
	Physical Collocation - Space Preparation - Common Systems					5.20										
	Modification per Cage			CLO	PE1SM	110.57						1				1
	Physical Collocation - Cable Installation			CLO	PE1BD	1	1,729.11		45.16							
	Physical Collocation - Floor Space per Sq. Ft.			CLO	PE1PJ	7.99										
	Physical Collocation - Cable Support Structure			CLO	PE1PM	19.86										
	Physical Collocation - Power -48V DC Power, per Fused Amp			CLO	PE1PL	8.06										
	Physical Collocation - Power Reduction, Application Fee	ı		CLO	PE1PR		399.50									
	Physical Collocation - 120V, Single Phase Standby Power Rate			CLO	PE1FB	5.44										
	Physical Collocation - 240V, Single Phase Standby Power Rate			CLO	PE1FD	10.88										
	Physical Collocation - 120V, Three Phase Standby Power Rate			CLO	PE1FE	16.32										
	Physical Collocation - 277V, Three Phase Standby Power Rate			CLO	PE1FG	37.68										
	Physical Collocation - 2-Wire Cross-Connects			UEANL,UEA,UDN,U DC,UAL,UHL,UCL,U EQ, UDL, UNCVX, UNLDX, UNCNX CLO, UAL, UDL, UDN, UEA, UHL,	PE1P2	0.0333	24.68	23.68	12.14	10.95						
	Dhysical Callegation A Wire Copes Copesate			UNCVX, UNCDX,	DE4D4	0.0005	24.00	22.02	40.77	44.40						
	Physical Collocation - 4-Wire Cross-Connects  Physical Collocation - DS1 Cross-Connects			UCL CLO,UEANL,UEQ,W DS1L,WDS1S, USL, U1TD1, UXTD1, UNC1X, ULDD1, USLEL, UNLD1, UDL	PE1P4 PE1P1	0.0665	24.88	23.82	12.77	11.46						
	Physical Collocation - DS3 Cross-Connects			CLO, UE3,U1TD3, UXTD3, UXTS1, UNC3X, UNCSX, ULDD3, U1TS1,ULDS1, UNLD3, UDL	PE1P3	18.89	41.93	30.51	14.75	11.83						
	Physical Collocation - 2-Fiber Cross-Connect			CLO, ULDO3, ULD12, ULD48, U1TO3, U1T12, U1T48, UDLO3, UDL12, UDF	PE1F2	3.75	41.93	30.51	14.76	11.84						
	Physical Collocation - 4-Fiber Cross-Connect			CLO, ULDO3, ULD12, ULD48, U1TO3, U1T12, U1T48, UDLO3, UDL12, UDF	PE1F4	6.65	51.29	39.87	19.41	16.49						
	Physical Collocation - Welded Wire Cage - First 100 Sq. Ft.			CLO	PE1BW	184.97										<b></b>
	Physical Collocation - Welded Wire Cage - Add'l 50 Sq. Ft.		1	CLO	PE1CW	18.14					1	l				

COLLOCAT	ION - Kentucky				_								Attachr	ment: 4	Exhil	bit: D
CATEGORY	RATE ELEMENTS	Interi m	Zone	BCS	USOC			RATES(\$)				Svc Order Submitted Manually per LSR	Incremental Charge - Manual Svc Order vs. Electronic- 1st	Incremental Charge - Manual Svc Order vs. Electronic- Add'I	Incremental Charge - Manual Svc Order vs. Electronic- Disc 1st	Incremental Charge - Manual Svc Order vs. Electronic- Disc Add'l
						Rec	Nonrec		Nonrecurring					Rates(\$)		
	District College in Control						First	Add'l	First	Add'l	SOMEC	SOMAN	SOMAN	SOMAN	SOMAN	SOMAN
	Physical Collocation - Security Access System - Security System per Central Office  Physical Collocation - Security Access System - New Access			CLO	PE1AX	76.10										
	Card Activation, per Card			CLO	PE1A1	0.058	55.79	55.79								
	Physical Collocation-Security Access System-Administrative Change, existing Access Card, per Request, per State, per Card Physical Collocation - Security Access System - Replace Lost or			CLO	PE1AA		15.64	15.64								
	Stolen Card, per Card			CLO	PE1AR		45.74	45.74								
	Physical Collocation - Security Access - Initial Key, per Key			CLO	PE1AK		26.29	26.29								
	Physical Collocation - Security Access - Key, Replace Lost or Stolen Key, per Key			CLO	PE1AL		26.29	26.29								
	Physical Collocation - Space Availability Report per premises			CLO	PE1SR		2,158.67	2,158.67	<del>                                     </del>							
	POT Bay Arrangements prior to 6/1/99 - 2-Wire Cross-Connect, per cross-connect			UEANL,UEA,UDN,U DC,UAL,UHL,UCL,U EQ,CLO,UDL, UNCVX, UNCDX, UNCNX UEANL,UEA,UDN,U	PE1PE	0.113	,	,								
	POT Bay Arrangements prior to 6/1/99 - 4-Wire Cross-Connect, per cross-connect			DC,UAL,UHL,UCL,U EQ,CLO, USL, UNCVX, UNCDX UEANL,UEA,UDN,U	PE1PF	0.23										
	POT Bay Arrangements prior to 6/1/99 - DS1 Cross-Connect, per cross-connect			DC,UAL,UHL,UCL,U EQ,CLO,WDS1L,W DS1S, USL, U1TD1, UXTD1, UNC1X, ULDD1, USLEL, UNLD1	PE1PG	1.60										
	POT Bay Arrangements prior to 6/1/99 - DS3 Cross-Connect, per cross-connect			UEANL, UEA, UDN, U DC, UAL, UHL, UCL, U EQ, CLO, UE3, U1TD3, UXTD3, UXTS1, UNC3X, UNCSX, ULDD3, U1TS1, ULDS1, UNLD3, UDL, UDLSX	PE1PH	14.23										
	POT Bay Arrangements prior to 6/1/99 - 2-Fiber Cross-Connect, per cross-connect			UEANL,UEA,UDN,U DC,UAL,UHL,UCL,U EQ,CLO, ULDO3, ULD12, ULD48, U1TO3, U1T12, U1T48, UDLO3, UDL12, UDF	PE1B2	48.57										
	POT Bay Arrangements prior to 6/1/99 - 4-Fiber Cross-Connect, per cross-connect			UEANL, UEA, UDN, U DC, UAL, UHL, UCL, U EQ, CLO, ULDO3, ULD12, ULD48, U1TO3, U1T12, U1T48, UDLO3, UDL12, UDF	PE1B4	65.50										
	Physical Collocation - Request Resend of CFA Information, per CLLI			CLO	PE1C9		77.55									
	Nonrecurring Collocation Cable Records - per request			CLO	PE1C9 PE1CR		1,524.45	980.01	267.02							
	Nonrecurring Collocation Cable Records - VG/DS0 Cable, per cable record			CLO	PE1CD		656.37	656.37	379.70							
	Nonrecurring Collocation Cable Records - VG/DS0 Cable, per each 100 pair			CLO	PE1CO		9.65	9.65	11.84	11.84						

COLLOCAT	ION - Kentucky												Attachr	nent: 4	Exhi	bit: D
CATEGORY	RATE ELEMENTS	Interi m	Zone	BCS	usoc			RATES(\$)				Svc Order Submitted Manually per LSR	Manual Svc Order vs. Electronic- 1st	Incremental Charge - Manual Svc Order vs. Electronic- Add'l	Charge - c Manual Svc Order vs.	Incremental Charge - Manual Svc Order vs. Electronic- Disc Add'l
						Rec	Nonrec		Nonrecurring					Rates(\$)		
	Nonrecurring Collocation Cable Records - DS1, per T1TIE			01.0	DE404		First	Add'l	First	Add'l	SOMEC	SOMAN	SOMAN	SOMAN	SOMAN	SOMAN
	Nonrecurring Collocation Cable Records - DS1, per 1111E  Nonrecurring Collocation Cable Records - DS3, per T3TIE			CLO CLO	PE1C1 PE1C3		4.52 15.81	4.52 15.81	5.54 19.39	5.54 19.39						ļ
	Nonrecurring Collocation Cable Records - DS3, per 1311E			CLO	PEICS		10.01	15.61	19.39	19.39						
	fiber records			CLO	PE1CB		169.63	169.63	154.85	154.85						
	Physical Collocation - Security Escort - Basic, per Half Hour			CLO,CLORS	PE1BT		33.98	21.53	101.00	.000						
	Physical Collocation - Security Escort - Overtime, per Half Hour			CLO,CLORS	PE1OT		44.26	27.81								
				0.00.000	DE ( DE											
	Physical Collocation - Security Escort - Premium, per Half Hour V to P Conversion. Per Customer Request-Voice Grade			CLO,CLORS CLO	PE1PT PE1BV	33.00	54.54	34.09	1		1					ļ
	V to P Conversion, Per Customer Request-Voice Grade  V to P Conversion, Per Customer Request-DS0			CLO	PE1B0	33.00										
<del>-  </del>	V to P Conversion, Per Customer Request-DS0  V to P Conversion, Per Customer Request-DS1			CLO	PE1B0	52.00			<del>                                     </del>							<del>                                     </del>
<del></del>	V to P Conversion, Per Customer request-DS3			CLO	PE1B3	52.00			†				1			<b>—</b>
	V to P Conversion, Per Customer Request per VG Circuit				_											
	Reconfigured			CLO	PE1BR	23.00							<u> </u>			
	V to P Conversion, Per Customer Request per DS0 Circuit Reconfigured			CLO	PE1BP	23.00										
	V to P Conversion, Per Customer Request per DS1 Circuit Reconfigured			CLO	PE1BS	33.00										
	V to P Conversion, Per Customer Request per DS3 Circuit Reconfigured			CLO	PE1BE	37.00										
	V to P Conversion, Cable Pairs Assigned to Collo Space per 700 prs or fraction thereof			CLO	PE1B7	592.00										
	Physical Collocation - Co-Carrier Cross Connects - Fiber Cable Support Structure, per cable, per linear ft.			CLO,UDF	PE1ES	0.0012										
	Physical Collocation - Co-Carrier Cross Connects - Copper/Coax Cable Support Structure, per cable, per lin. ft.			CLO, UE3, USL	PE1DS	0.0018										
	Physical Collocation - Co-Carrier Cross Connects - Application Fee, per application			CLO	PE1DT		584.20									
PHYSICAL CO				CLO	PEIDI		564.20									
THIOICAL CC	Physical Collocation 2-Wire Cross Connect, Exchange Port 2-															<del>                                     </del>
	Wire Analog - Res			UEPSR	PE1R2	0.0333	24.68	23.68	12.14	10.95		7.86				
	Physical Collocation 2-Wire Cross Connect, Exchange Port 2- Wire Line Side PBX Trunk - Bus			UEPSP	PE1R2	0.0333	24.68	23.68	12.14	10.95		7.86				
	Physical Collocation 2-Wire Cross Connect, Exchange Port 2- Wire Voice Grade PBX Trunk - Res			UEPSE	PE1R2	0.0333	24.68	23.68	12.14	10.95		7.86				
	Physical Collocation 2-Wire Cross Connect, Exchange Port 2- Wire Analog - Bus			UEPSB	PE1R2	0.0333	24.68	23.68	12.14	10.95		7.86				
	Physical Collocation 2-Wire Cross Connect, Exchange Port 2- Wire ISDN			UEPSX	PE1R2	0.0333	24.68	23.68	12.14	10.95		7.86				
	Physical Collocation 2-Wire Cross Connect, Exchange Port 2- Wire ISDN			UEPTX	PE1R2	0.0333	24.68	23.68	12.14	10.95		7.86				
	Physical Collocation 4-Wire Cross Connect, Exchange Port 4- Wire ISDN DS1			UEPEX	PE1R4	1.48	44.23	31.98	12.81	11.57		7.86				
ADJACENT CO	Adjacent Collocation - Space Charge per Sq. Ft.		-	CLOAC	PE1JA	0.0173			<del>                                     </del>		-					
	Adjacent Collocation - Space Charge per Sq. Ft.  Adjacent Collocation - Electrical Facility Charge per Linear Ft.	<u> </u>		CLOAC	PE1JC	5.35			1							<del>                                     </del>
	Adjacent Collocation - 2-Wire Cross-Connects			CLOAC	PE1P2	0.0258	24.68	23.68	12.14	10.95						<del>                                     </del>
				UEA,UHL,UDL,UCL,												
	Adjacent Collocation - 4-Wire Cross-Connects		<u> </u>	CLOAC	PE1P4	0.0515	24.88	23.82	12.77	11.46						<u> </u>
	Adjacent Collocation - DS1 Cross-Connects Adjacent Collocation - DS3 Cross-Connects			USL,CLOAC CLOAC	PE1P1 PE1P3	1.37 18.61	44.23 41.93	31.98 30.51	12.81 14.75	11.57 11.83	1					
	Adjacent Collocation - DS3 Cross-Connects  Adjacent Collocation - 2-Fiber Cross-Connect		-	CLOAC	PE1P3 PE1F2	3.15	41.93	30.51	14.75	11.83			-			
+	Adjacent Collocation - 2-Fiber Cross-Connect  Adjacent Collocation - 4-Fiber Cross-Connect		<del>                                     </del>	CLOAC	PE1F4	6.02	51.29	39.87	19.41	16.49	1					<del></del>
1	Adjacent Collocation - Application Fee			CLOAC	PE1JB	5.02	3,165.50	33.07	1.01	. 5.45						
	Adjacent Collocation - 120V, Single Phase Standby Power Rate per AC Breaker Amp			CLOAC	PE1FB	5.44	,									
	Adjacent Collocation - 240V, Single Phase Standby Power Rate per AC Breaker Amp			CLOAC	PE1FD	10.88										

COLLOCAT	ION - Kentucky												Attachi	ment: 4	Exhi	bit: D
CATEGORY	RATE ELEMENTS	Interi m	Zone	BCS	usoc	RATES(\$)						Submitted Manually	Charge -	Charge -	Incremental Charge - Manual Svc Order vs. Electronic- Disc 1st	Incremental Charge - Manual Svc Order vs. Electronic- Disc Add'l
						_	Nonrecurring		Nonrecurring	nrecurring Disconnect			oss	Rates(\$)		
				<del>                                     </del>	+	Rec	First	Add'l	First	Add'l	SOMEC	SOMAN	SOMAN	SOMAN	SOMAN	SOMAN
	Adjacent Collocation - 120V, Three Phase Standby Power Rate per AC Breaker Amp			CLOAC	PE1FE	16.32										
	Adjacent Collocation - 277V, Three Phase Standby Power Rate per AC Breaker Amp			CLOAC	PE1FG	37.68										
PHYSICAL CO	LLOCATION IN THE REMOTE SITE															
	Physical Collocation in the Remote Site - Application Fee			CLORS	PE1RA		617.78		338.89							
	Cabinet Space in the Remote Site per Bay/ Rack			CLORS	PE1RB	219.67										
	Physical Collocation in the Remote Site - Security Access - Key			CLORS	PE1RD		26.29									
	Physical Collocation in the Remote Site - Space Availability Report per Premises Requested			CLORS	PE1SR		232.64									
	Physical Collocation in the Remote Site - Remote Site CLLI Code Request, per CLLI Code Requested			CLORS	PE1RE		75.40									
	Remote Site DLEC Data (BRSDD), per Compact Disk, per CO			CLORS	PE1RR		233.42									1
PHYSICAL CO	LLOCATION IN THE REMOTE SITE - ADJACENT															
	Remote Site-Adjacent Collocation - AC Power, per breaker amp			CLORS	PE1RS	6.27										
	Remote Site-Adjacent Collocation - Real Estate, per square foot			CLORS	PE1RT	0.134										
	Remote Site-Adjacent Collocation-Application Fee			CLORS	PE1RU		755.62	755.62								
NOTE:	If Security Escort and/or Add'l Engineering Fees become nec	essary	for rem	ote site collocatio	n, the Parties v	vill negotiate ap	opropriate rate	s.								

ODUF/ADUF	DUF/ADUF/EODUF/CMDS - Kentucky														Exhibit: A	
CATEGORY	RATE ELEMENTS	Interi m	Zone	BCS	USOC							Submitted	Charge -	Order vs.	Charge - Manual Svc Order vs.	Charge - Manual Svc Order vs.
						I	Nonrecurring Nonrecurring Disconnect						oss	Rates(\$)		-
						Rec	First	Add'l	First Add'l		SOMEC	SOMAN	SOMAN	SOMAN	SOMAN	SOMAN
ODUF/ADUF/C	EDUF/CMDS															
ACCES	SS DAILY USAGE FILE (ADUF)															
	ADUF: Message Processing, per message				N/A	0.001857										
	ADUF: Data Transmission (CONNECT:DIRECT), per message				N/A	0.0001245										
OPTIO	NAL DAILY USAGE FILE (ODUF)															
	ODUF: Recording, per message				N/A	0.0000136										
	ODUF: Message Processing, per message				N/A	0.002506										
	ODUF: Message Processing, per Magnetic Tape provisioned				N/A	35.90										
	ODUF: Data Transmission (CONNECT:DIRECT), per message				N/A	0.00010372										
CENT	RALIZED MESSAGE DISTRIBUTION SERVICE (CMDS)															
	CMDS: Message Processing, per message				N/A	0.004										
	CMDS: Data Transmission (CONNECT:DIRECT), per message				N/A	0.001										
	NCED OPTIONAL DAILY USAGE FILE (EODUF)				N1/A	0.005000										
	EODUF: Message Processing, per message	l		-e	N/A	0.235889			<u> </u>	L	di en Benter					
Notes:	If no rate is identified in the contract, the rate for the specific	service	e or tun	ction will be as set	rortn in appli	icable BellSout	n tariff or as n	egotiated by t	ne Parties upor	n request by e	tner Party.					

Version 2Q02: 07/11/02

- 2.7 Unbundled Network Element Combinations
- 2.7.1 BellSouth will offer Network Element Combinations on rates, terms and conditions that are just, reasonable, and non-discriminatory and in accordance with the terms and conditions of this Agreement and the requirements of Sections 251 and 252 of the Act, the applicable FCC rules, and other applicable laws. At TCG's request, BellSouth shall provide to TCG existing or new combinations including ordinarily combined and not typically combined Network Elements in accordance with the terms of this section.
- 2.7.2 For purposes of this Section, references to "Currently Combined" network elements shall mean that the particular network elements requested by TCG are in fact already combined by BellSouth in the BellSouth network. References to "Ordinarily Combined" network elements shall mean that the particular network elements requested by TCG are not already combined by BellSouth in the location requested by TCG but are elements that are typically combined in BellSouth's network. References to "Not Typically Combined" network elements shall mean that the particular network elements requested by TCG are not elements that BellSouth combines for its use in its network.
- 2.7.3 For each Network Element, BellSouth shall provide a demarcation point (e.g., an interconnection point at a digital signal cross connect or light guide cross connect panel or a main distribution frame) and, if necessary, access to such demarcation point, which TCG agrees is suitable. However, where BellSouth provides Combinations to TCG, BellSouth may provide the existing interconnections and no demarcation point shall exist between the combined Network Elements.

## 2.8 Rates

- 2.8.1 Except as set forth in this Section, BellSouth shall provide UNE port/loop combinations described in Section 2.9 et seq. below that are Currently Combined or Ordinarily Combined in BellSouth's network at the cost-based rates in Exhibit A. Except as set forth in this Section, BellSouth shall provide UNE port/loop combinations not described in Section 2.9 et seq. below or Not Typically Combined Combinations in accordance with the Bona Fide Request process. BellSouth is not required to provide combinations of port and loop network elements on an unbundled basis in locations where, pursuant to FCC rules, BellSouth is not required to provide circuit switching as an unbundled network element.
- 2.8.2 Enhanced Extended Links ("EELs") are combinations of loop and transport unbundled network elements that are used to provide connectivity from the end user's location to TCG's collocation space in a

BellSouth central office or an TCG POP, as specified in Section 2.11.2.3. TCG shall be deemed to be providing a significant amount of local exchange service over the EEL if one of the options listed in Section 2.11.2 is met. Currently Combined EELs specifically priced in Exhibit A shall be billed at the nonrecurring switch-as-is charge and recurring charges for that combination as set forth in Exhibit A of this Attachment. Currently Combined EELs not specifically priced in Exhibit A shall be billed at the sum of the nonrecurring and recurring charges for the individual network elements that comprise the combination as set forth in Exhibit A of this Attachment. Ordinarily Combined EELs specifically priced in Exhibit A shall be billed the sum of the nonrecurring and recurring charges for that combination as set forth in Exhibit A of this Attachment. Ordinarily Combined EELs not specifically priced in Exhibit A shall be billed the sum of the nonrecurring charges and recurring charges for the individual network elements that comprise the combination as set forth in Exhibit A of this Attachment. To the extent that TCG requests an EEL combination Not Typically Combined in the BellSouth network, the rates, terms and conditions shall be determined pursuant to the Bona Fide Request Process.

# 2.9 Combination Offerings

- 2.9.1. 2-wire voice grade port, voice grade loop, unbundled end office switching, unbundled end office trunk port, common transport per mile per Minute-of-Use ("MOU"), common transport facilities termination, tandem switching, and tandem trunk port.
- 2.9.2 2-wire voice grade Coin port, voice grade loop, unbundled end office switching, unbundled end office trunk port, common transport per mile per MOU, common transport facilities termination, tandem switching, and tandem trunk port.
- 2.9.3 2-wire voice grade DID port, voice grade loop, unbundled end office switching, unbundled end office trunk port, common transport per mile per MOU, common transport facilities termination, tandem switching, and tandem trunk port.
- 2.9.4 2-wire CENTREX port, voice grade loop, unbundled end office switching, unbundled end office trunk port, common transport per mile per MOU, common transport facilities termination, tandem switching, and tandem trunk port.
- 2.9.5 2-wire ISDN Basic Rate Interface, voice grade loop, unbundled end office switching, unbundled end office trunk port, common transport per mile per MOU, common transport facilities termination, tandem switching, and tandem trunk port.

- 2.9. 6 4-wire ISDN Primary Rate Interface, DS1 loop, unbundled end office switching, unbundled end office trunk port, common transport per mile per MOU, common transport facilities termination, tandem switching, and tandem trunk port.
- 2.9. 7 4-wire DS1 Trunk port, DS1 Loop, unbundled end office switching, unbundled end office trunk port, common transport per mile per MOU, common transport facilities termination, tandem switching, and tandem trunk port.
- 4-wire DS1 Loop with normal serving wire center channelization interface, 2-wire voice grade ports (PBX), 2-wire DID ports, unbundled end office switching, unbundled end office trunk port, common transport per mile per MOU, common transport facilities termination, tandem switching, and tandem trunk port.
- Attachment 2 of this Agreement describes the Network Elements that TCG and BellSouth have identified as of the Effective Date of this Agreement and are not exclusive. Either Party may identify additional or revised Network Elements as necessary to improve services to end users, to improve network or service efficiencies or to accommodate changing technologies, or end user demand. Upon BellSouth's offering of a new or revised Network Element, BellSouth shall notify TCG of the existence of and the technical characteristics of the new or revised Network Element. Upon TCG's identification of a new or revised Network Element, it shall make a request for the network element pursuant to Attachment 10 of this Agreement, incorporated herein by this reference.
- 2.11 Special Access Service Conversions
- 2.11.1 TCG may not convert special access services to combinations of loop and transport network elements, whether or not TCG self-provides its entrance facilities (or obtains entrance facilities from a third party), unless, TCG uses the combination to provide a significant amount of local exchange service, in addition to exchange access service, to a particular customer. To the extent TCG requests to convert any special access services to combinations of loop and transport network elements at UNE prices, TCG shall provide to BellSouth written certification that TCG is providing a significant amount of local exchange service (as described in this Section) over such combinations.
- 2.11.2 The certification shall indicate under what local usage option TCG seeks to qualify for conversion of special access circuits. TCG shall be deemed to be providing a significant amount of local exchange service over such combinations if it certifies that they are meeting one of the following options:

- 2.11.2.1 TCG certifies that it is the exclusive provider of an end user's local exchange service. The loop-transport combinations must terminate at TCG's collocation arrangement in at least one BellSouth central office. This option does not allow loop-transport combinations to be connected to BellSouth's tariffed services. Under this option, TCG is the end user's only local service provider, and thus, is providing more than a significant amount of local exchange service. TCG can then use the loop-transport combinations that serve the end user to carry any type of traffic, including using them to carry 100% interstate access traffic; or
- 2.11.2.2 TCG certifies that it provides local exchange and exchange access service to the end user customer's premises and handles at least one third of the end user customer's local traffic measured as a percent of total end user customer local dialtone lines; and for DS1 circuits and above, at least 50% of the activated channels on the loop portion of the loop-transport combination have at least 5% local voice traffic individually, and the entire loop facility has at least 10% local voice traffic. When a loop-transport combination includes multiplexing, each of the individual DS1 circuits must meet this criteria. The loop-transport combination must terminate at TCG's collocation arrangement in at least one BellSouth central office. This option does not allow loop-transport combinations to be connected to BellSouth tariffed services; or
- 2.11.2.3 The requesting carrier certifies that at least 50% of the activated channels on a circuit are used to provide originating and terminating local dialtone service and at least 50% of the traffic on each of these local dialtone channels is local voice traffic, and that the entire loop facility has at least 33% local voice traffic. When a loop-transport combination includes multiplexing, each of the individual DS1 circuits must meet this criteria. This option does not allow loop-transport combinations to be connected to BellSouth's tariffed services. Under this option, collocation is not required. TCG does not need to provide a defined portion of the end user's local service, but the active channels on any loop-transport combination, and the entire facility, must carry the amount of local exchange traffic specified in this option.
- 2.11.2.4 In addition, there may be extraordinary circumstances where TCG is providing a significant amount of local exchange service, but does not qualify under any of the three options set forth in Sections 2.11.2.1 through 2.11.2.3. In such case, TCG may petition the FCC for a waiver of the local usage options set forth herein. If a waiver is granted, then upon TCG's request the Parties shall amend this Agreement to the extent necessary to incorporate the terms of such waiver for such extraordinary circumstance.

- 2.11.3 BellSouth may, at its sole expense, audit TCG records in order to determine TCG's compliance with the local usage options set forth above. All audits shall be conducted by a third party independent auditor, and TCG and the FCC shall be given thirty (30) days written notice of scheduled audit. Such audit shall occur no more than one time in a calendar year, unless results of an audit find noncompliance with the significant amount of local exchange service requirement. In the event of noncompliance, TCG shall reimburse BellSouth for the cost of the audit. If, based on its audits, BellSouth concludes that TCG is not providing a significant amount of local exchange traffic over the combinations of loop and transport network elements, BellSouth may file a complaint with the appropriate Commission, pursuant to the dispute resolution process as set forth in the Interconnection Agreement. In the event that BellSouth prevails. BellSouth may convert such combinations of loop and transport network elements to special access services and may seek appropriate retroactive reimbursement from TCG.
- 2.11.4 The Parties further acknowledge that on a going forward basis, TCG may purchase additional special access service under BellSouth's applicable tariffs and convert such special access circuits to EELs, pursuant to the terms of this Agreement, subject to such circuits meeting the local usage options of this Section 2.11.
- 2.11.5 When an existing special access service circuit employed by TCG is converted to Network Elements and/or Combination, BellSouth shall not disconnect and re-connect the elements. When combinations of loop and transport network elements include multiplexing, each of the individual DS1 circuits must meet the above criteria.
- 2.11.6 Other UNE Combinations
- 2.11.6.1 BellSouth shall provide other Currently Combined and Ordinarily Combined and Not Typically Combined UNE Combinations to TCG in addition to those specifically referenced above, where available. Such combinations shall not be connected to BellSouth tariffed services. To the extent TCG requests a Not Typically Combined combination, or to the extent TCG requests any combination for which BellSouth has not developed methods and procedures to provide such combination, TCG shall pursue a development of methods and procedures for that particular combination pursuant to the BFR/NBR process and the rates for such combination shall be the sum of the recurring rates and nonrecurring rates for the stand-alone network elements.

- 2.11.6.2 BellSouth shall provide unbundled network elements in a manner that allows requesting telecommunications carriers to combine such network elements in order to provide a telecommunications service.
- 2.11.6.3 Except upon request, BellSouth shall not separate requested network elements that BellSouth currently combines.
- 2.11.6.4 Upon request, BellSouth shall perform the functions necessary to combine unbundled network elements in any manner, even if those elements are not ordinarily combined in BellSouth's network, provided that such combination is:
- 2.11.6.4.1 Technically feasible; and
- 2.11.6.4.2 Would not impair the ability of other carriers to obtain access to unbundled network elements or to interconnect with BellSouth's network.
- 2.11.6.5 Upon request, BellSouth shall perform the functions necessary to combine unbundled network elements with elements possessed by TCG in any technically feasible manner.
- 2.11.6.6 If BellSouth denies a request to combine elements pursuant to paragraph 2.11.6.4 and 2.11.6.4.1 or paragraph 2.11.6.5 of this section BellSouth must prove to the state commission that the requested combination is not technically feasible.
- 2.11.6.7 If BellSouth denies a request to combine elements pursuant to paragraph 2.11.6.4 and 2.11.6.4.2 of this section, BellSouth must prove to the state commission that the requested combination would impair the ability of other carriers to obtain access to unbundled network elements or to interconnect with BellSouth's network.
- 2.11.6.8 BellSouth shall also provide written notice to TCG of such denial and the basis thereof pursuant to the BFR process in Attachment 10.

## 2.11.6.9 Rates

2.11.6.9.1 The rates for Ordinarily Combined UNE Combinations shall be the sum of the recurring rates and nonrecurring rates for the stand-alone network elements as set forth in Exhibit A of this Attachment. The rates for Currently Combined UNE combinations shall be the sum of the recurring rates for the stand-alone network elements as set forth in Exhibit A, in addition to a nonrecurring charge set forth in Exhibit A. To the extent TCG requests a Not Typically Combined combination, or to the extent TCG requests any combination for which BellSouth has not developed methods

and procedures to provide such combination, rates and/or methods and procedures for such combination shall be established pursuant to the BFR/NBR process.