# DEXTER-ALMO HEIGHTS WATER DISTRICT FINANCIAL STATEMENTS FOR THE YEAR ENDED DECEMBER 31, 2017

# TABLE OF CONTENTS

<u>Page</u>
Introductory Section General Information (Unaudited)
Financial Section Independent Auditors' Report
Required Supplementary Information  Management's Discussion and Analysis4
Fund Financial Statements Proprietary Fund Financial Statements - Enterprise Fund (Water Fund)
Statement of Net Position
Statement of Revenues, Expenses, and Changes in Net Position
Statement of Cash Flows9
Notes to Financial Statements
Supplementary Information Section Financial Schedules Schedule of Debt Retirement (Unaudited)
Other Information Schedule of Utility Rates and Customers (Unaudited)
Internal Control and Compliance Section Independent Auditors' Report on Internal Control Over Financial Reporting and On Compliance and Other Matters Based on an Audit of Financial Statements Performed in Accordance with Government Auditing Standards

# DEXTER-ALMO HEIGHTS WATER DISTRICT GENERAL INFORMATION (UNAUDITED) DECEMBER 31, 2017

# **Board of Commissioners**

Joe Dan Taylor

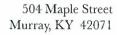
Commissioner

Pat Paschall Charles Boren Commissioner Commissioner

Management

Kathy Wyatt

Office Manager





Michael D. Pierce, CPA, CFP\*, PFS Julie A. Keller, CPA Nathan L. Crafton, CPA

PHONE: 270.753.0274 FAX: 270.753.0275 EMAIL: info@piercecpa.com

## INDEPENDENT AUDITORS' REPORT

To the Board of Commissioners Dexter-Almo Heights Water District Almo, Kentucky

We have audited the accompanying financial statements of the Dexter-Almo Heights Water District, Almo, Kentucky, as of and for the year ended December 31, 2017, and the related notes to the financial statements, as listed in the table of contents.

# Management's Responsibility for the Financial Statements

Management is responsible for the preparation and fair presentation of these financial statements in accordance with accounting principles generally accepted in the United States of America; this includes the design, implementation, and maintenance of internal control relevant to the preparation and fair presentation of financial statements that are free from material misstatement, whether due to fraud or error.

# Auditors' Responsibility

Our responsibility is to express an opinion on these financial statements based on our audit. We conducted our audit in accordance with auditing standards generally accepted in the United States of America. Those standards require that we plan and perform the audit to obtain reasonable assurance about whether the financial statements are free of material misstatement.

An audit involves performing procedures to obtain audit evidence about the amounts and disclosures in the financial statements. The procedures selected depend on the auditors' judgment, including the assessment of the risks of material misstatement of the financial statements, whether due to fraud or error. In making those risk assessments, the auditors consider internal control relevant to the entity's preparation and fair presentation of the financial statements in order to design audit procedures that are appropriate in the circumstances, but not for the purpose of expressing an opinion on the effectiveness of the entity's internal control. Accordingly, we express no such opinion. An audit also includes evaluating the appropriateness of accounting policies used and the reasonableness of significant accounting estimates made by management, as well as evaluating the overall presentation of the financial statements.

We believe that the audit evidence we have obtained is sufficient and appropriate to provide a basis for our audit opinion.



#### Opinion

In our opinion, the financial statements referred to above present fairly, in all material respects, the financial position of Dexter-Almo Heights Water District, as of December 31, 2017, and the changes in financial position and cash flows thereof for the year then ended in accordance with accounting principles generally accepted in the United States of America.

#### Other Matter

### Required Supplementary Information

Accounting principles generally accepted in the United States of America require that the management's discussion and analysis as listed in the table of contents be presented to supplement the basic financial statements. Such information, although not a part of the basic financial statements, is required by the Governmental Accounting Standards Board, who considers it to be an essential part of financial reporting for placing the basic financial statements in an appropriate operational, economic, or historical context. We have applied certain limited procedures to the required supplementary information in accordance with auditing standards generally accepted in the United States of America, which consisted of inquiries of management about the methods of preparing the information and comparing the information for consistency with management's responses to our inquiries, the basic financial statements, and other knowledge we obtained during our audit of the basic financial statements. We do not express an opinion or provide any assurance on the information because the limited procedures do not provide us with sufficient evidence to express an opinion or provide any assurance.

# Other Information

Our audit was conducted for the purpose of forming an opinion on the financial statements that collectively comprise the Dexter-Almo Heights Water District's basic financial statements. The introductory section and supplementary information section, as listed in table of contents, are presented for purposes of additional analysis and are not a required part of the basic financial statements.

The introductory section and supplementary information section have not been subjected to the auditing procedures applied in the audit of the basic financial statements and, accordingly, we do not express an opinion or provide any assurance on it.

#### **Emphasis of Matter**

As discussed in Note 1, the financial statements present only the Dexter-Almo Heights Water District enterprise fund and do not purport to, and do not present fairly the financial position of the City of Almo, Kentucky, as of December 31, 2017, the changes in its financial position, or, where applicable, its cash flows for the year then ended in accordance with accounting principles generally accepted in the United States of America. Our opinion is not modified with respect to this matter.

### Other Reporting Required by Government Auditing Standards

In accordance with Government Auditing Standards, we have also issued our report dated March 28, 2018, on our consideration of Dexter-Almo Heights Water District's internal control over financial reporting and on our tests of its compliance with certain provisions of laws, regulations, contracts, and grant agreements and other matters. The purpose of that report is to describe the scope of our testing of internal control over financial reporting and compliance and the results of that testing, and not to provide an opinion on internal control over financial reporting or on compliance. That report is an integral part of an audit performed in accordance with Government Auditing Standards in considering Dexter-Almo Heights Water District's internal control over financial reporting and compliance.

Puru, Keller & Associates, Ruc Murray, Kentucky March 28, 2018

# DEXTER-ALMO HEIGHTS WATER DISTRICT MANAGEMENT'S DISCUSSION AND ANALYSIS FOR THE YEAR ENDED DECEMBER 31, 2017

As management of the Dexter-Almo Heights Water District, Almo, Kentucky (District), we offer readers of the Dexter-Almo Heights Water District's financial statements this narrative overview and analysis of the financial activities of the District for the fiscal year ended December 31, 2017. We encourage readers to read the information presented here in conjunction with additional information that we have furnished in the District's financial statements, which follows this narrative.

# Financial Highlights

- The assets of the Dexter-Almo Heights Water District exceeded its liabilities at the close of the fiscal year by \$776,932 net position.
- The District's total net position decreased by \$29,664.
- Operating revenues were \$231,779, an increase of \$10,683 compared to the prior year.
- Operating expenses were \$266,989, an increase of \$12,830 compared to the prior year.

# Overview of the Financial Statements

This management's discussion and analysis is intended to serve as an introduction to the Dexter-Almo Heights Water District's basic financial statements. The basic financial statements consist of two components: 1) fund financial statements, and 2) notes to the financial statements. In addition to the basic financial statements, this report also contains supplementary information that will enhance the reader's understanding of the financial condition of the District.

#### Fund Financial Statements

A fund is a grouping of related accounts that is used to maintain control over resources that have been segregated for specific activities or objectives. The District, like other state and local governments, uses fund accounting to ensure and demonstrate compliance with finance-related legal requirements. All of the District's funds are accounted for as proprietary funds.

Proprietary funds are used by governments who are financed and operated in a matter similar to private business enterprises, where the intent is that the costs of providing services to the general public on a continuing basis be financed or recovered primarily through user charges. These statements offer short-term and long-term financial information about its activities. The Dexter-Almo Heights Water District maintains only one type of proprietary fund; an enterprise fund (the Water Fund).

The Statement of Net Position presents the financial position of the District on a full accrual historical cost basis. The statement includes all of the District's assets and liabilities, with the difference reported as net position. It also provides the basis for computing rate of return, evaluating the capital structure of the District, and assessing the liquidity and financial flexibility of the District.

The Statement of Revenues, Expenses, and Changes in Net Position presents the results of the business activities over the course of the fiscal year and information as to how the net position changed during the year. All changes in net position are reported as soon as the underlying event giving rise to the change occurs, regardless of the timing of the related cash flows. The statement measures the success of the District's operations and can be used to determine whether the District has successfully recovered all of its costs. This statement also measures the District's profitability and credit worthiness.

The Statement of Cash Flows presents changes in cash and cash equivalents, resulting from operational, financial, and investing activities. This statement presents cash receipts and cash disbursement information, without consideration of the earnings event, when an obligation arises.

The Notes to the Financial Statements provide required disclosures and other information that are essential to a full understanding of material data provided in the statements. The notes present information about the District's accounting policies, significant account balances and activities, material risks, obligations, commitments, contingencies, and subsequent events, if any.

# DEXTER-ALMO HEIGHTS WATER DISTRICT MANAGEMENT'S DISCUSSION AND ANALYSIS FOR THE YEAR ENDED DECEMBER 31, 2017

# Financial Analysis

One of the most important questions asked about the District's finances is "Is the District, as a whole, better off or worse off as a result of the year's activities?" The Statement of Net Position and the Statement of Revenues, Expenses, and Changes in Net Position report information about the District's activities in a way that will help answer this question. These two statements report the net position of the District, and the changes in the net position. Net position is one way to measure the financial health or financial position of the District. Over time, increases and decreases in the District's net position is an indicator of whether its financial health is improving or deteriorating. However, you will need to also consider other non-financial factors such as changes in economic condition, customer growth, and legislative mandates.

The District's total net position decreased by \$29,663 during the fiscal year ended December 31, 2017. The analysis below focuses on the District's net position and changes in net position during the year.

# Dexter-Almo Height Water District's Net Position December 31, 2017 and 2016

Total	Business	s Type
LOGGI	Dusines	SIYUU

	Acti	ivities	Increase (Decrease		
	2017	2016	\$	%	
Current and Other Assets	\$ 64,643	\$ 78,207	\$ (13,564)	-17.34%	
Capital Assets, Net	819,864	840,613	(20,749)	-2.47%	
Total Assets	884,507	918,820	(34,313)	-3.73%	
Current Liabilities	24,469	19,450	5,019	25.80%	
Long-Term Liabilities	83,106	92,774	(9,668)	-10.42%	
Total Liabilities	107,575	112,224	(4,649)	-4.14%	
Net Investment in Capital Assets	736,758	747,839	(11,081)	-1.48%	
Unrestricted	40,174	58,757	(18,583)	-31.63%	
Total Net Position	\$ 776,932	\$ 806,596	\$ (29,664)	-3.68%	

Changes in the District's net position can be determined by reviewing the following condensed Statement of Revenues, Expenses, and Changes in Net Position for the years presented.

# Dexter-Almo Heights Water District's Changes in Net Position For the Year Ended December 31, 2017 and 2016

Total Business Type

	Acti	vities	Increase (D	ecrease
	2017	2016	\$	%
Operating Revenues	\$ 231,779	\$ 221,096	\$ 10,683	4.83%
Nonoperating Revenues	23_	23		0.00%
Total Revenues	231,802	221,119	10,683	4.83%
Operating Expenses	266,989	254,158	12,831	5.05%
Nonoperating Expenses	4,518	5,003	(485)	-9.69%
Total Expenses	271,507	259,161	12,346	4.76%
Change In Net Position	(39,705)	(38,042)	(1,663)	4.37%
Net Position - Beginning of Year	806,596	837,638	(31,042)	-3.71%
Donated Capital	10,041	7,000	3,041	43.44%
Net Position - End of Year	\$ 776,932	\$ 806,596	\$ (29,664)	-3.68%

# DEXTER-ALMO HEIGHTS WATER DISTRICT MANAGEMENT'S DISCUSSION AND ANALYSIS FOR THE YEAR ENDED DECEMBER 31, 2017

Operating revenues showed a 4.83% increase from 2016 to 2017. The increase in operating revenues in 2017 was mainly due to the increase in demand. Operating expenses increased by 5.05% from 2016 to 2017 primarily due to an increase in water purchase price. Ending net position showed a decrease of 3.68% for 2017, compared to 2016.

For the year ended December 31, 2017, budgeted revenues totaled \$211,000. Actual revenues of \$231,779 exceeded budgeted revenues by \$20,779. For the year ended December 31, 2017, budgeted expenses totaled \$228,030. Actual expenses for the year were \$266,988, which exceeded the budget by \$38,958. There were no amendments to the budget throughout the year.

#### Capital Assets

At the end of the fiscal year ended December 31, 2017, the District had \$819,864 (net of accumulated depreciation) invested in a broad range of District capital assets. This investment includes land, land improvements, plants in service, buildings, improvements, vehicles, and office equipment. This investment represents an overall decrease (net of increases and decreases) of \$20,749 from last year. The following table summarizes the District's capital assets and changes therein, for the years presented.

# Dexter-Almo Heights Water District's Capital Assets

		siness Type tivities	Increase (Decrease		
	2017	2016	\$	%	
Land	\$ 11,996	\$ 11,996	\$ -	0.00%	
Land Improvements	12,540	12,540	-	0.00%	
Plants in Service	1,357,256	1,352,278	4,978	0.37%	
Buildings and Improvements	26,679	26,679	•	0.00%	
Vehicles	16,000	16,000	-	0.00%	
Office Equipment	9,224	9,224		0.00%	
Capital Assets	1,433,695	1,428,717	4,978	0.35%	
Less Accumulated Depreciation	613,831	588,104	25,727	4.37%	
Net Capital Assets	\$ 819,864	\$ 840,613	\$ (20,749)	-2.47%	

#### Long-term Liabilities

At the end of the fiscal year ended December 31, 2017, the District had \$83,106 of installment debt. This installment debt matures December 15, 2024. The note bears an interest rate 5.25%. Payments are made semi annually in the amount of \$7,172.

#### Economic Factors and Next Year's Rates

During the fiscal year ended December 31, 2017, economic conditions remained relatively the same as the prior fiscal year. Residential growth or industry in the area would increase sales revenue and better the District's overall financial condition.

### Request for Information

This report is designed to provide a general overview of the District's finances for all those with an interest in the District's finances and to demonstrate the District's accountability for the money it receives. Question concerning any information in the report or requests for any additional information should be directed to the Office Manager of Dexter-Almo Heights Water District, 351 Almo Rd., Almo, Kentucky 38254.

# DEXTER-ALMO HEIGHTS WATER DISTRICT STATEMENT OF FINANCIAL POSITION DECEMBER 31, 2017

	Business-type Activities		
ASSETS			
Cash and Cash Equivalents	\$ 35,251		
Restricted Cash	6,755		
Trade Accounts Receivable, Net	22,637		
Capital Assets, Net	819,864		
Total Assets	884,507		
LIABILITIES			
Accounts Payable	16,942		
Accrued Taxes	2,004		
Customer Meter Deposits	5,523		
Note Payable - The Murray Bank	83,106		
Total Liabilities	107,575		
NET POSITION			
Net Investment in Capital Assets	736,758		
Unrestricted	40,174		
Total Net Position	\$ 776,932		

# DEXTER-ALMO HEIGHTS WATER DISTRICT STATEMENT OF REVENUES, EXPENSES, AND CHANGES IN NET POSITION FOR THE YEAR ENDED DECEMBER 31, 2017

		siness-type Activities
Operating Revenues	-	
Water Service - Residential	\$	230,305
Non Utility Income - Fees		1,474
Total Operating Revenues		231,779
Operating Expenses		
Water Purchases		118,092
Operating Supplies		14,658
Water Testing		2,350
Taxes & Licenses		698
Utilities		
		1,187
Commissioner Fees		7,200
Salaries and Wages		49,526
Repairs and Maintenance		13,804
Employee Benefit		988
Postage and Office Supplies		9,113
Legal and Professional		4,272
Insurance		4,363
Advertising		1,635
Telephone		2,994
Payroll Taxes		4,508
Miscellaneous		1,612
Vehicle Expense		4,263
Depreciation		25,726
Total Operating Expenses		266,989
Operating Income (Loss)		(35,210)
Non-operating Revenues (Expenses)		
Interest Income		23
Interest Expense		(4,518)
Total Non-operating Revenues (Expenses)		(4,495)
Change in Net Position		(39,705)
Net Position, Beginning of Year		806,596
Donated Capital		10,041
Net Position, End of Year	\$	776,932

# DEXTER-ALMO HEIGHTS WATER DISTRICT STATEMENT OF CASH FLOWS FOR THE YEAR ENDED DECEMBER 31, 2017

Cash Flows from Operating Activities	
Cash Received from Customers	\$ 227,700
Cash Paid to Suppliers of Goods and Services	(183,830)
Cash Paid to Employees and Commissioners	(56,726)
Interest Received	 23
Net Cash Provided by Operating Activities	 (12,833)
Cash Flows from Investing Activities	
Additions to Waterworks System	(4,977)
Net Cash Provided by Investing Activities	 (4,977)
Cash Flows from Financing Activities	
Principal Paid on Debt	(9,668)
Donated Capital	10,041
Net Cash Provided by Financing Activities	373
Net Increase in Cash and Cash Equivalents	(17,437)
Cash, Cash Equivalents, and Restricted Cash, Beginning of Year	 59,443
Cash, Cash Equivalents, and Restricted Cash, End of Year	\$ 42,006
Reconciliation of Operating Income to Net Cash Provided by Operating Activities:	
Change in Net Position	\$ (39,705)
Adjustments to Reconcile Operating Income to Net Cash Provided by Operating Activities:	
Depreciation	25,726
Changes in Assets and Liabilities:	
Accounts Receivable	(3,873)
Accounts Payable	6,548
Accrued Taxes	(1,323)
Customer Deposits	 (206)
Total Adjustments	1,146
Net Cash Provided by Operating Expenses	\$ (12,833)
Reconciliation of Cash and Cash Equivalents	
Cash and Cash Equivalents	\$ 42,006
	\$ 42,006

#### NOTE 1 - SIGNIFICANT ACCOUNTING POLICIES

The Dexter-Almo Heights Water District is a de jure Water District, situated wholly in Calloway County, Kentucky, and exists by virtue of a Judgment and Order of the Calloway County Fiscal Court.

On April 24, 1964, the Commissioners of Dexter-Almo Heights Water District adopted a resolution providing for the construction and installation of a water-works system in and for said District, and authorizing the issuance of Waterworks System Revenue Bonds to provide for the costs thereof. On May 22, 1964, bonds in the amount of \$225,000 were sold and construction of the system was completed in December 1964. During the calendar year 1976, the District received funds from the Kentucky Highway Department for relocation of water lines. Existing lines were included in property acquired by the Kentucky Highway Department to be used in construction of a four-lane highway from Murray to Benton, Kentucky. Said funds were used to offset the cost of laying new lines to replace those lost to the Highway Department. Additional funds were received during 1979 from the Kentucky Highway Department for relocation of other water lines due to the relocation mentioned above. These additional funds were also used to offset the cost of laying new lines and replacing those lost to the Highway Department.

# A. Reporting Entity

Dexter-Almo Heights Water District, for financial statement purposes, includes all of the assets and liabilities relevant to the operations of the District. The financial statements presented herein do not include any other agencies, organizations, or component units; including the City of Almo, Kentucky.

#### B. Fund Financial Statements

An enterprise fund is a type of proprietary fund used to account for the operations of the Dexter-Almo Heights Water District, which is financed and operated in a manner similar to private business enterprises, where the intent is that the costs of providing services be financed or recovered primarily through user charges.

The District reports only one fund, which is a proprietary fund. The Water Fund accounts for water services provided to customers. All revenues are derived from fees charged for monthly water usage.

### C. Measurement Focus, Basis of Accounting, and Financial Statement Presentation

The accounting and financial reporting treatment is determined by the applicable measurement focus and basis of accounting. Measurement focus indicates the type of resources being measured, such as current financial resources of economic resources. The basis of accounting indicates the timing of transactions or events in recognition in the financial statements.

The District's financial statements are reported using the economic resources measurement focus and the full accrual basis of accounting in accordance with accounting principles generally accepted in the United States of America. Revenues are recorded when earned and expenses are recorded when a liability is incurred, regardless of the timing of related cash flows. The accounting policies of the District conform to applicable accounting principles generally accepted in the United States of America, as defined by the Governmental Accounting Standards Board (GASB).

Proprietary funds distinguish operating revenues and expenses from non-operating items. Operating revenues and expenses generally result from providing services and producing and delivering goods in connection with a proprietary fund's principal ongoing operations. The principal operating revenues of the District are charges to customers for sales and services. Operating expenses for the District include the cost of sales and services, administrative expenses, and depreciation on capital assets. All revenues and expenses not meeting this definition are reported as non-operating revenues and expenses.

# NOTE 1 - SIGNIFICANT ACCOUNTING POLICIES (CONTINUED)

# D. Assets, Liabilities, and Net Position

# **Deposits and Investments**

The District's cash and cash equivalents are considered to be cash on hand, demand deposits, and short-term investments with original maturities of three months or less from the date of acquisition.

#### **Trade Accounts Receivable**

Trade accounts receivable results from unpaid billings for water sales and service to customers. All trades receivable is shown net of an allowance for uncollectible accounts. The allowance for uncollectible customer accounts recorded by the District is based on past history of uncollectible accounts and management's analysis of current accounts.

# **Inventories and Prepaid Items**

All inventories, principally materials and supplies, are valued as cost. These costs are recorded as expenses when acquired. Inventory on hand at the end of the period is recorded as an asset (purchase method).

Certain payments to vendors reflect costs applicable to future accounting periods and are recorded as prepaid items in the financial statements.

# Capital Assets

Capital assets, which include land, land improvements, plants in service, buildings, improvements, equipment, and vehicles are defined by the District as assets with an initial cost of more than \$500 and an estimated useful life in excess of one year. Such assets are recorded at historical cost if purchased or constructed. Assets acquired through contributions from developers or other customers are capitalized at their estimated market value at the date of the donation.

Additions, improvements, and other capital expenditures that significantly extend the useful life of an asset are capitalized. Other costs incurred for repairs and maintenance are expensed as incurred. The District has no policy on capitalization of interest on fixed assets. Depreciation on capital assets is calculated on the straight-line basis over the following estimated useful lives:

	Years
Land Improvements	20
Plants in Service	20-62.5
Building and Improvements	10-39
Vehicles	10
Office Equipment	5-10

# NOTE 1 - SIGNIFICANT ACCOUNTING POLICIES (CONTINUED)

# D. Assets, Liabilities, and Net Position (Continued)

#### **Net Position**

Net position represents the difference between assets and liabilities. In the District's financial statements, net position should be reported in one of three categories: net investment in capital assets, restricted, or unrestricted.

Net position reported as "net investment in capital assets" represents total capital assets, net of accumulated depreciation, and net of long-term borrowing attributable to acquisition, construction, or improvement of capital assets, if applicable. Unspent proceeds of borrowings made for capital investment should not be considered in calculating the amount of investment in capital assets. Such unspent proceeds and the related debt would be included in calculating restricted net position. The District had a "net investment in capital assets" position of \$736,758 as of December 31, 2017.

Net position should be reported as restricted when constraints placed on net position use are either externally imposed by creditors, grantors, contributors, or laws or regulations of other governments or imposed by laws through constitutional provisions or enabling legislation. The District did not have a restricted position as of December 31, 2017.

Unrestricted net position contains those that do not meet the definition of "net investment in capital assets" or "restricted", as described above. Management's designation of unrestricted net assets (typically, designations of fund balances) should not be reported on the face of the statements of net position; however, these designations can be disclosed in the notes to the financial statements. The District had an unrestricted position of \$40,175 as of December 31, 2017.

#### E. Accrued Compensated Absences

Compensation for accumulated vacation days was not considered to be material and has not been recorded as a liability in the financial statements. Employees awarded vacation days routinely use the days in the year they are awarded and do not carry forward any days.

#### F. Estimates

The preparation of financial statements in conformity with generally accepted accounting principles requires management to make estimates and assumptions that affect certain reported amounts and disclosures. Accordingly, actual results could differ from those estimates.

### NOTE 2 – DEPOSITS AND INVESTMENTS

The District maintains its cash deposits in accounts at a local bank. At year-end, the carrying amount of the District's deposits, was \$42,066 and the combined bank balances were \$43,897. All of the bank balances are covered by the Federal Deposit Insurance Corporation (FDIC), up to \$250,000 per bank.

Custodial credit risk for deposits is the risk that in the event of a bank failure, the District's deposits may not be returned or that the District will not be able to recover collateral securities in the possession of an outside party. Therefore, as of December 31, 2017, none of the District's deposited funds were exposed to custodial credit risk.

The District retains a meter fund, which is considered restricted. The purpose of these funds is to pay back refundable meter deposits. As of December 31, 2017, there was \$6,755 in the meter fund to pay back those refundable deposits.

# NOTE 3 - ACCOUNTS RECEIVABLE - TRADE

Accounts receivable – trade as of December 31, 2017 were made up of the following:

Receivable from Customers

\$ 22,637

# NOTE 4 - CAPITAL ASSETS

The following is a summary of capital asset changes for the year ended December 31, 2017:

# Business-Type Activities:

	Beginning			Ending	
	Balance	Additions	Deductions	Balance	
Capital assets, not being depreciated					
Land	\$ 11,996	\$ -	\$ -	\$ 11,996	
Total capital assets not being depreciated	11,996	-		11,996	
Capital assets, being depreciated					
Land Improvements	12,540	-	-	12,540	
Plants in Service	1,352,278	4,977	•	1,357,255	
Buildings and Improvements	26,679	-	-	26,679	
Vehicles	16,000	-	-	16,000	
Office Equipment	9,224			9,224	
Total capital asset being depreciated	1,416,721	4,977	-	1,421,698	
Less accumulated depreciation:					
Land Improvements	12,540	•	-	12,540	
Plant in Service	541,890	22,842	-	564,732	
Buildings and Improvements	18,468	1,127	-	19,595	
Vehicles	6,880	1,520	-	8,400	
Office Equipment	8,326	237	<u>-</u>	8,563	
Total accumulated depreciation	588,104	25,726		613,830	
Total capital assets being depreciated, net	828,617	(20,749)		807,868	
Total capital assets, net	\$ 840,613	\$ (20,749)		\$ 819,864	

# NOTE 4 - CAPITAL ASSETS (CONTINUED)

Depreciation expense for the year ended December 31, 2017, was \$25,726, all of which is attributed to the Water Fund.

# NOTE 5 - PAYABLES AND ACCRUALS

Accounts payable and accrued taxes include amounts due to vendors, contractors, or governmental agencies as of December 31, 2017. As of December 31, 2017, the total payables and accruals totaled \$16,942 and \$2,004 respectively.

#### NOTE 6 - NOTES PAYABLE

The District obtained a line of credit in the amount of \$150,000 from The Murray Bank on December 12, 2005 for the purpose of timely paying construction costs related to the Flint Rd/West Fork Rd Water Main Extension project. The project expenses were partially reimbursed under a grant from the Kentucky Infrastructure Authority. The project has been completed.

The line of credit matured December 15, 2009 and was converted to a note payable. Payments are made semi-annually in June and December. As of December 31, 2017 the balance due on the note payable was \$83,106. Effective December 9, 2017, the interest rate was increased from 5% to 5.25% and the semi annual payment amount is \$7,172.43

A summary of changes in the long-term liabilities of the District at December 31, 2017 is as follows:

	A	Amount					A	mount
	Ou	tstanding	İss	sued,	R	etired,	Out	tstanding
	1	/1/2016	Curre	nt Year	Curr	ent Year	12/	31/2017
Note Payable - The Murray Bank	\$	92,774	\$	_	\$	9,668	\$	83,106

The debt service requirements on the above note are as follows:

Ending						
December 31	P	Principal		Interest		Total
2018	\$	10,106	\$	4,239	\$	14,345
2019		10,644		3,701		14,345
2020		11,211		3,134		14,345
2021		11,809		2,536		14,345
2022		12,438		1,907		14,345
2023		13,100		1,245		14,345
2024		13,798		547		14,345
Total	\$	83,106	\$	17,309	\$	100,415

# NOTE 8 - STEWARDSHIP, COMPLIANCE, AND ACCOUNTABILITY

# Compliance with Finance Related Legal and Contractual Provisions

The District incurred no material violation of finance related legal and contractual provisions.

#### **Net Position Deficit**

The District did not have deficit net position balances at December 31, 2017.

# NOTE 9 – CONTINGENCIES AND UNCERTAINTIES

There are currently no known pending litigations, contingencies or uncertainties against Dexter-Almo Heights Water District.

### NOTE 10 - RELATED PARTY TRANSACTIONS

During audit inquiries and review of related financial data, there were no material transactions with any related parties during the current year under audit.

### NOTE 11 - RISK MANAGEMENT AND INSURANCE


The District is exposed to various risks of loss related to torts, theft of, damage to, and destructions of assets, errors and omissions, injuries to employees, and natural disasters. The District has elected to obtain various insurance policies to transfer risks to commercial insurance companies. Claims have not exceeded insurance coverage in any of the preceding three years.

### **NOTE 12 – CONCENTRATIONS**

Dexter-Almo Heights Water District operates in Calloway County, Kentucky. Due to the concentrations in a particular geographical location, there is a risk that if this specific geographical location were to face economic hardship, participants may relocate and revenues could decrease significantly.

#### NOTE 13 - SUBSEQUENT EVENTS

Dexter-Almo Heights Water District has evaluated subsequent events through March 28, 2018, the date which the financial statements were available to be issued.



# DEXTER-ALMO HEIGHTS WATER DISTRICT SCHEDULE OF DEBT RETIREMENT (UNAUDITED) FOR THE YEAR ENDED DECEMBER 31, 2017

# Fiscal Year Ended

December 31	Requirements for the Year Ending January 31					
	P	rincipal	I	nterest	Total	
2018	\$	10,106	\$	4,239	\$	14,345
2019		10,644		3,701		14,345
2020		11,211		3,134		14,345
2021		11,809		2,536		14,345
2022		12,438		1,907		14,345
2023		13,100		1,245		14,345
2024		13,798		547		14,345
Total	\$	83,106	\$	17,309	\$	100,415

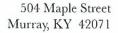
# DEXTER-ALMO HEIGHTS WATER DISTRICT SCHEDULE OF UTILITY RATES AND CUSTOMERS (UNAUDITED) FOR THE YEAR ENDED DECEMBER 31, 2017

# Water Rates:

	All C		
First 2,000 gallons	\$	14.07	
Next 3,000 gallons	\$	5.41	Per 1,000 gallons
Next 5,000 gallons	\$	4.71	Per 1,000 gallons
Next 10,000 gallons	\$	4.41	Per 1,000 gallons
Over 20,000 gallons	\$	3.41	Per 1,000 gallons

Customers: 822

ADDITIONAL REPORTS REQUIRED BY GOVERNMENTAL AUDITING STANDARDS





Michael D. Pierce, CPA, CFP\*, PFS Julie A. Keller, CPA Nathan L. Crafton, CPA

PHONE: 270.753.0274 FAX: 270.753.0275 EMAIL: info@piercecpa.com

# INDEPENDENT AUDITORS' REPORT ON INTERNAL CONTROL OVER FINANCIAL REPORTING AND ON COMPLIANCE AND OTHER MATTERS BASED ON AN AUDIT OF FINANCIAL STATEMENTS PERFORMED IN ACCORDANCE WITH GOVERNMENT AUDITING STANDARDS

To the Board of Commissioners Dexter-Almo Heights Water District Almo, Kentucky

We have audited, in accordance with the auditing standards generally accepted in the United States of America and the standards applicable to financial audits contained in *Government Auditing Standards* issued by the Comptroller General of the United States, the financial statements of the business-type activities and the major fund of Dexter-Almo Heights Water District, as of and for the year ended December 31, 2017, and the related notes to the financial statements, which collectively comprise Dexter-Almo Heights Water District's basic financial statements and have issued our report thereon dated March 28, 2018.

# **Internal Control over Financial Reporting**

In planning and performing our audit of the financial statements, we considered Dexter-Almo Heights Water District's internal control over financial reporting (internal control) to determine the audit procedures that are appropriate in the circumstances for the purpose of expressing our opinions on the financial statements, but not for the purpose of expressing an opinion on the effectiveness of the Dexter-Almo Heights Water District's internal control. Accordingly, we do not express an opinion on the effectiveness of the Dexter-Almo Heights Water District's internal control.

A deficiency in internal control exists when the design or operation of a control does not allow management or employees, in the normal course of performing their assigned functions, to prevent, or detect and correct, misstatements on a timely basis. A material weakness is a deficiency, or a combination of deficiencies, in internal control such that there is a reasonable possibility that a material misstatement of the entity's financial statements will not be prevented, or detected and corrected on a timely basis. A significant deficiency is a deficiency, or a combination of deficiencies, in internal control that is less severe than a material weakness, yet important enough to merit attention by those charged with governance.

Our consideration of internal control was for the limited purpose described in the first paragraph of this section and was not designed to identify all deficiencies in internal control that might be material weaknesses or significant deficiencies. Given these limitations, during our audit we did not identify any deficiencies in internal control that we consider to be material weaknesses. However, material weaknesses may exist that have not be identified.



#### **Compliance and Other Matters**

As part of obtaining reasonable assurance about whether Dexter-Almo Heights Water District's financial statements are free from material misstatement, we performed tests of its compliance with certain provisions of laws, regulations, contracts, and grant agreements, noncompliance with which could have a direct and material effect on the determination of financial statement amounts. However, providing an opinion on compliance with those provisions was not an objective of our audit, and accordingly, we do not express such an opinion. The results of our tests disclosed no instances of noncompliance or other matters that are required to be reported under Government Auditing Standards.

# **Purpose of this Report**

The purpose of this report is solely to describe the scope of our testing of internal control and compliance and the results of that testing, and not to provide an opinion on the effectiveness of the entity's internal control or on compliance. This report is an integral part of an audit performed in accordance with Government Auditing Standards in considering the entity's internal control and compliance. Accordingly, this communication is not suitable for any other purpose.

Pierce, Keller & Associates, PLLC

Pieru, Keller & Associates, Puc

Murray, Kentucky March 28, 2018