RECEIVED

MATHIS, RIGGS, PRATHER & RATLIFF, P.S.C.

ATTORNEYS AT LAW 500 MAIN STREET, SUITE 5 SHELBYVILLE, KENTUCKY 40065 APR - 4 2016

Public Service Commission

TELEPHONE: (502) 633-5220 FAX: (502) 633-0667

E-MAIL: donaldtprather@gmail.com

April 1, 2016

Fubilit Collige

Commission

Jeff Derouen, Executive Director Kentucky Public Service Commission 211 Sower Blvd P.O. Box 615 Frankfort, KY 40602

> Re: U.S. 60 Water District Alleged Failure to Comply with 807 KAR 5:006, Sections 26 and 27, and 807 KAR 5:066, Section 7 Case No. 2015-00037

Dear Mr. Derouen:

C. LEWIS MATHIS, JR.

T. SHERMAN RIGGS

DONALD. T. PRATHER NATHAN T. RIGGS ERIN R. RATLIFF

Enclosed are the original and ten copies of U.S. 60 Water District's Notice of Filing of Tank Inspection Reports in regard to the captioned action.

Thank you very much for your attention to this matter. Please contact me if you have any questions regarding this matter.

Yours truly,

MATHIS, RIGGS, PRATHER & RATLIFF, P.S.C.

By: & Main Donald T. Prather

DTP/pm Enclosures

COMMONWEALTH OF KENTUCKY

BEFORE THE PUBLIC SERVICE COMMISSION

))

)

)

In the Matter of:

1 1

U.S. 60 WATER DISTRICT

ALLEGED FAILURE TO COMPLY WITH 807 KAR 5:006, SECTIONS 26 AND 27, AND 807 KAR 5:066, SECTION 7 CASE NO. 2015-00037

NOTICE OF FILING OF TANK INSPECTION REPORTS

Comes U.S. 60 Water District of Shelby and Franklin Counties, Kentucky ("U.S. 60"), by counsel, and in compliance with Paragraph 2 of the Stipulation of Facts and Settlement Agreement which was incorporated into the Public Service Commission's ("PSC") Order entered herein on August 17, 2015, submits herewith the Inspection Reports of U.S. 60's Clay Village Standpipe and Driscoll Road Elevated Storage Tank. The inspections were conducted on March 7, 2016 by Wet or Dry Tank Inspections. Both Inspection Reports were thoroughly reviewed at U.S. 60's March 15, 2016 Board meeting.

The Driscoll Road tank inspection report does not show any structural issues. It recommends the tank be painted within the next two to three years. Accordingly, at U.S. 60's March 15, 2016 meeting, the following action was taken:

"After discussion concluded, upon motion duly seconded, the Commissioners voted to install VFD pumps, motors and drives in the Graefenburg pump station, then advertise for bids to repaint the inside and outside of the Driscoll tank in the fall of 2017."

RECEIVED

APR - 4 2016 Public Service Commission The Inspection Report of the Clay Village Standpipe also concluded the tank needs repainting. It has lead paint, and the estimated cost of repainting the tank is in excess of \$150,000. The report also notes a sunken area in the steel roof and recommends that this problem be addressed immediately because the additional weight of the water accumulating in that depression might create over time a very serious structural issue with the tank. The report estimates the cost of repairs to the roof at a minimum of \$40,000-\$50,000. The report concludes U.S. 60 should evaluate whether or not to keep this tank in the system given the minimum repair and painting expenses are estimated to exceed \$200,000.

5

The Commissioners, U.S. 60's consulting engineer, and U.S. 60's manager extensively discussed the future of the Clay Village tank at the March 15, 2016 Board meeting. Once the Shelbyville transmission main and pump station are in operation, the Clay Village tank will not be needed. Bids for the Shelbyville transmission main and pump station project were due March 24, 2016, and assuming PSC approval of the project, the engineer expects it to be in operation before freezing weather sets in this year.

Accordingly, the Commissioners took the following action:

"After discussion concluded, upon motion duly seconded, the Commissioners voted to lower the water level in the Clay Village tank to a point where the tank will be stable and water inside it kept fresh. A sump pump will be immediately installed on the roof of the tank. The tank will be taken out of service when the Shelbyville transmission line and pump station are in service."

Since the March Board meeting, the sump pump has been installed and tested on the roof of the tank.

WHEREFORE, U.S. 60 respectfully submits the attached Tank Inspection Reports in compliance with the PSC's August 17, 2015 Order.

Respectfully submitted,

MATHIS, RIGGS, PRATHER & RATLIFF, P.S.C.

By 102.00

Donald T. Prather 500 Main Street, Suite 5 Shelbyville, Kentucky 40065 Phone: (502) 633-5220 Fax: (502) 633-0667

Ground Storage Inspection Report

Inspected By WET OR DRY WATER TANK INSPECTION

Year Built: 1965

Original Builder: Unknown

Date of Inspection: 7 March 2016 Location: Clay Village

City: Shelbyville State Ky.

Present Owner: US 60 Water Original Owner: Same

Type of Tank Standpipe

PART I

Description of Tank : Standard Standpipe

1. Capacity: 100,000

Year Built: 1965

- 2. Diameter Tank: 1'
- 3. Number of Panels 9.5 Sections
- 4. Type Construction (Riveted, Welded): Welded
- 5. Type Roof: Domed
- 6. Height 75'

Part II Foundation Conditions

- Are there any indications of foundation settlement? No Describe:
- 2. Is concrete or grout chipped or cracked? Yes.

Describe:

Eist .

- 3. Is soil around base of tank saturated with water? Are there any indications of underground pipe leaks? No.
- 4. What is condition of pump house? Fair

PART III

Condition of Paint

A. General information About Previous Paintings (If Available):

1. Date of last painting:	Inside: Unknown
	Outside: Unknown
2. Surface preparation used:	Inside: Unknown
3.Paint system or type paint:	Outside: Unknown Inside: Looks like epoxy
	Outside: Looks like alkyd

4. General comments concerning last or prior painting: (Dates, type paints, etc. for previous systems)Tank interior steel was heavily pitted prior to last painting

B. Condition of Paint on Structure (Shell, including Base Plates, Ladders)

1. Are base plates, anchor bolts and anchor bolt chairs well protected by paint?

- 2. Is ladder well covered by paint? No
- 3. Are ladder lugs well covered by paint? No
- 4. Are cages well covered by paint? No
- 5. Estimated percentage of topcoat or coats in good condition. 25%
- 6. General condition of primer. Poor
- 7. Estimated percentage of primer in good condition: 25%

C. Condition of Paint on outside of tank:

1. Outside of Tank Shell:

General condition of topcoat or coats. Poor

Estimated percentage of topcoat or coats in good condition. 25%

General condition of primer Poor

Estimated percentage of primer in good condition: 25%

2. Outside of Tank Roof:

General condition of topcoat or coats: Poor

Estimated percentage of topcoat or coats in good condition. 25%

- 3. Are roof manhole and finiel vent well covered by paint? No
- 4. General comments about any paint failure. Age

D. Condition of Paint on inside of tank:

1. Underside of roof and inside of shell above high water line: See video footage.

General condition of topcoat or coats: See video footage.

Estimated percentage of topcoat or coats in good condition? 10%

General condition of primer. Poor

Estimated percentage of primer in good condition. 10%

2. Inside of Tank Shell:

General condition of topcoat or coats: Poor

Estimated percentage of topcoat or coats in good condition: 10%

General condition of primer: Poor

Estimated percentage of primer in good condition: 10%

3. Inside Tank Bottom:

General condition of top coat or coats: Poor

Estimated percentage of topcoat or coats in good condition: 10%

General condition of primer: **Poor** Estimated percentage of primer in good condition: **10%**

Is bottom covered with mud or scale? Yes

What Depth? Less than 1 inch

- 4. General comments about any paint failure: See last page
- 5. General comments about any paint failure on inside of tank: See last page

E. Recommendations for cleaning and painting: SEE LAST PAGE

PART IV Condition of Metal

A. Shell:

1. Are anchor bolts and nuts in good condition? There is extensive coating failure.

Are anchor bolt nuts tight? Yes

2. Condition of anchor bolt connections to sidewall. Heavy rust

Are anchor bolt connections or chairs on columns and cylinder in good condition? Heavy rust Describe:

3. Has dirt or rust accumulated on roof? Yes

Is roof in good condition? No(imploded)

4. General comments on condition of shell: See last page

B. Outside of Tank:

- 1. Is there any rusting or pitting on the outside of the tank? Yes- there are numerous large sections where the coating has failed and primer have been exposed. Subsequently there are a small number of small areas of pitting and rusting. There are no larger areas where rusting and pitting have yet occurred.
- 2. Is there any rusting or pitting on the outside of the tank roof? No

Describe: See pictures

- 3. Is the connection of roof to shell in good condition? Yes
- 4. If the tank is riveted, state the condition of laps and rivets on outside of shell and roof? N/A
- 5. Are there any indications of leaks in shell? No.

Describe:

6. General comments on condition of shell metal: Excellent

C. Inside of Tank:

1. Was the tank emptied for inspection? No If not completely emptied, state how far down: 6'

2. If the tank is riveted, have lapped seams and rivet heads been seal welded? N/A

Describe any previous repairs to inside areas: None found.

General comments on condition of metal inside bottom: Good

Is pitting local or general? General

General comments on condition of metal inside roof: Good

PART V

-- ,

1

Condition of Accessories

A. Is ladder safe? No	
Type of climbing safety device: None	
B. Is shell ladder fixed or revolving? Fixed	
Is it safe? Yes	
Are lugs and bolts in good condition? Yes	
C. Is roof ladder fixed or revolving: Fixed Is it safe? No	
Are lugs, bolts, trolley, etc. in good condition? No	
Describe: Twisted	
Type of climbing safety device on roof ladder: None	
Condition:	
If no climbing safety device length of ladder: N/A	
D. Is finial or vent in good condition? No	
Are bolts in good condition? N/A	
Describe: Twisted and screen needs replacing(see pics)	
E. Is roof manhole in good condition? No	
Describe: Rusted and comprised	
F. Does tank have a float-type indicator? No	
Is it in good condition and working? N/A	
G. Does tank have inside tank ladder? No Is it in good condition? N/A Is it safe? Describe:	
H. Does tank have inside spider? No Is it in good condition?	
Size number? Describe :	
I. Are any pipes or valves leaking? No	

.

J. Do pipes in valve fit have frost casing? Yes

Are they in good condition and well supported? No Describe: Need replacing

K. Does tank have a cathodic protection system? NoIf so, give manufacturer and condition of anodes:

M. Type of overflow? Pipe. Size: 6"Condition: Pipe cap is in very poor condition.

N. Other accessories: None

, . ,

, . ,

PART VI

Repairs and Recommended Repairs

1. Repairs made by inspector: Temporary vent screen

2. Recommended Repairs: Wet or Dry has a KY registered P.E. structural engineer that can fully evaluate the roof system of the tank, and make a full recommendation to the District if so desired.

Tank comments:

Serious consideration needs to be given to this tank, as to whether the District actually needs this tank in the system. The tank overall is in need of a total rehab from a painting standpoint. Structurally, in our opinion the tank has been comprised, due to the roof collapse. The roof can be repaired, but is somewhat costly(the repair has to be completed by a water tank contractor with a structural engineer on staff).

The most outstanding issue is the imploded roof(most likely the result of a frosted vent screen). During a cold winter. This creates a number of problems.

- Structural integrity of the tank is now in question.
- The roof no longer sheds water as intended. Thus causing ponding of water on the roof, this ponding adds a tremendous amount of weight to the roof. Which also adds stress to the sidewalls of the tank. The tank was not designed for standing water (this has to be addressed asap). Furthermore this can and will over time lead to a very serious structural issue with the tank, that could lead to a catastrophic conclusion.

Exterior:

It is time to repaint the tank, the current coating we feel are lead containing, and recommend an overcoat of the exterior to avoid having to deal with the lead issues and everything that comes along with them as well as the expense. There are very specific products on the market for this purpose, Some of which offer a 10 year warranty.


Interior:

Needs attention this year, the protective coating is providing little if any protection of the steel, (see video). The interior needs to be completely removed and replaced with a high performance coating product

Current cost estimates for painting the tank \$ 150,000+ Roof repairs are unknown at this time, estimate a minimum of 40-50,000.00

Date: March 7, 2016 Signature of Inspector: Jay L. Hoffman National Association of Corrosion Engineers (NACE) # 4250


Tank Photos





Failed coating tank exterior





Construction plate



Tank sidewall to foundation



Same




Inlet /outlet piping to valve house, most insulation damaged or missing



Inlet pipe no insulation



Foundation and piping




Interior roof and vent failed coatings, compression ring rusted heavily. Note that roof has a bow inward. This is from the imploded roof(see comments in report, about roof)



Roof vent interior heavily rusted



Roof manway, compression ring heavily rusted. Old ladder supports not removed, when ladder was removed. Overflow piping heavily rusted



Looking into tank, failed coating upper 3 courses, as well as numerous failed areas in sidewall of tank



Another look into tank



Comm antenna mast and wire not secured



Roof vent with fine mesh screen. This screen is most likely the cause of the roof collapse/implosion. Most likely the screen frosted over during a cold period.



Imploded roof




Same



Roof vent and imploded roof. Note vent is no longer straight




Another view of vent and roof with ponding water



New temporary screen installed by Wet or Dry, to keep un-desirables, access to tank interior



Same another view



Ponding water on roof(where imploded), roof ladder(not secured, no



Another view of roof







Telemetry antenna



Failed coatings roof





Unsecured comm cable



Elevated Water Tank Inspection Report

Inspected By: WET OR DRY WATER TANK INSPECTION

Year Built: 1999 Driscoll Road Tank

Original Builder: Caldwell

Date of Inspection: 7 March 2016

Location: City

City: Waddy State: KY

Present Owner: US 60 Water District

Original Owner: Same

PART I

Description of Tank

1. Capacity Gallons 200,000

2. Height to Bottom: 125' Overflow: 155'

3. Number of Columns 4

4. Number Tower Panels: 1

5. Type of Columns: Tubular

6. Type Construction (Riveted, Welded): Welded

7. Type Bottom: Ellipsoidal

8 Type of Roof: Ellipsoidal

9. Diameter Tank: 30'

10. Height Shell: 30'

PART II Foundation Conditions

1. Are there any indications of foundation settlement? No

- 2. Is concrete or grout chipped or cracked? Minor
- 3. Is soil around base of tank saturated with water or is there any indications of underground pipe leaks? No

Describe: N/A

4. Do all foundation piers extend out of the ground the same amount? Yes

How far do piers extend out of ground? 6-10"

5. Is soil eroded so that some of the piers are undermined or a large part of any pier left bare? No.

6. What is condition of valve pit? Unknown

PART III Condition of Paint

A. General information About Previous Paintings (If Available)

1. Date of last painting: Original Inside: Epoxy

Outside: Epoxy

2. Surface preparation used: Inside: Abrasive blast

Outside: Abrasive blast

3. Type of paint system used? Epoxy

4. General comments concerning last or prior painting :(Dates, type paints, etc. for previous systems) SEE LAST PAGE

Table for percentages of coatings failures0-25% Poor (requires attention)25-40% Fair (Will require attention within year)40-60 % Good (Noting immediately 2-3 years)60-80 % Acceptable (3-5 years)80-100 % Excellent (Evaluate again 5 years)

B. Condition of Paint on Tower (including Columns, Base Plates, Struts, Rods, Ladders, Balcony, Etc.)

 Are base plates, column shoes, anchor bolts, and anchor bolt chairs well protected by paint? Yes

Describe:

2. Columns and Struts:

Estimated percentage of topcoat or coats in good condition: 40%

General condition of primer: Fair

Estimated percentage of primer in good condition: 40%

Describe any paint failure on columns or struts and indicate if general or local (if columns or struts are laced, examine inside thoroughly and describe):

3. Are ladders, ladder lugs and cages well covered by paint? No

Describe: See pics

4. Are tower rods, cylinder rods and pins well covered by paint? No

Describe: failed at crosses

5. Balcony and Handrail: N/A

What is the general condition of topcoat or coats?

Estimated percentage of top coat or coats in good condition:

General condition of primer: Describe:

Estimated percentage of primer in good condition:

Describe any paint failure on balcony and handrail and indicate if local or general:

C. Condition of Paint on Outside of Tank:

1. Large Cylinder Riser:

General condition of topcoat or coats: Fair Estimated percentage of top coat or coats in good condition: 40% General condition of primer: Fair Estimated percentage of primer in good condition: 40%

2. Tank Bottom:

General condition of topcoat or coats: Fair

Estimated percentage of top coat or coats in good condition: 40%

General condition of primer: Fair

Estimated percentage of primer in good condition: 40%

3. Outside of Tank Shell:

General condition of top coat or coats: Fair

Estimated percentage of top coat or coats in good condition: 40%

General condition of primer: Fair

Estimated percentage of primer in good condition: 40%

4. Outside of Tank Roof General condition of top coat or coats: Fair

Estimated percentage of top coat or coats in good condition: 40%

General condition of primer: Fair

Estimated percentage of primer in good condition: 40%

- 5. Is roof manhole and finial vent well-covered by paint? No
- 6. General comments about any paint failure on outside of tank and cylinder: Minor

D. Condition of Paint on Inside of Tank and Cylinder Riser:

1. Underside of Roof and Inside of Shell above High Water Line: Fair 30%

General condition of top coat or coats: Fair

Estimated percentage of top coat or coats in good condition: 30%

General condition of primer Fair

Estimated percentage of primer in good condition: 30%

2. Inside of Tank Shell:

General condition of top coat or coats: Fair

Estimated percentage of topcoat or coats in good condition 30%

General condition of primer: Fair

Estimated percentage of primer in good condition: 30%

3. Inside Tank Bottom:

General condition of top coat or coats: Fair

Estimated percentage of top coat or coats in good condition: 30%

General condition of primer: Fair

Estimated percentage of primer in good condition: 30%

Is bottom covered with mud or scale? Yes

What Depth? less than 1/2"

4. Inside large Cylinder Riser:

General condition of topcoat or coats: Fair

Estimated percentage of topcoat or coats in good condition: 30%

General condition of primer: Fair

Estimated percentage of primer in good condition: 30%

Are inside ladders, spiders, pipes, pipe supports, etc., well covered by paint? Fair, like the rest of interior

5. General comments about any paint failure on inside of tank and cylinder:

E. Recommendations for cleaning and painting: See end of report

PART IV Condition of Metal

A. Tower:

1. Are base plates or column shoes in good condition? Yes several has minor coating failures.

Describe:

2. Are anchor bolts and nuts in good condition? Yes

Are anchor bolt nuts tight? Yes

Describe: They are in excellent condition.

3. Are anchor bolt connections or chairs on columns and cylinder in good condition? Yes

Describe:

4. Are tower posts in line? Yes

Describe: At time of inspection

5. Is riser or cylinder straight? Yes.

Describe: At time of inspection

6. Are tower rods and cylinder rods in good adjustment and well tuned? Yes

Describe: Tune most during rehab

7. Are rods in good condition? Yes.

Describe: Coating failures at crosses, normal

Are tower rod pins, strut pins, and cylinder rod pins or bolts in good condition? Yes.
 Describe:

9. Are struts in good condition? Yes.

10. Are columns in good condition (Note: If laced columns examine inside of columns carefully)? Yes.

11. Are column connections to tank in good condition? Yes.

12. Has dirt or rust accumulated on balcony floor? A negligible amount of normal soiling is present.

Is balcony floor in good condition? Yes. Ponding water in low spots(normal)

13. Is balcony toe plate or channel in good condition? Yes.

14. Is balcony handrail in good condition? Yes

15. Are balcony splices, supports and connections to tank shell in good condition? Yes.

16. Are there any missing bolts or rivets in the tower or in the balcony and handrail? No.

17. General comments on condition of tower and balcony: Excellent overall

B. Outside of Cylinder Riser and Tank

1. Is there any rusting or pitting on the outside of the cylinder? Yes

Describe: Minor

2. Is there any rusting or pitting on the outside of the bottom? Yes

Describe: Minor

- 3. Is there any rusting or pitting on the outside of the tank shell? Yes, failed coating
- 4. Is there any rusting or pitting on the outside of the tank roof? Yes

Describe: See pictures (Poor application)

5. Is the connection of roof to shell in good condition? Yes

Describe:

6. If the tank is riveted, state the condition of laps and rivets on outside of cylinder, bottom shell and roof: NA

7. Are there any indications of leaks in cylinder, bottom, or tank shell? No.

Describe:

8. General comments on condition of metal outside cylinder and tank: Excellent

C. Inside of Cylinder Riser and Tank

1. Was tank emptied for inspection? No

If not emptied, state how far down: 15'

2. If the tank is riveted, have lapped seams and rivet heads been seal welded? NA

Describe any previous repairs to inside areas: No

3. Is large cylinder riser pitted? Yes

Size of pits: Minor Depth of pits: Minor

4. Is bottom head plate pitted? Yes, Minor

Size of pits: Minor Depth of pits: Minor

Are bottom bowl plates pitted? Yes, minor

Is pitting local or general? Local, small areas

General comments on condition of metal inside bottom. Excellent

5. Is lst shell ring pitted? Yes, Minimal
Size of pits? Depth of pits?
Is 2nd shell ring pitted? Yes, Minimal
Size of pits? Depth of pits?

Is 3rd shell. ring pitted? N/A

Size of pits? Depth of pits?

Is 4th shell ring pitted? N/A

Size of pits? Depth of Pits?

Is pitting local or general?

General comments on condition of metal inside roof. Excellent

6. Is underside of roof pitted? No

PART V Condition of Accessories

1. Is column ladder safe? Yes

Are lugs and bolts in good condition? Yes.

Type of climbing safety device? Saf-T-Climb cable

2. Is shell ladder fixed or revolving? Fixed Is it safe? Yes

Are lugs and bolts in good condition? Yes.

Describe:

Type of climbing safety device on shell ladder: **Cable** If no climbing device, what is the length of the shell ladder?

- 3. Is roof ladder fixed or revolving? Fixed Is it safe? Yes
 Are lugs, bolts, trolley, etc. in good condition? Yes.
 Describe: If no climbing safety device length of ladder?
- 4. Is finiel vent in good condition? Yes, rusted (dissimilar metal)Are bolts in good condition? Welded in
- 5. Is roof manhole in good condition? Rusted

6. Does tank have a float-type indicator? No Is it in good condition and working? Describe: 7. Does tank have inside tank ladder? Yes Is it safe? Is it in good condition? Fair Yes What type of climbing safety device is used? Cable Condition: Good 8. Does tank have inside riser ladder? NO Is it in good condition? N/A Is it in good working condition? 9. Does tank have inside spider? N/A Size and number: 10. Does tank riser or pipe have an expansion joint? N/A Does it leak? Describe: 11. Are any pipes or valves leaking? No. Describe: 12. Do pipes have frost casing? N/A In good condition and well supported? 13. Does tank have a cathodic protection system? N/A 14. Type of overflow? Weir box Size: 6" Condition: Excellent 15. Other accessories: None

PART VI Repairs and Recommended Repairs

Repairs made by inspector:

None

Recommended Repairs:

Exterior:

It is time to address the coatings on the tank. They are 17 years old and that is typical of the life cycle, for the coatings used at that time. In our opinion the tank can take an overcoat at this time.

Interior:


It is beyond time to repaint the interior. There are large areas of the coating that have failed. In the roof, sidewalls and floor of the tank(one area in the floor is several square feet with no coating in place, raw exposed steel).


The interior will need to be solid abrasive blasted and recoated with a high performance 2-3 coat NSF approved immersion service coating.

Current cost estimates to rehab tank \$150,00-175,000.00. By a competent painting contractor.

Signature of Inspector: Jay L. Hoffman National Association of Corrosion Engineers Inspector # 4250

Tank Photos







Roof coating





Roof coating thinning



Roof coating thinning




Roof manway failed coating



Roof vent



Vent screening



Same





Roof vent



Same



Failed coating roof



Failed coating roof and ladder



Failed coating roof



Failed coating roof corral



Rusing and failed coating interior roof



Failed caoting interior roof vent





Failed coating ladder platforms



Same ladder rung



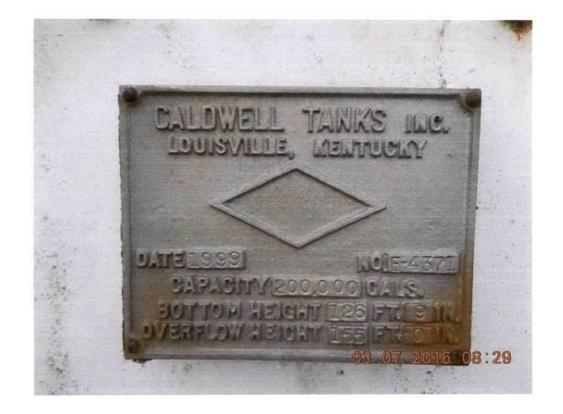
Backs of ladder rungs not painted, large amount of bird feces on leg



Foundation ladder leg



Tank site





Riser manway




Riser foundation





Belly of tank mildew







Overflow flap valve, not secured in place



Overflow piping



