

PPL companies

Dr. Talina R. Mathews Executive Director Kentucky Public Service Commission 211 Sower Boulevard P.O. Box 615 Frankfort, Kentucky 40602-0615

February 24, 2017

Re: Joint Application of PPL Corporation, E.ON AG, E.ON US Investments Corp., E.ON U.S. LLC, Louisville Gas and Electric Company, and Kentucky Utilities Company for Approval of an Acquisition of Ownership and Control of Utilities Case No. 2010-00204

Dear Dr. Mathews:

Pursuant to the Commission's Order dated September 30, 2010 in the aforementioned case, Louisville Gas and Electric Company ("LG&E") and Kentucky Utilities Company ("KU"), (collectively, the "Companies") submit one copy of the Securities and Exchange Commission ("SEC") Form 10-K for PPL Corporation and its current and former subsidiaries for Period Ended December 31, 2016. This information is being made pursuant to Appendix C, Commitment No. 21.

SEC documents for PPL Corporation are also available by selecting "Filings and Forms" at <u>http://www.sec.gov</u>. Click "Search for Company Filings", select option for "Company or Fund Name" and type in "PPL Corp".

Please confirm your receipt of this filing by placing the File Stamp of your Office with date received on the extra copies. Should you have any questions regarding the information filed herewith, please call me or Don Harris at (502) 627-2021.

Sincerely,

Rich E. Lovekamp / DD 17

Rick E. Lovekamp

RECEIVED

FEB 2 4 2017

PUBLIC SERVICE

LG&E and KU Energy LLC

State Regulation and Rates 220 West Main Street PO Box 32010 Louisville, Kentucky 40232 www.lge-ku.com

Rick E. Lovekamp Manager – Regulatory Affairs/Tariffs T 502-627-3780 F 502-627-3213 rick.lovekamp@lge-ku.com

1 | 1

Morningstar[®] Document Research[™]

FORM10-K

PPL CORP - PPL

Filed: February 17, 2017 (period: December 31, 2016)

Annual report with a comprehensive overview of the company

The information contained herein may not be copied, adapted or distributed and is not warranted to be accurate, complete or timely. The user assumes all risks for any damages or losses arising from any use of this information, except to the extent such damages or losses cannot be limited or excluded by applicable law. Past financial performance is no guarantee of future results.

UNITED STATES SECURITIES AND EXCHANGE COMMISSION Washington, D.C. 20549

FORM 10-K

[X] ANNUAL REPORT PURSUANT TO SECTION 13 OR 15(d) OF THE SECURITIES EXCHANGE ACT OF 1934 for the fiscal year ended December 31, 2016 OR

[] TRANSITION REPORT PURSUANT TO SECTION 13 OR 15(d) OF THE SECURITIES EXCHANGE ACT OF 1934 for the transition period from _____ to _____

Commission File <u>Number</u>	Registrant; State of Incorporation; Address and Telephone Number	IRS Employer Identification No.
1-11459	PPL Corporation (Exact name of Registrant as specified in its charter) (Pennsylvania) Two North Ninth Street Allentown, PA 18101-1179 (610) 774-5151	23-2758192
1-905	PPL Electric Utilities Corporation (Exact name of Registrant as specified in its charter) (Pennsylvania) Two North Ninth Street Allentown, PA 18101-1179 (610) 774-5151	23-0959590
333-173665	LG&E and KU Energy LLC (Exact name of Registrant as specified in its charter) (Kentucky) 220 West Main Street Louisville, Kentucky 40202-1377 (502) 627-2000	20-0523163
1-2893	Louisville Gas and Electric Company (Exact name of Registrant as specified in its charter) (Kentucky) 220 West Main Street Louisville, Kentucky 40202-1377 (502) 627-2000	61-0264150
1-3464	Kentucky Utilities Company (Exact name of Registrant as specified in its charter) (Kentucky and Virginia) One Quality Street Lexington, Kentucky 40507-1462 (502) 627-2000	61-0247570

Source: FFL CORF, 10-K, February 17, 2017 Powered by Morningstar* Document Research⁵⁴⁴ The information contained herein may not be copied, adapted or distributed and is not warranted to be accurate, complete or timely. The user assumes all risks for any damages or losses arising from any use of this information, except to the extent such damages or losses cannot be limited or excluded by applicable law. Past linearcial ordermance is no suprante of livium area to be accurate.

^c scurities registered pursuant to Section 12(b) of the Act:

itle of each class	Name of each exchange on which registered
Common Stock of PPL Corporation	New York Stock Exchange
Junior Subordinated Notes of PPL Capital Funding, Inc.	
2007 Series A due 2067	New York Stock Exchange
2013 Series B due 2073	New York Stock Exchange

Securities registered pursuant to Section 12(g) of the Act:

Common Stock of PPL Electric Utilities Corporation

Indicate by check mark whether the registrants are well-known seasoned issuers, as defined in Rule 405 of the Securities Act.

PPL Corporation	Yes X	No
PPL Electric Utilities Corporation	Yes	No X
LG&E and KU Energy LLC	Yes	No X
Louisville Gas and Electric Company	Yes	No X
Kentucky Utilities Company	Yes	No X

Indicate by check mark if the registrants are not required to file reports pursuant to Section 13 or Section 15(d) of the Act.

PPL Corporation	Yes	No X
PPL Electric Utilities Corporation	Yes	No X
LG&E and KU Energy LLC	Yes	No X
Louisville Gas and Electric Company	Yes	No X
Kentucky Utilities Company	Yes	No X

dicate by check mark whether the registrants (1) have filed all reports required to be filed by Section 13 or 15(d) of the Securities Exchange Act of 1934 ... uring the preceding 12 months (or for such shorter period that the registrants were required to file such reports), and (2) have been subject to such filing requirements for the past 90 days.

PPL Corporation	Yes X	No
PPL Electric Utilities Corporation	Yes X	No
LG&E and KU Energy LLC	Yes X	No
Louisville Gas and Electric Company	Yes X	No
Kentucky Utilities Company	Yes <u>X</u>	No

Indicate by check mark whether the registrants have submitted electronically and posted on their corporate Web site, if any, every Interactive Data File required to be submitted and posted pursuant to Rule 405 of Regulation S-T (§232.405 of this chapter) during the preceding 12 months (or for such shorter period that the registrants were required to submit and post such files).

PPL Corporation	Yes X	No
PPL Electric Utilities Corporation	Yes_X	No
LG&E and KU Energy LLC	Yes X	No
Louisville Gas and Electric Company	Yes X	No
Kentucky Utilities Company	Yes X	No

Powered by Morningstar * Document Research

The information contained herein may not be copied, adapted or distributed and is not warranted to be accurate, complete or timely. The user assumes all risks for any damages or losses arising from any use of this information, except to the extent such damages or losses cannot be limited or excluded by annicable law. Pact financial and amages is no guarantee of future marking.

dicate by check mark if disclosure of delinquent filers pursuant to Item 405 of Regulation S-K is not contained herein, and will not be contained, to the best registrants' knowledge, in definitive proxy or information statements incorporated by reference in Part III of this Form 10-K or any amendment to this Form)-K.

PPL Corporation	[X]
PPL Electric Utilities Corporation	
LG&E and KU Energy LLC	[X]
Louisville Gas and Electric Company	[X]
Kentucky Utilities Company	[X]

Indicate by check mark whether the registrants are large accelerated filers, accelerated filers, non-accelerated filers, or a smaller reporting company. See definition of "large accelerated filer," "accelerated filer" and "smaller reporting company" in Rule 12b-2 of the Exchange Act. (Check one):

	Large accelerated filer	Accelerated filer	Non-accelerated filer	Smaller reporting company
PPL Corporation	[X]	[]	[]	[]
PPL Electric Utilities Corporation	[]	[]		
LG&E and KU Energy LLC	[]	[]	[X]	[]
Louisville Gas and Electric Company	[]	[]	[X]	[]
Kentucky Utilities Company	[]	[]	[X]	

Indicate by check mark whether the registrants are shell companies (as defined in Rule 12b-2 of the Act).

PPL Corporation	Yes	No X
PPL Electric Utilities Corporation	Yes	No X
LG&E and KU Energy LLC	Yes	No X
Louisville Gas and Electric Company	Yes	No X
Kentucky Utilities Company	Yes	No X

s of June 30, 2016, PPL Corporation had 677,548,721 shares of its \$0.01 par value Common Stock outstanding. The aggregate market value of these ommon shares (based upon the closing price of these shares on the New York Stock Exchange on that date) held by non-affiliates was \$25,577,464,218. As f January 31, 2017, PPL Corporation had 680,602,000 shares of its \$0.01 par value Common Stock outstanding.

As of January 31, 2017, PPL Corporation held all 66,368,056 outstanding common shares, no par value, of PPL Electric Utilities Corporation.

PPL Corporation directly holds all of the membership interests in LG&E and KU Energy LLC.

As of January 31, 2017, LG&E and KU Energy LLC held all 21,294,223 outstanding common shares, no par value, of Louisville Gas and Electric Company.

As of January 31, 2017, LG&E and KU Energy LLC held all 37,817,878 outstanding common shares, no par value, of Kentucky Utilities Company.

PPL Electric Utilities Corporation, LG&E and KU Energy LLC, Louisville Gas and Electric Company and Kentucky Utilities Company meet the conditions set forth in General Instructions (I)(1)(a) and (b) of Form 10-K and are therefore filing this form with the reduced disclosure format.

Documents incorporated by reference:

PPL Corporation has incorporated herein by reference certain sections of PPL Corporation's 2017 Notice of Annual Meeting and Proxy Statement, which will be filed with the Securities and Exchange Commission not later than 120 days after December 31, 2016. Such Statements will provide the information required by Part III of this Report.

PPL CORPORATION PPL ELECTRIC UTILITIES CORPORATION LG&E AND KU ENERGY LLC LOUISVILLE GAS AND ELECTRIC COMPANY KENTUCKY UTILITIES COMPANY

FORM 10-K ANNUAL REPORT TO THE SECURITIES AND EXCHANGE COMMISSION FOR THE YEAR ENDED DECEMBER 31, 2016

TABLE OF CONTENTS

This combined Form 10-K is separately filed by the following Registrants in their individual capacity: PPL Corporation, PPL Electric Utilities Corporation, LG&E and KU Energy LLC, Louisville Gas and Electric Company and Kentucky Utilities Company. Information contained herein relating to any individual Registrant is filed by such Registrant solely on its own behalf and no Registrant makes any representation as to information relating to any other Registrant, except that information under "Forward-Looking Information" relating to subsidiaries of PPL Corporation is also attributed to PPL Corporation and information relating to the subsidiaries of LG&E and KU Energy LLC.

Unless otherwise specified, references in this Report, individually, to PPL Corporation, PPL Electric Utilities Corporation, LG&E and KU Energy LLC, Louisville Gas and Electric Company and Kentucky Utilities Company are references to such entities directly or to one or more of their subsidiaries, as the case may be, the financial results of which subsidiaries are consolidated into such Registrants' financial statements in accordance with GAAP. This presentation has been applied where identification of particular subsidiaries is not material to the matter being disclosed, and to conform narrative disclosures to the presentation of financial information on a consolidated basis.

DIDTI

Item

	PARTI	
	Glossary of Terms and Abbreviations	i
	Forward-Looking Information	1
1.	Business	3
1A.	Risk Factors	17
1B.	Unresolved Staff Comments	25
2.	Properties	26
3.	Legal Proceedings	27
4.	Mine Safety Disclosures	27
	<u>PART II</u>	
5.	Market for the Registrant's Common Equity, Related Stockholder Matters and Issuer Purchases of Equity Securities	28
6.	Selected Financial and Operating Data	29
7.	Combined Management's Discussion and Analysis of Financial Condition and Results of Operations	31
	Overview	31
	Business Strategy	31
	Financial and Operational Developments	32
	Results of Operations	35
	PPL Corporation and Subsidiaries - Statement of Income Analysis, Segment Earnings and Margins	36
	PPL Electric Utilities Corporation and Subsidiaries - Statement of Income Analysis, Earnings and Margins	50
	LG&E and KU Energy LLC and Subsidiaries - Statement of Income Analysis, Earnings and Margins	53
	Louisville Gas and Electric Company - Statement of Income Analysis, Earnings and Margins	56
	Kentucky Utilities Company - Statement of Income Analysis, Earnings and Margins	58

Powered by Morningstar * Document Research

Page

The information contained herein may not be copied, adapted or distributed and is not warranted to be accurate, complete or timely. The user assumes all risks for any damages or losses arising from any use of this information, except to the extent such damages or losses cannot be limited or excluded by applicable law. Past financial performance is no guarantee of future results

em		Page
	Financial Condition	61
	Liquidity and Capital Resources	61
	Risk Management	76
	Foreign Currency Translation	79
	Related Party Transactions	79
	Acquisitions, Developments and Divestitures	79
	Environmental Matters	79
	Sustainability	80
	Competition	80
	New Accounting Guidance	80
	Application of Critical Accounting Policies	80
	Other Information	88
7A.	Quantitative and Qualitative Disclosures About Market Risk	88
	Reports of Independent Registered Public Accounting Firms	89
8.	Financial Statements and Supplementary Data	
	FINANCIAL STATEMENTS	
	PPL Corporation and Subsidiaries	
	Consolidated Statements of Income for the years ended December 31, 2016, 2015 and 2014	101
	Consolidated Statements of Comprehensive Income for the years ended December 31, 2016, 2015 and 2014	102
	Consolidated Statements of Cash Flows for the years ended December 31, 2016, 2015 and 2014	103
	Consolidated Balance Sheets at December 31, 2016 and 2015	104
	Consolidated Statements of Equity for the years ended December 31, 2016, 2015 and 2014	106
	PPL Electric Utilities Corporation and Subsidiaries	
	Consolidated Statements of Income for the years ended December 31, 2016, 2015 and 2014	108
	Consolidated Statements of Cash Flows for the years ended December 31, 2016, 2015 and 2014	109
	Consolidated Balance Sheets at December 31, 2016 and 2015	110
	Consolidated Statements of Equity for the years ended December 31, 2016, 2015 and 2014	112
	LG&E and KU Energy LLC and Subsidiaries	
	Consolidated Statements of Income for the years ended December 31, 2016, 2015 and 2014	<u>113</u>
	Consolidated Statements of Comprehensive Income for the years ended December 31, 2016, 2015 and 2014	114
	Consolidated Statements of Cash Flows for the years ended December 31, 2016, 2015 and 2014	115
	Consolidated Balance Sheets at December 31, 2016 and 2015	116
	Consolidated Statements of Equity for the years ended December 31, 2016, 2015 and 2014	118
	Louisville Gas and Electric Company	
	Statements of Income for the years ended December 31, 2016, 2015 and 2014	<u>120</u>
	Statements of Cash Flows for the years ended December 31, 2016, 2015 and 2014	121
	Balance Sheets at December 31, 2016 and 2015	122
	Statements of Equity for the years ended December 31, 2016, 2015 and 2014	124
	Kentucky Utilities Company	
	Statements of Income for the years ended December 31, 2016, 2015 and 2014	126
	Statements of Cash Flows for the years ended December 31, 2016, 2015 and 2014	127
	Balance Sheets at December 31, 2016 and 2015	128
	Statements of Equity for the years ended December 31, 2016, 2015 and 2014	130

Source: PPL CORP, 10-K, February 17, 2017 Powered by Morningstar * Document Research⁵⁴⁴ The information contained herein may not be copied, adapted or distributed and is not warranted to be accurate, complete or timely. The user assumes all risks for any damages or losses arising from any use of this information, except to the extent such damages or losses cannot be limited or excluded by applicable law. Pest financial performance is no surrantee of livium period.

em		Page
	COMBINED NOTES TO FINANCIAL STATEMENTS	C
	1. Summary of Significant Accounting Policies	131
	2. Segment and Related Information	144
	3. Preferred Securities	146
	4. Earnings Per Share	147
	5. Income and Other Taxes	148
	6. Utility Rate Regulation	159
	7. Financing Activities	168
	8. Acquisitions, Development and Divestitures	174
	9. Leases	177
	10. Stock-Based Compensation	178
	11. Retirement and Postemployment Benefits	182
	12. Jointly Owned Facilities	200
	13. Commitments and Contingencies	201
	14. Related Party Transactions	211
	<u>15. Other Income (Expense) - net</u>	213
	16. Fair Value Measurements	213
	17. Derivative Instruments and Hedging Activities	215
	18. Goodwill and Other Intangible Assets	222
	19. Asset Retirement Obligations	226
	20. Accumulated Other Comprehensive Income (Loss)	227
	21. New Accounting Guidance Pending Adoption	228
	SUPPLEMENTARY DATA	
	Schedule I - Condensed Unconsolidated Financial Statements	
	PPL Corporation	220
	LG&E and KU Energy LLC	230
	Quarterly Financial, Common Stock Price and Dividend Data - PPL Corporation	234
	Quarterly Financial Data - PPL Electric Utilities Corporation	238
9.	Changes in and Disagreements with Accountants on Accounting and Financial Disclosure	239
9A.	Controls and Procedures	240
9B.	Other Information	240
		<u>241</u>
	<u>PART III</u>	
10.	Directors, Executive Officers and Corporate Governance	241
11.	Executive Compensation	242
12.	e e e e e e e e e e e e e e e e e e e	243
13.	Certain Relationships and Related Transactions, and Director Independence	244
14.	Principal Accounting Fees and Services	244
15	Exhibits, Financial Statement Schedules	
15.	Shareowner and Investor Information	246
	Signatures	247
	Exhibit Index	249
	Computation of Ratio of Earnings to Fixed Charges	254
	Certifications of Principal Executive Officer and Principal Financial Officer Pursuant to Section 302 of the Sarbanes-Oxley Act of 2002	
	Certificates of Principal Executive Officer and Principal Financial Officer Pursuant to Section 906 of the Sarbanes-Oxley Act of 2002	
	PPL Corporation and Subsidiaries Long-term Debt Schedule	

Source: PPL CORP. 10-K, February 17, 2017 The information contained herein may not be copied, adapted or distributed and is not warranted to be accurate, complete or timely. The user assumes all risks for any damages or losses arising from any use of this information, except to the extent such damages or losses cannot be limited or excluded by applicable law. Past financial performance is no guarantee of furture results

GLOSSARY OF TERMS AND ABBREVIATIONS

PPL Corporation and its subsidiaries

KU - Kentucky Utilities Company, a public utility subsidiary of LKE engaged in the regulated generation, transmission, distribution and sale of electricity, primarily in Kentucky.

LG&E - Louisville Gas and Electric Company, a public utility subsidiary of LKE engaged in the regulated generation, transmission, distribution and sale of electricity and the distribution and sale of natural gas in Kentucky.

LKE - LG&E and KU Energy LLC, a subsidiary of PPL and the parent of LG&E, KU and other subsidiaries.

LKS - LG&E and KU Services Company, a subsidiary of LKE that provides administrative, management and support services primarily to LKE and its subsidiaries.

PPL - PPL Corporation, the parent holding company of PPL Electric, PPL Energy Funding, PPL Capital Funding, LKE and other subsidiaries.

PPL Capital Funding - PPL Capital Funding, Inc., a financing subsidiary of PPL that provides financing for the operations of PPL and certain subsidiaries. Debt issued by PPL Capital Funding is guaranteed as to payment by PPL.

PPL Electric - PPL Electric Utilities Corporation, a public utility subsidiary of PPL engaged in the regulated transmission and distribution of electricity in its Pennsylvania service area and that provides electricity supply to its retail customers in this area as a PLR.

PPL Energy Funding - PPL Energy Funding Corporation, a subsidiary of PPL and the parent holding company of PPL Global and other subsidiaries.

PPL EU Services - PPL EU Services Corporation, a subsidiary of PPL that provides administrative, management and support services primarily to PPL Electric.

PPL Global - PPL Global, LLC, a subsidiary of PPL Energy Funding that primarily through its subsidiaries, owns and operates WPD, PPL's regulated electricity distribution businesses in the U.K.

PPL Services - PPL Services Corporation, a subsidiary of PPL that provides administrative, management and support services to PPL and its subsidiaries.

PL WPD Limited - an indirect U.K. subsidiary of PPL Global, which holds a liability for a closed defined benefit pension plan and a receivable from WPD lc. Following a reorganization in October 2015, PPL WPD Limited is now parent to WPD plc having previously been a sister company.

WPD - refers to PPL WPD Limited and its subsidiaries.

WPD (East Midlands) - Western Power Distribution (East Midlands) plc, a British regional electricity distribution utility company.

WPD plc - Western Power Distribution plc, a direct U.K. subsidiary of PPL WPD Limited. Its principal indirectly owned subsidiaries are WPD (East Midlands), WPD (South Wales), WPD (South West) and WPD (West Midlands).

WPD Midlands - refers to WPD (East Midlands) and WPD (West Midlands), collectively.

WPD (South Wales) - Western Power Distribution (South Wales) plc, a British regional electricity distribution utility company.

WPD (South West) - Western Power Distribution (South West) plc, a British regional electricity distribution utility company.

WPD (West Midlands) - Western Power Distribution (West Midlands) plc, a British regional electricity distribution utility company.

Powered by Morningstar " Document ResearchSM

The information contained herein may not be copied, adapted or distributed and is not warranted to be accurate, complete or timely. The user assumes all risks for any damages or losses arising from any use of this information, except to the extent such damages or losses cannot be limited or excluded by applicable law. Past financial performance is no nuarantee of future results.

** KE - Western Kentucky Energy Corp., a subsidiary of LKE that leased certain non-utility generating plants in western Kentucky until July 2009.

Other terms and abbreviations

£ - British pound sterling.

2001 Mortgage Indenture - PPL Electric's Indenture, dated as of August 1, 2001, to the Bank of New York Mellon (as successor to JPMorgan Chase Bank), as trustee, as supplemented.

2011 Equity Unit(s) - a PPL equity unit, issued in April 2011, consisting of a 2011 Purchase Contract and, initially, a 5.0% undivided beneficial ownership interest in \$1,000 principal amount of PPL Capital Funding 4.32% Junior Subordinated Notes due 2019.

2011 Purchase Contract(s) - a contract that is a component of a 2011 Equity Unit requiring holders to purchase shares of PPL common stock on or prior to May 1, 2014.

401(h) account(s) - A sub-account established within a qualified pension trust to provide for the payment of retiree medical costs.

Act 11 - Act 11 of 2012 that became effective on April 16, 2012. The Pennsylvania legislation authorized the PUC to approve two specific ratemaking mechanisms: the use of a fully projected future test year in base rate proceedings and, subject to certain conditions, a DSIC.

Act 129 - Act 129 of 2008 that became effective in October 2008. The law amended the Pennsylvania Public Utility Code and created an energy efficiency and conservation program and smart metering technology requirements, adopted new PLR electricity supply procurement rules, provided remedies for market misconduct and changed the Alternative Energy Portfolio Standard (AEPS).

Advanced Metering System - meters and meter reading systems that provide two-way communication capabilities, which communicate usage and other relevant data to LG&E and KU at regular intervals, and are also able to receive information from LG&E and KU, such as software upgrades and requests to provide meter readings in real time.

AFUDC - Allowance for Funds Used During Construction. The cost of equity and debt funds used to finance construction projects of regulated businesses, which is capitalized as part of construction costs.

AOCI - accumulated other comprehensive income or loss.

RO - asset retirement obligation.

ATM Program - At-the-Market stock offering program.

BSER - Best System of Emission Reduction. The degree of emission reduction that the EPA determines has been adequately demonstrated when taking into account the cost of achieving such reduction and any non-air quality health and environmental impact and energy requirements.

Cane Run Unit 7 - a natural gas combined-cycle generating unit in Kentucky, jointly owned by LG&E and KU, with a capacity of 642 MW (141 MW and 501 MW to LG&E and KU).

CCR(s) - Coal Combustion Residual(s). CCRs include fly ash, bottom ash and sulfur dioxide scrubber wastes.

Clean Air Act - federal legislation enacted to address certain environmental issues related to air emissions, including acid rain, ozone and toxic air emissions.

Clean Water Act - federal legislation enacted to address certain environmental issues relating to water quality including effluent discharges, cooling water intake, and dredge and fill activities.

COBRA - Consolidated Omnibus Budget Reconciliation Act, which provides individuals the option to temporarily continue employer group health insurance coverage after termination of employment.

ii

Powered by Morningstar® Document Researchsm

The information contained herein may not be copied, adapted or distributed and is not warranted to be accurate, complete or timely. The user assumes all risks for any damages or losses arising from any use of this information, except to the extent such damages or losses cannot be limited or excluded by applicable law. Past financial performance is no guerantee of future results.

PCN - Certificate of Public Convenience and Necessity. Authority granted by the KPSC pursuant to Kentucky Revised Statute 278.020 to provide utility rvice to or for the public or the construction of certain plant, equipment, property or facility for furnishing of utility service to the public.

Customer Choice Act - the Pennsylvania Electricity Generation Customer Choice and Competition Act, legislation enacted to restructure the state's electric utility industry to create retail access to a competitive market for generation of electricity.

DDCP - Directors Deferred Compensation Plan.

Depreciation not normalized - the flow-through income tax impact related to the state regulatory treatment of depreciation-related timing differences.

Distribution Automation - advanced grid intelligence enabling LG&E and KU to perform remote monitoring and control, circuit segmentation and "self-healing" of select distribution system circuits, improving grid reliability and efficiency.

DNO - Distribution Network Operator in the U.K.

DOJ - U.S. Department of Justice.

DPCR4 - Distribution Price Control Review 4, the U.K. five-year rate review period applicable to WPD that commenced April 1, 2005.

DPCR5 - Distribution Price Control Review 5, the U.K. five-year rate review period applicable to WPD that commenced April 1, 2010.

DRIP - PPL Amended and Restated Dividend Reinvestment and Direct Stock Purchase Plan.

DSIC - the Distribution System Improvement Charge authorized under Act 11, which is an alternative ratemaking mechanism providing more-timely cost recovery of qualifying distribution system capital expenditures.

DSM - Demand Side Management. DSM programs consist of energy efficiency programs intended to reduce peak demand and delay the investment in additional power plant construction, provide customers with tools and information regarding their energy usage and support energy efficiency. Pursuant to Kentucky Revised Statute 278.285, the KPSC may determine the reasonableness of DSM plans proposed by any utility under its jurisdiction. Proposed DSM mechanisms may seek full recovery of costs and revenues lost by implementing DSM programs and/or incentives designed to provide financial rewards to the utility for implementing cost-effective DSM programs. The cost of such programs shall be assigned only to the class or classes of customers that benefit from the programs.

UoS - Distribution Use of System. This forms the majority of WPD's revenues and is the charge to electricity suppliers who are WPD's customers and use WPD's network to distribute electricity.

Earnings from Ongoing Operations - A non-GAAP financial measure of earnings adjusted for the impact of special items and used in "Item 7. Combined Management's Discussion and Analysis of Financial Condition and Results of Operations" (MD&A).

EBPB - Employee Benefit Plan Board. The administrator of PPL's U.S. qualified retirement plans, which is charged with the fiduciary responsibility to oversee and manage those plans and the investments associated with those plans.

ECR - Environmental Cost Recovery. Pursuant to Kentucky Revised Statute 278.183, Kentucky electric utilities are entitled to the current recovery of costs of complying with the Clean Air Act, as amended, and those federal, state or local environmental requirements that apply to coal combustion wastes and by-products from the production of energy from coal.

ELG(s) - Effluent Limitation Guidelines, regulations promulgated by the EPA.

EPA - Environmental Protection Agency, a U.S. government agency.

EPS - earnings per share.

iii

Powered by Morningstar " Document ResearchSM

The information contained herein may not be copied, adapted or distributed and is not warranted to be accurate, complete or timely. The user assumes all risks for any damages or losses arising from any use of this information, except to the extent such damages or losses cannot be limited or excluded by applicable law. Past financial performance is no quarantee of liviting modified.

নিquity Unit(s) - refers to the 2011 Equity Units.

FERC - Federal Energy Regulatory Commission, the U.S. federal agency that regulates, among other things, interstate transmission and wholesale sales of electricity, hydroelectric power projects and related matters.

GAAP - Generally Accepted Accounting Principles in the U.S.

GBP - British pound sterling.

GHG - greenhouse gas(es).

GLT - Gas Line Tracker. The KPSC - approved mechanism for LG&E's recovery of costs associated with gas service lines, gas risers, leak mitigation, and gas main replacements.

GWh - gigawatt-hour, one million kilowatt hours.

Holdco - Talen Energy Holdings, Inc., a Delaware corporation, which was formed for the purposes of the June 1, 2015 spinoff of PPL Energy Supply, LLC.

IBEW - International Brotherhood of Electrical Workers.

ICP - The PPL Incentive Compensation Plan. This plan provides for incentive compensation to PPL's executive officers and certain other senior executives. New awards under the ICP were suspended in 2012 upon adoption of PPL's 2012 Stock Incentive Plan.

ICPKE - The PPL Incentive Compensation Plan for Key Employees. The ICPKE provides for incentive compensation to certain employees below the level of senior executive.

If-Converted Method - A method applied to calculate diluted EPS for a company with outstanding convertible debt. The method is applied as follows: Interest charges (after-tax) applicable to the convertible debt are added back to net income and the convertible debt is assumed to have been converted to equity at the beginning of the period, and the resulting common shares are treated as outstanding shares. Both adjustments are made only for purposes of calculating diluted EPS. This method was applied to PPL's Equity Units prior to settlement.

IRS - Internal Revenue Service, a U.S. government agency.

PSC - Kentucky Public Service Commission, the state agency that has jurisdiction over the regulation of rates and service of utilities in Kentucky.

KU 2010 Mortgage Indenture - KU's Indenture, dated as of October 1, 2010, to The Bank of New York Mellon, as supplemented.

kV - kilovolt.

kVA - kilovolt ampere.

kWh - kilowatt hour, basic unit of electrical energy.

LCIDA - Lehigh County Industrial Development Authority.

LG&E 2010 Mortgage Indenture - LG&E's Indenture, dated as of October 1, 2010, to The Bank of New York Mellon, as supplemented.

LIBOR - London Interbank Offered Rate.

Margins - A non-GAAP financial measure of performance used in "Item 7. Combined Management's Discussion and Analysis of Financial Condition and Results of Operations" (MD&A).

iv

Source: PPL CORP, 10-K, February 17, 2017

Powered by Morningstar[®] Document ResearchSM

The information contained herein may not be copied, adapted or distributed and is not warranted to be accurate, complete or timely. The user assumes all risks for any damages or losses arising from any use of this information, except to the extent such damages or losses cannot be limited or excluded by applicable law. Past financial performance is no quarantee of future results

**ATS - Mercury and Air Toxics Standards, regulations promulgated by the EPA.

MBtu - One million British Thermal Units.

MOD - A mechanism applied in the U.K. to adjust allowed base demand revenue in future periods for differences in prior periods between actual values and those in the agreed business plan.

Moody's - Moody's Investors Service, Inc., a credit rating agency.

MW - megawatt, one thousand kilowatts.

NAAQS - National Ambient Air Quality Standards periodically adopted pursuant to the Clean Air Act.

NERC - North American Electric Reliability Corporation.

NGCC - Natural gas-fired combined-cycle generating plant.

NPNS - the normal purchases and normal sales exception as permitted by derivative accounting rules. Derivatives that qualify for this exception may receive accrual accounting treatment.

NRC - Nuclear Regulatory Commission, the U.S. federal agency that regulates nuclear power facilities.

NSR - The new source review provisions of the Clean Air Act that impose stringent emission control requirements on new and modified sources of air emissions that result in emission increases beyond thresholds allowed by the Clean Air Act.

OCI - other comprehensive income or loss.

Ofgem - Office of Gas and Electricity Markets, the British agency that regulates transmission, distribution and wholesale sales of electricity and related matters.

OVEC - Ohio Valley Electric Corporation, located in Piketon, Ohio, an entity in which LKE indirectly owns an 8.13% interest (consists of LG&E's 5.63% and KU's 2.50% interests), which is accounted for as a cost-method investment. OVEC owns and operates two coal-fired power plants, the Kyger Creek plant in Ohio and the Clifty Creek plant in Indiana, with combined capacities of 2,120 MW.

EDFA - Pennsylvania Economic Development Financing Authority.

PJM - PJM Interconnection, L.L.C., operator of the electricity transmission network and electricity energy market in all or parts of Delaware, Illinois, Indiana, Kentucky, Maryland, Michigan, New Jersey, North Carolina, Ohio, Pennsylvania, Tennessee, Virginia, West Virginia and the District of Columbia.

PLR - Provider of Last Resort, the role of PPL Electric in providing default electricity supply within its delivery area to retail customers who have not chosen to select an alternative electricity supplier under the Customer Choice Act.

PP&E - property, plant and equipment.

PPL EnergyPlus - prior to the June 1, 2015 spinoff of PPL Energy Supply, PPL EnergyPlus, LLC, a subsidiary of PPL Energy Supply that marketed and traded wholesale and retail electricity and gas, and supplied energy and energy services in competitive markets.

PPL Energy Supply - prior to the June 1, 2015 spinoff, PPL Energy Supply, LLC, a subsidiary of PPL Energy Funding and the parent company of PPL EnergyPlus and other subsidiaries.

PPL Montana - prior to the June 1, 2015 spinoff of PPL Energy Supply, PPL Montana, LLC, an indirect subsidiary of PPL Energy Supply, LLC that generated electricity for wholesale sales in Montana and the Pacific Northwest.

PUC - Pennsylvania Public Utility Commission, the state agency that regulates certain ratemaking, services, accounting and operations of Pennsylvania utilities.

V

Powered by Morningstar * Document Research SM

The information contained herein may not be copied, adapted or distributed and is not warranted to be accurate, complete or timely. The user assumes all risks for any damages or losses arising from any use of this information, except to the extent such damages or losses cannot be limited or excluded by applicable law. Past financial nerformance is no quarantee of future results.

"urchase Contract(s) - refers collectively to the 2010 and 2011 Purchase Contracts, which are components of the 2010 and 2011 Equity Units.

AV - regulatory asset value. This term, used within the U.K. regulatory environment, is also commonly known as RAB or regulatory asset base. RAV is based on historical investment costs at time of privatization, plus subsequent allowed additions less annual regulatory depreciation, and represents the value on which DNOs earn a return in accordance with the regulatory cost of capital. RAV is indexed to Retail Price Index (RPI) in order to allow for the effects of inflation. Since the beginning of DPCR5 in April 2010, RAV additions have been based on a percentage of annual total expenditures which have continued from April 2015 under RIIO-ED1. RAV is intended to represent expenditures that have a long-term benefit to WPD (similar to capital projects for the U.S. regulated businesses that are generally included in rate base).

RCRA - Resource Conservation and Recovery Act of 1976.

RECs - Renewable Energy Credits.

Regional Transmission Expansion Plan - PJM conducts a long-range Regional Transmission Expansion Planning process that identifies changes and additions to the PJM grid necessary to ensure future needs are met for both the reliability and the economic performance of the grid. Under PJM agreements, transmission owners are obligated to build transmission projects assigned to them by the PJM Board.

Registrant(s) - refers to the Registrants named on the cover of this Report (each a "Registrant" and collectively, the "Registrants").

Regulation S-X - SEC regulation governing the form and content of and requirements for financial statements required to be filed pursuant to the federal securities laws.

RFC - Reliability First Corporation, one of eight regional entities with delegated authority from NERC that work to safeguard the reliability of the bulk power systems throughout North America.

RIIO-ED1 - RIIO represents "Revenues = Incentive + Innovation + Outputs." RIIO-ED1 refers to the initial eight-year rate review period applicable to WPD which commenced April 1, 2015.

Riverstone - Riverstone Holdings LLC, a Delaware limited liability company and, as of December 6, 2016, ultimate parent company of the entities that own the competitive power generation business contributed to Talen Energy.

RJS Power - RJS Generation Holdings LLC, a Delaware limited liability company controlled by Riverstone, that owns the competitive power generation business contributed by its owners to Talen Energy.

Pl - Retail Price Index, is a measure of inflation in the United Kingdom published monthly by the Office for National Statistics.

SCRs - selective catalytic reduction, a pollution control process for the removal of nitrogen oxide from exhaust gas.

SIP - PPL Corporation's 2012 Stock Incentive Plan.

S&P - Standard & Poor's Ratings Services, a credit rating agency.

Sarbanes-Oxley - Sarbanes-Oxley Act of 2002, which sets requirements for management's assessment of internal controls for financial reporting. It also requires an independent auditor to make its own assessment.

Scrubber - an air pollution control device that can remove particulates and/or gases (primarily sulfur dioxide) from exhaust gases.

SEC - the U.S. Securities and Exchange Commission, a U.S. government agency primarily responsible to protect investors and maintain the integrity of the securities markets.

SERC - SERC Reliability Corporation, one of eight regional entities with delegated authority from NERC that work to safeguard the reliability of the bulk power systems throughout North America.

vi

Powered by Morningstar " Document ResearchSM

The information contained herein may not be copied, adapted or distributed and is not warranted to be accurate, complete or timely. The user assumes all risks for any damages or losses arising from any use of this information, except to the extent such damages or losses cannot be limited or excluded by applicable law. Past financial performance is no guarantee of future results.

"mart meter - an electric meter that utilizes smart metering technology.

mart metering technology - technology that can measure, among other things, time of electricity consumption to permit offering rate incentives for usage during lower cost or demand intervals. The use of this technology also has the potential to strengthen network reliability.

Superfund - federal environmental statute that addresses remediation of contaminated sites; states also have similar statutes.

Talen Energy - Talen Energy Corporation, the Delaware corporation formed to be the publicly traded company and owner of the competitive generation assets of PPL Energy Supply and certain affiliates of Riverstone.

Talen Energy Marketing - Talen Energy Marketing, LLC, the new name of PPL Energy Plus subsequent to the spinoff of PPL Energy Supply.

Total shareowner return - the change in market value of a share of the Company's common stock plus the value of all dividends paid on a share of the common stock during the applicable performance period, divided by the price of the common stock as of the beginning of the performance period. The price used for purposes of this calculation is the average share price for the 20 trading days at the beginning and end of the applicable period.

Totex (total expenditures) - Totex generally consists of all the expenditures relating to WPD's regulated activities with the exception of certain specified expenditure items (Ofgem fees, National Grid transmission charges, property and corporate income taxes, pension deficit funding and cost of capital). The annual net additions to RAV are calculated as a percentage of Totex. Totex can be viewed as the aggregate net network investment, net network operating costs and indirect costs, less any cash proceeds from the sale of assets and scrap.

Treasury Stock Method - a method applied to calculate diluted EPS that assumes any proceeds that could be obtained upon exercise of options and warrants (and their equivalents) would be used to purchase common stock at the average market price during the relevant period.

TRU - a mechanism applied in the U.K. to true-up inflation estimates used in determining base demand revenue.

VEBA - Voluntary Employee Benefit Association Trust, accounts for health and welfare plans for future benefit payments for employees, retirees or their beneficiaries.

Volumetric risk - the risk that the actual load volumes provided under full-requirement sales contracts could vary significantly from forecasted volumes.

"SCC - Virginia State Corporation Commission, the state agency that has jurisdiction over the regulation of Virginia corporations, including utilities.

vii

Powered by Morningstar * Document Research

The information contained herein may not be copied, adapted or distributed and is not warranted to be accurate, complete or timely. The user assumes all risks for any damages or losses arising from any use of this information, except to the extent such damages or losses cannot be limited or excluded by annlicable law. Past financial performance is no quarantee of future service.

(THIS PAGE LEFT BLANK INTENTIONALLY.)

viii

Source: PPL CORP, 10-K, February 17, 2017 The information contained herein may not be copied, adapted or distributed and is not warranted to be accurate, complete or timely. The user assumes all risks for any damages or losses arising from any use of this information, except to the extent such damages or losses cannot be limited or excluded by applicable law. Past financial performance is no guarantee of future results.

Forward-looking Information

atements contained in this Annual Report concerning expectations, beliefs, plans, objectives, goals, strategies, future events or performance and underlying assumptions and other statements that are other than statements of historical fact are "forward-looking statements" within the meaning of the federal securities laws. Although the Registrants believe that the expectations and assumptions reflected in these statements are reasonable, there can be no assurance that these expectations will prove to be correct. Forward-looking statements are subject to many risks and uncertainties, and actual results may differ materially from the results discussed in forward-looking statements. In addition to the specific factors discussed in "Item 1 A. Risk Factors" and in "Item 7. Combined Management's Discussion and Analysis of Financial Condition and Results of Operations" in this Annual Report, the following are among the important factors that could cause actual results to differ materially from the forward-looking statements.

- the outcome of rate cases or other cost recovery or revenue filings;
- changes in U.S. or U.K. tax laws or regulations:
- effects of cyber-based intrusions or natural disasters, threatened or actual terrorism, war or other hostilities; .
- significant decreases in demand for electricity in the U.S.;
- expansion of alternative and distributed sources of electricity generation and storage;
- changes in foreign currency exchange rates for British pound sterling and the related impact on unrealized gains and losses on PPL's foreign currency economic hedges:
- the effectiveness of our risk management programs, including foreign currency and interest rate hedging;
- non-achievement by WPD of performance targets set by Ofgem;
- the effect of changes in RPI on WPD's revenues and index linked debt;
- the effect of the June 23, 2016 referendum in the U.K. to withdraw from the European Union and any actions taken in response thereto;
- defaults by counterparties or suppliers for energy, capacity, coal, natural gas or key commodities, goods or services;
- capital market conditions, including the availability of capital or credit, changes in interest rates and certain economic indices, and decisions regarding capital structure:
- a material decline in the market value of PPL's equity;
- significant decreases in the fair value of debt and equity securities and its impact on the value of assets in defined benefit plans, and the potential cash funding requirements if fair value declines;
- interest rates and their effect on pension and retiree medical liabilities, ARO liabilities and interest payable on certain debt securities; .
- volatility in or the impact of other changes in financial markets and economic conditions;
- the potential impact of any unrecorded commitments and liabilities of the Registrants and their subsidiaries;
- new accounting requirements or new interpretations or applications of existing requirements;
- changes in securities and credit ratings;
- any requirement to record impairment charges pursuant to GAAP with respect to any of our significant investments;
- laws or regulations to reduce emissions of "greenhouse" gases or the physical effects of climate change;
- continuing ability to recover fuel costs and environmental expenditures in a timely manner at LG&E and KU, and natural gas supply costs at LG&E; fuel supply for LG&E and KU; .
- weather and other conditions affecting generation, transmission and distribution operations, operating costs and customer energy use;
- changes in political, regulatory or economic conditions in states, regions or countries where the Registrants or their subsidiaries conduct business;
- receipt of necessary governmental permits and approvals;
- new state, federal or foreign legislation or regulatory developments;
- the impact of any state, federal or foreign investigations applicable to the Registrants and their subsidiaries and the energy industry;
- our ability to attract and retain qualified employees;
- the effect of any business or industry restructuring;
- development of new projects, markets and technologies;
- performance of new ventures;
- business dispositions or acquisitions and our ability to realize expected benefits from such business transactions; .
- collective labor bargaining negotiations; and
- the outcome of litigation against the Registrants and their subsidiaries.

Any such forward-looking statements should be considered in light of such important factors and in conjunction with other documents of the Registrants on file with the SEC.

Powered by Morningstar * Document ResearchSM

The information contained herein may not be copied, adapted or distributed and is not warranted to be accurate, complete or timely. The user assumes all risks for any damages or losses arising from any use of this information, except to the extent such damages or losses cannot be limited or excluded by applicable law. Past financial performance is no guarantee of future results

ew factors that could cause actual results to differ materially from those described in forward-looking statements emerge from time to time, and it is not ssible for the Registrants to predict all such factors, or the extent to which any such factor or combination of factors may cause actual results to differ from those contained in any forward-looking statement. Any forward-looking statement speaks only as of the date on which such statement is made, and the Registrants undertake no obligation to update the information contained in such statement to reflect subsequent developments or information.

Powered by Morningstar" Document Research

The information contained herein may not be copied, adapted or distributed and is not warranted to be accurate, complete or timely. The user assumes all risks for any damages or losses arising from any use of this information, except to the extent such damages or losses cannot be limited or excluded by applicable law. Past financial performance is no guarantee of future results.

PART I

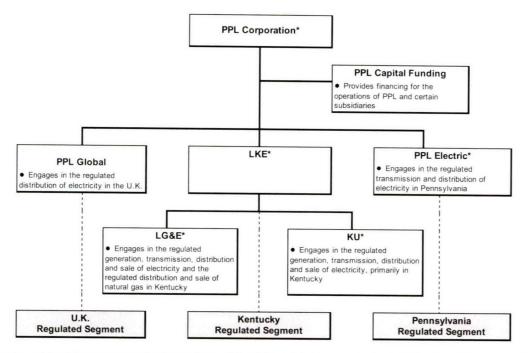
ITEM 1. BUSINESS

General

(All Registrants)

PPL Corporation, headquartered in Allentown, Pennsylvania, is a utility holding company, incorporated in 1994, in connection with the deregulation of electricity generation in Pennsylvania, to serve as the parent company to the regulated utility, PPL Electric, and to generation and other unregulated business activities. PPL Electric was founded in 1920 as Pennsylvania Power & Light Company. PPL, through its regulated utility subsidiaries, delivers electricity to customers in the U.K., Pennsylvania, Kentucky, Virginia and Tennessee; delivers natural gas to customers in Kentucky; and generates electricity from power plants in Kentucky. In June 2015, PPL completed the spinoff of PPL Energy Supply, which combined its competitive power generation businesses with those of Riverstone to form a new, stand-alone, publicly traded company named Talen Energy. See "Spinoff of PPL Energy Supply" below for more information.

PPL's principal subsidiaries at December 31, 2016 are shown below (* denotes a Registrant).



PPL Global is not a registrant, however, unaudited annual consolidated financial statements for the U.K. Regulated Segment are furnished contemporaneously with this report on a Form 8-K with the SEC.

In addition to PPL, the other Registrants included in this filing are as follows.

PPL Electric Utilities Corporation, headquartered in Allentown, Pennsylvania, is a direct wholly owned subsidiary of PPL organized in Pennsylvania in 1920 and a regulated public utility that is an electricity transmission and distribution service provider in eastern and central Pennsylvania. PPL Electric is subject to regulation as a public utility by the PUC, and certain of its transmission activities are subject to the jurisdiction of the FERC under the Federal Power Act. PPL Electric delivers electricity in its Pennsylvania service area and provides electricity supply to retail customers in that area as a PLR under the Customer Choice Act.

LG&E and KU Energy LLC, headquartered in Louisville, Kentucky, is a wholly owned subsidiary of PPL and a holding company that owns regulated utility operations through its subsidiaries, LG&E and KU, which constitute substantially all of LKE's assets. LG&E and KU are engaged in the generation, transmission, distribution and sale of electricity. LG&E also

Powered by Morningstar * Document ResearchSM

The information contained herein may not be copied, adapted or distributed and is not warranted to be accurate, complete or timely. The user assumes all risks for any damages or losses arising from any use of this information, except to the extent such damages or losses cannot be limited or excluded by applicable law. Past financial performance is no quarantee of future results.

mgages in the distribution and sale of natural gas. LG&E and KU maintain separate corporate identities and serve customers in Kentucky under their spective names. KU also serves customers in Virginia under the Old Dominion Power name and in Tennessee under the KU name. LKE, formed in 2003, is e successor to a Kentucky entity incorporated in 1989.

Louisville Gas and Electric Company, headquartered in Louisville, Kentucky, is a wholly owned subsidiary of LKE and a regulated utility engaged in the generation, transmission, distribution and sale of electricity and distribution and sale of natural gas in Kentucky. LG&E is subject to regulation as a public utility by the KPSC, and certain of its transmission activities are subject to the jurisdiction of the FERC under the Federal Power Act. LG&E was incorporated in 1913.

Kentucky Utilities Company, headquartered in Lexington, Kentucky, is a wholly owned subsidiary of LKE and a regulated utility engaged in the generation, transmission, distribution and sale of electricity in Kentucky, Virginia and Tennessee. KU is subject to regulation as a public utility by the KPSC and the VSCC, and certain of its transmission and wholesale power activities are subject to the jurisdiction of the FERC under the Federal Power Act. KU serves its Virginia customers under the Old Dominion Power name and its Kentucky and Tennessee customers under the KU name. KU was incorporated in Kentucky in 1912 and in Virginia in 1991.

(PPL)

Spinoff of PPL Energy Supply

In June 2014, PPL and PPL Energy Supply executed definitive agreements with affiliates of Riverstone to spin off PPL Energy Supply and immediately combine it with Riverstone's competitive power generation businesses to form a new, stand-alone, publicly traded company named Talen Energy. On April 29, 2015, PPL's Board of Directors declared the June 1, 2015 distribution to PPL's shareowners of record on May 20, 2015 of a newly formed entity, Holdco, which at closing owned all of the membership interests of PPL Energy Supply and all of the common stock of Talen Energy.

Immediately following the spinoff on June 1, 2015, Holdco merged with a special purpose subsidiary of Talen Energy, with Holdco continuing as the surviving company to the merger and as a wholly owned subsidiary of Talen Energy and the sole owner of PPL Energy Supply. Substantially contemporaneous with the spinoff and merger, RJS Power was contributed by its owners to become a subsidiary of Talen Energy. PPL's shareowners received approximately 0.1249 shares of Talen Energy common stock for each share of PPL common stock they owned on May 20, 2015. Following completion of these transactions, PPL shareowners owned 65% of Talen Energy and affiliates of Riverstone owned 35%. The spinoff had no effect on the number of PPL common shares owned by PPL shareowners or the number of shares of PPL common stock outstanding. The transaction is intended to be tax-free to PPL and its shareowners for U.S. federal income tax purposes.

PPL has no continuing ownership interest in or control of Talen Energy and Talen Energy Supply (formerly PPL Energy Supply).

e Note 8 to the Financial Statements for additional information.

Segment Information

(PPL)

PPL is organized into three reportable segments as depicted in the chart above: U.K. Regulated, Kentucky Regulated, and Pennsylvania Regulated. The U.K. Regulated segment has no related subsidiary Registrants. PPL's other reportable segments' results primarily represent the results of its related subsidiary Registrants, except that the reportable segments are also allocated certain corporate level financing and other costs that are not included in the results of the applicable subsidiary Registrants. PPL also has corporate and other costs which primarily include financing costs incurred at the corporate level that have not been allocated or assigned to the segments, as well as certain other unallocated costs. As a result of the June 1, 2015 spinoff of PPL Energy Supply, PPL no longer has a Supply segment.

4

Powered by Morningstar[™] Document Research[™]

he information contained herein may not be copied, adapted or distributed and is not warranted to be accurate, complete or timely. The user assumes all risks for any damages or losses arising from any use of this information, except to the extent such damages or losses cannot be limited or excluded by applicable law. Past financial performance is no guarantee of future results.

comparison of PPL's three regulated segments is shown below:

				Kentucky		Pennsylvania
For the year ended December 31, 2016:	U.k	. Regulated		Regulated		Regulated
Operating Revenues (in billions)	S	2.2	s	3.1	\$	2.2
Net Income (in millions)	S	1,246	\$	398	S	338
Electricity delivered (GWh)		74,728	9	33,006	φ	36,645
At December 31, 2016:				00,000		50,045
Regulatory Asset Base (in billions) (a)	S	8.5	S	8.9	S	6.1
Service area (in square miles)		21,600		9,400	4	10,000
End-users (in millions)		7.8		1.3		1.4

(a) Represents RAV for U.K. Regulated, capitalization for Kentucky Regulated and rate base for Pennsylvania Regulated. For U.K. Regulated, RAV is lower for 2016 compared with 2015 due to the effect of foreign currency exchange rates.

See Note 2 to the Financial Statements for additional financial information about the segments.

(PPL Electric, LKE, LG&E and KU)

PPL Electric has two operating segments that are aggregated into a single reportable segment. LKE, LG&E and KU are individually single operating and reportable segments.

U.K. Regulated Segment (PPL)

Consists of PPL Global, which primarily includes WPD's regulated electricity distribution operations, the results of hedging the translation of WPD's earnings from British pound sterling into U.S. dollars, and certain costs, such as U.S. income taxes, administrative costs and acquisition-related financing costs.

WPD, through indirect wholly owned subsidiaries, operates four of the 15 regulated distribution networks providing electricity service in the U.K. The umber of network customers (end-users) served by WPD totals 7.8 million across 21,600 square miles in south Wales and southwest and central England.

Revenues, in millions, for the years ended December 31 are shown below.

	2016	2015	5	2014		
Operating Revenues	\$ 2,207	\$	2,410	\$	2,621	

The majority of WPD's operating revenue is known as DUoS and is generated by providing regulated electricity distribution services to licensed third party energy suppliers who pay WPD for the use of WPD's distribution network to transfer electricity to the suppliers' customers, the end-users.

Franchise and Licenses

The operations of WPD's principal subsidiaries, WPD (South West), WPD (South Wales), WPD (East Midlands) and WPD (West Midlands), are regulated by Ofgem under the direction of the Gas and Electricity Markets Authority. The Electricity Act 1989 provides the fundamental framework for electricity companies and established licenses that require each of the DNOs to develop, maintain and operate efficient distribution networks. WPD operates under a regulatory year that begins April 1 and ends March 31 of each year.

WPD is authorized by Ofgem to provide electricity distribution services within its concession areas and service territories, subject to certain conditions and obligations. For instance, WPD is subject to Ofgem regulation with respect to the regulated revenue it can earn and the quality of service it must provide, and WPD can be fined or have its licenses revoked if it does not meet the mandated standard of service.

Ofgem has formal powers to propose modifications to each distribution license. In January 2014, Ofgem and WPD agreed to a reduction of £5 per residential end-user in the 2014/15 regulatory year to be recovered in the 2016/17 regulatory year. See "Item 7. Combined Management's Discussion and Analysis of Financial Condition and Results of Operations - Overview - U.K. Distribution Revenue Reduction" for additional information.

5

The information contained herein may not be copied, adapted or distributed and is not warranted to be accurate, complete or timely. The user assumes all risks for any damages or losses arising from any use of this information, except to the extent such damages or losses cannot be limited or excluded by applicable law. Past financial performance is no guarantee of future results.

Competition

Although WPD operates in non-exclusive concession areas in the U.K., it currently faces little competition with respect to end-users connected to its network. WPD's four distribution businesses are, therefore, regulated monopolies, which operate under regulatory price controls.

Revenue and Regulation

Ofgem has adopted a price control mechanism that establishes the amount of base demand revenue WPD can earn, subject to certain true-ups, and provides for an increase or reduction in revenues based on incentives or penalties for performance relative to pre-established targets. WPD's allowed revenue primarily includes base demand revenue (adjusted for inflation using RPI), performance incentive revenues or penalties, adjustments for over- or under-recovery from prior periods and adjustments related to the DPCR4 line loss close out.

WPD is currently operating under the eight-year price control period of RIIO-ED1, which commenced on April 1, 2015. The RIIO framework is intended to: encourage DNOs to deliver safe, reliable and sustainable network service at long-term value to customers;

- . enable DNOs to finance required investment in a timely and efficient way;
- remunerate DNOs according to their delivery for customers; .
- . increase emphasis on outputs and incentives;
- enhance stakeholder engagement including network customers:
- provide a stronger incentive framework to encourage more efficient investment and innovation; and
- . continue to stimulate innovation.

Additionally, from a financial perspective the RIIO-ED1 framework:

- regulates revenues for the DNOs in real terms using 2012/13 prices;
- inflates revenue components using the RPI beginning March 31, 2013, which has the effect of inflating RAV, with respect to base demand revenue;
- splits the recovery of Totex between immediate recovery (called "fast pot") and deferred recovery as an addition to the RAV (called "slow pot");
- provides DNOs with a general pass-through for costs over which the DNOs have no control (i.e., Ofgem fees, National Grid transmission charges and property taxes);
- provides a tax allowance based on Ofgem's notional tax charge, which may not equal the actual corporate tax paid;
- extends the recovery period for depreciation of RAV additions after April 1, 2015 from a 20 year life as used under DPCR5, to 45 years, with a transitional arrangement that will gradually increase the average asset life for RAV additions during RIIO-ED1 to approximately 35 years. The RAV as of March 31, 2015 will continue to be depreciated over 20 years. The asset lives used to determine depreciation expense for U.S. GAAP purposes are not the same as those used for the depreciation of the RAV in setting revenues and, as such, vary by asset type and are based on the expected useful lives of the assets:
- provides successful DNOs an incentive to be fast-tracked through the regulatory approval process, equivalent to 2.5% of Totex during the 8-year price control period; and
- maintains an incentive scheme for DNOs to be rewarded or penalized for performance in the areas of reliability and customer satisfaction, but places a maximum cap on the amount of incentive revenues that can be earned by a DNO.

The key components of WPD's four Ofgem-accepted RIIO-ED1 business plans are:

- all four DNO business plans were accepted for fast-track status (fast-track incentive is worth approximately \$35 million annually for WPD assuming a \$1.30/£ foreign currency exchange rate):
- WPD received a higher level of cost savings retention, which was established at 70% for WPD compared to approximately 55% for slow-tracked DNOs.
- a cost of debt recovery comprised of a 10-year trailing average debt allowance, to be adjusted annually, compared to a 20-year trailing average for slow-tracked DNOs applied to 65% of RAV;
- a return on regulatory equity (RORE) allowance with an equity ratio of 35% of RAV and a cost of equity rate of 6.4% compared to 6.0% for slowtracked DNOs:
- a Totex split of 80% slow pot and 20% fast pot:
- recovery of approximately 80% of pension deficit funding for certain of WPD's defined benefit pension plans; and
- incentive targets that are significantly more stringent than those set under DPCR5, reducing the expected incentive revenues WPD can earn in RIIO-ED1 compared to DPCR5.



Source: PPL CORP, 10-K, February 17, 2017

Powered by Morningstar® Document Research®

The information contained herein may not be copied, adapted or distributed and is not warranted to be accurate, complete or timely. The user assumes all risks for any damages or losses arising from any use of this information, except to the extent such damages or losses cannot be limited or excluded by applicable law. Past financial performance is no guarantee of future results.

- "'PD's combined business plans include funding for total expenditures of approximately \$16.6 billion over the eight-year period (assuming a \$1.30/£ foreign rrency exchange rate), broken down as follows:
 - Totex \$11.0 billion (\$8.8 billion additions to RAV; \$2.2 billion fast pot); .
 - Pension deficit funding \$1.6 billion: .
 - Cost of debt recovery \$1.3 billion;
 - Property taxes, Ofgem fees and National Grid transmissions charges \$2.1 billion; and .
 - Corporate income taxes recovery \$600 million.

The U.K. regulatory structure is an incentive-based structure in contrast to the typical U.S. regulatory structure, which operates on a cost-recovery model. The base demand revenue that a DNO can earn in each year of the current price control period is the sum of:

- a return on capital from RAV;
- a return of capital from RAV (i.e., depreciation); .
- . the fast pot recovery;
- pension deficit funding;
- an allowance for cash taxes paid less a potential reduction for tax benefits from excess leverage if a DNO is levered more than 65% Debt/RAV; .
- certain pass-through costs over which the DNO has no control:
- certain legacy price control adjustments from preceding price control periods, including the information quality incentive (also known as the rolling . RAV incentive):
- fast-track incentive because WPD's four DNOs were fast-tracked through the price control review process for RIIO-ED1, their base demand revenue also includes the fast-track incentive discussed above; .
- profiling adjustments these adjustments do not affect the total base demand revenue in real terms over the eight-year price control period, but change the year in which the revenue is earned;
- adjustments from the Annual Iteration Process (AIP), discussed further below; and
- adjustments for inflation true-ups, discussed further below.

In addition to base demand revenue, WPD's allowed revenue primarily includes:

- an increase or reduction in revenues based on incentives or penalties for actual performance against pre-established targets from prior periods; . •
- adjustments for over- or under-recovery of allowed revenue from prior periods; and
- a reduction in revenue related to the DPCR4 line loss close out.

During DPCR5, the prior price control review period, WPD's total base demand revenue for the five-year period was profiled in a manner that resulted in a weighted-average increase of about 5.5% per year for all four DNOs. In the first year of RIIO-ED1, base demand revenue decreased by about 11.8% primarily due to a change in profiling methodology and a lower weighted-average cost of capital. Base demand revenue will then increase by approximately 2.5% per num before inflation for regulatory years up to March 31, 2018 and by approximately 1% per annum before inflation for each regulatory year thereafter for e remainder of RIIO-ED1.

As the regulatory model is incentive based rather than a cost recovery model, WPD is not subject to accounting for the effects of certain types of regulation as prescribed by GAAP. Therefore, the accounting treatment of adjustments to base demand revenue and/or allowed revenue is evaluated based on revenue recognition and contingency accounting guidance.

Base Demand Revenue True-up Mechanisms

Unlike prior price control reviews, base demand revenue under RIIO-ED1 will be adjusted during the price control period. The most significant of those adjustments are:

- Inflation True-Up The base demand revenue for the RIIO-ED1 period was set in 2012/13 prices. Therefore an inflation factor as determined by forecasted RPI, provided by HM Treasury, is applied to base demand revenue. Forecasted RPI is trued up to actuals and affects future base demand revenue two regulatory years later. This revenue change is called the "TRU" adjustment.
 - The TRU for the 2015/16 regulatory year was a \$40 million reduction to revenue and will reduce base demand revenue in calendar years 2017 and 2018 by \$27 million and \$13 million, respectively.
 - The projected TRU for the 2016/17 regulatory year is a \$6 million reduction to revenue and will reduce base demand revenue in calendar years 2018 and 2019 by \$4 million and \$2 million, respectively.
- Annual Iteration Process The RIIO-ED1 price control period also includes an Annual Iteration Process (AIP). This will allow future base demand revenues agreed with the regulator as part of the price control review to be updated

7

Powered by Morningstar[®] Document Research[™]

The information contained herein may not be copied, adapted or distributed and is not warranted to be accurate, complete or timely. The user assumes all risks for any damages or losses arising from any use of this information, except to the extent such damages or losses cannot be limited or excluded by applicable law. Past financial performance is no guarantee of future results.

during the price control period for financial adjustments including tax, pensions and cost of debt, legacy price control adjustments from preceding price control periods and adjustments relating to actual and allowed total expenditure together with the Totex Incentive Mechanism (TIM). Under the TIM, WPD's DNOs are able to retain 70% of any amounts not spent against the RIIO-ED1 plan and bear 70% of any over-spends. The AIP calculates an incremental change to base demand revenue, known as the "MOD" adjustment.

- The MOD provided by Ofgem in November 2016 included the TIM for the 2015/16 regulatory year as well as the cost of debt calculation based on the 10-year trailing average to October 2016. This MOD of \$15 million will reduce base demand revenue in calendar years 2017 and 2018 by \$10 million and \$5 million, respectively.
- The projected MOD for the 2016/17 regulatory year is a \$52 million reduction to revenue and will reduce base demand revenue in calendar 0 years 2018 and 2019 by \$35 million and \$17 million, respectively.

As both MOD and TRU are changes to future base demand revenues as determined by Ofgem, these adjustments are recognized as a component of revenues in future years in which service is provided and revenues are collected or returned to customers. PPL's projected earnings per share growth rate through 2020 includes both the TRU and MOD for regulatory year 2015/16 and the estimated TRU and MOD for 2016/17.

Allowed Revenue Components

In addition to base demand revenue, certain other items are added or subtracted to arrive at allowed revenue. The most significant of these are discussed below.

Incentives: Ofgem has established incentives to provide opportunities for DNO's to enhance overall returns by improving network efficiency, reliability and customer service. Some of the more significant incentives that may affect allowed revenue include:

- Interruptions Incentive Scheme (IIS) This incentive has two major components: (1) Customer interruptions (CIs) and (2) Customer minutes lost (CMLs), and both are designed to incentivize the DNOs to invest in and operate their networks to manage and reduce both the frequency and duration of power outages. The IIS target under RIIO-ED1 is divided into interruptions caused by planned and unplanned work. The target for planned interruptions is calculated as the annual average level of planned interruptions and minutes lost over a previous three-year period. The targets for unplanned interruptions for RIIO-ED1 are specified in the DNOs license, and targets for both the CIs and CMLs become more demanding each year.
- In addition to the IIS, the broad measure of customer service is enhanced in RIIO-ED1. This broad measure encompasses:
- customer satisfaction in supply interruptions, connections and general inquiries;
- complaints;
- stakeholder engagement; and
- delivery of social obligations.

he following table shows the amount of incentive revenue, primarily from IIS, that WPD has earned during DPCR5 and RIIO-ED1:

	Ince	ntive Earned	Regulatory Year Ended Incentive
Regulatory Year Ended	(ii	n millions)	Included in Revenue
March 2012	\$	83	March 2014
March 2013		104	March 2015
March 2014		117	March 2016
March 2015		110	March 2017
March 2016		99	March 2018

Based on applicable GAAP, incentive revenues are recorded in revenues when they are billed to customers.

DPCR4 Line Loss Adjustment

For regulatory years 2015/16 through 2018/19, allowed revenue will also be reduced to reflect Ofgem's final decision on the DPCR4 line loss incentives and penalties mechanism. WPD has a liability recorded related to this future revenue reduction and, therefore, this will not impact future earnings. See Note 6 to the Financial Statements for additional information.

Correction Factor

During the price control period, WPD sets its tariffs to recover allowed revenue. However, in any fiscal period, WPD's revenue could be negatively affected if its tariffs and the volume delivered do not fully recover the allowed revenue for a particular

8

Powered by Morningstar " Document ResearchSM

The information contained herein may not be copied, adapted or distributed and is not warranted to be accurate, complete or timely. The user assumes all risks for any damages or losses arising from any use of this information, except to the extent such damages or losses cannot be limited or excluded by applicable law. Past financial performance is no guarantee of future results.

riod. Conversely, WPD could over-recover revenue. Over and under-recoveries are subtracted from or added to allowed revenue in future years, known as e "Correction Factor" or "K-factor." Over and under-recovered amounts arising for periods beginning with the 2014/15 regulatory year and

funded/recovered under RIIO-ED1 will be refunded/recovered on a two year lag (previously one year). Therefore, the 2014/15 regulatory year and adjustment will occur in the 2016/17 regulatory year. Under this mechanism, in the 2016/17 regulatory year, WPD will recover the £5 per residential network customer reduction given through reduced tariffs in 2014/15. As a result, revenues were positively affected by \$39 million in calendar year 2016 and are projected to be positively affected by \$16 million in calendar year 2017.

Historically, tariffs have been set a minimum of three months prior to the beginning of the regulatory year (April 1). In February 2015, Ofgem determined that, beginning with the 2017/18 regulatory year, tariffs would be established a minimum of fifteen months in advance. Therefore, in December 2015, WPD was required to establish tariffs for 2016/17 and 2017/18. This change will potentially increase volatility in future revenue forecasts due to the need to forecast components of allowed revenue including MOD, TRU, K-factor and incentive revenues.

See Note 1 to the Financial Statements for additional information on revenue recognition.

See "Item 1A. Risk Factors - Risks Related to U.K. Regulated Segment" for additional information on the risks associated with the U.K. Regulated Segment.

Customers

WPD provides regulated electricity distribution services to licensed third party energy suppliers who use WPD's networks to transfer electricity to their customers, the end-users. WPD bills energy suppliers for this service and the supplier is responsible for billing its end-users. Ofgem requires that all licensed electricity distributors and suppliers become parties to the Distribution Connection and Use of System Agreement. This agreement specifies how creditworthiness will be determined and, as a result, whether the supplier needs to collateralize its payment obligations.

<u>Kentucky Regulated Segment</u> (PPL)

Consists of the operations of LKE, which owns and operates regulated public utilities engaged in the generation, transmission, distribution and sale of electricity and distribution and sale of natural gas, representing primarily the activities of LG&E and KU. In addition, certain acquisition-related financing costs are allocated to the Kentucky Regulated segment.

(PPL, LKE, LG&E and KU)

LG&E and KU, direct subsidiaries of LKE, are engaged in the regulated generation, transmission, distribution and sale of electricity in Kentucky and, in KU's rase, Virginia and Tennessee. LG&E also engages in the distribution and sale of natural gas in Kentucky. LG&E provides electric service to approximately 07,000 customers in Louisville and adjacent areas in Kentucky, covering approximately 700 square miles in nine counties and provides natural gas service approximately 324,000 customers in its electric service area and eight additional counties in Kentucky. KU provides electric service to approximately 521,000 customers in 77 counties in central, southeastern and western Kentucky, approximately 28,000 customers in five counties in southwestern Virginia, and four customers in Tennessee, covering approximately 4,800 non-contiguous square miles. KU also sells wholesale electricity to 11 municipalities in Kentucky under load following contracts.

Details of operating revenues, in millions, by customer class for the years ended December 31 are shown below.

	2016		2015			2014			
<u>LKE</u>		Revenue	% of Revenue	ŀ	Revenue	% of Revenue		Revenue	% of Revenue
Commercial	S	834	27	S	816	26	\$	815	26
Industrial		601	19	9	628	20	φ	627	26 20
Residential		1,261	40		1,245	40		1,281	40
Retail - other		288	9		267	9		279	9
Wholesale - municipal		116	4		114	4		109	3
Wholesale - other (a)		41	1		45	1		57	2
Total	S	3,141	100	\$	3,115	100	\$	3,168	100

9

Powered by Morningstar[®] Document ResearchSM

The information contained herein may not be copied, adapted or distributed and is not warranted to be accurate, complete or timely. The user assumes all risks for any damages or losses arising from any use of this information, except to the extent such damages or losses cannot be limited or excluded by applicable law. Past financial performance is no guarantee of future results.

(a) Includes wholesale power and transmission revenues.

2016		201	2015		2014			
F	Revenue	% of Revenue	ł	Revenue	% of Revenue	_	Revenue	% of Revenue
\$	442	31	s	436	30	\$	422	20
			9			9		28
								13
	135	9						43
	41	3			4			8
\$	1,430	100	\$	1,444	100	\$	1,533	100
	5 S	Revenue \$ 442 185 627 135 41	Revenue % of Revenue \$ 442 31 185 13 627 44 135 9 41 3	Revenue % of Revenue F \$ 442 31 \$ 185 13 627 44 135 9 41 3	Revenue % of Revenue Revenue \$ 442 31 \$ 436 185 13 199 627 44 633 135 9 117 41 3 59	% of Revenue % of Revenue % of Revenue \$ 442 31 \$ 436 30 185 13 199 14 627 44 633 44 135 9 117 8 41 3 59 4	Revenue % of Revenue % of Revenue % of Revenue \$ 442 31 \$ 436 30 \$ 185 185 13 199 14 627 44 633 44 135 9 117 8 41 3 59 4	Revenue % of Revenue % of Revenue % of Revenue % of Revenue Revenue Revenue \$ 442 31 \$ 436 30 \$ 433 185 13 199 14 194 627 44 633 44 650 135 9 117 8 130 41 3 59 4 126

(a) Includes wholesale power and transmission revenues.

(b) Includes intercompany power sales and transmission revenues, which are eliminated upon consolidation at LKE.

		2016		2015			2014		
<u>KU</u>	R	evenue	% of Revenue	R	Revenue	% of Revenue	_	Revenue	% of Revenue
Commercial	S	392	22	\$	380	22	\$	382	22
Industrial		416	24	Ŷ	429	25	9	433	22
Residential		634	36		612	35		631	36
Retail - other		153	9		150	9		149	90
Wholesale - municipal		116	7		114	7		109	6
Wholesale - other (a) (b)		38	2		43	2		33	2
Total	\$	1,749	100	\$	1,728	100	\$	1,737	100

(a) Includes wholesale power and transmission revenues.

Includes intercompany power sales and transmission revenues, which are eliminated upon consolidation at LKE.

Franchises and Licenses

LG&E and KU provide electricity delivery service, and LG&E provides natural gas distribution service, in their respective service territories pursuant to certain franchises, licenses, statutory service areas, easements and other rights or permissions granted by state legislatures, cities or municipalities or other entities.

Competition

There are currently no other electric public utilities operating within the electric service areas of LKE. From time to time, bills are introduced into the Kentucky General Assembly which seek to authorize, promote or mandate increased distributed generation, customer choice or other developments. Neither the Kentucky General Assembly nor the KPSC has adopted or approved a plan or timetable for retail electric industry competition in Kentucky. The nature or timing of legislative or regulatory actions, if any, regarding industry restructuring and their impact on LKE, which may be significant, cannot currently be predicted. Virginia, formerly a deregulated jurisdiction, has enacted legislation that implemented a hybrid model of cost-based regulation. KU's operations in Virginia have been and remain regulated.

Alternative energy sources such as electricity, oil, propane and other fuels indirectly impact LKE's natural gas revenues. Marketers may also compete to sell natural gas to certain large end-users. LG&E's natural gas tariffs include gas price pass-through mechanisms relating to its sale of natural gas as a commodity; therefore, customer natural gas purchases from alternative suppliers do not generally impact LG&E's profitability. Some large industrial and commercial customers, however, may physically bypass LG&E's facilities and seek delivery service directly from interstate pipelines or other natural gas distribution systems.

Power Supply

At December 31, 2016, LKE owned, controlled or had a minority ownership interest in generating capacity of 8,011 MW, of which 2,916 MW related to LG&E and 5,095 MW related to KU, in Kentucky, Indiana, and Ohio. See "Item 2. Properties - Kentucky Regulated Segment" for a complete list of LKE's generating facilities.

Source: PPL CORP, 10-K, February 17, 2017

Powered by Morningstar " Document Research St

The information contained herein may not be copied, adapted or distributed and is not warranted to be accurate, complete or timely. The user assumes all risks for any damages or losses arising from any use of this information except to the extent such damages or losses cannot be limited or excluded by applicable law. Past financial performance is no guarantee of future results.

"he system capacity of LKE's owned or controlled generation is based upon a number of factors, including the operating experience and physical condition the units, and may be revised periodically to reflect changes in circumstances.

During 2016, LKE's Kentucky power plants generated the following amounts of electricity.

	GWh						
Fuel Source	LKE	LG&E	KU				
Coal (a)	28,029	11,722	16,307				
Oil / Gas	6,357	1,463	4,894				
Hydro	408	321	87				
Total (b)	34,794	13,506	21,288				

(a) Includes 864 GWh of power generated by and purchased from OVEC for LKE, 598 GWh for LG&E and 266 GWh for KU.

(b) This generation represents a 0.1% increase for LKE, a 0.6% decrease for LG&E and a 0.4% increase for KU from 2015 output.

The majority of LG&E's and KU's generated electricity was used to supply their retail and KU's municipal customer base.

LG&E and KU jointly dispatch their generation units with the lowest cost generation used to serve their retail and municipal customers. When LG&E has excess generation capacity after serving its own retail customers and its generation cost is lower than that of KU, KU purchases electricity from LG&E and vice versa.

As a result of environmental requirements, KU retired two coal-fired units, with a combined capacity of 161 MW, at the Green River plant in September 2015. LG&E retired a 240 MW coal-fired unit in March 2015 and two additional coal-fired units, with a combined capacity of 323 MW, in June 2015 at the Cane Run plant. KU retired a 71 MW coal-fired unit at the Tyrone plant in 2013. In June 2016, LG&E and KU completed construction activities and placed into commercial operation a 10 MW solar generating facility at the E.W. Brown generating site.

In 2016, LG&E and KU received approval from the KPSC to develop a 4 MW solar share facility to service a solar share program. The solar share program is an optional, voluntary program that allows customers to subscribe capacity in the solar share facility. Construction is expected to begin, in 500-kilowatt phases, when subscription is complete.

Fuel Supply

oal continues to be the predominant fuel used by LG&E and KU for generation for the foreseeable future. As a result of Cane Run Unit 7 being placed into peration during 2015, natural gas is also a prominent fuel. The natural gas for this generating unit is purchased using contractual arrangements separate from LG&E's natural gas distribution operations. Natural gas and oil will continue to be used for intermediate and peaking capacity and flame stabilization in coal-fired boilers.

Fuel inventory is maintained at levels estimated to be necessary to avoid operational disruptions at coal-fired generating units. Reliability of coal deliveries can be affected from time to time by a number of factors including fluctuations in demand, coal mine production issues and other supplier or transporter operating difficulties.

LG&E and KU have entered into coal supply agreements with various suppliers for coal deliveries through 2023 and augment their coal supply agreements with spot market purchases, as needed.

For their existing units, LG&E and KU expect for the foreseeable future to purchase most of their coal from western Kentucky, southern Indiana and southern Illinois. LG&E and KU continue to purchase certain quantities of ultra-low sulfur content coal from Wyoming for blending at Trimble County Unit 2. Coal is delivered to the generating plants primarily by barge and rail.

To enhance the reliability of natural gas supply, LG&E and KU have secured firm long-term pipeline transport capacity with contracts of various durations from 2019 to 2024 on the interstate pipeline serving Cane Run Unit 7. This pipeline also serves the six simple cycle combustion turbine units located at the Trimble County site as well as four other simple cycle units at the Cane Run and Paddy's Run sites. LG&E has also secured long-term firm pipeline transport capacity on an interstate pipeline for the summer months through October 2018 to serve an additional simple cycle gas turbine operated under a tolling agreement. For the seven simple cycle combustion turbines at the E.W. Brown facility, no firm long-term pipeline transport capacity has been purchased due to the facility being interconnected to two pipelines and some of the units having dual fuel capability.

LG&E and KU have firm contracts for a portion of the natural gas fuel for Cane Run Unit 7 for delivery in future months. The bulk of the natural gas fuel remains purchased on the spot market.

Powered by Morningstar " Document Research

The information contained herein may not be copied, adapted or distributed and is not warranted to be accurate, complete or timely. The user assumes all risks for any damages or losses arising from any use of this information, except to the extent such damages or losses cannot be limited or excluded by applicable law. Past financial performance is no guarantee of future results.

PPL, LKE and LG&E)

Natural Gas Distribution Supply

Five underground natural gas storage fields, with a current working natural gas capacity of approximately 15 billion cubic feet (Bcf), are used in providing natural gas service to LG&E's firm sales customers. By using natural gas storage facilities, LG&E avoids the costs typically associated with more expensive pipeline transportation capacity to serve peak winter heating loads. Natural gas is stored during the summer season for withdrawal during the following winter heating season. Without this storage capacity, LG&E would be required to purchase additional natural gas and pipeline transportation services during winter months when customer demand increases and the prices for natural gas supply and transportation services can be expected to be at their highest. At December 31, 2016, LG&E had 12 Bcf of natural gas stored underground with a carrying value of \$42 million.

LG&E has a portfolio of supply arrangements of varying durations and terms that provide competitively priced natural gas designed to meet its firm sales obligations. These natural gas supply arrangements include pricing provisions that are market-responsive. In tandem with pipeline transportation services, these natural gas supplies provide the reliability and flexibility necessary to serve LG&E's natural gas customers.

LG&E purchases natural gas supply transportation services from two pipelines. LG&E has contracts with one pipeline that are subject to termination by LG&E between 2018 and 2021. Total winter season capacity under these contracts is 184,900 MMBtu/day and summer season capacity is 60,000 MMBtu/day. With this same pipeline, LG&E also has another contract for pipeline capacity through 2026 in the amount of 60,000 MMBtu/day during both the winter and summer seasons. LG&E has a single contract with a second pipeline with a total capacity of 20,000 MMBtu/day during both the winter and summer seasons that expires in 2018.

LG&E expects to purchase natural gas supplies for its gas distribution operations from onshore producing regions in South Texas, East Texas, North Louisiana and Arkansas, as well as gas originating in the Marcellus and Utica production areas.

(PPL, LKE, LG&E and KU)

Transmission

LG&E and KU contract with the Tennessee Valley Authority to act as their transmission reliability coordinator and contract with TranServ International, Inc. to act as their independent transmission operator.

Rates

3&E is subject to the jurisdiction of the KPSC and the FERC, and KU is subject to the jurisdiction of the KPSC, the FERC and the VSCC. LG&E and KU serate under a FERC-approved open access transmission tariff.

LG&E's and KU's Kentucky base rates are calculated based on a return on capitalization (common equity, long-term debt and short-term debt) including adjustments for certain net investments and costs recovered separately through other means. As such, LG&E and KU generally earn a return on regulatory assets in Kentucky.

KU's Virginia base rates are calculated based on a return on rate base (net utility plant plus working capital less deferred taxes and miscellaneous deductions). As all regulatory assets and liabilities, except the levelized fuel factor, are excluded from the return on rate base utilized in the calculation of Virginia base rates, no return is earned on the related assets.

KU's rates to 11 municipal customers for wholesale power requirements are calculated based on annual updates to a formula rate that utilizes a return on rate base (net utility plant plus working capital less deferred taxes and miscellaneous deductions). As all regulatory assets and liabilities are excluded from the return on rate base utilized in the development of municipal rates, no return is earned on the related assets. In April 2014, nine municipalities submitted notices of termination, under the notice period provisions, to cease taking power under the wholesale requirements contracts. Such terminations are to be effective in 2019, except in the case of one municipality with a 2017 effective date.

Rate Case

On November 23, 2016, LG&E and KU filed requests with the KPSC for increases in annual base electricity rates of approximately \$103 million at KU and an increase in annual base electricity and gas rates of approximately \$94 million and \$14 million at LG&E. The proposed base rate increases would result in an electricity rate increase of 6.4% at KU and

12

Powered by Morningstar " Document Research SM

The information contained herein may not be copied, adapted or distributed and is not warranted to be accurate, complete or timely. The user assumes all risks for any damages or losses arising from any use of this information, except to the extent such damages or losses cannot be limited or excluded by applicable law. Past financial performance is no guarantee of future results.

'ectricity and gas rate increases of 8.5% and 4.2% at LG&E. New rates are expected to become effective on July 1, 2017. LG&E's and KU's applications clude requests for CPCNs for implementing an Advanced Metering System and a Distribution Automation program. The applications are based on a recasted test year of July 1, 2017 through June 30, 2018 and a requested return on equity of 10.23%. A number of parties have been granted intervention requests in the proceedings. Data discovery and the filing of written testimony will continue through April 2017. A public hearing on the applications is scheduled to commence on May 2, 2017. LG&E and KU cannot predict the outcome of these proceedings.

On October 31, 2016, KU filed a request with the FERC to modify its formula rates to provide for the recovery of CCR impoundment closure costs from its departing municipal customers. On December 30, 2016, the FERC accepted the revised rate schedules providing recovery of the costs effective December 31, 2016, subject to refund, and established limited hearing and settlement judge procedures relating to determining the applicable amortization period.

See Note 6 to the Financial Statements for additional information on cost recovery mechanisms.

• <u>Pennsylvania Regulated Segment</u> (PPL)

Consists of PPL Electric, a regulated public utility engaged in the distribution and transmission of electricity.

(PPL and PPL Electric)

PPL Electric delivers electricity to approximately 1.4 million customers in a 10,000-square mile territory in 29 counties of eastern and central Pennsylvania. PPL Electric also provides electricity supply to retail customers in this area as a PLR under the Customer Choice Act.

Details of revenues, in millions, by customer class for the years ended December 31 are shown below.

	2016		2015				2014			
	Revenue	% of Revenue	I	Revenue	% of Revenue		Revenue	% of Revenue		
Distribution										
Residential	\$ 1,327	61	\$	1,338	63	\$	1,285	63		
Industrial	42	2		58	3		52	3		
Commercial	338	16		377	18		367	18		
Other (a)	(4)	_		(44)	(2)		5	_		
Transmission	453	21		395	18		335	16		
Total	\$ 2,156	100	\$	2,124	100	\$	2,044	100		

(a) Includes regulatory over- or under-recovery reconciliation mechanisms, pole attachment revenues and street lighting, offset by contra revenue associated with the network integration transmission service expense.

Franchise, Licenses and Other Regulations

PPL Electric is authorized to provide electric public utility service throughout its service area as a result of grants by the Commonwealth of Pennsylvania in corporate charters to PPL Electric and companies, which it has succeeded and as a result of certification by the PUC. PPL Electric is granted the right to enter the streets and highways by the Commonwealth subject to certain conditions. In general, such conditions have been met by ordinance, resolution, permit, acquiescence or other action by an appropriate local political subdivision or agency of the Commonwealth.

Competition

Pursuant to authorizations from the Commonwealth of Pennsylvania and the PUC, PPL Electric operates a regulated distribution monopoly in its service area. Accordingly, PPL Electric does not face competition in its electricity distribution business. Pursuant to the Customer Choice Act, generation of electricity is a competitive business in Pennsylvania, and PPL Electric does not own or operate any generation facilities.

The PPL Electric transmission business, operating under a FERC-approved PJM Open Access Transmission Tariff, is subject to competition pursuant to FERC Order 1000 from entities that are not incumbent PJM transmission owners with respect to the construction and ownership of transmission facilities within PJM.

Powered by Morningstar " Document Research

¹³

The information contained herein may not be copied, adapted or distributed and is not warranted to be accurate, complete or timely. The user assumes all risks for any damages or losses arising from any use of this information, except to the extent such damages or losses cannot be limited or excluded by applicable law. Past financial performance is no guarantee of future results

Rates and Regulation

ansmission

PPL Electric's transmission facilities are within PJM, which operates the electricity transmission network and electric energy market in the Mid-Atlantic and Midwest regions of the U.S.

PJM serves as a FERC-approved Regional Transmission Operator (RTO) to promote greater participation and competition in the region it serves. In addition to operating the electricity transmission network, PJM also administers regional markets for energy, capacity and ancillary services. A primary objective of any RTO is to separate the operation of, and access to, the transmission grid from market participants that buy or sell electricity in the same markets. Electric utilities continue to own the transmission assets and to receive their share of transmission revenues, but the RTO directs the control and operation of the transmission facilities. Certain types of transmission investment are subject to competitive processes outlined in the PJM tariff.

As a transmission owner, PPL Electric's transmission revenues are recovered through PJM and billed in accordance with a FERC-approved Open Access Transmission Tariff that allows recovery of incurred transmission costs, a return on transmission-related plant and an automatic annual update based on a formula-based rate recovery mechanism. Under this formula, rates are put into effect in June of each year based upon prior year actual expenditures and current year forecasted capital additions. Rates are then adjusted the following year to reflect actual annual expenses and capital additions, as reported in PPL Electric's annual FERC Form 1, filed under the FERC's Uniform System of Accounts. Any difference between the revenue requirement in effect for the prior year and actual expenditures incurred for that year is recorded as a regulatory asset or regulatory liability.

As a PLR, PPL Electric also purchases transmission services from PJM. See "PLR" below.

See Note 6 to the Financial Statements for additional information on rate mechanisms.

Distribution

PPL Electric's distribution base rates are calculated based on a return on rate base (net utility plant plus a cash working capital allowance less plant-related deferred taxes and other miscellaneous additions and deductions). All regulatory assets and liabilities are excluded from the return on rate base; therefore, no return is earned on the related assets unless specifically provided for by the PUC. Currently, PPL Electric's Smart Meter rider and the DSIC are the only riders authorized to earn a return. Certain operating expenses are also included in PPL Electric's distribution base rates including wages and benefits, other operation and maintenance expenses, depreciation and taxes.

Pennsylvania's Alternative Energy Portfolio Standard (AEPS) requires electricity distribution companies and electricity generation suppliers to obtain from ternative energy resources a portion of the electricity sold to retail customers in Pennsylvania. Under the default service procurement plans approved by the UC, PPL Electric purchases all of the alternative energy generation supply it needs to comply with the AEPS.

Act 129 created an energy efficiency and conservation program, a demand side management program, smart metering technology requirements, new PLR generation supply procurement rules, remedies for market misconduct and changes to the existing AEPS.

Act 11 authorizes the PUC to approve two specific ratemaking mechanisms: the use of a fully projected future test year in base rate proceedings and, subject to certain conditions, the use of a DSIC. Such alternative ratemaking procedures and mechanisms provide opportunity for accelerated cost-recovery and, therefore, are important to PPL Electric as it is in a period of significant capital investment to maintain and enhance the reliability of its delivery system, including the replacement of aging assets. PPL Electric has utilized the fully projected future test year mechanism in the 2015 base rate proceeding. PPL has had the ability to utilize the DSIC recovery mechanism since July 2013.

See "Regulatory Matters - Pennsylvania Activities" in Note 6 to the Financial Statements for additional information regarding Act 129 and other legislative and regulatory impacts.

PLR

The Customer Choice Act requires Electric Distribution Companies (EDCs), including PPL Electric, or an alternative supplier approved by the PUC to act as a PLR of electricity supply for customers who do not choose to shop for supply with a competitive supplier and provides that electricity supply costs will be recovered by the PLR pursuant to PUC regulations. In

14

Powered by Morningstar " Document Research SM

The information contained herein may not be copied, adapted or distributed and is not warranted to be accurate, complete or timely. The user assumes all risks for any damages or losses arising from any use of this information, except to the extent such damages or losses cannot be limited or excluded by applicable law. Past financial performance is no guarantee of future results.

2016, the following average percentages of PPL Electric's customer load were provided by competitive suppliers: 49% of residential, 86% of small immercial and industrial and 99% of large commercial and industrial customers. The PUC continues to be interested in expanding the competitive market r electricity. See "Regulatory Matters - Pennsylvania Activities - Act 129" in Note 6 to the Financial Statements for additional information.

PPL Electric's cost of electricity generation is based on a competitive solicitation process. The PUC approved PPL Electric's default service plan for the period June 2015 through May 2017, which included 4 solicitations for electricity supply held semiannually in April and October. The PUC approved PPL Electric's default service plan for the period June 2017 through May 2021, which includes a total of 8 solicitations for electricity supply held semiannually in April and October. Pursuant to both the current and future plans, PPL Electric contracts for all of the electricity supply for residential customers and commercial and industrial customers who elect to take that service from PPL Electric. These solicitations include a mix of 6- and 12-month fixed-price loadfollowing contracts for residential and small commercial and industrial customers, and 12-month real-time pricing contracts for large commercial and industrial customers to fulfill PPL Electric's obligation to provide customer electricity supply as a PLR.

Numerous alternative suppliers have offered to provide generation supply in PPL Electric's service territory. Since the cost of generation supply is a passthrough cost for PPL Electric, its financial results are not impacted if its customers purchase electricity supply from these alternative suppliers.

Corporate and Other (PPL)

PPL Services provides PPL subsidiaries with administrative, management and support services. The costs of these services are charged directly to the respective recipients for the services provided or indirectly charged to applicable recipients based on an average of the recipients' relative invested capital, operation and maintenance expenses and number of employees.

PPL Capital Funding, PPL's financing subsidiary, provides financing for the operations of PPL and certain subsidiaries. PPL's growth in rate-regulated businesses provides the organization with an enhanced corporate level financing alternative, through PPL Capital Funding, that enables PPL to cost effectively support targeted credit profiles across all of PPL's rated companies. As a result, PPL plans to utilize PPL Capital Funding as a source of capital in future financings, in addition to continued direct financing by the operating companies.

Unlike PPL Services, PPL Capital Funding's costs are not generally charged to PPL subsidiaries. Costs are charged directly to PPL. However, PPL Capital Funding participated significantly in the financing for the acquisitions of LKE and WPD Midlands and certain associated financing costs were allocated to the Kentucky Regulated and U.K. Regulated segments. The associated financing costs, as well as the financing costs associated with prior issuances of certain other PPL Capital Funding securities, have been assigned to the appropriate segments for purposes of PPL management's assessment of segment performance. The financing costs associated primarily with PPL Capital Funding's securities issuances beginning in 2013, with certain exceptions, have not been directly assigned or allocated to any segment.

1ll Registrants)

SEASONALITY

The demand for and market prices of electricity and natural gas are affected by weather. As a result, the Registrants' operating results in the future may fluctuate substantially on a seasonal basis, especially when more severe weather conditions such as heat waves or extreme winter weather make such fluctuations more pronounced. The pattern of this fluctuation may change depending on the type and location of the facilities owned. See "Environmental Matters" in Note 13 to the Financial Statements for additional information regarding climate change.

FINANCIAL CONDITION

See "Financial Condition" in "Item 7. Combined Management's Discussion and Analysis of Financial Condition and Results of Operations" for this information.

CAPITAL EXPENDITURE REQUIREMENTS

See "Financial Condition - Liquidity and Capital Resources - Forecasted Uses of Cash - Capital Expenditures" in "Item 7. Combined Management's Discussion and Analysis of Financial Condition and Results of Operations" for information

15

Powered by Morningstar " Document Research SM

The information contained herein may not be copied, adapted or distributed and is not warranted to be accurate, complete or timely. The user assumes all risks for any damages or losses arising from any use of this information, except to the extent such damages or losses cannot be limited or excluded by applicable law. Past financial performance is no guarantee of future results.

ncerning projected capital expenditure requirements for 2017 through 2021. See Note 13 to the Financial Statements for additional information ncerning the potential impact on capital expenditures from environmental matters.

ENVIRONMENTAL MATTERS

The Registrants are subject to certain existing and developing federal, regional, state and local laws and regulations with respect to air and water quality, land use and other environmental matters. The EPA has issued numerous environmental regulations relating to air, water and waste that directly affect the electric power industry. See "Financial Condition - Liquidity and Capital Resources - Forecasted Uses of Cash - Capital Expenditures" in "Item 7. Combined Management's Discussion and Analysis of Financial Condition and Results of Operations" for information on projected environmental capital expenditures for 2017 through 2021. Also, see "Environmental Matters" in Note 13 to the Financial Statements for additional information and Note 6 to the Financial Statements for information related to the recovery of environmental compliance costs.

EMPLOYEE RELATIONS

At December 31, 2016, PPL and its subsidiaries had the following full-time employees and employees represented by labor unions.

	Total Full-Time Employees	Number of Union Employees	Percentage of Total Workforce
PPL	12,689	6,274	49%
PPL Electric	1,837	1,150	63%
LKE	3,507	819	23%
LG&E	1,023	696	68%
KU	919	123	13%

PPL's domestic workforce has 2,173 employees, or 36%, that are members of labor unions. A three-year bargaining agreement with the IBEW labor union, which expires in May 2017, covers 1,150 PPL Electric employees and 204 other employees. LG&E has 696 employees and KU has 69 employees that are represented by an IBEW labor union. LG&E and KU have three-year labor agreements with the IBEW, which expire in November 2017 and August 2018. The KU IBEW agreement includes a wage reopener in 2017. KU has 54 employees that are represented by a United Steelworkers of America (USWA) labor union, under an agreement that expires in August 2017.

WPD has 4,101 employees who are members of labor unions (or 62% of PPL's U.K. workforce). WPD recognizes four unions, the largest of which represents 41% of its union workforce. WPD's Electricity Business Agreement, which covers 4,035 union employees, may be amended by agreement between WPD and ie unions and can be terminated with 12 months' notice by either side.

AVAILABLE INFORMATION

PPL's Internet website is www.pplweb.com. Under the Investors heading of that website, PPL provides access to all SEC filings of the Registrants (including annual reports on Form 10-K, quarterly reports on Form 10-Q, current reports on Form 8-K, and amendments to these reports filed or furnished pursuant to Section 13(d) or 15(d)) free of charge, as soon as reasonably practicable after filing with the SEC. Additionally, the Registrants' filings are available at the SEC's website (www.sec.gov) and at the SEC's Public Reference Room at 100 F Street, NE, Washington, DC 20549, or by calling 1-800-SEC-0330.

16

Powered by Morningstar " Document ResearchSM

the information contained herein may not be copied, adapted or distributed and is not warranted to be accurate, complete or timely. The user assumes all risks for any damages or losses arising from any use of this information, accept to the extent such damages or losses cannot be limited or excluded by applicable law. Past financial performance is no guarantee of future results

ITEM 1A. RISK FACTORS

he Registrants face various risks associated with their businesses. Our businesses, financial condition, cash flows or results of operations could be materially adversely affected by any of these risks. In addition, this report also contains forward-looking and other statements about our businesses that are subject to numerous risks and uncertainties. See "Forward-Looking Information," "Item 1. Business," "Item 7. Combined Management's Discussion and Analysis of Financial Condition and Results of Operations" and Note 13 to the Financial Statements for more information concerning the risks described below and for other risks, uncertainties and factors that could impact our businesses and financial results.

As used in this Item 1A., the terms "we," "our" and "us" generally refer to PPL and its consolidated subsidiaries taken as a whole, or PPL Electric and its consolidated subsidiaries taken as a whole within the Pennsylvania Regulated segment discussion, or LKE and its consolidated subsidiaries taken as a whole within the Kentucky Regulated segment discussion.

(PPL)

Risks Relating to the Spinoff of PPL Energy Supply and Formation of Talen Energy Corporation

If the spinoff of PPL Energy Supply does not qualify as a tax-free distribution under Sections 355 and 368 of the Internal Revenue Code of 1986, as amended (the "Code"), including as a result of subsequent acquisitions of stock of PPL or Talen Energy, then PPL and/or its shareowners may be required to pay substantial U.S. federal income taxes.

Among other requirements, the completion of the June 1, 2015 spinoff of PPL Energy Supply and subsequent combination with RJS Power was conditioned upon PPL's receipt of a legal opinion of tax counsel to the effect that the spinoff will qualify as a reorganization pursuant to Section 368(a)(1)(D) and a taxfree distribution pursuant to Section 355 of the Code. Although receipt of such legal opinion was a condition to completion of the spinoff and subsequent combination, that legal opinion is not binding on the IRS. Accordingly, the IRS could reach conclusions that are different from those in the tax opinion. If, notwithstanding the receipt of such opinion, the IRS were to determine the distribution to be taxable (including as a result of the subsequent acquisition of Talen Energy by affiliates of Riverstone on December 6, 2016 (the "Talen Acquisition")), PPL would, and its shareowners could, depending on their individual circumstances, recognize a tax liability that could be substantial. In addition, notwithstanding the receipt of such opinion, if the IRS were to determine the merger to be taxable (including as a result of the Talen Acquisition), PPL shareowners may, depending on their individual circumstances, recognize a tax liability that could be material.

In addition, the spinoff would be taxable to PPL pursuant to Section 355(e) of the Code if there were a 50% or greater change in ownership (by vote or value) of either PPL or Talen Energy (including as a result of the Talen Acquisition), directly or indirectly, as part of a plan or series of related transactions that include the spinoff. Because PPL's shareowners collectively owned more than 50% of Talen Energy's common stock following the spinoff and combination

ith RJS Power, the combination alone would not cause the spinoff to be taxable to PPL under Section 355(e) of the Code. However, Section 355(e) of the ode might apply if acquisitions of stock of PPL before or after the spinoff, or of Talen Energy after the combination (including the Talen Acquisition), were considered to be part of a plan or series of related transactions that include the spinoff. PPL is not aware of any such plan or series of transactions that include the spinoff.

In connection with the closing of the Talen Acquisition, Talen Energy was required to deliver to PPL a legal opinion of tax counsel concluding that the Talen Acquisition would not affect the tax-free status of the spinoff. As described above, such legal opinion is not binding on the IRS, and accordingly, the IRS could reach conclusions that are different from those expressed in the legal opinion.

Risks related to our U.K. Segment

Our U.K. distribution business contributes a significant amount of PPL's earnings and exposes us to the following additional risks related to operating outside the U.S., including risks associated with changes in U.K. laws and regulations, taxes, economic conditions and political conditions and policies of the U.K. government and the European Union. These risks may adversely impact the results of operations of our U.K. distribution business or affect our ability to access U.K. revenues for payment of distributions or for other corporate purposes in the U.S.

- changes in laws or regulations relating to U.K. operations, including rate regulations, operational performance and tax laws and regulations;
- changes in government policies, personnel or approval requirements;
- changes in general economic conditions affecting the U.K.;



Source: PPL CORP, 10-K, February 17, 2017

Powered by Morningstar * Document Research SM

The information contained herein may not be copied, adapted or distributed and is not warranted to be accurate, complete or timely. The user assumes all risks for any damages or losses arising from any use of this information, except to the extent such damages or losses cannot be limited or excluded by applicable law. Past financial performance is no guarantee of future results.

- regulatory reviews of tariffs for distribution companies; changes in labor relations:
- limitations on foreign investment or ownership of projects and returns or distributions to foreign investors;
- limitations on the ability of foreign companies to borrow money from foreign lenders and lack of local capital or loans;
- changes in U.S. tax law applicable to taxation of foreign earnings;
- compliance with U.S. foreign corrupt practices laws; and . prolonged periods of low inflation or deflation.

PPL's earnings may be adversely affected as a result of the June 23, 2016 referendum in the U.K. to withdraw from the European Union.

Significant uncertainty exists concerning the effects of the June 23, 2016 referendum in favor of the U.K. withdrawal from the European Union, including the nature and duration of negotiations between the U.K. and European Union as to the terms of any withdrawal. PPL cannot predict the impact, either short-term or long-term, on foreign exchange rates or PPL's long-term financial condition that may be experienced as a result of any actions that may be taken by the U.K. government to withdraw from the European Union, although such impacts could be significant.

We are subject to foreign currency exchange rate risks because a significant portion of our cash flows and reported earnings are currently generated by our U.K. business operations.

These risks relate primarily to changes in the relative value of the British pound sterling and the U.S. dollar between the time we initially invest U.S. dollars in our U.K. businesses, and our strategy to hedge against such changes, and the time that cash is repatriated to the U.S. from the U.K., including cash flows from our U.K. businesses that may be distributed to PPL or used for repayments of intercompany loans or other general corporate purposes. In addition, PPL's consolidated reported earnings on a GAAP basis may be subject to earnings translation risk, which is the result of the conversion of earnings as reported in our U.K. businesses on a British pound sterling basis to a U.S. dollar basis in accordance with GAAP requirements.

Our U.K. segment is subject to inflationary risks.

Our U.K. distribution business is subject to the risks associated with fluctuations in RPI in the U.K., which is a measure of inflation.

In RIIO-ED1, WPD's base demand revenue was established by Ofgem in 2012/13 prices. Base demand revenue is then increased by RPI for each year to arrive at the amount of revenue WPD can collect in tariffs. The RPI is forecasted and subject to true-up in subsequent years. The fluctuations between forecasted and actual RPI can then result in variances in base demand revenue. While WPD also has debt that is indexed to RPI and certain components of operations and maintenance expense are affected by inflation, these may not offset changes in base demand revenue and offsets would likely affect different calendar years. Further, as RAV is indexed to RPI under U.K. regulations, a reduction in RPI could adversely affect the debt/RAV ratio, potentially limiting future prrowings at WPD's holding company.

Our U.K. delivery business is subject to revenue variability based on operational performance.

Our U.K. delivery businesses operate under an incentive-based regulatory framework. Managing operational risk and delivering agreed-upon performance are critical to the U.K. Regulated segment's financial performance. Disruption to these distribution networks could reduce profitability both directly by incurring costs for network restoration and also through the system of penalties and rewards that Ofgem administers relating to customer service levels.

A failure by any of our U.K. regulated businesses to comply with the terms of a distribution license may lead to the issuance of an enforcement order by Ofgem that could have an adverse impact on PPL.

Ofgem has powers to levy fines of up to ten percent of revenue for any breach of a distribution license or, in certain circumstances, such as insolvency, the distribution license itself may be revoked. Ofgem also has formal powers to propose modifications to each distribution license and there can be no assurance that a restrictive modification will not be introduced in the future, which could have an adverse effect on the operations and financial condition of the U.K. regulated businesses and PPL.

(PPL and LKE)

Risk Related to Registrant Holding Companies

18

Powered by Morningstar * Document ResearchSM

The information contained herein may not be copied, adapted or distributed and is not warranted to be accurate, complete or timely. The user assumes all risks for any damages or losses arising from any use of this information, except to the extent such damages or losses cannot be limited or excluded by applicable law. Past financial performance is no quarantee of future results.

2 and LKE are holding companies and their cash flows and ability to meet their obligations with respect to indebtedness and under guarantees, and L's ability to pay dividends, largely depends on the financial performance of their respective subsidiaries and, as a result, is effectively subordinated to all existing and future liabilities of those subsidiaries.

PPL and LKE are holding companies and conduct their operations primarily through subsidiaries. Substantially all of the consolidated assets of these Registrants are held by their subsidiaries. Accordingly, these Registrants' cash flows and ability to meet debt and guaranty obligations, as well as PPL's ability to pay dividends, are largely dependent upon the earnings of those subsidiaries and the distribution or other payment of such earnings in the form of dividends, distributions, loans, advances or repayment of loans and advances. The subsidiaries are separate legal entities and have no obligation to pay dividends or distributions to their parents or to make funds available for such a payment. The ability of the Registrants' subsidiaries to pay dividends or distributions in the future will depend on the subsidiaries' future earnings and cash flows and the needs of their businesses, and may be restricted by their obligations to holders of their outstanding debt and other creditors, as well as any contractual or legal restrictions in effect at such time, including the requirements of state corporate law applicable to payment of dividends and distributions, and regulatory requirements, including restrictions on the ability of PPL Electric, LG&E and KU to pay dividends under Section 305(a) of the Federal Power Act.

Because PPL and LKE are holding companies, their debt and guaranty obligations are effectively subordinated to all existing and future liabilities of their subsidiaries. Although certain agreements to which certain subsidiaries are parties limit their ability to incur additional indebtedness, PPL and LKE and their subsidiaries retain the ability to incur substantial additional indebtedness and other liabilities. Therefore, PPL's and LKE's rights and the rights of their creditors, including rights of debt holders, to participate in the assets of any of their subsidiaries, in the event that such a subsidiary is liquidated or reorganized, will be subject to the prior claims of such subsidiary's creditors. In addition, if PPL elects to receive distributions of earnings from its foreign operations, PPL may incur U.S. income taxes, net of any available foreign tax credits, on such amounts.

(PPL Electric, LG&E and KU)

Risks Related to Domestic Regulated Utility Operations

Our domestic regulated utility businesses face many of the same risks, in addition to those risks that are unique to each of the Kentucky Regulated segment and the Pennsylvania Regulated segment. Set forth below are risk factors common to both domestic regulated segments, followed by sections identifying separately the risks specific to each of these segments.

The operation of our businesses is subject to cyber-based security and integrity risks.

Numerous functions affecting the efficient operation of our businesses are dependent on the secure and reliable storage, processing and communication of ectronic data and the use of sophisticated computer hardware and software systems. The operation of our transmission and distribution operations, as well as ur generation plants, are all reliant on cyber-based technologies and, therefore, subject to the risk that such systems could be the target of disruptive actions, principally by terrorists or vandals, or otherwise be compromised by unintentional events. As a result, operations could be interrupted, property could be damaged and sensitive customer information lost or stolen, causing us to incur significant losses of revenues, other substantial liabilities and damages, costs to replace or repair damaged equipment and damage to our reputation.

Our profitability is highly dependent on our ability to recover the costs of providing energy and utility services to our customers and earn an adequate return on our capital investments. Regulators may not approve the rates we request and existing rates may be challenged.

The rates we charge our utility customers must be approved by one or more federal or state regulatory commissions, including the FERC, KPSC, VSCC and PUC. Although rate regulation is generally premised on the recovery of prudently incurred costs and a reasonable rate of return on invested capital, there can be no assurance that regulatory authorities will consider all of our costs to have been prudently incurred or that the regulatory process by which rates are determined will always result in rates that achieve full or timely recovery of our costs or an adequate return on our capital investments. Federal or state agencies, intervenors and other permitted parties may challenge our current or future rate requests, structures or mechanisms, and ultimately reduce, alter or limit the rates we receive. Although our rates are generally regulated based on an analysis of our costs incurred in a base year or on future projected costs, the rates we are allowed to charge may or may not match our costs at any given time. Our domestic regulated utility businesses are subject to substantial capital expenditure requirements over the next several years, which will likely require rate increase requests to the regulators. If our costs are not adequately recovered through rates, it could have an adverse effect on our business, results of operations, cash flows and financial condition.



Source: PPL CORP, 10-K, February 17, 2017

Powered by Morningstar " Document Research

The information contained herein may not be copied, adapted or distributed and is not warranted to be accurate, complete or timely. The user assumes all risks for any damages or losses arising from any use of this information, except to the extent such damages or losses cannot be limited or excluded by applicable law. Past financial performance is no guarantee of future results.

our domestic utility businesses are subject to significant and complex governmental regulation.

addition to regulating the rates we charge, various federal and state regulatory authorities regulate many aspects of our domestic utility operations, including:

- the terms and conditions of our service and operations;
- financial and capital structure matters;
- siting, construction and operation of facilities;
- · mandatory reliability and safety standards under the Energy Policy Act of 2005 and other standards of conduct;
- accounting, depreciation and cost allocation methodologies;
- tax matters;
 affiliate tran
- affiliate transactions;
- · acquisition and disposal of utility assets and issuance of securities; and
- various other matters, including energy efficiency.

Such regulations or changes thereto may subject us to higher operating costs or increased capital expenditures and failure to comply could result in sanctions or possible penalties which may not be recoverable from customers.

Our domestic regulated businesses undertake significant capital projects and these activities are subject to unforeseen costs, delays or failures, as well as risk of inadequate recovery of resulting costs.

The domestic regulated utility businesses are capital intensive and require significant investments in energy generation (in the case of LG&E and KU) and transmission, distribution and other infrastructure projects, such as projects for environmental compliance and system reliability. The completion of these projects without delays or cost overruns is subject to risks in many areas, including:

- approval, licensing and permitting;
- land acquisition and the availability of suitable land;
- skilled labor or equipment shortages;
- · construction problems or delays, including disputes with third-party intervenors;
- increases in commodity prices or labor rates;
- contractor performance;

Failure to complete our capital projects on schedule or on budget, or at all, could adversely affect our financial performance, operations and future growth if ch expenditures are not granted rate recovery by our regulators.

We are subject to the risk that our workforce and its knowledge base may become depleted in coming years.

We are experiencing an increase in attrition due primarily to the number of retiring employees, with the risk that critical knowledge will be lost and that it may be difficult to replace departed personnel, and to attract and retain new personnel, due to a declining trend in the number of available skilled workers and an increase in competition for such workers.

We are or may be subject to costs of remediation of environmental contamination at facilities owned or operated by our former subsidiaries.

We may be subject to liability for the costs of environmental remediation of property now or formerly owned by us with respect to substances that we may have generated regardless of whether the liabilities arose before, during or after the time we owned or operated the facilities. We also have current or previous ownership interests in sites associated with the production of manufactured gas for which we may be liable for additional costs related to investigation, remediation and monitoring of these sites. Remediation activities associated with our former manufactured gas plant operations are one source of such costs. Citizen groups or others may bring litigation regarding environmental issues including claims of various types, such as property damage, personal injury and citizen challenges to compliance decisions on the enforcement of environmental requirements, which could subject us to penalties, injunctive relief and the cost of litigation. We cannot predict the amount and timing of all future expenditures (including the potential or magnitude of fines or penalties) related to such environmental matters, although they could be material.

Risks Specific to Kentucky Regulated Segment

20

Powered by Morningstar " Document Research SM

The information contained herein may not be copied, adapted or distributed and is not warranted to be accurate, complete or timely. The user assumes all risks for any damages or losses arising from any use of this information, except to the extent such damages or losses cannot be limited or excluded by applicable law. Past financial performance is no guarantee of future results.

"PL, LKE, LG&E and KU)

he costs of compliance with, and liabilities under, environmental laws are significant and are subject to continuing changes.

Extensive federal, state and local environmental laws and regulations are applicable to LG&E's and KU's generation business, including its air emissions, water discharges and the management of hazardous and solid wastes, among other business-related activities, and the costs of compliance or alleged noncompliance cannot be predicted but could be material. In addition, our costs may increase significantly if the requirements or scope of environmental laws, regulations or similar rules are expanded or changed. Costs may take the form of increased capital expenditures or operating and maintenance expenses, monetary fines, penalties or forfeitures, operational changes, permit limitations or other restrictions. At some of our older generating facilities it may be uneconomic for us to install necessary pollution control equipment, which could cause us to retire those units. Market prices for energy and capacity also affect this cost-effectiveness analysis. Many of these environmental law considerations are also applicable to the operations of our key suppliers or customers, such as coal producers and industrial power users, and may impact the costs of their products and demand for our services.

Ongoing changes in environmental regulations or their implementation requirements and our related compliance strategies entail a number of uncertainties.

The environmental standards governing LG&E's and KU's businesses, particularly as applicable to coal-fired generation and related activities, continue to be subject to uncertainties due to rulemaking and other regulatory developments, legislative activities and litigation, administrative or permit challenges. Revisions to applicable standards, changes in compliance deadlines and invalidation of rules on appeal may require major changes in compliance strategies, operations or assets and adjustments to prior plans. Depending on the extent, frequency and timing of such changes, the companies may be subject to inconsistent requirements under multiple regulatory programs, compressed windows for decision-making and short compliance deadlines that may require new technologies or aggressive schedules for construction, permitting and other regulatory approvals. Under such circumstances, the companies may face higher risks of unsuccessful implementation of environmental-related business plans, noncompliance with applicable environmental rules, delayed or incomplete rate recovery or increased costs of implementation.

We are subject to operational, regulatory and other risks regarding certain significant developments in environmental regulation affecting coal-fired generation facilities.

Certain regulatory initiatives have been implemented or are under development which could represent significant developments or changes in environmental regulation and compliance costs or risk associated with the combustion of coal as occurs at LG&E's and KU's coal-fired generation facilities. In particular, such developments include the federal Clean Power Plan regulations governing greenhouse gas emissions at existing or new generation facilities, the federal Coal Combustion Residuals regulations governing coal by-product storage activities and the federal Effluent Limitations Guidelines governing water discharge activities. Such initiatives have the potential to require significant changes in generation portfolio composition and in coal combustion byproduct andling and disposal or water treatment and release facilities and methods from those historically used or currently available. Consequently, such evelopments may involve increased risks relating to the uncertain cost, efficacy and reliability of new technologies, equipment or methods. Compliance with such regulations could result in significant changes to LG&E's and KU's operations or commercial practices and material additional capital or operating expenditures. Such circumstances could also involve higher risks of compliance violations or of variations in rate or regulatory treatment when compared to existing frameworks.

Risks Specific to Pennsylvania Regulated Segment

(PPL and PPL Electric)

We plan to selectively pursue growth of our transmission capacity, which involves a number of uncertainties and may not achieve the desired financial results.

We plan to pursue expansion of our transmission capacity over the next several years. We plan to do this through the potential construction or acquisition of transmission projects and capital investments to upgrade transmission infrastructure. These types of projects involve numerous risks. With respect to the construction or acquisition of transmission projects, we may be required to expend significant sums for preliminary engineering, permitting, resource exploration, legal and other expenses before it can be established whether a project is feasible, economically attractive or capable of being financed. Expansion in our regulated businesses is dependent on future load or service requirements and subject to applicable regulatory processes. The success of

21

Powered by Morningstar" Document Research

Provided of the internation on the conject, adapted or distributed and is not warranted to be accurate, complete or timely. The user assumes all risks for any damages or losses arising from any use of this information, except to the extent such damages or losses cannot be limited or excluded by applicable law. Past financial performance is no guarantee of future results.

both a new or acquired project would likely be contingent, among other things, upon the negotiation of satisfactory construction contracts, obtaining ceptable financing and maintaining acceptable credit ratings, as well as receipt of required and appropriate governmental approvals. If we were unable to implete construction or expansion of a project, we may not be able to recover our investment in the project.

We face competition for transmission projects, which could adversely affect our rate base growth.

FERC Order 1000, issued in July 2011, establishes certain procedural and substantive requirements relating to participation, cost allocation and nonincumbent developer aspects of regional and inter-regional electric transmission planning activities. The PPL Electric transmission business, operating under a FERC-approved PJM Open Access Transmission Tariff, is subject to competition pursuant to FERC Order 1000 from entities that are not incumbent PJM transmission owners with respect to the construction and ownership of transmission facilities within PJM. Increased competition can result in lower rate base growth.

We could be subject to higher costs and/or penalties related to Pennsylvania Conservation and Energy Efficiency Programs.

PPL Electric is subject to Act 129 which contains requirements for energy efficiency and conservation programs and for the use of smart metering technology, imposes PLR electricity supply procurement rules, provides remedies for market misconduct, and made changes to the existing Alternative Energy Portfolio Standard. The law also requires electric utilities to meet specified goals for reduction in customer electricity usage and peak demand. Utilities not meeting these Act 129 requirements are subject to significant penalties that cannot be recovered in rates. Numerous factors outside of our control could prevent compliance with these requirements and result in penalties to us.

Risks Related to All Segments

(All Registrants)

Increases in electricity prices and/or a weak economy, can lead to changes in legislative and regulatory policy, including the promotion of energy efficiency, conservation and distributed generation or self-generation, which may adversely impact our business.

Energy consumption is significantly impacted by overall levels of economic activity and costs of energy supplies. Economic downturns or periods of high energy supply costs can lead to changes in or the development of legislative and regulatory policy designed to promote reductions in energy consumption and increased energy efficiency, alternative and renewable energy sources, and distributed or self-generation by customers. This focus on conservation, energy efficiency and self-generation may result in a decline in electricity demand, which could adversely affect our business.

We could be negatively affected by rising interest rates, downgrades to our credit ratings, adverse credit market conditions or other negative developments our ability to access capital markets.

In the ordinary course of business, we are reliant upon adequate long-term and short-term financing to fund our significant capital expenditures, debt service and operating needs. As a capital-intensive business, we are sensitive to developments in interest rates, credit rating considerations, insurance, security or collateral requirements, market liquidity and credit availability and refinancing opportunities necessary or advisable to respond to credit market changes. Changes in these conditions could result in increased costs and decreased availability of credit.

A downgrade in our credit ratings could negatively affect our ability to access capital and increase the cost of maintaining our credit facilities and any new debt.

Credit ratings assigned by Moody's and S&P to our businesses and their financial obligations have a significant impact on the cost of capital incurred by our businesses. A ratings downgrade could increase our short-term borrowing costs and negatively affect our ability to fund liquidity needs and access new longterm debt at acceptable interest rates. See "Item 7. Combined Management's Discussion and Analysis of Financial Condition and Results of Operations -Financial Condition - Liquidity and Capital Resources - Ratings Triggers" for additional information on the financial impact of a downgrade in our credit ratings.

Our operating revenues could fluctuate on a seasonal basis, especially as a result of extreme weather conditions.

Our businesses are subject to seasonal demand cycles. For example, in some markets demand for, and market prices of, electricity peak during hot summer months, while in other markets such peaks occur in cold winter months. As a result, our overall operating results may fluctuate substantially on a seasonal basis if weather conditions such as heat waves, extreme cold.

22

Powered by Morningstar® Document Researchsm

the information contained herein may not be copied, adapted or distributed and is not warranted to be accurate, complete or timely. The user assumes all risks for any damages or losses arising from any use of this information, cept to the extent such damages or losses cannot be limited or excluded by applicable law. Past financial performance is no quarantee of future resulte.

iseasonably mild weather or severe storms occur. The patterns of these fluctuations may change depending on the type and location of our facilities.

verating expenses could be affected by weather conditions, including storms, as well as by significant man-made or accidental disturbances, including terrorism or natural disasters.

Weather and these other factors can significantly affect our profitability or operations by causing outages, damaging infrastructure and requiring significant repair costs. Storm outages and damage often directly decrease revenues and increase expenses, due to reduced usage and restoration costs.

Our businesses are subject to physical, market and economic risks relating to potential effects of climate change.

Climate change may produce changes in weather or other environmental conditions, including temperature or precipitation levels, and thus may impact consumer demand for electricity. In addition, the potential physical effects of climate change, such as increased frequency and severity of storms, floods, and other climatic events, could disrupt our operations and cause us to incur significant costs to prepare for or respond to these effects. These or other meteorological changes could lead to increased operating costs, capital expenses or power purchase costs. Greenhouse gas regulation could increase the cost of electricity, particularly power generated by fossil fuels, and such increases could have a depressive effect on regional economics. Reduced economic and consumer activity in our service areas -- both generally and specific to certain industries and consumers accustomed to previously lower cost power -- could reduce demand for the power we generate, market and deliver. Also, demand for our energy-related services could be similarly lowered by consumers' preferences or market factors favoring energy efficiency, low-carbon power sources or reduced electricity usage.

We cannot predict the outcome of the legal proceedings and investigations currently being conducted with respect to our current and past business activities. An adverse determination could have a material adverse effect on our financial condition, results of operations or cash flows.

We are involved in legal proceedings, claims and litigation and subject to ongoing state and federal investigations arising out of our business operations, the most significant of which are summarized in "Federal Matters" in Note 6 and "Legal Matters," "Regulatory Issues" and "Environmental Matters - Domestic" in Note 13 to the Financial Statements. We cannot predict the ultimate outcome of these matters, nor can we reasonably estimate the costs or liabilities that could potentially result from a negative outcome in each case.

Significant increases in our operation and maintenance expenses, including health care and pension costs, could adversely affect our future earnings and liquidity.

We continually focus on limiting and reducing our operation and maintenance expenses. However, we expect to continue to face increased cost pressures in our operations. Increased costs of materials and labor may result from general inflation, increased regulatory requirements (especially in respect of environmental regulations), the need for higher-cost expertise in the workforce or other factors. In addition, pursuant to collective bargaining agreements, we

e contractually committed to provide specified levels of health care and pension benefits to certain current employees and retirees. These benefits give rise significant expenses. Due to general inflation with respect to such costs, the aging demographics of our workforce and other factors, we have experienced significant health care cost inflation in recent years, and we expect our health care costs, including prescription drug coverage, to continue to increase despite measures that we have taken and expect to take to require employees and retirees to bear a higher portion of the costs of their health care benefits. In addition, we expect to continue to incur significant costs with respect to the defined benefit pension plans for our employees and retirees. The measurement of our expected future health care and pension obligations, costs and liabilities is highly dependent on a variety of assumptions, most of which relate to factors beyond our control. These assumptions include investment returns, interest rates, health care cost trends, inflation rates, benefit improvements, salary increases and the demographics of plan participants. If our assumptions prove to be inaccurate, our future costs and cash contribution requirements to fund these benefits could increase significantly.

We may incur liabilities in connection with discontinued operations.

In connection with various divestitures, and certain other transactions, we have indemnified or guaranteed parties against certain liabilities. These indemnities and guarantees relate, among other things, to liabilities which may arise with respect to the period during which we or our subsidiaries operated a divested business, and to certain ongoing contractual relationships and entitlements with respect to which we or our subsidiaries made commitments in connection with the divestiture. See "Guarantees and Other Assurances" in Note 13 to the Financial Statements.



Source: PPL CORP, 10-K, February 17, 2017

Powered by Morningstar * Document Research SM

The information contained herein may not be copied, adapted or distributed and is not warranted to be accurate, complete or timely. The user assumes all risks for any damages or losses arising from any use of this information, except to the extent such damages or losses cannot be limited or excluded by applicable law. Past financial performance is no guarantee of future results.

¹¹/e are subject to liability risks relating to our generation, transmission and distribution operations.

te conduct of our physical and commercial operations subjects us to many risks, including risks of potential physical injury, property damage or other financial liability, caused to or by employees, customers, contractors, vendors, contractual or financial counterparties and other third parties.

Our facilities may not operate as planned, which may increase our expenses and decrease our revenues and have an adverse effect on our financial performance.

Operation of power plants, transmission and distribution facilities, information technology systems and other assets and activities subjects us to a variety of risks, including the breakdown or failure of equipment, accidents, security breaches, viruses or outages affecting information technology systems, labor disputes, obsolescence, delivery/transportation problems and disruptions of fuel supply and performance below expected levels. These events may impact our ability to conduct our businesses efficiently and lead to increased costs, expenses or losses. Operation of our delivery systems below our expectations may result in lost revenue and increased expense, including higher maintenance costs, which may not be recoverable from customers. Planned and unplanned outages at our power plants may require us to purchase power at then-current market prices to satisfy our commitments or, in the alternative, pay penalties and damages for failure to satisfy them.

Although we maintain customary insurance coverage for certain of these risks, no assurance can be given that such insurance coverage will be sufficient to compensate us in the event losses occur.

We are subject to risks associated with federal and state tax laws and regulations.

Changes in tax law as well as the inherent difficulty in quantifying potential tax effects of business decisions could negatively impact our results of operations. We are required to make judgments in order to estimate our obligations to taxing authorities. These tax obligations include income, property, gross receipts and franchise, sales and use, employment-related and other taxes. We also estimate our ability to utilize tax benefits and tax credits. Due to the revenue needs of the jurisdictions in which our businesses operate, various tax and fee increases may be proposed or considered. We cannot predict whether such tax legislation or regulation will be introduced or enacted or the effect of any such changes on our businesses. If enacted, any changes could increase tax expense and could have a significant negative impact on our results of operations and cash flows.

We are required to obtain, and to comply with, government permits and approvals.

We are required to obtain, and to comply with, numerous permits, approvals, licenses and certificates from governmental agencies. The process of obtaining and renewing necessary permits can be lengthy and complex and can sometimes result in the establishment of permit conditions that make the project or activity for which the permit was sought unprofitable or otherwise unattractive. In addition, such permits or approvals may be subject to denial, revocation or

odification under various circumstances. Failure to obtain or comply with the conditions of permits or approvals, or failure to comply with any applicable ws or regulations, may result in the delay or temporary suspension of our operations and electricity sales or the curtailment of our power delivery and may subject us to penalties and other sanctions. Although various regulators routinely renew existing licenses, renewal could be denied or jeopardized by various factors, including failure to provide adequate financial assurance for closure; failure to comply with environmental, health and safety laws and regulations or permit conditions; local community, political or other opposition; and executive, legislative or regulatory action.

Our cost or inability to obtain and comply with the permits and approvals required for our operations could have a material adverse effect on our operations and cash flows. In addition, new environmental legislation or regulations, if enacted, or changed interpretations of existing laws may elicit claims that historical routine modification activities at our facilities violated applicable laws and regulations. In addition to the possible imposition of fines in such cases, we may be required to undertake significant capital investments in pollution control technology and obtain additional operating permits or approvals, which could have an adverse impact on our business, results of operations, cash flows and financial condition.

War, other armed conflicts or terrorist attacks could have a material adverse effect on our business.

War, terrorist attacks and unrest have caused and may continue to cause instability in the world's financial and commercial markets and have contributed to high levels of volatility in prices for oil and gas. In addition, unrest in the Middle East could lead to acts of terrorism in the United States, the United Kingdom or elsewhere, and acts of terrorism could be directed against companies such as ours. Armed conflicts and terrorism and their effects on us or our markets may significantly affect our business and results of operations in the future. In addition, we may incur increased costs for security, including additional physical plant security and security personnel or additional capability following a terrorist incident.

24

Source: PPL CORP, 10-K, February 17, 2017

Powered by Morningstar " Document Research

The information contained herein may not be copied, adapted or distributed and is not warranted to be accurate, complete or timely. The user assumes all risks for any damages or losses arising from any use of this information except to the extent such damages or losses cannot be limited or excluded by applicable law. Past financial performance is no guarantee of future results.

'e are subject to counterparty performance, credit or other risk in their provision of goods or services to us, which could adversely affect our ability to verate our facilities or conduct business activities.

We purchase from a variety of suppliers energy, capacity, fuel, natural gas, transmission service and certain commodities used in the physical operation of our businesses, as well as goods or services, including information technology rights and services, used in the administration of our businesses. Delivery of these goods and services is dependent on the continuing operational performance and financial viability of our contractual counterparties and also the markets, infrastructure or third-parties they use to provide such goods and services to us. As a result, we are subject to the risks of disruptions, curtailments or increased costs in the operation of our businesses if such goods or services are unavailable or become subject to price spikes or if a counterparty fails to perform. Such disruptions could adversely affect our ability to operate our facilities or deliver our services and collect our revenues, which could result in lower sales and/or higher costs and thereby adversely affect our results of operations. The performance of coal markets and producers may be the subject of increased counterparty risk to LKE, LG&E and KU currently due to weaknesses in such markets and suppliers. The coal industry is subject to increasing competitive pressures from natural gas markets and new or more stringent environmental regulation, including greenhouse gases or other air emissions, combustion byproducts and water inputs or discharges. Consequently, the coal industry faces increased production costs or closed customer markets.

ITEM 1B. UNRESOLVED STAFF COMMENTS

PPL Corporation, PPL Electric Utilities Corporation, LG&E and KU Energy LLC, Louisville Gas and Electric Company and Kentucky Utilities Company

None.



The information contained herein may not be copied, adapted or distributed and is not warranted to be accurate, complete or timely. The user assumes all risks for any damages or losses arising from any use of this information, except to the extent such damages or losses cannot be limited or excluded by applicable law. Past financial performance is no guarantee of future results.

ITEM 2. PROPERTIES

U.K. Regulated Segment (PPL)

For a description of WPD's service territory, see "Item 1. Business - General - Segment Information - U.K. Regulated Segment." WPD has electric distribution lines in public streets and highways pursuant to legislation and rights-of-way secured from property owners. At December 31, 2016, WPD's distribution system in the U.K. includes 1,792 substations with a total capacity of 72 million kVA, 56,294 circuit miles of overhead lines and 82,776 underground cable miles.

Kentucky Regulated Segment (PPL, LKE, LG&E and KU)

LG&E's and KU's properties consist primarily of regulated generation facilities, electricity transmission and distribution assets and natural gas transmission and distribution assets in Kentucky. The capacity of generation units is based on a number of factors, including the operating experience and physical condition of the units, and may be revised periodically to reflect changed circumstances. The electricity generating capacity at December 31, 2016 was:

		LKE	LGð	¢Е	KU			
Primary Fuel/Plant	Total MW Capacity Summer	Ownership or Other Interest in MW	% Ownership or Other Interest	Ownership or Other Interest in MW	% Ownership or Other Interest	Ownership or Other Interest in MW		
Coal								
Ghent - Units 1- 4	1,917	1,917			100.00	1,917		
Mill Creek - Units 1-4	1,465	1,465	100.00	1,465		.,		
E.W. Brown - Units 1-3	681	681			100.00	681		
Trimble County - Unit 1 (a)	493	370	75.00	370				
Trimble County - Unit 2 (a)	732	549	14.25	104	60.75	445		
OVEC - Clifty Creek (b)	1,164	95	5.63	66	2.50	29		
OVEC - Kyger Creek (b)	956	78	5.63	54	2.50	24		
	7,408	5,155		2,059		3,096		
Natural Gas/Oil						5,070		
E.W. Brown Unit 5 (c)	130	130	53.00	69	47.00	61		
E.W. Brown Units 6 - 7	292	292	38.00	111	62.00	181		
E.W. Brown Units 8 - 11 (c)	484	484			100.00	484		
Trimble County Units 5 - 6	318	318	29.00	92	71.00	226		
Trimble County Units 7 - 10	636	636	37.00	235	63.00	401		
Paddy's Run Units 11 - 12	35	35	100.00	35	00.00	401		
Paddy's Run Unit 13	147	147	53.00	78	47.00	69		
Haefling - Units 1 - 2	24	24			100.00	24		
Zorn Unit	14	14	100.00	14	100.00	21		
Cane Run Unit 7	662	662	22.00	146	78.00	516		
Cane Run Unit 11	14	14	100.00	14	10.00	510		
	2,756	2,756		794		1,962		
Hydro				13.	-	1,902		
Ohio Falls - Units 1-8	60	60	100.00	60				
Dix Dam - Units 1-3	32	32	100.00	00	100.00	32		
	92	92		60		32		
Solar			-	00		52		
E.W. Brown Solar (d)	8	8	39.00	3	61.00	5		
Total	10,264	8,011		2,916		5,095		

(a) Trimble County Unit 1 and Trimble County Unit 2 are jointly owned with Illinois Municipal Electric Agency and Indiana Municipal Power Agency. Each owner is entitled to its proportionate share of the units' total output and funds its proportionate share of capital, fuel and other operating costs. See Note 12 to the Financial Statements for additional information.

(b) These units are owned by OVEC. LG&E and KU have a power purchase agreement that entitles LG&E and KU to their proportionate share of these unit's total output and LG&E and KU fund their proportionate share of fuel and other operating costs. Clifty Creek is located in Indiana and Kyger Creek is located in Ohio. See Note 13 to the Financial Statements for additional information.

There is an inlet air cooling system attributable to these units. This inlet air cooling system is not jointly owned; however, it is used to increase production on the units to which it relates, resulting in an additional 10 MW of capacity for LG&E and an additional 88 MW of capacity for KU.

Source: PPL CORP, 10-K, February 17, 2017

Powered by Morningstar " Document Research

The information contained herein may not be copied, adapted or distributed and is not warranted to be accurate, complete or timely. The user assumes all risks for any damages or losses arising from any use of this information, except to the extent such damages or losses cannot be limited or excluded by applicable law. Past financial performance is no guarantee of future results.

(A) This unit is a 10 MW facility and achieves such production. The 8 MW solar facility summer capacity rating is reflective of an average expected output across the peak hours during the summer period based on average weather conditions at the solar facility.

For a description of LG&E's and KU's service areas, see "Item 1. Business - General - Segment Information - Kentucky Regulated Segment." At December 31, 2016, LG&E's transmission system included in the aggregate, 45 substations (31 of which are shared with the distribution system) with a total capacity of 8 million kVA and 669 pole miles of lines. LG&E's distribution system included 97 substations (31 of which are shared with the transmission system) with a total capacity of 6 million kVA, 3,894 circuit miles of overhead lines and 2,520 underground cable miles. KU's transmission system included 142 substations (60 of which are shared with the distribution system) with a total capacity of 14 million kVA and 4,068 pole miles of lines. KU's distribution system included 474 substations (60 of which are shared with the transmission system) with a total capacity of 7 million kVA, 14,030 circuit miles of overhead lines and 2,443 underground cable miles.

LG&E's natural gas transmission system includes 4,363 miles of gas distribution mains and 401 miles of gas transmission mains, consisting of 264 miles of gas transmission pipeline, 119 miles of gas transmission storage lines, 18 miles of gas combustion turbine lines and one mile of gas transmission pipeline in regulator facilities. Five underground natural gas storage fields, with a total working natural gas capacity of approximately 15 Bcf, are used in providing natural gas service to ultimate consumers. KU's service area includes an additional 11 miles of gas transmission pipeline providing gas supply to natural gas combustion turbine electricity generating units.

Substantially all of LG&E's and KU's respective real and tangible personal property located in Kentucky and used or to be used in connection with the generation, transmission and distribution of electricity and, in the case of LG&E, the storage and distribution of natural gas, is subject to the lien of either the LG&E 2010 Mortgage Indenture or the KU 2010 Mortgage Indenture. See Note 7 to the Financial Statements for additional information.

LG&E and KU continuously reexamine development projects based on market conditions and other factors to determine whether to proceed with the projects, sell, cancel or expand them or pursue other options. In 2016, LG&E and KU received approval from the KPSC to develop a 4 MW solar share facility to service a solar share program. The solar share program is an optional, voluntary program that allows customers to subscribe capacity in the solar share facility. Construction is expected to begin, in 500-kilowatt phases, when subscription is complete.

Pennsylvania Regulated Segment (PPL and PPL Electric)

For a description of PPL Electric's service territory, see "Item 1. Business - General - Segment Information - Pennsylvania Regulated Segment." PPL Electric has electric transmission and distribution lines in public streets and highways pursuant to franchises and rights-of-way secured from property owners. At December 31, 2016, PPL Electric's transmission system includes 47 substations with a total capacity of 25 million kVA and 5,314 circuit miles in service. PPL Electric's distribution system includes 350 substations with a total capacity of 13 million kVA, 37,291 circuit miles of overhead lines and 8,494 underground circuit miles. All of PPL Electric's facilities are located in Pennsylvania. Substantially all of PPL Electric's distribution properties and certain ansmission properties are subject to the lien of the PPL Electric 2001 Mortgage Indenture. See Note 7 to the Financial Statements for additional formation.

See Note 8 to the Financial Statements for information on the Regional Transmission Line Expansion Plan.

ITEM 3. LEGAL PROCEEDINGS

See Notes 5, 6 and 13 to the Financial Statements for information regarding legal, tax litigation, regulatory and environmental proceedings and matters.

ITEM 4. MINE SAFETY DISCLOSURES

Not applicable.

27

Powered by Morningstar " Document Research

The information contained herein may not be copied, adapted or distributed and is not warranted to be accurate, complete or timely. The user assumes all risks for any damages or losses arising from any use of this information, except to the extent such damages or losses cannot be limited or excluded by applicable law. Past financial performance is no quarantee of future results.

PART II

ITEM 5. MARKET FOR THE REGISTRANT'S COMMON EQUITY, RELATED STOCKHOLDER MATTERS AND ISSUER PURCHASES OF EQUITY SECURITIES

See "Item 7. Combined Management's Discussion and Analysis of Financial Condition and Results of Operations - Financial Condition - Liquidity and Capital Resources - Forecasted Uses of Cash" for information regarding certain restrictions on the ability to pay dividends for all Registrants.

PPL Corporation

Additional information for this item is set forth in the sections entitled "Quarterly Financial, Common Stock Price and Dividend Data," "Item 12. Security Ownership of Certain Beneficial Owners and Management and Related Stockholder Matters" and "Shareowner and Investor Information" of this report. At January 31, 2017, there were 58,194 common stock shareowners of record.

There were no purchases by PPL of its common stock during the fourth quarter of 2016.

PPL Electric Utilities Corporation

There is no established public trading market for PPL Electric's common stock, as PPL owns 100% of the outstanding common shares. Dividends paid to PPL on those common shares are determined by PPL Electric's Board of Directors. PPL Electric paid common stock dividends to PPL of \$288 million in 2016 and \$181 million in 2015.

LG&E and KU Energy LLC

There is no established public trading market for LKE's membership interests. PPL owns all of LKE's outstanding membership interests. Distributions on the membership interests are paid as determined by LKE's Board of Directors. LKE made cash distributions to PPL of \$316 million in 2016 and \$219 million in 2015.

Louisville Gas and Electric Company

There is no established public trading market for LG&E's common stock, as LKE owns 100% of the outstanding common shares. Dividends paid to LKE on those common shares are determined by LG&E's Board of Directors. LG&E paid common stock dividends to LKE of \$128 million in 2016 and \$119 million 2015.

Kentucky Utilities Company

There is no established public trading market for KU's common stock, as LKE owns 100% of the outstanding common shares. Dividends paid to LKE on those common shares are determined by KU's Board of Directors. KU paid common stock dividends to LKE of \$248 million in 2016 and \$153 million in 2015.

Powered by Morningstar " Document Research SM

The information contained herein may not be copied, adapted or distributed and is not warranted to be accurate, complete or timely. The user assumes all risks for any damages or losses arising from any use of this information, except to the extent such damages or losses cannot be limited or excluded by applicable law. Past financial performance is no guarantee of future results.

ITEM 6. SELECTED FINANCIAL AND OPERATING DATA

PL Corporation (a) (b) Income Items (in millions)	_	2016		2015		2014		2013		2012
Operating revenues	S	7,517	S	7,669	\$	7,852	¢	7.2/2	•	
Operating income	÷	3,048	\$	2,831	9	2,867	\$	7,263	\$	6,856
Income from continuing operations after income taxes attributable to PPL shareowners		1,902		1,603		1,437		2,561		2,228
Income (loss) from discontinued operations (net of income taxes) (f)		_		(921)		300		(238)		1,114
Net income attributable to PPL shareowners (f)		1,902		682		1,737		1,130		1,526
Balance Sheet Items (in millions)						1,101		1,150		1,520
Total assets (d)		38,315		39,301		48,606		45,889		43,509
Short-term debt (d)		923		916		836		701		43,309
Long-term debt (d)		18,326		19,048		18,054		18,269		16,120
Noncontrolling interests		_				10,004		18,209		16,120
Common equity (d)		9,899		9,919		13,628		12,466		10,480
Total capitalization (d)		29,148		29,883		32,518		31,436		26,914
Financial Ratios				29,000		52,510		51,450		20,914
Return on common equity - % (d)(f)		19.2		5.8		13.0		9.8		13.8
Ratio of earnings to fixed charges (c)		3.8		2.8		2.8		2.4		2.1
Common Stock Data						2.0		2.4		2.1
Number of shares outstanding - Basic (in thousands)										
Year-end		679,731		673,857		665,849		630,321		581,944
Weighted-average		677,592		669,814		653,504		608,983		580,276
Income from continuing operations after income taxes available to PPL common shareowners - Basic EPS	\$	2.80	\$	2.38	\$	2.19	\$	2.24	\$	1.91
Income from continuing operations after income taxes available to PPL common shareowners - Diluted EPS	\$	2.79	\$	2.37	\$	2.16	\$	2.12	\$	1.90
Net income available to PPL common shareowners - Basic EPS	\$	2.80	\$	1.01	\$	2.64	\$	1.85	\$	2.61
Net income available to PPL common shareowners - Diluted EPS	\$	2.79	\$	1.01	\$	2.61	\$	1.76	\$	2.60
Dividends declared per share of common stock	\$	1.52	\$	1.50	\$	1.49	\$	1.47	\$	1.44
Book value per share (d)	\$	14.56	\$	14.72	\$	20.47	\$	19.78	\$	18.01
Market price per share	\$	34.05	\$	34.13	\$	36.33	\$	30.09	\$	28.63
Dividend payout ratio - % (e)(f)		55		149		57		84		55
Dividend yield - % (g)		4.5		4.4		4.1		4.9		5.0
Price earnings ratio (e)(f)(g)		12.2		33.8		13.9		17.1		11.0
Sales Data - GWh										
Domestic - Electric energy supplied - wholesale		2,177		2,241		2,365		2,383		2,304
Domestic - Electric energy delivered - retail		67,474		67,798		68,569		67,848		66,931
U.K Electric energy delivered		74,728		75,907		75,813		78,219		77,467

The earnings each year were affected by several items that management considers special. See "Results of Operations - Segment Earnings" in "Item 7. Combined Management's (a) Discussion and Analysis of Financial Condition and Results of Operations" for a description of special items in 2016, 2015 and 2014. The earnings were also affected by the spinoff of PPL Energy Supply and the sale of the Montana hydroelectric generating facilities. See Note 8 to the Financial Statements for a discussion of discontinued operations in 2015 and 2014.

(b) See "Item 1A. Risk Factors" and Notes 1, 6 and 13 to the Financial Statements for a discussion of uncertainties that could affect PPL's future financial condition.

Computed using earnings and fixed charges of PPL and its subsidiaries. Fixed charges consist of interest on short and long-term debt, amortization of debt discount, expense and (c) premium-net, other interest charges, the estimated interest component of operating rentals and preferred securities distributions of subsidiaries. See Exhibit 12(a) for additional information.

2015 reflects the impact of the spinoff of PPL Energy Supply and a \$3.2 billion related dividend. (d)

Based on diluted EPS. (e)

2015 includes an \$879 million loss on the spinoff of PPL Energy Supply, reflecting the difference between PPL's recorded value for the Supply segment and the estimated fair (f) value determined in accordance with the applicable accounting rules under GAAP. 2015 also includes five months of Supply segment earnings, compared to 12 months in 2014. Based on year-end market prices. (g)

Source: PPL CORP; 10-K, February 17, 2017

Powered by Morningstar " Document Research

The information contained herein may not be copied, adapted or distributed and is not warranted to be accurate, complete or timely. The user assumes all risks for any damages or losses arising from any use of this information, except to the extent such damages or losses cannot be limited or excluded by applicable law. Past financial performance is no guarantee of future results.

ITEM 6. SELECTED FINANCIAL AND OPERATING DATA

PL Electric Utilities Corporation, LG&E and KU Energy LLC, Louisville Gas and Electric Company and Kentucky Utilities Company

Item 6 is omitted as PPL Electric, LKE, LG&E and KU meet the conditions set forth in General Instructions (I)(1)(a) and (b) of Form 10-K.

Powered by Morningstar * Document ResearchSM

Source: PPL CORP, 10-K, February 17, 2017 The information contained herein may not be copied, adapted or distributed and is not warranted to be accurate, complete or timely. The user assumes all risks for any damages or losses arising from any use of this information, except to the extent such damages or losses cannot be limited or excluded by applicable law. Past financial performance is no guarantee of future results.

Item 7. Combined Management's Discussion and Analysis of Financial Condition and Results of Operations

ll Registrants)

This "Item 7. Combined Management's Discussion and Analysis of Financial Condition and Results of Operations" is separately filed by PPL, PPL Electric, LKE, LG&E and KU. Information contained herein relating to any individual Registrant is filed by such Registrant solely on its own behalf, and no Registrant makes any representation as to information relating to any other Registrant. The specific Registrant to which disclosures are applicable is identified in parenthetical headings in italics above the applicable disclosure or within the applicable disclosure for each Registrant's related activities and disclosures. Within combined disclosures, amounts are disclosed for individual Registrants when significant.

The following should be read in conjunction with the Registrants' Financial Statements and the accompanying Notes. Capitalized terms and abbreviations are defined in the glossary. Dollars are in millions, except per share data, unless otherwise noted.

"Management's Discussion and Analysis of Financial Condition and Results of Operations" includes the following information:

- "Overview" provides a description of each Registrant's business strategy and a discussion of important financial and operational developments.
- "Results of Operations" for all Registrants includes a "Statement of Income Analysis," which discusses significant changes in principal line items on the Statements of Income, comparing 2016 with 2015 and 2015 with 2014. For PPL, "Results of Operations" also includes "Segment Earnings" and "Margins" which provide a detailed analysis of earnings by reportable segment. These discussions include non-GAAP financial measures, including "Earnings from Ongoing Operations" and "Margins" and provides explanations of the non-GAAP financial measures and a reconciliation of the non-GAAP financial measures to the most comparable GAAP measure. The "2017 Outlook" discussion identifies key factors expected to impact 2017 earnings. For PPL Electric, LKE, LG&E and KU, a summary of earnings is also provided.
- "Financial Condition Liquidity and Capital Resources" provides an analysis of the Registrants' liquidity positions and credit profiles. This section
 also includes a discussion of forecasted sources and uses of cash and rating agency actions.
- · "Financial Condition Risk Management" provides an explanation of the Registrants' risk management programs relating to market and credit risk.
- "Application of Critical Accounting Policies" provides an overview of the accounting policies that are particularly important to the results of
 operations and financial condition of the Registrants and that require their management to make significant estimates, assumptions and other
 judgments of inherently uncertain matters.

Overview

For a description of the Registrants and their businesses, see "Item 1. Business."

On June 1, 2015, PPL completed the spinoff of PPL Energy Supply, which combined its competitive power generation businesses with those of Riverstone to form a new, stand-alone, publicly traded company named Talen Energy. See Note 8 to the Financial Statements for additional information.

Business Strategy

(All Registrants)

Following the June 1, 2015 spinoff of PPL Energy Supply, PPL completed its strategic transformation to a fully regulated business model consisting of seven diverse, high-performing utilities. These utilities are located in the U.K., Pennsylvania and Kentucky and each jurisdiction has different regulatory structures and customer classes. The Company believes this diverse portfolio provides strong earnings and dividend growth potential that will create significant value for its shareowners and positions PPL well for continued growth and success.

Powered by Morningstar" Document Research

The information contained herein may not be copied, adapted or distributed and is not warranted to be accurate, complete or timely. The user assumes all risks for any damages or losses arising from any use of this information, except to the extent such damages or losses cannot be limited or excluded by applicable law. Past financial performance is no quarantee of future results

^{DD}L's businesses of WPD, PPL Electric, LG&E and KU plan to achieve growth by providing efficient, reliable and safe operations and strong customer rvice, maintaining constructive regulatory relationships and achieving timely recovery of costs. These businesses are expected to achieve strong, long-term owth in rate base and RAV, as applicable, driven by planned significant capital expenditures to maintain existing assets and improve system reliability and, for LKE, LG&E and KU, to comply with federal and state environmental regulations related to coal-fired electricity generation facilities. Additionally, significant transmission rate base growth is expected through at least 2020 at PPL Electric.

For the U.S. businesses, our strategy is to recover capital project costs efficiently through various rate-making mechanisms, including periodic base rate case proceedings using forward test years, annual FERC formula rate mechanisms and other regulatory agency-approved recovery mechanisms designed to limit regulatory lag. In Kentucky, the KPSC has adopted a series of regulatory mechanisms (ECR, DSM, GLT, fuel adjustment clause, gas supply clause and recovery on construction work-in-progress) that reduce regulatory lag and provide timely recovery of and return on, as appropriate, prudently incurred costs. In addition, the KPSC requires a utility to obtain a CPCN prior to constructing a facility, unless the construction is an ordinary extension of existing facilities in the usual course of business or does not involve sufficient capital outlay to materially affect the utility's financial condition. Although such KPSC proceedings do not directly address cost recovery issues, the KPSC, in awarding a CPCN, concludes that the public convenience and necessity require the construction of the facility on the basis that the facility is the lowest reasonable cost alternative to address the need. In Pennsylvania, the FERC transmission formula rate, DSIC mechanism, Smart Meter Rider and other recovery mechanisms are in place to reduce regulatory lag and provide for timely recovery of and a return on prudently incurred costs.

Rate base growth in the domestic utilities is expected to result in earnings growth for the foreseeable future. In 2017, earnings from the U.K. Regulated segment are expected to decline mainly due to the unfavorable impact of lower GBP to U.S. dollar exchange rates. RAV growth is expected in the U.K. Regulated segment through the RIIO-ED1 price control period and to result in earnings growth after 2017. See "Item 1. Business - Segment Information - U.K. Regulated Segment" for additional information on RIIO-ED1.

To manage financing costs and access to credit markets, and to fund capital expenditures, a key objective of the Registrants is to maintain their investment grade credit ratings and adequate liquidity positions. In addition, the Registrants have financial and operational risk management programs that, among other things, are designed to monitor and manage exposure to earnings and cash flow volatility, as applicable, related to changes in interest rates, foreign currency exchange rates and counterparty credit quality. To manage these risks, PPL generally uses contracts such as forwards, options and swaps. See "Financial Condition - Risk Management" below for further information.

Earnings generated by PPL's U.K. subsidiaries are subject to foreign currency translation risk. Due to the significant earnings contributed from WPD, PPL enters into foreign currency contracts to economically hedge the value of the GBP versus the U.S. dollar. These hedges do not receive hedge accounting treatment under GAAP. See "Financial and Operational Developments - U.K. Membership in European Union" for a discussion of the U.K. earnings hedging activity in the third and fourth quarters of 2016.

he U.K. subsidiaries also have currency exposure to the U.S. dollar to the extent of their U.S. dollar denominated debt. To manage these risks, PPL generally ses contracts such as forwards, options and cross-currency swaps that contain characteristics of both interest rate and foreign currency exchange contracts.

As discussed above, a key component of this strategy is to maintain constructive relationships with regulators in all jurisdictions in which we operate (U.K., U.S. federal and state). This is supported by our strong culture of integrity and delivering on commitments to customers, regulators and shareowners, and a commitment to continue to improve our customer service, reliability and efficiency of operations.

Financial and Operational Developments

U.S. Tax Reform (All Registrants)

Tax reform has been discussed as a high priority of the new U.S. presidential administration. Significant uncertainty exists as to the ultimate changes that may be made, the timing of those changes and the related impact to PPL's financial condition or results of operations. The Company is working with industry groups and carefully monitoring related developments in an effort both to have input to the legislative process where possible and plan effectively to respond to any forthcoming changes in a manner that will optimize value for ratepayers and shareowners.

Powered by Morningstar® Document ResearchSM

The information contained herein may not be copied, adapted or distributed and is not warranted to be accurate, complete or timely. The user assumes all risks for any damages or losses arising from any use of this information, except to the extent such damages or losses cannot be limited or excluded by applicable law. Past financial performance is no quarantee of future results.

'' K. Membership in European Union (PPL)

gnificant uncertainty exists concerning the effects of the June 23, 2016 referendum in favor of the U.K. withdrawal from the European Union (EU). In October 2016, the U.K. Prime Minister, Theresa May, announced her intent to invoke Article 50 of the Lisbon Treaty (Article 50) by March 31, 2017. Article 50 specifies that if a member state decides to withdraw from the EU, it should notify the European Council of its intention to leave the EU, negotiate the terms of withdrawal and establish the legal grounds for its future relationship with the EU. Article 50 provides two years from the date of the Article 50 notification to conclude negotiations. Failure to complete negotiations within two years, unless negotiations are extended, would result in the treaties governing the EU no longer being applicable to the U.K. with there being no agreement in place governing the U.K.'s relationship with the EU. Under the terms of Article 50, negotiations can only be extended beyond two years if all of the 27 remaining EU states agree to an extension. Any withdrawal agreement will need to be approved by both the European Council and the European Parliament. There remains significant uncertainty as to whether the events referred to in the Prime Minister's announcement will occur within the times suggested as well as the ultimate outcome of the withdrawal negotiations and the related impact on the U.K. economy and the GBP to U.S. dollar exchange rate.

In response to the decrease in the GBP to U.S. dollar exchange rate that occurred subsequent to the U.K.'s vote to withdraw from the EU, PPL has executed additional hedges to mitigate the foreign currency exposure to the Company's U.K. earnings. In the third quarter of 2016, PPL settled existing hedges related to 2017 and 2018 anticipated earnings, resulting in receipt of approximately \$310 million of cash, and entered into new hedges at market rates. The notional amount of the settled hedges was approximately £1.3 billion (approximately \$2.0 billion based on contracted rates) with termination dates from January 2017 through November 2018. The settlement did not have a significant impact on net income as the hedge values were previously marked to fair value and recognized in "Other Income (Expense) - net" on the Statement of Income.

Additionally, in the third and fourth quarters of 2016, PPL restructured existing hedges related to 2016 and 2017 anticipated earnings and entered into additional hedges using forward contracts for 2018. This restructuring did not have a significant impact on 2016 net income as the hedge values continue to be marked to fair value. As of January 31, 2017, PPL's foreign currency exposure related to budgeted earnings is 92% hedged for 2017 at an average rate of \$1.21 per GBP, 87% hedged for 2018 at an average rate of \$1.42 per GBP and 50% hedged for 2019 at an average rate of \$1.34 per GBP.

PPL cannot predict either the short-term or long-term impact to foreign currency exchange rates or long-term impact on PPL's financial condition that may be experienced as a result of any actions that may be taken by the U.K. government to withdraw from the EU, although such impacts could be significant.

Regulatory Requirements

(All Registrants)

he Registrants cannot predict the impact that future regulatory requirements may have on their financial condition or results of operations.

(PPL, LKE, LG&E and KU)

The businesses of LKE, LG&E and KU are subject to extensive federal, state and local environmental laws, rules and regulations, including those pertaining to CCRs, GHG, ELGs, MATS and the Clean Power Plan. See "Financial Condition - Environmental Matters" below for additional information on the CCRs requirements. See Note 6, Note 13 and Note 19 to the Financial Statements for a discussion of the other significant environmental matters. These and other stringent environmental requirements led PPL, LKE, LG&E and KU to retire approximately 800 MW of coal-fired generating plants in Kentucky, primarily in 2015.

Also as a result of the environmental requirements discussed above, LKE projects \$1.4 billion (\$0.6 billion at LG&E and \$0.8 billion at KU) in environmental capital investment over the next five years. See PPL's "Financial Condition - Forecasted Uses of Cash - Capital Expenditures", Note 6 and Note 13 for additional information.

(PPL)

33

Powered by Morningstar " Document ResearchSM

The information contained herein may not be copied, adapted or distributed and is not warranted to be accurate, complete or timely. The user assumes all risks for any damages or losses arising from any use of this information except to the extent such damages or losses cannot be limited or excluded by applicable law. Past financial performance is no guarantee of future results.

"K. Distribution Revenue Reduction

December 2013, WPD and other U.K. DNOs announced agreements with the U.K. Department of Energy and Climate Change and Ofgem to a reduction of £5 per residential customer of electricity distribution revenues that otherwise would have been collected in the regulatory year beginning April 1, 2014. Full recovery of the revenue reduction in GBP, together with the associated carrying cost will occur in the regulatory year which began April 1, 2016. Revenues for the U.K. Regulated segment were adversely affected by \$19 million (\$15 million after-tax or \$0.02 per share) in 2015 and \$40 million (\$31 million aftertax or \$0.05 per share) in 2014. Revenues for the U.K. Regulated segment were positively affected by \$39 million (\$31 million after-tax or \$0.05 per share) in 2016. PPL projects revenues for 2017 will be positively affected by \$16 million (\$13 million after-tax or \$0.02 per share).

U.K. Tax Rate Change

The U.K. Finance Act 2016, enacted in September 2016, reduced the U.K. statutory income tax rate effective April 1, 2020 from 18% to 17%. As a result of this change, PPL reduced its net deferred tax liabilities and recognized an income tax benefit of \$42 million in 2016. Of this amount, \$37 million relates to deferred taxes recorded in prior years and is treated as a special item.

U.K. Foreign Tax Credits

PPL will amend certain prior year U.S. federal income tax returns to claim foreign tax credits, rather than deduct foreign taxes, resulting in an income tax benefit of approximately \$35 million recognized in the fourth quarter of 2016. This decision was prompted by changes to the Company's most recent business plan.

Discount Rate Change for U.K. Pension Plans

In selecting the discount rate for its U.K. pension plans, WPD historically used a single weighted-average discount rate in the calculation of net periodic defined benefit cost. WPD began using individual spot rates to measure service cost and interest cost for the calculation of net periodic defined benefit cost in 2016. In 2016, this change in discount rate resulted in lower net periodic defined benefit costs recognized on PPL's Statement of Income of \$43 million (\$34 million after-tax or \$0.05 per share). See "Application of Critical Accounting Policies-Defined Benefits" for additional information.

Regional Transmission Expansion Plan (PPL and PPL Electric)

In July 2014, PPL Electric announced Project Compass, a proposal to construct a new multi-state transmission line. In October 2015, PPL Electric filed an interconnection application with the New York Independent System Operator for the first segment of the project which contains a proposed 95-mile, \$500

illion to \$600 million line between Blakely, Pennsylvania, and Ramapo, New York. The proposed line is intended to provide significant economic benefits r electricity customers in New York and also to provide grid reliability and grid security benefits for electricity customers in both states. The proposal cavisions construction to begin in 2021 and for the project to be in operation by 2023. Numerous approvals will be required, including, among others, the public utility commissions of Pennsylvania and New York, the New York Independent System Operator, PJM, and FERC. As originally proposed in 2014, Project Compass would have run from western Pennsylvania into New York and New Jersey and also south into Maryland, covering approximately 725 miles at an estimated cost of \$4 billion to \$6 billion. The project has been revised to include about 475 miles of transmission line in Pennsylvania and New York at an estimated cost of \$3 billion to \$4 billion. Beyond this segment, no schedule is proposed for the rest of the project. There can be no assurance that this segment of Project Compass will be approved as proposed. Additionally, PPL Electric is continuing to study the project and may modify it in the future. The capital expenditures related to this project are excluded from the Capital Expenditures table included in "Liquidity and Capital Resources-Forecasted Uses of Cash" below.

Rate Case Proceedings (PPL, LKE, LG&E and KU)

On November 23, 2016, LG&E and KU filed requests with the KPSC for increases in annual base electricity rates of approximately \$103 million at KU and an increase in annual base electricity and gas rates of approximately \$94 million and \$14 million at LG&E. The proposed base rate increases would result in an electricity rate increase of 6.4% at KU and electricity and gas rate increases of 8.5% and 4.2% at LG&E. New rates are expected to become effective on July 1, 2017. LG&E's and KU's applications include requests for CPCNs for implementing an Advanced Metering System and a Distribution Automation program. The applications are based on a forecasted test year of July 1, 2017 through June 30, 2018 and a requested return on equity of 10.23%. A number of parties have been granted intervention requests in the proceedings. Data



Powered by Morningstar * Document Research

The information contained herein may not be copied, adapted or distributed and is not warranted to be accurate, complete or timely. The user assumes all risks for any damages or losses arising from any use of this information, except to the extent such damages or losses cannot be limited or excluded by applicable law. Past financial performance is no guarantee of future results.

"scovery and the filing of written testimony will continue through April 2017. A public hearing on the applications is scheduled to commence on May 2,)17. LG&E and KU cannot predict the outcome of these proceedings.

On October 31, 2016, KU filed a request with the FERC to modify its formula rates to provide for the recovery of CCR impoundment closure costs from its departing municipal customers. On December 30, 2016, the FERC accepted the revised rate schedules providing recovery of the costs effective December 31, 2016, subject to refund, and established limited hearing and settlement judge procedures relating to determining the applicable amortization period.

Discontinued Operations (PPL)

The operations of PPL's Supply segment prior to its June 1, 2015 spinoff are included in "Income (Loss) from Discontinued Operations (net of income taxes)" on the 2015 and 2014 Statements of Income.

See Note 8 to the Financial Statements for additional information related to the spinoff of PPL Energy Supply, including the components of Discontinued Operations.

Results of Operations

(PPL)

The "Statement of Income Analysis" discussion below describes significant changes in principal line items on PPL's Statements of Income, comparing yearto-year changes. The "Segment Earnings" and "Margins" discussions for PPL provide a review of results by reportable segment. These discussions include non-GAAP financial measures, including "Earnings from Ongoing Operations" and "Margins," and provide explanations of the non-GAAP financial measures and a reconciliation of those measures to the most comparable GAAP measure. The "2017 Outlook" discussion identifies key factors expected to impact 2017 earnings.

Tables analyzing changes in amounts between periods within "Statement of Income Analysis," "Segment Earnings" and "Margins" are presented on a constant GBP to U.S. dollar exchange rate basis, where applicable, in order to isolate the impact of the change in the exchange rate on the item being explained. Results computed on a constant GBP to U.S. dollar exchange rate basis are calculated by translating current year results at the prior year weighted-average GBP to U.S. dollar exchange rate.

(PPL Electric, LKE, LG&E and KU)

A. "Statement of Income Analysis, Earnings and Margins" is presented separately for PPL Electric, LKE, LG&E and KU.

he "Statement of Income Analysis" discussion below describes significant changes in principal line items on the Statements of Income, comparing year-toear changes. The "Earnings" discussion provides a summary of earnings. The "Margins" discussion includes a reconciliation of non-GAAP financial measures to "Operating Income."

Source: PPL CORP, 10-K, February 17, 2017

Powered by Morningstar * Document Research SM

Provided of index and the second devices of the second devices of the information contained herein may not be copied, adapted or distributed and is not warranted to be accurate, complete or timely. The user assumes all risks for any damages or losses arising from any use of this information, except to the extent such damages or losses cannot be limited or excluded by applicable law. Past financial performance is no guarantee of future results.

PPL: Statement of Income Analysis, Segment Earnings and Margins

_ atement of Income Analysis

Net income for the years ended December 31 includes the following results.

							Change			
	-	2016	2015		2014		2016	vs. 2015	2015 vs. 2014	
Operating Revenues	\$	7,517	\$	7,669	\$	7,852	\$	(152)	\$ (183)	
Operating Expenses							-		()	
Operation										
Fuel		791		863		965		(72)	(102)	
Energy purchases		706		855		924		(149)	(69)	
Other operation and maintenance		1,745		1,938		1,856		(193)	82	
Depreciation		926		883		923		43	(40)	
Taxes, other than income		301		299		317		2	(18)	
Total Operating Expenses		4,469		4,838		4,985		(369)	(147)	
Other Income (Expense) - net		390		108		105		282	3	
Interest Expense		888		871		843		17	28	
Income Taxes		648		465		692		183	(227)	
Income from Continuing Operations After Income Taxes		1,902		1,603		1,437		299	166	
Income (Loss) from Discontinued Operations (net of income taxes)				(921)		300		921	(1,221)	
Net Income	\$	1,902	\$	682	\$	1,737	\$	1,220	\$ (1,055)	
									-	

Operating Revenues

The increase (decrease) in operating revenues was due to:

	2016 vs. 2015	2015 vs. 2014
Jomestic:		
PPL Electric Distribution price (a)	\$ 126	\$ 22
PPL Electric Distribution volume	(9) (4)
PPL Electric PLR Revenue (b)	(135	
PPL Electric Transmission Formula Rate	59	
LKE Base rates	68	64
LKE Volumes	1	(85)
LKE Fuel and other energy prices (b)	(81	
LKE ECR	39	
Other	(17	
Total Domestic	51	
U.K.:		
Price	98	(99)
Volume	(36	()
Line loss accrual adjustments (c)	(50	65
Foreign currency exchange rates	(255	
Other	(10	
Total U.K.	(203	
Total	\$ (152	
		(105)

(a) Distribution rate case effective January 1, 2016, resulted in increases of \$160 million for the year ended December 31, 2016.

(b) Decreases due to lower recoveries of fuel and energy purchases primarily as a result of lower commodity costs at LKE and lower energy purchase prices at PPL Electric.

36

Powered by Morningstar * Document Research SM

Source: PPL CORP, 10-K, February 17, 2017. The information contained herein may not be copied, adapted or distributed and is not warranted to be accurate, complete or timely. The user assumes all risks for any damages or losses arising from any use of this information, except to the extent such damages or losses cannot be limited or excluded by applicable law. Past financial performance is no guarantee of future results.

(a) In 2014, Ofgem issued its final decision on the DPCR4 line loss incentives and penalties mechanism, which resulted in a \$65 million reduction to Operating Revenues in 2014. See Note 6 to the Financial Statements for additional information.

Fuel

Fuel decreased \$72 million in 2016 compared with 2015 primarily due to a decrease in market prices for coal and natural gas.

Fuel decreased \$102 million in 2015 compared with 2014 due to a \$57 million decrease in volumes, driven by milder weather during the fourth quarter of 2015, and a \$45 million decrease in commodity costs as a result of a decrease in market prices for coal and natural gas.

Energy Purchases

Energy purchases decreased \$149 million in 2016 compared with 2015 primarily due to a \$124 million decrease in PLR prices and a \$12 million decrease in PLR volumes at PPL Electric, a \$9 million decrease in the market price of natural gas and a \$5 million decrease in natural gas volumes at LKE.

Energy purchases decreased \$69 million in 2015 compared with 2014 primarily due to a \$38 million decrease in the market price of natural gas and a \$30 million decrease in natural gas volumes at LKE.

Other Operation and Maintenance

The increase (decrease) in other operation and maintenance was due to:

Domestic:	2016 vs. 2015	2015 vs. 2014
LKE plant operations and maintenance (a)	\$ (19)	
LKE pension expense	()	
PPL Electric payroll-related costs	(12)	14
PPL Electric Act 129	(26)	2
PPL Electric contractor related expenses	(15)	9
PPL Electric vegetation management	7	7
PPL Electric universal service programs	4	1
Storm costs	6	6
Bad debts	(5)	(18)
Third-party costs related to the spinoff of PPL Energy Supply (Note 8)	(3)	5
Separation benefits related to the spinoff of PPL Energy Supply (Note 8)	(13)	(12)
Corporate costs previously included in discontinued operations (b)	8	(12)
Stock compensation expense	(6)	3
Other	18	26
U.K.:	10	20
Pension expense (c)	(86)	(14)
Foreign currency exchange rates	(33)	(14)
Third-party engineering	(8)	(33)
Engineering management	7	19
National Grid exit charges	(2)	19
Other	(13)	7
Fotal	\$ (193)	\$ 82

Includes a \$29 million reduction of costs in 2016 due to the retirement of Cane Run and Green River coal units partially offset by \$5 million of additional costs for Cane Run Unit (a) 7 plant operations.

The increase in 2015 compared with 2014 was due to the corporate costs allocated to PPL Energy Supply (and included in discontinued operations) prior to the spin. As a result (b) of the spinoff on June 1, 2015, these corporate costs now remain in continuing operations. (c)

The decrease in 2016 compared with 2015 was primarily due to an increase in expected returns on higher asset balances and lower interest costs due to a change in the discount rate methodology

Powered by Morningstar " Document Research

The information contained herein may not be copied, adapted or distributed and is not warranted to be accurate, complete or timely. The user assumes all risks for any damages or losses arising from any use of this information, except to the extent such damages or losses cannot be limited or excluded by applicable law. Past financial performance is no guarantee of future results.

Depreciation

he increase (decrease) in depreciation was due to:

	2016 vs. 2015	2015 vs. 2014
Additions to PP&E, net	\$ 70	\$ 77
Foreign currency exchange rates	(2'	
Network asset useful life extension (a)		- (84)
Other	((
Total	\$ 43	\$ (40)

(a) Effective January 1, 2015, after completion of a review of the useful lives of its distribution network assets, WPD extended the weighted average useful lives of these assets to 69 years from 55 years resulting in lower depreciation.

Taxes, Other Than Income

The increase (decrease) in taxes, other than income was due to:

	2016 vs. 20	vs. 2015		015 vs. 2014
State gross receipts tax (a)	\$	11	\$	(14)
Domestic property tax expense		4		5
Foreign currency exchange rates		(15)		(11)
Other		2		2
Total	\$	2	\$	(18)

(a) 2015 includes the settlement of the 2011 gross receipts tax audit that resulted in the reversal of \$17 million of previously recognized reserves.

Other Income (Expense) - net

Other income (expense) - net increased \$282 million in 2016 compared with 2015 and increased \$3 million in 2015 compared with 2014 primarily due to hanges in realized and unrealized gains on foreign currency contracts to economically hedge GBP denominated earnings from WPD.

Iterest Expense

The increase (decrease) in interest expense was due to:

	2016 vs.	2016 vs. 2015		
ong-term debt interest expense (a)	\$	63	\$	61
Hedging activities and ineffectiveness		(4)		(4)
Loss on extinguishment of debt (b)		_		(9)
Foreign currency exchange rates		(43)		(26)
Other		1		6
Total	\$	17	\$	28

The increase in 2016 compared with 2015 was primarily due to debt issuances at WPD in November 2015, LG&E and KU in September 2015 and PPL Capital Funding in May (a) 2016 as well as higher interest rates on bonds refinanced in September 2015 at LG&E and KU.

The increase in 2015 compared with 2014 was primarily due to 2015 including interest expense related to certain PPL Energy Funding debt that was previously associated with PPL's former Supply segment and included in "Income (Loss) from Discontinued Operations (net of income taxes) in 2014.

In March 2014, a \$9 million loss was recorded related to PPL Capital Funding's remarketing and debt exchange of the junior subordinated notes originally issued in April 2011 as (b) a component of the 2011 Equity Units.

Powered by Morningstar" Document Research

The information contained herein may not be copied, adapted or distributed and is not warranted to be accurate, complete or timely. The user assumes all risks for any damages or losses arising from any use of this information, except to the extent such damages or losses cannot be limited or excluded by applicable law. Past financial performance is no guarantee of future results.

'ncome Taxes

he increase (decrease) in income taxes was due to:

nge in pre-tax income at current period tax rates	2016 v	s. 2015	2015 vs. 2014		
	\$	184	\$ (18)		
Valuation allowance adjustments (a)		(8)	(31)		
Federal and state tax reserve adjustments (b)		22	(21)		
U.S. income tax on foreign earnings net of foreign tax credit (c)		(50)	(55)		
U.K. Finance Act adjustments (d)		42	(90)		
Interest benefit on U.K. financing activities		3	(90)		
Stock-based compensation (e)		(10)	(15)		
Other		(10)	3		
Total	\$	183	\$ (227)		

(a) During 2016, PPL recorded deferred tax expense for valuation allowances primarily related to the increase in Pennsylvania net operating loss carryforwards expected to be unutilized.

During 2015, PPL recorded \$24 million of deferred income tax expense related to deferred tax valuation allowances. PPL recorded state deferred income tax expense of \$12 million primarily related to increased Pennsylvania net operating loss carryforwards expected to be unutilized and \$12 million of federal deferred income tax expense primarily related to federal tax credit carryforwards that are expected to expire as a result of lower future taxable earnings due to the extension of bonus depreciation.

As a result of the PPL Energy Supply spinoff announcement, PPL recorded \$50 million of deferred income tax expense during 2014 to adjust the valuation allowance on deferred tax assets primarily for state net operating loss carryforwards that were previously supported by the future earnings of PPL Energy Supply. See Note 8 to the Financial Statements for additional information on the spinoff.

(b) During 2015, PPL recorded a \$9 million tax benefit related to a planned amendment of a prior period tax return and a \$12 million tax benefit related to the settlement of the IRS audit for the tax years 1998-2011.

During 2016, PPL recorded lower income taxes primarily attributable to foreign tax credit carryforwards, arising from a decision to amend prior year tax returns to claim foreign (c) tax credits rather than deduct foreign taxes. This decision was prompted by changes to the Company's most recent business plan.

During 2015, PPL recorded lower income taxes primarily due to a decrease in taxable dividends.

During 2014, PPL recorded \$47 million of income tax expense primarily attributable to taxable dividends.

The U.K.'s Finance Act 2016, enacted in September 2016, reduces the U.K. statutory income tax rate from 18% to 17% effective April 1, 2020. As a result, PPL reduced its net deferred tax liabilities and recognized a \$42 million deferred tax benefit in 2016.

The U.K.'s Finance Act 2015, enacted in November 2015, reduces the U.K. statutory income tax rate from 20% to 19% effective April 1, 2017 and from 19% to 18% effective April 1, 2020. As a result, PPL reduced its net deferred tax liabilities and recognized a \$90 million deferred tax benefit in 2015 related to both rate decreases. (e)

During 2016, PPL recorded lower income tax expense related to the application of new stock-based compensation accounting guidance. See Note 1 of the Financial Statements for additional information.

See Note 5 to the Financial Statements for additional information on income taxes.

Income (Loss) from Discontinued Operations (net of income taxes)

Income (Loss) from Discontinued Operations (net of income taxes) for 2015 and 2014 includes the results of operations of PPL Energy Supply, which was spun off from PPL on June 1, 2015 and substantially represents PPL's former Supply segment. See "Discontinued Operations" in Note 8 to the Financial Statements for additional information.

Segment Earnings

PPL's net income by reportable segments were as follows:

								Ch	ange	
	2016		2015		2014		2016 vs. 2015		2015 vs. 2014	
U.K. Regulated	\$	1,246	\$	1,121	\$	982	\$	125	\$	139
Kentucky Regulated		398		326		312		72		14
Pennsylvania Regulated		338		252		263		86		(11)
Corporate and Other (a)		(80)		(96)		(120)		16		24
Discontinued Operations (b)		_		(921)		300		921		(1,221)
Net Income	\$	1,902	\$	682	\$	1,737	\$	1,220	\$	(1,055)

The information contained herein may not be copied, adapted or distributed and is not warranted to be accurate, complete or timely. The user assumes all risks for any damages or losses arising from any use of this information, except to the extent such damages or losses cannot be limited or excluded by applicable law. Past financial performance is no quarantee of future results.

- (a) Primarily represents financing and certain other costs incurred at the corporate level that have not been allocated or assigned to the segments, which are presented to reconcile segment information to PPL's consolidated results. 2015 and 2014 include certain costs related to the spinoff of PPL Energy Supply. See Note 8 to the Financial Statements for 10)
- As a result of the spinoff of PPL Energy Supply, substantially representing PPL's former Supply segment, the earnings of the Supply segment prior to the spinoff are included in Discontinued Operations. 2015 includes an \$879 million charge reflecting the difference between PPL's recorded value for the Supply segment and its estimated fair value as of the spinoff date, determined in accordance with the applicable accounting rules under GAAP. See Note 8 to the Financial Statements for additional information.

Earnings from Ongoing Operations

Management utilizes "Earnings from Ongoing Operations" as a non-GAAP financial measure that should not be considered as an alternative to net income, an indicator of operating performance determined in accordance with GAAP. PPL believes that Earnings from Ongoing Operations is useful and meaningful to investors because it provides management's view of PPL's earnings performance as another criterion in making investment decisions. In addition, PPL's management uses Earnings from Ongoing Operations in measuring achievement of certain corporate performance goals, including targets for certain executive incentive compensation. Other companies may use different measures to present financial performance.

Earnings from Ongoing Operations is adjusted for the impact of special items. Special items are presented in the financial tables on an after-tax basis with the related income taxes on special items separately disclosed. Income taxes on special items, when applicable, are calculated based on the effective tax rate of the entity where the activity is recorded. Earnings from Ongoing Operations for 2014 also reflects, within the Corporate and Other category, the impact of spinoff dissynergies that, if not mitigated, would remain with PPL after completion of the spinoff. Special items include:

- Unrealized gains or losses on foreign currency-related economic hedges (as discussed below).
- Supply segment discontinued operations.
- Gains and losses on sales of assets not in the ordinary course of business.
- Impairment charges.
- Workforce reduction and other restructuring effects.
- Acquisition and divestiture-related adjustments.
- Other charges or credits that are, in management's view, non-recurring or otherwise not reflective of the company's ongoing operations.

Unrealized gains or losses on foreign currency economic hedges include the changes in fair value of foreign currency contracts used to hedge GBPdenominated anticipated earnings. The changes in fair value of these contracts are recognized immediately within GAAP earnings. Management believes that excluding these amounts from Earnings from Ongoing Operations until settlement of the contracts provides a better matching of the financial impacts of those contracts with the economic value of PPL's underlying hedged earnings. See Note 17 to the Financial Statements and "Risk Management" below for additional information on foreign currency-related economic activity.

'L's Earnings from Ongoing Operations by reportable segment were as follows:

					Change			
		2016	2015	2014	2016	vs. 2015	2015	vs. 2014
U.K. Regulated	S	1,015	\$ 968	\$ 907	\$	47	\$	61
Kentucky Regulated		398	343	312		55		31
Pennsylvania Regulated		338	252	265		86		(13)
Corporate and Other (a)(b)		(77)	(74)	(135)		(3)		61
Earnings from Ongoing Operations	\$	1,674	\$ 1,489	\$ 1,349	\$	185	\$	140

(a) 2014 was adjusted to include costs that were previously allocated to the Supply segment that would remain with PPL after the completion of the transaction, if left unmitigated. (b) Costs were lower in 2015 compared with 2014 primarily due to the benefits of corporate restructuring.

See "Reconciliation of Earnings from Ongoing Operations" below for a reconciliation of this non-GAAP financial measure to Net Income.

U.K. Regulated Segment

The U.K. Regulated segment consists of PPL Global, which primarily includes WPD's regulated electricity distribution operations, the results of hedging the translation of WPD's earnings from GBP into U.S. dollars, and certain costs, such as U.S.

40

Powered by Morningstar " Document ResearchSM

The information contained herein may not be copied, adapted or distributed and is not warranted to be accurate, complete or timely. The user assumes all risks for any damages or losses arising from any use of this information, except to the extent such damages or losses cannot be limited or excluded by applicable law. Past financial performance is no guarantee of future results

- come taxes, administrative costs, and certain acquisition-related financing costs. The U.K. Regulated segment represents 66% of PPL's Net Income for 2016 id 38% of PPL's assets at December 31, 2016.

Net Income and Earnings from Ongoing Operations include the following results.

						Change				
	 2016		2015	2014	201	6 vs. 2015	2015 vs. 2014			
Operating revenues	\$ 2,207	\$	2,410	\$ 2,621	\$	(203)	\$ (211)			
Other operation and maintenance	344	-	477	 482		(133)	(5)			
Depreciation	233		242	337		(9)	(95)			
Taxes, other than income	135		148	157		(13)	(9)			
Total operating expenses	712		867	 976		(155)	(109)			
Other Income (Expense) - net	386		123	 127		263	(4)			
Interest Expense	402		417	461		(15)	(4)			
Income Taxes	233		128	329		105	(201)			
Net Income	1,246		1,121	 982		125	139			
Less: Special Items	231		153	75		78	78			
Earnings from Ongoing Operations	\$ 1,015	\$	968	\$ 907	\$	47	\$ 61			

The following after-tax gains (losses), which management considers special items, impacted the U.K. Regulated segment's results and are excluded from Earnings from Ongoing Operations.

2014		2015	2016	Income Statement Line Item	
\$ 127	55		\$ (8)	\$ Other Income (Expense) - net	Foreign currency-related economic hedges, net of tax of \$4, (\$30), (\$68) (a)
_	_		202	Other Income (Expense) - net	Settlement of foreign currency contracts, net of tax of (\$108), \$0, \$0 (b)
	78		37	Income Taxes	Change in U.K. tax rate (c)
_	2		_	Other operation and maintenance	PD Midlands acquisition-related adjustment, net of tax of \$0, (\$1), \$0
	18		_	Income Taxes	Luttlement of certain income tax positions (d)
(52)	_		_	Operating Revenues	Change in WPD line loss accrual, net of tax of \$0, \$0, \$13 (e)
\$ 75	153		\$ 231	\$	Total
	2 18		\$ -	\$ Other operation and maintenance Income Taxes	PD Midlands acquisition-related adjustment, net of tax of \$0, (\$1), \$0 Lettlement of certain income tax positions (d) Change in WPD line loss accrual, net of tax of \$0, \$0, \$13 (e)

Represents unrealized gains (losses) on contracts that economically hedge anticipated GBP-denominated earnings. 2016 includes the reversal of \$310 million (\$202 million after-(a) tax) of unrealized gains related to the settlement of 2017 and 2018 contracts.

In 2016, PPL settled 2017 and 2018 foreign currency contracts, resulting in \$310 million of cash received (\$202 million after-tax). The settlement did not have a material impact (b) on net income as the contracts were previously marked to fair value and recognized in "Other Income (Expense) - net" on the Statement of Income. See Note 17 to the Financial Statements for additional information.

The U.K. Finance Acts of 2016 and 2015 reduced the U.K.'s statutory income tax rates. As a result, PPL reduced its net deferred tax liability and recognized a deferred tax benefit (c) in 2016 and 2015. See Note 5 to the Financial Statements for additional information.

Relates to the April 2015 settlement of the IRS audit for the tax years 1998-2011. See Note 5 to the Financial Statements for additional information. (d)

In 2014, Ofgem issued its final decision on the DPCR4 line loss incentives and penalties mechanism. As a result, during 2014 WPD increased its existing liability for over-(e) recovery of line losses. See Note 6 to the Financial Statements for additional information.

The changes in the components of the U.K. Regulated segment's results between these periods were due to the factors set forth below, which reflect amounts classified as U.K. Gross Margins, the items that management considers special and the effects of movements in foreign currency exchange, including the effects of foreign currency hedge contracts, on separate lines and not in their respective Statement of Income line items.

Χ.	2016	/s. 2015	2015 vs. 2	2014
Gross margins	\$	62	S	(110)
Other operation and maintenance		94		(14)
Depreciation		(18)		76
Interest expense		(28)		3
Other		(3)		(5)
Income taxes		(18)		48

Source: PPL CORP, 10-K, February 17, 2017

Powered by Morningstar " Document Research

The information contained herein may not be copied, adapted or distributed and is not warranted to be accurate, complete or timely. The user assumes all risks for any damages or losses arising from any use of this information, except to the extent such damages or losses cannot be limited or excluded by applicable law. Past financial performance is no guarantee of future results.

c	2016 vs. 2015	2015 vs. 2014
S.		
Interest expense and other	(2)	12
Income taxes		12
Foreign currency exchange, after-tax	41	55
Earnings from Ongoing Operations	(81)	(4)
Special items, after-tax	47	61
Net Income	78	78
Net income	\$ 125	\$ 139

U.K.

- See "Margins Changes in Margins" for an explanation of U.K. Gross Margins.
- Lower other operation and maintenance expense in 2016 compared with 2015 primarily due to \$86 million from lower pension expense due to an increase in estimated returns on higher asset balances and lower interest costs due to a change in the discount rate methodology.
- Lower depreciation expense in 2015 compared with 2014 primarily due to an \$84 million impact of an extension of the network asset lives. See Note 1 to the Financial Statements for additional information.
- Lower income taxes in 2015 compared with 2014 primarily due to \$25 million from lower U.K. tax rates and \$11 million from lower pre-tax income.

U.S.

- Lower income taxes in 2016 compared with 2015 primarily due to a benefit related to foreign tax credit carryforwards.
- Lower income taxes in 2015 compared with 2014 primarily due to decreases in taxable dividends.

Kentucky Regulated Segment

The Kentucky Regulated segment consists primarily of LKE's regulated electricity generation, transmission and distribution operations of LG&E and KU, as ell as LG&E's regulated distribution and sale of natural gas. In addition, certain acquisition-related financing costs are allocated to the Kentucky Regulated gment. The Kentucky Regulated segment represents 21% of PPL's Net Income for 2016 and 37% of PPL's assets at December 31, 2016.

Net Income and Earnings from Ongoing Operations include the following results.

						Change				
		2016	2015		2014	2016	vs. 2015	2015	vs. 2014	
Operating revenues	S	3,141	\$ 3,115	\$	3,168	\$	26	\$	(53)	
Fuel		791	863		965		(72)		(102)	
Energy purchases		171	184		253		(13)		(69)	
Other operation and maintenance		804	837		815		(33)		22	
Depreciation		404	382		354		22		28	
Taxes, other than income		62	57		52		5		5	
Total operating expenses		2,232	2,323		2,439		(91)		(116)	
Other Income (Expense) - net		(9)	 (13)		(9)		4		(4)	
Interest Expense		260	232		219		28		13	
Income Taxes		242	221		189		21		32	
Net Income		398	 326		312		72		14	
Less: Special Items		_	(17)		_		17		(17)	
Earnings from Ongoing Operations	\$	398	\$ 343	\$	312	\$	55	\$	31	

The following after-tax gains (losses), which management considers special items, impacted the Kentucky Regulated segment's results and are excluded from Earnings from Ongoing Operations.

The information contained herein may not be copied, adapted or distributed and is not warranted to be accurate, complete or timely. The user assumes all risks for any damages or losses arising from any use of this information, except to the extent such damages or losses cannot be limited or excluded by applicable law. Past financial performance is no guarantee of future results.

rtain income tax valuation allowances (a) LKE acquisition-related adjustment, net of tax of \$0, \$0, \$0 (b) Total	Income Statement Line Item	2	016	2015	2014		
	Income Taxes	\$	-	\$ (12)	s		
	Other Income (Expense) - net		_	(5)			
I otal		\$	_	\$ (17)	\$	-	

Recorded at LKE and represents a valuation allowance against tax credits expiring through 2020 that are more likely than not to expire before being utilized. (a) (b)

Recorded at PPL and allocated to the Kentucky Regulated segment. The amount represents a settlement between E.ON AG (a German corporation and the indirect parent of E.ON US Investments Corp., the former parent of LKE) and PPL for a tax matter.

The changes in the components of the Kentucky Regulated segment's results between these periods were due to the factors set forth below, which reflect amounts classified as Kentucky Gross Margins and the items that management considers special on separate lines and not in their respective Statement of Income line item.

	2016 vs. 2015	2015 vs. 2014
Kentucky Gross Margins	\$ 83	\$ 88
Other operation and maintenance	42	(21)
Depreciation	(4	
Taxes, other than income	(4	
Other Income (Expense) - net		(3)
Interest Expense	(1)	1
Income Taxes	(28)	
Earnings from Ongoing Operations	(33)	(20)
Special Items, after-tax	17	
Net Income	\$ 72	$-\frac{(17)}{\$}$
		=

See "Margins - Changes in Margins" for an explanation of Kentucky Gross Margins.

- Lower other operation and maintenance expense in 2016 compared with 2015 primarily due to a \$29 million reduction of costs as a result of coal units retired in 2015 at the Cane Run and Green River plants, partially offset by \$5 million of additional costs for Cane Run Unit 7 plant operations and \$12 million of lower pension expense mainly due to higher discount rates and deferred amortization of actuarial losses.
- Higher other operation and maintenance expense in 2015 compared with 2014 primarily due to \$14 million of higher pension expense and \$11 million of higher costs related to the Cane Run units' retirements consisting of an inventory write-down and separation benefits, partially offset by \$7 million of lower storm costs and lower bad debt expense of \$6 million.
- Higher interest expense for both periods primarily due to the September 2015 issuance of \$550 million of incremental First Mortgage Bonds by LG&E . and KU, higher interest rates on the September 2015 issuance of \$500 million of First Mortgage Bonds by LG&E and KU used to retire the same amount of First Mortgage Bonds in November 2015 and \$400 million of notes refinanced by LKE with an affiliate in November 2015.
- Higher income taxes for both periods primarily due to higher pre-tax income.

Pennsylvania Regulated Segment

The Pennsylvania Regulated segment includes the regulated electricity transmission and distribution operations of PPL Electric. In addition, certain costs are allocated to the Pennsylvania Regulated segment. The Pennsylvania Regulated segment represents 18% of PPL's Net Income for 2016 and 25% of PPL's assets at December 31, 2016.

Net Income and Earnings from Ongoing Operations include the following results.

43

Source: PPL CORP, 10-K, February 17, 2017

Powered by Morningstar " Document Research"

The information contained herein may not be copied, adapted or distributed and is not warranted to be accurate, complete or timely. The user assum except to the extent such damages or losses cannot be limited or excluded by applicable law. Past financial performance is no quarantee of future ser es all risks for any damages or losses arising from any use of this information

						Change				
		2016	_	2015	2014	2016	vs. 2015	2015 vs. 2014		
Operating revenues	S	2,156	\$	2,124	\$ 2,044	\$	32	\$ 80		
Energy purchases						-				
External		535		657	587		(122)	70		
Intersegment		_		14	84		(14)	(70)		
Other operation and maintenance		601		607	543		(6)	64		
Depreciation		253		214	185		39	29		
Taxes, other than income		105		94	107		11	(13)		
Total operating expenses		1,494		1,586	 1,506		(92)	80		
Other Income (Expense) - net		17		8	 7		9	1		
Interest Expense		129		130	122		(1)	8		
Income Taxes		212		164	160		48	4		
Net Income		338		252	 263		86	(11)		
Less: Special Items		_		_	(2)			(11)		
Earnings from Ongoing Operations	\$	338	\$	252	\$ 265	\$	86	\$ (13)		

The following after-tax loss, which management considers a special item, impacted the Pennsylvania Regulated segment's results and is excluded from Earnings from Ongoing Operations.

	Income Statement Line Item	2016	2015	2014		
Separation benefits, net of tax of \$0, \$0, \$1 (a)	Other operation and maintenance	\$ _	\$ _	\$	(2)	

(a) In June 2014, PPL Electric's largest IBEW local ratified a new three-year labor agreement. In connection with the new agreement, bargaining unit one-time voluntary retirement benefits were recorded.

The changes in the components of the Pennsylvania Regulated segment's results between these periods were due to the factors set forth below, which reflect amounts classified as Pennsylvania Gross Margins and the item that management considers special on separate lines and not in their respective Statement of come line item.

	2016 vs. 2015	2015 vs. 2014
Pennsylvania Gross Margins	\$ 177	\$ 65
Other operation and maintenance	_	(58)
Depreciation	(39)	(29)
Taxes, other than income	(14)	18
Other Income (Expense) - net	9	1
Interest Expense	1	(8)
Income Taxes	(48)	(2)
Earnings from Ongoing Operations	86	(13)
Special Item, after-tax		2
Net Income	\$ 86	\$ (11)

- See "Margins Changes in Margins" for an explanation of Pennsylvania Gross Margins.
- Other operation and maintenance expense for 2016 was comparable with 2015 primarily due to \$26 million of lower payroll related expenses, partially offset by \$8 million of higher corporate service costs allocated to PPL Electric, \$8 million of higher costs for additional work done by outside vendors and other costs, which were not individually significant in comparison to the prior year.
- Higher other operation and maintenance expense for 2015 compared with 2014 primarily due to \$30 million of higher corporate service costs allocated to PPL Electric, \$11 million of higher vegetation management expenses and related costs for additional work done by outside vendors and \$5 million of higher bad debt expenses.
- Higher depreciation expense for both periods primarily due to transmission and distribution additions placed into service related to the ongoing efforts to improve reliability and replace aging infrastructure, net of retirements.
- Higher taxes, other than income for 2016 compared with 2015 and lower taxes, other than income for 2015 compared with 2014 primarily due to the settlement of a 2011 gross receipts tax audit resulting in the reversal of \$17 million of previously recognized reserves in 2015.

Source: PPL CORP, 10-K, February 17, 2017

Powered by Morningstar " Document Research SM

The information contained herein may not be copied, adapted or distributed and is not warranted to be accurate, complete or timely. The user assumes all risks for any damages or losses arising from any use of this information, except to the extent such damages or losses cannot be limited or excluded by applicable law. Past financial performance is no guarantee of future results.

Higher income taxes in 2016 compared with 2015 primarily due to higher pre-tax income.

Reconciliation of Earnings from Ongoing Operations

The following tables contain after-tax gains (losses), in total, which management considers special items, that are excluded from Earnings from Ongoing Operations and a reconciliation to PPL's "Net Income" for the years ended December 31.

					2016					
	R	U.K. egulated	KY gulated	Re	PA gulated		Corpo and O			Total
Net Income	\$	1,246	\$ 398	\$	338	\$		(80)	S	1,902
Less: Special Items (expense) benefit:						*		(00)	Ψ	1,702
Foreign currency-related economic hedges, net of tax of \$4		(8)	_		_			_		(8)
Spinoff of the Supply segment, net of tax of \$2		_	_					(3)		(3)
Other:								(5)		(3)
Settlement of foreign currency contracts, net of tax of (\$108)		202	_		_			_		202
Change in U.K. tax rate		37			_					37
Total Special Items		231	 _			-		(3)		228
Earnings from Ongoing Operations	\$	1,015	\$ 398	\$	338	\$		(77)	\$	1,674
				-		_			_	

							2015			
	R	U.K. egulated	KY	Regulated	PA I	Regulated	Co	rporate and Other	Discontinued Operations	Total
Net Income	\$	1,121	\$	326	\$	252	\$	(96)	\$ (921)	\$ 682
Less: Special Items (expense) benefit:								1>	()-1)	¢ 002
Foreign currency-related economic hedges, net of tax of (\$30)		55				_				55
Spinoff of the Supply segment:										55
Discontinued operations, net of tax of \$30		_		_				_	(921)	(921)
Transition and transaction costs, net of tax of \$6						_		(12)	()	(12)
Employee transitional services, net of tax of \$2		-		-		_		(5)		(12)
Separation benefits, net of tax of \$3						_		(5)	_	(5)
Other:										(0)
Change in U.K. tax rate		78		_		_		_	_	78
Settlement of certain income tax positions		18						_	_	18
WPD Midlands acquisition-related adjustment, net of tax of (\$1)		2							_	2
Certain income tax valuation allowances		-		(12)		_		_		(12)
LKE acquisition-related adjustment, net of tax of \$0				(5)		_			_	(5)
Total Special Items		153		(17)		_	_	(22)	(921)	(807)
Earnings from Ongoing Operations	\$	968	\$	343	\$	252	\$	(74)	\$ _	\$ 1,489

						2014				
	U.K. gulated	Re	KY gulated	Re	PA gulated		orporate d Other	Discont Opera		Total
Net Income	\$ 982	\$	312	\$	263	\$	(120)	\$	300	\$ 1,737
Less: Special Items (expense) benefit:										.,
Foreign currency-related economic hedges, net of tax of (\$68)	127		_		_				_	127
Spinoff of the Supply segment:										
Supply segment earnings, net of tax of (\$93)	-				_		_		307	307
Discontinued operations adjustments, net of tax of \$3, (\$3)							(5)		5	_
Change in tax valuation allowances			-				(46)		_	(46)
Transition and transaction costs, net of tax of \$3, \$7			_				(5)		(12)	(17)
Separation benefits, net of tax of \$6	-		-		_		(12)		_	(12)
	45									

Source: PPL CORP, 10-K, February 17, 2017
Powered by Morningstar[®] Document ResearchSM
The information contained herein may not be copied, adapted or distributed and is not warranted to be accurate, complete or timely. The user assumes all risks for any damages or losses arising from any use of this information,
except to the extent such damages or losses cannot be limited or excluded by applicable law Past financial performance is no quarantee of future results.

							2014					
	R	U.K. egulated	Re	KY gulated	R	PA egulated		orporate d Other		Discontinued Operations		Total
Other:												
Change in WPD line loss accrual, net of tax of \$13		(52)		-		-		_		_		(52)
Separation benefits, net of tax of \$1						(2)		_		_		(2)
Total Special Items		75		-		(2)		(68)	_	300	2.42	305
Dissynergies-spinoff of Supply segment expense (benefit):												
Indirect operation and maintenance, net of tax of (\$33)		-				_		47		_		47
Interest expense, net of tax of (\$20)		_						29				29
Depreciation, net of tax of (\$5)		_						7				7
Total dissynergies-spinoff of Supply segment		_						83		_	- 101	83
Earnings from Ongoing Operations	\$	907	\$	312	\$	265	\$	(135)	\$	-	\$	1,349

Margins

Management also utilizes the following non-GAAP financial measures as indicators of performance for its businesses.

- "U.K. Gross Margins" is a single financial performance measure of the electricity distribution operations of the U.K. Regulated segment. In calculating this measure, direct costs such as connection charges from National Grid, which owns and manages the electricity transmission network in England and Wales, and Ofgem license fees (recorded in "Other operation and maintenance" on the Statements of Income) are deducted from operating revenues, as they are costs passed through to customers. As a result, this measure represents the net revenues from the delivery of electricity across WPD's distribution network in the U.K. and directly related activities.
- "Kentucky Gross Margins" is a single financial performance measure of the electricity generation, transmission and distribution operations of the Kentucky Regulated segment, LKE, LG&E and KU, as well as the Kentucky Regulated segment's, LKE's and LG&E's distribution and sale of natural gas. In calculating this measure, fuel, energy purchases and certain variable costs of production (recorded in "Other operation and maintenance" on the Statements of Income) are deducted from operating revenues. In addition, certain other expenses, recorded in "Other operation and maintenance", "Depreciation" and "Taxes, other than income" on the Statements of Income, associated with approved cost recovery mechanisms are offset against the recovery of those expenses, which are included in operating revenues. These mechanisms allow for direct recovery of these expenses and, in some cases, returns on capital investments and performance incentives. As a result, this measure represents the net revenues from electricity and gas operations.
- "Pennsylvania Gross Margins" is a single financial performance measure of the electricity transmission and distribution operations of the Pennsylvania Regulated segment and PPL Electric. In calculating this measure, utility revenues and expenses associated with approved recovery mechanisms, including energy provided as a PLR, are offset with minimal impact on earnings. Costs associated with these mechanisms are recorded in "Energy purchases," "Other operation and maintenance," (which are primarily Act 129 and Universal Service program costs), and "Taxes, other than income," (which is primarily gross receipts tax) on the Statements of Income. This performance measure includes PLR energy purchases by PPL Electric from PPL EnergyPlus, which are reflected in "Energy purchases from affiliate" in the reconciliation tables. As a result of the June 2015 spinoff of PPL Energy Supply and the formation of Talen Energy, PPL EnergyPlus (renamed Talen Energy Marketing) is no longer an affiliate of PPL Electric. PPL Electric's purchases from Talen Energy Marketing subsequent to May 31, 2015 are reflected in "Energy Purchases" in the reconciliation tables. This measure represents the net revenues from the Pennsylvania Regulated segment's and PPL Electric's electricity delivery operations.

These measures are not intended to replace "Operating Income," which is determined in accordance with GAAP, as an indicator of overall operating performance. Other companies may use different measures to analyze and report their results of operations. Management believes these measures provide additional useful criteria to make investment decisions. These performance measures are used, in conjunction with other information, by senior management and PPL's Board of Directors to manage operations and analyze actual results compared with budget.

46

Source: PPL CORP, 10-K, February 17, 2017

Powered by Morningstar " Document Research SM

The information contained herein may not be copied, adapted or distributed and is not warranted to be accurate, complete or timely. The user assumes all risks for any damages or losses arising from any use of this information, except to the extent such damages or losses cannot be limited or excluded by applicable law. Past financial performance is no guarantee of future results.

Changes in Margins

he following table shows Margins by PPL's reportable segments and by component, as applicable, for the year ended December 31 as well as the changes between periods. The factors that gave rise to the changes are described following the table.

							Ch	ange	
	2016		2015		2014	20	16 vs. 2015	201	5 vs. 2014
\$	2,067	\$	2,243	\$	2,527	\$	(176)	s	(284)
							(238)		(174)
						\$	62	\$	(110)
S	887	\$	867	\$	833	\$	20	\$	34
	1,122		1,059		1,005		63		54
\$	2,009	\$	1,926	\$	1,838	\$	83	\$	88
\$	960	\$	842	S	837	S	118	s	5
	454		395		335	-		÷	60
\$	1,414	\$	1,237	\$	1,172	\$	177	\$	65
	\$	\$ 2,067 \$ 887 1,122 \$ 2,009 \$ 960 454	\$ 2,067 \$ \$ 2,067 \$ \$ 887 \$ \$ 1,122 \$ \$ 2,009 \$ \$ 2,009 \$ \$ 960 \$ 454 454	\$ 2,067 \$ 2,243 \$ 2,067 \$ 2,243 \$ 887 \$ 867 1,122 1,059 \$ 1,059 \$ 2,009 \$ 1,926 \$ 960 \$ 842 454 395	\$ 2,067 \$ 2,243 \$ \$ 887 \$ 867 \$ \$ 1,122 1,059 \$ \$ 2,009 \$ 1,926 \$ \$ 960 \$ 842 \$ \$ 960 \$ 842 \$	\$ 2,067 \$ 2,243 \$ 2,527 \$ 887 \$ 867 \$ 833 1,122 1,059 1,005 \$ 2,009 \$ 1,926 \$ 1,838 \$ 960 \$ 842 \$ 837 \$ 960 \$ 842 \$ 837 \$ 960 \$ 842 \$ 837 \$ 960 \$ 842 \$ 837 \$ 960 \$ 842 \$ 837 \$ 960 \$ 842 \$ 837 \$ 395 335 335	$\begin{array}{c ccccccccccccccccccccccccccccccccccc$	$\begin{array}{c c c c c c c c c c c c c c c c c c c $	$\begin{array}{c c c c c c c c c c c c c c c c c c c $

U.K. Gross Margins

1.K. Gross Margins, excluding the impact of changes in foreign currency exchange rates, increased in 2016 compared with 2015 primarily due to \$166 illion from the April 1, 2016 price increase, which includes \$39 million of the recovery of prior customer rebates, and \$21 million of other revenue ljustments in the first quarter of 2016, partially offset by \$89 million from the April 1, 2015 price decrease resulting from the commencement of RIIO-ED1 and \$36 million from lower volumes.

U.K. Gross Margins, excluding the impact of changes in foreign currency exchange rates, decreased in 2015 compared with 2014 primarily due to \$171 million from the April 1, 2015 price decrease resulting from the commencement of RIIO-ED1, partially offset by \$46 million from the April 1, 2014 price increase.

Kentucky Gross Margins

Kentucky Gross Margins increased in 2016 compared with 2015 primarily due to higher base rates of \$68 million (\$4 million at LG&E and \$64 million at KU) and returns on additional environmental capital investments of \$13 million at LG&E. The increases in base rates were the result of new rates approved by the KPSC effective July 1, 2015.

Kentucky Gross Margins increased in 2015 compared with 2014 primarily due to higher base rates of \$64 million (\$3 million at LG&E and \$61 million at KU) and returns on additional environmental capital investments of \$53 million (\$36 million at LG&E and \$17 million at KU). The increases in base rates were the result of new rates approved by the KPSC effective July 1, 2015. These increases were partially offset by lower sales volumes of \$28 million (\$5 million at LG&E and \$23 million at KU) driven by milder weather during the fourth quarter of 2015.

Pennsylvania Gross Margins

Distribution

Distribution margins increased in 2016 compared with 2015 primarily due to \$121 million of higher base rates, effective January 1, 2016 as a result of the 2015 rate case.

Powered by Morningstar * Document Research SM

enformation contained herein may not be copied, adapted or distributed and is not warranted to be accurate, complete or timely. The user assumes all risks for any damages or losses arising from any use of this information, sept to the extent such damages or losses cannot be limited or excluded by applicable law. Past financial performance is no guarantee of future results.

ristribution margins increased in 2015 compared with 2014 primarily due to returns on additional distribution improvement capital investments of \$17 illion partially offset by a \$12 million benefit recorded in the first quarter of 2014 as a result of a change in estimate of a regulatory liability.

Transmission

Transmission margins increased for both periods primarily due to returns on additional capital investments focused on replacing the aging infrastructure and improving reliability.

Reconciliation of Margins

The following tables contain the components from the Statement of Income that are included in the non-GAAP financial measures and a reconciliation to PPL's "Operating Income" for the years ended December 31.

			20	16			
	U.K. Gross Margins	Kentucky Gross Margins	G	PA ross rgins	(Other (a)	Operating Income (b)
Operating Revenues	\$ 2,165 (c)	\$ 3,141	\$	2,156	\$	55	\$ 7,517
Operating Expenses							
Fuel		791		_		_	791
Energy purchases		171		535		_	706
Other operation and maintenance	98	109		108		1,430	1,745
Depreciation	_	56		_		870	926
Taxes, other than income	-	5		99		197	301
Total Operating Expenses	 98	1,132	-	742		2,497	 4,469
Total	\$ 2,067	\$ 2,009	\$	1,414	\$	(2,442)	\$ 3,048

					2015				
U.K. Gross Margins			Gross		PA Gross Margins		Other (a)		Operating Income (b)
\$ 2,364	(c)	\$	3,115	\$	2,124	\$	66	\$	7,669
-			863				_		863
_			184		657		14		855
-			_		14		(14)		1112
121			100		114		1,603		1,938
—			38		_		845		883
_			4		102		193		299
 121			1,189		887		2,641		4,838
\$ 2,243	5	\$	1,926	\$	1,237	\$	(2,575)	\$	2,831
\$	Gross Margins \$ 2,364 	Gross Margins \$ 2,364 (c) 	Gross Margins N \$ 2,364 (c) \$ 	Gross Margins Gross Margins \$ 2,364 (c) \$ 3,115 - - 863 - 184 - - 121 100 - 38 - 4 121 1,189	Gross Margins Gross Margins \$ 2,364 (c) \$ 3,115 \$ - 863 - 184 - - 184 - - 38 - 38 - 4 121 1,189 -	U.K. Gross Margins Kentucky Gross Margins PA Gross Margins \$ 2,364 (c) \$ 3,115 \$ 2,124 - - 863 - - 184 657 - - 14 121 100 114 - 38 - - 4 102 121 1,189 887	U.K. Gross Margins Kentucky Gross Margins PA Gross Margins \$ 2,364 (c) \$ 3,115 \$ 2,124 \$ - 863 - - \$ - 184 657 - - 14 121 100 114 - - 38 - - 4 102 -	U.K. Gross Margins Kentucky Gross Margins PA Gross Margins Other (a) \$ 2,364 (c) \$ 3,115 \$ 2,124 \$ 66 - - 863 - - - 184 657 14 - - 14 (14) 121 100 114 1,603 - 38 - 845 - 4 102 193 121 1,189 887 2,641	U.K. Gross Margins Kentucky Gross Margins PA Gross Margins Other (a) \$ 2,364 (c) \$ 3,115 \$ 2,124 \$ 66 \$ - 863 - - - - 184 657 14 - - 14 (14) 121 100 114 1,603 - 38 - 845 - 4 102 193 121 1,189 887 2,641

					2014		
	ľ	U.K. Gross Margins		Kentucky Gross Margins	PA Gross Margins	Other (a)	Operating Income (b)
Operating Revenues	\$	2,638 (c) \$	3,168	\$ 2,044	\$ 2	\$ 7,852
Operating Expenses							
Fuel		_		965	_	-	965
Energy purchases				253	587	84	924
Energy purchases from affiliate		-		_	84	(84)	1.1.1.1.1.1.1.1
Other operation and maintenance		111		99	103	1,543	1,856
Depreciation		_		11	_	912	923
Taxes, other than income		-		2	98	217	317
Total Operating Expenses		111	_	1,330	 872	 2,672	 4,985
Total	\$	2,527	\$	1,838	\$ 1,172	\$ (2,670)	\$ 2,867

Source: PPL CORP, 10-K, February 17, 2017

Powered by Morningstar[™] Document ResearchSM mes all risks for any damages or losses arising from any use of this information, The information contained herein may not be copied, adapted or distributed and is not warranted to be accurate, complete or timely. The us except to the extent such damages or losses cannot be limited or excluded by applicable law. Past financial performance is no guarantee of

- (-) Represents amounts excluded from Margins.
-) As reported on the Statements of Income.
- 2016, 2015 and 2014 exclude \$42 million, \$46 million and \$48 million of ancillary activity revenues. 2014 also excludes \$65 million of revenue reductions related to adjustments to WPD's line loss accrual related to DPCR4, which is considered a special item.

2017 Outlook

(PPL)

Lower net income is projected in 2017 compared with 2016 primarily from a lower assumed GBP exchange rate in 2017 and 2016 tax benefits that are not expected to repeat in 2017. The following projections and factors underlying these projections (on an after-tax basis) are provided for PPL's segments and the Corporate and Other category and the related Registrants.

(PPL's U.K. Regulated Segment)

Lower net income is projected in 2017 compared with 2016 due to a lower assumed GBP exchange rate in 2017, lower incentive revenues, higher interest expense, higher depreciation expense and higher income taxes, partially offset by lower operation and maintenance expense, including pension expense.

(PPL's Kentucky Regulated Segment and LKE, LG&E and KU)

Slightly higher net income is projected in 2017 compared with 2016 primarily driven by electricity and gas base rate increases, partially offset by higher operation and maintenance expense and higher depreciation expense.

(PPL's Pennsylvania Regulated Segment and PPL Electric)

Relatively flat net income is projected in 2017 compared with 2016 primarily driven by higher transmission earnings and lower operation and maintenance expense, offset by higher depreciation expense, higher interest expense and higher income taxes.

(PPL's Corporate and Other Category)

Relatively flat costs are projected in 2017 compared with 2016.

(All Registrants)

amings in future periods are subject to various risks and uncertainties. See "Forward-Looking Information," "Item 1. Business," "Item 1A. Risk Factors," the ...st of this Item 7, and Notes 1, 6 and 13 to the Financial Statements (as applicable) for a discussion of the risks, uncertainties and factors that may impact future earnings.

Powered by Morningstar* Document Research

The information contained herein may not be copied, adapted or distributed and is not warranted to be accurate, complete or timely. The user assumes all risks for any damages or losses arising from any use of this information, except to the extent such damages or losses cannot be limited or excluded by anniciable law. Past financial performance is no quarantee of livium provide.

PPL Electric: Statement of Income Analysis, Earnings and Margins

__atement of Income Analysis

Net income for the years ended December 31 includes the following results.

				Change					
	 2016	2015	2014	201	6 vs. 2015	2015 vs. 2014			
Operating Revenues	\$ 2,156	\$ 2,124	\$ 2,044	\$	32	\$ 80			
Operating Expenses				-					
Operation									
Energy purchases	535	657	587		(122)	70			
Energy purchases from affiliate	_	14	84		(14)	(70)			
Other operation and maintenance	599	607	543		(8)	64			
Depreciation	253	214	185		39	29			
Taxes, other than income	105	94	107		11	(13)			
Total Operating Expenses	1,492	1,586	 1,506		(94)	80			
Other Income (Expense) - net	17	 8	 7		9	1			
Interest Expense	129	130	122		(1)	8			
Income Taxes	212	164	160		48	4			
Net Income	\$ 340	\$ 252	\$ 263	\$	88	\$ (11)			

Operating Revenues

The increase (decrease) in operating revenues was due to:

	2016	vs. 2015	2015	vs. 2014
Distribution Price (a)	\$	126	\$	22
vistribution volume		(9)		(4)
LR (b)		(135)		15
Transmission Formula Rate		59		60
Other		(9)		(13)
Total	\$	32	\$	80

(a) Distribution rate case effective January 1, 2016, resulted in increases of \$160 million for the year ended December 31, 2016.

(b) In 2016 compared with 2015 the decrease was primarily due to lower energy purchase prices as described below.

Energy Purchases

Energy purchases decreased \$122 million in 2016 compared with 2015 primarily due to lower PLR prices of \$124 million. Energy purchases increased \$70 million in 2015 compared with 2014 primarily due to higher PLR volumes of \$73 million.

Energy Purchases from Affiliate

Energy purchases from affiliate decreased by \$14 million in 2016 compared with 2015 and decreased \$70 million in 2015 compared with 2014 as a result of the June 1, 2015 PPL Energy Supply spinoff.

Other Operation and Maintenance

The increase (decrease) in other operation and maintenance was due to:

50

Powered by Morningstar * Document Research SM

The information contained herein may not be copied, adapted or distributed and is not warranted to be accurate, complete or timely. The user assumes all risks for any damages or losses arising from any use of this information, except to the extent such damages or losses cannot be limited or excluded by applicable law. Peet financial and complete or timely.

	2016	vs. 2015	2015 vs. 2014
et 129	\$	(15)	\$ 9
Universal service programs		3	6
Contractor-related expenses		7	7
Vegetation management		4	7
Payroll-related costs		(26)	2
Corporate service costs (a)		8	30
Storm costs		9	(11)
Bad debts		(4)	6
Environmental costs		(6)	5
Other		12	3
Total	\$	(8)	\$ 64

(a) The increase in 2015 compared with 2014 was due to higher corporate support costs charged to Electric Utilities primarily as a result of the spinoff of PPL Energy Supply.

Depreciation

Depreciation increased by \$39 million in 2016 compared with 2015, and by \$29 million in 2015 compared with 2014 primarily due to additional assets placed into service, related to the ongoing efforts to ensure the reliability of the delivery system and the replacement of aging infrastructure, net of retirements.

Taxes, Other Than Income

Taxes, other than income increased by \$11 million in 2016 compared with 2015 and decreased by \$13 million in 2015 compared with 2014 primarily due to the settlement, in 2015, of a 2011 gross receipts tax audit that resulted in the reversal of \$17 million of previously recognized reserves.

Income Taxes

The increase (decrease) in income taxes was due to:

	2016 vs. 201	5	2015	vs. 2014
Change in pre-tax income	\$	58	\$	1
Depreciation not normalized		(5)		2
Stock-based compensation (a)		(6)		
Other		1		1
Total	S	48	\$	4
		_		

(a) During 2016, PPL Electric recorded lower income tax expense related to the application of the new stock-based compensation accounting guidance. See Note 1 to the Financial Statements for additional information.

See Note 5 to the Financial Statements for additional information on income taxes.

Earnings

	2016	2015	2014
Net Income	\$ 340	\$ 252	\$ 263
Special item, gain (loss), after-tax	_		(2)

Earnings increased in 2016 compared with 2015 primarily due to higher base electricity rates for distribution effective January 1, 2016, and higher transmission margins from additional capital investments, partially offset by higher depreciation expense and the release of a gross receipts tax reserve in 2015.

Earnings decreased in 2015 compared with 2014 primarily due to higher other operation and maintenance expense and higher depreciation expense, partially offset by returns on additional transmission and distribution improvement capital investments and the release of a gross receipts tax reserve in 2015.

"he table below quantifies the changes in the components of Net Income between these periods, which reflect amounts classified as Pennsylvania Gross argins and an item that management considers special on separate lines within the table and not in their respective Statement of Income line items.

2010	6 vs. 2015	2015	vs. 2014
\$	177	\$	65
	2		(58)
	(39)		(29)
			18
	9		1
	1		(8)
	(48)		(2)
	_		2
\$	88	\$	(11)
	<u>2016</u> \$ 	2 (39) (14) 9 1 (48) 	\$ 177 \$ 2 (39) (14) 9 1 (48)

Margins

"Pennsylvania Gross Margins" is a non-GAAP financial performance measure that management utilizes as an indicator of the performance of its business. See PPL's "Results of Operations - Margins" for information on why management believes this measure is useful and for explanations of the underlying drivers of the changes between periods.

The following tables contain the components from the Statements of Income that are included in this non-GAAP financial measure and a reconciliation to "Operating Income."

		2016							2015		
	PA Gross Margins	Other (a)		Oper Incon	0		PA Gross Margins		Other (a)		Operating Income (b)
Operating Revenues	\$ 2,156	\$ _	\$		2,156	\$	2,124	\$		\$	2,124
Operating Expenses										-	-,
Energy purchases	535	1			535		657		_		657
Energy purchases from affiliate	_	_					14		_		14
Other operation and maintenance	108	491			599		114		493		607
Depreciation		253			253		_		214		214
Taxes, other than income	99	6			105		102		(8)		94
Total Operating Expenses	742	 750			1,492		887		699	-	1,586
Total	\$ 1,414	\$ (750)	\$		664	\$	1,237	\$	(699)	\$	538
			_			_		_		_	

				2014	
		PA Gross Iargins	0	ther (a)	Operating Income (b)
Operating Revenues	\$	2,044	\$		\$ 2,044
Operating Expenses					
Energy purchases		587			587
Energy purchases from affiliate		84			84
Other operation and maintenance		103		440	543
Depreciation				185	185
Taxes, other than income		98		9	107
Total Operating Expenses		872		634	 1,506
Total	\$	1,172	\$	(634)	\$ 538

(a) Represents amounts excluded from Margins.

(b) As reported on the Statements of Income.

The information contained herein may not be copied, adapted or distributed and is not warranted to be accurate, complete or timely. The user assumes all risks for any damages or losses arising from any use of this information, except to the extent such damages or losses cannot be limited or excluded by anolicable law. Past financial netformance is no quarantee of future mouth.

LKE: Statement of Income Analysis, Earnings and Margins

_atement of Income Analysis

Net income for the years ended December 31 includes the following results.

						Change				
	2016	2015		2014		2016 vs. 2015		2015 vs. 2014		
Operating Revenues	\$ 3,141	\$	3,115	\$	3,168	\$	26	\$ (53)		
Operating Expenses										
Operation										
Fuel	791		863		965		(72)	(102)		
Energy purchases	171		184		253		(13)	(69)		
Other operation and maintenance	804		837		815		(33)	22		
Depreciation	404		382		354		22	28		
Taxes, other than income	62		57		52		5	5		
Total Operating Expenses	2,232		2,323		2,439		(91)	(116)		
Other Income (Expense) - net	(9)		(8)		(9)		(1)	1		
Interest Expense	197		178		167		19	11		
Interest Expense with Affiliate	17		3				14	3		
Income Taxes	257		239		209		18	30		
Net Income	\$ 429	\$	364	\$	344	\$	65	\$ 20		

Operating Revenues

The increase (decrease) in operating revenues was due to:

2016 vs. 2015			2015 vs. 2014		
\$	68	\$	64		
	1		(85)		
	(81)		(113)		
	39		86		
	(1)		(5)		
\$	26	\$	(53)		
	<u>s</u>	\$ 68 1 (81) 39 (1)	\$ 68 \$ 1 (81) 39 (1)		

(a) Decreases due to lower recoveries of fuel and energy purchases due to lower commodity costs as described below.

Fuel

Fuel decreased \$72 million in 2016 compared with 2015 primarily due to a decrease in market prices for coal and natural gas.

Fuel decreased \$102 million in 2015 compared with 2014 due to a \$57 million decrease in volumes, driven by milder weather during the fourth quarter of 2015, and a \$45 million decrease in commodity costs as a result of a decrease in market prices for coal and natural gas.

Energy Purchases

Energy purchases decreased \$13 million in 2016 compared with 2015 primarily due to a \$9 million decrease in the market price of natural gas and a \$5 million decrease in natural gas volumes driven by milder weather during the first quarter of 2016.

Energy purchases decreased \$69 million in 2015 compared with 2014 primarily due to a \$38 million decrease in the market price for natural gas and a \$30 million decrease in natural gas volumes driven by milder weather during the fourth quarter of 2015.

53

Powered by Morningstar " Document Research SM

The information contained herein may not be copied, adapted or distributed and is not warranted to be accurate, complete or timely. The user assumes all risks for any damages or losses arising from any use of this information, except to the extent such damages or losses cannot be limited or excluded by applicable law. Past financial performance is no quarantee of future results

Other Operation and Maintenance

ie increase (decrease) in other operation and maintenance was due to:

	2016 vs. 201	2015 vs. 20	2015 vs. 2014		
Plant operations and maintenance (a)	\$ (1	9) \$	9		
Pension expense	()	2)	14		
Timing and scope of scheduled generation maintenance outages		5)	(1)		
Storm costs		3)	(7)		
Bad debts		1)	(6)		
Energy efficiency programs		5	(1)		
Other		2	14		
Total	\$ (3	3) \$	22		

(a) Includes a \$29 million reduction of costs in 2016 due to the retirement of Cane Run and Green River coal units partially offset by \$5 million of additional costs for Cane Run Unit 7 plant operations.

Interest Expense

Interest expense increased \$33 million in 2016 compared with 2015 and increased \$14 million in 2015 compared with 2014 primarily due the September 2015 issuance of \$550 million of incremental First Mortgage Bonds by LG&E and KU, higher interest rates on the September 2015 issuance of \$500 million of First Mortgage Bonds by LG&E and KU used to retire the same amount of First Mortgage Bonds in November 2015 and \$400 million of notes refinanced with an affiliate in November 2015.

Income Taxes

The increase (decrease) in income taxes was due to:

	2016 vs. 20	2016 vs. 2015		
Higher pre-tax book income	\$	32	\$	19
Certain income tax valuation allowances (a)		(12)		12
ther		(2)		(1)
. ətal	\$	18	\$	30

(a) Management considers this a special item. See PPL's "Results of Operations - Segment Earnings - Kentucky Regulated Segment" for details of this item.

See Note 5 to the Financial Statements for additional information on income taxes.

Earnings

	2016			2015		2014
Net Income	\$	429	\$	364	\$	344
Special items, gains (losses), after-tax		_		(12)		

Excluding special items, earnings increased in 2016 compared with 2015 primarily due to higher base electricity rates effective July 1, 2015, returns on additional environmental capital investments and lower other operation and maintenance expense partially offset by higher interest expense.

Excluding special items, earnings increased in 2015 compared with 2014 primarily due to higher base rates and returns on additional environmental capital investments partially offset by higher other operation and maintenance expense, income taxes, financing costs and lower sales volume. The increases in base rates were the result of new rates approved by the KPSC effective July 1, 2015. The change in sales volume was due to milder weather during the fourth quarter of 2015.

The table below quantifies the changes in the components of Net Income between these periods, which reflect amounts classified as Margins and an item that management considers special on separate lines and not in their respective Statement of

54

Powered by Morningstar * Document Research

Exercise of the information contained herein may not be copied, adapted or distributed and is not warranted to be accurate, complete or timely. The user assumes all risks for any damages or losses arising from any use of this information, except to the extent such damages or losses cannot be limited or excluded by applicable law. Past financial performance is no guarantee of future results.

-come line items.

	2016 vs. 2015	2015 vs. 2014
Margins	\$ 83	\$ 88
Other operation and maintenance	42	(21)
Depreciation	(4	
Taxes, other than income	(4	
Other Income (Expense)-net	(1	
Interest Expense	(33	
Income Taxes	(30	
Special items, after-tax (a)	12	(12)
Total	\$ 65	\$ 20

(a) See PPL's "Results of Operations - Segment Earnings - Kentucky Regulated Segment" for details of the special item.

Margins

"Margins" is a non-GAAP financial performance measure that management utilizes as an indicator of the performance of its business. See PPL's "Results of Operations - Margins" for an explanation of why management believes this measure is useful and the factors underlying changes between periods. Within PPL's discussion, LKE's Margins are referred to as "Kentucky Gross Margins."

The following tables contain the components from the Statements of Income that are included in this non-GAAP financial measure and a reconciliation to "Operating Income" for the periods ended December 31.

									2015		
_	Margins		Other (a)	Ор	erating Income (b)		Margins		Other (a)		Operating Income (b)
\$	3,141	\$	_	\$	3,141	\$	3,115	\$	-	\$	3,115
	791		_		791		863		_		863
	171		_		171		184		_		184
	109		695		804		100		737		837
	56		348		404		38		344		382
	5		57		62		4		53		57
	1,132		1,100		2,232	-	1,189		1,134		2,323
\$	2,009	\$	(1,100)	\$	909	\$	1,926	\$	(1,134)	\$	792
	\$	\$ 3,141 791 171 109 56 5 1,132	\$ 3,141 \$ 791 171 109 56 5 1,132	$\begin{array}{c ccccccccccccccccccccccccccccccccccc$							

		2014							
	Ν	Aargins		Other (a)		Operating Income (b)			
Operating Revenues	\$	3,168	\$	_	\$	3,168			
Operating Expenses									
Fuel		965				965			
Energy purchases		253				253			
Other operation and maintenance		99		716		815			
Depreciation		11		343		354			
Taxes, other than income		2		50		52			
Total Operating Expenses		1,330		1,109		2,439			
Total	\$	1,838	\$	(1,109)	\$	729			

(b) As reported on the Statements of Income.

Powered by information contained herein may not be copied, adapted or distributed and is not warranted to be accurate, complete or timely. The user assumes all risks for any damages or losses arising from any use of this information, except to the extent such damages or losses cannot be limited or excluded by applicable law. Past financial performance is no quarantee of future results.

LG&E: Statement of Income Analysis, Earnings and Margins

tatement of Income Analysis

Net income for the years ended December 31 includes the following results.

								Change				
		2016		2015		2014		vs. 2015	2015	vs. 2014		
Operating Revenues												
Retail and wholesale	\$	1,406	\$	1,407	\$	1,445	\$	(1)	\$	(38)		
Electric revenue from affiliate		24		37		88		(13)		(51)		
Total Operating Revenues		1,430		1,444		1,533		(14)	-	(89)		
Operating Expenses			-							(0))		
Operation												
Fuel		301		329		404		(28)		(75)		
Energy purchases		153		166		230		(13)		(64)		
Energy purchases from affiliates		14		20		14		(6)		6		
Other operation and maintenance		355		377		379		(22)		(2)		
Depreciation		170		162		157		8		5		
Taxes, other than income		32		28		25		4		3		
Total Operating Expenses		1,025	-	1,082		1,209		(57)		(127)		
Other Income (Expense) - net	1	(5)		(6)	_	(3)		1		(3)		
Interest Expense		71		57		49		14		8		
Income Taxes		126		114		103		12		11		
Net Income	S	203	\$	185	\$	169	\$	18	\$	16		

Operating Revenues

ie increase (decrease) in operating revenues was due to:

	2016	vs. 2015	2015 v	vs. 2014
Base rates	S	4	\$	3
Volumes		(8)		(81)
Fuel and other energy prices (a)		(36)		(51)
ECR		26		51
Other		_		(11)
Total	\$	(14)	\$	(89)

(a) Decreases due to lower recoveries of fuel and energy purchases due to lower commodity costs as described below.

Fuel

Fuel decreased \$28 million in 2016 compared with 2015 primarily due to a \$24 million decrease in commodity costs as a result of a decrease in market prices for coal and natural gas.

Fuel decreased \$75 million in 2015 compared with 2014 due to a \$65 million decrease in volumes, driven by milder weather during the fourth quarter of 2015, and a \$10 million decrease in commodity costs as a result of a decrease in market prices for coal and natural gas.

Energy Purchases

Energy purchases decreased \$13 million in 2016 compared with 2015 primarily due to a \$9 million decrease in the market price of natural gas and a \$5 million decrease in natural gas volumes driven by milder weather during the first quarter of 2016.

Energy purchases decreased \$64 million in 2015 compared with 2014 primarily due to a \$38 million decrease in the market price for natural gas and a \$30 million decrease in natural gas volumes driven by milder weather during the fourth quarter of 2015.

Powered by Morningstar" Document ResearchSM

The information contained herein may not be copied, adapted or distributed and is not warranted to be accurate, complete or timely. The user assumes all risks for any damages or losses arising from any use of this information, except to the extent such damages or losses cannot be limited or excluded by applicable law. Past financial performance is no guarantee of future results

ther Operation and Maintenance

The increase (decrease) in other operation and maintenance was due to:

2010	vs. 2015	2015 v	vs. 2014
\$	(21)	\$	(1)
			6
	3		(3)
	(2)		(4)
			(3)
	2		(1)
	2		4
\$	(22)	\$	(2)
	\$ <u></u> \$	2	\$ (21) \$ (6) 3 (2) 2 2 2

(a) Includes a \$23 million reduction of costs in 2016 due to the retirement of Cane Run coal units.

Interest Expense

Interest expense increased \$14 million in 2016 compared with 2015 and increased \$8 million in 2015 compared with 2014 primarily due to the issuance of \$300 million of incremental First Mortgage Bonds in September 2015 and higher interest rates on \$250 million of First Mortgage Bonds refinanced by LG&E.

Earnings

	1	2016	2015	2014
Net Income	\$	203	\$ 185	\$ 169
Special items, gains (losses), after-tax (a)				

(a) There are no items management considers special for the periods presented.

armings in 2016 compared with 2015 increased primarily due to returns on additional environmental capital investments and lower other operation and aintenance expense, partially offset by higher interest expense.

Earnings in 2015 compared with 2014 increased primarily due to returns on additional environmental capital investments partially offset by higher income taxes, financing costs and lower sales volume. The change in sales volume was due to milder weather during the fourth quarter of 2015.

The table below quantifies the changes in the components of Net Income between these periods, which reflect amounts classified as Margins on a separate line and not in their respective Statement of Income line items.

	2016	vs. 2015	2015 v	s. 2014
Margins	\$	20	\$	34
Other operation and maintenance		23		(3)
Depreciation		3		9
Taxes, other than income		(3)		(2)
Other Income (Expense) - net		1		(2)
Interest Expense		(14)		(8)
Income Taxes		(12)		(11)
Net Income	\$	18	\$	16

Margins

"Margins" is a non-GAAP financial performance measure that management utilizes as an indicator of the performance of its business. See PPL's "Results of Operations - Margins" for an explanation of why management believes this measure is useful and the underlying drivers of the changes between periods. Within PPL's discussion, LG&E's Margins are included in "Kentucky Gross Margins."

Source: PPL CORP, 10-K, February 17, 2017

The information contained herein may not be conied, adapted or distributed and is not warranted to be accurate, complete or timely. The user assumes all risks for any damages or losses arising from any use of this information, except to the extent such damages or losses cannot be limited or excluded by applicable law. Past financial performance is no guarantee of future results.

"he following tables contain the components from the Statements of Income that are included in this non-GAAP financial measure and a reconciliation to)perating Income" for the periods ended December 31.

2016					2015					
Margins		Other (a)		Operating Income (b)		Margins		Other (a)		Operating Income (b)
\$ 1,430	\$	_	\$	1,430	\$	1,444	\$		\$	1,444
										.,
301		—		301		329		_		329
167				167		186				186
43		312		355		42		335		377
29		141		170		18		144		162
3		29		32		2		26		28
 543		482		1,025		577	-	505		1,082
\$ 887	\$	(482)	\$	405	\$	867	\$	(505)	\$	362
6	301 167 43 29 3 543	\$ 1,430 \$ 301 167 43 29 3 3 543 543	Margins Other (a) \$ 1,430 \$ 301 - 167 - 43 312 29 141 3 29 543 482	Margins Other (a) \$ 1,430 \$ — \$ 301 — 167 — 167 — 43 312 29 141 3 29 141 3 29 543 482	Margins Other (a) Operating Income (b) \$ 1,430 \$ \$ 1,430 \$ 1,430 \$ \$ 1,430 301 301 167 167 43 312 355 29 141 170 3 29 32 543 482 1,025	Margins Other (a) Operating Income (b) \$ 1,430 \$ \$ 1,430 \$ 301 \$ 1,430 \$ 301 301 \$ 167 167 \$ 43 312 355 \$ 29 141 170 \$ 3 29 32 \$ 543 482 1,025 \$	$\begin{tabular}{ c c c c c c c c c c c c c c c c c c c$	$\begin{tabular}{ c c c c c c c c c c c c c c c c c c c$	$\begin{tabular}{ c c c c c c c c c c c c c c c c c c c$	$\begin{array}{c c c c c c c c c c c c c c c c c c c $

		2014	
	Margins	Other (a)	Operating Income (b)
Operating Revenues	\$ 1,533	\$ _	\$ 1,533
Operating Expenses			
Fuel	404		404
Energy purchases	244	_	244
Other operation and maintenance	47	332	379
Depreciation	4	153	157
Taxes, other than income	1	24	25
Total Operating Expenses	700	509	1,209
otal	\$ 833	\$ (509)	\$ 324

(a) Represents amounts excluded from Margins.

(b) As reported on the Statements of Income.

KU: Statement of Income Analysis, Earnings and Margins

Statement of Income Analysis

Net income for the years ended December 31 includes the following results.

								Ch	ange
			2016	2015	2	014	2016	vs. 2015	2015 vs. 2014
Operating Revenues									
Retail and wholesale		\$	1,735	\$ 1,708	\$	1,723	\$	27	\$ (15)
Electric revenue from affiliate			14	20		14		(6)	6
Total Operating Revenues			1,749	1,728		1,737		21	(9)
Operating Expenses							-		
Operation									
Fuel			490	534		561		(44)	(27)
Energy purchases			18	18		23		_	(5)
Energy purchases from affiliates			24	37		88		(13)	(51)
Other operation and maintenance			424	435		408		(11)	27
Depreciation			234	220		197		14	23
Taxes, other than income			30	29		27		1	2
Total Operating Expenses			1,220	 1,273		1,304	-	(53)	(31)
ther Income (Expense) - net			(5)	1		(1)	-	(6)	2
iterest Expense			96	82		77		14	5
Income Taxes			163	140		135		23	5
Net Income		\$	265	\$ 234	\$	220	\$	31	\$ 14
			58						

Source: PPL CORP, 10-K, February 17, 2017

The information contained herein may not be copied, adapted or distributed and is not warranted to be accurate, complete or timely. The user assumes all risks for any damages or losses arising from any use of this information, except to the extent such damages or losses cannot be limited or excluded by applicable law. Past financial performance is no surrantee of future results.

perating Revenue

The increase (decrease) in operating revenue was due to:

	2016 vs. 2015	2015 vs. 2014
Base rates	\$ 64	\$ 61
Volumes	(8) (28)
Fuel and other energy prices (a)	(47	
ECR	13	35
Other	(1	
Total	\$ 21	\$ (9)

(a) Decreases due to lower recoveries of fuel and energy purchases due to lower commodity costs as described below.

Fuel

Fuel decreased \$44 million in 2016 compared with 2015 primarily due to a \$46 million decrease in commodity costs as a result of a decrease in market prices for coal and natural gas.

Fuel decreased \$27 million in 2015 compared with 2014 due to a \$35 million decrease in commodity costs, as a result of a decrease in market prices for coal, partially offset by an \$8 million increase in natural gas volumes driven by Cane Run Unit 7 being placed in-service in June 2015.

Energy Purchases from Affiliate

Energy purchases from affiliate decreased \$13 million in 2016 compared with 2015 primarily due to decreased volumes driven by milder weather in the first quarter of 2016.

Energy purchases from affiliate decreased \$51 million in 2015 compared with 2014 primarily due to decreased volumes driven by Cane Run Unit 7 being placed in-service in June 2015.

ther Operation and Maintenance

. he increase (decrease) in other operation and maintenance was due to:

		2016	vs. 2015	2015 vs. 2014
Timing and scope of scheduled generation maintenance outages		\$	(8)	\$ 2
Pension expense			(8)	10
Plant operations and maintenance			2	10
Bad debts			(1)	(3)
Storm costs			(1)	(3)
Energy efficiency programs			3	_
Other			2	11
Total		S	(11)	\$ 27

Depreciation

Depreciation increased \$14 million in 2016 compared with 2015 and increased \$23 million in 2015 compared with 2014 primarily due to additional assets placed into service, net of retirements.

Income Taxes

Income taxes increased \$23 million in 2016 compared with 2015 and increased \$5 million in 2015 compared with 2014 primarily due to higher pre-tax income.

See Note 5 to the Financial Statements for additional information on income taxes.

arnings

	2016			2015		2014
Net Income	\$	265	S	234	S	220
Special items, gains (losses), after tax (a)					•	

(a) There are no items management considers special for the periods presented.

Earnings in 2016 compared with 2015 increased primarily due to higher base electricity rates effective July 1, 2015 and lower other operation and maintenance expense partially offset by higher interest expense.

Earnings in 2015 compared with 2014 increased primarily due to higher base rates and returns on additional environmental capital investments partially offset by higher other operation and maintenance expense, depreciation expense and lower sales volume. The increases in base rates were the result of new rates approved by the KPSC effective July 1, 2015. The change in sales volume was due to milder weather during the fourth quarter of 2015.

The table below quantifies the changes in the components of Net Income between these periods, which reflect amounts classified as Margins on separate line and not in their respective Statement of Income line items.

		2016 vs. 2015	2015 vs. 2014
Margins	5	63	\$ 54
Other operation and maintenance		19	(21)
Depreciation		(7)	(10)
Taxes, Other than income		(1)	(1)
Other Income (Expense) - net		(6)	(1)
Interest Expense		(14)	(5)
Income Taxes		(23)	(5)
Net Income	5	31	\$ 14

Margins

Aargins" is a non-GAAP financial performance measure that management utilizes as an indicator of the performance of its business. See PPL's "Results of perations - Margins" for an explanation of why management believes this measure is useful and the factors underlying changes between periods. Within 'L's discussion, KU's Margins are included in "Kentucky Gross Margins."

The following tables contain the components from the Statements of Income that are included in this non-GAAP financial measure and a reconciliation to "Operating Income."

		2016			2015	
	Margins	Other (a)	Operating Income (b)	Margins	Other (a)	Operating Income (b)
Operating Revenues	\$ 1,749	\$	\$ 1,749	\$ 1,728	\$	\$ 1,728
Operating Expenses						.,
Fuel	490	_	490	534	_	534
Energy purchases	42		42	55		55
Other operation and maintenance	66	358	424	58	377	435
Depreciation	27	207	234	20	200	220
Taxes, other than income	2	28	30	2	27	29
Total Operating Expenses	627	593	1,220	669	604	1,273
Total	\$ 1,122	\$ (593)	\$ 529	\$ 1,059	\$ (604)	\$ 455

60

The information contained herein may not be copied, adapted or distributed and is not warranted to be accurate, complete or timely. The user assumes all risks for any damages or losses arising from any use of this information, except to the extent such damages or losses cannot be limited or excluded by annlicable law. Past financial performance is no numerical efformance of littice and the extent such damages or losses cannot be limited or excluded by annlicable law. Past financial performance is no numerical efformance of littice and the extent such damages or losses arising from any use of this information,

				2014	
	N	largins	Ot	ther (a)	perating come (b)
Operating Revenues	\$	1,737	\$		\$ 1,737
Operating Expenses					1,151
Fuel		561			561
Energy purchases		111		_	111
Other operation and maintenance		52		356	408
Depreciation		7		190	197
Taxes, other than income		1		26	27
Total Operating Expenses		732	-	572	 1,304
Total	\$	1,005	\$	(572)	\$ 433

(a) Represents amounts excluded from Margins. (b)

As reported on the Statements of Income.

Financial Condition

The remainder of this Item 7 in this Form 10-K is presented on a combined basis, providing information, as applicable, for all Registrants.

Liquidity and Capital Resources

(All Registrants)

The Registrants' cash flows from operations and access to cost effective bank and capital markets are subject to risks and uncertainties. See "Item 1A. Risk Factors" for a discussion of risks and uncertainties that could affect the Registrants' cash flows.

The Registrants had the following at:

	PI	PL (a)	1	PPL Electric		LKE		LG&I	E		KU
ecember 31, 2016				-	-		-				
Cash and cash equivalents	\$	341	\$	13	\$	13	\$		5	S	7
Short-term debt		923		295		185			169	•	16
Notes payable with affiliates				_		163			-		_
December 31, 2015											
Cash and cash equivalents	\$	836	\$	47	\$	30	S		19	s	11
Short-term debt		916		_		265			142	9	48
Notes payable with affiliates				-		54			_		
December 31, 2014											
Cash and cash equivalents	\$	1,399	\$	214	\$	21	\$		10	\$	11
Short-term investments		120				_	Ψ		10	9	11
Short-term debt		836				575			264		236
Notes payables with affiliates				_		41					

At December 31, 2016, \$5 million of cash and cash equivalents were denominated in GBP. If these amounts would be remitted as dividends, PPL would not anticipate a material (a) incremental U.S. tax cost. Historically, dividends paid by foreign subsidiaries have been limited to distributions of the current year's earnings. See Note 5 to the Financial Statements for additional information on undistributed earnings of WPD.

(PPL)

The Statements of Cash Flows separately report the cash flows of the discontinued operations. The "Operating Activities", "Investing Activities" and "Financing Activities" sections below include only the cash flows of continuing operations.

Powered by Morningstar * Document Researchsm

(All Registrants)

et cash provided by (used in) operating, investing and financing activities for the years ended December 31 and the changes between periods were as follows.

		PPL	PPL Electric		LKE		LG&E		KU
2016									
Operating activities	\$	2,890	\$ 872	\$	1,027	\$	482	s	606
Investing activities		(2,918)	(1,130)		(790)		(439)		(349)
Financing activities		(439)	224		(254)		(57)		(261)
2015									
Operating activities	\$	2,272	\$ 602	\$	1,063	S	554	\$	608
Investing activities		(3,439)	(1,108)		(1,203)		(689)	9	(512)
Financing activities		482	339		149		144		(96)
2014									
Operating activities	\$	2,941	\$ 613	\$	999	\$	371	\$	566
Investing activities		(3,826)	(791)		(1,191)		(656)	4	(603)
Financing activities		262	367		178		287		27
2016 vs. 2015 Change									
Operating activities	S	618	\$ 270	\$	(36)	\$	(72)	\$	(2)
Investing activities		521	(22)		413		250		163
Financing activities		(921)	(115)		(403)		(201)		(165)
- 115 vs. 2014 Change									
perating activities	S	(669)	\$ (11)	S	64	\$	183	S	42
Investing activities		387	(317)		(12)		(33)	9	91
Financing activities		220	(28)		(29)		(143)		(123)

Operating Activities

The components of the change in cash provided by (used in) operating activities were as follows.

		PPL Electric			LKE			LG&E	KU		
2016 vs. 2015											
Change - Cash Provided (Used):											
Net income	S	299	\$	88	\$	65	S	18	S	31	
Non-cash components		195		40		66		20	•	(20)	
Working capital		47		101		(206)		(100)		(51)	
Defined benefit plan funding		72		33		(15)		(20)		(51)	
Other operating activities		5		8		54		10		37	
Total	S	618	\$	270	\$	(36)	\$	(72)	\$	(2)	
2015 vs. 2014											
Change - Cash Provided (Used):											
Net income	S	166	\$	(11)	S	20	S	16	S	14	
Non-cash components		(280)		181		(184)		21	Ψ	(52)	
Working capital		(341)		(148)		335		190		152	
Defined benefit plan funding		(115)		(10)		(25)		(13)		(16)	
Other operating activities		(99)		(23)		(82)		(31)		(56)	
¯otal	\$	(669)	\$	(11)	\$	64	\$	183	\$	42	
		62									

Source: PPL CORP, 10-K. February 17, 2017 Powered by Morningstar * Document Research⁵⁴⁴ The information contained herein may not be copied, adapted or distributed and is not warranted to be accurate, complete or timely. The user assumes all risks for any damages or losses arising from any use of this information, except to the extent such damages or losses cannot be limited or excluded by applicable law. Past financial performance is no quarantee of future results.

PL)

- PPL had a \$618 million increase in cash provided by operating activities from continuing operations in 2016 compared with 2015.
 - Net income improved by \$299 million between the periods. This included an additional \$195 million of net non-cash charges, including a \$132 million increase in deferred income taxes and \$96 million of lower unrealized gains on hedging activity (primarily due to the settlement of hedges in the third quarter of 2016) partially offset by a \$96 million increase in defined benefit plan income (primarily due to an increase in estimated returns on higher asset balances and lower interest costs due to a change in the discount rate for the U.K. pension plans).
 - The \$47 million increase in cash from changes in working capital was primarily due to an increase in taxes payable (due to timing of payments) and an increase in accounts payable (primarily due to timing of payments) partially offset by an increase in unbilled revenues (primarily due to favorable weather compared to December 2015), an increase in net regulatory assets/liabilities (due to timing of rate recovery mechanisms) and an increase in accounts receivable (primarily due to increased volumes and favorable weather in 2016).
 - Defined benefit plan funding was \$72 million lower in 2016.

PPL had a \$669 million decrease in cash from operating activities from continuing operations in 2015 compared with 2014.

- Net income improved by \$166 million between the periods, but included a decrease in net non-cash charges of \$280 million. These net non-cash charges included a \$238 million decrease in deferred income taxes and \$65 million of changes to the WPD line loss accrual. These decreases in noncash charges were partially offset by \$110 million of lower unrealized gains on hedging activities. The net \$114 million decrease from net income and non-cash adjustments between the periods was primarily due to lower margins from the U.K. Regulated segment, partially offset by higher margins from the Kentucky and Pennsylvania Regulated segments.
- The \$341 million decrease in cash from changes in working capital was primarily due to a decrease in taxes payable (primarily due to a decrease in current income tax expense in 2015) and a decrease in accounts payable (primarily due to timing of fuel purchases and payments and unfavorable weather in 2015) partially offset by a decrease in accounts receivable (primarily due to unfavorable weather in 2015).
- The \$99 million decrease in cash provided by other operating activities was primarily due to payments of \$101 million for the settlement in 2015 of forward starting interest rate swaps.

(PPL Electric)

PPL Electric had a \$270 million increase in cash provided by operating activities in 2016 compared with 2015.

- Net income improved by \$88 million between the periods. This included an additional \$40 million of net non-cash benefits primarily due to a \$39 million increase in depreciation expense (primarily due to the replacement of aging infrastructure and to ensure system reliability).
- The \$101 million increase in cash from changes in working capital was primarily due to an increase in accounts payable (primarily due to timing of payments), an increase in taxes payable (primarily due to timing of payments) and a decrease in prepayments (primarily due to higher tax payments in 2015) partially offset by an increase in net regulatory assets and liabilities (due to timing of rate recovery mechanisms), an increase in unbilled revenues (primarily due to higher volumes and favorable weather compared to December 2015) and an increase in accounts receivable.
- Pension funding was \$33 million lower in 2016.

PPL Electric had an \$11 million decrease in cash provided by operating activities in 2015 compared with 2014.

- Net income decreased by \$11 million between the periods and included an additional \$181 million of net non-cash charges primarily due to increases in deferred tax expense and depreciation.
- The \$148 million decrease in cash from changes in working capital was partially due to a decrease in taxes payable (primarily due an increase in current income tax benefits in 2015) and a decrease in accounts payable (primarily due to milder weather and lower energy prices in December 2015), partially offset by a decrease in accounts receivable (primarily due to improved collection performance).



Source: PPL CORP. 10-K. February 17, 2017

Powered by Morningstar* Document ResearchSM

beinformation contained herein may not be copied, adapted or distributed and is not warranted to be accurate, complete or timely. The user assumes all risks for any damages or losses arising from any use of this information, scept to the extent such damages or losses cannot be limited or excluded by applicable law. Past financial performance is no guarantee of future results.

Pension funding was \$10 million higher in 2015.

(LKE)

LKE had a \$36 million decrease in cash provided by operating activities in 2016 compared with 2015.

- Net income improved by \$65 million and included an increase of \$66 million of net non-cash charges primarily due to a \$55 million increase in deferred income taxes and a \$22 million increase in depreciation expense.
- The decrease in cash from changes in working capital was driven primarily by lower tax payments received from PPL for the use of prior year excess tax depreciation deductions. Other decreases in cash were related to accounts receivable and unbilled revenues due to more favorable weather in December 2016 compared to December 2015, and a decrease in taxes payable due to the timing of payments, partially offset by an increase in accounts payable due to the timing of fuel purchases and payments.
- Defined benefit plan funding was \$15 million higher in 2016.
- The increase in cash from LKE's other operating activities was driven primarily by lower payments for the settlement of interest rate swaps, partially offset by an increase in ARO expenditures.

LKE had a \$64 million increase in cash provided by operating activities in 2015 compared with 2014.

- LKE's non-cash components of net income included a \$213 million decrease in deferred income taxes, partially offset by a \$28 million increase in depreciation due to additional assets in service in 2015. Deferred income taxes were lower in 2015 as a large portion of the effect of accelerated tax depreciation did not result in cash as a result of the Federal net operating losses.
- The increase in cash from changes in working capital was driven primarily by a decrease in income tax receivable as a result of receiving payment from PPL in 2015 for the use of excess tax depreciation deductions in 2014, decreases in accounts receivable and unbilled revenues due to milder weather in December 2015, a decrease in coal inventory as a result of plant retirements, and a decrease in natural gas stored underground due to lower gas prices in 2015, partially offset by a decrease in accounts payable due to the timing of fuel purchases and payments.
- The decrease in cash from LKE's other operating activities was driven primarily by \$88 million in payments for the settlement of interest rate swaps.

(LG&E)

3&E had a \$72 million decrease in cash provided by operating activities in 2016 compared with 2015.

- Net income improved by \$18 million and included an increase of \$20 million of net non-cash charges primarily due to a \$21 million increase in deferred income taxes.
- The decrease in cash from changes in working capital was driven primarily by lower tax payments received from LKE for the use of prior year excess • tax depreciation deductions. Other decreases in cash were related to accounts receivable and unbilled revenues due to more favorable weather in December 2016 compared to December 2015, and an increase in accounts receivable from affiliates due to higher intercompany settlements associated with energy sales and inventory, partially offset by an increase in accounts payable due to the timing of fuel purchases and payments.
- Defined benefit plan funding was \$20 million higher in 2016. .
- The increase in cash from LG&E's other operating activities was driven primarily by lower payments for the settlement of interest rate swaps, partially offset by an increase in ARO expenditures.

LG&E had a \$183 million increase in cash provided by operating activities in 2015 compared with 2014.

- LG&E's non-cash components of net income included an \$8 million increase in deferred income taxes and a \$5 million increase in depreciation due to additional assets in service in 2015.
- The increase in cash from changes in working capital was driven primarily by a decrease in income tax receivable as a result of receiving payment from LKE in 2015 for the use of excess tax depreciation deductions in 2014, a decrease in accounts receivable from affiliates due to lower fuel costs for jointly owned units compared to an increase in the prior

64

teriformation contained herein may not be copied, adapted or distributed and is not warranted to be accurate, complete or timely. The user assumes all risks for any damages or losses arising from any use of this information, copied to the extent such damages or losses cannot be limited or excluded by applicable law. Past financial performance is no guarantee of future results.

year, a decrease in accounts receivable due to milder weather in December 2015 compared to an increase in the prior year, a decrease in coal inventory as a result of the retirement of Cane Run coal units, and a decrease in natural gas stored underground due to lower gas prices in 2015, partially offset by a decrease in accounts payable due to the timing of fuel purchases and payments compared to an increase in the prior year.

The decrease in cash from LG&E's other operating activities was driven primarily by \$44 million in payments for the settlement of interest rate swaps

(KU)

KU had a \$2 million decrease in cash provided by operating activities in 2016 compared with 2015.

- Net income improved by \$31 million and included a decrease of \$20 million of net non-cash charges primarily due to a \$34 million decrease in deferred income taxes, partially offset by a \$14 million increase in depreciation expense.
- The decrease in cash from changes in working capital was driven primarily by lower tax payments received from LKE for the use of prior year excess . tax depreciation deductions. Other decreases in cash were related to accounts receivable and unbilled revenues due to more favorable weather in December 2016 compared to December 2015, partially offset by an increase in accounts payable to affiliates due to higher intercompany settlements associated with energy purchases and inventory, and an increase in taxes payable due to the timing of payments.
- The increase in cash from KU's other operating activities was driven primarily by lower payments for the settlement of interest rate swaps, partially offset by an increase in ARO expenditures.

KU had a \$42 million increase in cash provided by operating activities in 2015 compared with 2014.

- KU's non-cash components of net income included a \$64 million decrease in deferred income taxes, partially offset by a \$23 million increase in depreciation due to additional assets in service in 2015. Deferred income taxes were lower in 2015 as a large portion of the effect of accelerated tax depreciation did not result in cash as a result of the Federal net operating losses.
- The increase in cash from changes in working capital was driven primarily by a decrease in income tax receivable as a result of receiving payment from LKE in 2015 for the use of excess tax depreciation deductions in 2014, a decrease in coal inventory as a result of the retirement of Green River coal units, and decreases in accounts receivable and unbilled revenues due to milder weather in December 2015, partially offset by a decrease in accounts payable to affiliates compared to an increase in the prior year due to lower fuel costs for jointly owned units and a decrease in accounts payable due to the timing of fuel purchases and payments.
- The decrease in cash from KU's other operating activities was driven primarily by \$44 million in payments for the settlement of interest rate swaps.

nvesting Activities

(All Registrants)

The components of the change in cash provided by (used in) investing activities were as follows.

 PPL		PPL Electric		LKE		LG&E		KU
\$ 613	\$	(28)	\$	419	S	250	\$	169
(134)		_		_			4	
42		6		(6)				(6)
\$ 521	\$	(22)	\$	413	\$	250	\$	163
S S	\$ 613 (134) 42	\$ 613 \$ (134) 42	PPL Electric \$ 613 \$ (28) (134) - 42 6 -	PPL Electric \$ 613 \$ (28) (134) - 42 6	PPL Electric LKE \$ 613 \$ (28) \$ 419 (134) 42 6 (6) (6)	PPL Electric LKE \$ 613 \$ (28) \$ 419 \$ (134)	PPL Electric LKE LG&E \$ 613 \$ (28) \$ 419 \$ 250 (134) - - - - - - 42 6 (6) - - - -	PPL Electric LKE LG&E \$ 613 \$ (28) \$ 419 \$ 250 \$ (134) - - - - - - - 42 6 (6) - - - - -



Source: PPL CORP, 10-K, February 17, 2017

The information contained herein may not be copied, adapted or distributed and is not warranted to be accurate, complete or timely. The user assumes all risks for any damages or losses arising from any use of this information, except to the extent such damages or losses cannot be limited or excluded by applicable law. Past financial performance is no quarantee of future results.

2015 vs. 2014		PPL	 PPL Electric	 LKE		LG&E		KU
Change - Cash Provided (Used):								
Expenditures for PP&E	S	141	\$ (166)	\$ 52	s	(33)	S	85
Notes receivable with affiliates activity, net		_	(150)	(70)	÷	(55)	9	65
Restricted cash and cash equivalent activity		(11)		(/0)		_		_
Investment activity, net		256	_			_		
Other investing activities		1	(1)	6		_		-
Total	\$	387	\$ (317)	\$ 	\$	(33)	\$	91

(PPL)

For PPL, in 2016 compared with 2015, lower project expenditures at WPD, LG&E and KU were partially offset by higher project expenditures at PPL Electric. The decrease in expenditures for WPD was primarily due to a decrease in expenditures to enhance system reliability and a decrease in foreign currency exchange rates. The decrease in expenditures for LG&E was primarily driven by the completion of the environmental air projects at LG&E's Mill Creek Plant. The decrease in expenditures for KU was primarily driven by the completion of the environmental air projects at KU's Ghent plant and the CCR project at KU's E.W. Brown plant. The increase in expenditures for PPL Electric was primarily due to the Northern Lehigh and Greater Scranton transmission reliability projects and other various transmission and distribution projects, partially offset by the completion of the Northeast Pocono reliability project and Susquehanna-Roseland transmission project.

The change in "Investment activity, net" for 2016 compared with 2015 resulted from PPL receiving \$136 million during 2015 for the sale of short-term investments

For PPL, in 2015 compared with 2014, lower project expenditures at WPD and KU were partially offset by higher project expenditures at PPL Electric and LG&E. The decrease in expenditures for WPD was primarily due to a decrease in expenditures to enhance system reliability associated with the end of the DPCR5 price control period and changes in foreign currency exchange rates. The decrease in expenditures for KU was related to lower expenditures for the construction of Cane Run Unit 7 which was put into commercial operation in June 2015, and lower expenditures for environmental air projects and CCR projects at KU's Ghent and E.W. Brown plants. The increase in expenditures for PPL Electric was primarily due to the Northeast Pocono reliability project, smart grid projects and other various projects, partially offset by the completion of the Susquehanna-Roseland transmission project. The increase in

penditures for LG&E was primarily due to environmental air projects at LG&E's Mill Creek plant, partially offset by lower expenditures for the Instruction of Cane Run Unit 7.

The change in "Investment activity, net" for 2015 compared with 2014 resulted from PPL receiving \$136 million during 2015 for the sale of short-term investments and paying \$120 million during 2014 for the purchase of short-term investments.

(PPL Electric)

For PPL Electric, in 2016 compared with 2015, the increase in expenditures was primarily due to the Northern Lehigh and Greater Scranton transmission reliability projects and other various transmission and distribution projects, which was partially offset by the completion of the Northeast Pocono reliability project and the Susquehanna-Roseland transmission project.

For PPL Electric, in 2015 compared with 2014, the increase in expenditures was primarily due to the Northeast Pocono reliability project, smart grid projects and other various projects, partially offset by the completion of the Susquehanna-Roseland transmission project.

The changes in "Notes receivable with affiliates activity, net" resulted from proceeds of \$150 million received in 2014 from repayments on a note extended in 2013.

(LKE)

For LKE, in 2016 compared with 2015, cash used in investing activities decreased primarily due to lower PP&E expenditures. The decrease in expenditures for LG&E was primarily driven by completion of the environmental air projects at LG&E's Mill Creek plant. The decrease in expenditures for KU was primarily driven by completion of the environmental air projects at KU's Ghent plant and the CCR project at KU's E.W. Brown plant.

66

he information contained herein may not be copied, adapted or distributed and is not warranted to be accurate, complete or timely. The user assumes all risks for any damages or losses arising from any use of this information, repet to the extent such damages or losses cannot be limited or excluded by applicable law. Past financial performance is no guarantee of future repetite.

For LKE, in 2015 compared with 2014, cash used in investing activities increased as a result of receiving payment from PPL in 2014 for the notes receivable sued in 2013, partially offset by lower PP&E expenditures. An increase in expenditures for LG&E was primarily due to higher expenditures for vironmental air projects at the Mill Creek plant, partially offset by lower expenditures for the construction of Cane Run Unit 7. A decrease in expenditures for KU was primarily due to lower expenditures for the construction of Cane Run Unit 7 which was put into commercial operation in June 2015, and lower expenditures for environmental air projects and CCR projects at the Ghent and the E.W. Brown plants.

(LG&E)

For LG&E, in 2016 compared with 2015, cash used in investing activities decreased due to lower PP&E expenditures driven by completion of the environmental air projects at the Mill Creek plant.

For LG&E, in 2015 compared with 2014, cash used in investing activities increased primarily due to higher expenditures for environmental air projects at the Mill Creek plant, partially offset by lower expenditures for the construction of Cane Run Unit 7 which was put into commercial operation in June 2015.

(KU)

For KU, in 2016 compared with 2015, cash used in investing activities decreased primarily due to lower PP&E expenditures driven by completion of the environmental air projects at the Ghent plant and the CCR project at the E.W. Brown plant.

For KU, in 2015 compared with 2014, cash used in investing activities decreased primarily due to lower expenditures for the construction of Cane Run Unit 7 which was put into commercial operation in June 2015, and lower expenditures for environmental air projects and CCR projects at the Ghent and the E.W. Brown plants.

(All Registrants)

See "Forecasted Uses of Cash" for detail regarding projected capital expenditures for the years 2016 through 2020.

Financing Activities

(All Registrants)

The components of the change in cash provided by (used in) financing activities were as follows.

	PPL	PPL Electric	LKE	LG&E	KU
2016 vs. 2015					
Change - Cash Provided (Used):					
Debt issuance/retirement, net	\$ (824)	\$ (248)	\$ (175)	\$ (325)	\$ (250)
Debt issuance/retirement, affiliate		_	(400)		
Stock issuances/redemptions, net	(59)	-	_	_	_
Dividends	(26)	(107)		(9)	(95)
Capital contributions/distributions, net		(55)	(161)	(19)	20
Changes in net short-term debt (a)	(65)	295	326	149	156
Other financing activities	53		7	3	4
Total	\$ (921)	\$ (115)	\$ (403)	\$ (201)	\$ (165)
	PPL	PPL Electric	LKE	LG&E	ĸu
2015 vs. 2014				LGQL	KU
Change - Cash Provided (Used):					
Debt issuance/retirement, net	\$ 1,177	\$ (38)	\$ 150	\$ 300	\$ 250
Debt issuance/retirement, affiliate		_	400		_
Stock issuances/redemptions, net	(871)	_			
Dividends	(37)	(23)		(7)	(5)
Capital contributions/distributions, net		12	94	(67)	(91)
Changes in net short-term debt (a)	(53)	20	(668)	(366)	(274)
Other financing activities	4	1	(5)	(3)	(3)
Total	\$ 220	\$ (28)	\$ (29)	\$ (143)	\$ (123)
	67				

Source: PPL CORP, 10-K, February 17, 2017

Powered by Morningstar * Document Research St

The information contained herein may not be copied, adapted or distributed and is not warranted to be accurate, complete or timely. The user assumes all risks for any damages or losses arising from any use of this information, except to the extent such damages or losses cannot be limited or excluded by applicable law. Past financial performance is no nuarantee of future results.

) Includes net increase (decrease) in notes payable with affiliates.

(PPL)

For PPL, in 2016 compared with 2015, \$921 million less cash from financing activities was required primarily due to improvements in cash from operations of \$618 million.

For PPL, in 2015 compared with 2014, \$220 million additional cash from financing activities was required including the WPD, LG&E and KU long-term debt issuances in 2015, partially offset by lower common stock issuances in 2015.

(PPL Electric)

For PPL Electric, in 2016 compared with 2015, \$115 million less cash from financing activities was required to support its significant capital expenditure program primarily due to improvements in cash from operations of \$270 million.

For PPL Electric, in 2015 compared with 2014, \$28 million less cash from financing activities was required primarily due to the use of cash on hand which helped support the significant capital expenditure program.

(LKE)

For LKE, in 2016 compared with 2015, cash provided by financing activities decreased primarily as a result of a decrease in cash required to fund capital and general corporate expenditures.

For LKE, in 2015 compared with 2014, cash provided by financing activities decreased as a result of the repayment of short-term debt, partially offset by the \$550 million of additional long-term debt issued by LG&E and KU in 2015 and lower distributions to PPL.

(LG&E)

For LG&E, in 2016 compared with 2015, cash provided by financing activities decreased primarily as a result of a decrease in cash required to fund capital and general corporate expenditures.

For LG&E, in 2015 compared with 2014, cash provided by financing activities decreased as a result of the repayment of short-term debt and lower capital ontributions from LKE, partially offset by the \$300 million of additional long-term debt issued in 2015.

(KU)

For KU, in 2016 compared with 2015, cash provided by financing activities decreased primarily as a result of a decrease in cash required to fund capital and general corporate expenditures.

For KU, in 2015 compared with 2014, cash provided by financing activities decreased as a result of the repayment of short-term debt and lower capital contributions from LKE, partially offset by the \$250 million of additional long-term debt issued in 2015.

(All Registrants)

See "Long-term Debt and Equity Securities" below for additional information on current year activity. See "Forecasted Sources of Cash" for a discussion of the Registrants' plans to issue debt and equity securities, as well as a discussion of credit facility capacity available to the Registrants. Also see "Forecasted Uses of Cash" for a discussion of PPL's plans to pay dividends on common securities in the future, as well as the Registrants' maturities of long-term debt.

Long-term Debt and Equity Securities

Long-term debt and equity securities activity for 2016 included:

68

The information contained herein may not be copied, adapted or distributed and is not warranted to be accurate, complete or timely. The user assumes all risks for any damages or losses arising from any use of this information, except to the extent such damages or losses cannot be limited or excluded by applicable law. Past financial performance is no guarantee of future performance is no guarantee of future performance.

		Debt						
Cash Flow Impact:	Issuances (a)	Retirements		Issuances			
PPL	\$ 1,3	42 \$	930	s	144			
PPL Electric		24	224	Ψ	144			
LKE	2	21	246					
LG&E	1	25	150					
KU		96	96					

(a) Issuances are net of pricing discounts, where applicable, and exclude the impact of debt issuance costs.

See Note 7 to the Financial Statements for additional information about long-term debt.

ATM Program (PPL)

During 2016, PPL issued 710 thousand shares of common stock under the program at an average price of \$35.23 per share, receiving net proceeds of \$25 million. See Note 7 to the Financial Statements for additional information about the ATM Program.

Forecasted Sources of Cash

(All Registrants)

The Registrants expect to continue to have adequate liquidity available from operating cash flows, cash and cash equivalents, credit facilities and commercial paper issuances. Additionally, subject to market conditions, the Registrants and their subsidiaries may access the capital markets, and PPL Electric, LKE, LG&E and KU anticipate receiving equity contributions from their parent or member in 2017.

Credit Facilities

The Registrants maintain credit facilities to enhance liquidity, provide credit support and provide a backstop to commercial paper programs. Amounts borrowed under these credit facilities are reflected in "Short-term debt" on the Balance Sheets. At December 31, 2016, the total committed borrowing capacity nder credit facilities and the use of this borrowing capacity were:

_xternal

PPL Capital Funding Credit Facilities		Committed Capacity	Bor	rowed	Co	etters of Credit and mmercial Paper Issued		Unused Capacity
PPL Capital Funding Credit Facilities	\$	1,400	\$	_	\$	37	\$	1,363
PPL Electric Credit Facility		650		-		296		354
LKE Credit Facility		75						75
LG&E Credit Facility		500				169		331
KU Credit Facilities		598				214		384
Total LKE Consolidated		1,173		_		383		790
Total U.S. Credit Facilities (a) (b) (c)	\$	3,223	\$	_	\$	716	\$	2,507
Total U.K. Credit Facilities (c) (d) (e)	£	1,055	£	279	£	_	£	775

(a) The syndicated credit facilities, as well as KU's letter of credit facility, each contain a financial covenant requiring debt to total capitalization not to exceed 70% for PPL Capital Funding, PPL Electric, LKE, LG&E and KU, as calculated in accordance with the facility, and other customary covenants. (b)

The commitments under the domestic credit facilities are provided by a diverse bank group, with no one bank and its affiliates providing an aggregate commitment of more than the following percentages of the total committed capacity: PPL - 10%, PPL Electric 7%, LKE - 21%, LG&E - 7% and KU - 37% (c)

Each company pays customary fees under its respective syndicated credit facility, as does KU under its letter of credit facility, and borrowings generally bear interest at LIBORbased rates plus an applicable margin.

The facilities contain financial covenants to maintain an interest coverage ratio of not less than 3.0 times consolidated earnings before income taxes, depreciation and amortization and total net debt not in excess of 85% of its RAV, calculated in accordance with the credit facility.

Source: PPL CORP, 10-K, February 17, 2017

The information contained herein may not be copied, adapted or distributed and is not warranted to be accurate, complete or timely. The user assumes all risks for any damages or losses arising from any use of this information, except to the extent such damages or losses cannot be limited or excluded by applicable law. Past financial performance is no nurrantee of future results.

(~) The amounts borrowed at December 31, 2016, include a USD-denominated borrowing of \$200 million and GBP-denominated borrowings of £119 million, which equated to \$148 million. The unused capacity reflects the USD-denominated amount borrowed in GBP of £161 million as of the date borrowed. At December 31, 2016, the USD equivalent of unused capacity under the U.K. committed credit facilities was \$969 million.

The commitments under the U.K.'s credit facilities are provided by a diverse bank group with no one bank providing more than 13% of the total committed capacity.

In addition to the financial covenants noted in the table above, the credit agreements governing the above credit facilities contain various other covenants. Failure to comply with the covenants after applicable grace periods could result in acceleration of repayment of borrowings and/or termination of the agreements. The Registrants monitor compliance with the covenants on a regular basis. At December 31, 2016, the Registrants were in compliance with these covenants. At this time, the Registrants believe that these covenants and other borrowing conditions will not limit access to these funding sources.

See Note 7 to the Financial Statements for further discussion of the Registrants' credit facilities.

Intercompany (LKE, LG&E and KU)

	mitted bacity	Bo	rrowed	her Used apacity	Unused Capacity
LKE Credit Facility	\$ 225	\$	163	\$ 	\$ 62
LG&E Money Pool (a)	500			169	331
KU Money Pool (a)	500		-	16	484

(a) LG&E and KU participate in an intercompany agreement whereby LKE, LG&E and/or KU make available funds up to \$500 million at an interest rate based on a market index of commercial paper issues. However, the FERC has authorized a maximum aggregate short-term debt limit for each utility at \$500 million from all covered sources.

Commercial Paper (All Registrants)

PPL, PPL Electric, LG&E and KU maintain commercial paper programs to provide an additional financing source to fund short-term liquidity needs, as necessary. Commercial paper issuances, included in "Short-term debt" on the Balance Sheets, are supported by the respective Registrant's Syndicated Credit Facility. The following commercial paper programs were in place at:

		December 31, 2016									
21. Capital Funding	Capacity	Commercial Paper Issuances	Unused Capacity								
PL Capital Funding	\$ 1,000	\$ 20	\$ 980								
PPL Electric	400	295	105								
LG&E	350	169	181								
KU	350	16	334								
Total LKE	700	185	515								
Total PPL	\$ 2,100	\$ 500	\$ 1,600								

In January 2017, PPL Electric's commercial paper program capacity was increased to \$650 million.

See Note 7 to the Financial Statements for further discussion of the Registrants' commercial paper programs.

Long-term Debt and Equity Securities

(PPL)

PPL and its subsidiaries are currently authorized to incur, subject to market conditions, up to approximately \$3.4 billion of long-term indebtedness in 2017, the proceeds of which would be used to fund capital expenditures and for general corporate purposes.

PPL plans to issue, subject to market conditions, up to \$350 million of common stock in 2017.

70

The information contained herein may not be copied, adapted or distributed and is not warranted to be accurate, complete or timely. The user assumes all risks for any damages or losses arising from any use of this information, except to the extent such damages or losses cannot be limited or excluded by applicable law. Past financial performance is no quarantee of future results

"PL Electric)

³L Electric is currently authorized to incur, subject to market conditions, up to approximately \$500 million of long-term indebtedness in 2017, the proceeds of which would be used to fund capital expenditures and for general corporate purposes. PPL Electric currently plans to remarket, subject to market conditions, \$224 million of its bonds with put dates in 2017.

(LKE, LG&E and KU)

LG&E is currently authorized to incur, subject to market conditions and regulatory approvals, up to approximately \$400 million of long-term indebtedness in 2017, the proceeds of which would be used to fund capital expenditures and for general corporate purposes. LG&E currently plans to remarket, subject to market conditions, \$194 million of its bonds with put dates in 2017.

KU is currently authorized to incur, subject to market conditions and regulatory approvals, up to approximately \$100 million of long-term indebtedness in 2017, the proceeds of which would be used to fund capital expenditures.

Contributions from Parent/Member (PPL Electric, LKE, LG&E and KU)

From time to time, LKE's member or the parents of PPL Electric, LG&E and KU make capital contributions to subsidiaries. The proceeds from these contributions are used to fund capital expenditures and for other general corporate purposes and, in the case of LKE, to make contributions to its subsidiaries.

Forecasted Uses of Cash

(All Registrants)

In addition to expenditures required for normal operating activities, such as purchased power, payroll, fuel and taxes, the Registrants currently expect to incur future cash outflows for capital expenditures, various contractual obligations, payment of dividends on its common stock, distributions by LKE to its member, and possibly the purchase or redemption of a portion of debt securities.

Capital Expenditures

The table below shows the Registrants' current capital expenditure projections for the years 2017 through 2021. Expenditures for the domestic regulated utilities are expected to be recovered through rates, pending regulatory approval.

			_				Р	rojected				
PPL		Total		2017		2018		2019		2020		2021
Construction expenditures (a) (b)												
Generating facilities	S	862	\$	220	\$	212	\$	195	\$	97	\$	138
Distribution facilities		8,849		1,855	Ŷ	1,743	4	1,761	φ	1,732	9	1,758
Transmission facilities		4,077		900		881		875		859		562
Environmental		1,435		329		438		210		220		238
Other		664		137		215		189		66		57
Total Capital Expenditures	\$	15,887	\$	3,441	\$	3,489	\$	3,230	\$	2,974	\$	2,753
PPL Electric (a) (b)												
Distribution facilities	\$	1,908	\$	434	\$	389	\$	390	\$	348	\$	347
Transmission facilities		3,283		768		737		675		704	÷	399
Total Capital Expenditures	\$	5,191	\$	1,202	\$	1,126	\$	1,065	\$	1,052	\$	746

The information contained herein may not be copied, adapted or distributed and is not warranted to be accurate, complete or timely. The user assumes all risks for any damages or losses arising from any use of this information, except to the extent such damages or losses cannot be limited or excluded by applicable law. Past financial performance is no quarantee of future results

						F	rojected				
		Total	 2017	2018			2019		2020		2021
LKE (b)											
Generating facilities	\$	862	\$ 220	S	212	\$	195	S	97	\$	138
Distribution facilities		1,652	297		339	9	348	U.	325	9	343
Transmission facilities		795	132		144		200		156		163
Environmental		1,435	329		438		210		220		238
Other		636	129		209		184		61		53
Total Capital Expenditures	\$	5,380	\$ 1,107	\$	1,342	\$	1,137	\$	859	\$	935
LG&E (b)											
Generating facilities	S	422	\$ 138	\$	104	\$	81	s	36	\$	63
Distribution facilities		1,090	188		223		228		216	9	235
Transmission facilities		222	24		32		74		43		49
Environmental		645	150		201		78		95		121
Other		310	60		102		92		28		28
Total Capital Expenditures	\$	2,689	\$ 560	\$	662	\$	553	\$	418	\$	496
KU (b)											
Generating facilities	\$	440	\$ 82	\$	108	\$	114	s	61	\$	75
Distribution facilities		562	109		116		120	¢	109	Ψ	108
Transmission facilities		573	109		112		126		113		113
Environmental		789	178		237		131		126		117
Other		328	69		106		94		32		27
Total Capital Expenditures	\$	2,692	\$ 547	\$	679	\$	585	\$	441	S	440

(a) Construction expenditures include capitalized interest and AFUDC, which are expected to total approximately \$86 million for PPL and \$67 million for PPL Electric.
 (b) The 2017 total excludes amounts included in accounts payable as of December 31, 2016.

Capital expenditure plans are revised periodically to reflect changes in operational, market and regulatory conditions. For the years presented, this table includes PPL Electric's asset optimization program to replace aging transmission and distribution assets. This table also includes LKE's environmental projects related to existing and proposed EPA compliance standards excluding the Clean Power Plan (actual costs may be significantly lower or higher depending on the final requirements and market conditions; most environmental compliance costs incurred by LG&E and KU in serving KPSC jurisdictional customers are generally eligible for recovery through the ECR mechanism). See Note 6 to the Financial Statements for information on LG&E's and KU's ECR mechanism and CPCN filing.

In addition to cash on hand and cash from operations, the Registrants plan to fund capital expenditures in 2017 with proceeds from the sources noted below.

v				KU
A				
Х	Х	Х	х	х
	X	х	x	x
Х	х	x	x	X
	X X	X X X X X	X X X X X X X X	V V V V

-

72

The information contained herein may not be copied, adapted or distributed and is not warranted to be accurate, complete or timely. The user assumes all risks for any damages or losses arising from any use of this information, except to the extent such damages or losses cannot be limited or excluded by annlicable law. Paet financial performance is no successful a distributed and an advected of the information,

Contractual Obligations

re Registrants have assumed various financial obligations and commitments in the ordinary course of conducting business. At December 31, 2016, estimated contractual cash obligations were as follows:

201		Total		2017	20	18 - 2019	2020 - 2021		After 2021	
PPL										
Long-term Debt (a)	\$	18,399	\$	518	\$	484	\$	2,412	\$	14,985
Interest on Long-term Debt (b)		14,556		808		1,577		1,502		10,669
Operating Leases (c)		118		31		42		19		26
Purchase Obligations (d)		3,596		1,050		1,179		579		788
Other Long-term Liabilities Reflected on the Balance Sheet (e)		878		377		428		73		
Total Contractual Cash Obligations	\$	37,547	\$	2,784	\$	3,710	\$	4,585	\$	26,468
PPL Electric										
Long-term Debt (a)	S	2,864	S	224	\$		S	500	\$	2 1 40
Interest on Long-term Debt (b)		2,441		120	φ	237	9	232	\$	2,140
Unconditional Power Purchase Obligations		106		24		48		34		1,852
Total Contractual Cash Obligations	\$	5,411	\$	368	\$	285	\$	766	\$	3,992
LKE										
Long-term Debt (a)	\$	5,110	S	194	S	224	6	1 225	•	
Interest on Long-term Debt (b)	φ	3,336	3	194	\$	234	3	1,225	\$	3,457
Operating Leases (c)		93				389		350		2,401
Coal and Natural Gas Purchase Obligations (f)		2,165		24		35		15		19
Unconditional Power Purchase Obligations (g)		705		575		955		409		226
Construction Obligations (h)		270		29		57		58		561
ension Benefit Plan Obligations (e)		18		258		9		2		1
_ther Obligations		297		18		_		-		—
Total Contractual Cash Obligations	\$	11,994	\$	111	6	110	-	76		
Charles Congatons	ę	11,994	3	1,405	\$	1,789	\$	2,135	\$	6,665
LG&E										
Long-term Debt (a)	\$	1,634	\$	194	\$	138	\$	_	\$	1,302
Interest on Long-term Debt (b)		1,257		61		118		112		966
Operating Leases (c)		50		15		21		6		8
Coal and Natural Gas Purchase Obligations (f)		912		248		416		163		85
Unconditional Power Purchase Obligations (g)		488		20		39		40		389
Construction Obligations (h)		147		143		3		1		
Other Obligations		138		45		53		40		_
Total Contractual Cash Obligations	\$	4,626	\$	726	\$	788	\$	362	\$	2,750
KU										
Long-term Debt (a)	\$	2,351	S	_	\$	96	\$	500	ç	1 755
nterest on Long-term Debt (b)		1,820		92	φ	186	9		\$	1,755
Operating Leases (c)		42		92				170		1,372
Coal and Natural Gas Purchase Obligations (f)		1,252		327		14 538		9		10
Jnconditional Power Purchase Obligations (g)		217		9				246		141
		105		102		18		18		172
construction Obligations (h)										
Construction Obligations (h) Pension Benefit Plan Obligations (e)		18		18						_
		18 117		18 40		45		32		_

Reflects principal maturities based on stated maturity or earlier put dates. See Note 7 to the Financial Statements for a discussion of variable-rate remarketable bonds issued on 1) behalf of LG&E and KU. The Registrants do not have any significant capital lease obligations.

Assumes interest payments through stated maturity or earlier put dates. For PPL, LKE, LG&E and KU the payments herein are subject to change, as payments for debt that is or (b) becomes variable-rate debt have been estimated and for PPL, payments denominated in British pounds sterling have been translated to U.S. dollars at a current foreign currency exchange rate. (c)

See Note 9 to the Financial Statements for additional information.

(d) The amounts include agreements to purchase goods or services that are enforceable and legally binding and specify all significant terms, including: fixed or minimum quantities to be purchased; fixed, minimum or variable price provisions; and the approximate timing of the transaction. Primarily includes as

Source: PPL CORP, 10-K, February 17, 2017

The information contained herein may not be copied, adapted or distributed and is not warranted to be accurate, complete or timely. The user assumes all risks for any damages or losses arising from any use of this information, except to the extent such damages or losses cannot be limited or excluded by applicable law. Past financial performance is no excepte of future periference of future periference of the second sec



Source: PPL CORP, 10-K, February 17, 2017 The information contained herein may not be copied, adapted or distributed and is not warranted to be accurate, complete or timely. The user assumes all risks for any damages or losses arising from any use of this information, except to the extent such damages or losses cannot be limited or excluded by applicable law. Past financial performance is no ouarantee of future results

applicable, the purchase obligations of electricity, coal, natural gas and limestone, as well as certain construction expenditures, which are also included in the Capital Expenditures table presented above.

-) The amounts for PPL include WPD's contractual deficit pension funding requirements arising from actuarial valuations performed in March 2013 and March 2016. The U.K. electricity regulator currently allows a recovery of a substantial portion of the contributions relating to the plan deficit. The amounts also include contributions made or committed to be made in 2017 for PPL's and LKE's U.S. pension plans (for PPL Electric, LG&E and KU includes their share of these amounts). Based on the current funded status of these plans, except for WPD's plans, no cash contributions are required. See Note 11 to the Financial Statements for a discussion of expected contributions.
- (f) Represents contracts to purchase coal, natural gas and natural gas transportation. See Note 13 to the Financial Statements for additional information.
- (g) Represents future minimum payments under OVEC power purchase agreements through June 2040. See Note 13 to the Financial Statements for additional information.
- (h) Represents construction commitments, including commitments for LG&E's and KU's Trimble County landfill construction, LG&E's Paddy's Run plant demolition, Ohio Falls refurbishment and completion of the Mill Creek environmental air project, which are also reflected in the Capital Expenditures table presented above.

Dividends/Distributions

(PPL)

PPL views dividends as an integral component of shareowner return and expects to continue to pay dividends in amounts that are within the context of maintaining a capitalization structure that supports investment grade credit ratings. In November 2016, PPL declared its quarterly common stock dividend, payable January 3, 2017, at 38 cents per share (equivalent to \$1.52 per annum). On February 1, 2017, PPL announced that the company is increasing its common stock dividend to 39.5 cents per share on a quarterly basis (equivalent to \$1.58 per annum). Future dividends will be declared at the discretion of the Board of Directors and will depend upon future earnings, cash flows, financial and legal requirements and other relevant factors.

See Note 8 to the Financial Statements for information regarding the June 1, 2015 distribution to PPL's shareowners of a newly formed entity, Holdco, which at closing owned all of the membership interests of PPL Energy Supply and all of the common stock of Talen Energy.

Subject to certain exceptions, PPL may not declare or pay any cash dividend or distribution on its capital stock during any period in which PPL Capital Funding defers interest payments on its 2007 Series A Junior Subordinated Notes due 2067 or 2013 Series B Junior Subordinated Notes due 2073. At December 31, 2016, no interest payments were deferred.

(PPL Electric, LKE, LG&E and KU)

From time to time, as determined by their respective Board of Directors, the Registrants pay dividends or distributions, as applicable, to their respective shareholders or members. Certain of the credit facilities of PPL Electric, LKE, LG&E and KU include minimum debt covenant ratios that could effectively restrict the payment of dividends or distributions.

1ll Registrants)

See Note 7 to the Financial Statements for these and other restrictions related to distributions on capital interests for the Registrants and their subsidiaries.

Purchase or Redemption of Debt Securities

The Registrants will continue to evaluate outstanding debt securities and may decide to purchase or redeem these securities in open market or privately negotiated transactions, in exchange transactions or otherwise, depending upon prevailing market conditions, available cash and other factors, and may be commenced or suspended at any time. The amounts involved may be material.

Rating Agency Actions

Moody's and S&P have periodically reviewed the credit ratings of the debt of the Registrants and their subsidiaries. Based on their respective independent reviews, the rating agencies may make certain ratings revisions or ratings affirmations.

A credit rating reflects an assessment by the rating agency of the creditworthiness associated with an issuer and particular securities that it issues. The credit ratings of the Registrants and their subsidiaries are based on information provided by the Registrants and other sources. The ratings of Moody's and S&P are not a recommendation to buy, sell or hold any securities of the Registrants or their subsidiaries. Such ratings may be subject to revisions or withdrawal by the agencies at any time and should be evaluated independently of each other and any other rating that may be assigned to the securities.



The information contained herein may not be copied, adapted or distributed and is not warranted to be accurate, complete or timely. The user assumes all risks for any damages or losses arising from any use of this information, except to the extent such damages or losses cannot be limited or excluded by applicable law. Paet financial performance is no guarantee of livium cannot be completed by applicable law.

ne credit ratings of the Registrants and their subsidiaries affect their liquidity, access to capital markets and cost of borrowing under their credit facilities. A wngrade in the Registrants' or their subsidiaries' credit ratings could result in higher borrowing costs and reduced access to capital markets. The Registrants and their subsidiaries have no credit rating triggers that would result in the reduction of access to capital markets or the acceleration of maturity dates of outstanding debt.

The following table sets forth the Registrants' and their subsidiaries' credit ratings for outstanding debt securities or commercial paper programs as of December 31, 2016.

	Senior U	nsecured	Senior S	ecured	Commercial Paper		
Issuer	Moody's	S&P	Moody's	S&P	Moody's	S&P	
PPL							
PPL Capital Funding	Baa2	BBB+			P-2	A-2	
WPD plc	Baa3	BBB+				11-2	
WPD (East Midlands)	Baa1	A-					
WPD (West Midlands)	Baa1	A-					
WPD (South Wales)	Baa1	A-					
WPD (South West)	Baal	A-					
PPL and PPL Electric							
PPL Electric			A1	А	P-2	A-2	
PPL and LKE							
LKE	Baal	BBB+					
LG&E			Al	А	P-2	A-2	
KU			Al	A	P-2	A-2	

The rating agencies have taken the following actions related to the Registrants and their subsidiaries.

PL)

February 2016, Moody's and S&P affirmed their commercial paper ratings for PPL Capital Funding's \$1.0 billion commercial paper program.

In May 2016, Moody's and S&P assigned ratings of Baa2 and BBB+ to PPL Capital Funding's \$650 million 3.10% Senior Notes due 2026.

In June 2016, S&P assigned a long-term issuer rating of A- and a short-term issuer rating of A-2 to PPL Capital Funding.

(PPL Electric)

In February 2016, Moody's and S&P affirmed their commercial paper ratings for PPL Electric's \$400 million commercial paper program.

In February 2016, Moody's and S&P assigned ratings of A1 and A to LCIDA's \$116 million 0.90% Pollution Control Revenue Refunding Bonds due 2029 and \$108 million 0.90% Pollution Control Revenue Refunding Bonds due 2027, issued on behalf of PPL Electric.

In January 2017, Moody's and S&P affirmed their commercial paper ratings for PPL Electric's \$650 million commercial paper program.

(LG&E)

In September 2016, Moody's and S&P assigned ratings of A1 and A to the \$125 million County of Trimble, Kentucky Pollution Control Revenue Refunding Bonds, Series 2016 A (Louisville Gas and Electric Company Project) due 2044, issued on behalf of LG&E.

75

The information contained herein may not be copied, adapted or distributed and is not warranted to be accurate, complete or timely. The user assumes all risks for any damages or losses arising from any use of this information, except to the extent such damages or losses cannot be limited or excluded by annlicable law. Past financial performance is no quarantee of future results.

"U)

August 2016, Moody's and S&P assigned ratings of A1 and A to the \$96 million County of Carroll, Kentucky Pollution Control Revenue Refunding Bonds, Series 2016 A (Kentucky Utilities Company Project) due 2042, issued on behalf of KU.

Ratings Triggers

(PPL)

As discussed in Note 7 to the Financial Statements, certain of WPD's senior unsecured notes may be put by the holders to the issuer for redemption if the longterm credit ratings assigned to the notes are withdrawn by any of the rating agencies (Moody's or S&P) or reduced to a non-investment grade rating of Ba1 or BB+ or lower in connection with a restructuring event. A restructuring event includes the loss of, or a material adverse change to, the distribution licenses under which WPD (East Midlands), WPD (South West), WPD (South Wales) and WPD (West Midlands) operate and would be a trigger event for each company. These notes totaled £4.4 billion (approximately \$5.5 billion) nominal value at December 31, 2016.

(PPL, LKE, LG&E and KU)

Various derivative and non-derivative contracts, including contracts for the sale and purchase of electricity and fuel, commodity transportation and storage, interest rate and foreign currency instruments (for PPL), contain provisions that require the posting of additional collateral, or permit the counterparty to terminate the contract, if PPL's, LKE's, LG&E's or KU's or their subsidiaries' credit rating, as applicable, were to fall below investment grade. See Note 17 to the Financial Statements for a discussion of "Credit Risk-Related Contingent Features," including a discussion of the potential additional collateral requirements for PPL, LKE and LG&E for derivative contracts in a net liability position at December 31, 2016.

Guarantees for Subsidiaries (PPL)

PPL guarantees certain consolidated affiliate financing arrangements. Some of the guarantees contain financial and other covenants that, if not met, would limit or restrict the consolidated affiliates' access to funds under these financing arrangements, accelerate maturity of such arrangements or limit the consolidated affiliates' ability to enter into certain transactions. At this time, PPL believes that these covenants will not limit access to relevant funding sources. See Note 13 to the Financial Statements for additional information about guarantees.

Off-Balance Sheet Arrangements (All Registrants)

The Registrants have entered into certain agreements that may contingently require payment to a guaranteed or indemnified party. See Note 13 to the inancial Statements for a discussion of these agreements.

Risk Management

Market Risk

(All Registrants)

See Notes 1, 16, and 17 to the Financial Statements for information about the Registrants' risk management objectives, valuation techniques and accounting designations.

The forward-looking information presented below provides estimates of what may occur in the future, assuming certain adverse market conditions and model assumptions. Actual future results may differ materially from those presented. These disclosures are not precise indicators of expected future losses, but only indicators of possible losses under normal market conditions at a given confidence level.

Interest Rate Risk

The Registrants and their subsidiaries issue debt to finance their operations, which exposes them to interest rate risk. The Registrants and their subsidiaries utilize various financial derivative instruments to adjust the mix of fixed and floating interest rates in their debt portfolios, adjust the duration of their debt portfolios and lock in benchmark interest rates in anticipation of future financing, when appropriate. Risk limits under the risk management program are designed to balance risk exposure to

76

Powered by Morningstar[™] Document Research[™]

The information contained herein may not be copied, adapted or distributed and is not warranted to be accurate, complete or timely. The user assumes all risks for any damages or losses arising from any use of this information, except to the extent such damages or losses cannot be limited or excluded by annlicable law. Paet financial performance is no quarantee of future and the second of the

--platility in interest expense and changes in the fair value of the debt portfolios due to changes in the absolute level of interest rates.

ie following interest rate hedges were outstanding at December 31.

				20	016		2015					
PPL		Exposure Hedged	N	ir Value, et - Asset ability) (a)	Effect of a 10% Adverse Movement in Rates (b)	Maturities Ranging Through		Exposure Hedged	Ne	r Value, t - Asset bility) (a)	10% M	fect of a 6 Adverse ovement Rates (b)
Cash flow hedges												
Interest rate swaps (c)	¢											
	\$	_	\$		\$		\$	300	\$	(24)	\$	(7)
Cross-currency swaps (d)		802		191	(90)	2028		1,262		87		(152)
Economic hedges												(=)
Interest rate swaps (e)		147		(32)	(2)	2033		179		(48)		(2)
LKE										(40)		(2)
Economic hedges												
Interest rate swaps (e)		147		(32)	(2)	2033		179		(48)		(2)
LG&E					(-)	2000		113		(40)		(2)
Economic hedges												
Interest rate swaps (e)		147		(32)	(2)	2033		179		(48)		(2)

(a) Includes accrued interest, if applicable.

Effects of adverse movements decrease assets or increase liabilities, as applicable, which could result in an asset becoming a liability. Sensitivities represent a 10% adverse (b)

movement in interest rates, except for cross-currency swaps which also includes a 10% adverse movement in foreign currency exchange rates. Changes in the fair value of such cash flow hedges are recorded in equity or as regulatory assets or regulatory liabilities, if recovered through regulated rates, and reclassified into (c)

earnings in the same period during which the item being hedged affects earnings. Cross-currency swaps are utilized to hedge the principal and interest payments of WPD's U.S. dollar-denominated senior notes. Changes in the fair value of these instruments are (d)

recorded in equity and reclassified into earnings in the same period during which the item being hedged affects earnings. Realized changes in the fair value of such economic hedges are recoverable through regulated rates and any subsequent changes in the fair value of these derivatives are included (e)

in regulatory assets or regulatory liabilities.

he Registrants are exposed to a potential increase in interest expense and to changes in the fair value of their debt portfolios. The estimated impact of a 10% "Jverse movement in interest rates on interest expense at December 31, 2016 and 2015 was insignificant for PPL, PPL Electric, LKE, LG&E and KU. The estimated impact of a 10% adverse movement in interest rates on the fair value of debt at December 31 is shown below.

	10% Adverse	Movement in Rates
	2016	2015
PPL	\$ 590	\$ 710
PPL Electric	138	152
LKE	182	192
LG&E	66	69
KU	100	104

Foreign Currency Risk (PPL)

PPL is exposed to foreign currency risk primarily through investments in U.K. affiliates. Under its risk management program, PPL may enter into financial instruments to hedge certain foreign currency exposures, including translation risk of expected earnings, firm commitments, recognized assets or liabilities, anticipated transactions and net investments.

Powered by Morningstar[®] Document Research^{s™}

The information contained herein may not be copied, adapted or distributed and is not warranted to be accurate, complete or timely. The user assumes all risks for any damages or losses arising from any use of this information, except to the extent such damages or losses cannot be limited or excluded by applicable law. Past financial performance is no guarantee of future results.

The following foreign currency hedges were outstanding at December 31.

		2016									2015		
		cposure ledged	N	ir Value, et - Asset .iability)	Adver in Fore	ct of a 10% se Movement eign Currency nge Rates (a)	Maturities Ranging Through		cposure ledged	Ne	ir Value, t - Asset iability)	Adve in For	ect of a 10% rse Movement reign Currency ange Rates (a)
Net investment hedges (b)	£	—	\$	-	\$	_		£	50	\$	10	s	(7)
Economic hedges (c)		1,909		184		(215)	2018		1,831		198		(246)

(a) Effects of adverse movements decrease assets or increase liabilities, as applicable, which could result in an asset becoming a liability.

(b) To protect the value of a portion of its net investment in WPD, PPL executes forward contracts to sell GBP.

(c) To economically hedge the translation of expected earnings denominated in GBP.

(All Registrants)

Commodity Price Risk

PPL is exposed to commodity price risk through its domestic subsidiaries as described below.

- PPL Electric is exposed to commodity price risk from its obligation as PLR; however, its PUC-approved cost recovery mechanism substantially
 eliminates its exposure to this risk. PPL Electric also mitigates its exposure to commodity price risk by entering into full-requirement supply agreements
 to serve its PLR customers. These supply agreements transfer the commodity price risk associated with the PLR obligation to the energy suppliers.
- LG&E's and KU's rates include certain mechanisms for fuel and fuel-related expenses. In addition, LG&E's rates include a mechanism for natural gas supply expenses. These mechanisms generally provide for timely recovery of market price fluctuations associated with these expenses.

Volumetric Risk

PPL is exposed to volumetric risk through its subsidiaries as described below.

- WPD is exposed to volumetric risk which, is significantly mitigated as a result of the method of regulation in the U.K. Under the RIIO-ED1 price control
 period, recovery of such exposure occurs on a two year lag. See Note 1 for additional information on revenue recognition under RIIO-ED1.
- PPL Electric, LG&E and KU are exposed to volumetric risk on retail sales, mainly due to weather and other economic conditions for which there is limited mitigation between rate cases.

Defined Benefit Plans - Securities Price Risk

See "Application of Critical Accounting Policies - Defined Benefits" for additional information regarding the effect of securities price risk on plan assets.

Credit Risk

(All Registrants)

Credit risk is the risk that the Registrants would incur a loss as a result of nonperformance by counterparties of their contractual obligations. The Registrants maintain credit policies and procedures with respect to counterparty credit (including requirements that counterparties maintain specified credit ratings) and require other assurances in the form of credit support or collateral in certain circumstances in order to limit counterparty credit risk. However, the Registrants, as applicable, have concentrations of suppliers and customers among electric utilities, financial institutions and energy marketing and trading companies. These concentrations may impact the Registrants' overall exposure to credit risk, positively or negatively, as counterparties may be similarly affected by changes in economic, regulatory or other conditions.



Source: PPL CORP, 10-K, February 17, 2017

The information contained herein may not be copied, adapted or distributed and is not warranted to be accurate complete or timely. The user assumes all risks for any damages or losses arising from any use of this information, except to the extent such damages or losses cannot be limited or excluded by applicable law. Past financial performance is no quarantee of future result.

"PL and PPL Electric)

2014, PPL Electric filed a request with the PUC for approval of PPL Electric's PLR procurement plan for the period of June 2015 through May 2017, which was approved in January 2015. To date, PPL Electric has conducted all of its planned competitive solicitations. In February 2016, PPL Electric filed a request with the PUC for approval of PPL Electric's PLR procurement plan for the period June 2017 through May 2021, which includes a total of eight solicitations for electricity supply held semiannually in April and October. In October 2016, the PUC approved PPL Electric's plan with the exception of one item. On January 26, 2017, the PUC issued a Final Order approving its original position and concluded proceedings on the plan.

Under the standard Supply Master Agreement (the Agreement) for the competitive solicitation process, PPL Electric requires all suppliers to post collateral if their credit exposure exceeds an established credit limit. In the event a supplier defaults on its obligation, PPL Electric would be required to seek replacement power in the market. All incremental costs incurred by PPL Electric would be recoverable from customers in future rates. At December 31, 2016, most of the successful bidders under all of the solicitations had an investment grade credit rating from S&P, and were not required to post collateral under the Agreement. A small portion of bidders were required to post an insignificant amount of collateral under the Agreement. There is no instance under the Agreement in which PPL Electric is required to post collateral to its suppliers.

See Note 17 to the Financial Statements for additional information on credit risk.

Foreign Currency Translation (PPL)

The value of the British pound sterling fluctuates in relation to the U.S. dollar. In 2016, changes in this exchange rate resulted in a foreign currency translation loss of \$1.1 billion, which primarily reflected a \$2.1 billion decrease to PP&E and \$490 million decrease to goodwill partially offset by a \$1.3 billion decrease to long-term debt and a decrease of \$208 million to other net liabilities. In 2015, changes in this exchange rate resulted in a foreign currency translation loss of \$240 million, which primarily reflected a \$472 million decrease to PP&E and \$117 million decrease to goodwill partially offset by a \$285 million decrease to long-term debt and a decrease of \$64 million to other net liabilities. In 2014, changes in this exchange rate resulted in a foreign currency translation loss of \$290 million, which primarily reflected a \$542 million decrease to PP&E and \$138 million decrease to goodwill partially offset by a \$337 million decrease to long-term debt and a decrease of \$53 million to other net liabilities. The impact of foreign currency translation is recorded in AOCI.

(All Registrants)

Related Party Transactions

The Registrants are not aware of any material ownership interests or operating responsibility by senior management in outside partnerships, including leasing transactions with variable interest entities, or other entities doing business with the Registrants. See Note 14 to the Financial Statements for additional formation on related party transactions for PPL Electric, LKE, LG&E and KU.

Acquisitions, Development and Divestitures

The Registrants from time to time evaluate opportunities for potential acquisitions, divestitures and development projects. Development projects are reexamined based on market conditions and other factors to determine whether to proceed with, modify or terminate the projects. Any resulting transactions may impact future financial results. See Note 8 to the Financial Statements for information on the more significant activities.

(PPL)

See Note 8 to the Financial Statements for information on the spinoff of PPL Energy Supply.

(All Registrants)

Environmental Matters

Extensive federal, state and local environmental laws and regulations are applicable to PPL's, PPL Electric's, LKE's, LG&E's and KU's air emissions, water discharges and the management of hazardous and solid waste, as well as other aspects of the Registrants' businesses. The cost of compliance or alleged noncompliance cannot be predicted with certainty but could be

Source: PPL CORP, 10-K, February 17, 2017

The information contained herein may not be copied, adapted or distributed and is not warranted to be accurate, complete or timely. The user assumes all risks for any damages or losses arising from any use of this information, except to the extent such damages or losses cannot be limited or excluded by applicable law. Past financial performance is no quarantee of future results.

⁻⁻ gnificant. In addition, costs may increase significantly if the requirements or scope of environmental laws or regulations, or similar rules, are expanded or ianged. Costs may take the form of increased capital expenditures or operating and maintenance expenses, monetary fines, penalties or other restrictions. any of these environmental law considerations are also applicable to the operations of key suppliers, or customers, such as coal producers and industrial power users, and may impact the cost for their products or their demand for the Registrants' services. Increased capital and operating costs are subject to rate recovery. PPL, PPL Electric, LKE, LG&E and KU can provide no assurances as to the ultimate outcome of future environmental or rate proceedings before regulatory authorities.

See Note 13 to the Financial Statements for a discussion of the more significant environmental matters including:

- Legal Matters,
- · Climate Change,
- Coal Combustion Residuals,
- Effluent Limitations Guidelines, and
- National Ambient Air Quality Standards.

Additionally, see "Item 1. Business - Environmental Matters" for further information on environmental matters. See Note 19 to the Financial Statements for information related to the impacts of CCRs on AROs.

Sustainability

Increasing attention has been focused on a broad range of corporate activities under the heading of "sustainability", which has resulted in a significant increase in the number of requests from interested parties for information on sustainability topics. These parties range from investor groups focused on environmental, social, governance and other matters to non-investors concerned with a variety of public policy matters. Often the scope of the information sought is very broad and not necessarily relevant to an issuer's business or industry. As a result, a number of private groups have proposed to standardize the subject matter constituting sustainability, either generally or by industry. Those efforts remain ongoing. In addition, certain of these private groups have advocated that the SEC promulgate regulations requiring specific sustainability reporting under the Securities Exchange Act of 1934, as amended (the "34 Act"), or that issuers voluntarily include certain sustainability disclosure in their '34 Act reports. To date, no new reporting requirements have been adopted or proposed by the SEC.

As has been PPL's practice, to the extent sustainability issues have or may have a material impact on the Registrants' financial condition or results of operation, PPL discloses such matters in accordance with applicable securities law and SEC regulations. With respect to other sustainability topics that PPL deems relevant to investors but that are not required to be reported under applicable securities law and SEC regulation, PPL will continue each spring to

ablish its annual sustainability report and post that report on its corporate website at www.pplweb.com and on www.pplsustainability.com. Neither the iformation in such annual sustainability report nor the information at such websites is incorporated in this Form 10-K by reference, and it should not be considered a part of this Form 10-K. In preparing its sustainability report, PPL is guided by the framework established by the Global Reporting Initiative,

which identifies environmental, social, governance and other subject matter categories, together with recent efforts by the Edison Electric Institute to provide guidance as to the appropriate subset of sustainability information that can be applied consistently across the electric utility industry.

Competition

See "Competition" under each of PPL's reportable segments in "Item 1. Business - General - Segment Information" and "Item 1A. Risk Factors" for a discussion of competitive factors affecting the Registrants.

New Accounting Guidance

See Notes 1 and 21 to the Financial Statements for a discussion of new accounting guidance adopted and pending adoption.

Application of Critical Accounting Policies

Financial condition and results of operations are impacted by the methods, assumptions and estimates used in the application of critical accounting policies. The following accounting policies are particularly important to an understanding of the reported financial condition or results of operations, and require management to make estimates or other judgments of matters that are inherently uncertain. Changes in the estimates or other judgments included within these accounting policies could result in a significant change to the information presented in the Financial Statements (these accounting policies are also discussed in

80

The information contained herein may not be copied, adapted or distributed and is not warranted to be accurate, complete or timely. The user assumes all risks for any damages or losses arising from any use of this information, except to the extent such damages or losses cannot be limited or excluded by anniciable law. Past financial nerformance is no quarantee of future results.

Note 1 to the Financial Statements). Senior management has reviewed with PPL's Audit Committee these critical accounting policies, the following sclosures regarding their application and the estimates and assumptions regarding them.

Price Risk Management (PPL)

See "Financial Condition - Risk Management" above, as well as "Price Risk Management" in Note 1 to the Financial Statements.

Defined Benefits

(All Registrants)

Certain of the Registrants' subsidiaries sponsor or participate in, as applicable, various qualified funded and non-qualified unfunded defined benefit pension plans and both funded and unfunded other postretirement benefit plans. These plans are applicable to the majority of the Registrants' employees (based on eligibility for their applicable plans). The Registrants and certain of their subsidiaries record an asset or liability to recognize the funded status of all defined benefit plans with an offsetting entry to AOCI or in the case of PPL Electric, LG&E and KU, regulatory assets and liabilities for amounts that are expected to be recovered through regulated customer rates. Consequently, the funded status of all defined benefit plans is fully recognized on the Balance Sheets. See Notes 6 and 11 to the Financial Statements for additional information about the plans and the accounting for defined benefits.

A summary of plan sponsors by Registrant and whether a Registrant or its subsidiaries sponsor (S) or participate in and receives allocations (P) from those plans is shown in the table below.

Plan Sponsor	PPL	PPL Electric	LKE	LG&E	KU
PPL Services	S	Р			
WPD (a)	S				
LKE			S	р	р
LG&E				S	

(a) Does not sponsor or participate in other postretirement benefits plans.

Management makes certain assumptions regarding the valuation of benefit obligations and the performance of plan assets. As such, annual net periodic defined benefit costs are recorded in current earnings or regulatory assets based on estimated results. Any differences between actual and estimated results are recorded in AOCI, or in the case of PPL Electric, LG&E and KU, regulatory assets and liabilities, for amounts that are expected to be recovered through gulated customer rates. These amounts in AOCI or regulatory assets and liabilities are amortized to income over future periods. The delayed recognition lows for a smoothed recognition of costs over the working lives of the employees who benefit under the plans. The primary assumptions are:

- Discount Rate The discount rate is used in calculating the present value of benefits, which is based on projections of benefit payments to be made in the future. The objective in selecting the discount rate is to measure the single amount that, if invested at the measurement date in a portfolio of high-quality debt instruments, would provide the necessary future cash flows to pay the accumulated benefits when due.
- Expected Return on Plan Assets Management projects the long-term rates of return on plan assets that will be earned over the life of the plan. These projected returns reduce the net benefit costs the Registrants record currently.
- Rate of Compensation Increase Management projects employees' annual pay increases, which are used to project employees' pension benefits at retirement.
- Health Care Cost Trend Rate Management projects the expected increases in the cost of health care.

In addition to the economic assumptions above that are evaluated annually, Management must also make assumptions regarding the life expectancy of employees covered under their defined benefit pension and other postretirement benefit plans.

U.S. - at December 31, 2014, the plan sponsors adopted the new mortality tables issued by the Society of Actuaries in October 2014 (RP-2014 base tables) for all U.S. defined benefit pension and other postretirement benefit plans. In

81

The information contained herein may not be copied, adapted or distributed and is not warranted to be accurate, complete or timely. The user assumes all risks for any damages or losses arising from any use of this information, except to the extent such damages or losses cannot be limited or excluded by applicable law. Past financial performance is no guarantee of future results.

addition, plan sponsors updated the basis for estimating projected mortality improvements and selected the IRS BB-2D two-dimensional improvement scale on a generational basis for all U.S. defined benefit pension and other postretirement benefit plans. These new mortality assumptions reflect the recognition of both improved life expectancies and the expectation of continuing improvements in life expectancies.

U.K. - at March 31 2016, the UK plan sponsors adopted the new mortality assumptions based on the "SAPS S2 All" tables issued by the Self-Administered Pensions Schemes' (SAPS) study for all U.K. defined benefit pension plans. In addition, the UK plan sponsors updated the basis for estimating projected mortality improvements and selected the CMI 2015 Core Projections model published by the Continuous Mortality Investigation study with a long-term future improvement rate of 1% for all U.K. defined benefit pension plans. These new mortality assumptions reflect the impact of the most recently available actual scheme mortality data (which has been higher than previously expected) on both current life expectancies and the expectation of continuing improvements in life expectancies. The use of the new base tables and improvement scale resulted in a decrease to U.K. defined benefit pension obligations, a decrease to future expense and an increase to funded status.

(PPL)

In selecting the discount rate for its U.K. pension plans, WPD starts with a cash flow analysis of the expected benefit payment stream for its plans. These planspecific cash flows are matched against a spot-rate yield curve to determine the assumed discount rate. The spot-rate yield curve uses an iBoxx British pounds sterling denominated corporate bond index as its base. From this base, those bonds with the lowest and highest yields are eliminated to develop an appropriate subset of bonds. Historically, WPD used the single weighted-average discount rate derived from the spot rates used to discount the benefit obligation. Concurrent with the annual remeasurement of plan assets and obligations at December 31, 2015, WPD began using individual spot rates to measure service cost and interest cost beginning with the calculation of 2016 net periodic defined benefit cost.

An individual bond matching approach, which is used for the U.S. pension plans as discussed below, is not used for the U.K. pension plans because the universe of bonds in the U.K. is not deep enough to adequately support such an approach.

(All Registrants)

In selecting the discount rates for U.S. defined benefit plans, the plan sponsors start with a cash flow analysis of the expected benefit payment stream for their plans. The plan-specific cash flows are matched against the coupons and expected maturity values of individually selected bonds. This bond matching process begins with the full universe of Aa-rated non-callable (or callable with make-whole provisions) bonds, serving as the base from which those with the lowest and highest yields are eliminated to develop an appropriate subset of bonds. Individual bonds are then selected based on the timing of each plan's cash flows and parameters are established as to the percentage of each individual bond issue that could be hypothetically purchased and the surplus reinvestment rates to be assumed.

o determine the expected return on plan assets, plan sponsors project the long-term rates of return on plan assets using a best-estimate of expected returns, platilities and correlations for each asset class. Each plan's specific current and expected asset allocations are also considered in developing a reasonable return assumption.

In selecting a rate of compensation increase, plan sponsors consider past experience in light of movements in inflation rates.

The following table provides the weighted-average assumptions selected for discount rate, expected return on plan assets and rate of compensation increase at December 31 used to measure current year obligations and subsequent year net periodic defined benefit costs under GAAP, as applicable.

82

enformation contained herein may not be copied, adapted or distributed and is not warranted to be accurate, complete or timely. The user assumes all risks for any damages or losses arising from any use of this information, cept to the extent such damages or losses cannot be limited or excluded by applicable law. Past financial performance is no marrantee of future resulte

Assumption / Registrant	2016	2015
iscount rate		
Pension - PPL (U.S.)	4.21%	4.59%
Pension - PPL (U.K.) Obligations	2.87%	3.68%
Pension - PPL (U.K.) Service Cost (a)	2.99%	3.90%
Pension - PPL (U.K.) Interest Cost (a)	2.41%	3.14%
Pension - LKE	4.19%	4.56%
Pension - LG&E	4.13%	4.30%
Other Postretirement - PPL	4.11%	4.49%
Other Postretirement - LKE	4.12%	4.48%
Expected return on plan assets		
Pension - PPL (U.S.)	7.00%	7.00%
Pension - PPL (U.K.)	7.22%	7.20%
Pension - LKE	7.00%	7.20%
Pension - LG&E	7.00%	7.00%
Other Postretirement - PPL	6.21%	6.11%
Other Postretirement - LKE	6.82%	6.82%
Rate of compensation increase		
Pension - PPL (U.S.)	3.95%	3.93%
Pension - PPL (U.K.)	3.50%	4.00%
Pension - LKE	3.50%	3.50%
Other Postretirement - PPL	3.92%	3.91%
Other Postretirement - LKE	3.50%	3.50%

WPD began using individual spot rates from the yield curve used to discount the benefit obligation to measure service cost and interest cost for the calculation of net periodic) defined benefit cost in 2016. PPL's U.S. plans use a single discount rate derived from an individual bond matching model to measure the benefit obligation, service cost and interest cost. See Note 1 to the Financial Statements for additional details.

In selecting health care cost trend rates, plan sponsors consider past performance and forecasts of health care costs. At December 31, 2016, the health care cost trend rate for all plans was 7.0% for 2017, gradually declining to an ultimate trend rate of 5.0% in 2022.

A variance in the assumptions listed above could have a significant impact on accrued defined benefit liabilities or assets, reported annual net periodic defined benefit costs and AOCI or regulatory assets and liabilities. At December 31, 2016, the defined benefit plans were recorded in the Registrants' financial statements as follows.

	 PPL			LKE		LG&E	KU		
Balance Sheet:							-		
Regulatory assets (a)	\$ 947	\$	549	\$	398	\$ 246	\$	15	52
Regulatory liabilities	23				23				23
Pension liabilities	1,008		281		354	53			62
Other postretirement and postemployment benefit liabilities	213		72		122	76			40
AOCI (pre-tax)	2,930				119				
Statement of Income:									
Defined benefits expense	\$ (35)	\$	11	\$	30	\$ 11	\$		7
Increase (decrease) from prior year	(93)		(4)		(8)	(1)		((3)

As a result of the 2014 Kentucky rate case settlement that became effective July 1, 2015, the difference between pension cost calculated in accordance with LG&E's and KU's (a) pension accounting policy and pension cost calculated using a 15 year amortization period for actuarial gains and losses is recorded as a regulatory asset. As of December 31, 2016, the balances were \$20 million for PPL and LKE, \$11 million for LG&E and \$9 million for KU. See Note 6 to the Financial Statements for additional information.

The following tables reflect changes in certain assumptions based on the Registrants' primary defined benefit plans. The tables reflect either an increase or decrease in each assumption. The inverse of this change would impact the accrued defined benefit liabilities or assets, reported annual net periodic defined enefit costs and AOCI or regulatory assets and liabilities by a similar

Source: PPL CORP, 10-K, February 17, 2017

The information contained herein may not be copied, adapted or distributed and is not warranted to be accurate, complete or timely. The user assumes all risks for any damages or losses arising from any use of this information, except to the extent such damages or losses cannot be limited or excluded by applicable law. Past financial performance is no guarantee of future results.

mount in the opposite direction. The sensitivities below reflect an evaluation of the change based solely on a change in that assumption.

(0.25%)
(0.25%)
0.25 %
1.94

(a) Only impacts other postretirement benefits.

	Increase (Decrease)	(Increase) Decrease	Increase (Decrease)	Increase (Decrease)		
Actuarial assumption	Defined Benefit Liabilities	AOCI (pre-tax)	Net Regulatory Assets	Defined Benefit Costs		
PPL						
Discount rate	\$ 460	\$ 361	\$ 99	\$ 33		
Expected return on plan assets	n/a	n/a	n/a	26		
Rate of compensation increase	63	52	11	9		
Health care cost trend rate (a)	5	1	4	_		
PPL Electric						
Discount rate	60		60	4		
Expected return on plan assets	n/a	_	n/a	4		
Rate of compensation increase	7	_	7	4		
Health care cost trend rate (a)	1	_	I	-		
LKE						
Discount rates	64	25	39	5		
Expected return on plan assets	n/a	n/a	n/a	3		
Rate of compensation increase	8	4	4	1		
Health care cost trend rate (a)	4	1	3	1		
LG&E						
Discount rates	21	n/a	21	2		
Expected return on plan assets	n/a	n/a	n/a	2		
Rate of compensation increase	2	n/a	2			
Health care cost trend rate (a)	1	n/a	1			
KU						
Discount rates	18	n/a	18	2		
Expected return on plan assets	n/a	n/a	n/a	1		
Rate of compensation increase	2	n/a	2			
Health care cost trend rate (a)	2	n/a	2	_		

(a) Only impacts other postretirement benefits.

Goodwill Impairment (PPL, LKE, LG&E and KU)

Goodwill is tested for impairment at the reporting unit level. PPL has determined its reporting units to be at the same level as its reportable segments. LKE, LG&E and KU are individually single operating and reportable segments. A goodwill impairment test is performed annually or more frequently if events or changes in circumstances indicate that the carrying amount of the reporting unit may be greater than the reporting unit's fair value. Additionally, goodwill is tested for impairment after a portion of goodwill has been allocated to a business to be disposed of.

PPL, LKE, LG&E and KU may elect either to initially make a qualitative evaluation about the likelihood of an impairment of goodwill or to bypass the qualitative evaluation and test goodwill for impairment using a two-step quantitative test. If the qualitative evaluation (referred to as "step zero") is elected and the assessment results in a determination that it is not more likely than not that the fair value of a reporting unit is less than the carrying amount, the two-step quantitative impairment test is not necessary.

Source: PPL CORP, 10-K, February 17, 2017

The information contained herein may not be copied, adapted or distributed and is not warranted to be accurate, complete or timely. The user assumes all risks for any damages or losses arising from any use of this information, except to the extent such damages or losses cannot be limited or excluded by applicable law. Past financial performance is no guarantee of future results.

hen the two-step quantitative impairment test is elected or required as a result of the step zero assessment, in step one, PPL, LKE, LG&E and KU determine hether a potential impairment exists by comparing the estimated fair value of a reporting unit with its carrying amount, including goodwill, on the measurement date. If the estimated fair value exceeds its carrying amount, goodwill is not considered impaired. If the carrying amount exceeds the estimated fair value, the second step is performed to measure the amount of impairment loss, if any.

The second step of the quantitative test requires a calculation of the implied fair value of good will, which is determined in the same manner as the amount of goodwill in a business combination. That is, the estimated fair value of a reporting unit is allocated to all of the assets and liabilities of that reporting unit as if the reporting unit had been acquired in a business combination and the estimated fair value of the reporting unit was the price paid to acquire the reporting unit. The excess of the estimated fair value of a reporting unit over the amounts assigned to its assets and liabilities is the implied fair value of goodwill. The implied fair value of the reporting unit's goodwill is then compared with the carrying amount of that goodwill. If the carrying amount exceeds the implied fair value, an impairment loss is recognized in an amount equal to that excess. The loss recognized cannot exceed the carrying amount of the reporting unit's goodwill.

PPL's goodwill was \$3.1 billion at December 31, 2016, which consists of \$2.4 billion related to the acquisition of WPD and \$662 million related to the acquisition of LKE. PPL (for its U.K. Regulated and Kentucky Regulated segments), and individually, LKE, LG&E and KU elected to perform the qualitative step zero evaluation of goodwill in the fourth quarter of 2016. These evaluations considered the excess of fair value over the carrying value of each reporting unit that was calculated during step one of the quantitative impairment tests performed in the fourth quarter of 2015, and the relevant events and circumstances that occurred since those tests were performed including:

- · current year financial performance versus the prior year,
- · changes in planned capital expenditures,
- · the consistency of forecasted free cash flows,
- · earnings quality and sustainability,
- · changes in market participant discount rates.
- · changes in long-term growth rates,
- · changes in PPL's market capitalization, and
- · the overall economic and regulatory environments in which these regulated entities operate.

Based on these evaluations, management concluded it was not more likely than not that the fair value of these reporting units was less than their carrying values. As such, the two-step quantitative impairment test was not performed.

Asset Retirement Obligations (PPL, LKE, LG&E and KU)

RO liabilities are required to be recognized for legal obligations associated with the retirement of long-lived assets. The initial obligation is measured at its estimated fair value. An ARO must be recognized when incurred if the fair value of the ARO can be reasonably estimated. An equivalent amount is recorded as an increase in the value of the capitalized asset and amortized to expense over the useful life of the asset. For LKE, LG&E and KU, all ARO accretion and depreciation expenses are reclassified as a regulatory asset. ARO regulatory assets associated with approved ECR projects for CCRs are amortized to expense over a period of 10 to 25 years based on retirement expenditures made related to the obligation. For other AROs, at the time of retirement, the related ARO regulatory asset is offset against the associated cost of removal regulatory liability, PP&E and ARO liability.

See Note 19 to the Financial Statements for additional information on AROs.

In determining AROs, management must make significant judgments and estimates to calculate fair value. Fair value is developed using an expected present value technique based on assumptions of market participants that consider estimated retirement costs in current period dollars that are inflated to the anticipated retirement date and then discounted back to the date the ARO was incurred. Changes in assumptions and estimates included within the calculations of the fair value of AROs could result in significantly different results than those identified and recorded in the financial statements. Estimated ARO costs and settlement dates, which affect the carrying value of the ARO and the related capitalized asset, are reviewed periodically to ensure that any material changes are incorporated into the latest estimate of the ARO. Any change to the capitalized asset, positive or negative, is generally amortized over the remaining life of the associated long-lived asset.



Source: PPL CORP, 10-K, February 17, 2017

the information contained herein may not be copied, adapted or distributed and is not warranted to be accurate, complete or timely. The user assumes all risks for any damages or losses arising from any use of this information, coefficient such damages or losses cannot be limited or excluded by applicable law. Past financial performance is no nuarrantee of future results.

* December 31, 2016, the total recorded balances and information on the most significant recorded AROs were as follows.

		 Most Significant AROs					
	 Total ARO Recorded	Amount Recorded	% of Total	Description			
PPL	\$ 488	\$ 337	69	Ash ponds, landfills and natural gas mains			
LKE	433	337	78	Ash ponds, landfills and natural gas mains			
LG&E	145	84	58	Ash ponds, landfills and natural gas mains			
KU	288	253	88	Ash ponds and landfills			

The most significant assumptions surrounding AROs are the forecasted retirement costs (including the settlement dates and the timing of cash flows), the discount rates and the inflation rates. At December 31, 2016, a 10% increase to retirement cost would increase the ARO liabilities by \$36 million. A 0.25% decrease in the discount rate would increase the ARO liabilities by \$5 million and a 0.25% increase in the inflation rate would increase the ARO liabilities by \$5 million. There would be no significant change to the annual depreciation expense of the ARO asset or the annual accretion expense of the ARO liability as a result of these changes in assumptions.

Income Taxes (All Registrants)

Significant management judgment is required in developing the provision for income taxes, primarily due to the uncertainty related to tax positions taken or expected to be taken in tax returns, valuation allowances on deferred tax assets and whether the undistributed earnings of WPD are considered indefinitely reinvested.

Significant management judgment is required to determine the amount of benefit recognized related to an uncertain tax position. Tax positions are evaluated following a two-step process. The first step requires an entity to determine whether, based on the technical merits supporting a particular tax position, it is more likely than not (greater than a 50% chance) that the tax position will be sustained. This determination assumes that the relevant taxing authority will examine the tax position and is aware of all the relevant facts surrounding the tax position. The second step requires an entity to recognize in the financial statements the benefit of a tax position that meets the more-likely-than-not recognition criterion. The benefit recognized is measured at the largest amount of benefit that has a likelihood of realization, upon settlement, that exceeds 50%. Management considers a number of factors in assessing the benefit to be recognized, including negotiation of a settlement.

On a quarterly basis, uncertain tax positions are reassessed by considering information known as of the reporting date. Based on management's assessment of ew information, a tax benefit may subsequently be recognized for a previously unrecognized tax position, a previously recognized tax position may be erecognized, or the benefit of a previously recognized tax position may be remeasured. The amounts ultimately paid upon resolution of issues raised by taxing authorities may differ materially from the amounts accrued and may materially impact the financial statements in the future. Unrecognized tax benefits are classified as current to the extent management expects to settle an uncertain tax position by payment or receipt of cash within one year of the reporting date.

At December 31, 2016, no significant changes in unrecognized tax benefits are projected over the next 12 months.

The need for valuation allowances to reduce deferred tax assets also requires significant management judgment. Valuation allowances are initially recorded and reevaluated each reporting period by assessing the likelihood of the ultimate realization of a deferred tax asset. Management considers a number of factors in assessing the realization of a deferred tax asset, including the reversal of temporary differences, future taxable income and ongoing prudent and feasible tax planning strategies. Any tax planning strategy utilized in this assessment must meet the recognition and measurement criteria utilized to account for an uncertain tax position. Management also considers the uncertainty posed by political risk and the effect of this uncertainty on the various factors that management takes into account in evaluating the need for valuation allowances. The amount of deferred tax assets ultimately realized may differ materially from the estimates utilized in the computation of valuation allowances and may materially impact the financial statements in the future.

See Note 5 to the Financial Statements for income tax disclosures, including management's conclusion that the undistributed earnings of WPD are considered indefinitely reinvested. Based on this conclusion, PPL Global does not record U.S. income taxes on WPD's undistributed earnings.

86

Source: PPL CORP, 10-K, February 17, 2017

Provide any new provide any new provide adapted or distributed and is not warranted to be accurate, complete or timely. The user assumes all risks for any damages or losses arising from any use of this information, except to the extent such damages or losses cannot be limited or excluded by applicable law. Past financial performance is no quarantee of furtice results.

Pegulatory Assets and Liabilities

'PL)

WPD operates in an incentive-based regulatory structure under distribution licenses granted by Ofgem. As the regulatory model is incentive-based rather than a cost recovery model, WPD is not subject to accounting for the effects of certain types of regulation as prescribed by GAAP for entities subject to cost-based rate regulation. Therefore, the accounting treatment of adjustments to base demand revenue and/or allowed revenue is evaluated based on revenue recognition and contingency guidance. See Note 1 to the Financial Statements for additional information.

(All Registrants)

PPL Electric, LG&E and KU, are subject to cost-based rate regulation. As a result, the effects of regulatory actions are required to be reflected in the financial statements. Assets and liabilities are recorded that result from the regulated ratemaking process that may not be recorded under GAAP for non-regulated entities. Regulatory assets generally represent incurred costs that have been deferred because such costs are probable of future recovery in regulated customer rates. Regulatory liabilities are recognized for amounts expected to be returned through future regulated customer rates. In certain cases, regulatory liabilities are recorded based on an understanding or agreement with the regulator that rates have been set to recover costs that are expected to be incurred in the future, and the regulated entity is accountable for any amounts charged pursuant to such rates and not yet expended for the intended purpose.

Management continually assesses whether the regulatory assets are probable of future recovery by considering factors such as changes in the applicable regulatory and political environments, the ability to recover costs through regulated rates, recent rate orders to other regulated entities, and the status of any pending or potential deregulation legislation. Based on this continual assessment, management believes the existing regulatory assets are probable of recovery. This assessment reflects the current political and regulatory climate at the state and federal levels, and is subject to change in the future. If future recovery of costs ceases to be probable, the regulatory asset would be written-off. Additionally, the regulatory agencies can provide flexibility in the manner and timing of recovery of regulatory assets.

At December 31, 2016, regulatory assets and regulatory liabilities were recorded as reflected in the table below. All regulatory assets are either currently being recovered under specific rate orders, represent amounts that are expected to be recovered in future rates or benefit future periods based upon established regulatory practices.

	PPL	 PPL Electric	LKE	LG&E	KU
Regulatory assets	\$ 1,957	\$ 1,113	\$ 844	\$ 459	\$ 385
Pegulatory liabilities	1,000	83	917	424	493

ee Note 6 to the Financial Statements for additional information on regulatory assets and liabilities.

Revenue Recognition - Unbilled Revenue (LKE, LG&E and KU)

Revenues related to the sale of energy are recorded when service is rendered or when energy is delivered to customers. Because customers are billed on cycles which vary based on the timing of the actual meter reads taken throughout the month, estimates are recorded for unbilled revenues at the end of each reporting period. For LG&E and KU, such unbilled revenue amounts reflect estimates of deliveries to customers since the date of the last reading of their meters. The unbilled revenue estimates reflect consideration of factors including daily load models, estimated usage for each customer class, the effect of current and different rate schedules, the meter read schedule, the billing schedule, actual weather data and where applicable, the impact of weather normalization or other regulatory provisions of rate structures. At December 31, unbilled revenues recorded on the Balance Sheets were as follows.

		2016	2015
LKE	1 S	\$ 170	\$ 147
LG&E		75	67
KU		95	80

87

Source: PPL CORP, 10-K, February 17, 2017

The information contained herein may not be copied, adapted or distributed and is not warranted to be accurate, complete or timely. The user assumes all risks for any damages or losses arising from any use of this information, except to the extent such damages or losses cannot be limited or excluded by applicable law. Past financial performance is no quarantee of future results

Other Information (All Registrants)

. L's Audit Committee has approved the independent auditor to provide audit and audit-related services, tax services and other services permitted by Sarbanes-Oxley and SEC rules. The audit and audit-related services include services in connection with statutory and regulatory filings, reviews of offering documents and registration statements, and internal control reviews.

ITEM 7A. QUANTITATIVE AND QUALITATIVE DISCLOSURES ABOUT MARKET RISK

PPL Corporation, PPL Electric Utilities Corporation, LG&E and KU Energy LLC, Louisville Gas and Electric Company and Kentucky Utilities Company

Reference is made to "Risk Management" for the Registrants in "Item 7. Combined Management's Discussion and Analysis of Financial Condition and Results of Operations."



The information contained herein may not be copied, adapted or distributed and is not warranted to be accurate, complete or timely. The user assumes all risks for any damages or losses arising from any use of this information, except to the extent such damages or losses cannot be limited or excluded by applicable law. Past financial performance is no guarantee of future resulte.

PEPORT OF INDEPENDENT REGISTERED PUBLIC ACCOUNTING FIRM

To the Board of Directors and Shareowners of PPL Corporation

We have audited the accompanying consolidated balance sheet of PPL Corporation and subsidiaries (the "Company") as of December 31, 2016, and the related consolidated statements of income, comprehensive income, equity, and cash flows for the year then ended. Our audit also included the financial statement schedule as of and for the year ended December 31, 2016 as listed in the Index at Item 15. These financial statements and financial statement schedule are the responsibility of the Company's management. Our responsibility is to express an opinion on the financial statements and financial statement schedule based on our audit.

We conducted our audit in accordance with the standards of the Public Company Accounting Oversight Board (United States). Those standards require that we plan and perform the audit to obtain reasonable assurance about whether the financial statements are free of material misstatement. An audit includes examining, on a test basis, evidence supporting the amounts and disclosures in the financial statements. An audit also includes assessing the accounting principles used and significant estimates made by management, as well as evaluating the overall financial statement presentation. We believe that our audit provides a reasonable basis for our opinion.

In our opinion, such consolidated financial statements present fairly, in all material respects, the financial position of PPL Corporation and subsidiaries as of December 31, 2016, and the results of their operations and their cash flows for the year then ended, in conformity with accounting principles generally accepted in the United States of America. Also, in our opinion, the related financial statement schedule as of and for the year ended December 31, 2016, when considered in relation to the basic consolidated financial statements taken as a whole, presents fairly, in all material respects, the information set forth therein.

We have also audited, in accordance with the standards of the Public Company Accounting Oversight Board (United States), the Company's internal control over financial reporting as of December 31, 2016, based on the criteria established in Internal Control-Integrated Framework (2013) issued by the Committee of Sponsoring Organizations of the Treadway Commission and our report dated February 17, 2017 expressed an unqualified opinion on the Company's internal control over financial reporting.

/ Deloitte & Touche LLP

rarsippany, NJ

February 17, 2017

Source: PPL CORP, 10-K, February 17, 2017

The information contained herein may not be copied, adapted or distributed and is not warranted to be accurate, co except to the extent such damages or losses cannot be limited or excluded by applicable law. Past financial performa all risks for any damages or losses arising from any use of this information.

"EPORT OF INDEPENDENT REGISTERED PUBLIC ACCOUNTING FIRM

to the Board of Directors and Shareowners of PPL Corporation

We have audited the internal control over financial reporting of PPL Corporation and subsidiaries (the "Company") as of December 31, 2016, based on criteria established in Internal Control-Integrated Framework (2013) issued by the Committee of Sponsoring Organizations of the Treadway Commission. The Company's management is responsible for maintaining effective internal control over financial reporting and for its assessment of the effectiveness of internal control over financial reporting, included in Management's Report on Internal Control over Financial Reporting at Item 9A. Our responsibility is to express an opinion on the Company's internal control over financial reporting based on our audit.

We conducted our audit in accordance with the standards of the Public Company Accounting Oversight Board (United States). Those standards require that we plan and perform the audit to obtain reasonable assurance about whether effective internal control over financial reporting was maintained in all material respects. Our audit included obtaining an understanding of internal control over financial reporting, assessing the risk that a material weakness exists, testing and evaluating the design and operating effectiveness of internal control based on the assessed risk, and performing such other procedures as we considered necessary in the circumstances. We believe that our audit provides a reasonable basis for our opinion.

A company's internal control over financial reporting is a process designed by, or under the supervision of, the company's principal executive and principal financial officers, or persons performing similar functions, and effected by the company's board of directors, management, and other personnel to provide reasonable assurance regarding the reliability of financial reporting and the preparation of financial statements for external purposes in accordance with generally accepted accounting principles. A company's internal control over financial reporting includes those policies and procedures that (1) pertain to the maintenance of records that, in reasonable detail, accurately and fairly reflect the transactions and dispositions of the assets of the company; (2) provide reasonable assurance that transactions are recorded as necessary to permit preparation of financial statements in accordance with generally accepted accounting principles, and that receipts and expenditures of the company are being made only in accordance with authorizations of management and directors of the company; and (3) provide reasonable assurance regarding prevention or timely detection of unauthorized equisition, use, or disposition of the company's assets that could have a material effect on the financial statements.

Because of the inherent limitations of internal control over financial reporting, including the possibility of collusion or improper management override of controls, material misstatements due to error or fraud may not be prevented or detected on a timely basis. Also, projections of any evaluation of the effectiveness of the internal control over financial reporting to future periods are subject to the risk that the controls may become inadequate because of changes in conditions, or that the degree of compliance with the policies or procedures may deteriorate.

In our opinion, the Company maintained, in all material respects, effective internal control over financial reporting as of December 31, 2016, based on the criteria established in Internal Control - Integrated Framework (2013) issued by the Committee of Sponsoring Organizations of the Treadway Commission.

We have also audited, in accordance with the standards of the Public Company Accounting Oversight Board (United States), the consolidated financial statements and financial statement schedule as of and for the year ended December 31, 2016 of the Company, and our report dated February 17, 2017, expressed an unqualified opinion on those financial statements and financial statement schedule.

/s/ Deloitte & Touche LLP

Parsippany, NJ

February 17, 2017

Source: PPL CORP, 10-K, February 17, 2017

formation contained herein may not be copied, adapted or distributed and is not warranted to be accurate, complete or timely. The user assumes all risks for any damages or losses arising from any use of this information, to the extent such damages or losses cannot be limited or excluded by applicable law. Past financial performance is no guarantee of future results.

Report of Independent Registered Public Accounting Firm

ne Board of Directors and Shareowners of PPL Corporation

We have audited the accompanying consolidated balance sheet of PPL Corporation and subsidiaries as of December 31, 2015, and the related consolidated statements of income, comprehensive income, equity, and cash flows for each of the two years in the period ended December 31, 2015. Our audits also included the financial statement schedule listed in the Index at Item 15(a)(2) as of December 31, 2015 and for each of the two years in the period ended December 31, 2015. These financial statements and schedule are the responsibility of the Company's management. Our responsibility is to express an opinion on these financial statements and schedule based on our audits.

We conducted our audits in accordance with the standards of the Public Company Accounting Oversight Board (United States). Those standards require that we plan and perform the audit to obtain reasonable assurance about whether the financial statements are free of material misstatement. An audit includes examining, on a test basis, evidence supporting the amounts and disclosures in the financial statements. An audit also includes assessing the accounting principles used and significant estimates made by management, as well as evaluating the overall financial statement presentation. We believe that our audits provide a reasonable basis for our opinion.

In our opinion, the financial statements referred to above present fairly, in all material respects, the consolidated financial position of PPL Corporation and subsidiaries at December 31, 2015, and the consolidated results of their operations and their cash flows for each of the two years in the period ended December 31, 2015, in conformity with U.S. generally accepted accounting principles. Also, in our opinion, the related financial statement schedule as of December 31, 2015 and for each of the two years in the period ended December 31, 2015, when considered in relation to the basic financial statements taken as a whole, presents fairly in all material respects the information set forth therein.

We also have audited, in accordance with the standards of the Public Company Accounting Oversight Board (United States), PPL Corporation and subsidiaries' internal control over financial reporting as of December 31, 2015, based on criteria established in Internal Control-Integrated Framework issued by the Committee of Sponsoring Organizations of the Treadway Commission (2013 framework) and our report dated February 19, 2016, expressed an unqualified opinion thereon.

/s/ Ernst & Young LLP

Philadelphia, Pennsylvania February 19, 2016

91

Source: PPL CORP, 10-K, February 17, 2017

Powered by Morningstar * Document Research

the extent such damages or losses cannot be limited or excluded by applicable law. Past financial performance is no guarantee of future results

"EPORT OF INDEPENDENT REGISTERED PUBLIC ACCOUNTING FIRM

10 the Board of Directors and Shareowner of PPL Electric Utilities Corporation

We have audited the accompanying consolidated balance sheet of PPL Electric Utilities Corporation and subsidiaries (the "Company") as of December 31, 2016, and the related consolidated statements of income, equity, and cash flows for the year then ended. These financial statements are the responsibility of the Company's management. Our responsibility is to express an opinion on the financial statements based on our audit.

We conducted our audit in accordance with the standards of the Public Company Accounting Oversight Board (United States). Those standards require that we plan and perform the audit to obtain reasonable assurance about whether the financial statements are free of material misstatement. The Company is not required to have, nor were we engaged to perform, an audit of its internal control over financial reporting. Our audit included consideration of internal control over financial reporting as a basis for designing audit procedures that are appropriate in the circumstances, but not for the purpose of expressing an opinion on the effectiveness of the Company's internal control over financial reporting. Accordingly, we express no such opinion. An audit also includes examining, on a test basis, evidence supporting the amounts and disclosures in the financial statements, assessing the accounting principles used and significant estimates made by management, as well as evaluating the overall financial statement presentation. We believe that our audit provides a reasonable basis for our opinion.

In our opinion, such consolidated financial statements present fairly, in all material respects, the financial position of PPL Electric Utilities Corporation and subsidiaries as of December 31, 2016, and the results of their operations and their cash flows for the year then ended, in conformity with accounting principles generally accepted in the United States of America.

/s/ Deloitte & Touche LLP

Parsippany, NJ

ebruary 17, 2017

Source: PPL CORP, 10-K, February 17, 2017

The information contained herein may not be copied, adapted or distributed and is not warranted to be accurate, complete or timely. The user assumes all risks for any damages or losses arising from any use of this information, except to the extent such damages or losses cannot be limited or excluded by applicable law. Past financial performance is no guarantee of future results.

Report of Independent Registered Public Accounting Firm

ne Board of Directors and Shareowner of PPL Electric Utilities Corporation

We have audited the accompanying consolidated balance sheet of PPL Electric Utilities Corporation and subsidiaries as of December 31, 2015, and the related consolidated statements of income, equity, and cash flows for each of the two years in the period ended December 31, 2015. These financial statements are the responsibility of the Company's management. Our responsibility is to express an opinion on these financial statements based on our audits.

We conducted our audits in accordance with the standards of the Public Company Accounting Oversight Board (United States). Those standards require that we plan and perform the audit to obtain reasonable assurance about whether the financial statements are free of material misstatement. We were not engaged to perform an audit of the Company's internal control over financial reporting. Our audits included consideration of internal control over financial reporting as a basis for designing audit procedures that are appropriate in the circumstances, but not for the purpose of expressing an opinion on the effectiveness of the Company's internal control over financial reporting. Accordingly, we express no such opinion. An audit also includes examining, on a test basis, evidence supporting the amounts and disclosures in the financial statements, assessing the accounting principles used and significant estimates made by management, and evaluating the overall financial statement presentation. We believe that our audits provide a reasonable basis for our opinion.

In our opinion, the financial statements referred to above present fairly, in all material respects, the consolidated financial position of PPL Electric Utilities Corporation and subsidiaries at December 31, 2015, and the consolidated results of their operations and their cash flows for each of the two years in the period ended December 31, 2015, in conformity with U.S. generally accepted accounting principles.

/s/ Ernst & Young LLP

Philadelphia, Pennsylvania February 19, 2016

93

Powered by Morningstar " Document Research SM

The information contained herein may not be copied, adapted or distributed and is not warranted to be accurate, complete or timely. The user assumes all risks for any damages or losses arising from any use of this information, except to the extent such damages or losses cannot be limited or excluded by applicable law. Past financial performance is no quarantee of future results.

"EPORT OF INDEPENDENT REGISTERED PUBLIC ACCOUNTING FIRM

. o the Board of Directors and Sole Member of LG&E and KU Energy LLC

We have audited the accompanying consolidated balance sheet of LG&E and KU Energy LLC and subsidiaries (the "Company") as of December 31, 2016, and the related consolidated statements of income, comprehensive income, equity, and cash flows for the year then ended. Our audit also included the financial statement schedule as of and for the year ended December 31, 2016 as listed in the Index at Item 15. These financial statements and financial statement schedule are the responsibility of the Company's management. Our responsibility is to express an opinion on the financial statements and financial statement schedule based on our audit.

We conducted our audit in accordance with the standards of the Public Company Accounting Oversight Board (United States). Those standards require that we plan and perform the audit to obtain reasonable assurance about whether the financial statements are free of material misstatement. The Company is not required to have, nor were we engaged to perform, an audit of its internal control over financial reporting. Our audit included consideration of internal control over financial reporting as a basis for designing audit procedures that are appropriate in the circumstances, but not for the purpose of expressing an opinion on the effectiveness of the Company's internal control over financial reporting. Accordingly, we express no such opinion. An audit also includes examining, on a test basis, evidence supporting the amounts and disclosures in the financial statements, assessing the accounting principles used and significant estimates made by management, as well as evaluating the overall financial statement presentation. We believe that our audit provides a reasonable basis for our opinion.

In our opinion, such consolidated financial statements present fairly, in all material respects, the financial position of LG&E and KU Energy LLC and subsidiaries as of December 31, 2016, and the results of their operations and their cash flows for the year then ended, in conformity with accounting principles generally accepted in the United States of America. Also, in our opinion, the related financial statement schedule as of and for the year ended December 31, 2016, when considered in relation to the basic consolidated financial statements taken as a whole, presents fairly in all material respects the information set forth therein.

/s/ Deloitte & Touche LLP

ouisville, Kentucky

February 17, 2017

Source: PPL CORP, 10-K, February 17, 2017

Powered by Morningstar " Document Researchs

The information contained herein may not be copied, adapted or distributed and is not warranted to be accurate, complete or timely. The user assumes all risks for any damages or losses arising from any use of this information, except to the extent such damages or losses cannot be limited or excluded by applicable law. Past financial performance is no quarantee of future results.

Report of Independent Registered Public Accounting Firm

ie Board of Directors and Sole Member of LG&E and KU Energy LLC

We have audited the accompanying consolidated balance sheet of LG&E and KU Energy LLC and subsidiaries as of December 31, 2015, and the related consolidated statements of income, comprehensive income, equity, and cash flows for each of the two years in the period ended December 31, 2015. Our audits also included the financial statement schedule listed in the Index at Item 15(a)(2) as of December 31, 2015 and for each of the two years in the period ended December 31, 2015. These financial statements and schedule are the responsibility of the Company's management. Our responsibility is to express an opinion on these financial statements and schedule based on our audits.

We conducted our audits in accordance with the standards of the Public Company Accounting Oversight Board (United States). Those standards require that we plan and perform the audit to obtain reasonable assurance about whether the financial statements are free of material misstatement. We were not engaged to perform an audit of the Company's internal control over financial reporting. Our audits included consideration of internal control over financial reporting as a basis for designing audit procedures that are appropriate in the circumstances, but not for the purpose of expressing an opinion on the effectiveness of the Company's internal control over financial reporting. Accordingly, we express no such opinion. An audit also includes examining, on a test basis, evidence supporting the amounts and disclosures in the financial statements, assessing the accounting principles used and significant estimates made by management, and evaluating the overall financial statement presentation. We believe that our audits provide a reasonable basis for our opinion.

In our opinion, the financial statements referred to above present fairly, in all material respects, the consolidated financial position of LG&E and KU Energy LLC and subsidiaries at December 31, 2015, and the consolidated results of their operations and their cash flows for each of the two years in the period ended December 31, 2015, in conformity with U.S. generally accepted accounting principles. Also, in our opinion, the related financial statement schedule as of December 31, 2015 and for each of the two years ended December 31, 2015, when considered in relation to the basic financial statements taken as a whole, presents fairly in all material respects the information set forth therein.

/s/ Ernst & Young LLP

Louisville, Kentucky February 19, 2016

95

Powered by Morningstar " Document Research

The information contained herein may not be copied, adapted or distributed and is not warranted to be accurate, complete or timely. The user assumes all risks for any damages or losses arising from any use of this information, except to the extent such damages or losses cannot be limited or excluded by applicable law. Past financial nerformance is no quarantee of future resulte.

TEPORT OF INDEPENDENT REGISTERED PUBLIC ACCOUNTING FIRM

. o the Board of Directors and Stockholder of Louisville Gas and Electric Company

We have audited the accompanying balance sheet of Louisville Gas and Electric Company (the "Company") as of December 31, 2016, and the related statements of income, equity, and cash flows for the year then ended. These financial statements are the responsibility of the Company's management. Our responsibility is to express an opinion on these financial statements based on our audit.

We conducted our audit in accordance with the standards of the Public Company Accounting Oversight Board (United States). Those standards require that we plan and perform the audit to obtain reasonable assurance about whether the financial statements are free of material misstatement. The Company is not required to have, nor were we engaged to perform, an audit of its internal control over financial reporting. Our audit included consideration of internal control over financial reporting as a basis for designing audit procedures that are appropriate in the circumstances, but not for the purpose of expressing an opinion on the effectiveness of the Company's internal control over financial reporting. Accordingly, we express no such opinion. An audit also includes examining, on a test basis, evidence supporting the amounts and disclosures in the financial statements, assessing the accounting principles used and significant estimates made by management, as well as evaluating the overall financial statement presentation. We believe that our audit provides a reasonable basis for our opinion.

In our opinion, such financial statements present fairly, in all material respects, the financial position of the Company as of December 31, 2016, and the results of its operations and its cash flows for the year then ended, in conformity with accounting principles generally accepted in the United States of America.

/s/ Deloitte & Touche LLP

Louisville, Kentucky

February 17, 2017

96

Powered by Morningstar " Document Research SM

Provide the second seco

Report of Independent Registered Public Accounting Firm

1e Board of Directors and Stockholder of Louisville Gas and Electric Company

We have audited the accompanying balance sheet of Louisville Gas and Electric Company as of December 31, 2015, and the related statements of income, equity and cash flows for each of the two years in the period ended December 31, 2015. These financial statements are the responsibility of the Company's management. Our responsibility is to express an opinion on these financial statements based on our audits.

We conducted our audits in accordance with the standards of the Public Company Accounting Oversight Board (United States). Those standards require that we plan and perform the audit to obtain reasonable assurance about whether the financial statements are free of material misstatement. We were not engaged to perform an audit of the Company's internal control over financial reporting. Our audits included consideration of internal control over financial reporting as a basis for designing audit procedures that are appropriate in the circumstances, but not for the purpose of expressing an opinion on the effectiveness of the Company's internal control over financial reporting. Accordingly, we express no such opinion. An audit also includes examining, on a test basis, evidence supporting the amounts and disclosures in the financial statements, assessing the accounting principles used and significant estimates made by management, and evaluating the overall financial statement presentation. We believe that our audits provide a reasonable basis for our opinion.

In our opinion, the financial statements referred to above present fairly, in all material respects, the financial position of Louisville Gas and Electric Company at December 31, 2015, and the results of its operations and its cash flows for each of the two years in the period ended December 31, 2015, in conformity with U.S. generally accepted accounting principles.

/s/ Ernst & Young LLP

Louisville, Kentucky February 19, 2016

97

Powered by Morningstar" Document Research

The information contained herein may not be copied, adapted or distributed and is not warranted to be accurate, complete or timely. The user assumes all risks for any damages or losses arising from any use of this information, except to the extent such damages or losses cannot be limited or excluded by applicable law. Past financial performance is no quarantee of future results.

REPORT OF INDEPENDENT REGISTERED PUBLIC ACCOUNTING FIRM

to the Board of Directors and Stockholder of Kentucky Utilities Company

We have audited the accompanying balance sheet of Kentucky Utilities Company (the "Company") as of December 31, 2016, and the related statements of income, equity, and cash flows for the year then ended. These financial statements are the responsibility of the Company's management. Our responsibility is to express an opinion on these financial statements based on our audit.

We conducted our audit in accordance with the standards of the Public Company Accounting Oversight Board (United States). Those standards require that we plan and perform the audit to obtain reasonable assurance about whether the financial statements are free of material misstatement. The Company is not required to have, nor were we engaged to perform, an audit of its internal control over financial reporting. Our audit included consideration of internal control over financial reporting as a basis for designing audit procedures that are appropriate in the circumstances, but not for the purpose of expressing an opinion on the effectiveness of the Company's internal control over financial reporting. Accordingly, we express no such opinion. An audit also includes examining, on a test basis, evidence supporting the amounts and disclosures in the financial statements, assessing the accounting principles used and significant estimates made by management, as well as evaluating the overall financial statement presentation. We believe that our audit provides a reasonable basis for our opinion.

In our opinion, such financial statements present fairly, in all material respects, the financial position of the Company as of December 31, 2016, and the results of its operations and its cash flows for the year then ended, in conformity with accounting principles generally accepted in the United States of America.

/s/ Deloitte & Touche LLP

Louisville, Kentucky

February 17, 2017

Source: PPL CORP, 10-K, February 17, 2017

Powered by Morningstar[®] Document ResearchSM

The information contained herein may not be copied, adapted or distributed and is not warranted to be accurate, complete or timely. The user assumes all risks for any damages or losses arising from any use of this information, except to the extent such damages or losses cannot be limited or excluded by applicable law. Past financial performance is no quarantee of future results.

Report of Independent Registered Public Accounting Firm

ie Board of Directors and Stockholder of Kentucky Utilities Company

We have audited the accompanying balance sheet of Kentucky Utilities Company as of December 31, 2015, and the related statements of income, equity and cash flows for each of the two years in the period ended December 31, 2015. These financial statements are the responsibility of the Company's management. Our responsibility is to express an opinion on these financial statements based on our audits.

We conducted our audits in accordance with the standards of the Public Company Accounting Oversight Board (United States). Those standards require that we plan and perform the audit to obtain reasonable assurance about whether the financial statements are free of material misstatement. We were not engaged to perform an audit of the Company's internal control over financial reporting. Our audits included consideration of internal control over financial reporting as a basis for designing audit procedures that are appropriate in the circumstances, but not for the purpose of expressing an opinion on the effectiveness of the Company's internal control over financial reporting. Accordingly, we express no such opinion. An audit also includes examining, on a test basis, evidence supporting the amounts and disclosures in the financial statements, assessing the accounting principles used and significant estimates made by management, and evaluating the overall financial statement presentation. We believe that our audits provide a reasonable basis for our opinion.

In our opinion, the financial statements referred to above present fairly, in all material respects, the financial position of Kentucky Utilities Company at December 31, 2015, and the results of its operations and its cash flows for each of the two years in the period ended December 31, 2015, in conformity with U.S. generally accepted accounting principles.

/s/ Ernst & Young LLP

Louisville, Kentucky February 19, 2016

99

Powered by Morningstar * Document Research SM

Provide the contract of the second provided and the provided and is not warranted to be accurate, complete or timely. The user assumes all risks for any damages or losses arising from any use of this information, except to the extent such damages or losses cannot be limited or excluded by applicable law. Past financial performance is no quarantee of future results.

(THIS PAGE LEFT BLANK INTENTIONALLY.)

100

Source: PPL CORP, 10-K, February 17, 2017
Powered by Morningstar[®] Document Research^{®M}
The information contained herein may not be copied, adapted or distributed and is not warranted to be accurate, complete or timely. The user assumes all risks for any damages or losses arising from any use of this information,
except to the extent such damages or losses cannot be limited or excluded by applicable law. Past financial performance is no guarantee of future neutre.

TEM 8. FINANCIAL STATEMENTS AND SUPPLEMENTARY DATA

CONSOLIDATED STATEMENTS OF INCOME FOR THE YEARS ENDED DECEMBER 31,

PPL Corporation and Subsidiaries

(Millions of Dollars, except share data)

		2016		2015		2014
Operating Revenues	\$	7,517	\$	7,669	\$	7,852
Operating Expenses						
Operation						
Fuel		791		863		965
Energy purchases		706		855		924
Other operation and maintenance		1,745		1,938		1,856
Depreciation		926		883		923
Taxes, other than income		301		299		317
Total Operating Expenses		4,469		4,838		4,985
Operating Income		3,048		2,831		2,867
Other Income (Expense) - net		390		108		105
Interest Expense		888	_	871		843
Income from Continuing Operations Before Income Taxes		2,550		2,068		2,129
icome Taxes		648		465		692
Income from Continuing Operations After Income Taxes		1,902		1,603		1,437
Income (Loss) from Discontinued Operations (net of income taxes) (Note 8)		_		(921)		300
Net Income	\$	1,902	\$	682	\$	1,737
Earnings Per Share of Common Stock:						
Income from Continuing Operations After Income Taxes Available to PPL Common Shareowners:						
Basic	\$	2.80	\$	2.38	\$	2.10
Diluted	\$	2.79	5	2.38	5	2.19 2.16
Net Income Available to PPL Common Shareowners:	9	2.13	Ð	2.57	3	2.10
Basic	\$	2.80	\$	1.01	S	2.64
Diluted	\$	2.79	\$	1.01	5	2.61
Dividends Declared Per Share of Common Stock	\$	1.52	\$	1.50	\$	1.49
Weighted-Average Shares of Common Stock Outstanding (in thousands)						
Basic		677,592		669,814		653,504
Diluted		680,446		672,586		665,973

The accompanying Notes to Financial Statements are an integral part of the financial statements.

Source: PPL CORP, 10-K, February 17, 2017

Powered by Morningstar[®] Document ResearchSM

The information contained herein may not be copied, adapted or distributed and is not warranted to be accurate, complete or timely. The user assumes all risks for any damages or losses arising from any use of this information, except to the extent such damages or losses cannot be limited or excluded by anolicable law. Past linancial performance is no supreme of future multiple.

^ONSOLIDATED STATEMENTS OF COMPREHENSIVE INCOME OR THE YEARS ENDED DECEMBER 31, PPL Corporation and Subsidiaries

(Millions of Dollars)

	2016		2015	2014	
Net income	\$	1,902	\$ 682	\$ 1,737	
Other comprehensive income (loss):					
Amounts arising during the period - gains (losses), net of tax (expense) benefit:					
Foreign currency translation adjustments, net of tax of (\$4), \$1, (\$8)		(1,107)	(234)	(275)	
Available-for-sale securities, net of tax of \$0, (\$9), (\$39)		(1,107)	(254)	(275)	
Qualifying derivatives, net of tax of (\$18), \$0, \$23		91	26	(10)	
Defined benefit plans:		71	20	(10)	
Prior service costs, net of tax of \$2, \$6, (\$4)		(3)	(9)	5	
Net actuarial gain (loss), net of tax of \$40, \$67, \$225		(61)	(366)	(509)	
Reclassifications to net income - (gains) losses, net of tax expense (benefit):		(01)	(500)	(309)	
Available-for-sale securities, net of tax of \$0, \$2, \$7			(2)	(6)	
Qualifying derivatives, net of tax of \$21, (\$15), \$23		(91)	(2)	(64)	
Equity investees' other comprehensive (income) loss, net of tax of \$0, \$0, \$0		(1)	(1)	(04)	
Defined benefit plans:		(1)	(1)		
Prior service costs, net of tax of (\$1), \$0, (\$3)		1		1	
Net actuarial (gain) loss, net of tax of (\$35), (\$46), (\$34)		121	146	111	
Total other comprehensive income (loss)		(1,050)	(430)		
		(1,030)	(430)	(709)	
Comprehensive income	\$	852	\$ 252	\$ 1.028	

The accompanying Notes to Financial Statements are an integral part of the financial statements.

Source: PPL CORP, 10-K, February 17, 2017
Powered by Morningstar[®] Document Research^{®M}
The information contained herein may not be copied, adapted or distributed and is not warranted to be accurate, complete or timely. The user assumes all risks for any damages or losses arising from any use of this information,
except to the extent such damages or losses cannot be limited or excluded by applicable law. Past financial performance is no surranted of future results.

^ONSOLIDATED STATEMENTS OF CASH FLOWS FOR THE YEARS ENDED DECEMBER 31, PL Corporation and Subsidiaries

(Infillions of Dollars)

ash Flows from Operating Activities	2016	2015	2014
Net income	\$ 1,902	s (82	C
Loss (income) from discontinued operations (net of income taxes)	5 1,502	\$ 682	\$ 1,73
Income from continuing operations (net of income taxes)	1,902	921	(30
Adjustments to reconcile Income from continuing operations (net of taxes) to net cash provided by (used in) operating activities- continuing operations	1,902	1,603	1,43
Depreciation	926	883	923
Amortization	80	59	6
Defined benefit plans - expense (income)	(40)	56	4
Deferred income taxes and investment tax credits	560	428	660
Unrealized (gains) losses on derivatives, and other hedging activities	19	(77)	(18
Adjustment to WPD line loss accrual	_		65
Other	16	17	66
Change in current assets and current liabilities	10	17	00
Accounts receivable	(15)	47	(12)
Accounts payable	57		(123
Unbilled revenues		(116)	40
Prepayments	(63)	54	22
Taxes payable	(4)	(23)	87
Regulatory assets and liabilities, net	31	(175)	161
Other	(59)	42	(7
Other operating activities	(31)	40	30
Defined benefit plans - funding			
Settlement of interest rate swaps	(427)	(499)	(384
Other assets	(9)	(101)	
Other liabilities	42	(19)	9
	(95)	53	23
Net cash provided by (used in) operating activities - continuing operations	2,890	2,272	2,941
Net cash provided by (used in) operating activities - discontinued operations		343	462
Net cash provided by (used in) operating activities	2,890	2,615	3,403
ash Flows from Investing Activities			
Expenditures for property, plant and equipment	(2,920)	(3,533)	(3,674
Expenditures for intangible assets	(37)	(37)	(49
Purchases of other investments		-	(120
Proceeds from the sale of other investments	2	136	
Net decrease in restricted cash and cash equivalents	8	8	19
Other investing activities	29	(13)	(2
Net cash provided by (used in) investing activities - continuing operations	(2,918)	(3,439)	(3,826)
Net cash provided by (used in) investing activities - discontinued operations	_	(149)	497
Net cash provided by (used in) investing activities	(2,918)	(3,588)	(3,329)
sh Flows from Financing Activities			(-,)
Issuance of long-term debt	1,342	2,236	296
Retirement of long-term debt	(930)	(1,000)	(237)
Settlement of cross currency swaps	46	(1,000)	(257)
Issuance of common stock		202	
Payment of common stock dividends	144	203	1,074
Net increase in short-term debt	(1,030)	(1,004)	(967)
Other financing activities	29	94	147
Net cash provided by (used in) financing activities - continuing operations	(40)	(47)	(51)
Net cash provided by (used in) financing activities - discontinued operations	(439)	482	262
	_	(546)	(846)
Net cash distributions to parent from discontinued operations		132	1,167
Net cash provided by (used in) financing activities	(439)	68	583
feet of Exchange Rates on Cash and Cash Equivalents	(28)	(10)	(8)
t (Increase) Decrease in Cash and Cash Equivalents included in Discontinued Operations	-	352	(113

Source: PPL CORP. 10-K. February 17, 2017 Powered by Morningstar[®] Document Research⁹⁴ The information contained herein may not be copied, adapted or distributed and is not warranted to be accurate, complete or timely. The user assumes all risks for any damages or losses arising from any use of this information, except to the extent such damages or losses cannot be limited or excluded by applicable law. Past financial performance is no quarantee of future results.

Cash Equivalents (495) (563)	536
g of Period 836 1,399	863
riod \$ 341 \$ 836 \$	1,399
ow Information	
l for:	
\$ 854 \$ 822 \$	959
S 70 S 179 S	190
plant and equipment at December 31, \$ 281 \$ 310 \$	458
assets at December 31, \$ 117 \$ 55 \$	19
The accompanying Notes to Financial Statements are an integral part of the financial statements.	

Source: PPL CORP, 10-K, February 17, 2017 The information contained herein may not be copied, adapted or distributed and is not warranted to be accurate, complete or timely. The user assumes all risks for any damages or losses arising from any use of this information, except to the extent such damages or losses cannot be limited or excluded by applicable law. Past financial performance is no surrantee of future results.

CONSOLIDATED BALANCE SHEETS AT DECEMBER 31,

PL Corporation and Subsidiaries

Assets		2016	2015		
Current Assets					
Cash and cash equivalents	e	241 0			
Accounts receivable (less reserve: 2016, \$54; 2015, \$41)	\$	341 \$	830		
Customer			17		
Other		666	67.		
Unbilled revenues		46 480	55		
Fuel, materials and supplies		356	45		
Prepayments		63	35		
Price risk management assets		63	60		
Other current assets		52	13		
Total Current Assets		2,067	2,64		
Property, Plant and Equipment					
Regulated utility plant		34,674	34,39		
Less: accumulated depreciation - regulated utility plant		6,013	5,68		
Regulated utility plant, net		28,661	28,71		
Non-regulated property, plant and equipment		413	51		
Less: accumulated depreciation - non-regulated property, plant and equipment		134	16		
Non-regulated property, plant and equipment, net		279	35		
Construction work in progress		1,134	1,31		
Property, Plant and Equipment, net		30,074	30,38		
Other Noncurrent Assets					
Regulatory assets		1,918	1 72		
Goodwill		3,060	1,73		
Other intangibles		700	3,550		
Price risk management assets		336	150		
Other noncurrent assets		160	15		
Total Other Noncurrent Assets		6,174	6,273		
Fotal Assets	\$	38,315 \$	39,301		

The accompanying Notes to Financial Statements are an integral part of the financial statements.

Source: PPL CORP, 10-K, February 17, 2017 The information contained herein may not be copied, adapted or distributed and is not warranted to be accurate, complete or timely. The user assumes all risks for any damages or losses arising from any use of this information, except to the extent such damages or losses cannot be limited or excluded by applicable law. Past financial performance is no guarantee of future results

CONSOLIDATED BALANCE SHEETS AT DECEMBER 31,

PL Corporation and Subsidiaries

Liebilities and Fault	2016		2015		
Liabilities and Equity Current Liabilities					
Short-term debt					
Long-term debt due within one year	\$	923 \$	916		
Accounts payable		518	485		
Taxes		820	812		
Interest		101	85		
Dividends		270	303		
Customer deposits		259	255		
Regulatory liabilities		276	326		
Other current liabilities		101	145		
Total Current Liabilities		569	549		
i otal Current Liabilities		3,837	3,876		
Long-term Debt	1	7,808	18,563		
Deferred Credits and Other Noncurrent Liabilities					
Deferred income taxes					
Investment tax credits		3,889	3,440		
Accrued pension obligations		132	128		
Asset retirement obligations		1,001	1,405		
Regulatory liabilities		428	536		
Other deferred credits and noncurrent liabilities		899	945		
Total Deferred Credits and Other Noncurrent Liabilities		422	489 6,943		
			0,715		
Commitments and Contingent Liabilities (Notes 5, 6 and 13)					
Equity					
Common stock - \$0.01 par value (a)		7	7		
Additional paid-in capital		9,841	9,687		
Earnings reinvested		3,829	2,953		
Accumulated other comprehensive loss		3,778)	(2,728)		
Total Equity		9,899	9,919		
Total Liabilities and Equity	\$ 38	8,315 \$	39,301		
Total Liabilities and Equity	\$ 38	,315 \$	39		

(a) 1,560,000 shares authorized; 679,731 shares issued and outstanding at December 31, 2016; 780,000 shares authorized; 673,857 shares issued and outstanding at December 31, 2015.

The accompanying Notes to Financial Statements are an integral part of the financial statements.

The information contained herein may not be copied, adapted or distributed and is not warranted to be accurate, complete or timely. The user assumes all risks for any damages or losses arising from any use of this information, except to the extent such damages or losses cannot be limited or excluded by applicable law. Past financial performance is no guarantee of future results.

^ONSOLIDATED STATEMENTS OF EQUITY PL Corporation and Subsidiaries

	PPL Shareowners									
	Common stock shares outstanding (a)		Common stock		Additional paid-in capital		Earnings reinvested		ccumulated other comprehensive loss	Total
December 31, 2013	630,321	\$	6	\$	8,316	\$	5,709	\$	(1,565)	\$ 12,466
Common stock issued	35,528		1		1,089				()	1.090
Stock-based compensation					28					28
Net income							1,737			1,737
Dividends and dividend equivalents							(984)			(984)
Other comprehensive income (loss)							(50.)		(709)	(709)
December 31, 2014	665,849	\$	7	\$	9,433	\$	6,462	\$	(2,274)	\$ 13,628
Common stock issued	8,008				249					249
Stock-based compensation	.,				5					249
Net income					5		682			682
Dividends and dividend equivalents							(1,010)			(1,010)
Distribution of PPL Energy Supply (Note 8)							(3,181)		(24)	(3,205)
Other comprehensive income (loss)							(5,101)		(430)	(430)
December 31, 2015	673,857	\$	7	\$	9,687	\$	2,953	\$	(2,728)	\$ 9,919
Common stock issued	5,874				185					185
tock-based compensation	-,-, -				(31)					(31)
let income					(51)		1,902			1,902
Dividends and dividend equivalents							(1,033)			(1,033)
Other comprehensive income (loss)							(1,033)		(1,050)	(1,053) $(1,050)$
Adoption of stock-based compensation guidance cumulative effect adjustment (Note 1)							7		(1,050)	(1,030)
December 31, 2016	679,731	\$	7	\$	9,841	\$	3,829	\$	(3,778)	\$ 9,899

(a) Shares in thousands. Each share entitles the holder to one vote on any question presented at any shareowners' meeting.

The accompanying Notes to Financial Statements are an integral part of the financial statements.

106

Source: PPL CORP, 10-K, February 17, 2017 The information contained herein may not be copied, adapted or distributed and is not warranted to be accurate, complete or timely. The user assumes all risks for any damages or losses arising from any use of this information, except to the extent such damages or losses cannot be limited or excluded by applicable law. Past financial performance is no guarantee of future results.

(:

(THIS PAGE LEFT BLANK INTENTIONALLY.)

107

Source: PPL CORP, 10-K, February 17, 2017 The information contained herein may not be copied, adapted or distributed and is not warranted to be accurate, complete or timely. The user assumes all risks for any damages or losses arising from any use of this information, except to the extent such damages or losses cannot be limited or excluded by applicable law. Past financial performance is no quarantee of future occurits.

ONSOLIDATED STATEMENTS OF INCOME FOR THE YEARS ENDED DECEMBER 31,

, PL Electric Utilities Corporation and Subsidiaries

(Millions of Dollars)

	2016		2015	2014	
Operating Revenues	\$ 2,	56 5	\$ 2,124	\$	2,044
Operating Expenses					
Operation					
Energy purchases		535	657		587
Energy purchases from affiliate		_	14		84
Other operation and maintenance		599	607		543
Depreciation		53	214		185
Taxes, other than income		05	94		107
Total Operating Expenses	1,	92	1,586		1,506
Operating Income		64	538		538
Other Income (Expense) - net		17	8		7
Interest Expense		29	130		122
Income Before Income Taxes	:	52	416		423
icome Taxes	2	12	164		160
Net Income (a)	\$ 3	40 S	252	S	263

(a) Net income equals comprehensive income.

The accompanying Notes to Financial Statements are an integral part of the financial statements.

Source: PPL CORP. 10-K. February 17, 2017
The information contained herein may not be copied, adapted or distributed and is not warranted to be accurate, complete or timely. The user assumes all risks for any damages or losses arising from any use of this information, execution the lemited or excluded by applicable law. Best financial and another or timely. The user assumes all risks for any damages or losses arising from any use of this information,

^ONSOLIDATED STATEMENTS OF CASH FLOWS FOR THE YEARS ENDED DECEMBER 31,

PL Electric Utilities Corporation and Subsidiaries

...fillions of Dollars)

Cash Flows from Operating Activities	20		2015		 2014
Net income	0				
Adjustments to reconcile net income to net cash provided by (used in) operating activities	\$	340	\$	252	\$ 263
Depreciation					
Amortization		253		214	185
Defined benefit plans - expense		32		26	19
Deferred income taxes and investment tax credits		11		16	15
Other		221		220	87
		(13)		(12)	(23)
Change in current assets and current liabilities					
Accounts receivable		16		50	(64)
Accounts payable		58		(107)	30
Unbilled revenues		(23)		22	3
Prepayments		43		(1)	1
Regulatory assets and liabilities		(62)		35	5
Taxes payable		(12)		(108)	75
Other		(7)		21	10
Other operating activities					
Defined benefit plans - funding		_		(33)	(23)
Other assets		19		(10)	19
Other liabilities		(4)		17	11
Net cash provided by (used in) operating activities		872		602	 613
	-				 010
ash Flows from Investing Activities					
Expenditures for property, plant and equipment		(1,125)		(1,097)	(931)
Expenditures for intangible assets		(9)		(10)	(26)
Net decrease in notes receivable from affiliate				_	150
Other investing activities		4		(1)	16
Net cash provided by (used in) investing activities		(1,130)		(1,108)	(791)
Cash Flows from Financing Activities					
Issuance of long-term debt					
Retirement of long-term debt		224		348	296
Contributions from PPL		(224)		(100)	(10)
Payment of common stock dividends to parent		220		275	263
Net increase (decrease) in short-term debt		(288)		(181)	(158)
		295			(20)
Other financing activities		(3)	_	(3)	 (4)
Net cash provided by (used in) financing activities		224		339	 367
Net Increase (Decrease) in Cash and Cash Equivalents		(34)		(167)	189
Cash and Cash Equivalents at Beginning of Period		47		214	
Cash and Cash Equivalents at End of Period	\$	13	\$	47	\$ 25
	-				 2
Supplemental Disclosures of Cash Flow Information					
Cash paid (received) during the period for:					
Interest - net of amount capitalized	\$	115	\$	117	\$ 110
Income taxes - net	S	(48)	\$	38	\$ 40
Significant non-cash transactions:		()			 10
Accrued expenditures for property, plant and equipment at December 31,	\$	126		98	

The accompanying Notes to Financial Statements are an integral part of the financial statements.

Source: PPL CORP, 10-K, February 17, 2017
Powered by Morningstar® Document Research®
The information contained herein may not be copied, adapted or distributed and is not warranted to be accurate, complete or timely. The user assumes all risks for any damages or losses arising from any use of this information, except to the extent such damages or losses cannot be limited or excluded by applicable law. Past lipancial performance is no supervised and for any damages or losses arising from any use of this information.

^ONSOLIDATED BALANCE SHEETS AT DECEMBER 31,

PL Electric Utilities Corporation and Subsidiaries

(willions of Dollars, shares in thousands)

\$ 12	\$ 17
\$ 13	\$ 47
272	286
	10
	91
	34
	66
	13
488	555
9,654	8,734
2,714	2,573
6,940	6,161
641	530
7,581	6,691
1.004	1.006
	1,006
	244
	15
	.,200
\$ 9,426	\$ 8,511
	9,654 2,714 6,940 641 7,581 1,094 251 12 1,357

The accompanying Notes to Financial Statements are an integral part of the financial statements.

110

Source: PPL CORP, 10-K, February 17, 2017
Powered by Morningstar[®] Document ResearchSM
The information contained herein may not be copied, adapted or distributed and is not warranted to be accurate, complete or timely. The user assumes all risks for any damages or losses arising from any use of this information,
except to the extent such damages or losses cannot be limited or excluded by applicable law. Past financial performance is no guarantee of future greaters.

ONSOLIDATED BALANCE SHEETS AT DECEMBER 31,

PL Electric Utilities Corporation and Subsidiaries

(Millions of Dollars, shares in thousands)

Liabilities and Equity	2016	2015
Current Liabilities		
Short-term debt	¢ 205	
Long-term debt due within one year	\$ 295 224	\$ _
Accounts payable	367	
Accounts payable to affiliates	42	288
Taxes		35
Interest	12 34	24
Customer deposits	23	37
Regulatory liabilities		31
Other current liabilities	83	113
Total Current Liabilities		77
	1,158	605
Long-term Debt	2,607	2,828
Deferred Credits and Other Noncurrent Liabilities		
Deferred income taxes	1,899	1,663
Accrued pension obligations	281	183
Regulatory liabilities	<u> </u>	22
Other deferred credits and noncurrent liabilities	90	91
Total Deferred Credits and Other Noncurrent Liabilities	2,270	1,959
Commitments and Contingent Liabilities (Notes 6 and 13)		
Equity		
Common stock - no par value (a)	364	264
Additional paid-in capital	2,154	364 1,934
Earnings reinvested	873	821
Total Equity	3,391	3,119
Fotal Liabilities and Equity	\$ 9,426	\$ 8,511

(a) 170,000 shares authorized; 66,368 shares issued and outstanding at December 31, 2016 and 2015.

The accompanying Notes to Financial Statements are an integral part of the financial statements.

111

Powered by Morningstar " Document Research SM

Source: PPL CORP, 10-K, February 17, 2017
The information contained herein may not be copied, adapted or distributed and is not warranted to be accurate, complete or timely. The user assumes all risks for any damages or losses arising from any use of this information, except to the extent such damages or losses cannot be limited or excluded by applicable law. Past financial performance is no suprante of future neutrino.

^ONSOLIDATED STATEMENTS OF EQUITY

PL Electric Utilities Corporation and Subsidiaries

...fillions of Dollars)

	Common stock shares outstanding (a)	Common stock	Ado	ditional paid- in capital	Earnings reinvested	Total
December 31, 2013	66,368	\$ 364	\$	1,340	\$ 645	\$ 2,349
Net income					263	263
Capital contributions from PPL				263		263
Dividends declared on common stock					(158)	(158)
December 31, 2014	66,368	\$ 364	\$	1,603	\$ 750	\$ 2,717
Net income					252	252
Capital contributions from PPL (b)				331	252	331
Dividends declared on common stock				551	(181)	(181)
December 31, 2015	66,368	\$ 364	\$	1,934	\$ 821	\$ 3,119
Net income					340	340
Capital contributions from PPL				220	540	220
Dividends declared on common stock				220	(288)	(288)
December 31, 2016	66,368	\$ 364	\$	2,154	\$ 873	\$ 3,391

(a) Shares in thousands. All common shares of PPL Electric stock are owned by PPL. (b)

Includes non-cash contributions of \$56 million. See Note 11 for additional information.

The accompanying Notes to Financial Statements are an integral part of the financial statements.

Source: PPL CORP, 10-K, February 17, 2017 The information contained herein may not be copied, adapted or distributed and is not warranted to be accurate, complete or timely. The user assumes all risks for any damages or losses arising from any use of this information, except to the extent such damages or losses cannot be limited or excluded by applicable law. Past financial performance is no guarantee of future results.

ONSOLIDATED STATEMENTS OF INCOME FOR THE YEARS ENDED DECEMBER 31,

_G&E and KU Energy LLC and Subsidiaries

(Millions of Dollars)

	2016	2015	2014
Operating Revenues	\$ 3,141 \$	3,115	\$ 3,168
Operating Expenses			
Operation			
Fuel	791	863	965
Energy purchases	171	184	253
Other operation and maintenance	804	837	815
Depreciation	404	382	354
Taxes, other than income	62	57	52
Total Operating Expenses	2,232	2,323	2,439
Operating Income	909	792	729
Other Income (Expense) - net	(9)	(8)	(9)
Interest Expense	197	178	167
Interest Expense with Affiliate	17	3	
ncome Before Income Taxes	686	603	553
Income Taxes	257	239	209
Net Income	\$ 429 \$	364	\$ 344

The accompanying Notes to Financial Statements are an integral part of the financial statements.

Source: PPL CORP, 10-K, February 17, 2017 The information contained herein may not be copied, adapted or distributed and is not warranted to be accurate, complete or timely. The user assumes all risks for any damages or losses arising from any use of this information, except to the extent such damages or losses cannot be limited or excluded by applicable law. Past financial performance is no guarantee of future results.

^ONSOLIDATED STATEMENTS OF COMPREHENSIVE INCOME OR THE YEARS ENDED DECEMBER 31,

LG&E and KU Energy LLC and Subsidiaries

(Millions of Dollars)

	2016	2015	5	2	014
Net income	\$ 429	\$	364	\$	344
Other comprehensive income (loss):					
Amounts arising during the period - gains (losses), net of tax (expense) benefit:					
Defined benefit plans:					
Prior service costs, net of tax of \$0, \$2, \$4	_		(3)		(7
Net actuarial gain (loss), net of tax of \$18, \$2, \$32	(27)		(4)		(50)
Reclassification from AOCI - (gains) losses, net of tax expense (benefit):					(00)
Equity investees' other comprehensive (income) loss, net of tax of \$0, \$0, \$0	(1)		_		(1)
Defined benefit plans:	(-)				(1)
Prior service costs, net of tax of (\$1), (\$1), \$0	2		1		1
Net actuarial (gain) loss, net of tax of (\$1), (\$3), \$0	2		5		(1)
Total other comprehensive income (loss)	(24)		(1)		(58)
Comprehensive income	\$ 405	\$	363	\$	286

The accompanying Notes to Financial Statements are an integral part of the financial statements.


^ONSOLIDATED STATEMENTS OF CASH FLOWS FOR THE YEARS ENDED DECEMBER 31, G&E and KU Energy LLC and Subsidiaries

...fillions of Dollars)

Cash Flows from Operating Activities		2016		2015		2014
Net income	s	429	\$	364	¢	344
Adjustments to reconcile net income to net cash provided by (used in) operating activities	9	42)	9	504	9	544
Depreciation		404		382		354
Amortization		29		27		25
Defined benefit plans - expense		27		38		25
Deferred income taxes and investment tax credits		291		236		
Other		291		230		449
Change in current assets and current liabilities		_		2		16
Accounts receivable		(31)		24		(20)
Accounts payable		24				(20)
Accounts payable to affiliates		1		(58)		12
Unbilled revenues				(2)		(1)
Fuel, materials and supplies		(23)		20		13
Income tax receivable		2		6		(32)
Taxes payable		1		135		(136)
Accrued interest		(7)		10		(3)
Other		_		9		_
Other operating activities		(6)		23		(1)
Defined benefit plans - funding						
Settlement of interest rate swaps		(85)		(70)		(45)
Expenditures for asset retirement obligations		(9)		(88)		-
Other assets		(26)		(7)		(5)
Other liabilities		2		(7)		(7)
		4		19		11
Net cash provided by (used in) operating activities		1,027		1,063		999
Cash Flows from Investing Activities						
Expenditures for property, plant and equipment		(791)		(1,210)		(1,262)
Net decrease in notes receivable from affiliates		_		-		70
Other investing activities		1		7		1
Net cash provided by (used in) investing activities		(790)	_	(1,203)		(1,191)
Cash Flows from Financing Activities						
Net increase in notes payable with affiliates		109		13		41
Issuance of long-term note with affiliate		—		400		_
Issuance of long-term debt		221		1,050		-
Retirement of long-term debt		(246)		(900)		
Net increase (decrease) in short-term debt		(80)		(310)		330
Debt issuance and credit facility costs		(3)		(10)		(5)
Distributions to member		(316)		(219)		(436)
Contributions from member		61		125		248
Net cash provided by (used in) financing activities		(254)		149		178
Net Increase (Decrease) in Cash and Cash Equivalents		(17)		9		(14)
Cash and Cash Equivalents at Beginning of Period		30		21		35
Cash and Cash Equivalents at End of Period	\$	13	\$	30	\$	21
					-	
Supplemental Disclosures of Cash Flow Information						
Cash paid (received) during the period for:						
Interest - net of amount capitalized	\$	198	\$	163	\$	157
Income taxes - net	\$	(24)	\$	(139)	\$	(75)
Significant non-cash transactions:						
Accrued expenditures for property, plant and equipment at December 31,	S	104	\$	150	\$	286

The accompanying Notes to Financial Statements are an integral part of the financial statements.

Source: PPL CORP, 10-K, February 17, 2017 The information contained herein may not be copied, adapted or distributed and is not warranted to be accurate, complete or timely. The user assumes all risks for any damages or losses arising from any use of this information, except to the extent such damages or losses cannot be limited or excluded by applicable law. Past financial performance is no guarantee of future results.



Source: PPL CORP, 10-K, February 17, 2017 The information contained herein may not be copied, adapted or distributed and is not warranted to be accurate, complete or timely. The user assumes all risks for any damages or losses arising from any use of this information, except to the extent such damages or losses cannot be limited or excluded by applicable law. Past financial performance is no suprested of distributed and is not warranted to be accurate, complete or timely. The user assumes all risks for any damages or losses arising from any use of this information,

ONSOLIDATED BALANCE SHEETS AT DECEMBER 31,

G&E and KU Energy LLC and Subsidiaries

(Millions of Dollars)

	2016	2015		
Assets				
Current Assets				
Cash and cash equivalents	\$ 13	\$ 30		
Accounts receivable (less reserve: 2016, \$24; 2015, \$23)				
Customer	235	209		
Other	17	17		
Unbilled revenues	170	147		
Fuel, materials and supplies	297	298		
Prepayments	24	23		
Regulatory assets	20	35		
Other current assets	4	6		
Total Current Assets	780	765		
Property, Plant and Equipment				
Regulated utility plant	12,746	11,906		
Less: accumulated depreciation - regulated utility plant	1,465	1,163		
Regulated utility plant, net	11,281	10,743		
Construction work in progress	317	660		
Property, Plant and Equipment, net	11,598	11,403		
ther Noncurrent Assets				
Regulatory assets	824	727		
Goodwill	996	727		
Other intangibles	990	996		
Other noncurrent assets	78	123		
Total Other Noncurrent Assets		76		
	1,993	1,922		
Fotal Assets	\$ 14,371	\$ 14,090		

The accompanying Notes to Financial Statements are an integral part of the financial statements.

116

Source: PPL CORP, 10-K. February 17, 2017 The information contained herein may not be copied, adapted or distributed and is not warranted to be accurate, complete or timely. The user assumes all risks for any damages or losses arising from any use of this information, except to the extent such damages or losses cannot be limited or excluded by applicable law. Part linearcial and a complete or timely. The user assumes all risks for any damages or losses arising from any use of this information.

^ONSOLIDATED BALANCE SHEETS AT DECEMBER 31,

G&E and KU Energy LLC and Subsidiaries

(Millions of Dollars)

		2016		2015	
Liabilities and Equity					
Current Liabilities					
Short-term debt	\$	185	\$	265	
Long-term debt due within one year		194		25	
Notes payable with affiliates		163		54	
Accounts payable		251		260	
Accounts payable to affiliates		6			
Customer deposits		56		52	
Taxes		39		40	
Price risk management liabilities		4		4	
Regulatory liabilities		18		32	
Interest		32		32	
Asset retirement obligations		60		5(
Other current liabilities		119		135	
Total Current Liabilities	100 Mar 100	1,127		967	
Long-term Debt					
Long-term debt					
Long-term debt to affiliate		4,471		4,663	
		400		400	
Total Long-term Debt		4,871		5,063	
eferred Credits and Other Noncurrent Liabilities					
Deferred income taxes		1,735		1,463	
Investment tax credits		132		1,40.	
Price risk management liabilities		27		42	
Accrued pension obligations		350		296	
Asset retirement obligations		373		485	
Regulatory liabilities		899		923	
Other deferred credits and noncurrent liabilities		190		206	
Total Deferred Credits and Other Noncurrent Liabilities		3,706	and the second	3,543	
Commitments and Contingent Liabilities (Notes 6 and 15)					
Aember's equity		4.667		4.517	
		4,667		4,517	
Fotal Liabilities and Equity	\$	14,371	\$	14,090	

Source: PPL CORP, 10-K, February 17, 2017
Powered by Morningstar[®] Document ResearchSM
The information contained herein may not be copied, adapted or distributed and is not warranted to be accurate, complete or timely. The user assumes all risks for any damages or losses arising from any use of this information,
except to the extent such damages or losses cannot be limited or excluded by applicable law. Past financial performance is no guarantee of future results.

ONSOLIDATED STATEMENTS OF EQUITY

G&E and KU Energy LLC and Subsidiaries

(Millions of Dollars)

		lember's Equity
December 31, 2013	S	4,150
Net income		344
Contributions from member		248
Distributions to member		(436)
Other comprehensive income (loss)		(58)
December 31, 2014	\$	4,248
	the second s	
Net income	S	364
Contributions from member		125
Distributions to member		(219)
Other comprehensive income (loss)		(1)
December 31, 2015	S	4,517
		1
Net income	s	429
Contributions from member		61
Distributions to member		(316)
Other comprehensive income (loss)		(24)
December 31, 2016	\$	4,667

The accompanying Notes to Financial Statements are an integral part of the financial statements.

118

Source: PPL CORP, 10-K, February 17, 2017 The information contained herein may not be copied, adapted or distributed and is not warranted to be accurate, complete or timely. The user assumes all risks for any damages or losses arising from any use of this information, except to the extent such damages or losses cannot be limited or excluded by applicable law. Past financial performance is no suprante of future results.

(THIS PAGE LEFT BLANK INTENTIONALLY.)

119

Source: PPL CORP, 10-K, February 17, 2017 The information contained herein may not be copied, adapted or distributed and is not warranted to be accurate, complete or timely. The user assumes all risks for any damages or losses arising from any use of this information, except to the extent such damages or losses cannot be limited or excluded by annihisable law. Pest financial performance is no timely. The user assumes all risks for any damages or losses arising from any use of this information.

TATEMENTS OF INCOME FOR THE YEARS ENDED DECEMBER 31,

_ouisville Gas and Electric Company (Millions of Dollars)

	2016	2015	2014
Operating Revenues			
Retail and wholesale	\$ 1,406	\$ 1,407	\$ 1,445
Electric revenue from affiliate	24	37	88
Total Operating Revenues	1,430	1,444	1,533
Operating Expenses			
Operation			
Fuel	301	329	404
Energy purchases	153	166	230
Energy purchases from affiliate	14	20	14
Other operation and maintenance	355	377	379
Depreciation	170	162	157
Taxes, other than income	32	28	25
Total Operating Expenses	1,025	1,082	1,209
Operating Income	405	362	324
Other Income (Expense) - net	(5)	(6)	(3)
iterest Expense	71	57	49
Income Before Income Taxes	329	299	272
Income Taxes	126	114	103
Net Income (a)	\$ 203	\$ 185	\$ 169

(a) Net income equals comprehensive income.

The accompanying Notes to Financial Statements are an integral part of the financial statements.

120

Powered by Morningstar[®] Document ResearchSM

Source: PPL CORP, 10-K, February 17, 2017
The information contained herein may not be copied, adapted or distributed and is not warranted to be accurate, complete or timely. The user assumes all risks for any damages or losses arising from any use of this information, except to the extent such damages or losses cannot be limited or excluded by applicable law. Past financial performance is no quarantee of future service.

TATEMENTS OF CASH FLOWS FOR THE YEARS ENDED DECEMBER 31,

ouisville Gas and Electric Company

(Millions of Dollars)

Cash Flows from Operating Activities		2016		2015		2014
Cash Flows from Operating Activities Net income	6	202	¢	105	¢	1.00
Adjustments to reconcile net income to net cash provided by (used in) operating activities	3	203	\$	185	\$	169
Depreciation		170		1(2)		167
Amortization		170		162		157
Defined benefit plans - expense		14		11		12
Deferred income taxes and investment tax credits		8		12		9
Other		147		126		118
Change in current assets and current liabilities		-		8		2
Accounts receivable		(22)		10		
Accounts receivable from affiliates		(22)		19		(12)
Accounts payable		(16)		11		(23)
Accounts payable to affiliates		31		(29)		25
Unbilled revenues		1		5		(4)
Fuel, materials and supplies		(8)		9		9
Income tax receivable		8		3		(8)
		4		70		(74)
Taxes payable Accrued interest		20		1		8
		_		5		—
Other		(7)		17		_
Other operating activities						
Defined benefit plans - funding		(46)		(26)		(13)
Settlement of interest rate swaps		(9)		(44)		_
Expenditures for asset retirement obligations		(18)		(6)		(4)
Other assets				11		(2)
Other liabilities		2		4		2
Net cash provided by (used in) operating activities	-	482		554		371
Cash Flows from Investing Activities						
Expenditures for property, plant and equipment		(439)		(689)		(656)
Net cash provided by (used in) investing activities		(439)		(689)		(656)
Cash Flows from Financing Activities						. ,
Issuance of long-term debt		125		550		
Retirement of long-term debt		(150)		(250)		
Net increase (decrease) in short-term debt		27		(122)		244
Debt issuance and credit facility costs		(2)		(5)		(2)
Payment of common stock dividends to parent		(128)		(119)		(112)
Contributions from parent		71		90		157
Net cash provided by (used in) financing activities		(57)		144	-	287
Net Increase (Decrease) in Cash and Cash Equivalents		(14)		9		207
Cash and Cash Equivalents at Beginning of Period		(14)				
Cash and Cash Equivalents at End of Period	\$	5	\$	10	0	8
cash and cash Equivalents at End of renou	3	3	2	19	\$	10
Supplemental Disclosures of Cash Flow Information						
Cash paid (received) during the period for:						
Interest - net of amount capitalized	\$	65	S	48	S	46
Income taxes - net	\$	(43)	\$	(81)	S	65
Significant non-cash transactions:	4	(40)	Ŷ	(01)	φ	05

The accompanying Notes to Financial Statements are an integral part of the financial statements.

Source: PPL CORP, 10-K, February 17, 2017 Powered by Morningstar[®] Document ResearchSM The information contained herein may not be copied, adapted or distributed and is not warranted to be accurate, complete or timely. The user assumes all risks for any damages or losses arising from any use of this information, except to the extent such damages or losses cannot be limited or excluded by applicable law. Past financial performance is no guarantee of future results

ALANCE SHEETS AT DECEMBER 31,

ouisville Gas and Electric Company (willions of Dollars, shares in thousands)

	2016		2015		
Assets					
Current Assets					
Cash and cash equivalents	\$	5 \$	19		
Accounts receivable (less reserve: 2016, \$2; 2015, \$1)					
Customer		109	92		
Other		11	11		
Unbilled revenues		75	67		
Accounts receivable from affiliates		28	12		
Fuel, materials and supplies		143	151		
Prepayments		12	5		
Regulatory assets		9	16		
Other current assets		1	2		
Total Current Assets		393	375		
Property, Plant and Equipment					
Regulated utility plant		5,357	4,804		
Less: accumulated depreciation - regulated utility plant		498	404		
Regulated utility plant, net		4,859	4,400		
Construction work in progress		133	390		
Property, Plant and Equipment, net		4,992	4,790		
Other Noncurrent Assets					
Regulatory assets Goodwill		450	424		
		389	389		
Other intangibles		59	73		
Other noncurrent assets		17	17		
Total Other Noncurrent Assets		915	903		
Total Assets	S	6,300 \$	6,068		

The accompanying Notes to Financial Statements are an integral part of the financial statements.

122

Source: PPL CORP. 10-K, February 17, 2017 The information contained herein may not be copied, adapted or distributed and is not warranted to be accurate, complete or timely. The user assumes all risks for any damages or losses arising from any use of this information, except to the extent such damages or losses cannot be limited or excluded by applicable law. Past financial performance is no supervised and is not warranted to be accurate.

PALANCE SHEETS AT DECEMBER 31,

ouisville Gas and Electric Company

...fillions of Dollars, shares in thousands)

	 2016	
Liabilities and Equity		
Current Liabilities		
Short-term debt	\$ 169 \$	142
Long-term debt due within one year	194	25
Accounts payable	148	157
Accounts payable to affiliates	26	25
Customer deposits	27	26
Taxes	40	20
Price risk management liabilities	4	5
Regulatory liabilities	5	13
Interest	11	11
Asset retirement obligations	41	25
Other current liabilities	36	39
Total Current Liabilities	 701	488
Long-term Debt	 1,423	1,617
Deferred Credits and Other Noncurrent Liabilities		
Deferred income taxes		
Investment tax credits	974	829
Price risk management liabilities	36	35
Accrued pension obligations	27	42
Asset retirement obligations	53	56
Regulatory liabilities	104	149
Other deferred credits and noncurrent liabilities	419	431
	87	91
Total Deferred Credits and Other Noncurrent Liabilities	 1,700	1,633
Commitments and Contingent Liabilities (Notes 6 and 15)		
Stockholder's Equity		
Common stock - no par value (a)	424	424
Additional paid-in capital	1,682	1,611
Earnings reinvested	370	295
Total Equity	 2,476	2,330
Total Liabilities and Equity	\$ 6,300 \$	6,068
a) 75,000 shares authorized; 21,294 shares issued and outstanding at December 31, 2016 and De		

(a) 75,000 shares authorized; 21,294 shares issued and outstanding at December 31, 2016 and December 31, 2015.

The accompanying Notes to Financial Statements are an integral part of the financial statements.

Source: PPL CORP, 10-K, February 17, 2017
Powered by Morningstar* Document ResearchSM
The information contained herein may not be copied, adapted or distributed and is not warranted to be accurate, complete or timely. The user assumes all risks for any damages or losses arising from any use of this information,
except to the extent such damages or losses cannot be limited or excluded by applicable law. Past financial performance is no guarantee of future results.

^TATEMENTS OF EQUITY

ouisville Gas and Electric Company

...fillions of Dollars)

	Common stock shares outstanding (a)	Common stock	Additional paid-in capital	Earnings reinvested	Total
December 31, 2013	21,294	\$ 424	\$ 1,364	\$ 172	\$ 1,960
Net income				169	169
Capital contributions from LKE			157		157
Cash dividends declared on common stock				(112)	(112)
December 31, 2014	21,294	\$ 424	\$ 1,521	\$ 229	\$ 2,174
Net income				185	185
Capital contributions from LKE			90		90
Cash dividends declared on common stock				(119)	(119)
December 31, 2015	21,294	\$ 424	\$ 1,611	\$ 295	\$ 2,330
Net income				203	203
Capital contributions from LKE			71		71
Cash dividends declared on common stock				(128)	(128)
December 31, 2016	21,294	\$ 424	\$ 1,682	\$ 370	\$ 2,476

(a) Shares in thousands. All common shares of LG&E stock are owned by LKE.

The accompanying Notes to Financial Statements are an integral part of the financial statements.

124

Source: PPL CORP, 10-K, February 17, 2017.
The information contained herein may not be copied, adapted or distributed and is not warranted to be accurate, complete or timely. The user assumes all risks for any damages or losses arising from any use of this information, except to the extent such damages or losses cannot be limited or excluded by applicable law. Past financial performance is no supremete of future position.

(THIS PAGE LEFT BLANK INTENTIONALLY.)

125

Source: PPL CORP, 10-K, February 17, 2017 The information contained herein may not be copied, adapted or distributed and is not warranted to be accurate, complete or timely. The user assumes all risks for any damages or losses arising from any use of this information, except to the extent such damages or losses cannot be limited or excluded by annicable law. Past financial performance is no supravise of future period.

TATEMENTS OF INCOME FOR THE YEARS ENDED DECEMBER 31,

...entucky Utilities Company

(Millions of Dollars)

Operating Revenues	2016	2015	2014
Retail and wholesale		C	
Electric revenue from affiliate		\$ 1,708	\$ 1,723
	14	20	14
Total Operating Revenues	1,749	1,728	1,737
Operating Expenses			
Operation			
Fuel	490	534	561
Energy purchases	18	18	23
Energy purchases from affiliate	24	37	88
Other operation and maintenance	424	435	408
Depreciation	234	220	197
Taxes, other than income	30	29	27
Total Operating Expenses	1,220	1,273	1,304
Operating Income	529	455	433
Other Income (Expense) - net	(5)	1	(1)
iterest Expense	96	82	77
Income Before Income Taxes	428	374	355
Income Taxes	163	140	135
Net Income (a)	\$ 265	\$ 234	\$ 220

(a) Net income approximates comprehensive income.

The accompanying Notes to Financial Statements are an integral part of the financial statements.

126

Source: PPL CORP, 10-K, February 17, 2017
The information contained herein may not be copied, adapted or distributed and is not warranted to be accurate, complete or timely. The user assumes all risks for any damages or losses arising from any use of this information, executed to the extent such damages or losses arising from any use of this information.

^TATEMENTS OF CASH FLOWS FOR THE YEARS ENDED DECEMBER 31, entucky Utilities Company (Millions of Dollars

Cash Flows from Operating Activities	2016	2015	2014
Net income	6 2/5	0 001	
Adjustments to reconcile net income to net cash provided by (used in) operating activities	\$ 265	\$ 234	\$ 220
Depreciation	224	220	105
Amortization	234	220	197
Defined benefit plans - expense	14	13	11
Deferred income taxes and investment tax credits	5	10	5
Other	126	160	224
Change in current assets and current liabilities	(1)	(5)	13
Accounts receivable			
Accounts receivable from affiliates	(8)	5	(9)
Accounts payable	1	(1)	
Accounts payable to affiliates	(10)	(32)	(10)
Unbilled revenues	15	(10)	22
Fuel, materials and supplies	(15)	11	4
Income tax receivable	(6)	3	(25)
Taxes payable		59	(60)
Accrued interest	25	6	(19)
Other	(2)	5	
Other operating activities	(3)	4	(5)
Defined benefit plans - funding	(20)	(21)	
Settlement of interest rate swaps	(20)	(21)	(5)
Expenditures for asset retirement obligations	(9)	(44)	-
Other assets	(8) (6)	(1)	(1)
Other liabilities	(0) (2)	(11)	(4)
Net cash provided by (used in) operating activities	606	608	8
Cash Flows from Investing Activities		008	566
Expenditures for property, plant and equipment	(350)	(510)	((0.1)
Other investing activities		(519)	(604)
Net cash provided by (used in) investing activities	(240)	7	1
Cash Flows from Financing Activities	(349)	(512)	(603)
Issuance of long-term debt	07	500	
Retirement of long-term debt	96	500	
Net increase (decrease) in short-term debt	(96)	(250)	_
Debt issuance and credit facility costs	(32)	(188)	86
Payment of common stock dividends to parent	(1)	(5)	(2)
Contributions from parent	(248)	(153)	(148)
Net cash provided by (used in) financing activities	20		91
Net Increase (Decrease) in Cash and Cash Equivalents	(261)	(96)	27
Cash and Cash Equivalents at Beginning of Period	(4)	_	(10)
Cash and Cash Equivalents at End of Period		11	21
cash and Cash Equivalents at End of Feffod	<u>\$</u> 7	\$ 11	\$ 11
unplemental Disalegures of Cook Flore Lafer (1			
Supplemental Disclosures of Cash Flow Information Cash paid (received) during the period for:			
Interest - net of amount capitalized			
Income taxes - net	\$ 89	\$ 75	\$ 73
Significant non-cash transactions:	\$ 13	\$ (84)	\$
Accrued expenditures for property, plant and equipment at December 31,	\$ 47	\$ 53	\$ 124

The accompanying Notes to Financial Statements are an integral part of the financial statements.

Source: PPL CORP, 10-K, February 17, 2017 The information contained herein may not be copied, adapted or distributed and is not warranted to be accurate, complete or timely. The user assumes all risks for any damages or losses arising from any use of this information, except to the extent such damages or losses cannot be limited or excluded by applicable law. Past financial performance is no surrante of future results.

ALANCE SHEETS AT DECEMBER 31,

entucky Utilities Company (Millions of Dollars, shares in thousands)

	2016	2015
Assets		
Current Assets		
Cash and cash equivalents	\$ 7 5	5 11
Accounts receivable (less reserve: 2016, \$2; 2015, \$2)		
Customer	126	117
Other	5	9
Unbilled revenues	95	80
Accounts receivable from affiliates	_	1
Fuel, materials and supplies	154	147
Prepayments	12	8
Regulatory assets	11	19
Other current assets	3	4
Total Current Assets	413	396
Property, Plant and Equipment		
Regulated utility plant	7,382	7,099
Less: accumulated depreciation - regulated utility plant	965	7,099
Regulated utility plant, net	6,417	
Construction work in progress	181	6,340
Property, Plant and Equipment, net	6,598	267
Other Noncurrent Assets		
Regulatory assets	374	303
Goodwill	607	607
Other intangibles	36	50
Other noncurrent assets	57	48
Total Other Noncurrent Assets	1,074	1,008
Total Assets	\$ 8,085 \$	8,011

The accompanying Notes to Financial Statements are an integral part of the financial statements.

128

Source: PPL CORP, 10-K, February 17, 2017 Powered by Morningstar * Document Research**
The information contained herein may not be copied, adapted or distributed and is not warranted to be accurate, complete or timely. The user assumes all risks for any damages or losses arising from any use of this information,
except to the extent such damages or losses cannot be limited or excluded by applicable law. Past financial performance is no guarantee of future results.

ALANCE SHEETS AT DECEMBER 31,

mentucky Utilities Company (Millions of Dollars, shares in thousands)

	2016	2015
Liabilities and Equity		
Current Liabilities		
Short-term debt	\$ 16	\$ 48
Accounts payable	78	88
Accounts payable to affiliates	56	39
Customer deposits	29	20
Taxes	45	20
Regulatory liabilities	13	19
Interest	16	16
Asset retirement obligations	19	25
Other current liabilities	36	
Total Current Liabilities	308	
Long-term Debt	2,327	2,326
Deferred Credits and Other Noncurrent Liabilities		
Deferred income taxes	1,170	1,046
Investment tax credits	1,170	93
Accrued pension obligations	62	46
Asset retirement obligations	269	336
Regulatory liabilities	480	492
Other deferred credits and noncurrent liabilities	480	492
Total Deferred Credits and Other Noncurrent Liabilities	2,127	2,073
Commitments and Contingent Liabilities (Notes 6 and 15)		
Stockholder's Equity		
Common stock - no par value (a)	308	308
Additional paid-in capital	2,616	2,596
Accumulated other comprehensive loss	2,010	
Earnings reinvested	400	383
Total Equity	3,323	3,287
Total Liabilities and Equity	\$ 8,085	\$ 8,011

(a) 80,000 shares authorized; 37,818 shares issued and outstanding at December 31, 2016 and December 31, 2015.

The accompanying Notes to Financial Statements are an integral part of the financial statements.

129

Source: PPL CORP, 10-K, February 17, 2017 The information contained herein may not be copied, adapted or distributed and is not warranted to be accurate, complete or timely. The user assumes all risks for any damages or losses arising from any use of this information, except to the extent such damages or losses cannot be limited or excluded by applicable law. Past financial performance is no guarantee of future results.

TATEMENTS OF EQUITY

entucky Utilities Company (millions of Dollars)

	Common stock shares outstanding (a)	(Common stock	A	Additional paid-in capital	arnings invested	ccumulated other mprehensive income (loss)	Total
December 31, 2013	37,818	\$	308	\$	2,505	\$ 230	\$ 1	\$ 3,044
Net income						220		220
Capital contributions from LKE					91			91
Cash dividends declared on common stock						(148)		(148)
Other comprehensive income (loss)							(1)	(1)
December 31, 2014	37,818	\$	308	\$	2,596	\$ 302	\$ 	\$ 3,206
Net income						234		234
Cash dividends declared on common stock						(153)		(153)
December 31, 2015	37,818	\$	308	\$	2,596	\$ 383	\$ _	\$ 3,287
Net income						265		265
Capital contributions from LKE					20			205
Cash dividends declared on common stock						(248)		(248)
Other comprehensive income (loss)						(=)	(1)	(240)
December 31, 2016	37,818	\$	308	\$	2,616	\$ 400	\$ (1)	\$ 3,323

(~) Shares in thousands. All common shares of KU stock are owned by LKE.

The accompanying Notes to Financial Statements are an integral part of the financial statements.

Source: PPL CORP, 10-K, February 17, 2017 The information contained herein may not be copied, adapted or distributed and is not warranted to be accurate, complete or timely. The user assumes all risks for any damages or losses arising from any use of this information, except to the extent such damages or losses cannot be limited or excluded by applicable law. Past financial performance is no guarantee of future results.

COMBINED NOTES TO FINANCIAL STATEMENTS

Summary of Significant Accounting Policies

(All Registrants)

General

Capitalized terms and abbreviations appearing in the combined notes to financial statements are defined in the glossary. Dollars are in millions, except per share data, unless otherwise noted. The specific Registrant to which disclosures are applicable is identified in parenthetical headings in italics above the applicable disclosure or within the applicable disclosure for each Registrants' related activities and disclosures. Within combined disclosures, amounts are disclosed for any Registrant when significant.

Business and Consolidation

(PPL)

PPL is a utility holding company that, through its regulated subsidiaries, is primarily engaged in: 1) the distribution of electricity in the U.K.; 2) the generation, transmission, distribution and sale of electricity and the distribution and sale of natural gas, primarily in Kentucky; and 3) the transmission, distribution and sale of electricity in Pennsylvania. Headquartered in Allentown, PA, PPL's principal subsidiaries are PPL Global, LKE (including its principal subsidiaries, LG&E and KU) and PPL Electric. PPL's corporate level financing subsidiary is PPL Capital Funding.

WPD, a subsidiary of PPL Global, through indirect, wholly owned subsidiaries, operates distribution networks providing electricity service in the U.K. WPD serves end-users in South Wales and southwest and central England. Its principal subsidiaries are WPD (South Wales), WPD (South West), WPD (East Midlands) and WPD (West Midlands).

PPL consolidates WPD on a one-month lag. Material events, such as debt issuances that occur in the lag period, are recognized in the current period financial statements. Events that are significant but not material are disclosed.

(PPL and PPL Electric)

PPL Electric is a cost-based rate-regulated utility subsidiary of PPL. PPL Electric's principal business is the transmission and distribution of electricity to serve retail customers in its franchised territory in eastern and central Pennsylvania and the regulated supply of electricity to retail customers in that territory is a PLR.

(PPL, LKE, LG&E and KU)

LKE is a utility holding company with cost-based rate-regulated utility operations through its subsidiaries, LG&E and KU. LG&E and KU are engaged in the generation, transmission, distribution and sale of electricity. LG&E also engages in the distribution and sale of natural gas. LG&E and KU maintain their separate identities and serve customers in Kentucky under their respective names. KU also serves customers in Virginia (under the Old Dominion Power name) and in Tennessee under the KU name.

(PPL)

"Income (Loss) from Discontinued Operations (net of income taxes)" on the Statements of Income for the years 2015 and 2014 includes the activities of PPL Energy Supply, substantially representing PPL's former Supply segment, which was spun off and distributed to PPL shareowners on June 1, 2015. In addition, the Statements of Cash Flows for the same periods separately report the cash flows of the discontinued operations. See Note 8 for additional information.

(All Registrants)

The financial statements of the Registrants include each company's own accounts as well as the accounts of all entities in which the company has a controlling financial interest. Entities for which a controlling financial interest is not demonstrated through voting interests are evaluated based on accounting guidance for Variable Interest Entities (VIEs). The Registrants consolidate a VIE when they are determined to have a controlling interest in the VIE, and thus are the primary beneficiary of the entity. The Registrants are not the primary beneficiary in any VIEs. Investments in entities in which a company has the ability to exercise



Powered by Morningstar[®] Document Researchsm

The information contained herein may not be copied, adapted or distributed and is not warranted to be accurate, complete or timely. The user assumes all risks for any damages or losses arising from any use of this information, except to the extent such damages or losses cannot be limited or excluded by applicable law. Past financial performance is no quarantee of future results

gnificant influence but does not have a controlling financial interest are accounted for under the equity method. All other investments are carried at cost or ir value. All significant intercompany transactions have been eliminated.

The financial statements of PPL, LKE, LG&E and KU include their share of any undivided interests in jointly owned facilities, as well as their share of the related operating costs of those facilities. See Note 12 for additional information.

Regulation

(PPL)

WPD operates in an incentive-based regulatory structure under distribution licenses granted by Ofgem. Electricity distribution revenues are set by Ofgem for a given time period through price control reviews that are not directly based on cost recovery. The price control formula that governs WPD's allowed revenue is designed to provide economic incentives to minimize operating, capital and financing costs. As a result, WPD is not subject to accounting for the effects of certain types of regulation as prescribed by GAAP and does not record regulatory assets and liabilities.

(All Registrants)

PPL Electric, LG&E and KU are cost-based rate-regulated utilities for which rates are set by regulators to enable PPL Electric, LG&E and KU to recover the costs of providing electric or gas service, as applicable, and to provide a reasonable return to shareholders. Base rates are generally established based on a future test period. As a result, the financial statements are subject to the accounting for certain types of regulation as prescribed by GAAP and reflect the effects of regulatory actions. Regulatory assets are recognized for the effect of transactions or events where future recovery of underlying costs is probable in regulated customer rates. The effect of such accounting is to defer certain or qualifying costs that would otherwise currently be charged to expense. Regulatory liabilities are recognized for amounts expected to be returned through future regulated customer rates. In certain cases, regulatory liabilities are recorded based on an understanding or agreement with the regulator that rates have been set to recover costs that are expected to be incurred in the future, and the regulated entity is accountable for any amounts charged pursuant to such rates and not yet expended for the intended purpose. The accounting for regulatory assets and regulatory liabilities is based on specific ratemaking decisions or precedent for each transaction or event as prescribed by the FERC or the applicable state regulatory commissions. See Note 6 for additional details regarding regulatory matters.

(All Registrants)

Accounting Records

The system of accounts for domestic regulated entities is maintained in accordance with the Uniform System of Accounts prescribed by the FERC and lopted by the applicable state regulatory commissions.

Use of Estimates

The preparation of financial statements in conformity with GAAP requires management to make estimates and assumptions that affect the reported amounts of assets and liabilities, the disclosure of contingent liabilities at the date of the financial statements and the reported amounts of revenues and expenses during the reporting period. Actual results could differ from those estimates.

Loss Accruals

Potential losses are accrued when (1) information is available that indicates it is "probable" that a loss has been incurred, given the likelihood of the uncertain future events and (2) the amount of the loss can be reasonably estimated. Accounting guidance defines "probable" as cases in which "the future event or events are likely to occur." The Registrants continuously assess potential loss contingencies for environmental remediation, litigation claims, regulatory penalties and other events. Loss accruals for environmental remediation are discounted when appropriate.

The accrual of contingencies that might result in gains is not recorded, unless realization is assured.

Changes in Classification

The classification of certain amounts in the 2015 and 2014 financial statements have been changed to conform to the current presentation. These reclassifications did not affect the Registrants' net income or equity.

132

Powered by Morningstar * Document Research St

The information contained herein may not be copied, adapted or distributed and is not warranted to be accurate, complete or timely. The user assumes all risks for any damages or losses arising from any use of this information, except to the extent such damages or losses cannot be limited or excluded by applicable law. Past financial performance is no guarantee of future resulte

arnings Per Share (PPL)

EPS is computed using the two-class method, which is an earnings allocation method for computing EPS that treats a participating security as having rights to earnings that would otherwise have been available to common shareowners. Share-based payment awards that provide recipients a non-forfeitable right to dividends or dividend equivalents are considered participating securities.

Price Risk Management

(All Registrants)

Interest rate contracts are used to hedge exposure to change in the fair value of debt instruments and to hedge exposures to variability in expected cash flows associated with existing floating-rate debt instruments or forecasted fixed-rate issuances of debt. Foreign currency exchange contracts are used to hedge foreign currency exposures, primarily associated with PPL's investments in U.K. subsidiaries. Similar derivatives may receive different accounting treatment, depending on management's intended use and documentation.

Certain contracts may not meet the definition of a derivative because they lack a notional amount or a net settlement provision. In cases where there is no net settlement provision, markets are periodically assessed to determine whether market mechanisms have evolved that would facilitate net settlement. Certain derivative contracts may be excluded from the requirements of derivative accounting treatment because NPNS has been elected. These contracts are accounted for using accrual accounting. Contracts that have been classified as derivative contracts are reflected on the balance sheets at fair value. The portion of derivative positions that deliver within a year are included in "Current Assets" and "Current Liabilities," while the portion of derivative positions that deliver beyond a year are recorded in "Other Noncurrent Assets" and "Deferred Credits and Other Noncurrent Liabilities." See Note 17 for additional information.

Cash inflows and outflows related to derivative instruments are included as a component of operating, investing or financing activities on the Statements of Cash Flows, depending on the classification of the hedged items.

PPL and its subsidiaries have elected not to offset net derivative positions against the right to reclaim cash collateral (a receivable) or the obligation to return cash collateral (a payable) under master netting arrangements.

(PPL)

Processes exist that allow for subsequent review and validation of the contract information as it relates to interest rate and foreign currency derivatives. See ote 17 for additional information. The accounting department provides the treasury department with guidelines on appropriate accounting classifications r various contract types and strategies. Examples of accounting guidelines provided to the treasury department staff include, but are not limited to:

- Transactions to lock in an interest rate prior to a debt issuance can be designated as cash flow hedges, to the extent the forecasted debt issuances remain probable of occurring.
- Cross-currency transactions to hedge interest and principal repayments can be designated as cash flow hedges.
- Transactions entered into to hedge fluctuations in the fair value of existing debt can be designated as fair value hedges.
- Transactions entered into to hedge the value of a net investment of foreign operations can be designated as net investment hedges.
- Derivative transactions that do not qualify for cash flow or net investment hedge treatment are marked to fair value through earnings. These transactions generally include foreign currency forwards and options to hedge GBP earnings translation risk associated with PPL's U.K. subsidiaries that report their financial statements in GBP. As such, these transactions reduce earnings volatility due solely to changes in foreign currency exchange rates.
- Derivative transactions may be marked to fair value through regulatory assets/liabilities at PPL Electric, LG&E and KU if approved by the appropriate regulatory body. These transactions generally include the effect of interest rate swaps that are included in customer rates.

133

Powered by Morningstar * Document Research

Provide and the second se

"PL and PPL Electric)

meet its obligation as a PLR to its customers, PPL Electric has entered into certain contracts that meet the definition of a derivative. However, NPNS has been elected for these contracts.

See Notes 16 and 17 for additional information on derivatives.

Revenue

(PPL)

Operating Revenues

For the years ended December 31, the Statements of Income "Operating Revenues" line item contains revenue from the following:

	 2016	2015	2014
Domestic electric and gas revenues (a)	\$ 5,297	\$ 5,239	\$ 5,209
U.K. operating revenues (b)	2,207	2,410	2,621
Domestic - other	13	20	22
Total	\$ 7,517	\$ 7,669	\$ 7,852

Represents revenues from cost-based rate-regulated generation, transmission and/or distribution in Pennsylvania, Kentucky, Virginia and Tennessee, including regulated wholesale (a) revenue (b)

Primarily represents regulated electricity distribution revenues from the operation of WPD's distribution networks.

Revenue Recognition

(All Registrants)

Operating revenues are primarily recorded based on energy deliveries through the end of the calendar month. Unbilled retail revenues result because customers' bills are rendered throughout the month, rather than bills being rendered at the end of the month. For LKE, LG&E and KU, unbilled revenues for a month are calculated by multiplying an estimate of unbilled kWh by the estimated average cents per kWh. Any difference between estimated and actual venues is adjusted the following month. For PPL Electric, unbilled revenues for a month are calculated by multiplying the actual unbilled kWh by an verage rate per customer class.

(PPL)

WPD is currently operating under the eight-year price control period of RIIO-ED1, which commenced on April 1, 2015. Ofgem has adopted a price control mechanism that establishes the amount of base demand revenue WPD can earn, subject to certain true-ups, and provides for an increase or reduction in revenues based on incentives or penalties for performance relative to pre-established targets. WPD's allowed revenue primarily includes base demand revenue (adjusted for inflation using RPI), performance incentive revenues/penalties, adjustments for over or under-recovery from prior periods and adjustments related to the DPCR4 line loss close out.

As the regulatory model is incentive based rather than a cost recovery model, WPD is not subject to accounting for the effects of certain types of regulation as prescribed by GAAP. Therefore, the accounting treatment of adjustments to base demand revenue and/or allowed revenue is evaluated based on revenue recognition and contingency accounting guidance.

Unlike prior price control reviews, base demand revenue under RIIO-ED1 will be adjusted during the price control period. The most significant of those adjustments are:

Inflation True-Up - The base demand revenue for the RIIO-ED1 period was set in 2012/13 prices. Therefore an inflation factor as determined by forecasted RPI, provided by HM Treasury, is applied to base demand revenue. Forecasted RPI is trued up to actuals and affects future base demand revenue two regulatory years later. This revenue change is called the "TRU" adjustment.

134

Powered by Morningstar " Document Research

The information contained herein may not be copied, adapted or distributed and is not warranted to be accurate, complete or timely. The user assumes all risks for any damages or losses arising from any use of this information is increasing to execut to the extent such damages or losses arising from any use of this information.

Annual Iteration Process - The RIIO-ED1 price control period also includes an Annual Iteration Process (AIP). This will allow future base demand revenues agreed with the regulator as part of the price control review to be updated during the price control period for financial adjustments including tax, pensions and cost of debt, legacy price control adjustments from preceding price control periods and adjustments relating to actual and allowed total expenditure together with the Totex Incentive Mechanism (TIM). Under the TIM, WPD's DNOs are able to retain 70% of any amounts not spent against the RIIO-ED1 plan and bear 70% of any over-spends. The AIP calculates an incremental change to base demand revenue, known as the "MOD" adjustment.

As both MOD and TRU are changes to future base demand revenues as determined by Ofgem, under applicable GAAP, these adjustments are recognized as a component of revenues in future years in which service is provided and revenues are collected or returned to customers.

In addition to base demand revenue, certain other items are added or subtracted to arrive at allowed revenue. The most significant of these are:

- Incentives Ofgem has established incentives to provide opportunities for DNO's to enhance overall returns by improving network efficiency, reliability and customer service. Based on applicable GAAP, incentive revenues are not recorded as assets and are included in revenues when they are billed to customers.
- DPCR4 Line Loss Adjustment For regulatory years 2015/16 through 2018/19 allowed revenue will also be reduced to reflect Ofgem's final decision on the DPCR4 line loss incentives and penalties mechanism. WPD has a liability recorded related to this future revenue reduction and, therefore, this will not impact future earnings. See Note 6 for additional information.
- Correction Factor During the price control period, WPD sets its tariffs to recover allowed revenue. However, in any fiscal period, WPD's revenue could be negatively affected if its tariffs and the volume delivered do not fully recover the revenue allowed for a particular period. Conversely, WPD could also over-recover revenue. Over and under-recoveries are subtracted from or added to allowed revenue in future years, known as the "Correction Factor" or "K-factor." Over and under-recovered amounts arising for the periods beginning with the 2014/15 regulatory year and refunded/recovered under RIIO-ED1 will be refunded/recovered on a two year lag (previously one year). Therefore the 2014/15 over/under-recovery adjustment will occur in the 2016/17 regulatory year.

Under applicable GAAP, WPD does not record a receivable for under-recoveries, but does record a liability for over-recoveries. K-factor is measured as of the end of the regulatory year, March 31. While WPD estimates over-recoveries and records a liability when it is probable that there will be an over-recovered position at the end of the regulatory-year, weather-related volume changes and other factors such as sales mix can affect the over or under-recovery between the end of PPL's calendar year and the end of the regulatory year.

∆ccounts Receivable

(Ill Registrants)

Accounts receivable are reported on the Balance Sheets at the gross outstanding amount adjusted for an allowance for doubtful accounts.

(PPL and PPL Electric)

In accordance with a PUC-approved purchase of accounts receivable program, PPL Electric purchases certain accounts receivable from alternative electricity suppliers at a discount, which reflects a provision for uncollectible accounts. The alternative electricity suppliers have no continuing involvement or interest in the purchased accounts receivable. Accounts receivable that are acquired are initially recorded at fair value on the date of acquisition. During 2016, 2015 and 2014, PPL Electric purchased \$1.4 billion, \$1.3 billion and \$1.1 billion of accounts receivable from unaffiliated third parties. During 2015 and 2014, PPL Electric purchased \$146 million and \$336 million of accounts receivable from PPL EnergyPlus. PPL Electric's purchases from PPL EnergyPlus for 2015 include purchases through May 31, 2015, which is the period during which PPL Electric and PPL EnergyPlus were affiliated entities. As a result of the June 1, 2015 spinoff of PPL Energy Supply and creation of Talen Energy, PPL EnergyPlus (renamed Talen Energy Marketing) is no longer an affiliate of PPL Electric. PPL Electric's purchases from Talen Energy Marketing subsequent to May 31, 2015 are included as purchases from unaffiliated third parties.

Source: PPL CORP, 10-K, February 17, 2017

ne information contained herein may not be copied, adapted or distributed and is not warranted to be accurate, complete or timely. The user assumes all risks for any damages or losses arising from any use of this information cept to the extent such damages or losses cannot be limited or excluded by applicable law. Past financial performance is no guarantee of future performance is no guarantee.

^Alowance for Doubtful Accounts

ll Registrants)

Accounts receivable collectability is evaluated using a combination of factors, including past due status based on contractual terms, trends in write-offs and the age of the receivable. Specific events, such as bankruptcies, are also considered when applicable. Adjustments to the allowance for doubtful accounts are made when necessary based on the results of analysis, the aging of receivables and historical and industry trends.

Accounts receivable are written off in the period in which the receivable is deemed uncollectible.

The changes in the allowance for doubtful accounts were:

					Ad	ditions					
	_	Balance at Beginning of Period			Charged to Income	Chai Other	ged to Accounts	D	eductions (a)		Balance at nd of Period
<u>PPL</u>											
2016	\$		41	\$	44	\$	_	\$	31	\$	54
2015			44		49		(2)		50		41
2014			43		49		-		48		44
PPL Electric											
2016	\$		16	\$	35	\$		\$	23	\$	28
2015			17		39			Ψ	40	φ	16
2014			18		34		_		35		17
LKE											
2016	\$		23	\$	8	\$	_	\$	7	\$	24
2015			25		9		(2)		9		23
014			22		14		—		11		25
LG&E											
2016	\$		1	\$	2	\$	1	\$	2	\$	2
2015			2		2				3		1
2014			2		5		(1)		4		2
<u>KU</u>											
2016	S		2	\$	4	\$		e		¢	
2015	9		2	φ	5	φ		\$	4	\$	2
2014			4		8		(3)		5		2

(a) Primarily related to uncollectible accounts written off.

Cash

(All Registrants)

Cash Equivalents

All highly liquid investments with original maturities of three months or less are considered to be cash equivalents.

(PPL and PPL Electric)

Restricted Cash and Cash Equivalents

Bank deposits and other cash equivalents that are restricted by agreement or that have been clearly designated for a specific purpose are classified as restricted cash and cash equivalents. The change in restricted cash and cash equivalents is reported as an investing activity on the Statements of Cash Flows. On the Balance Sheets, the current portion of restricted cash and cash equivalents is included in "Other current assets," while the noncurrent portion is included in "Other noncurrent assets."

Source: PPL CORP, 10-K, February 17, 2017

Powered by Morningstar " Document Research

The information contained herein may not be copied, adapted or distributed and is not warranted to be accurate, complete or timely. The user assumes all risks for any damages or losses arising from any use of this information, except to the extent such damages or losses cannot be limited or excluded by applicable law. Past financial performance is no suprantes of fully membring and the second secon

t December 31, the balances of restricted cash and cash equivalents included the following:

		Р	PPL		PPL	Electric	:
	20	16		2015	2016		2015
Low carbon network fund (a)	\$	17	\$	22	\$ 	\$	
Other		9		11	2		2
Total	\$	26	\$	33	\$ 2	\$	2

(a) Funds received by WPD, which are to be spent on approved initiatives to support a low carbon environment.

(All Registrants)

Fair Value Measurements

The Registrants value certain financial and nonfinancial assets and liabilities at fair value. Generally, the most significant fair value measurements relate to price risk management assets and liabilities, investments in securities in defined benefit plans, and cash and cash equivalents. PPL and its subsidiaries use, as appropriate, a market approach (generally, data from market transactions), an income approach (generally, present value techniques and option-pricing models) and/or a cost approach (generally, replacement cost) to measure the fair value of an asset or liability. These valuation approaches incorporate inputs such as observable, independent market data and/or unobservable data that management believes are predicated on the assumptions market participants would use to price an asset or liability. These inputs may incorporate, as applicable, certain risks such as nonperformance risk, which includes credit risk.

The Registrants classify fair value measurements within one of three levels in the fair value hierarchy. The level assigned to a fair value measurement is based on the lowest level input that is significant to the fair value measurement in its entirety. The three levels of the fair value hierarchy are as follows:

- Level 1 quoted prices (unadjusted) in active markets for identical assets or liabilities that are accessible at the measurement date. Active markets are those in which transactions for the asset or liability occur with sufficient frequency and volume to provide pricing information on an ongoing basis.
- Level 2 inputs other than quoted prices included within Level 1 that are either directly or indirectly observable for substantially the full term of the asset or liability.
- Level 3 unobservable inputs that management believes are predicated on the assumptions market participants would use to measure the asset or liability at fair value.

Assessing the significance of a particular input requires judgment that considers factors specific to the asset or liability. As such, the Registrants' assessment of the significance of a particular input may affect how the assets and liabilities are classified within the fair value hierarchy.

Investments

(All Registrants)

Generally, the original maturity date of an investment and management's intent and ability to sell an investment prior to its original maturity determine the classification of investments as either short-term or long-term. Investments that would otherwise be classified as short-term, but are restricted as to withdrawal or use for other than current operations or are clearly designated for expenditure in the acquisition or construction of noncurrent assets or for the liquidation of long-term debts, are classified as long-term.

Short-term Investments

Short-term investments generally include certain deposits as well as securities that are considered highly liquid or provide for periodic reset of interest rates. Investments with original maturities greater than three months and less than a year, as well as investments with original maturities of greater than a year that management has the ability and intent to sell within a year, are included in "Other current assets" on the Balance Sheets.

137

Powered by Morningstar [™] Document Research[™]

The information contained herein may not be copied, adapted or distributed and is not warranted to be accurate, complete or timely. The user assumes all risks for any damages or losses arising from any use of this information, except to the extent such damages or losses cannot be limited or excluded by annihilable law. Past financial performance is no users the advected of the extent such damages or losses arising from any use of this information.

"PL, LKE, LG&E and KU)

ost Method Investment

LG&E and KU each have an investment in OVEC, which is accounted for using the cost method. The investment is recorded in "Other noncurrent assets" on the PPL, LKE, LG&E and KU Balance Sheets. LG&E and KU and ten other electric utilities are equity owners of OVEC. OVEC's power is currently supplied to LG&E and KU and 11 other companies affiliated with the various owners. LG&E and KU own 5.63% and 2.5% of OVEC's common stock. Pursuant to a power purchase agreement, LG&E and KU are contractually entitled to their ownership percentage of OVEC's output, which is approximately 120 MW for LG&E and approximately 53 MW for KU.

LG&E's and KU's combined investment in OVEC is not significant. The direct exposure to loss as a result of LG&E's and KU's involvement with OVEC is generally limited to the value of their investments; however, LG&E and KU are conditionally responsible for a pro-rata share of certain OVEC obligations, pursuant to their power purchase contract with OVEC. As part of PPL's acquisition of LKE, the value of the power purchase contract was recorded as an intangible asset with an offsetting regulatory liability, both of which are being amortized using the units-of-production method until March 2026. See Notes 6, 13 and 18 for additional discussion of the power purchase agreement.

Long-Lived and Intangible Assets

Property, Plant and Equipment

(All Registrants)

PP&E is recorded at original cost, unless impaired. PP&E acquired in business combinations is recorded at fair value at the time of acquisition. If impaired, the asset is written down to fair value at that time, which becomes the new cost basis of the asset. Original cost for constructed assets includes material, labor, contractor costs, certain overheads and financing costs, where applicable. The cost of repairs and minor replacements are charged to expense as incurred. The Registrants record costs associated with planned major maintenance projects in the period in which the costs are incurred. No costs associated with planned major maintenance projects in the period in which the work is performed. LG&E and KU accrue costs of removal net of estimated salvage value through depreciation, which is included in the calculation of customer rates over the assets' depreciable lives in accordance with regulatory practices. Cost of removal amounts accrued through depreciation rates are accumulated as a regulatory liability until the removal costs are incurred. For LKE, LG&E and KU, all ARO depreciation expenses are reclassified to a regulatory asset. See "Asset Retirement Obligations" below and Note 6 for additional information. PPL Electric records net costs of removal when incurred as a regulatory asset is subsequently amortized through depreciation over a five-year period, which is recoverable in customer rates in accordance with regulatory practices.

FUDC is capitalized at PPL Electric as part of the construction costs for cost-based rate-regulated projects for which a return on such costs is recovered after is project is placed in service. The debt component of AFUDC is credited to "Interest Expense" and the equity component is credited to "Other Income (Expense) - net" on the Statements of Income. LG&E and KU generally do not record AFUDC, except for certain instances in KU's FERC approved rates charged to its municipal customers, as a return is provided on construction work in progress.

(PPL)

PPL capitalizes interest costs as part of construction costs. Capitalized interest, including the debt component of AFUDC for PPL, was as follows:

	PPL	
2016	S	11
2015 2014		11
2014		16

138

Powered by Morningstar * Document Research

The information contained herein may not be copied, adapted or distributed and is not warranted to be accurate, complete or timely. The user assumes all risks for any damages or losses arising from any use of this information, except to the extent such damages or losses cannot be limited or excluded by annihizable law. Past financial nertormance is no quarantee of future mouths

epreciation

(All Registrants)

Depreciation is recorded over the estimated useful lives of property using various methods including the straight-line, composite and group methods. When a component of PP&E that was depreciated under the composite or group method is retired, the original cost is charged to accumulated depreciation. When all or a significant portion of an operating unit that

was depreciated under the composite or group method is retired or sold, the property and the related accumulated depreciation account is reduced and any gain or loss is included in income, unless otherwise required by regulators.

Following are the weighted-average annual rates of depreciation, for regulated utility plant, for the years ended December 31:

	2016	2015	2014
PPL	2.73%	2.57%	2.92%
PPL Electric	2.63%	2.46%	2.46%
LKE	3.69%	3.69%	3.80%
LG&E	3.58%	3.65%	4.05%
KU	3.77%	3.71%	3.63%

(PPL)

Effective January 1, 2015, after completing a review of the useful lives of its distribution network assets, WPD extended the weighted average useful lives of these assets to 69 years from 55 years for GAAP reporting of depreciation expense. For 2015, this change in useful lives resulted in lower depreciation expense compared with 2014 of \$84 million (\$66 million after-tax or \$0.10 per share).

(All Registrants)

Goodwill and Other Intangible Assets

Goodwill represents the excess of the purchase price paid over the fair value of the identifiable net assets acquired in a business combination.

ther acquired intangible assets are initially measured based on their fair value. Intangibles that have finite useful lives are amortized over their useful lives ised upon the pattern in which the economic benefits of the intangible assets are consumed or otherwise used. Costs incurred to obtain an initial license and renew or extend terms of licenses are capitalized as intangible assets.

When determining the useful life of an intangible asset, including intangible assets that are renewed or extended, PPL and its subsidiaries consider the expected use of the asset; the expected useful life of other assets to which the useful life of the intangible asset may relate; legal, regulatory, or contractual provisions that may limit the useful life; the company's historical experience as evidence of its ability to support renewal or extension; the effects of obsolescence, demand, competition, and other economic factors; and the level of maintenance expenditures required to obtain the expected future cash flows from the asset.

Asset Impairment (Excluding Investments)

The Registrants review long-lived assets that are subject to depreciation or amortization, including finite-lived intangibles, for impairment when events or circumstances indicate carrying amounts may not be recoverable.

A long-lived asset classified as held and used is impaired when the carrying amount of the asset exceeds the sum of the undiscounted cash flows expected to result from the use and eventual disposition of the asset. If impaired, the asset's carrying value is written down to its fair value.

A long-lived asset classified as held for sale is impaired when the carrying amount of the asset (disposal group) exceeds its fair value less cost to sell. If impaired, the asset's (disposal group's) carrying value is written down to its fair value less cost to sell.

139

Source: PPL CORP, 10-K, February 17, 2017

The information contained herein may not be copied, adapted or distributed and is not warranted to be accurate, complete or timely. The user assumes all risks for any damages or losses arising from any use of this information, except to the extent such damages or losses cannot be limited or excluded by abolicable law. Past financial nerformance is no quarantee of future results

"L, LKE, LG&E and KU review goodwill for impairment at the reporting unit level annually or more frequently when events or circumstances indicate that e carrying amount of a reporting unit may be greater than the unit's fair value. Additionally, goodwill must be tested for impairment in circumstances when portion of goodwill has been allocated to a business to be disposed. PPL's, LKE's, LG&E's and KU's reporting units are at the operating segment level.

PPL, LKE, LG&E and KU may elect either to initially make a qualitative evaluation about the likelihood of an impairment of goodwill or to bypass the qualitative evaluation and test goodwill for impairment using a two-step quantitative test. If the qualitative evaluation (referred to as "step zero") is elected and the assessment results in a determination that it is not more likely than not that the fair value of a reporting unit is less than the carrying amount, the two-step quantitative impairment test is not necessary. However, the quantitative impairment test is required if management concludes it is more likely than not that the fair value of a reporting unit is less than the carrying amount based on the step zero assessment.

If the carrying amount of the reporting unit, including goodwill, exceeds its fair value, the implied fair value of goodwill must be calculated in the same manner as goodwill in a business combination. The fair value of a reporting unit is allocated to all assets and liabilities of that unit as if the reporting unit had been acquired in a business combination. The excess of the fair value of the reporting unit over the amounts assigned to its assets and liabilities is the implied fair value of goodwill. If the implied fair value of goodwill is less than the carrying amount, goodwill is written down to its implied fair value.

PPL (for its U.K. Regulated and Kentucky Regulated segments), and individually, LKE, LG&E and KU elected to perform the qualitative step zero evaluation of goodwill in the fourth quarter of 2016. These evaluations considered the excess of fair value over the carrying value of each reporting unit that was calculated during step one of the quantitative impairment tests performed in the fourth quarter of 2015, and the relevant events and circumstances that occurred since those tests were performed including:

- · current year financial performance versus the prior year,
- · changes in planned capital expenditures,
- · the consistency of forecasted free cash flows,
- · earnings quality and sustainability,
- · changes in market participant discount rates,
- · changes in long-term growth rates,
- · changes in PPL's market capitalization, and
- · the overall economic and regulatory environments in which these regulated entities operate.

Based on these evaluations, management concluded it was not more likely than not that the fair value of these reporting units was less than their carrying value. As such, the two-step quantitative impairment test was not performed and no impairment was recognized.

(PPL, LKE, LG&E and KU)

sset Retirement Obligations

PPL and its subsidiaries record liabilities to reflect various legal obligations associated with the retirement of long-lived assets. Initially, this obligation is measured at fair value and offset with an increase in the value of the capitalized asset, which is depreciated over the asset's useful life. Until the obligation is settled, the liability is increased through the recognition of accretion expense classified within "Other operation and maintenance" on the Statements of Income to reflect changes in the obligation due to the passage of time. For LKE, LG&E and KU, all ARO accretion and depreciation expenses are reclassified as a regulatory asset. ARO regulatory assets associated with approved ECR projects for CCRs are amortized to expense over a period of 10 to 25 years based on retirement expenditures made related to the obligations. For other AROs, at the time of retirement, the related ARO regulatory asset is offset against the associated cost of removal regulatory liability, PP&E and ARO liability.

Estimated ARO costs and settlement dates, which affect the carrying value of the ARO and the related capitalized asset, are reviewed periodically to ensure that any material changes are incorporated into the latest estimate of the ARO. Any change to the capitalized asset, positive or negative, is generally amortized over the remaining life of the associated long-lived asset. See Note 19 for additional information on AROs.

140

Powered by Morningstar [®] Document Research^{sw}

The information contained herein may not be copied, adapted or distributed and is not warranted to be accurate, complete or timely. The user assumes all risks for any damages or losses arising from any use of this information, except to the extent such damages or losses cannot be limited or excluded by applicable law. Past financial performance is no quarrantee of future meutice.

Compensation and Benefits

efined Benefits (All Registrants)

Certain PPL subsidiaries sponsor various defined benefit pension and other postretirement plans. An asset or liability is recorded to recognize the funded status of all defined benefit plans with an offsetting entry to AOCI or, for LG&E, KU and PPL Electric, to regulatory assets or liabilities. Consequently, the funded status of all defined benefit plans is fully recognized on the Balance Sheets.

The expected return on plan assets is determined based on a market-related value of plan assets, which is calculated by rolling forward the prior year marketrelated value with contributions, disbursements and long-term expected return on investments. One-fifth of the difference between the actual value and the expected value is added (or subtracted if negative) to the expected value to determine the new market-related value.

PPL uses an accelerated amortization method for the recognition of gains and losses for its defined benefit pension plans. Under the accelerated method, actuarial gains and losses in excess of 30% of the plan's projected benefit obligation are amortized on a straight-line basis over one-half of the expected average remaining service of active plan participants. Actuarial gains and losses in excess of 10% of the greater of the plan's projected benefit obligation or the market-related value of plan assets and less than 30% of the plan's projected benefit obligation are amortized on a straight-line basis over the expected average remaining service period of active plan participants.

See Note 6 for a discussion of the regulatory treatment of defined benefit costs and Note 11 for a discussion of defined benefits.

Discount Rate Change for U.K. Pension Plans (PPL)

In selecting the discount rate for its U.K. pension plans, WPD historically used a single weighted-average discount rate in the calculation of net periodic defined benefit cost. WPD began using individual spot rates to measure service cost and interest cost for the calculation of net periodic defined benefit cost in 2016. In 2016, this change in discount rate resulted in lower net periodic defined benefit costs recognized on PPL's Statement of Income of \$43 million (\$34 million after-tax or \$0.05 per share).

See Note 11 for additional information.

Stock-Based Compensation (PPL, PPL Electric and LKE)

PPL has several stock-based compensation plans for purposes of granting stock options, restricted stock, restricted stock units and performance units to certain employees as well as stock units and restricted stock units to directors. PPL grants most stock-based awards in the first quarter of each year. PPL and its

ibsidiaries recognize compensation expense for stock-based awards based on the fair value method. Forfeitures of awards are recognized when they occur. ee Note 10 for a discussion of stock-based compensation. All awards are recorded as equity or a liability on the Balance Sheets. Stock-based compensation is primarily included in "Other operation and maintenance" on the Statements of Income. Stock-based compensation expense for PPL Electric and LKE includes an allocation of PPL Services' expense.

Taxes

Income Taxes

(All Registrants)

PPL and its domestic subsidiaries file a consolidated U.S. federal income tax return.

Significant management judgment is required in developing the Registrants' provision for income taxes, primarily due to the uncertainty related to tax positions taken or expected to be taken in tax returns, valuation allowances on deferred tax assets and whether the undistributed earnings of WPD are considered indefinitely reinvested.

Significant management judgment is also required to determine the amount of benefit to be recognized in relation to an uncertain tax position. The Registrants use a two-step process to evaluate tax positions. The first step requires an entity to determine whether, based on the technical merits supporting a particular tax position, it is more likely than not (greater than a 50% chance) that the tax position will be sustained. This determination assumes that the relevant taxing authority will examine

141

Powered by Morningstar " Document Research

The information contained herein may not be copied, adapted or distributed and is not warranted to be accurate, complete or timely. The user assumes all risks for any damages or losses arising from any use of this information, except to the extent such damages or losses cannot be limited or excluded by applicable law. Past financial performance is no quarantee of future results.

** e tax position and is aware of all the relevant facts surrounding the tax position. The second step requires an entity to recognize in the financial statements e benefit of a tax position that meets the more-likely-than-not recognition criterion. The benefit recognized is measured at the largest amount of benefit that is a likelihood of realization, upon settlement, that exceeds 50%. The amounts ultimately paid upon resolution of issues raised by taxing authorities may differ materially from the amounts accrued and may materially impact the financial statements of the Registrants in future periods.

Deferred income taxes reflect the net future tax effects of temporary differences between the carrying amounts of assets and liabilities for accounting purposes and their basis for income tax purposes, as well as the tax effects of net operating losses and tax credit carryforwards.

The Registrants record valuation allowances to reduce deferred tax assets to the amounts that are more likely than not to be realized. The Registrants consider the reversal of temporary differences, future taxable income and ongoing prudent and feasible tax planning strategies in initially recording and subsequently reevaluating the need for valuation allowances. If the Registrants determine that they are able to realize deferred tax assets in the future in excess of recorded net deferred tax assets, adjustments to the valuation allowances increase income by reducing tax expense in the period that such determination is made. Likewise, if the Registrants determine that they are not able to realize all or part of net deferred tax assets in the future, adjustments to the valuation allowances in the period that such determination is made.

The Registrants defer investment tax credits when the credits are utilized and amortize the deferred amounts over the average lives of the related assets.

The Registrants recognize interest and penalties in "Income Taxes" on their Statements of Income.

See Note 5 for additional discussion regarding income taxes including management's conclusion that the undistributed earnings of WPD are considered indefinitely reinvested. Based on this conclusion, PPL Global does not record U.S. taxes on WPD's undistributed earnings.

The provision for PPL's, PPL Electric's, LKE's, LG&E's and KU's deferred income taxes for regulated assets is based upon the ratemaking principles reflected in rates established by the regulators. The difference in the provision for deferred income taxes for regulated assets and the amount that otherwise would be recorded under GAAP is deferred and included on the Balance Sheet in noncurrent "Regulatory assets" or "Regulatory liabilities."

(PPL Electric, LKE, LG&E and KU)

The income tax provision for PPL Electric, LKE, LG&E and KU is calculated in accordance with an intercompany tax sharing agreement, which provides that taxable income be calculated as if PPL Electric, LKE, LG&E, KU and any domestic subsidiaries each filed a separate return. Tax benefits are not shared between companies. The entity that generates a tax benefit is the entity that is entitled to the tax benefit. The effect of PPL filing a consolidated tax return is taken into account in the settlement of current taxes and the recognition of deferred taxes.

t December 31, the following intercompany tax receivables (payables) were recorded:

13	\$ 56
1	(10)
(18)	4
(29)	(5)
	1 (18)

Taxes, Other Than Income (All Registrants)

The Registrants present sales taxes in "Other current liabilities" and PPL presents value-added taxes in "Taxes" on the Balance Sheets. These taxes are not reflected on the Statements of Income. See Note 5 for details on taxes included in "Taxes, other than income" on the Statements of Income.

142

Source: PPL CORP, 10-K, February 17, 2017

Powered by Morningstar " Document Research SM

The information contained herein may not be copied, adapted or distributed and is not warranted to be accurate, complete or timely. The user assumes all risks for any damages or losses arising from any use of this information, except to the extent such damages or losses cannot be limited or excluded by annlicable law. Past financial netformance is no quarantee of future result.

∩ther

ll Registrants)

Leases

The Registrants evaluate whether arrangements entered into contain leases for accounting purposes. See Note 9 for additional information.

Fuel, Materials and Supplies

Fuel, natural gas stored underground and materials and supplies are valued using the average cost method. Fuel costs for electric generation are charged to expense as used. For LG&E, natural gas supply costs are charged to expense as delivered to the distribution system. See Note 6 for further discussion of the fuel adjustment clause and gas supply clause.

(PPL, LKE, LG&E and KU)

"Fuel, materials and supplies" on the Balance Sheets consisted of the following at December 31:

	 1	PPL		L	KE		LO	G&E			1	KU	
	2016		2015	2016		2015	2016		2015		2016		2015
Fuel	\$ 158	\$	168	\$ 158	\$	168	\$ 60	\$	71	S	98	S	97
Natural gas stored underground (a)	42		42	42		42	42		42		_	÷	
Materials and supplies	156		147	97		88	41		38		56		50
Total	\$ 356	\$	357	\$ 297	\$	298	\$ 143	\$	151	\$	154	\$	147

(a) Natural gas stored underground is primarily held to serve retail customers.

Guarantees (All Registrants)

Generally, the initial measurement of a guarantee liability is the fair value of the guarantee at its inception. However, there are certain guarantees excluded from the scope of accounting guidance and other guarantees that are not subject to the initial recognition and measurement provisions of accounting idance that only require disclosure. See Note 13 for further discussion of recorded and unrecorded guarantees.

'easury Stock (PPL and PPL Electric)

PPL and PPL Electric restore all shares of common stock acquired to authorized but unissued shares of common stock upon acquisition.

Foreign Currency Translation and Transactions (PPL)

WPD's functional currency is the GBP, which is the local currency in the U.K. As such, assets and liabilities are translated to U.S. dollars at the exchange rates on the date of consolidation and related revenues and expenses are generally translated at average exchange rates prevailing during the period included in PPL's results of operations. Adjustments resulting from foreign currency translation are recorded in AOCI.

Gains or losses relating to foreign currency transactions are recognized in "Other Income (Expense) - net" on the Statements of Income. See Note 15 for additional information.

New Accounting Guidance Adopted (All Registrants)

Accounting for Stock-Based Compensation

Effective January 1, 2016, the Registrants adopted accounting guidance to simplify the accounting for share-based payment transactions. The guidance requires excess tax benefits and tax deficiencies to be recorded as income tax benefit or expense on the statement of income, eliminates the requirement that excess tax benefits be realized before companies can recognize them and changes the threshold for statutory income tax withholding requirements to qualify for equity classification to the

143

The information contained herein may not be copied, adapted or distributed and is not warranted to be accurate, complete or timely. The user assumes all risks for any damages or losses arising from any use of this information, except to the extent such damages or losses cannot be limited or excluded by applicable law. Past financial performance is no quarantee of future results.

-aximum statutory tax rates in the applicable jurisdictions. This guidance also changes the classification of excess tax benefits to an operating activity and nployee taxes paid when shares are withheld to satisfy the employer's statutory income tax withholding obligation to a financing activity on the statement cash flows and allows entities to make a policy election to either estimate forfeitures or recognize them when they occur. The adoption of this guidance had the following impacts:

- Using the required prospective method of transition, for the year ended December 31, 2016, PPL recorded tax benefits of \$10 million (\$0.01 per share), and PPL Electric recorded tax benefits of \$6 million, related to excess tax benefits for awards that were exercised and vested. These amounts were recorded to "Income Taxes" on the Statements of Income and "Deferred income taxes" on the Balance Sheets. The impact on LKE was not significant.
- PPL elected to use the prospective method of transition for classifying excess tax benefits as an Operating activity on the Statement of Cash Flows. The amounts classified as Financing activities in the prior periods were not significant.
- . Upon adoption, using the required modified retrospective method of transition, PPL recorded a cumulative effect adjustment of \$7 million to increase "Earnings reinvested" and decrease "Deferred income taxes" on the Balance Sheet related to prior period unrecognized excess tax benefits.
- PPL has historically presented employee taxes paid for net settled awards as a Financing activity on the Statement of Cash Flows. Therefore, there is no transition impact for this requirement.
- PPL has elected to recognize forfeitures when they occur. Due to past experience of insignificant forfeitures, there is no transition impact of this policy election.

2. Segment and Related Information

(PPL)

PPL is organized into three segments: U.K. Regulated, Kentucky Regulated and Pennsylvania Regulated. PPL's segments are segmented by geographic location.

The U.K. Regulated segment consists of PPL Global, which primarily includes WPD's regulated electricity distribution operations, the results of hedging the translation of WPD's earnings from GBP into U.S. dollars, and certain costs, such as U.S. income taxes, administrative costs, and certain acquisition-related financing costs.

The Kentucky Regulated segment consists primarily of LKE's regulated electricity generation, transmission and distribution operations of LG&E and KU, as ell as LG&E's regulated distribution and sale of natural gas. In addition, certain acquisition-related financing costs are allocated to the Kentucky Regulated egment.

The Pennsylvania Regulated segment includes the regulated electricity transmission and distribution operations of PPL Electric. In addition, certain costs are allocated to the Pennsylvania Regulated segment.

"Corporate and Other" primarily includes financing costs incurred at the corporate level that have not been allocated or assigned to the segments, as well as certain other unallocated costs, which is presented to reconcile segment information to PPL's consolidated results.

On June 1, 2015, PPL completed the spinoff of PPL Energy Supply, which substantially represented PPL's Supply segment. As a result of this transaction, PPL no longer has a Supply segment. See Note 8 for additional information.

Financial data for the segments for the years ended December 31 are as follows:

2016		2015		2014	
S	2,207	\$	2.410	S	2,621
	3,141				3,168
					2,044
	13				19
\$	7,517	\$	7,669	\$	7,852
	\$	\$ 2,207 3,141 2,156 13	\$ 2,207 \$ 3,141 2,156 13	\$ 2,207 \$ 2,410 3,141 3,115 2,156 2,124 13 20	\$ 2,207 \$ 2,410 \$ 3,141 3,115 2,156 2,124 13 20

144

Powered by Morningstar Document Resear except to the extent such damages or losses cannot be limited or excluded by applicable law. Past financial performance is no guarantee of future pends.

	2016		2015		2014	
Depreciation						
U.K. Regulated	\$	233	242	¢		
Kentucky Regulated	3	233 S	212	\$	337	
Pennsylvania Regulated		253	382		354	
Corporate and Other		36	214		185	
Total	\$	926 \$	45	\$	47	
	u	920 4	0000	3	923	
Amortization (b)						
U.K. Regulated	S	16 \$	6	\$	17	
Kentucky Regulated		29	27	5	25	
Pennsylvania Regulated		32	26		19	
Corporate and Other		3			4	
Total	\$	80 \$		\$	65	
	A CONTRACTOR OF			-		
Unrealized (gains) losses on derivatives and other hedging activities (c)						
U.K. Regulated	\$	13 \$	(88)	S	(199)	
Kentucky Regulated		6	11		12	
Total	\$	19 \$	(77)	\$	(187)	
Interest Expense						
U.K. Regulated	\$	402 \$	417	\$	461	
Kentucky Regulated		260	232		219	
Pennsylvania Regulated		129	130		122	
Corporate and Other		97	92	_	41	
_ otal	<u>s</u>	888 \$	871	\$	843	
Income from Continuing Operations Before Income Taxes						
U.K. Regulated	\$ 1.	479 \$	1,249	S	1,311	
Kentucky Regulated		640	547	3	501	
Pennsylvania Regulated		550	416		423	
Corporate and Other (d)		119)	(144)		(106)	
Total		550 \$	2,068	\$	2,129	
-						
Income Taxes (e)						
U.K. Regulated	S	233 \$	128	\$	329	
Kentucky Regulated		242	221		189	
Pennsylvania Regulated		212	164		160	
Corporate and Other (d)		(39)	(48)		14	
Total	<u>\$</u>	548 \$	465	\$	692	
Deferred income taxes and investment tax credits (f)						
U.K. Regulated						
Kentucky Regulated	\$	31 \$	45	\$	94	
Pennsylvania Regulated		291	236		449	
		221	220		87	
Corporate and Other (d) Fotal		17	(73)		36	
	\$	560 \$	428	\$	666	
et Income						
U.K. Regulated	\$ 1.3	246 \$	1,121	\$	982	
Kentucky Regulated		98	326	9	312	
Pennsylvania Regulated		38	252		263	
Corporate and Other (d)		(80)	(96)		(120)	
Discontinued Operations (g)			(90)			
			(921)		300	

Source: PPL CORP. 10-K, February 17, 2017 The information contained herein may not be copied, adapted or distributed and is not warranted to be accurate, complete or timely. The user assumes all risks for any damages or losses arising from any use of this information, except to the extent such damages or losses cannot be limited or excluded by applicable law. Past financial performance is no guarantee of future results.

Total		\$ 1,902	\$ 682	\$ 1,737
	145			

Source: PPL CORP, 10-K, February 17, 2017 The information contained herein may not be copied, adapted or distributed and is not warranted to be accurate, complete or timely. The user assumes all risks for any damages or losses arising from any use of this information, except to the extent such damages or losses cannot be limited or excluded by applicable law. Past financial performance is no guarantee of future results.

	 2016		2015		2014
ash Flow Data					
Expenditures for long-lived assets					
U.K. Regulated	\$ 1,031	\$	1,242	\$	1,438
Kentucky Regulated	791		1,210		1,262
Pennsylvania Regulated	1,134		1,107		957
Corporate and Other	1		11		66
Total	\$ 2,957	\$	3,570	\$	3,723
			As of De	cember	• 31,
Balance Sheet Data			2016		2015
Total Assets					
U.K. Regulated (h)		6	14 535		
Kentucky Regulated		\$	14,537	\$	16,669
Pennsylvania Regulated			14,037		13,756
Corporate and Other (i)			9,426		8,511
Total		6	315	<u>_</u>	365
		\$	38,315	\$	39,301
Geographic data for the years ended December 31 are as follows:					
	 2016		2015		2014
Geographic Data					
Revenues from external customers					
U.K.	\$ 2,207	\$	2,410	\$	2,621
U.S.	 5,310		5,259		5,231
Total	\$ 7,517	\$	7,669	\$	7,852
			As of Dec	ember	31,
			2016		2015
Long-Lived Assets					
U.K. (h)		\$	11,177	\$	12,487
U.S.			19,595		18,569
Total		\$	30,772	\$	31,056

(a) See Note 1 for additional information on Operating Revenues.

(b) Represents non-cash expense items that include amortization of regulatory assets, debt discounts and premiums, debt issuance costs, emission allowances and RECs.

Includes unrealized gains and losses from economic activity. See Note 17 for additional information. (c)

(d) 2015 and 2014 include certain costs related to the spinoff of PPL Energy Supply, including deferred income tax expense, transition costs and separation benefits for PPL Services employees. See Note 8 for additional information.

(e) Represents both current and deferred income taxes, including investment tax credits.

(f) Represents a non-cash expense item that is also included in "Income Taxes."

2015 includes an \$879 million loss on the spinoff of PPL Energy Supply and five months of Supply segment earnings. 2014 includes a gain of \$237 million (\$137 million after-(g) tax) on the sale of the Montana hydroelectric generating facilities. See Note 8 for additional information on these transactions. (h)

Includes \$10.8 billion and \$12.2 billion of net PP&E as of December 31, 2016 and December 31, 2015. WPD is not subject to accounting for the effects of certain types of regulation as prescribed by GAAP.

(i) Primarily consists of unallocated items, including cash, PP&E and the elimination of inter-segment transactions.

(PPL Electric, LKE, LG&E and KU)

PPL Electric has two operating segments that are aggregated into a single reportable segment. LKE, LG&E and KU are individually single operating and reportable segments.

3. Preferred Securities

(PPL)

PPL is authorized to issue up to 10 million shares of preferred stock. No PPL preferred stock was issued or outstanding in 2016, 2015 or 2014.

The information contained herein may not be copied, adapted or distributed and is not warranted to be accurate, complete or timely. The user assumes all risks for any damages or losses arising from any use of this information, except to the extent such damages or losses cannot be limited or excluded by applicable law. Past linancial performance is no guarantee of future results

PL Electric)

⁹L Electric is authorized to issue up to 20,629,936 shares of preferred stock. No PPL Electric preferred stock was issued or outstanding in 2016, 2015 or 2014.

(LG&E)

LG&E is authorized to issue up to 1,720,000 shares of preferred stock at a \$25 par value and 6,750,000 shares of preferred stock without par value. LG&E had no preferred stock issued or outstanding in 2016, 2015 or 2014.

(KU)

KU is authorized to issue up to 5,300,000 shares of preferred stock and 2,000,000 shares of preference stock without par value. KU had no preferred or preference stock issued or outstanding in 2016, 2015 or 2014.

4. Earnings Per Share

(PPL)

Basic EPS is computed by dividing income available to PPL common shareowners by the weighted-average number of common shares outstanding during the applicable period. Diluted EPS is computed by dividing income available to PPL common shareowners by the weighted-average number of common shares outstanding, increased by incremental shares that would be outstanding if potentially dilutive non-participating securities were converted to common shares as calculated using the Treasury Stock Method or If-Converted Method, as applicable. Incremental non-participating securities that have a dilutive impact are detailed in the table below.

Reconciliations of the amounts of income and shares of PPL common stock (in thousands) for the periods ended December 31, used in the EPS calculation are:

		2016	2015	2014
Income (Numerator)				
Income from continuing operations after income taxes	\$	1,902	\$ 1,603	\$ 1,437
Less amounts allocated to participating securities		6	6	7
come from continuing operations after income taxes available to PPL common areowners - Basic		1,896	1,597	1,430
Plus interest charges (net of tax) related to Equity Units (a)		_	_	9
Income from continuing operations after income taxes available to PPL common shareowners - Diluted	\$	1,896	\$ 1,597	\$ 1,439
Income (loss) from discontinued operations (net of income taxes) available to PPL common shareowners - Basic and Diluted	\$	_	\$ (921)	\$ 300
Net income	\$	1,902	\$ 682	\$ 1,737
Less amounts allocated to participating securities		6	2	9
Net income available to PPL common shareowners - Basic		1,896	 680	 1,728
Plus interest charges (net of tax) related to Equity Units (a)		_		9
Net income available to PPL common shareowners - Diluted	\$	1,896	\$ 680	\$ 1,737
Shares of Common Stock (Denominator)				
Weighted-average shares - Basic EPS		677,592	669,814	653,504
Add incremental non-participating securities:				055,504
Share-based payment awards (b)		2,854	2,772	1,910
Equity Units (a)				10,559
Weighted-average shares - Diluted EPS		680,446	 672,586	 665,973

Powered by Morningstar * Document Research

The information contained herein may not be copied, adapted or distributed and is not warranted to be accurate, complete or timely. The user assumes all risks for any damages or losses arising from any use of this information, except to the extent such damages or losses cannot be limited or excluded by applicable law. Past financial performance is no quarantee of future results.

	2016		2015		2014
S	2.80	\$	2.38	S	2.19
					0.45
\$	2.80	\$	1.01	\$	2.64
S	2.79	S	2.37	s	2.16
	_			4	0.45
\$	2.79	\$	1.01	\$	2.61
	\$ \$	\$ 2.80 <u>\$ 2.80</u> \$ 2.79	\$ 2.80 \$ <u>-</u> <u>\$ 2.80 \$</u> <u>\$</u> <u>\$ 2.79 \$</u> <u>-</u>	$\begin{array}{c ccccccccccccccccccccccccccccccccccc$	$\begin{array}{c ccccccccccccccccccccccccccccccccccc$

In 2014, the If-Converted Method was applied to the Equity Units prior to settlement. See Note 7 for additional information on the Equity Units, including the issuance of PPL (a) common stock to settle the Purchase contracts.

The Treasury Stock Method was applied to non-participating share-based payment awards. (b)

For the year ended December 31, PPL issued common stock related to stock-based compensation plans and DRIP as follows (in thousands):

	2016
Stock-based compensation plans (a)	3,224
DRIP	1,562

(a) Includes stock options exercised, vesting of performance units, vesting of restricted stock and restricted stock units and conversion of stock units granted to directors.

See Note 7 for additional information on common stock issued under ATM Program.

r or the years ended December 31, the following shares (in thousands) were excluded from the computations of diluted EPS because the effect would have en antidilutive:

	2016	2015	2014
Stock options	696	1,087	1,816
Performance units	176	36	5
Restricted stock units	-	_	31

5. Income and Other Taxes

(PPL)

"Income from Continuing Operations Before Income Taxes" included the following:

	2016	2015	2014
Domestic income	\$ 1,463	\$ 968	\$ 922
Foreign income	1,087	1,100	1,207
Total	\$ 2,550	\$ 2,068	\$ 2,129

Deferred income taxes reflect the net tax effects of temporary differences between the carrying amounts of assets and liabilities for accounting purposes and their basis for income tax purposes and the tax effects of net operating loss and tax credit carry forwards. The provision for PPL's deferred income taxes for regulated assets and liabilities is based upon the ratemaking principles of the applicable jurisdiction. See Notes 1 and 6 for additional information.

Net deferred tax assets have been recognized based on management's estimates of future taxable income for the U.S. and the U.K.

Significant components of PPL's deferred income tax assets and liabilities were as follows:

148

eferred Tax Assets	2016	2015
Deferred investment tax credits	\$ 51	\$ 50
Regulatory liabilities	94	3 30 123
Accrued pension costs	250	217
Federal loss carryforwards	565	587
State loss carryforwards	326	319
Federal and state tax credit carryforwards	256	
Foreign capital loss carryforwards	302	201
Foreign loss carryforwards	302	387
Foreign - pensions	41	4
Foreign - regulatory obligations	41	171
Foreign - other	5	12
Contributions in aid of construction	5	8
Domestic - other	141	139
Unrealized losses on qualifying derivatives	20	209
Valuation allowances (a)		15
Total deferred tax assets	(593)	(662)
	1,655	1,780
Deferred Tax Liabilities		
Domestic plant - net	4,325	3,875
Taxes recoverable through future rates	170	162
Regulatory assets	343	332
Reacquired debt costs	25	28
Foreign plant - net	640	777
Domestic - other	14	24
Total deferred tax liabilities	5,517	5,198
Net deferred tax liability	\$ 3,862	\$ 3,418

Includes \$77 million of deferred tax assets related to state loss carryforwards and related valuation allowances previously reflected on the PPL Energy Supply Segment. The (a) deferred tax assets and related valuation allowance remained with PPL after the spinoff.

State deferred taxes are determined on a by entity, by jurisdiction basis. As a result, \$27 million and \$22 million of net deferred tax assets are shown as "Other noncurrent assets" on the Balance Sheets for 2016 and 2015.

At December 31, 2016, PPL had the following loss and tax credit carryforwards, related deferred tax assets and valuation allowances recorded against the deferred tax assets.

	Gross	Deferred	Tax Asset		Valuation Allowance	Expiration
Loss carryforwards		-		-		
Federal net operating losses	\$ 1,583	\$	554	\$	_	2029-2035
Federal charitable contributions	28		11		_	2020-2021
State net operating losses	5,387		325		(269)	2017-2036
State charitable contributions	12		1		_	2017-2021
Foreign net operating losses	17		3		(3)	Indefinite
Foreign capital losses	1,783		302		(302)	Indefinite
Credit carryforwards						
Federal investment tax credit			133		_	2025-2036
Federal alternative minimum tax credit			30		_	Indefinite
Federal foreign tax credits			62		(3)	2024-2025
Federal - other			30		(11)	2017-2036
State - other			1		—	Indefinite

Jaluation allowances have been established for the amount that, more likely than not, will not be realized. The changes in deferred tax valuation allowances were as follows:

Powered by Morningstar* Document Research

Powered by Morningstar[®] Document Researc The information contained herein may not be copied, adapted or distributed and is not warranted to be accurate, complete or timely. The user assumes all risks for any damages or losses arising from any use of this information, except to the extent such damages or losses cannot be limited or excluded by applicable law. Past financial performance is no guarantee of future results

			Ad	ditior	15						
	Balance at Beginning of Period		Beginning		Charged to Income		Charged to Other Accounts		Deductions		Balance at End of Period
2016	\$	662	\$ 17	\$	2	\$	88	(a)	\$ 593		
2015		622	24		77 (b)		(a)	662		
2014		585	57		6		26		622		

⁽a) The reductions of the U.K. statutory income tax rates in 2016 and 2015 resulted in \$19 million and \$44 million in reductions in the deferred tax assets and corresponding valuation allowances. See "Reconciliation of Income Tax Expense" below for more information on the impact of the U.K. Finance Acts 2016 and 2015. In addition, the deferred tax assets and corresponding valuation allowances were reduced in 2016 by approximately \$65 million due to the effect of foreign currency exchange rates.

PPL Global does not pay or record U.S. income taxes on the undistributed earnings of WPD as management has determined that the earnings are indefinitely reinvested for accounting purposes. Current year distributions from WPD to the U.S. are sourced from a portion of current year's earnings of the WPD group. WPD's long-term working capital forecasts and capital expenditure projections for the foreseeable future require reinvestment of WPD's undistributed earnings. Additionally, U.S. long-term working capital forecasts and capital expenditure projections for the foreseeable future do not require or contemplate annual distributions from WPD is future annual earnings. The cumulative undistributed earnings are included in "Earnings reinvested" on the Balance Sheets. The amounts considered indefinitely reinvested at December 31, 2016 and 2015 were \$5.5 billion and \$4.6 billion. It is not practicable to estimate the amount of additional taxes that could be payable on these foreign earnings in the event of repatriation to the U.S.

Details of the components of income tax expense, a reconciliation of federal income taxes derived from statutory tax rates applied to "Income from Continuing Operations Before Income Taxes" to income taxes for reporting purposes, and details of "Taxes, other than income" were as follows:

-	2016	2015	2014
ncome Tax Expense (Benefit)			
Current - Federal	\$ (14)	\$ (26)	\$ 18
Current - State	21	25	26
Current - Foreign	80	89	152
Total Current Expense	87	88	196
Deferred - Federal	385	699	299
Deferred - State	89	68	120
Deferred - Foreign	86	41	96
Total Deferred Expense, excluding operating loss carryforwards	560	808	515
Amortization of investment tax credit	(3)	(4)	(5)
Tax expense (benefit) of operating loss carryforwards	(3)	(4)	(3)
Deferred - Federal (a)	25	(396)	8
Deferred - State	(21)	(31)	
Total Tax Expense (Benefit) of Operating Loss Carryforwards	4	(427)	(22)
Total income taxes from continuing operations	\$ 648	\$ 465	(14) \$ 692
Total income tax expense - Federal	\$ 393	\$ 273	\$ 320
Total income tax expense - State	89	62	124
Total income tax expense - Foreign	166	130	248
Total income taxes from continuing operations	\$ 648	\$ 465	\$ 692

(a) Increase in Federal loss carryforwards for 2015 primarily relates to the extension of bonus depreciation and the impact of bonus depreciation related to provision to return adjustments.

In the table above, the following income tax expense (benefits) are excluded from income taxes from continuing operations:

Source: PPL CORP, 10-K, February 17, 2017

Powered by Morningstar * Document Researchsm

⁽b) Valuation allowance related to the deferred tax assets previously reflected on the PPL Energy Supply Segment. The deferred tax assets and related valuation allowance remained with PPL after the spinoff.

The information contained herein may not be copied, adapted or distributed and is not warranted to be accurate, complete or timely. The user assumes all risks for any damages or losses arising from any use of this information, except to the extent such damages or losses reanon be limited or excluded by solicitable by Bod financial and a complete or timely.

		2016		2015		2014
iscontinued operations - PPL Energy Supply Segment	\$	-	\$	(30)	\$	198
Stock-based compensation recorded to Additional Paid-in Capital		_		_		(4)
Stock-based compensation recorded to Earnings Reinvested		(7)				
Other comprehensive income		(6)		(2)		(190)
Valuation allowance on state deferred taxes recorded to other comprehensive income		1		(4)		(150)
Total	\$	(12)	\$	(36)	\$	4
		2016		2015		2014
Reconciliation of Income Tax Expense						
Federal income tax on Income from Continuing Operations Before Income Taxes at statutory tax rate - 35%	\$	893	\$	724	S	745
Increase (decrease) due to:					-	
State income taxes, net of federal income tax benefit		46		31		28
Valuation allowance adjustments (a)		16		24		55
Impact of lower U.K. income tax rates (b)		(177)		(176)		(180)
U.S. income tax on foreign earnings - net of foreign tax credit (c)		(42)		8		(180)
Federal and state tax reserves adjustments (d)		()		(22)		(1)
Impact of the U.K. Finance Acts on deferred tax balances (b)		(49)		(22)		
Depreciation not normalized		(10)				(1)
Interest benefit on U.K. financing entities		(10)		(5)		(7)
Stock-based compensation (e)		(17) (10)		(20)		(5)
Other						-
Total increase (decrease)	_	(2)		(8)		(5)
Total income taxes from continuing operations	s	(245)	s	(259)	6	(53)
Effective income tax rate	\$		3	465	\$	692
		25.4%		22.5%		32.5%

) During 2016, PPL recorded deferred tax expense for valuation allowances primarily related to increased Pennsylvania net operating loss carryforwards expected to be unutilized.

During 2015, PPL recorded \$24 million of deferred income tax expense related to deferred tax valuation allowances. PPL recorded state deferred income tax expense of \$12 million primarily related to increased Pennsylvania net operating loss carry forwards expected to be unutilized and \$12 million of federal deferred income tax expense primarily related to federal tax credit carry forwards that are expected to expire as a result of lower future taxable earnings due to the extension of bonus depreciation.

As a result of the PPL Energy Supply spinoff announcement, PPL recorded \$50 million of deferred income tax expense during 2014, to adjust the valuation allowance on deferred tax assets primarily for state net operating loss carryforwards that were previously supported by the future earnings of PPL Energy Supply. See Note 8 for additional information on the spinoff.

The U.K. Finance Act 2016, enacted in September 2016, reduces the U.K. statutory income tax rate effective April 1, 2020 from 18% to 17%. As a result, PPL reduced its net (b) deferred tax liabilities and recognized a deferred tax benefit during 2016.

The U.K. Finance Act 2015, enacted in November 2015, reduced the U.K. statutory income tax rate from 20% to 19% effective April 1, 2017 and from 19% to 18% effective April 1, 2020. As a result, PPL reduced its net deferred tax liabilities and recognized a deferred tax benefit during 2015, related to both rate decreases.

During 2016, PPL recorded lower income taxes primarily attributable to foreign tax credit carryforwards, arising from a decision to amend prior year tax returns to claim foreign (c) tax credits rather than deduct foreign taxes. This decision was prompted by changes to the Company's most recent business plan.

During 2015, PPL recorded lower income taxes primarily attributable to a decrease in taxable dividends.

During 2014, PPL recorded \$47 million of income tax expense primarily attributable to taxable dividends.

During 2015, PPL recorded a \$12 million tax benefit related to the settlement of the IRS audit for the tax years 1998-2011. (d)

During 2016, PPL recorded lower income tax expense related to the application of new stock-based compensation accounting guidance. See Note 1 for additional information. (e)

Taxes, other than income	 2016	 2015	 2014
State gross receipts (a)	\$ 100	\$ 89	\$ 102
Foreign property	135	148	157
Domestic Other	66	62	58
Total	\$ 301	\$ 299	\$ 317

(a) The decrease in 2015 was primarily due to the settlement of a 2011 gross receipts tax audit resulting in the reversal of \$17 million of previously recognized reserves.

Source: PPL CORP, 10-K, February 17, 2017

The information contained herein may not be copied, adapted or distributed and is not warranted to be accurate, complete or timely. The user assumes all risks for any damages or losses arising from any use of this information, except to the extent such damages or losses cannot be limited or excluded by annicable law. Past financial performance is no guarantee of future results

"PL Electric)

te provision for PPL Electric's deferred income taxes for regulated assets and liabilities is based upon the ratemaking principles reflected in rates established by the PUC and the FERC. The difference in the provision for deferred income taxes for regulated assets and liabilities and the amount that otherwise would be recorded under GAAP is deferred and included in "Regulatory assets" or "Regulated liabilities" on the Balance Sheets.

Significant components of PPL Electric's deferred income tax assets and liabilities were as follows:

Deferred Tax Assets	2016	2015
Accrued pension costs	\$ 107	\$ 92
Contributions in aid of construction	117	3 92 111
Regulatory liabilities	34	
State loss carryforwards	22	56
Federal loss carryforwards	147	27
Other	81	146
Total deferred tax assets	503	87 519
Deferred Tax Liabilities		
Electric utility plant - net	2,001	1,803
Taxes recoverable through future rates	141	1,805
Reacquired debt costs	141	
Regulatory assets	240	18
Other		213
Total deferred tax liabilities	5	13
Net deferred tax liability	2,402	2,182
	\$ 1,899	\$ 1,663

At December 31, 2016, PPL Electric had the following loss carryforwards and related deferred tax assets:

	 Gross	Deferre	d Tax Asset	Expiration
Loss carryforwards				
Federal net operating losses	\$ 411	\$	144	2031-2035
Federal charitable contributions	5		2	2020-2021
State net operating losses (a)	327		21	2030-2032
State charitable contributions	11		1	2017-2021

(a) An immaterial amount of valuation allowances has been recorded against the deferred tax asset for state contributions.

Credit carryforwards were insignificant at December 31, 2016.

Details of the components of income tax expense, a reconciliation of federal income taxes derived from statutory tax rates applied to "Income Before Income Taxes" to income taxes for reporting purposes, and details of "Taxes, other than income" were as follows.

	1	2016	2015	2014
Income Tax Expense (Benefit)				
Current - Federal	\$	(29)	\$ (80)	\$ 60
Current - State		19	23	15
Total Current Expense (Benefit)		(10)	 (57)	 75
Deferred - Federal		193	 287	 70
Deferred - State		29	12	16
Total Deferred Expense, excluding operating loss carryforwards	-	222	 299	 86

152

Powered by Morningstar " Document Research SM

The information contained herein may not be copied, adapted or distributed and is not warranted to be accurate, complete or timely. The user assumes all risks for any damages or losses arising from any use of this information, except to the extent such damages or losses cannot be limited or excluded by applicable law. Past financial performance is no guarantee of future results.

	2016		2015		2014
Amortization of investment tax credit					(1)
Tax expense (benefit) of operating loss carryforwards					(-)
Deferred - Federal			(75)		
Deferred - State			(3)		
Total Tax Expense (Benefit) of Operating Loss Carryforwards			(78)		
Total income tax expense	\$	212	\$ 164	\$	160
Total income tax expense - Federal	s	164	\$ 132	S	120
Total income tax expense - State	Ŷ	48	3 132	\$	129
Total income tax expense	\$		\$ 164	\$	31 160
	2016		2015		2014
Reconciliation of Income Taxes					
Federal income tax on Income Before Income Taxes at statutory tax rate - 35%	\$ 1	93 \$	146	\$	148
Increase (decrease) due to:				9	140
State income taxes, net of federal income tax benefit		36	25		22
Depreciation not normalized		(8)	(4)		
Stock-based compensation (a)		(6)	(4)		(6)
Other		(3)	(2)		-
Total increase (decrease)		9	(3)		(4)
Total income tax expense	\$ 2		18	6	12
			104		160
Effective income tax rate		.4%	39.4%		37.8%

(a) During 2016, PPL recorded lower income tax expense related to the application of new stock-based compensation accounting guidance. See Note 1 for additional information.

		2016		2015	 2014
axes, other than income					
State gross receipts (a)		\$ 100	S	89	\$ 102
Property and other		5		5	5
Total		\$ 105	\$	94	\$ 107

(a) The decrease in 2015 was primarily due to the settlement of a 2011 gross receipts tax audit resulting in the reversal of \$17 million of previously recognized reserves.

(LKE)

The provision for LKE's deferred income taxes for regulated assets and liabilities is based upon the ratemaking principles reflected in rates established by the KPSC, VSCC and the FERC. The difference in the provision for deferred income taxes for regulated assets and liabilities and the amount that otherwise would be recorded under GAAP is deferred and included in "Regulatory assets" or "Regulatory liabilities" on the Balance Sheets.

153

Powered by Morningstar * Document Research SM

The information contained herein may not be copied, adapted or distributed and is not warranted to be accurate, complete or timely. The user assumes all risks for any damages or losses arising from any use of this information, except to the extent such damages or losses cannot be limited or excluded by applicable law. Past financial performance is no guarantee of future resulte.

"gnificant components of LKE's deferred income tax assets and liabilities were as follows:

Deferred Tax Assets	2016	2015
Federal loss carryforwards	\$ 248	£
State loss carry forwards	3 248	
Tax credit carryforwards		35
Contributions in aid of construction		181
Regulatory liabilities	29	29
Accrued pension costs	60	66
Income taxes due to customers	58	53
Deferred investment tax credits	15	17
Derivative liability	51	50
Other	12	18
Valuation allowances	49	55
Total deferred tax assets	(11)	,
	732	772
Deferred Tax Liabilities		
Plant - net	2,352	2 105
Regulatory assets	2,332	2,105
Other		119
Total deferred tax liabilities	13	
Net deferred tax liability	2,467	2,235
	\$ 1,735	\$ 1,463

At December 31, 2016, LKE had the following loss and tax credit carry forwards, related deferred tax assets, and valuation allowances recorded against the deferred tax assets.

			G	ross	D	eferred Tax Asset	Valuat Allowa		Expiration
oss carryforwards									
Federal net operating losses		5	5	709	\$	248	\$	_	2029-2035
Federal contribution carryforwards				11		4		_	2020-2021
State net operating losses				907		35			2028-2036
Credit carryforwards									
Federal investment tax credit						133			2025-2036
Federal alternative minimum tax credit						27			Indefinite
Federal - other						26		(11)	2017-2036
State - other						1		(11)	Indefinite

Changes in deferred tax valuation allowances were:

	Balance at Beginning of Period	Additions	Deductions	Balance at End of Period
2016	\$ 12	\$ _	\$ 1 (a) \$	11
2015	_	12 (b)		12
2014	4	_	4 (c)	12

(a) Federal tax credit expiring in 2016.

(b) Federal tax credits expiring in 2016 through 2020 that are more likely than not to expire before being utilized.

Primarily related to the expiration of state capital loss carryforwards. (c)

Details of the components of income tax expense, a reconciliation of federal income taxes derived from statutory tax rates applied to "Income from Continuing Operations Before Income Taxes" to income taxes for reporting purposes, and details of

154

Powered by Morningstar" Document Research

The information contained herein may not be copied, adapted or distributed and is not warranted to be accurate, complete or timely. The user assumes all risks for any damages or losses arising from any use of this information, except to the extent such damages or losses cannot be limited or excluded by applicable law. Past financial performance is no guarantee of future results.

"axes, other than income" were:

ncome Tax Expense (Benefit)	2016		2015		2014
Current - Federal	\$	26) 6	2	6	
Current - State	5 (36) \$	2	\$	(247)
Total Current Expense (Benefit)		35)	1		8
Deferred - Federal		48	3		(239)
Deferred - State		+0 38	405		437
Total Deferred Expense, excluding benefits of operating loss carryforwards			32		23
Amortization of investment tax credit - Federal		36	437	-	460
Tax benefit of operating loss carryforwards		(3)	(3)		(4)
Deferred - Federal		0	(100)		
Deferred - State		0	(198)		(8)
Total Tax Expense (Benefit) of Operating Loss Carryforwards		(1)	(100)		-
Total income tax expense from continuing operations (a)	6 2		(198)		(8)
per containing operations (a)	\$ 2:		239	\$	209
Total income tax expense - Federal	\$ 21	9 \$	206	s	178
Total income tax expense - State		8	33	3	31
Total income tax expense from continuing operations (a)	\$ 25		239	5	209
	J 2.		239	3	209

Excludes current and deferred federal and state tax expense (benefit) recorded to Discontinued Operations of less than \$1 million in 2016, 2015 and 2014. Also, excludes (a) deferred federal and state tax expense (benefit) recorded to OCI of \$(16) million in 2016, less than \$(1) million in 2015 and \$(36) million in 2014.

	2016		2015		2014
Reconciliation of Income Taxes		-			
Federal income tax on Income Before Income Taxes at statutory tax rate - 35%	\$ 240	S	211	\$	194
icrease (decrease) due to:		-			174
State income taxes, net of federal income tax benefit	25		22		20
Amortization of investment tax credit	(3)		(3)		(4)
Valuation allowance adjustment (a)			12		(4)
Stock-based compensation (b)	(3)		_		
Other	(2)		(3)		(1)
Total increase	 17		28		15
Fotal income tax expense	\$ 257	S	239	S	209
Effective income tax rate	 37.5%		39.6%	-	37.8%

(a) Represents a valuation allowance against tax credits expiring through 2020 that are more likely than not to expire before being utilized.

(b) During 2016, LKE recorded lower income tax expense related to the application of new stock-based compensation accounting guidance. See Note 1 for additional information.

	20	2016		2015		2014
Taxes, other than income					-	
Property and other	S	62	\$	57	\$	52
Total	\$	62	\$	57	\$	52

(LG&E)

The provision for LG&E's deferred income taxes for regulated assets and liabilities is based upon the ratemaking principles reflected in rates established by the KPSC and the FERC. The difference in the provision for deferred income taxes for regulated assets and liabilities and the amount that otherwise would be recorded under GAAP is deferred and included in "Regulatory assets" or "Regulatory liabilities" on the Balance Sheets.

Powered by Morningstar" Document Research

The information contained herein may not be copied, adapted or distributed and is not warranted to be accurate, complete or timely. The user assum except to the extent such damages or losses cannot be limited or excluded by applicable law. Past financial performance is no guarantee of future res es all risks for any damages or losses arising from any use of this information,

"gnificant components of LG&E's deferred income tax assets and liabilities were as follows:

Deferred Tax Assets	 2016		2015
Federal loss carryforwards	\$ 80	\$	76
Contributions in aid of constructions Regulatory liabilities	18 34		18
Deferred investment tax credits Income taxes due to customers	14		38 13
Derivative liability Other	17 12		17 18
Total deferred tax assets	 17 192		15 195
Deferred Tax Liabilities			
Plant - net Regulatory assets	1,058		914
Accrued pension costs	65 35		75 28
Other Total deferred tax liabilities	 8	_	7
Net deferred tax liability	\$ 974	\$	829

LG&E expects to have adequate levels of taxable income to realize its recorded deferred income tax assets.

At December 31, 2016, LG&E had \$229 million of federal net operating loss carry forwards that expire in 2035, \$7 million of federal contribution carryforwards that expire from 2020 to 2021 and \$5 million of federal credit carryforwards that expire from 2034 to 2036.

Details of the components of income tax expense, a reconciliation of federal income taxes derived from statutory tax rates applied to "Income Before Income Taxes" to income taxes for reporting purposes, and details of "Taxes, other than income" were:

		2016		2015	2	014
ncome Tax Expense (Benefit)					-	
Current - Federal	\$	(22)	\$	(15)	S	(25)
Current - State		1		3		10
Total Current Benefit	4	(21)		(12)		(15)
Deferred - Federal		134		190		114
Deferred - State		18		13		6
Total Deferred Expense, excluding benefits of operating loss carryforwards	-	152		203		120
Amortization of investment tax credit - Federal		(1)		(1)		(2)
Tax benefit of operating loss carryforwards				(-)		(2)
Deferred - Federal		(4)		(76)		
Total Tax Benefit of Operating Loss Carryforwards	-	(4)		(76)	Contraction of the local distance	
Total income tax expense	\$	126	\$	114	\$	103
Total income tax expense - Federal	S	107	\$	98	S	87
Total income tax expense - State		19	*	16	Ŷ	16
Total income tax expense	\$	126	S	114	\$	103

156

Powered by Morningstar[®] Document Researchsm

The information contained herein may not be copied, adapted or distributed and is not warranted to be accurate, complete or timely. The user assumes all risks for any damages or losses arising from any use of this information, except to the extent such damages or losses cannot be limited or excluded by annicable law. Past financial performance is no querentee of future results.

econciliation of Income Taxes	2016		2015		2014
Federal income tax on Income Before Income Taxes at					
statutory tax rate - 35%	\$ 115	\$	105	¢	0.5
Increase (decrease) due to:	φ 115	3	105	\$	95
State income taxes, net of federal income tax benefit	12		11		10
Amortization of investment tax credit	(1				
Other	(1		(1)		(2)
Total increase			(1)		
Total income tax expense	\$ 126		9	¢	8
Effective income tax rate	38.3	-	38.1%	•	103 37.9%
	2016		2015		2014
Taxes, other than income				-	
Property and other	\$ 32	\$	28	\$	25
Total	\$ 32	\$	28	\$	25
				_	

(KU)

The provision for KU's deferred income taxes for regulated assets and liabilities is based upon the ratemaking principles reflected in rates established by the KPSC, VSCC and the FERC. The difference in the provision for deferred income taxes for regulated assets and liabilities and the amount that otherwise would be recorded under GAAP is deferred and included in "Regulatory assets" or "Regulatory liabilities" on the Balance Sheets.

Significant components of KU's deferred income tax assets and liabilities were as follows:

		2016	2015
Deferred Tax Assets			
Federal loss carryforwards	\$	79	\$ 97
Contributions in aid of construction		11	11
Regulatory liabilities		26	28
Deferred investment tax credits		37	36
Other			30
Total deferred tax assets	-	11	 179
Deferred Tax Liabilities			
Plant - net		1,280	1,175
Regulatory assets		37	44
Accrued pension costs		12	
Other		5	4
Total deferred tax liabilities			 2
Net deferred tax liability	-	1,334	 1,225
a defende az hability	\$	1,170	\$ 1,046

KU expects to have adequate levels of taxable income to realize its recorded deferred income tax assets.

At December 31, 2016, KU had \$227 million of federal net operating loss carryforwards that expire in 2035 and \$5 million of federal credit carryforwards that expire from 2034 to 2036.

157

Powered by Morningstar " Document ResearchSM

The information contained brein may not be copied, adapted or distributed and is not warranted to be accurate, complete or timely. The user assumes all risks for any damages or losses arising from any use of this information, except to the extent such damages or losses cannot be limited or excluded by applicable law. Past financial performance is no guarantee of future resulted.

Details of the components of income tax expense, a reconciliation of federal income taxes derived from statutory tax rates applied to "Income Before Income ixes" to income taxes for reporting purposes, and details of "Taxes, other than income" were:

ncome Tax Expense (Benefit)	201	6		2015		2014
Current - Federal	S	31	\$	(21)	6	(0.5)
Current - State	Ŷ	5	9	(21)	\$	(95)
Total Current Expense (Benefit)		36		(20)		6
Deferred - Federal		131		(20)	-	(89)
Deferred - State		19		240		212
Total Deferred Expense, excluding benefits of operating loss carryforwards		150		19		14
Amortization of investment tax credit - Federal				259		226
Tax benefit of operating loss carryforwards		(2)	-	(2)		(2)
Deferred - Federal		(21)		(07)		
Total Tax Benefit of Operating Loss Carryforwards		(21)		(97)	_	_
Total income tax expense (a)	\$	(21)	\$	(97)	-\$	135
T-11						
Total income tax expense - Federal	\$	139	\$	120	\$	115
Total income tax expense - State		24		20		20
Total income tax expense (a)	\$	163	\$	140	\$	135

(a) Excludes deferred federal and state tax expense (benefit) recorded to OCI of less than \$(1) million in 2016, 2015 and 2014.

	2016		2015		2014
		-			
\$	150	S	131	S	124
-				-	124
	16		13		13
	(2)		(2)		(2)
					(2)
			9		11
\$	163	\$	140	\$	135
	38.1%		37.4%		38.0%
	2016		2015		2014
\$	30	\$	29	\$	27
\$	30	\$	29	\$	27
	\$	\$ 150 16 (2) (1) 13 \$ 163 38.1% 2016 \$ 30	\$ 150 \$ 16 (2) (1) (1) 13 \$ \$ 163 \$ 38.1% 2016 \$ \$ 30 \$	$\begin{array}{c ccccccccccccccccccccccccccccccccccc$	$\begin{array}{c ccccccccccccccccccccccccccccccccccc$

Unrecognized Tax Benefits (All Registrants)

PPL or its subsidiaries file tax returns in four major tax jurisdictions. The income tax provisions for PPL Electric, LKE, LG&E and KU are calculated in accordance with an intercompany tax sharing agreement, which provides that taxable income be calculated as if each domestic subsidiary filed a separate consolidated return. Based on this tax sharing agreement, PPL Electric or its subsidiaries indirectly or directly file tax returns in two major tax jurisdictions, and LKE, LG&E and KU or their subsidiaries indirectly or directly file tax returns in two major tax jurisdictions. With few exceptions, at December 31, 2016, these jurisdictions, as well as the tax years that are no longer subject to examination, were as follows.

	PPL	PPL Electric	LKE	LG&E	KU
U.S. (federal)	2012 and prior	2012 and prior	2012 and prior	2012 and prior	2012 and prior
Pennsylvania (state)	2011 and prior	2011 and prior			1
Kentucky (state)	2011 and prior		2011 and prior	2011 and prior	2011 and prior
U.K. (foreign)	2013 and prior				

Powered by Morningstar[™] Document Research^{s™}

The information contained herein may not be copied, adapted or distributed and is not warranted to be accurate, complete or timely. The user assumes all risks for any damages or losses arising from any use of this information, except to the extent such damages or losses cannot be limited or excluded by applicable law. Past financial performance is no guarantee of future resulte

^ther (PPL)

2015, PPL recorded a tax benefit of \$24 million, related to the settlement of the IRS audit for tax years 1998-2011. Of this amount, \$12 million is reflected in continuing operations. PPL finalized the settlement of interest in 2016 and recorded an additional \$3 million tax benefit.

6. Utility Rate Regulation

Regulatory Assets and Liabilities

(All Registrants)

PPL, PPL Electric, LKE, LG&E and KU reflect the effects of regulatory actions in the financial statements for their cost-based rate-regulated utility operations. Regulatory assets and liabilities are classified as current if, upon initial recognition, the entire amount related to that item will be recovered or refunded within a year of the balance sheet date.

WPD is not subject to accounting for the effects of certain types of regulation as prescribed by GAAP and does not record regulatory assets and liabilities. See Note 1 for additional information.

(PPL, LKE, LG&E and KU)

LG&E is subject to the jurisdiction of the KPSC and FERC, and KU is subject to the jurisdiction of the KPSC, FERC and VSCC.

LG&E's and KU's Kentucky base rates are calculated based on a return on capitalization (common equity, long-term debt and short-term debt) including adjustments for certain net investments and costs recovered separately through other means. As such, LG&E and KU generally earn a return on regulatory assets.

As a result of purchase accounting requirements, certain fair value amounts related to contracts that had favorable or unfavorable terms relative to market were recorded on the Balance Sheets with an offsetting regulatory asset or liability. LG&E and KU recover in customer rates the cost of coal contracts, power purchases and emission allowances. As a result, management believes the regulatory assets and liabilities created to offset the fair value amounts at LKE's acquisition date meet the recognition criteria established by existing accounting guidance and eliminate any rate-making impact of the fair value adjustments. LG&E's and KU's customer rates continue to reflect the original contracted prices for remaining contracts.

(PPL, LKE and KU)

U's Virginia base rates are calculated based on a return on rate base (net utility plant plus working capital less deferred taxes and miscellaneous deductions). All regulatory assets and liabilities, except the levelized fuel factor, are excluded from the return on rate base utilized in the calculation of Virginia base rates. Therefore, no return is earned on the related assets.

KU's rates to municipal customers for wholesale requirements are calculated based on annual updates to a rate formula that utilizes a return on rate base (net utility plant plus working capital less deferred taxes and miscellaneous deductions). All regulatory assets and liabilities are excluded from the return on rate base utilized in the development of municipal rates. Therefore, no return is earned on the related assets.

(PPL and PPL Electric)

PPL Electric's distribution base rates are calculated based on recovery of costs as well as a return on distribution rate base (net utility plant plus a working capital allowance less plant-related deferred taxes and other miscellaneous additions and deductions). PPL Electric's transmission revenues are billed in accordance with a FERC tariff that allows for recovery of transmission costs incurred, a return on transmission-related rate base (net utility plant plus a working capital allowance less plant-related deferred taxes and other miscellaneous additions and deductions) and an automatic annual update. See "Transmission Formula Rate" below for additional information on this tariff. All regulatory assets and liabilities are excluded from distribution and transmission return on investment calculations; therefore, generally no return is earned on PPL Electric's regulatory assets.



Powered by Morningstar* Document Research

The information contained herein may not be copied, adapted or distributed and is not warranted to be accurate, complete or timely. The user assumes all risks for any damages or losses arising from any use of this information, except to the extent such damages or losses cannot be limited or excluded by applicable law. Past financial performance is no guarantee of future results.

('ll Registrants)

ne following table provides information about the regulatory assets and liabilities of cost-based rate-regulated utility operations at December 31,:

								PPL		_	PPI	Electi	ric
Current Devile							2016		2015		2016		2015
Current Regulatory Assets:													
Environmental cost recovery						\$	6	5 \$	24	\$	· · · · ·	\$	
Generation formula rate							11		7				
Transmission service charge							7	'	10		7		10
Smart meter rider							6		2		6		2
Storm costs Other							5		_		5		_
Total current regulatory assets (a)							4		5		1	_	1
Four current regulatory assets (a)						\$	39	\$	48	\$	19	\$	13
Noncurrent Regulatory Assets:													
Defined benefit plans						\$	947	\$	809	\$	5.40	e	1.00
Taxes recoverable through future rates						9	340		326	2	549	\$	469
Storm costs							57		93		340		326
Unamortized loss on debt							61		68		9		30
Interest rate swaps							129		141		36		42
Accumulated cost of removal of utility plant							159		137		159		127
AROs							211		143		139		137
Other							14		145		1		2
Total noncurrent regulatory assets						\$	1,918		1,733	\$	1,094	\$	1,006
Current Regulatory Liabilities:										-		-	
Generation supply charge						\$	23	\$	41	6	22		
Demand side management						3	23	3	41	\$	23	\$	41
Gas supply clause							3		8		_		
Universal service rider							14		6 5		14		-
Transmission formula rate							15		48		14		5
Fuel adjustment clause							11		14		15		48
Act 129 compliance rider							17				17		_
Storm damage expense							13		16		13		16
Other							5		7		15		3
Total current regulatory liabilities						\$	101	\$	145	\$	83	\$	113
Noncurrent Regulatory Liabilities:													
Accumulated cost of removal of utility plant						6	700	•					
Coal contracts (b)						\$	700	\$	691	\$	-	\$	
Power purchase agreement - OVEC (b)									17		_		
Net deferred tax assets							75		83		-		—
Act 129 compliance rider							23		23		_		_
Defined benefit plans							23		22		-		22
Interest rate swaps							23 78		24		_		
Other							18		82 3		_		_
Fotal noncurrent regulatory liabilities						\$	899	\$	945	\$	-	\$	22
		L	KE				1.0	G&E			Ľ	U	
	201			2015			2016	Jul	2015		2016		2015
Current Regulatory Assets:			-										
Environmental cost recovery	\$	6	\$		24	\$	6	\$	13	\$	_	\$	11
Generation formula rate		11			7						11		7
0.1		3			4		3		3				1
Other	in the second se	5			-		3		3				

Source: PPL CORP, 10-K, February 17, 2017 The information contained herein may not be copied, adapted or distributed and is not warranted to be accurate, complete or timely. The user assumes all risks for any damages or losses arising from any use of this information, except to the extent such damages or losses cannot be limited or excluded by applicable law. Past financial performance is no guarantee of future results

		1	LKE			LG&E				KU			
		2016		2015		2016		2015	_	2016		2015	
Noncurrent Regulatory Assets:													
Defined benefit plans	\$	398	\$	340	\$	246	\$	215	S	152	s	125	
Storm costs		48		63		26	•	35	9	22	3	28	
Unamortized loss on debt		25		26		16		17		9		28	
Interest rate swaps		129		141		88		98		41			
AROs		211		143		70		57		141		43	
Plant retirement costs		4		6		70		57				86	
Other		9		8		4		2		4		6	
Total noncurrent regulatory assets	\$	824	\$	727	\$	450	\$	2 424	\$	5 374	\$	6 303	
Current Regulatory Liabilities:					_								
Demand side management	\$	3	\$	8	\$	2	S	4	s	1	S	4	
Gas supply clause		_		6		_	÷	6	Ψ	1	3	4	
Fuel adjustment clause		11		14		2		2		9		12	
Other		4		4		1		1		3			
Total current regulatory liabilities	\$	18	\$	32	\$	5	\$	13	\$	13	\$	3 19	
Noncurrent Regulatory Liabilities:													
Accumulated cost of removal													
of utility plant	\$	700	\$	691	\$	305	\$	301	\$	205	¢	200	
Coal contracts (b)			U	17	J.	505	à	501	2	395	\$	390	
Power purchase agreement - OVEC (b)		75		83		52		57				10	
Net deferred tax assets		23		23		23				23		26	
Defined benefit plans		23		23		23		23					
Interest rate swaps		78		82		39		41		23		24	
Other				3		39		41		39		41	
Total noncurrent regulatory liabilities	S	899	S	923	\$	419	\$	431	-		_	1	

(a) For PPL, these amounts are included in "Other current assets" on the Balance Sheets.

(b) These liabilities were recorded as offsets to certain intangible assets that were recorded at fair value upon the acquisition of LKE by PPL.

Following is an overview of selected regulatory assets and liabilities detailed in the preceding tables. Specific developments with respect to certain of these regulatory assets and liabilities are discussed in "Regulatory Matters."

Defined Benefit Plans

(All Registrants)

Defined benefit plan regulatory assets and liabilities represent the portion of unrecognized transition obligation, prior service cost and net actuarial gains and losses that will be recovered in defined benefit plans expense through future base rates based upon established regulatory practices and, generally, are amortized over the average remaining service lives of plan participants. These regulatory assets and liabilities are adjusted at least annually or whenever the funded status of defined benefit plans is re-measured. Of the regulatory asset and liability balances recorded, costs of \$58 million for PPL, \$25 million for PPL Electric, \$33 million for LKE, \$22 million for LG&E and \$11 million for KU, are expected to be amortized into net periodic defined benefit costs in 2017 in accordance with PPL's, PPL Electric's, LKE's, LG&E's and KU's pension accounting policy.

(PPL, LKE, LG&E and KU)

As a result of the 2014 Kentucky rate case settlement that became effective July 1, 2015, the difference between pension cost calculated in accordance with LG&E's and KU's pension accounting policy and pension cost calculated using a 15-year amortization period for actuarial gains and losses is recorded as a regulatory asset. As of December 31, 2016, the balances were \$20 million for PPL and LKE, \$11 million for LG&E and \$9 million for KU. Of the costs expected to be amortized into net periodic defined benefit costs in 2017, \$14 million for PPL and LKE, \$8 million for LG&E and \$6 million for KU, are expected to be recorded as a regulatory asset in 2017.

Source: PPL CORP, 10-K, February 17, 2017

Powered by Morningstar " Document Researchs

The information contained herein may not be copied, adapted or distributed and is not warranted to be accurate, complete or timely. The user assumes all risks for any damages or losses arising from any use of this information, except to the extent such damages or losses cannot be limited or excluded by applicable law. Past financial performance is no quarantee of future results.

ll Registrants)

Storm Costs

PPL Electric, LG&E and KU have the ability to request from the PUC, KPSC and VSCC, as applicable, the authority to treat expenses related to specific extraordinary storms as a regulatory asset and defer such costs for regulatory accounting and reporting purposes. Once such authority is granted, LG&E and KU can request recovery of those expenses in a base rate case and begin amortizing the costs when recovery starts. PPL Electric can recover qualifying expenses caused by major storm events, as defined in its retail tariff, over three years through the Storm Damage Expense Rider commencing in the application year after the storm occurred. PPL Electric's, LG&E's and KU's regulatory assets for storm costs are being amortized through various dates ending in 2020.

Unamortized Loss on Debt

Unamortized loss on reacquired debt represents losses on long-term debt reacquired or redeemed that have been deferred and will be amortized and recovered over either the original life of the extinguished debt or the life of the replacement debt (in the case of refinancing). Such costs are being amortized through 2029 for PPL Electric, through 2042 for KU, and through 2044 for PPL, LKE and LG&E.

Accumulated Cost of Removal of Utility Plant

LG&E and KU charge costs of removal through depreciation expense with an offsetting credit to a regulatory liability. The regulatory liability is relieved as costs are incurred.

PPL Electric does not accrue for costs of removal. When costs of removal are incurred, PPL Electric records the costs as a regulatory asset. Such deferral is included in rates and amortized over the subsequent five-year period.

(PPL and PPL Electric)

Generation Supply Charge (GSC)

The GSC is a cost recovery mechanism that permits PPL Electric to recover costs incurred to provide generation supply to PLR customers who receive basic generation supply service. The recovery includes charges for generation supply (energy and capacity and ancillary services), as well as administration of the acquisition process. In addition, the GSC contains a reconciliation mechanism whereby any over- or under-recovery from prior quarters is refunded to, or covered from, customers through the adjustment factor determined for the subsequent rate filing period.

Iransmission Service Charge (TSC)

PPL Electric is charged by PJM for transmission service-related costs applicable to its PLR customers. PPL Electric passes these costs on to customers, who receive basic generation supply service through the PUC-approved TSC cost recovery mechanism. The TSC contains a reconciliation mechanism whereby any over- or under-recovery from customers is either refunded to, or recovered from, customers through the adjustment factor determined for the subsequent vear.

Transmission Formula Rate

PPL Electric's transmission revenues are billed in accordance with a FERC-approved Open Access Transmission Tariff that utilizes a formula-based rate recovery mechanism. Under this formula, rates are put into effect in June of each year based upon prior year actual expenditures and current year forecasted capital additions. Rates are then adjusted the following year to reflect actual annual expenses and capital additions, as reported in PPL Electric's annual FERC Form 1, filed under the FERC's Uniform System of Accounts. Any difference between the revenue requirement in effect for the prior year and actual expenditures incurred for that year is recorded as a regulatory asset or regulatory liability.

Storm Damage Expense Rider (SDER)

The SDER is a reconcilable automatic adjustment clause under which PPL Electric annually will compare actual storm costs to storm costs allowed in base rates and refund or recover any differences from customers. In the 2015 rate case settlement approved by the PUC in November 2015, it was determined that reportable storm damage expenses to be recovered annually

162

Powered by Morningstar * Document Researchs

Information contained herein may not be copied, adapted or distributed and is not warranted to be accurate, complete or timely. The user assumes all risks for any damages or losses arising from any use of this information, of the extent such damages or losses cannot be limited or excluded by applicable law. Past financial performance is no quarantee of future results.

¹ rough base rates will be set at \$15 million. The SDER will recover from or refund to customers, as appropriate, only applicable expenses from reportable orms that are greater than or less than \$15 million recovered annually through base rates. Beginning January 1, 2018, the amortized 2011 storm expense of million will be included in the base rate component of the SDER.

Taxes Recoverable through Future Rates

Taxes recoverable through future rates represent the portion of future income taxes that will be recovered through future rates based upon established regulatory practices. Accordingly, this regulatory asset is recognized when the offsetting deferred tax liability is recognized. For general-purpose financial reporting, this regulatory asset and the deferred tax liability are not offset; rather, each is displayed separately. This regulatory asset is expected to be recovered over the period that the underlying book-tax timing differences reverse and the actual cash taxes are incurred.

Act 129 Compliance Rider

In compliance with Pennsylvania's Act 129 of 2008 and implementing regulations, Phase I of PPL Electric's energy efficiency and conservation plan was approved by a PUC order in October 2009. The order allowed PPL Electric to recover the maximum \$250 million cost of the program ratably over the life of the plan, from January 1, 2010 through May 31, 2013. Phase II of PPL's energy efficiency and conservation plan allowed PPL Electric to recover the maximum \$185 million cost of the program over the three year period June 1, 2013 through May 31, 2016. Phase III of PPL's energy efficiency and conservation plan allows PPL Electric to recover the maximum \$313 million over the next five year period, June 1, 2016 through May 31, 2021. The plan includes programs intended to reduce electricity consumption. The recoverable costs include direct and indirect charges, including design and development costs, general and administrative costs and applicable state evaluator costs. The rates are applied to customers who receive distribution service through the Act 129 Compliance Rider. The Phase II program costs were reconciled at the end of the program and any remaining over- or under-recovery was rolled into Phase III. The actual Phase III program costs are reconcilable after each 12 month period, and any over- or under-recovery from customers will be refunded or recovered over the next rate filing period. See below under "Regulatory Matters - Pennsylvania Activities" for additional information on Act 129.

Smart Meter Rider (SMR)

Act 129 also requires installation of smart meters for new construction, upon the request of consumers and at their cost, or on a depreciation schedule not exceeding 15 years. Under Act 129, EDCs are able to recover the costs of providing smart metering technology. All of PPL Electric's metered customers currently have advanced meters installed at their service locations capable of many of the functions required under Act 129. PPL Electric conducted pilot projects and technical evaluations of its current advanced metering technology and concluded that the current technology does not meet all of the requirements of Act 129. In June 2014, PPL Electric filed a plan with the PUC to replace its current meters with new meters that meet the Act 129 requirements by the end of 2019. The SMR contains a reconciliation mechanism whereby any over- or under-recovery from prior years is refunded to, or recovered from, customers through the adjustment factor determined for the subsequent quarters.

niversal Service Rider (USR)

The USR provides for recovery of costs associated with universal service programs, OnTrack and Winter Relief Assistance Program (WRAP), provided by PPL Electric to residential customers. OnTrack is a special payment program for low-income households and WRAP provides low-income customers a means to reduce electric bills through energy saving methods. The USR rate is applied to residential customers who receive distribution service. The actual program costs are reconcilable, and any over- or under-recovery from customers will be refunded or recovered annually in the subsequent year.

(PPL, LKE, LG&E and KU)

Environmental Cost Recovery

Kentucky law permits LG&E and KU to recover the costs, including a return of operating expenses and a return of and on capital invested, of complying with the Clean Air Act and those federal, state or local environmental requirements, which apply to coal combustion wastes and by-products from coal-fired electricity generating facilities. The KPSC requires reviews of the past operations of the environmental surcharge for six-month and two-year billing periods to evaluate the related charges, credits and rates of return, as well as to provide for the roll-in of ECR amounts to base rates each two-year period. As a result of the 2014 Kentucky rate case settlement that became effective July 1, 2015, LG&E and KU were authorized to earn a 10% return on equity for all existing ECR plans. On August 8, 2016, the KPSC issued an order establishing a 9.8% authorized return

163

Powered by Morningstar[®] Document Researchsm

The information contained herein may not be copied, adapted or distributed and is not warranted to be accurate, complete or timely. The user assumes all risks for any damages or losses arising from any use of this information, except to the extent such damages or losses cannot be limited or excluded by applicable law. Past financial performance is no quarantee of future results

an equity for the 2016 plan projects that pertain to the handling of coal combustion byproducts and MATS. The ECR regulatory asset or liability represents e amount that has been under- or over-recovered due to timing or adjustments to the mechanism and is typically recovered within 12 months.

Fuel Adjustment Clauses

LG&E's and KU's retail electric rates contain a fuel adjustment clause, whereby variances in the cost of fuel to generate electricity, including transportation costs, from the costs embedded in base rates are adjusted in LG&E's and KU's rates. The KPSC requires public hearings at six-month intervals to examine past fuel adjustments and at two-year intervals to review past operations of the fuel adjustment clause and, to the extent appropriate, reestablish the fuel charge included in base rates. The regulatory assets or liabilities represent the amounts that have been under- or over-recovered due to timing or adjustments to the mechanism and are typically recovered within 12 months.

KU also employs a levelized fuel factor mechanism for Virginia customers using an average fuel cost factor based primarily on projected fuel costs. The Virginia levelized fuel factor allows fuel recovery based on projected fuel costs for the coming year plus an adjustment for any under- or over-recovery of fuel expenses from the prior year. The regulatory assets or liabilities represent the amounts that have been under- or over-recovered due to timing or adjustments to the mechanism and are typically recovered within 12 months.

Demand Side Management

LG&E's and KU's DSM programs consist of energy efficiency programs, intended to reduce peak demand and delay investment in additional power plant construction, provide customers with tools and information to become better managers of their energy usage and prepare for potential future legislation governing energy efficiency. LG&E's and KU's rates contain a DSM provision, which includes a rate recovery mechanism that provides for concurrent recovery of DSM costs and incentives, and allows for the recovery of DSM revenues from lost sales associated with the DSM programs. Additionally, LG&E and KU earn an approved return on equity for capital expenditures associated with the residential and commercial load management and demand conservation programs. The cost of DSM programs is assigned only to the class or classes of customers that benefit from the programs.

AROs

As discussed in Note 1, for LKE, LG&E and KU, all ARO accretion and depreciation expenses are reclassified as a regulatory asset. ARO regulatory assets associated with approved ECR projects for CCRs are amortized to expense over a period of 10 to 25 years based on retirement expenditures made related to the obligation. For other AROs, at the time of retirement, the related ARO regulatory asset is offset against the associated cost of removal regulatory liability, PP&E and ARO liability.

Coal Contracts

s a result of purchase accounting associated with PPL's acquisition of LKE, LG&E's and KU's coal contracts were recorded at fair value on the Balance Sheets with offsets to regulatory assets for those contracts with unfavorable terms relative to current market prices and offsets to regulatory liabilities for those contracts with favorable terms relative to current market prices. These regulatory assets and liabilities were amortized over the same terms as the related contracts, which expired at various times through 2016.

Power Purchase Agreement - OVEC

As a result of purchase accounting associated with PPL's acquisition of LKE, the fair values of the OVEC power purchase agreement were recorded on the balance sheets of LKE, LG&E and KU with offsets to regulatory liabilities. The regulatory liabilities are being amortized using the units-of-production method until March 2026, the expiration date of the agreement at the date of the acquisition. See Notes 1, 13 and 18 for additional discussion of the power purchase agreement.

Regulatory Liability Associated with Net Deferred Tax Assets

LG&E's and KU's regulatory liabilities associated with net deferred tax assets represent the future revenue impact from the reversal of deferred income taxes required primarily for unamortized investment tax credits. These regulatory liabilities are recognized when the offsetting deferred tax assets are recognized.



cept to the extent such damages or losses cannot be limited or excluded by applicable law. Past financial performance is no guarantee of future results.

'-terest Rate Swaps

priodically, LG&E and KU enter into forward-starting interest rate swaps with PPL that have terms identical to forward-starting swaps entered into by PPL with third parties. Net realized gains and losses on all of these swaps are probable of recovery through regulated rates; as such, any gains and losses on these derivatives are included in regulatory assets or liabilities and will be recognized in "Interest Expense" on the Statements of Income over the life of the underlying debt at the time the underlying hedged interest expense is recorded. In September 2015, first mortgage bonds totaling \$1.05 billion were issued (LG&E issued \$550 million and KU issued \$500 million) and all outstanding forward-starting interest rate swaps were terminated. Net cash settlements of \$88 million were paid on the swaps that were terminated (LG&E and KU each paid \$44 million). Net realized losses on these terminated swaps will be recovered through regulated rates. As such, the net settlements were recorded in regulatory assets and are being recognized in "Interest Expense" on the Statements of Income over the life of the new debt that matures in 2025 and 2045. There were no forward starting interest rate swaps outstanding at December 31, 2016. See Note 17 for additional information related to the forward-starting interest rate swaps.

Net cash settlements of \$86 million were received on forward starting interest rate swaps that were terminated in 2013 (LG&E and KU each received \$43 million). Net realized gains on these terminated swaps will be returned through regulated rates. As such, the net settlements were recorded as regulatory liabilities and are being recognized in "Interest Expense" on the Statements of Income over the life of the associated debt that matures in 2043.

(PPL, LKE and LG&E)

A net cash settlement of \$9 million paid on a swap that was terminated by LG&E in December 2016 is included in "Cash Flows from Operating Activities" on the Statements of Cash Flows. The KPSC authorized the recording of a regulatory asset and the recovery of such costs is being sought in the current rate case filed in November 2016.

In addition to the terminated interest rate swaps, realized amounts associated with LG&E's other interest rate swaps, including a swap contract terminated in 2008, are recoverable through rates based on an order from the KPSC. LG&E's unrealized losses and gains are recorded as a regulatory asset or liability until they are realized as interest expense. Interest expense from existing swaps is realized and recovered over the terms of the associated debt, which matures through 2033. Amortization of the loss related to the 2008 terminated swap contract, which is expensed to "Other operation and maintenance", is to be recovered through 2035.

Gas Line Tracker

The GLT authorizes LG&E to recover its incremental operating expenses, depreciation, property taxes and cost of capital, including a return on equity, for capital associated with the five year gas service riser, leak mitigation and customer service line ownership programs. As a result of the 2014 Kentucky rate rase settlement, effective July 1, 2015, LG&E is authorized to earn a 10% return on equity for the GLT mechanism. As part of this program, LG&E makes

ecessary repairs to the gas distribution system and assumes ownership of service lines when replaced. In the 2016 rate case, LG&E has requested additional rojects for recovery through the GLT mechanism related to further gas line replacements and transmission pipeline modernizations. LG&E annually files revised rates based on projected costs in October with rates effective on the first billing cycle in January. After the completion of a plan year, LG&E submits a balancing adjustment filing to the KPSC to amend rates charged for the differences between the actual costs and actual GLT charges for the preceding year. The regulatory assets or liabilities represent the amounts that have been under- or over-recovered due to these cost differences.

Gas Supply Clause

LG&E's natural gas rates contain a gas supply clause, whereby the expected cost of natural gas supply and variances between actual and expected costs from prior periods are adjusted quarterly in LG&E's rates, subject to approval by the KPSC. The gas supply clause also includes a separate natural gas procurement incentive mechanism, which allows LG&E's rates to be adjusted annually to share savings between the actual cost of gas purchases and market indices with the shareholders and the customers during each performance-based rate year (12 months ending October 31). The regulatory assets or liabilities represent the total amounts that have been under- or over-recovered due to timing or adjustments to the mechanisms and are typically recovered within 18 months.

(PPL, LKE and KU)

165

Further of the information contained herein may not be copied, adapted or distributed and is not warranted to be accurate, complete or timely. The user assumes all risks for any damages or losses arising from any use of this information except to the extent such damages or losses cannot be limited or excluded by applicable law. Past financial nerformance is no mutatates of future media.

Plant Retirement Costs

1e 2014 Kentucky rate case settlement that became effective July 1, 2015, provided for deferred recovery of costs associated with Green River's remaining coal-fired generating units through their retirement date, which occurred in September 2015. These costs include inventory write-downs and separation benefits and are being amortized over three years.

Regulatory Matters

(PPL)

U.K. Activities

RIIO-ED1

On April 1, 2015, the RIIO-ED1 eight-year price control period commenced for WPD's four DNOs.

Ofgem Review of Line Loss Calculation

In 2014, Ofgem issued its final decision on the DPCR4 line loss incentives and penalties mechanism. As a result, during 2014 WPD increased its liability by \$65 million for over-recovery of line losses with a reduction to "Operating Revenues" on the Statement of Income. Other activity impacting the liability included reductions in the liability that has been included in tariffs and foreign exchange movements. WPD began refunding the liability to customers on April 1, 2015 and will continue through March 31, 2019. The liability at December 31, 2016 and 2015 was \$26 million and \$61 million.

(PPL, LKE, LG&E and KU)

Kentucky Activities

Rate Case Proceedings

On November 23, 2016, LG&E and KU filed requests with the KPSC for increases in annual base electricity rates of approximately \$103 million at KU and an increase in annual base electricity and gas rates of approximately \$94 million and \$14 million at LG&E. The proposed base rate increases would result in an electricity rate increase of 6.4% at KU and electricity and gas rate increases of 8.5% and 4.2% at LG&E. New rates are expected to become effective on July 1, 2017. LG&E's and KU's applications include requests for CPCNs for implementing an Advanced Metering System and a Distribution Automation program.

he applications are based on a forecasted test year of July 1, 2017 through June 30, 2018 and a requested return on equity of 10.23%. A number of parties ave been granted intervention requests in the proceedings. Data discovery and the filing of written testimony will continue through April 2017. A public nearing on the applications is scheduled to commence on May 2, 2017. LG&E and KU cannot predict the outcome of these proceedings.

CPCN and ECR Filings

On August 8, 2016, the KPSC issued an order approving CPCNs and ECR rate treatment regarding environmental construction projects relating to the EPA's regulations addressing the handling of coal combustion by-products and MATS. The construction projects began in 2016 and are expected to continue through 2023. The KPSC order established a 9.8% authorized return on equity for these projects. Recovery of costs commenced with bills rendered on and after August 31, 2016.

(LKE and LG&E)

Gas Franchise

LG&E's gas franchise agreement for the Louisville/Jefferson County service area expired in March 2016. In August 2016, LG&E and Louisville/Jefferson County entered into a revised franchise agreement with a 5-year term (with renewal options). The franchise fee may be modified at Louisville/Jefferson County's election upon 60 days' notice. However, any franchise fee is capped at 3% of gross receipts for natural gas service within the franchise area. The agreement further provides that if the KPSC determines that the franchise fee should be recovered from LG&E's customers, the franchise fee shall revert to zero. In August 2016, LG&E filed an application in a KPSC proceeding to review and rule upon the recoverability of the franchise fee.

166

Powered by Morningstar" Document Research

The information contained herein may not be copied, adapted or distributed and is not warranted to be accurate, complete or timely. The user assumes all risks for any damages or losses arising from any use of this information, except to the extent such damages or losses cannot be limited or excluded by applicable law. Past financial performance is no guarantee of future results.

August 2016, Louisville/Jefferson County submitted a motion to dismiss the proceeding filed by LG&E, and, in November 2016, filed an amended mplaint against LG&E relating to these issues. LG&E submitted KPSC filings to respond to, request dismissal of and consolidate certain claims or aspects the proceedings. In January 2017, the KPSC issued an order denying Louisville/Jefferson County's motion to dismiss, consolidating the matter with LG&E's filed application and establishing a procedural schedule for the case. Until the KPSC issues a final order in this proceeding, LG&E cannot predict the ultimate outcome of this matter but does not anticipate that it will have a material effect on its financial condition or results of operation. LG&E continues to provide gas service to customers in this franchise area at existing rates, but without collecting or remitting a franchise fee.

(PPL and PPL Electric)

Pennsylvania Activities

Rate Case Proceeding

On March 31, 2015, PPL Electric filed a request with the PUC for an increase in its annual distribution revenue requirement of approximately \$168 million. The application was based on a fully projected future test year of January 1, 2016 through December 31, 2016. On September 3, 2015, PPL Electric filed with the PUC Administrative Law Judge a petition for approval of a settlement agreement under which PPL Electric would be permitted to increase its annual distribution rates by \$124 million, effective January 1, 2016. On November 19, 2015, the PUC entered a final order adopting the Administrative Law Judge's recommended decision. The new rates became effective January 1, 2016.

Act 129

Act 129 requires Pennsylvania Electric Distribution Companies (EDCs) to meet, by specified dates, specified goals for reduction in customer electricity usage and peak demand. EDCs not meeting the requirements of Act 129 are subject to significant penalties. In November 2015, PPL Electric filed with the PUC its Act 129 Phase III Energy Efficiency and Conservation Plan for the period June 1, 2016 through May 31, 2021. In June 2016, the PUC approved PPL Electric's Phase III Plan, allowing PPL Electric to implement its energy efficiency and demand response programs and recover, through the Act 129 compliance rider, the \$313 million cost of the programs over the five-year period June 1, 2016 through May 31, 2021.

Act 129 also requires Default Service Providers (DSP) to provide electricity generation supply service to customers pursuant to a PUC-approved default service procurement plan through auctions, requests for proposal and bilateral contracts at the sole discretion of the DSP. Act 129 requires a mix of spot market purchases, short-term contracts and long-term contracts (4 to 20 years), with long-term contracts limited to 25% of load unless otherwise approved by the PUC. A DSP is able to recover the costs associated with its default service procurement plan.

PPL Electric has received PUC approval of its biannual DSP procurement plans for all prior periods required under Act 129. In January 2016, PPL Electric led a Petition for Approval of a new DSP procurement plan with the PUC for the period June 1, 2017 through May 31, 2021. The parties to the proceeding ached a settlement on all but one issue, and a partial settlement agreement and briefs on the open issue were submitted to the Administrative Law Judge (ALJ) in July 2016. In August 2016, the ALJ issued an initial decision, and certain parties filed exceptions and reply exceptions. In October 2016, the PUC issued an order approving the partial settlement agreement and adopting the initial decision with minor modifications. In November 2016, Retail Electric Supply Association (RESA) filed a Petition for Reconsideration of the portion of the October 2016 order that approved the Customer Assistance Program Standard Offer Referral Program. In January 2017, the PUC issued an order denying RESA's Petition for Reconsideration and closing the record.

Federal Matters

(PPL and PPL Electric)

FERC Formula Rate

In May 2016, PPL Electric filed its annual transmission formula rate update with the FERC, reflecting a revised revenue requirement. The filing establishes the revenue requirement used to set rates that took effect in June 2016. The time period for any challenges to PPL Electric's annual update expired in October 2016. No challenges were submitted.



Source: PPL CORP, 10-K, February 17, 2017

Powered by Morningstar[®] Document Research^{®M}

The information contained herein may not be copied, adapted or distributed and is not warranted to be accurate, complete or timely. The user assumes all risks for any damages or losses arising from any use of this information, except to the extent such damages or losses cannot be limited or excluded by applicable law. Past financial performance is no guarantee of future results

⁷ Financing Activities

redit Arrangements and Short-term Debt

(All Registrants)

The Registrants maintain credit facilities to enhance liquidity, provide credit support and provide a backstop to commercial paper programs. For reporting purposes, on a consolidated basis, the credit facilities and commercial paper programs of PPL Electric, LKE, LG&E and KU also apply to PPL and the credit facilities and commercial paper programs of LG&E and KU also apply to LKE. The amounts borrowed below are recorded as "Short-term debt" on the Balance Sheets. The following credit facilities were in place at:

Expiration DateCapacityBorrowedPPL U.K.WPD plcSyndicated Credit Facility (a) (c)Jan. 2021£210£160WPD (South West)Syndicated Credit Facility (a) (c)July 2021245110WPD (East Midlands)Syndicated Credit Facility (a) (c)July 20213009WPD (West Midlands)Syndicated Credit Facility (a) (c)July 20213009WPD (West Midlands)Syndicated Credit Facilities9060Total U.K. Credit Facilities (b)£1,145£Syndicated Credit Facilities (b)£1,145£Syndicated Credit Facility (c) (d)Jan. 2021\$950\$Syndicated Credit Facility (c) (d)Mar. 2017150Total PPL Capital Funding Credit Facilities\$1,400\$Syndicated Credit Facility (c) (d)Jan. 2021\$650\$PPL Electric\$1,400\$Syndicated Credit Facility (c) (d)Jan. 2021\$650\$Electric\$1,400\$Syndicated Credit Facility (c) (d)Jan. 2021\$650\$LKE\$55Syndicated Credit Facility (c) (d) (f)Oct. 2018\$75\$LG&E\$75\$	Letters of Credit and Commercial Paper Issued	£ 49	Borrowed	Letters of Credit and Commercial Paper Issued
U.K.WPD plcSyndicated Credit Facility (a) (c)Jan. 2021£210£160WPD (South West)Syndicated Credit Facility (a) (c)July 2021245110WPD (East Midlands)Syndicated Credit Facility (a) (c)July 20213009WPD (West Midlands)Syndicated Credit Facility (a) (c)July 2021300-Uncommitted Credit Facility (a) (c)July 2021300-Uncommitted Credit Facilities9060£1,145£339.S.PPL Capital Funding\$-Syndicated Credit Facility (c) (d)Jan. 2021\$950\$Syndicated Credit Facility (c) (d)Mar. 2017150-Total PPL Capital Funding Credit Facilities\$1,400\$Bilateral Credit Facility (c) (d)Jan. 2021\$650\$PPL ElectricSyndicated Credit Facility (c) (d)Jan. 2021\$55Syndicated Credit Facility (c) (d)Jan. 2021\$5-LG&ESyndicated Credit Facility (c) (d) (f)Oct. 2018\$75\$-	£	£ 49		
WPD plcSyndicated Credit Facility (a) (c)Jan. 2021£210£160WPD (South West)Syndicated Credit Facility (a) (c)July 2021245110WPD (East Midlands)Syndicated Credit Facility (a) (c)July 20213009WPD (West Midlands)Syndicated Credit Facility (a) (c)July 2021300-Uncommitted Credit Facility (a) (c)July 2021300Uncommitted Credit Facilities9060£1,145£Syndicated Credit Facilities (b)£1,145£339.S.PPL Capital FundingSyndicated Credit Facility (c) (d)Jan. 2021\$950\$-Syndicated Credit Facility (c) (d)Mar. 2017150Total PPL Capital Funding Credit Facilities\$1,400\$-Bilateral Credit Facility (c) (d)Mar. 2017150Total PPL Capital Funding Credit Facilities\$1,400\$-PPL Electric\$1,400\$Syndicated Credit Facility (c) (d)Jan. 2021\$650\$-LKESyndicated Credit Facility (c) (d) (f)Oct. 2018\$75\$-LG&ESyndicated Credit Facility (c) (d) (f)Oct. 2018\$75\$-	£ —	£ 49		
Syndicated Credit Facility (a) (c)Jan. 2021£210£160WPD (South West)Syndicated Credit Facility (a) (c)July 2021245110WPD (East Midlands)Syndicated Credit Facility (a) (c)July 20213009WPD (West Midlands)Syndicated Credit Facility (a) (c)July 2021300 $-$ Uncommitted Credit Facility (a) (c)July 2021300 $-$ Uncommitted Credit Facilities9060Total U.K. Credit Facilities (b)£1,145£Syndicated Credit Facility (c) (d)Jan. 2021\$950\$Syndicated Credit Facility (c) (d)Mar. 2017150 $-$ Bilateral Credit Facility (c) (d)Mar. 2017150 $-$ Total PPL Capital Funding Credit Facilities\$1,400\$Bilateral Credit Facility (c) (d)Jan. 2021\$650\$PPL Electric Syndicated Credit Facility (c) (d)Jan. 2021\$55Syndicated Credit Facility (c) (d)Jan. 2021\$55LG&ESyndicated Credit Facility (c) (d) (f)Oct. 2018\$75\$ $-$	£ —	£ 49		
WPD (South West)July 2021245110Syndicated Credit Facility (a) (c)July 20213009WPD (East Midlands)Syndicated Credit Facility (a) (c)July 20213009WPD (West Midlands)Syndicated Credit Facility (a) (c)July 2021300 $$ Uncommitted Credit Facility (a) (c)July 2021300 $$ Uncommitted Credit Facilities90 60 Total U.K. Credit Facilities (b) \pounds $1,145$ \pounds Syndicated Credit Facility (c) (d)Jan. 2021\$950\$Syndicated Credit Facility (c) (d)Nov. 2018300 $$ Bilateral Credit Facility (c) (d)Mar. 2017150 $$ Total PPL Capital Funding Credit\$1,400\$ $$ PPL ElectricSyndicated Credit Facility (c) (d)Jan. 2021\$650\$ $$ LKESyndicated Credit Facility (c) (d) (f)Oct. 2018\$75\$ $$ LG&ESurdicated Credit Facility (c) (d) (f)Oct. 2018\$75\$ $$	£	£ 49		
Syndicated Credit Facility (a) (c)July 2021245110WPD (East Midlands)Syndicated Credit Facility (a) (c)July 20213009WPD (West Midlands)Syndicated Credit Facility (a) (c)July 2021300 $$ Uncommitted Credit Facility (a) (c)July 2021300 $$ Uncommitted Credit Facilities90 60 Total U.K. Credit Facilities (b) \pounds $1,145$ \pounds Syndicated Credit Facility (c) (d)Jan. 2021\$950\$Syndicated Credit Facility (c) (d)Nov. 2018300 $$ Bilateral Credit Facility (c) (d)Mar. 2017150 $$ Total PPL Capital Funding Credit\$1,400\$ $$ PPL Electric\$9,400\$ $$ Syndicated Credit Facility (c) (d)Jan. 2021\$650\$ $$ LKESyndicated Credit Facility (c) (d) (f)Oct. 2018\$75\$ $$ LG&E 5 75 \$ $$	_		£ 133	£ —
WPD (East Midlands) Syndicated Credit Facility (a) (c) July 2021 300 9 WPD (West Midlands) Syndicated Credit Facility (a) (c) July 2021 300 Uncommitted Credit Facilities 90 60 60 Total U.K. Credit Facilities (b) £ 1,145 £ 339 .S. PPL Capital Funding Syndicated Credit Facility (c) (d) Jan. 2021 \$ 950 \$ Syndicated Credit Facility (c) (d) Mar. 2017 150 Bilateral Credit Facility (c) (d) Mar. 2017 150 Total PPL Capital Funding Credit Facilities \$ 1,400 \$ PPL Electric Syndicated Credit Facility (c) (d) Jan. 2021 \$ 650 \$ LKE Syndicated Credit Facility (c) (d) (f) Oct. 2018 \$ 75 \$ LG&E 5 - -	-			
Syndicated Credit Facility (a) (c)July 2021 300 9WPD (West Midlands)Syndicated Credit Facility (a) (c)July 2021 300 Uncommitted Credit Facilities90 60 $\underline{\pounds}$ $1,145$ $\underline{\pounds}$ 339 .S.PPL Capital Funding $\underline{\pounds}$ $1,145$ $\underline{\pounds}$ 339 .S.Syndicated Credit Facility (c) (d)Jan. 2021S 950 SSyndicated Credit Facility (c) (d)Nov. 2018 300 Bilateral Credit Facility (c) (d)Mar. 2017150Total PPL Capital Funding Credit FacilitiesS $1,400$ SPPL Electric Syndicated Credit Facility (c) (d)Jan. 2021S 650 SLKE Syndicated Credit Facility (c) (d) (f)Oct. 2018S 75 SLG&EImage: State		135		_
WPD (West Midlands)Syndicated Credit Facility (a) (c)July 2021 300 Uncommitted Credit Facilities 90 60 Total U.K. Credit Facilities (b) \pounds $1,145$ \pounds S.PPL Capital FundingSyndicated Credit Facility (c) (d)Jan. 2021\$ 950 \$Syndicated Credit Facility (c) (d)Nov. 2018 300 Bilateral Credit Facility (c) (d)Mar. 2017150Total PPL Capital Funding Credit Facilities\$ $1,400$ \$PPL Electric\$ 650 \$Syndicated Credit Facility (c) (d)Jan. 2021\$ 650 \$PL Electric\$ 75 \$LKE\$ 75 \$LG&E 5 75 \$				
Syndicated Credit Facility (a) (c)July 2021 300 $-$ Uncommitted Credit Facilities90 60 Total U.K. Credit Facilities (b) \pounds $1,145$ \pounds S.PPL Capital FundingSyndicated Credit Facility (c) (d)Jan. 2021\$ 950 \$Syndicated Credit Facility (c) (d)Nov. 2018 300 $-$ Bilateral Credit Facility (c) (d)Mar. 2017 150 $-$ Total PPL Capital Funding Credit Facilities\$ $1,400$ \$PPL Electric\$ 650 \$ $-$ Syndicated Credit Facility (c) (d)Jan. 2021\$ 650 \$PL Electric\$ $ -$ Syndicated Credit Facility (c) (d) (f)Oct. 2018\$ $-$ LG&E $ -$	_	291	-	
Uncommitted Credit Facilities9060Total U.K. Credit Facilities (b) \pounds $1,145$ \pounds 339 .S.PPL Capital FundingSyndicated Credit Facility (c) (d)Jan. 2021\$ 950 \$ $-$ Syndicated Credit Facility (c) (d)Nov. 2018 300 $-$ Bilateral Credit Facility (c) (d)Mar. 2017 150 $-$ Total PPL Capital Funding Credit\$ $1,400$ \$ $-$ PPL Electric\$ $1,400$ \$ $-$ Syndicated Credit Facility (c) (d)Jan. 2021\$ 650 \$ $-$ LKE\$ 75 \$ $-$ LG&E 5 75 \$ $-$				
Total U.K. Credit Facilities (b) 100 f total U.K. Credit Facilities (b) f total U.K. Credit Facilities (b) f total U.K. Credit Facilities (b) f total U.K. Credit Facilities (c) (d)Syndicated Credit Facility (c) (d)Jan. 2021Syndicated Credit Facility (c) (d)Jan. 2021S for the facility (c) (d) (f)Oct. 2018S for the facility (c) (d) (f)	_	300	_	
.S. PPL Capital Funding Syndicated Credit Facility (c) (d) Jan. 2021 S 950 S Syndicated Credit Facility (c) (d) Nov. 2018 300 Bilateral Credit Facility (c) (d) Mar. 2017 150 Total PPL Capital Funding Credit Facilities S 1,400 S PPL Electric Syndicated Credit Facility (c) (d) Jan. 2021 S 650 S LKE Syndicated Credit Facility (c) (d) (f) Oct. 2018 S 75 S	4	26	_	4
PPL Capital Funding Syndicated Credit Facility (c) (d) Jan. 2021 \$ 950 \$ Syndicated Credit Facility (c) (d) Nov. 2018 300 Bilateral Credit Facility (c) (d) Mar. 2017 150 Total PPL Capital Funding Credit Facilities \$ 1,400 \$ PPL Electric \$ 1,400 \$ Syndicated Credit Facility (c) (d) Jan. 2021 \$ 650 \$ LKE \$ 75 \$ Syndicated Credit Facility (c) (d) (f) Oct. 2018 \$ 75 \$	£ 4	£ 801	£ 133	£ 4
Syndicated Credit Facility (c) (d) Jan. 2021 \$ 950 \$			-	-
Syndicated Credit Facility (c) (d) Nov. 2018 300				
Bilateral Credit Facility (c) (d) Mar. 2017 150 Total PPL Capital Funding Credit \$ 1,400 \$ Facilities \$ 1,400 \$ PPL Electric \$ 650 \$ Syndicated Credit Facility (c) (d) Jan. 2021 \$ 650 \$ LKE \$ 75 \$	\$ 20	\$ 930	s —	\$ 151
Total PPL Capital Funding Credit Facilities S 1,400 S PPL Electric Syndicated Credit Facility (c) (d) Jan. 2021 \$ 650 \$ LKE Syndicated Credit Facility (c) (d) (f) Oct. 2018 \$ 75 \$	_	300		300
Facilities \$ 1,400 \$ PPL Electric \$ 1,400 \$ Syndicated Credit Facility (c) (d) Jan. 2021 \$ 650 \$ LKE Syndicated Credit Facility (c) (d) (f) Oct. 2018 \$ 75 \$ LG&E	17	133		20
Syndicated Credit Facility (c) (d) Jan. 2021 \$ 650 \$ LKE Syndicated Credit Facility (c) (d) (f) Oct. 2018 \$ 75 \$ LG&E	\$ 37	\$ 1,363	\$	\$ 471
LKE Syndicated Credit Facility (c) (d) (f) Oct. 2018 \$ 75 \$ LG&E				
Syndicated Credit Facility (c) (d) (f) Oct. 2018 \$ 75 \$ LG&E	\$ 296	\$ 354	\$	\$ 1
LG&E			-	
	\$	\$ 75	\$ 75	s —
Syndicated Credit Facility (c) (d) Dec. 2020 \$ 500 \$	\$ 169	\$ 331	\$	\$ 142
<u>KU</u>				- 142
Syndicated Credit Facility (c) (d) Dec. 2020 \$ 400 \$		\$ 384	\$ _	\$ 48
Letter of Credit Facility (c) (d) (e) Oct. 2017 198	\$ 16	- 304	¥	3 48 198
Total KU Credit Facilities \$ 598 \$	\$ 16 198	\$ 384	<u>s </u>	\$ 246

(a) The facilities contain financial covenants to maintain an interest coverage ratio of not less than 3.0 times consolidated earnings before income taxes, depreciation and amortization and total net debt not in excess of 85% of its RAV, calculated in accordance with the credit facility. The WPD plc amounts borrowed at December 31, 2016 and 2015 included USD-denominated borrowings of \$200 million for both periods, which bore interest at 1.43% and

(b) 1.83%. The unused capacity reflects the amount borrowed in GBP of £161 million as of the date borrowed. The WPD (South West) amount borrowed at December 31, 2016 was a GBP-denominated borrowing, which equated to \$137 million and bore interest at 0.66%. The WPD (East Midlands) amount borrowed at December 31, 2016 was a GBPdenominated borrowing, which equated to \$11 million and bore interest at 0.66%. The WPD Uncommitted Credit Facilities amounts borrowed at December 31, 2016 were GBPdenominated borrowings which equated to \$75 million and bore interest at 1.26%. At December 31, 2016, the unused capacity under the U.K. credit facilities was approximately \$1 billion.

Each company pays customary fees under its respective facility and borrowings generally bear interest at LIBOR-based rates plus an applicable margin. (c) (d)

The facilities contain a financial covenant requiring debt to total capitalization not to exceed 70% for PPL Capital Funding, PPL Electric, LKE, LG&E and KU, as calculated in accordance with the facilities and other customary covenants. Additionally, as it relates to the syndicated and bilateral credit facilities and subject to certain conditions, PPL Capital Funding may request that the capacity of its facilities expiring in November 2018 and March 2017

Powered by Morningstar[®] Document Research[™]

The information contained herein may not be copied, adapted or distributed and is not warranted to be accurate, complete or timely. The user assumes all risks for any damages or losses arising from any use of this information, except to the extent such damages or losses cannot be limited or excluded by applicable law. Past financial performance is no guarantee of future results.

be increased by up to \$30 million, LG&E and KU each may request up to a \$100 million increase in its facility's capacity and LKE may request up to a \$25 million increase in its facility's capacity.

KU's letter of credit facility agreement allows for certain payments under the letter of credit facility to be converted to loans rather than requiring immediate payment.
 (f) At December 31, 2015, LKE's interest rate on outstanding borrowings was 1.68%.

In January 2017, the expiration dates for PPL Capital Funding and PPL Electric syndicated credit facilities expiring in January 2021, and the LG&E and KU syndicated credit facilities expiring in December 2020, were extended to January 2022.

PPL, PPL Electric, LG&E and KU maintain commercial paper programs to provide an additional financing source to fund short-term liquidity needs, as necessary. Commercial paper issuances, included in "Short-term debt" on the Balance Sheets, are supported by the respective Registrant's Syndicated Credit Facility. The following commercial paper programs were in place at:

		December 31, 2016								December 31, 2015			
	Weighted - Average Interest Rate		Capacity		ommercial Paper Issuances		Unused Capacity	Weighted - Average Interest Rate	(Commercial Paper Issuances			
PPL Capital Funding	1.10%	\$	1,000	\$	20	\$	980	0.78%	\$	451			
PPL Electric	1.05%		400		295		105	017070	Ψ	451			
LG&E	0.94%		350		169		181	0.71%		142			
KU	0.87%		350		16		334	0.72%		48			
Total		\$	2,100	\$	500	\$	1,600		\$	641			

In January 2017, PPL Electric's commercial paper program capacity was increased to \$650 million.

(PPL and LKE)

See Note 14 for discussion of intercompany borrowings.

Long-term Debt (All Registrants)

			December 31,			
	Weighted-Average Rate (g)	Maturities (g)	2016	2015		
PPL						
U.S.						
Senior Unsecured Notes	3.75%	2018 - 2044	\$ 4,075	\$ 3,425		
Senior Secured Notes/First Mortgage Bonds (a) (b) (c)	3.88%	2017 - 2045	6,849	6,874		
Junior Subordinated Notes	6.31%	2067 - 2073	930	930		
Total U.S. Long-term Debt			11,854	11,229		
и.к.						
Senior Unsecured Notes (d)	5.44%	2017 - 2040	5,707	7,170		
Index-linked Senior Unsecured Notes (e)	1.67%	2026 - 2056	838	772		
Total U.K. Long-term Debt (f)			6,545	7,942		
Total Long-term Debt Before Adjustments			18,399	19,171		
Fair market value adjustments			22	30		
Unamortized premium and (discount), net (e)			20	(28)		
Unamortized debt issuance costs			(115)	(125)		
Total Long-term Debt			18,326	19,048		
Less current portion of Long-term Debt			518	485		
Total Long-term Debt, noncurrent			\$ 17,808	\$ 18,563		

169

	Weighted-Average			Decer	mber 3	1,
	Rate (g)	Maturities (g)		2016		2015
PPL Electric						
Senior Secured Notes/First Mortgage Bonds (a) (b)	4.20%	2017 - 2045	s	2,864	\$	2 964
Total Long-term Debt Before Adjustments		2017 2043	9	2,864		2,864
Unamortized discount				(12)		(12)
Unamortized debt issuance costs				(12)		(13)
Total Long-term Debt				2,831		(23)
Less current portion of Long-term Debt				2,001		2,020
Total Long-term Debt, noncurrent			\$	2,607	\$	2,828
LKE						
Senior Unsecured Notes	3.97%	2020 - 2021	s	725	\$	725
First Mortgage Bonds (a) (c)	3.67%	2017 - 2045	Ψ	3,985	Ģ	4,010
Long-term debt to affiliate	3.50%	2025		400		4,010
Total Long-term Debt Before Adjustments		1023		5,110	-	5,135
Fair market value adjustments				(1)		(1)
Unamortized discount				(1)		(1)
Unamortized debt issuance costs				(19)		(30)
Total Long-term Debt				5,065		5,088
Less current portion of Long-term Debt				194		25
Total Long-term Debt, noncurrent			\$	4,871	\$	5,063
LG&E						
First Mortgage Bonds (a) (c)	3.45%	2017 - 2045	\$	1,634	S	1,659
Total Long-term Debt Before Adjustments				1,634	+	1,659
Fair market value adjustments				(1)		(1)
Unamortized discount				(4)		(4)
Unamortized debt issuance costs				(12)		(12)
Total Long-term Debt				1,617		1,642
Less current portion of Long-term Debt				194		25
Total Long-term Debt, noncurrent			\$	1,423	\$	1,617
KU						
First Mortgage Bonds (a) (c)	3.82%	2019 - 2045	\$	2,351	\$	2,351
Total Long-term Debt Before Adjustments			-	2,351		2,351
Unamortized discount				(9)		(10)
Unamortized debt issuance costs				(15)		(10)
Total Long-term Debt				2,327	-	2,326
Less current portion of Long-term Debt						

(a) Includes PPL Electric's senior secured and first mortgage bonds that are secured by the lien of PPL Electric's 2001 Mortgage Indenture, which covers substantially all electric distribution plant and certain transmission plant owned by PPL Electric. The carrying value of PPL Electric's property, plant and equipment was approximately \$7.6 billion and \$6.7 billion at December 31, 2016 and 2015.

Includes LG&E's first mortgage bonds that are secured by the lien of the LG&E 2010 Mortgage Indenture which creates a lien, subject to certain exceptions and exclusions, on substantially all of LG&E's real and tangible personal property located in Kentucky and used or to be used in connection with the generation, transmission and distribution of electricity and the storage and distribution of natural gas. The aggregate carrying value of the property subject to the lien was \$4.4 billion and \$4.2 billion at December 31, 2016 and 2015.

Source: PPL CORP, 10-K, February 17, 2017



Includes KU's first mortgage bonds that are secured by the lien of the KU 2010 Mortgage Indenture which creates a lien, subject to certain exceptions and exclusions, on substantially all of KU's real and tangible personal property located in Kentucky and used or to be used in connection with the generation, transmission and distribution of electricity. The aggregate carrying value of the property subject to the lien was \$5.8 billion and \$5.7 billion at December 31, 2016 and 2015.

- (c) Includes PPL Electric's series of series of series bonds that secure its obligations to make payments with respect to each series of Pollution Control Bonds that were issued by the LCIDA and the PEDFA on behalf of PPL Electric. These serior secured bonds were issued in the same principal amount, contain payment and redemption provisions that correspond to and bear the same interest rate as such Pollution Control Bonds. These serior secured bonds were issued under PPL Electric's 2001 Mortgage Indenture and are secured as noted in (a) above. This amount includes \$224 million of which PPL Electric is allowed to convert the interest rate mode on the bonds from time to a commercial paper rate, daily rate, weekly rate, or term rate of at least one year and \$90 million that may be redeemed, in whole or in part, at par beginning in October 2020, and are subject to mandatory redemption upon determination that the interest rate on the bonds would be included in the holders' gross income for federal tax purposes.
- (c) Includes LG&E's and KU's series of first mortgage bonds that were issued to the respective trustees of tax-exempt revenue bonds to secure its respective obligations to make payments with respect to each series of bonds. The first mortgage bonds were issued in the same principal amounts, contain payment and redemption provisions that correspond to and bear the same interest rate as such tax-exempt revenue bonds. These first mortgage bonds were issued under the LG&E 2010 Mortgage Indenture and the KU 2010 Mortgage Indenture and the KU 2010 on behalf of LG&E and KU. The related revenue bond documents allow LG&E and KU to convert the interest rate mode on the bonds from time to time to a commercial paper rate, daily rate, weekly rate, term rate of at least one year or, in some cases, an auction rate or a LIBOR index rate.

At December 31, 2016, the aggregate tax-exempt revenue bonds issued on behalf of LG&E and KU that were in a term rate mode totaled \$514 million for LKE, comprised of \$391 million and \$123 million for LG&E and KU, respectively. At December 31, 2016, the aggregate tax-exempt revenue bonds issued on behalf of LG&E and KU that were in a variable rate mode totaled \$386 million for LKE, comprised of \$158 million and \$228 million for LG&E and KU, respectively.

Certain of the variable rate tax-exempt revenue bonds totaling \$375 million at December 31, 2016 (\$147 million for LG&E and \$228 million for KU), are subject to tender for purchase by LG&E and KU at the option of the holder and to mandatory tender for purchase by LG&E and KU upon the occurrence of certain events.

- (d) Includes £225 million (\$281 million at December 31, 2016) of notes that may be redeemed, in total but not in part, on December 21, 2026, at the greater of the principal value or a value determined by reference to the gross redemption yield on a nominated U.K. Government bond.
- (e) The principal amount of the notes issued by WPD (South West) and WPD (East Midlands) is adjusted based on changes in a specified index, as detailed in the terms of the related indentures. The adjustment to the principal amounts from 2015 to 2016 was an increase of approximately £10 million (\$13 million) resulting from inflation. In addition, this amount includes £225 million (\$281 million at December 31, 2016) of notes issued by WPD (South West) that may be redeemed, in total by series, on December 1, 2026, at the greater of the adjusted principal value and a make-whole value determined by reference to the gross real yield on a nominated U.K. government bond.
- (f) Includes £4.4 billion (\$5.5 billion at December 31, 2016) of notes that may be put by the holders to the issuer for redemption if the long-term credit ratings assigned to the notes are withdrawn by any of the rating agencies (Moody's or S&P) or reduced to a non-investment grade rating of Ba1 or BB+ or lower in connection with a restructuring event, which includes the loss of, or a material adverse change to, the distribution licenses under which the issuer operates.
- (g) The table reflects principal maturities only, based on stated maturities or earlier put dates, and the weighted-average rates as of December 31, 2016.

None of the outstanding debt securities noted above have sinking fund requirements. The aggregate maturities of long-term debt, based on stated maturities or earlier put dates, for the periods 2017 through 2021 and thereafter are as follows:

		PPL	1	PPL Electric	LKE	LG&E	KU
017	\$	518	\$	224	\$ 194	\$ 194	\$ _
2018		348		_	98	98	
2019		136		_	136	40	96
2020		1,262		100	975		500
2021		1,150		400	250	_	_
Thereafter		14,985		2,140	3,457	1,302	1,755
Total	\$	18,399	\$	2,864	\$ 5,110	\$ 1,634	\$ 2,351

(PPL)

In March 2014, PPL Capital Funding remarketed \$978 million of 4.32% Junior Subordinated Notes due 2019 that were originally issued in April 2011 as a component of PPL's 2011 Equity Units. In connection with the remarketing, PPL Capital Funding retired \$228 million of the 4.32% Junior Subordinated Notes due 2019 and issued \$350 million of 2.189% Junior Subordinated Notes due 2017 and \$400 million of 3.184% Junior Subordinated Notes due 2019. Simultaneously, the newly issued Junior Subordinated Notes were exchanged for \$350 million of 3.95% Senior Notes due 2024 and \$400 million of 5.00% Senior Notes due 2044. The transaction was accounted for as a debt extinguishment, resulting in a \$9 million loss on extinguishment of the Junior Subordinated Notes, recorded to "Interest Expense" on the Statement of Income. Except for the \$228 million retirement of the 4.32% Junior Subordinated Notes and fees related to the transactions, the activity was non-cash and excluded from the Statement of Cash Flows for the year ended December 31, 2014. Additionally, in May 2014, PPL issued 31.7 million shares of common stock at \$30.86 per share to settle the 2011 Purchase Contracts. PPL received net cash proceeds of \$978 million, which were used to repay short-term debt and for general corporate purposes.

171

Powered by Morningstar[®] Document ResearchSM

The information contained herein may not be copied, adapted or distributed and is not warranted to be accurate, complete or timely. The user assumes all risks for any damages or losses arising from any use of this information, except to the extent such damages or losses cannot be limited or excluded by applicable law. Past financial performance is no guarantee of future results

In May 2016, PPL Capital Funding issued \$650 million of 3.10% Senior Notes due 2026. PPL Capital Funding received proceeds of \$645 million, net of a scount and underwriting fees, which will be used to invest in or make loans to subsidiaries of PPL, to repay short-term debt and for general corporate irposes.

In May 2016, WPD (East Midlands) borrowed £100 million at 0.4975% under a new 10-year index linked term loan agreement, which will be used for general corporate purposes.

In May 2016, WPD plc repaid the entire \$460 million principal amount of its 3.90% Senior Notes upon maturity.

In October 2016, WPD (East Midlands) issued an additional £40 million of its 2.671% Index-linked Senior Notes due 2043. WPD (East Midlands) received proceeds of £83 million, which equated to \$101 million at the time of issuance, net of fees and including a premium. The principal amount of the notes is adjusted based on changes in a specified index, as detailed in the terms of the related indentures. The proceeds will be used for general corporate purposes.

(PPL and PPL Electric)

In March 2016, the LCIDA issued \$116 million of Pollution Control Revenue Refunding Bonds, Series 2016A due 2029 and \$108 million of Pollution Control Revenue Refunding Bonds, Series 2016B due 2027 on behalf of PPL Electric. The bonds were issued bearing interest at an initial term rate of 0.90% through their mandatory purchase dates of September 1, 2017 and August 15, 2017. Thereafter, the method of determining the interest rate on the bonds may be converted from time to time at PPL Electric's option. The proceeds of the bonds were used to redeem \$116 million of 4.70% Pollution Control Revenue Refunding Bonds, 2005 Series A due 2029 and \$108 million of 4.75%% Pollution Control Revenue Refunding Bonds, 2005 Series B due 2027 previously issued by the LCIDA on behalf of PPL Electric.

In connection with the issuance of each of these new series of LCIDA bonds, PPL Electric entered into a loan agreement with the LCIDA pursuant to which the LCIDA has loaned to PPL Electric the proceeds of the LCIDA bonds on payment terms that correspond to the LCIDA bonds. In order to secure its obligations under the loan agreement, PPL Electric issued \$224 million of First Mortgage Bonds under its 2001 Mortgage Indenture, which also have payment terms that correspond to the LCIDA bonds.

(PPL, LKE and LG&E)

In September 2016, the County of Trimble, Kentucky issued \$125 million of Pollution Control Revenue Refunding Bonds, 2016 Series A (Louisville Gas and Electric Company Project) due 2044 on behalf of LG&E. The bonds were issued with a floating interest rate that initially will reset weekly. The method of determining the interest rate on the bonds may be converted from time to time at LG&E's option. The proceeds of the bonds were used to redeem \$83 million of Pollution Control Revenue Refunding Bonds, 2000 Series A (Louisville Gas and Electric Company Project) due 2030 and \$42 million of ollution Control Revenue Refunding Bonds, 2002 Series A (Louisville Gas and Electric Company Project) due 2032 previously issued by the County of rimble, Kentucky on behalf of LG&E.

In December 2016, LG&E redeemed, at par, its \$25 million Jefferson County Pollution Control Revenue Refunding Bonds, 2000 Series A (Louisville Gas and Electric Company Project) due 2027.

(PPL, LKE and KU)

In August 2016, the County of Carroll, Kentucky issued \$96 million of Pollution Control Revenue Refunding Bonds, 2016 Series A (Kentucky Utilities Company Project) due 2042 on behalf of KU. The bonds were issued bearing interest at an initial term rate of 1.05% through their mandatory purchase date of September 1, 2019. Thereafter, the method of determining the interest rate on the bonds may be converted from time to time at KU's option. The proceeds of the bonds were used to redeem \$96 million of Pollution Control Revenue Refunding Bonds, 2002 Series C (Kentucky Utilities Company Project) due 2032 previously issued by the County of Carroll, Kentucky on behalf of KU.

Legal Separateness (All Registrants)

The subsidiaries of PPL are separate legal entities. PPL's subsidiaries are not liable for the debts of PPL. Accordingly, creditors of PPL may not satisfy their debts from the assets of PPL's subsidiaries absent a specific contractual undertaking by a subsidiary to pay PPL's creditors or as required by applicable law or regulation. Similarly, PPL is not liable for the debts of its subsidiaries, nor are its subsidiaries liable for the debts of one another. Accordingly, creditors of PPL's subsidiaries may not

172

Powered by Morningstar * Document Research

e information contained herein may not be copied, adapted or distributed and is not warranted to be accurate, complete or timely. The user assumes all risks for any damages or losses arising from any use of this information, cept to the extent such damages or losses cannot be limited or excluded by applicable law. Past financial performance is no murantee of future results

-- tisfy their debts from the assets of PPL or its other subsidiaries absent a specific contractual undertaking by PPL or its other subsidiaries to pay the creditors as required by applicable law or regulation.

Similarly, the subsidiaries of PPL Electric and LKE are each separate legal entities. These subsidiaries are not liable for the debts of PPL Electric and LKE. Accordingly, creditors of PPL Electric and LKE may not satisfy their debts from the assets of their subsidiaries absent a specific contractual undertaking by a subsidiary to pay the creditors or as required by applicable law or regulation. Similarly, PPL Electric and LKE are not liable for the debts of their subsidiaries, nor are their subsidiaries liable for the debts of one another. Accordingly, creditors of these subsidiaries may not satisfy their debts from the assets of PPL Electric and LKE (or their other subsidiaries) absent a specific contractual undertaking by that parent or other subsidiary to pay such creditors or as required by applicable law or regulation.

(PPL)

ATM Program

In February 2015, PPL entered into two separate equity distribution agreements, pursuant to which PPL may sell, from time to time, up to an aggregate of \$500 million of its common stock. PPL issued the following for the years ended December 31:

(umbar of shares (in thousands)	2016	2016		
Number of shares (in thousands)		710		1,477
Average share price	\$ 35	.23	\$	33.41
Net Proceeds	\$	25	\$	49

Distributions and Related Restrictions

In November 2016, PPL declared its quarterly common stock dividend, payable January 3, 2017, at 38 cents per share (equivalent to \$1.52 per annum). On February 1, 2017, PPL announced that the company is increasing its common stock dividend to 39.5 cents per share on a quarterly basis (equivalent to \$1.58 per annum). Future dividends, declared at the discretion of the Board of Directors, will depend upon future earnings, cash flows, financial and legal requirements and other factors.

See Note 8 for information regarding the June 1, 2015 distribution to PPL's shareowners of a newly formed entity, Holdco, which at closing owned all of the membership interests of PPL Energy Supply and all of the common stock of Talen Energy.

either PPL Capital Funding nor PPL may declare or pay any cash dividend or distribution on its capital stock during any period in which PPL Capital inding defers interest payments on its 2007 Series A Junior Subordinated Notes due 2067 or 2013 Series B Junior Subordinated Notes due 2073. At December 31, 2016, no interest payments were deferred.

WPD subsidiaries have financing arrangements that limit their ability to pay dividends. However, PPL does not, at this time, expect that any of such limitations would significantly impact PPL's ability to meet its cash obligations.

(All Registrants)

PPL relies on dividends or loans from its subsidiaries to fund PPL's dividends to its common shareholders. The net assets of certain PPL subsidiaries are subject to legal restrictions. LKE primarily relies on dividends from its subsidiaries to fund its distributions to PPL. LG&E, KU and PPL Electric are subject to Section 305(a) of the Federal Power Act, which makes it unlawful for a public utility to make or pay a dividend from any funds "properly included in capital account." The meaning of this limitation has never been clarified under the Federal Power Act. LG&E, KU and PPL Electric believe, however, that this statutory restriction, as applied to their circumstances, would not be construed or applied by the FERC to prohibit the payment from retained earnings of dividends that are not excessive and are for lawful and legitimate business purposes. In February 2012, LG&E and KU petitioned the FERC requesting authorization to pay dividends in the future based on retained earnings balances calculated without giving effect to the impact of purchase accounting adjustments for the acquisition of LKE by PPL. In May 2012, the FERC approved the petitions with the further condition that each utility may not pay dividends if such payment would cause its adjusted equity ratio to fall below 30% of total capitalization. Accordingly, at December 31, 2016, net assets of \$2.7 billion (\$1.1 billion for LG&E and \$1.6 billion for KU) were restricted for purposes of paying dividends to LKE, and net assets of \$3.1 billion (\$1.4 billion for LG&E and \$1.7 billion for KU) were available for payment of dividends to LKE. LG&E and KU believe they will not be required to change their current dividend practices as a result of the foregoing requirement. In addition, under Virginia law, KU is prohibited from making loans to affiliates without the prior approval of the

173

Powered by Morningstar * Document Research SM

Information contained herein may not be copied, adapted or distributed and is not warranted to be accurate, complete or timely. The user assumes all risks for any damages or losses arising from any use of this information, pt to the extent such damages or losses cannot be limited or excluded by applicable law. Past financial performance is no quarantee of future results.

*'SCC. There are no comparable statutes under Kentucky law applicable to LG&E and KU, or under Pennsylvania law applicable to PPL Electric. However, ders from the KPSC require LG&E and KU to obtain prior consent or approval before lending amounts to PPL.

8. Acquisitions, Development and Divestitures

(All Registrants)

The Registrants from time to time evaluate opportunities for potential acquisitions, divestitures and development projects. Development projects are reexamined based on market conditions and other factors to determine whether to proceed with, modify or terminate the projects. Any resulting transactions may impact future financial results.

(PPL)

Discontinued Operations

Spinoff of PPL Energy Supply

In June 2014, PPL and PPL Energy Supply executed definitive agreements with affiliates of Riverstone to spin off PPL Energy Supply and immediately combine it with Riverstone's competitive power generation businesses to form a new, stand-alone, publicly traded company named Talen Energy. The transaction was subject to customary closing conditions, including receipt of regulatory approvals from the NRC, FERC, DOJ and PUC, all of which were received by mid-April 2015. On April 29, 2015, PPL's Board of Directors declared the June 1, 2015 distribution to PPL's shareowners of record on May 20, 2015 of a newly formed entity, Holdco, which at closing owned all of the membership interests of PPL Energy Supply and all of the common stock of Talen Energy.

Immediately following the spinoff on June 1, 2015, Holdco merged with a special purpose subsidiary of Talen Energy, with Holdco continuing as the surviving company to the merger and as a wholly owned subsidiary of Talen Energy and the sole owner of PPL Energy Supply. Substantially contemporaneous with the spinoff and merger, RJS Power was contributed by its owners to become a subsidiary of Talen Energy. PPL shareowners received approximately 0.1249 shares of Talen Energy common stock for each share of PPL common stock they owned on May 20, 2015. Following completion of these transactions, PPL shareowners owned 65% of Talen Energy and affiliates of Riverstone owned 35%. The spinoff had no effect on the number of PPL common stock outstanding. The transaction is intended to be tax-free to PPL and its shareowners for U.S. federal income tax purposes.

PPL has no continuing ownership interest in or control of Talen Energy and Talen Energy Supply (formerly PPL Energy Supply).

oss on Spinoff

In June 2015, in conjunction with the accounting for the spinoff, PPL evaluated whether the fair value of the Supply segment's net assets was less than the carrying value as of the June 1, 2015 spinoff date.

PPL considered several valuation methodologies to derive a fair value estimate of its Supply segment at the spinoff date. These methodologies included considering the closing "when-issued" Talen Energy market value on June 1, 2015 (the spinoff date), adjusted for the proportional share of the equity value attributable to the Supply segment, as well as, the valuation methods consistently used in PPL's quantitative goodwill impairment assessments - an income approach using a discounted cash flow analysis of the Supply segment and an alternative market approach considering market multiples of comparable companies.

Although the Talen Energy market value approach utilized the most observable inputs of the three approaches, PPL considered certain limitations of the "when-issued" trading market for the spinoff transaction including the short trading duration, lack of liquidity in the market and anticipated initial Talen Energy stock ownership base selling pressure, among other factors, and concluded that these factors limited this input being solely determinative of the fair value of the Supply segment. As such, PPL also considered the other valuation approaches in estimating the overall fair value, but ultimately assigned the highest weighting to the Talen Energy market value approach.

The following table summarizes PPL's fair value analysis:

174

Powered by Morningstar * Document Research

The information contained herein may not be copied, adapted or distributed and is not warranted to be accurate, complete or timely. The user assumes all risks for any damages or losses arising from any use of this information, except to the extent such damages or losses cannot be limited or excluded by anolicable law. Past financial performance is no quarantee of future sculler.

Approach	Weighting	Weighted Fair Value (in billions)		
Talen Energy Market Value	50%	s	1.4	
Income/Discounted Cash Flow	30%	and the second second	1.1	
Alternative Market (Comparable Company)	20%		0.7	
Estimated Fair Value		\$	3.2	

A key assumption included in the fair value estimate is the application of a control premium of 25% in the two market approaches. PPL concluded it was appropriate to apply a control premium in these approaches as the goodwill impairment testing guidance was followed in determining the estimated fair value of the Supply segment, which had historically been a reporting unit for PPL. This guidance provides that the market price of an individual security (and thus the market capitalization of a reporting unit with publicly traded equity securities) may not be representative of the fair value of the reporting unit. This guidance also indicates that substantial value may arise to a controlling shareholder from the ability to take advantage of synergies and other benefits that arise from control over another entity, and that the market price of a company's individual share of stock does not reflect this additional value to a controlling shareholder. Therefore, the quoted market price need not be the sole measurement basis for determining the fair value, and including a control premium is appropriate in measuring the fair value of a reporting unit.

In determining the control premium, PPL reviewed premiums received during the prior five years in market sales transactions obtained from observable independent power producer and hybrid utility transactions greater than \$1 billion. Premiums for these transactions ranged from 5% to 42% with a median of approximately 25%. Given these metrics, PPL concluded a control premium of 25% to be reasonable for both of the market valuation approaches used.

Assumptions used in the discounted cash flow analysis included forward energy prices, forecasted generation, and forecasted operation and maintenance expenditures that were consistent with assumptions used in the Energy Supply portion of the Talen Energy business planning process at that time and a market participant discount rate.

Using these methodologies and weightings, PPL determined the estimated fair value of the Supply segment (classified as Level 3) was below its carrying value of \$4.1 billion and recorded a loss on the spinoff of \$879 million in the second quarter of 2015, which is reflected in discontinued operations and is nondeductible for tax purposes. This amount served to reduce the basis of the net assets accounted for as a dividend at the June 1, 2015 spinoff date.

Costs of Spinoff

ollowing the announcement of the transaction to form Talen Energy, efforts were initiated to identify the appropriate staffing for Talen Energy and for PPL id its subsidiaries following completion of the spinoff. Organizational plans were substantially completed in 2014. The new organizational plans identified me need to resize and restructure the organizations and as a result, in 2014, estimated charges of \$36 million for employee separation benefits were recorded related to 306 positions. Of this amount, \$16 million related to 112 Energy Supply positions and is reflected in discontinued operations. The remaining \$20 million is primarily reflected in "Other operation and maintenance" on the PPL Consolidated Statements of Income.

In 2015, the organizational structures were finalized for both PPL and Talen Energy, which resulted in an additional charge of \$10 million for employee separation benefits. Of this amount, \$2 million related to Energy Supply positions and is reflected in discontinued operations. The remaining \$8 million is reflected in "Other operation and maintenance" on the PPL Consolidated Statements of Income. The separation benefits include cash severance compensation, lump sum COBRA reimbursement payments and outplacement services. At December 31, 2015, the recorded liability related to the separation benefits was \$13 million, which is included in "Other current liabilities" on the Balance Sheet.

Additional employee-related costs incurred primarily included accelerated stock-based compensation and prorated performance-based cash incentive and stock-based compensation awards, primarily for PPL Energy Supply employees and for PPL Services employees who became PPL Energy Supply employees in connection with the transaction. PPL Energy Supply recognized \$24 million of these costs at the spinoff closing date in 2015, which are reflected in discontinued operations.

PPL recorded \$45 million and \$27 million of third-party costs related to this transaction in 2015 and 2014. Of these costs, \$32 million and \$19 million were primarily for bank advisory, legal and accounting fees to facilitate the transaction, and are reflected in discontinued operations. An additional \$13 million and \$8 million of consulting and other costs were incurred in 2015 and 2014, related to the formation of the Talen Energy organization and to reconfigure the remaining PPL service functions. These costs are recorded primarily in "Other operation and maintenance" on the Statements of Income.

175

Powered by Morningstar[®] Document Researchsm

The information contained herein may not be copied, adapted or distributed and is not warranted to be accurate, complete or timely. The user assumes all risks for any damages or losses arising from any use of this information, except to the extent such damages or losses cannot be limited or excluded by applicable law. Past financial performance is no guarantee of future results.

t the close of the transaction in 2015, \$72 million (\$42 million after-tax) of cash flow hedges, primarily unamortized losses on PPL interest rate swaps corded in AOCI and designated as cash flow hedges of PPL Energy Supply's future interest payments, were reclassified into earnings and reflected in discontinued operations.

As a result of the June 2014 spinoff announcement, PPL recorded \$50 million of deferred income tax expense in 2014, to adjust valuation allowances on deferred tax assets primarily for state net operating loss carryforwards that were previously supported by the future earnings of PPL Energy Supply.

Continuing Involvement (PPL and PPL Electric)

As a result of the spinoff, PPL and PPL Energy Supply entered into a Transition Services Agreement (TSA) that terminates no later than two years from the spinoff date. The TSA sets forth the terms and conditions for PPL and Talen Energy to provide certain transition services to one another. PPL is providing Talen Energy certain information technology, financial and accounting, human resource and other specified services. PPL billed Talen Energy \$35 million and \$25 million for these services in 2016 and 2015. In general, the fees for the transition services allow the provider to recover its cost of the services, including overheads, but without margin or profit.

Additionally, prior to the spinoff, through the annual competitive solicitation process, PPL EnergyPlus was awarded supply contracts for a portion of the PLR generation supply for PPL Electric, which were retained by Talen Energy Marketing as part of the spinoff transaction. PPL Electric's supply contracts with Talen Energy Marketing extended through November 2016. Energy purchases from PPL EnergyPlus were previously included in PPL Electric's Statements of Income as "Energy purchases from affiliate" but were eliminated in PPL's Consolidated Statements of Income.

Subsequent to the spinoff, PPL Electric's energy purchases from Talen Energy Marketing were \$106 million and \$27 million for 2016 and 2015. These energy purchases are no longer considered affiliate transactions.

(PPL)

Summarized Results of Discontinued Operations

The operations of the Supply segment are included in "Income (Loss) from Discontinued Operations (net of income taxes)" on the Statements of Income. Following are the components of Discontinued Operations in the Statements of Income for the periods ended December 31:

	2015	2014
Operating revenues	\$ 1,427	\$ 3,848
perating expenses	1,328	3,410
Other Income (Expense) - net	(21)	13
Interest expense (a)	150	190
Gain on sale of Montana Hydro Sale	_	237
Income tax expense (benefit)	(30)	198
Loss on spinoff	(879)	_
Income (Loss) from Discontinued Operations (net of income taxes)	\$ (921)	\$ 300

(a) Includes interest associated with the Supply segment with no additional allocation as the Supply segment was sufficiently capitalized.

Net assets, after recognition of the loss on the spinoff, of \$3.2 billion were distributed to PPL shareowners in the June 1, 2015, spinoff of PPL Energy Supply.

Montana Hydro Sale

In November 2014, PPL Montana completed the sale to NorthWestern Corporation of 633 MW of hydroelectric generating facilities located in Montana for approximately \$900 million in cash. The proceeds from the sale remained with PPL and did not transfer to Talen Energy as a result of the spinoff of PPL Energy Supply. The sale included 11 hydroelectric power facilities and related assets, included in the Supply segment. A gain of \$237 million (\$137 million after-tax) was recorded on the sale of the hydroelectric power facilities.

176

teriformation contained herein may not be copied, adapted or distributed and is not warranted to be accurate, complete or timely. The user assumes all risks for any damages or losses arising from any use of this information, cept to the extent such damages or losses cannot be limited or excluded by applicable law. Past financial performance is no marrantee of future results.

* 3 the Montana hydroelectric power facilities were previously reported as a component of PPL Energy Supply and the Supply segment, the components of scontinued operations for these facilities contained in the Statements of Income are included in the disclosure above.

Development

Regional Transmission Line Expansion Plan (PPL and PPL Electric)

Susquehanna-Roseland

In 2007, PJM directed the construction of a new 150-mile, 500-kV transmission line between the Susquehanna substation in Pennsylvania and the Roseland substation in New Jersey that it identified as essential to long-term reliability of the Mid-Atlantic electricity grid. PJM determined that the line was needed to prevent potential overloads that could occur on several existing transmission lines in the interconnected PJM system. PJM directed PPL Electric to construct the Pennsylvania portion of the Susquehanna-Roseland line and Public Service Electric & Gas Company to construct the New Jersey portion of the line. The line was energized in May 2015, completing the approximately \$648 million project. Costs related to the project are included on the Balance Sheets, primarily in "Regulated utility plant."

Northeast/Pocono

In October 2012, the FERC issued an order in response to PPL Electric's December 2011 request for ratemaking incentives for the Northeast/Pocono Reliability project (a new 58-mile, 230 kV transmission line that includes three new substations and upgrades to adjacent facilities). The FERC granted the incentive for inclusion in rate base of all prudently incurred construction work in progress costs but denied the requested incentive for a 100 basis point adder to the return on equity.

In December 2012, PPL Electric submitted an application to the PUC requesting permission to site and construct the project. In January 2014, the PUC issued a final order approving the application. The line was energized in April 2016, completing the approximately \$350 million project, which includes additional substation security enhancements. Costs related to the project are included on the Balance Sheets, primarily in "Regulated utility plant."

Capacity Needs (PPL, LKE, LG&E and KU)

The Cane Run Unit 7 NGCC was put into commercial operation in June 2015. As a result and to meet more stringent EPA regulations, LG&E retired one coalfired generating unit at the Cane Run plant in March 2015 and retired the remaining two coal-fired generating units at the plant in June 2015. KU retired the two remaining coal-fired generating units at the Green River plant in September 2015. LG&E and KU incurred costs of \$11 million and \$6 million directly related to these retirements including inventory write-downs and separation benefits. There were no gains or losses on the retirement of these units. See Note for more information related to the regulatory recovery of the costs associated with the retirement of the Green River units.

In December 2014, a final order was issued by the KPSC approving the request to construct a solar generation facility at the E.W. Brown facility. LG&E and KU completed construction activities and placed a 10 MW facility into commercial operation in June 2016 at a cost of \$25 million.

9. Leases

(PPL, LKE, LG&E and KU)

PPL and its subsidiaries have entered into various agreements for the lease of office space, vehicles, land, gas storage and other equipment.

Rent - Operating Leases

Rent expense for the years ended December 31 for operating leases was as follows:

177

Powered by Morningstar * Document Research

Provided of the information contained herein may not be copied, adapted or distributed and is not warranted to be accurate, complete or timely. The user assumes all risks for any damages or losses arising from any use of this information, except to the extent such damages or losses cannot be limited or excluded by applicable law. Past financial performance is no quarantee of future results.

	201	2016			2014	
,L	\$	50	\$	49	\$	51
LKE		26		24		18
LG&E		15		12		7
KU		11		11		10

Total future minimum rental payments for all operating leases are estimated to be:

	PI	PL	1	LKE	L	G&E	1	KU
2017	\$	31	\$	24	S	15	s	9
2018		26		22		14	•	8
2019		16		13		7		6
2020		11		9		4		5
2021		8		6		2		4
Thereafter		26		19		8		10
Total	\$	118	\$	93	\$	50	\$	42

10. Stock-Based Compensation

(PPL, PPL Electric and LKE)

Under the ICP, SIP and the ICPKE (together, the Plans), restricted shares of PPL common stock, restricted stock units, performance units and stock options may be granted to officers and other key employees of PPL, PPL Electric, LKE and other affiliated companies. Awards under the Plans are made by the Compensation, Governance and Nominating Committee (CGNC) of the PPL Board of Directors, in the case of the ICP and SIP, and by the PPL Corporate Leadership Council (CLC), in the case of the ICPKE.

The following table details the award limits under each of the Plans.

	Annual Grant Limit Total As % of Total Plan Outstanding Award PPL Common Stock Limit On First Day of		Annual Grant	Annual Grant Limit For Individual Participants Performance Based Awards				
			Limit Options	For awards denominated in	For awards denominated in			
Plan	(Shares)	Each Calendar Year	(Shares)	shares (Shares)	cash (in dollars)			
SIP	10,000,000		2,000,000	750,000	\$ 15.000.000			
ICPKE	14,199,796	2%	3,000,000					

Any portion of these awards that has not been granted may be carried over and used in any subsequent year. If any award lapses, is forfeited or the rights of the participant terminate, the shares of PPL common stock underlying such an award are again available for grant. Shares delivered under the Plans may be in the form of authorized and unissued PPL common stock, common stock held in treasury by PPL or PPL common stock purchased on the open market (including private purchases) in accordance with applicable securities laws.

Restricted Stock and Restricted Stock Units

Restricted shares of PPL common stock are outstanding shares with full voting and dividend rights. Restricted stock awards are granted as a retention award for select key executives and vest when the recipient reaches a certain age or meets service or other criteria set forth in the executive's restricted stock award agreement.

The Plans allow for the grant of restricted stock units. Restricted stock units are awards based on the fair value of PPL common stock on the date of grant. Actual PPL common shares will be issued upon completion of a restriction period, generally three years.

Under the SIP, each restricted stock unit entitles the executive to accrue additional restricted stock units equal to the amount of quarterly dividends paid on PPL stock. These additional restricted stock units are deferred and payable in shares of PPL common stock at the end of the restriction period. Dividend equivalents on restricted stock unit awards granted under the ICP and the ICPKE are currently paid in cash when dividends are declared by PPL.

Powered by Morningstar" Document Research

The information contained herein may not be copied, adapted or distributed and is not warranted to be accurate, complete or timely. The user assumes all risks for any damages or losses arising from any use of this information, except to the extent such damages or losses cannot be limited or excluded by applicable law. Past financial performance is no guarantee of future results.

"he fair value of restricted stock and restricted stock units granted is recognized on a straight-line basis over the service period or through the date at which e employee reaches retirement eligibility. The fair value of restricted stock and restricted stock units granted to retirement-eligible employees is recognized compensation expense immediately upon the date of grant. Recipients of restricted stock units granted under the ICPKE may also be granted the right to receive dividend equivalents through the end of the restriction period or until the award is forfeited. Restricted stock and restricted stock units are subject to forfeiture or accelerated payout under the plan provisions for termination, retirement, disability and death of employees. Restrictions lapse on restricted stock and restricted stock units fully, in certain situations, as defined by each of the Plans.

The weighted-average grant date fair value of restricted stock and restricted stock units granted was:

	2016	2015	2014
PPL	\$ 33.84	\$ 34.50	\$ 31.50
PPL Electric	34.32	34.41	31.81
LKE	33.73	34.89	30.98

Restricted stock and restricted stock unit activity for 2016 was:

	Restricted Shares/Units	Weighted- Average Grant Date Fair Value Per Share
PPL Nonvested, beginning of period		
Granted	1,679,475	\$ 29.65
Vested	536,208	33.84
Forfeited	(869,932)	29.30
	(8,726)	32.59
Nonvested, end of period (a)	1,337,025	31.57
PPL Electric		
Nonvested, beginning of period	221,085	\$ 29.48
Transfer between registrants	(10,405)	30.98
ranted	70,486	34.32
ested	(73,488)	28.91
Forfeited	(3,108)	32.81
Nonvested, end of period	204,570	31.27
LKE		
Nonvested, beginning of period	318,963	\$ 29.65
Transfer between registrants	(24,993)	3 29.03
Granted	86,987	30.32
Vested	(137,676)	28.76
Nonvested, end of period	243,281	31.53

(a) Excludes 862,337 restricted stock units for which restrictions lapsed for former PPL Energy Supply employees as a result of the spinoff, but for which distribution will not occur until the end of the original restriction period of the awards.

Substantially all restricted stock and restricted stock unit awards are expected to vest.

The total fair value of restricted stock and restricted stock units vesting for the years ended December 31 was:

	2	2016				2014
PPL	\$	30	\$	28	\$	11
PPL Electric		3		4		2
LKE		5		4		_

Powered by Morningstar Document Researce except to the extent such damages or losses cannot be limited or excluded by applicable law. Past linancial performance is no guarantee of future resulte

"erformance Units

rformance units are intended to encourage and reward future corporate performance. Performance units represent a target number of shares (Target Award) of PPL's common stock that the recipient would receive upon PPL's attainment of the applicable performance goal. Performance is determined based on total shareowner return during a three-year performance period. At the end of the period, payout is determined by comparing PPL's performance to the total shareowner return of the companies included in the Philadelphia Stock Exchange Utility Index. Awards are payable on a graduated basis based on thresholds that measure PPL's performance relative to peers that comprise the applicable index on which each years' awards are measured. Awards can be paid up to 200% of the Target Award or forfeited with no payout if performance is below a minimum established performance threshold. Dividends payable during the performance period based on the determination of the CGNC of whether the performance goals have been achieved. Under the plan provisions, performance units are subject to forfeiture upon termination of employment except for retirement, disability or death of an employee. For performance units granted prior to 2014, the performance units are eligible for pro-rata vesting at the end of the performance period for retirement, disability or death of an employee.

Beginning in 2014, the fair value of performance units granted to retirement-eligible employees is recognized as compensation expense on a straight-line basis over a one-year period, the minimum vesting period required for an employee to be entitled to payout of the awards with no proration. For employees who are not retirement-eligible, compensation expense is recognized over the shorter of the three-year performance period or the period until the employee is retirement-eligible, with a minimum vesting and recognition period of one-year. If an employee retires before the one-year vesting period, the performance units granted in 2013 and prior years was recognized as compensation expense on a straight-line basis over the three-year performance period. Performance units vest on a pro rata basis, in certain situations, as defined by each of the Plans.

The fair value of each performance unit granted was estimated using a Monte Carlo pricing model that considers stock beta, a risk-free interest rate, expected stock volatility and expected life. The stock beta was calculated comparing the risk of the individual securities to the average risk of the companies in the index group. The risk-free interest rate reflects the yield on a U.S. Treasury bond commensurate with the expected life of the performance unit. Volatility over the expected term of the performance unit is calculated using daily stock price observations for PPL and all companies in the index group and is evaluated with consideration given to prior periods that may need to be excluded based on events not likely to recur that had impacted PPL and the companies in the index group. PPL uses a mix of historic and implied volatility to value awards.

The weighted-average assumptions used in the model were:

	2016	2015	2014
Expected stock volatility	19.60%	15.90%	15.80%
Expected life	3 years	3 years	3 years

he weighted-average grant date fair value of performance units granted was:

	2016	2015	2014
PPL	\$ 35.74	\$ 36.76	\$ 34.55
PPL Electric	35.68	37.93	34.43
LKE	35.28	37.10	34.12

Performance unit activity for 2016 was:

<u>PPL</u>	Performance Units	Weighted- Average Grant Date Fair Value Per Share
Nonvested, beginning of period	993,540	\$ 33.09
Granted	471,401	35.74
Vested		
Forfeited	(375,668)	31.96
Forrelled	(18,737)	33.22
Nonvested, end of period (a)	1,070,536	34.65

180

The information contained herein may not be copied, adapted or distributed and is not warranted to be accurate, complete or timely. The user assumes all risks for any damages or losses arising from any use of this information, except to the extent such damages or losses cannot be limited or excluded by applicable law. Past financial performance is no quarantee of limited performance is no quarantee of limited performance.

	Performance Units	Aver Date	eighted- rage Grant Fair Value er Share
PPL Electric			
Nonvested, beginning of period	67,671	\$	33.05
Granted		3	
Vested	35,694		35.68
Forfeited	(23,880)		31.89
Nonvested, end of period	(2,759) 76,726		31.74 34.68
LKE			
Nonvested, beginning of period	193,164	\$	32.96
Transfer between registrants	(4,432)	φ	35.07
Granted			
Vested	84,298		35.28
Forfeited	(70,048)		31.74
Nonvested, end of period	(11,381)		33.61
Honvested, end of period	191,601		34.34

(a) Excludes 230,196 performance units for which the service vesting requirement was waived for former PPL Energy Supply employees as a result of the spinoff, but for which the ultimate number of shares to be distributed will depend on the actual attainment of the performance goals at the end of the specified performance periods.

The total fair value of performance units vesting for the year ended December 31, 2016, 2015 and 2014 was \$12 million, \$6 million and \$5 million for PPL and insignificant for PPL Electric and LKE.

Stock Options

PL's CGNC eliminated the use of stock options and changed its long-term incentive mix to 60% performance units and 40% performance-contingent stricted stock units, resulting in 100% performance-based long-term incentive mix for equity awards granted beginning in January 2014.

Under the Plans, stock options had been granted with an option exercise price per share not less than the fair value of PPL's common stock on the date of grant. Options outstanding at December 31, 2016, are fully vested. All options expire no later than ten years from the grant date. The options become exercisable immediately in certain situations, as defined by each of the Plans.

Stock option activity for 2016 was:

PPL Outstanding at beginning of period Exercised Outstanding and exercisable at end of period PPL Electric	Number of Options	Weighted Average Exercise Price Per Share	Weighted- Average Remaining Contractual Term (years)	Aggregate Total Intrinsic Value
	6,385,149	\$ 28.54		
Exercised	(1,903,989)	27.51		
Outstanding and exercisable at end of period	4,481,160	28.98	4.4	\$ 29
PPL Electric				
Outstanding at beginning of period	313,433	\$ 27.79		
Exercised	(72,494)	28.84		
Outstanding and exercisable at end of period	240,939	27.48	4.5	\$ 2
LKE				
Outstanding at beginning of period	425,656	\$ 26.08		
Exercised	(363,760)	26.12		
Outstanding and exercisable at end of period	61,896	25.81	5.5	\$ 1

Source: PPL CORP, 10-K, February 17, 2017

Powered by Morningstar * Document Research SM

The information contained herein may not be copied, adapted or distributed and is not warranted to be accurate, complete or timely. The user assumes all risks for any damages or losses arising from any use of this information, except to the extent such damages or losses cannot be limited or excluded by applicable law. Past financial performance is no quarantee of future resulte

">r 2016, 2015 and 2014, PPL received \$52 million, \$97 million and \$67 million in cash from stock options exercised. The related income tax benefits alized were not significant.

The total intrinsic value of stock options exercised for 2016, 2015 and 2014 were \$18 million, \$21 million and \$13 million.

Compensation Expense

Compensation expense for restricted stock, restricted stock units, performance units and stock options accounted for as equity awards, which for PPL Electric and LKE includes an allocation of PPL Services' expense, was:

PPL	2016		2015	2014
	\$	27	\$ 33	\$ 30
PPL Electric		16	14	12
LKE		7	8	8

See Note 8 for details of the costs recognized in discontinued operations related to the accelerated vesting of awards for former PPL Energy Supply employees.

The income tax benefit related to above compensation expense was as follows:

201	2016		2015	2014		
PPL	\$	2 5	5 14	\$	12	
PPL Electric		7	6		5	
LKE		3	3		3	

At December 31, 2016, unrecognized compensation expense related to nonvested restricted stock, restricted stock units, and performance units was:

	Unrecognized Compensation Expense		Weighted- Average Period for Recognition
npL	S	8	1.8
PL Electric		1	1.8
LKE		1	1.6

11. Retirement and Postemployment Benefits

(All Registrants)

Defined Benefits

The majority of PPL's subsidiaries domestic employees are eligible for pension benefits under non-contributory defined benefit pension plans with benefits based on length of service and final average pay, as defined by the plans. Effective January 1, 2012, PPL's primary defined benefit pension plan was closed to all newly hired salaried employees. Effective July 1, 2014, PPL's primary defined benefit pension plan was closed to all newly hired bargaining unit employees. Newly hired employees are eligible to participate in the PPL Retirement Savings Plan, a 401(k) savings plan with enhanced employer contributions.

The defined benefit pension plans of LKE and its subsidiaries were closed to new salaried and bargaining unit employees hired after December 31, 2005. Employees hired after December 31, 2005 receive additional company contributions above the standard matching contributions to their savings plans.

Effective April 1, 2010, the principal defined benefit pension plan applicable to WPD (South West) and WPD (South Wales) was closed to most new employees, except for those meeting specific grandfathered participation rights. WPD Midlands' defined benefit plan had been closed to new members, except for those meeting specific grandfathered participation rights, prior to acquisition. New employees not eligible to participate in the plans are offered benefits under a defined contribution plan.

182

Powered by Morningstar[®] Document Research[™]

The information contained herein may not be copied, adapted or distributed and is not warranted to be accurate, complete or timely. The user assumes all risks for any damages or losses arising from any use of this information, except to the extent such damages or losses cannot be limited or excluded by applicable law. Past financial performance is no nurrante of titium canife

"L and certain of its subsidiaries also provide supplemental retirement benefits to executives and other key management employees through unfunded inqualified retirement plans.

The majority of employees of PPL's domestic subsidiaries are eligible for certain health care and life insurance benefits upon retirement through contributory plans. Effective January 1, 2014, the PPL Postretirement Medical Plan was closed to all newly hired salaried employees. Effective July 1, 2014, the PPL Postretirement Medical Plan was closed to all newly hired bargaining unit employees. Postretirement health benefits may be paid from 401(h) accounts established as part of the PPL Retirement Plan and the LG&E and KU Retirement Plan within the PPL Services Corporation Master Trust, funded VEBA trusts and company funds. WPD does not sponsor any postretirement benefit plans other than pensions.

(PPL)

The following table provides the components of net periodic defined benefit costs for PPL's domestic (U.S.) and WPD's (U.K.) pension and other postretirement benefit plans for the years ended December 31.

						Pensior	n Ben	efits										
	U.S. U.K.									•	Other Postretirement Benefits							
		2016		2015		2014		2016		2015		2014	_	2016		2015		2014
Net periodic defined benefit costs (credits):																		2014
Service cost	\$	66	\$	96	\$	97	\$	69	S	79	S	71	S	7	\$	11	S	12
Interest cost		174		194		224		235		314		354	4	26	Ψ	26	9	31
Expected return on plan assets		(228)		(258)		(287)		(504)		(523)		(521)		(22)		(26)		(26)
Amortization of:								()		(020)		(521)		(22)		(20)		(20)
Prior service cost (credit)		8		7		20		_		_								
Actuarial (gain) loss		50		84		28		138		158		132				1		-
Net periodic defined benefit costs (credits) prior to settlements and termination benefits		70		123		82		(62)	-		_		-				-	1
Settlements		3		125		02		(62)		28		36		12		12		18
Termination benefits		5				12												_
Net periodic defined benefit costs redits)	s	73	\$	123	\$	95	5	(62)	\$		s		-	-				-
	-	10	-	125	-	,,,	9	(02)	9	20	\$	36	\$	12	\$	12	\$	18
Other Changes in Plan Assets and Benefit Obligations Recognized in OCI and Regulatory Assets/Liabilities - Gross:																		
Divestiture (a)	\$	_	\$	(353)	\$	_	\$		\$	_	\$	_	\$	_	\$	(6)	\$	
Settlement		(3)						_		_	-		÷		Ŷ	(0)	Φ	
Net (gain) loss		253		63		574		7		508		354		9		(9)		22
Prior service cost (credit)		15		18		(8)		_						_		(3)		7
Amortization of:																		,
Prior service (cost) credit		(8)		(7)		(20)						_		(1)		(1)		
Actuarial gain (loss)		(50)		(85)		(28)		(138)		(158)		(132)		(1)		(1)		(1)
Total recognized in OCI and regulatory assets/liabilities (b)	_	207	_	(364)	_	518	_	(131)		350	_	222		7	_	(16)		28
Total recognized in net periodic defined benefit costs, OCI and regulatory assets/liabilities (b)	\$	280	\$	(241)	\$	613	\$	(193)	\$	378	\$	258	\$	19	\$	(4)	\$	46

As a result of the spinoff of PPL Energy Supply, amounts in AOCI were allocated to certain former active and inactive employees of PPL Energy Supply and included in the (a) distribution. See Note 8 for additional details.

(b) WPD is not subject to accounting for the effects of certain types of regulation as prescribed by GAAP. As a result, WPD does not record regulatory assets/liabilities.

The information contained herein may not be copied, adapted or distributed and is not warranted to be accurate, complete or timely. The user assumes all risks for any damages or losses arising from any use of this information, except to the extent such damages or losses cannot be limited or excluded by applicable law. Past financial performance is no guarantee of future results.

" or PPL's U.S. pension benefits and for other postretirement benefits, the amounts recognized in OCI and regulatory assets/liabilities for the years ended cember 31 were as follows:

	 U.S. Pension Benefits								Other Postretirement Benefits								
	 2016	_	2015		2014		2016		2015		2014						
OCI	\$ 236	\$	(269)	\$	319	\$	7	\$	12	S	7						
Regulatory assets/liabilities	(29)		(95)		199				(28)	•	21						
Total recognized in OCI and regulatory assets/liabilities	\$ 207	\$	(364)	\$	518	\$	7	\$	(16)	\$	21						

The estimated amounts to be amortized from AOCI and regulatory assets/liabilities into net periodic defined benefit costs in 2017 are as follows:

		Pension Benefits				
	U.S	j.		U.K.		
Prior service cost (credit)	S	9	S	_		
Actuarial (gain) loss		67		141		
Total	\$	76	\$	141		
Amortization from Balance Sheet:						
AOCI	\$	18	e	1.4.1		
Regulatory assets/liabilities	3		Э	141		
Total		58	-	-		
Total	\$	76	\$	141		

(LKE)

The following table provides the components of net periodic defined benefit costs for LKE's pension and other postretirement benefit plans for the years ended December 31.

			Per	nsion Benefits		Other Postretirement Benefits							
	2	016		2015	2014	20	16		2015		2014		
let periodic defined benefit costs (credits):													
Service cost	\$	23	\$	26	\$ 21	\$	5	S	5	S	4		
Interest cost		71		68	66		9	-	9	9	9		
Expected return on plan assets		(91)		(88)	(82)		(6)		(6)		(4)		
Amortization of:					()		(0)		(0)		(4)		
Prior service cost		8		7	5		3		3		2		
Actuarial (gain) loss (a)		21		37	12		(1)		5		2 (1)		
Net periodic defined benefit costs	\$	32	\$	50	\$ 22	\$	10	\$	11	\$	10		
Other Changes in Plan Assets and Benefit Obligations Recognized in OCI and Regulatory Assets/Liabilities - Gross:													
Net (gain) loss	\$	119	\$	20	\$ 162	\$	6	S	(15)	s	26		
Prior service cost		_		19	23		_		(6		
Amortization of:											0		
Prior service credit		(8)		(7)	(5)		(3)		(3)		(2)		
Actuarial gain (loss)		(21)		(37)	(12)		1		(5)		(2)		
Total recognized in OCI and regulatory assets/liabilities		90		(5)	168		4		(18)	_	31		
Total recognized in net periodic defined benefit costs, OCI and regulatory assets/liabilities	\$	122	6										
	3	122	\$	45	\$ 190	\$	14	\$	(7)	\$	41		

As a result of the 2014 Kentucky rate case settlement that became effective July 1, 2015, the difference between actuarial (gain)/loss calculated in accordance with LKE's pension (a) accounting policy and actuarial (gain)/loss calculated using a 15 year amortization period was \$6 million in 2016 and \$9 million in 2015.

Source: PPL CORP, 10-K, February 17, 2017

Provered by Morningstar[®] Document Researce Prevered by Morningstar[®] Document Researce except to the extent such damages or losses cannot be limited or excluded by applicable law Past financial performance is no supported of future results.

For LKE's pension and other postretirement benefits, the amounts recognized in OCI and regulatory assets/liabilities for the years ended December 31 were as llows:

		Pension Benefits								Other Postretirement Benefits							
	2	016		2015		2014		2016		2015		2014					
OCI	\$	42	\$	4	\$	84	s	2	\$	(2)	\$	0					
Regulatory assets/liabilities		48		(9)		84		2	÷	(16)	φ	22					
Total recognized in OCI and regulatory assets/liabilities	\$	90	\$	(5)	\$	168	\$	4	\$	(18)	\$	31					

The estimated amounts to be amortized from AOCI and regulatory assets/liabilities into net periodic defined benefit costs for LKE in 2017 are as follows.

	Pensio Benefit		Post	Other retirement Benefits
Prior service cost	S	8	S	1
Actuarial Loss		30	*	
Total	\$	38	\$	1
Amortization from Balance Sheet:				
AOCI	2	5	s	
Regulatory assets/liabilities	9		\$	_
Total		33	_	1
	\$	38	\$	1

(LG&E)

The following table provides the components of net periodic defined benefit costs for LG&E's pension benefit plan for the years ended December 31.

	Pension Benefits					
	2	016	1	2015		2014
et periodic defined benefit costs (credits):						
_prvice cost	\$	1	\$	1	\$	1
Interest cost		15		14		15
Expected return on plan assets		(21)		(20)		(19)
Amortization of:		()		(20)		(1)
Prior service cost		4		3		2
Actuarial loss (a)		7		11		6
Net periodic defined benefit costs	\$	6	\$	9	\$	5
Other Changes in Plan Assets and Benefit Obligations Recognized in Regulatory Assets - Gross:						
Net loss	S	22	S	8	S	14
Prior service cost			9	10	9	9
Amortization of:				10		9
Prior service credit		(4)		(3)		(2)
Actuarial gain		(7)		(11)		(2)
Total recognized in regulatory assets/liabilities		11		4		(6)
Total recognized in net periodic defined benefit costs and regulatory assets	s	17	s	13	e	20

As a result of the 2014 Kentucky rate case settlement that became effective July 1, 2015, the difference between actuarial (gain)/loss calculated in accordance with LG&E's (a) pension accounting policy and actuarial (gain)/loss calculated using a 15 year amortization period was \$5 million in 2016 and \$3 million in 2015.

Source: PPL CORP, 10-K, February 17, 2017

Powered by Morningstar " Document Research

The estimated amounts to be amortized from regulatory assets into net periodic defined benefit costs for LG&E in 2017 are as follows.

В	enefits
\$	4
	9
\$	13
	s s

(All Registrants)

The following net periodic defined benefit costs (credits) were charged to operating expense or regulatory assets, excluding amounts charged to construction and other non-expense accounts. The U.K. pension benefits apply to PPL only.

						Pension	Bene	efits										
		U.S.						U.K.					Other Postretirement Benefits					
	2	016	2	2015		2014		2016		2015		2014	_	2016		2015		2014
PPL	\$	53	\$	71	\$	45	\$	(95)	\$	(21)	S	(9)	\$	7	\$	8	\$	10
PPL Electric (a)		10		15		12				()			4	1	Ψ	0	9	10
LKE (b)		24		37		17								6		8		2
LG&E (b)		8		12		5								2		0		/
KU (a) (b)		5		9		3								2		4		4

PPL Electric and KU do not directly sponsor any defined benefit plans. PPL Electric and KU were allocated these costs of defined benefit plans sponsored by PPL Services (for (a) PPL Electric) and by LKE (for KU), based on their participation in those plans, which management believes are reasonable. (b)

As a result of the 2014 Kentucky rate case settlement that became effective July 1, 2015, the difference between net periodic defined benefit costs calculated in accordance with LKE's, LG&E's and KU's pension accounting policy and the net periodic defined benefit costs calculated using a 15 year amortization period for gains and losses is recorded as a regulatory asset. Of the costs charged to operating expense or regulatory assets, excluding amounts charged to construction and other non-expense accounts, \$3 million for LG&E and \$2 million for KU were recorded as regulatory assets in 2016 and \$4 million for LG&E and \$1 million for KU were recorded as regulatory assets in 2015.

In the table above, LG&E amounts include costs for the specific plans it sponsors and the following allocated costs of defined benefit plans sponsored by LKE, based on its participation in those plans, which management believes are reasonable:

		Pension Benefits								Other Postretirement Benefits								
	20	16		2015		2014		20	16		2015			2014				
LG&E Non-Union Only	\$	4	\$	5	\$	2	2	\$	3	\$		4	\$		4			

(PPL, LKE and LG&E)

PPL, LKE and LG&E adopted the new mortality tables issued by the Society of Actuaries in October 2014 (RP-2014 base tables) for all U.S. defined benefit pension and other postretirement benefit plans. In addition, PPL, LKE and LG&E updated the basis for estimating projected mortality improvements and selected the IRS BB-2D two-dimensional improvement scale on a generational basis for all U.S. defined benefit pension and other postretirement benefit plans. These new mortality assumptions reflect the recognition of both improved life expectancies and the expectation of continuing improvements in life expectancies.

186

Powered by Morningstar® Document Research®

"he following weighted-average assumptions were used in the valuation of the benefit obligations at December 31. The U.K. pension benefits apply to PPL ıly.

	U.S.		U.K.		Other Postretirement Benefits		
	2016	2015	2016	2015	2016	2015	
PPL							
Discount rate	4.21%	4.59%	2.87%	3.68%	4.11%	4.48%	
Rate of compensation increase	3.95%	3.93%	3.50%	4.00%	3.92%	3.91%	
LKE							
Discount rate	4.19%	4.56%			4.12%	4.49%	
Rate of compensation increase	3.50%	3.50%			3.50%	3.50%	
LG&E							
Discount rate	4.13%	4.49%					

The following weighted-average assumptions were used to determine the net periodic defined benefit costs for the years ended December 31. The U.K. pension benefits apply to PPL only.

		U.S.			U.K.		Other Postretirement Benefits				
	2016	2015	2014	2016	2015	2014	2016	2015	2014		
PPL											
Discount rate service cost (b)	4.59%	4.25%	5.12%	3.90%	3.85%	4.41%	4.48%	4.09%	4.91%		
Discount rate interest cost (b)	4.59%	4.25%	5.12%	3.14%	3.85%	4.41%	4.48%	4.09%	4.91%		
Rate of compensation increase	3.93%	3.91%	3.97%	4.00%	4.00%	4.00%	3.91%	3.86%	3.96%		
Expected return on plan assets (a)	7.00%	7.00%	7.00%	7.20%	7.19%	7.19%	6.11%	6.06%	5.96%		
LKE											
Discount rate	4.56%	4.25%	5.18%				4.49%	4.06%	4.91%		
Rate of compensation increase	3.50%	3.50%	4.00%				3.50%	3.50%	4.00%		
Expected return on plan assets (a)	7.00%	7.00%	7.00%				6.82%	6.82%	6.75%		
LG&E											
Discount rate	4.49%	4.20%	5.13%								
Expected return on plan assets (a)	7.00%	7.00%	7.00%								

The expected long-term rates of return for pension and other postretirement benefits are based on management's projections using a best-estimate of expected returns, volatilities and correlations for each asset class. Each plan's specific current and expected asset allocations are also considered in developing a reasonable return assumption. As of January 1, 2016, WPD began using individual spot rates from the yield curve used to discount the benefit obligation to measure service cost and interest cost. PPL's U.S. (a)

(b) plans use a single discount rate derived from an individual bond matching model to measure the benefit obligation, service cost and interest cost. See Note 1 for additional details.

(PPL and LKE)

The following table provides the assumed health care cost trend rates for the years ended December 31:

	2016	2015	2014
PPL and LKE			
Health care cost trend rate assumed for next year			
- obligations	7.0%	6.8%	7.2%
- cost	6.8%	7.2%	7.6%
Rate to which the cost trend rate is assumed to decline (the ultimate trend rate)			
- obligations	5.0%	5.0%	5.0%
- cost	5.0%	5.0%	5.0%
Year that the rate reaches the ultimate trend rate			
- obligations	2022	2020	2020
- cost	2020	2020	2020

Source: PPL CORP, 10-K, February 17, 2017

Powered by Morningstar ^{er} Document Researchsm


one percentage point change in the assumed health care costs trend rate assumption would have had the following effects on the other postretirement nefit plans in 2016:

		One Percentage Point							
Effect on accumulated materian and have the contract of the	Incre	ise	D	Decrease					
Effect on accumulated postretirement benefit obligation									
PPL	S	5	s	(5)					
LKE		5	Ψ	(5)					
		4		(4)					
(PPL)									

The funded status of PPL's plans at December 31 was as follows:

				Pensio	n Ber	nefits						
			U.S.			U.K.		-	Other Postre	tireme	ent Benefits	
_		2016		2015		2016		2015		2016		2015
Change in Benefit Obligation												
Benefit Obligation, beginning of period	\$	3,863	\$	5,399	\$	8,404	\$	8,523	\$	596	\$	716
Service cost		66		96		69		79		7		11
Interest cost		174		194		235		314		26		26
Participant contributions		-				14		15		14		13
Plan amendments		14		19		-		_		_		_
Actuarial (gain) loss		214		(193)		484		200		11		(37)
Divestiture (a)		-		(1,416)		_		_		_		(76)
Settlements		(9)		_		_		_				(70)
Gross benefits paid		(243)		(236)		(357)		(391)		(64)		(58)
Federal subsidy				_				(571)		(04)		
Currency conversion		_		_		(1,466)		(336)		I		1
enefit Obligation, end of period	-	4,079		3,863		7,383		8,404	·	591		-
				5,005		7,585		8,404		591		596
Change in Plan Assets												
Plan assets at fair value, beginning of period		3,227		4,462		7 625		7 724				
Actual return on plan assets		189		4,402		7,625		7,734		379		484
Employer contributions		79		158		979		205		25		(2)
Participant contributions		19		158		330		366		19		17
Divestiture (a)				(1.150)		14		15		14		13
Settlements		(0)		(1,159)		—		-		-		(80)
Gross benefits paid		(9)		(22.0)				_		_		-
Currency conversion		(243)		(236)		(357)		(391)		(59)		(53)
Plan assets at fair value, end of period	-					(1,380)		(304)			_	
rian assets at fair value, end of period		3,243		3,227	_	7,211		7,625		378	_	379
Funded Status, end of period	\$	(836)	\$	(636)	\$	(172)	\$	(779)	\$	(213)	\$	(217)
Amounts recognized in the Balance Sheets consi of:	ist											
Noncurrent asset	\$	_	\$		\$	10	\$		\$	2	\$	2
Current liability		(17)		(10)		_	÷	_	9	(3)	Ģ	
Noncurrent liability		(819)		(626)		(182)		(779)		(212)		(3)
Net amount recognized, end of period	\$	(836)	\$	(636)	\$	(172)	\$	(779)	\$	(212)	\$	(216)
Amounts recognized in AOCI and regulatory assets/liabilities (pre-tax) consist of:								1000				
Prior service cost (credit)	\$	59	\$	53	\$		\$	_	\$		¢	
let actuarial (gain) loss		1,178		977	9	2,553	ę	2,684	Э	45	\$	1
Fotal (b)	\$	1,237	\$	1,030	\$	2,553	\$	2,684	\$	45	\$	37
		,	-	1,050	-		9	2,004	\$	43		38
Total accumulated benefit obligation for defined benefit pension plans	\$	3,807	\$	3,590	\$	6,780	\$	7,747				

Source: PPL CORP, 10-K, February 17, 2017
Powered by Morningstar[®] Document Research^{®M}
The information contained herein may not be copied, adapted or distributed and is not warranted to be accurate, complete or timely. The user assumes all risks for any damages or losses arising from any use of this information,
except to the extent such damages or losses cannot be limited or excluded by applicable law. Past financial performance is no guarantee of future results.



- As a result of the spinoff of PPL Energy Supply, obligations and assets attributable to certain former active and inactive employees of PPL Energy Supply were transferred to (.) Talen Energy plans.)
 - WPD is not subject to accounting for the effects of certain types of regulation as prescribed by GAAP and as a result, does not record regulatory assets/liabilities.

For PPL's U.S. pension and other postretirement benefit plans, the amounts recognized in AOCI and regulatory assets/liabilities at December 31 were as follows:

	U.S. Po	U.S. Pension Benefits					Other Postretirement Benefits				
	2016	201	5	201	6		2015				
AOCI	\$ 35	s s	275	\$	20	S	18				
Regulatory assets/liabilities	88)	755		25		20				
Total	\$ 1,23	\$	1,030	\$	45	\$	38				

The following tables provide information on pension plans where the projected benefit obligation (PBO) or accumulated benefit obligation (ABO) exceed the fair value of plan assets:

		U.S. PBO in excess of plan assets			U.K. PBO in excess of plan assets			
	PBO in							
	2016		2015		2016		2015	
Projected benefit obligation	\$ 4,0	79 \$	3,863	\$	3,403	\$	8,404	
Fair value of plan assets	3,2	43	3,227		3,221		7,625	

		U.S.			U.K.				
	ABO	ABO in excess of plan assets				ABO in excess of plan assets			
	2016			2015		2016		2015	
Accumulated benefit obligation	\$	3,807	\$	3,590	\$	657	\$	3,532	
Fair value of plan assets	3	3,243		3,227		643		3,287	

(LKE)

he funded status of LKE's plans at December 31 was as follows:

	Pension	Other Postretirement Benefits			
Change in Benefit Obligation	2016	2015	2016	2015	
Benefit Obligation, beginning of period	\$ 1,588	\$ 1,608	\$ 216	\$ 234	
Service cost	23	26	5	5 234	
Interest cost	71	68	9	9	
Participant contributions		00	7	9	
Plan amendments (a)		19	1	/	
Actuarial (gain) loss	96	(74)	4	(22)	
Gross benefits paid (a)	(109)	(59)	(21)	(22)	
Federal subsidy	(105)	(3)	(21)	(18)	
Benefit Obligation, end of period	1,669	1,588	220	216	
Change in Plan Assets					
Plan assets at fair value, beginning of period	1,289	1,301	88	82	
Actual return on plan assets	69	(7)	4	82	
Employer contributions	66	54	20	17	
Participant contributions	_		7	7	
Gross benefits paid	(109)	(59)	(21)	(18)	
Plan assets at fair value, end of period	1,315	1,289	98	88	
Funded Status, end of period	\$ (354)	\$ (299)	\$ (122)	\$ (128)	

Source: PPL CORP, 10-K, February 17, 2017

	Pension Benefits				Other Postretirement Benefits			
	2016		2015		2016			2015
Amounts recognized in the Balance Sheets consist of:								
Noncurrent asset	S	_	s	_	\$	2	\$	2
Current liability		(4)		(3)	9	(3)	J	2
Noncurrent liability		(350)		(296)		(121)		(3)
Net amount recognized, end of period	\$	(354)	\$	(299)	\$	(121)	\$	(127) (128)
Amounts recognized in AOCI and regulatory assets/liabilities (pre-tax) consist of:								
Prior service cost	s	45	s	54	S	6	s	9
Net actuarial (gain) loss		436	÷	338	Ŷ	(13)	¢	
Total	\$	481	\$	392	\$	(13)	\$	(19)
					-			
Total accumulated benefit obligation for defined benefit pension plans	\$	1,531	\$	1,452				

The pension plans were amended in December 2015 to allow active participants and terminated vested participants who had not previously elected a form of payment of their (a) benefit to elect to receive their accrued pension benefit as a one-time lump-sum payment effective January 1, 2016. The projected benefit obligation at December 31, 2015 increased by \$19 million as a result of the amendment. Gross benefits paid by the plans include \$53 million of lump-sum cash payments made to participants during 2016 in connection with these offerings.

The amounts recognized in AOCI and regulatory assets/liabilities at December 31 were as follows:

		Pension Benefits					Other Postretirement Benefits			
	2016	i	2	2015		2016		2015		
AOCI	\$	111	\$	70	\$	8	\$	7		
gulatory assets/liabilities		370		322		(15)		(17)		
ətal	\$	481	\$	392	\$	(7)	\$	(10)		

The following tables provide information on pension plans where the projected benefit obligation (PBO) or accumulated benefit obligations (ABO) exceed the fair value of plan assets:

	PBO in e	PBO in excess of plan assets			
	2016	2015			
Projected benefit obligation	\$ 1,6	59 \$ 1,588			
Fair value of plan assets	1,3				
	ABO in e	cess of plan assets			
	2016	2015			
Accumulated benefit obligation	\$ 1,5	\$1 \$ 1,452			
Fair value of plan assets	1,3	1,289			

(LG&E)

The funded status of LG&E's plan at December 31, was as follows:

	Pensi	n Benefits			
Change in Benefit Obligation	2016	2015			
Benefit Obligation, beginning of period	\$ 326	\$ 331			
Service cost	1	1			
Interest cost	15	14			
Plan amendments (a)		10			
Actuarial (gain) loss	15				
Gross benefits paid (a)	(28	()			
nefit Obligation, end of period	329	326			

Source: PPL CORP, 10-K, February 17, 2017

Powered by Morningstar * Document Research

		Pension	n Benefit	s
	20	016		2015
Change in Plan Assets				
Plan assets at fair value, beginning of period		297		301
Actual return on plan assets		14		(2)
Employer contributions		35		13
Gross benefits paid		(28)		
Plan assets at fair value, end of period		318	-	(15)
				1 1 1 1 1 1 1 1 1 1 1 1 1 1 1 1 1 1 1
Funded Status, end of period	S	(11)	\$	(29)
Amounts recognized in the Balance Sheets consist of:				
Noncurrent liability				
Net amount recognized, end of period	\$	(11)	\$	(29)
set unount recognized, end of period	<u>\$</u>	(11)	\$	(29)
Amounts recognized in regulatory assets (pre-tax) consist of:				
Prior service cost	S	25	\$	29
Net actuarial loss	ψ	110	3	
Total	\$	135	S	95 124
Total accumulated benefit obligation for defined benefit pension plan	\$	329	\$	326

The pension plan was amended in December 2015 to allow active participants and terminated vested participants who had not previously elected a form of payment of their (a) benefit to elect to receive their accrued pension benefit as a one-time lump-sum payment effective January 1, 2016. The projected benefit obligation at December 31, 2015 increased by \$10 million as a result of the amendment. Gross benefits paid by the plan include \$14 million of lump-sum cash payments made to the participants during 2016 in connection with this offering.

LG&E's pension plan had projected and accumulated benefit obligations in excess of plan assets at December 31, 2016 and 2015.

In addition to the plan it sponsors, LG&E is allocated a portion of the funded status and costs of certain defined benefit plans sponsored by LKE based on its participation in those plans, which management believes are reasonable. The actuarially determined obligations of current active employees and retired employees are used as a basis to allocate total plan activity, including active and retiree costs and obligations. Allocations to LG&E resulted in liabilities at December 31 as follows:

	2016		2015
Pension	\$ 4	2 \$	26
Other postretirement benefits	7	6	77

(PPL Electric)

Although PPL Electric does not directly sponsor any defined benefit plans, it is allocated a portion of the funded status and costs of plans sponsored by PPL Services based on its participation in those plans, which management believes are reasonable. As a result of the spinoff of PPL Energy Supply in 2015, pension and other postretirement plans were remeasured resulting in adjustments to PPL Electric's allocated balances of \$56 million, reflected as a non-cash contribution on the Statement of Equity. The actuarially determined obligations of current active employees and retirees are used as a basis to allocate total plan activity, including active and retiree costs and obligations. Allocations to PPL Electric resulted in liabilities at December 31 as follows:

	2016	2015
Pension	\$ 28	\$1 \$ 183
Other postretirement benefits		67

(KU)

Although KU does not directly sponsor any defined benefit plans, it is allocated a portion of the funded status and costs of plans sponsored by LKE based on its participation in those plans, which management believes are reasonable. The actuarially determined obligations of current active employees and retired employees of KU are used as a basis to allocate total plan activity, including active and retiree costs and obligations. Allocations to KU resulted in liabilities at December 31 as follows.

Source: PPL CORP, 10-K, February 17, 2017

Powered by Morningstar® Document Research

The information contained herein may not be copied, adapted or distributed and is not warranted to be accurate, complete or timely. The user assumes all risks for any damages or losses arising from any use of this information, except to the extent such damages or losses cannot be limited or excluded by applicable law. Past financial performance is no guarantee of future resulte

but a second	2016	2015		
insion	\$ 62	\$ 46		
Other postretirement benefits	40	12		

Plan Assets - U.S. Pension Plans

(PPL, LKE and LG&E)

PPL's primary legacy pension plan and the pension plans sponsored by LKE are invested in the PPL Services Corporation Master Trust (the Master Trust) that also includes 401(h) accounts that are restricted for certain other postretirement benefit obligations of PPL and LKE. The investment strategy for the Master Trust is to achieve a risk-adjusted return on a mix of assets that, in combination with PPL's funding policy, will ensure that sufficient assets are available to provide long-term growth and liquidity for benefit payments, while also managing the duration of the assets to complement the duration of the liabilities. The Master Trust benefits from a wide diversification of asset types, investment fund strategies and external investment fund managers, and therefore has no significant concentration of risk.

The investment policy of the Master Trust outlines investment objectives and defines the responsibilities of the EBPB, external investment managers, investment advisor and trustee and custodian. The investment policy is reviewed annually by PPL's Board of Directors.

The EBPB created a risk management framework around the trust assets and pension liabilities. This framework considers the trust assets as being composed of three sub-portfolios: growth, immunizing and liquidity portfolios. The growth portfolio is comprised of investments that generate a return at a reasonable risk, including equity securities, certain debt securities and alternative investments. The immunizing portfolio consists of debt securities, generally with long durations, and derivative positions. The immunizing portfolio is designed to offset a portion of the change in the pension liabilities due to changes in interest rates. The liquidity portfolio consists primarily of cash and cash equivalents.

Target allocation ranges have been developed for each portfolio on a plan basis based on input from external consultants with a goal of limiting funded status volatility. The EBPB monitors the investments in each portfolio on a plan basis, and seeks to obtain a target portfolio that emphasizes reduction of risk of loss from market volatility. In pursuing that goal, the EBPB establishes revised guidelines from time to time. EBPB investment guidelines as of the end of 2016 are presented below.

The asset allocation for the trust and the target allocation by portfolio at December 31 are as follows:

	Percentage of t	Percentage of trust assets				
	2016 (a)	2015	Target Asset Allocation (a)			
Growth Portfolio	52%	51%	50%			
Equity securities	30%	25%				
Debt securities (b)	12%	13%				
Alternative investments	10%	13%				
Immunizing Portfolio	46%	47%	48%			
Debt securities (b)	43%	42%	4070			
Derivatives	3%	5%				
Liquidity Portfolio	2%	2%	2%			
Total	100%	100%	100%			

(a) Allocations exclude consideration of a group annuity contract held by the LG&E and KU Retirement Plan.

(b) Includes commingled debt funds, which PPL treats as debt securities for asset allocation purposes.

(LKE)

LKE has pension plans, including LG&E's plan, whose assets are invested solely in the Master Trust, which is fully disclosed below. The fair value of these plans' assets of \$1.3 billion at December 31, 2016 and 2015 represents an interest of approximately 41% and 40% in the Master Trust.

192

Powered by Morningstar[®] Document ResearchSM

The information contained herein may not be copied, adapted or distributed and is not warranted to be accurate, complete or timely. The user assumes all risks for any damages or losses arising from any use of this information, except to the extent such damages or losses cannot be limited or excluded by annlicable law. Past financial neformance is no quarantee of future securities.

" G&E)

3&E has a pension plan whose assets are invested solely in the Master Trust, which is fully disclosed below. The fair value of this plan's assets of \$318 million and \$297 million at December 31, 2016 and 2015 represents an interest of approximately 10% and 9% in the Master Trust.

(PPL, LKE and LG&E)

The fair value of net assets in the Master Trust by asset class and level within the fair value hierarchy was:

				Decemb	er 31, 1	2016						Decemb	er 31.	, 2015		
				Fair Va	lue M	easurem	ents Usi	ng				Fair Va	alue N	leasuren	nents L	sing
		Total	L	evel 1	L	evel 2	Lev	vel 3	1	otal	1	Level 1	I	evel 2	L	evel 3
PPL Services Corporation Master Trust																
Cash and cash equivalents	\$	181	\$	181	\$	_	\$	_	\$	225	\$	225	\$		\$	-
Equity securities:																
U.S. Equity		152		152		-		_		172		172		_		1750
U.S. Equity fund measured at NAV (a)		272		_				_		197						
International equity fund at NAV (a)		551						_		454						
Commingled debt measured at NAV (a)		546								514						
Debt securities:										514						_
U.S. Treasury and U.S. government sponsored agency		381		381		_				501		492		9		
Corporate		850		_		837		13		747		472		737		10
Other		8				8		15		14				14		10
Alternative investments:						0				14				14		
Commodities measured at NAV (a)		_				_		_		70						
Real estate measured at NAV (a)		102				_				118						
Private equity measured at NAV (a)		80		_						81						
Hedge funds measured at NAV (a)		167		_						171				_		-
erivatives:										1/1		_		_		_
Interest rate swaps and swaptions		61		_		61				80				80		
Other		3		_		3				11				11		
Insurance contracts		27		_				27		32				11		
PPL Services Corporation Master Trust assets, at fair value		3,381	\$	714	\$	909	\$	40		3,387	S	889	s	851	\$	32 42
Receivables and payables, net (b)	-	(15)			-					(49)	-	007		0.51		42
401(h) accounts restricted for other postretirement benefit obligations		(123)								(111)						
Total PPL Services Corporation Master Trust pension assets	\$	3,243							\$	3,227						

(a) In accordance with accounting guidance certain investments that are measured at fair value using the net asset value per share (NAV), or its equivalent, practical expedient have not been classified in the fair value hierarchy. The fair value amounts presented in the table are intended to permit reconciliation of the fair value hierarchy to the amounts presented in the statement of financial position.

(b) Receivables and payables represent amounts for investments sold/purchased but not yet settled along with interest and dividends earned but not yet received.

A reconciliation of the Master Trust assets classified as Level 3 at December 31, 2016 is as follows:

	porate lebt	urance ntracts	Total
Balance at beginning of period	\$ 10	\$ 32	\$ 42
Actual return on plan assets			
Relating to assets still held at the reporting date	-	1	1
Purchases, sales and settlements	3	(6)	(3)
Balance at end of period	\$ 13	\$ 27	\$ 40

reconciliation of the Master Trust assets classified as Level 3 at December 31, 2015 is as follows:

			Т	otal
\$ 21	\$	33	S	54
			191	0.1
_		2		2
(1)		_		(1)
(10)		(3)		(13)
\$ 10	\$	32	\$	42
	(1) (10)	debt co \$ 21 \$ (1) (10)	debt contracts \$ 21 \$ 33 - 2 (1) - (10) (3) (3)	debt contracts T \$ 21 \$ 33 \$ - 2 (1) - (10) (3)

The fair value measurements of cash and cash equivalents are based on the amounts on deposit.

The market approach is used to measure fair value of equity securities. The fair value measurements of equity securities (excluding commingled funds), which are generally classified as Level 1, are based on quoted prices in active markets. These securities represent actively and passively managed investments that are managed against various equity indices and exchange traded funds (ETFs).

Investments in commingled equity and debt funds are categorized as equity securities. Investments in commingled equity funds include funds that invest in U.S. and international equity securities. Investments in commingled debt funds include funds that invest in a diversified portfolio of emerging market debt obligations, as well as funds that invest in investment grade long-duration fixed-income securities.

The fair value measurements of debt securities are generally based on evaluations that reflect observable market information, such as actual trade information for identical securities or for similar securities, adjusted for observable differences. The fair value of debt securities is generally measured using a market approach, including the use of pricing models, which incorporate observable inputs. Common inputs include benchmark yields, relevant trade data, broker/dealer bid/ask prices, benchmark securities and credit valuation adjustments. When necessary, the fair value of debt securities is measured using the income approach, which incorporates similar observable inputs as well as payment data, future predicted cash flows, collateral performance and new issue data. For the Master Trust, these securities represent investments in securities issued by U.S. Treasury and U.S. government sponsored agencies; investments securitized by residential mortgages, auto loans, credit cards and other pooled loans; investments in investment grade and non-investment grade bonds issued by U.S. companies across several industries; investments in debt securities issued by foreign governments and corporations.

Investments in commodities represent ownership interest of a commingled fund that is invested in a portfolio of exchange-traded futures and forward ontracts in commodities to obtain broad exposure to all principal groups in the global commodity markets, including energies, agriculture and metals (both recious and industrial) using proprietary commodity trading strategies. Redemptions can be made the 15th calendar day and the last calendar day of the ...onth with a specified notification period. The fund's fair value is based upon a value as calculated by the fund's administrator.

Investments in real estate represent an investment in a partnership whose purpose is to manage investments in core U.S. real estate properties diversified geographically and across major property types (e.g., office, industrial, retail, etc.). The manager is focused on properties with high occupancy rates with quality tenants. This results in a focus on high income and stable cash flows with appreciation being a secondary factor. Core real estate generally has a lower degree of leverage when compared with more speculative real estate investing strategies. The partnership has limitations on the amounts that may be redeemed based on available cash to fund redemptions. Additionally, the general partner may decline to accept redemptions when necessary to avoid adverse consequences for the partnership, including legal and tax implications, among others. The fair value of the investment is based upon a partnership unit value.

Investments in private equity represent interests in partnerships in multiple early-stage venture capital funds and private equity fund of funds that use a number of diverse investment strategies. Four of the partnerships have limited lives of 10 years, while the fifth has a life of 15 years, after which liquidating distributions will be received. Prior to the end of each partnership's life, the investment cannot be redeemed with the partnership; however, the interest may be sold to other parties, subject to the general partner's approval. The Master Trust has unfunded commitments of \$22 million that may be required during the lives of the partnerships. Fair value is based on an ownership interest in partners' capital to which a proportionate share of net assets is attributed.

Investments in hedge funds represent investments in a fund of hedge funds. Hedge funds seek a return utilizing a number of diverse investment strategies. The strategies, when combined aim to reduce volatility and risk while attempting to deliver



Source: PPL CORP, 10-K, February 17, 2017

sitive returns under most market conditions. Major investment strategies for the fund of hedge funds include long/short equity, tactical trading, event iven, and relative value. Shares may be redeemed within 45 days prior written notice. The fund is subject to short term lockups and other restrictions. The ir value for the fund has been estimated using the net asset value per share.

The fair value measurements of derivative instruments utilize various inputs that include quoted prices for similar contracts or market-corroborated inputs. In certain instances, these instruments may be valued using models, including standard option valuation models and standard industry models. These securities primarily represent investments in interest rate swaps and swaptions (the option to enter into an interest rate swap), which are valued based on the swap details, such as swap curves, notional amount, index and term of index, reset frequency, volatility and payer/receiver credit ratings.

Insurance contracts, classified as Level 3, represent an investment in an immediate participation guaranteed group annuity contract. The fair value is based on contract value, which represents cost plus interest income less distributions for benefit payments and administrative expenses.

Plan Assets - U.S. Other Postretirement Benefit Plans

The investment strategy with respect to other postretirement benefit obligations is to fund VEBA trusts and/or 401(h) accounts with voluntary contributions and to invest in a tax efficient manner. Excluding the 401(h) accounts included in the Master Trust, other postretirement benefit plans are invested in a mix of assets for long-term growth with an objective of earning returns that provide liquidity as required for benefit payments. These plans benefit from diversification of asset types, investment fund strategies and investment fund managers, and therefore, have no significant concentration of risk. Equity securities include investments in domestic large-cap commingled funds. Ownership interests in commingled funds that invest entirely in debt securities are classified as equity securities, but treated as debt securities for asset allocation and target allocation purposes. Ownership interests in money market funds are treated as cash and cash equivalents for asset allocation and target allocation for the PPL VEBA trusts, excluding LKE, and the target allocation, by asset class, at December 31 are detailed below.

	Percentage of p	olan assets	Target Asset Allocation
Asset Class	2016	2015	2016
U.S. Equity securities	48%	48%	45%
Debt securities (a)	50%	50%	50%
Cash and cash equivalents (b)	2%	2%	5%
Total	100%	100%	100%

() Includes commingled debt funds and debt securities.

LKE's other postretirement benefit plan is invested primarily in a 401(h) account, as disclosed in the PPL Services Corporation Master Trust, with insignificant amounts invested in money market funds within VEBA trusts for liquidity.

195

Powered by Morningstar® Document Research

⁽b) Includes money market funds.

"he fair value of assets in the U.S. other postretirement benefit plans by asset class and level within the fair value hierarchy was:

			Decemb	er 31,	2016					1	Decembe	er 31, 1	2015		
			Fair Va	lue M	easurem	ent Us	ing				Fair Va	lue M	easurem	ent Usi	ng
	Total	L	evel 1	L	evel 2	L	evel 3	Т	otal	Le	vel 1	L	evel 2	Le	evel 3
Money market funds	\$ 5	\$	5	\$		\$	-	\$	6	\$	6	s	_	s	
U.S. Equity securities:															
Large-cap equity fund measure at NAV (a)	123		-		_		_		129				_		-
Commingled debt fund measured at NAV (a)	114		_		_		_		109		_				
Debt securities:															
Municipalities	12				12				23				23		
Total VEBA trust assets, at fair value	 254	\$	5	\$	12	\$	_		267	\$	6	\$	23	\$	
Receivables and payables, net (b)	 1								1	_					-
401(h) account assets	123								111						
Total other postretirement benefit plan assets	\$ 378							\$	379						

(a) In accordance with accounting guidance certain investments that are measured at fair value using the net asset value per share (NAV), or its equivalent, practical expedient have not been classified in the fair value hierarchy. The fair value amounts presented in the table are intended to permit reconciliation of the fair value hierarchy to the amounts presented in the statement of financial position.

(b) Receivables and payables represent amounts for investments sold/purchased but not yet settled along with interest and dividends earned but not yet received.

Investments in money market funds represent investments in funds that invest primarily in a diversified portfolio of investment grade money market instruments, including, but not limited to, commercial paper, notes, repurchase agreements and other evidences of indebtedness with a maturity not exceeding 13 months from the date of purchase. The primary objective of the fund is a level of current income consistent with stability of principal and liquidity. Redemptions can be made daily on this fund.

Investments in large-cap equity securities represent investments in a passively managed equity index fund that invests in securities and a combination of other collective funds. Fair value measurements are not obtained from a quoted price in an active market but are based on firm quotes of net asset values per share as provided by the trustee of the fund. Redemptions can be made daily on this fund.

vestments in commingled debt securities represent investments in a fund that invests in a diversified portfolio of investment grade long-duration fixed come securities. Redemptions can be made daily on these funds.

Investments in municipalities represent investments in a diverse mix of tax-exempt municipal securities. The fair value measurements for these securities are based on recently executed transactions for identical securities or for similar securities.

Plan Assets - U.K. Pension Plans (PPL)

The overall investment strategy of WPD's pension plans is developed by each plan's independent trustees in its Statement of Investment Principles in compliance with the U.K. Pensions Act of 1995 and other U.K. legislation. The trustees' primary focus is to ensure that assets are sufficient to meet members' benefits as they fall due with a longer term objective to reduce investment risk. The investment strategy is intended to maximize investment returns while not incurring excessive volatility in the funding position. WPD's plans are invested in a wide diversification of asset types, fund strategies and fund managers; and therefore, have no significant concentration of risk. Commingled funds that consist entirely of debt securities are traded as equity units, but treated by WPD as debt securities for asset allocation and target allocation purposes. These include investments in U.K. corporate bonds and U.K. gilts.

196

Powered by Morningstar[®] Document ResearchSM

The information contained herein may not be copied, adapted or distributed and is not warranted to be accurate, complete or timely. The user assumes all risks for any damages or losses arising from any use of this information, excent to the extent such damages or losses arising from any use of this information,

The asset allocation and target allocation at December 31 of WPD's pension plans are detailed below.

	Percentage of plan assets				
Asset Class	2016	2015	2016		
Cash and cash equivalents	10/				
Equity securities	1%	1%	1%		
U.K.	3%	3%	20/		
European (excluding the U.K.)	2%	2%	3%		
Asian-Pacific	2%	2%	2%		
North American	3%	3%	2% 3%		
Emerging markets	3%	4%	3%		
Global equities	6%	4% 6%	3%		
Currency	-%	1%			
Global Tactical Asset Allocation	33%	31%	<u> %</u>		
Debt securities (a)	41%	40%	40%		
Alternative investments	41% 6%	40%	39%		
Total	100%	100%	6% 100%		

(a) Includes commingled debt funds.

The fair value of assets in the U.K. pension plans by asset class and level within the fair value hierarchy was:

			Decembe	er 31, 2016			Decem	ber 31, 2015	
			Fair Va	lue Measuren	nent Using		Fair '	alue Measurer	nent Using
	Total	I	evel 1	Level 2	Level 3	Total	Level 1	Level 2	Level 3
ash and cash equivalents	\$ 4	2 \$	42	s —	\$ _	\$ 55	\$ 55	\$ _	s _
quity securities measured at NAV (a) :									
U.K. companies	21	0	-	_		274	_	_	
European companies (excluding the U.K.)	17	7	_			190			
Asian-Pacific companies	14	0	_	_	_	132			
North American companies	22	7			_	220	_		
Emerging markets companies	20	9	_		_	284			
Global Equities	46	6				500			
Currency		_	-	_		39		_	1.1.1
Other	2,36	3				2,384			
Commingled debt:						2,001			
U.K. corporate bonds	_		_			2			
U.K. gilts	-	_	_			3			
Debt Securities:						5			
U.K. corporate bonds		2		2		364		364	
U.K. gilts	2,94)		2,940	_	2,645		2,645	
Alternative investments:				-12.13		2,045		2,045	
Real estate measured at NAV (a)	43	5		_		533			
Fair value - U.K. pension plans	\$ 7,21	\$	42	\$ 2,942	\$ _	\$ 7,625	\$ 55	\$ 3,009	\$ _

(a) In accordance with accounting guidance certain investments that are measured at fair value using the net asset value per share (NAV), or its equivalent, practical expedient have not been classified in the fair value hierarchy. The fair value amounts presented in the table are intended to permit reconciliation of the fair value hierarchy to the amounts presented in the statement of financial position.

Except for investments in real estate, the fair value measurements of WPD's pension plan assets are based on the same inputs and measurement techniques used to measure the U.S. pension plan assets described above.

vestments in equity securities represent actively and passively managed funds that are measured against various equity indices.

Other comprises a range of investment strategies, which invest in a variety of assets including equities, bonds, currencies, real estate and forestry held in unitized funds, which are considered in the Global Tactical Asset Allocation target.

"K. corporate bonds include investment grade corporate bonds of companies from diversified U.K. industries.

K. gilts include gilts, index-linked gilts and swaps intended to track a portion of the plans' liabilities.

Investments in real estate represent holdings in a U.K. unitized fund that owns and manages U.K. industrial and commercial real estate with a strategy of earning current rental income and achieving capital growth. The fair value measurement of the fund is based upon a net asset value per share, which is based on the value of underlying properties that are independently appraised in accordance with Royal Institution of Chartered Surveyors valuation standards at least annually with quarterly valuation updates based on recent sales of similar properties, leasing levels, property operations and/or market conditions. The fund may be subject to redemption restrictions in the unlikely event of a large forced sale in order to ensure other unit holders are not disadvantaged.

Expected Cash Flows - U.S. Defined Benefit Plans (PPL)

While PPL's U.S. defined benefit pension plans have the option to utilize available prior year credit balances to meet current and future contribution requirements, PPL contributed \$53 million to its U.S. pension plans in January 2017. No additional contributions are expected in 2017.

PPL sponsors various non-qualified supplemental pension plans for which no assets are segregated from corporate assets. PPL expects to make approximately \$17 million of benefit payments under these plans in 2017.

PPL is not required to make contributions to its other postretirement benefit plans but has historically funded these plans in amounts equal to the postretirement benefit costs recognized. Continuation of this past practice would cause PPL to contribute \$14 million to its other postretirement benefit plans in 2017.

The following benefit payments, which reflect expected future service, as appropriate, are expected to be paid by the plans and the following federal subsidy payments are expected to be received by PPL.

		Pension	_	Other Pe	ostretirement		
	Pe			enefit lyment		Expected Federal Subsidy	
2017	\$	251	\$	52	\$	1	
2018		252		51		1	
2019		261		51		1	
020		263		50		1	
021		267		30 49			
2022-2026		1,344		228		2	

(LKE)

While LKE's defined benefit pension plans have the option to utilize available prior year credit balances to meet current and future contribution requirements, LKE contributed \$18 million to its pension plans in January 2017. No additional contributions are expected in 2017.

LKE sponsors various non-qualified supplemental pension plans for which no assets are segregated from corporate assets. LKE expects to make \$4 million of benefit payments under these plans in 2017.

LKE is not required to make contributions to its other postretirement benefit plan but has historically funded this plan in amounts equal to the postretirement benefit costs recognized. Continuation of this past practice would cause LKE to contribute a projected \$14 million to its other postretirement benefit plan in 2017.

Powered by Morningstar[™] Document Research[™]

The information contained herein may not be copied, adapted or distributed and is not warranted to be accurate, complete or timely. The user assumes all risks for any damages or losses arising from any use of this information, except to the extent such damages or losses cannot be limited or prelided by applicable law. Post financial and except to the extent such damages or losses arising from any use of this information,

"he following benefit payments, which reflect expected future service, as appropriate, are expected to be paid by the plans and the following federal subsidy yments are expected to be received by LKE.

				Other Po	stretir	ement
	Pe	Pension		Benefit Payment		Expected Federal Subsidy
2017	\$	105	\$	14	\$	
2018		108		14		
2019		110				
2020		110		15		1
		111		16		_
2021		113		16		- AL
2022-2026		569		82		2

(LG&E)

LG&E's defined benefit pension plan has the option to utilize available prior year credit balances to meet current and future contribution requirements. There are no contributions expected to be made in 2017.

The following benefit payments, which reflect expected future service, as appropriate, are expected to be paid by the plan.

17	Pension
2017	\$ 25
2018	25
2019	25
2020	25
2021	25
2022-2026	24
	110

Expected Cash Flows - U.K. Pension Plans (PPL)

re pension plans of WPD are subject to formal actuarial valuations every three years, which are used to determine funding requirements. Contribution quirements were evaluated in accordance with the valuations performed as of March 31, 2013 and March 31, 2016. WPD expects to make contributions of approximately \$389 million in 2017, including \$98 million WPD contributed to its U.K. pension plans in January 2017. WPD is currently permitted to recover in current revenues approximately 78% of its pension funding requirements for its primary pension plans.

The following benefit payments, which reflect expected future service, as appropriate, are expected to be paid by the plans.

2015	Pension
2017	\$ 314
2018	317
2019	322
2020	326
2020 2021	
2022-2026	329
	1,693

Savings Plans (All Registrants)

Substantially all employees of PPL's subsidiaries are eligible to participate in deferred savings plans (401(k)s). Employer contributions to the plans were:

	2016		2	015	2014
PPL	\$	35	\$	34	\$ 33
PPL Electric		6		6	6
LKE		17		16	15
LG&E		5		5	5
KU		4		4	4

Powered by Morningstar* Document Research

The information contained herein may not be copied, adapted or distributed and is not warranted to be accurate, complete or timely. The user assumes all risks for any damages or losses arising from any use of this information, except to the extent such damages or losses cannot be limited or excluded by applicable law. Past financial performance is no guarantee of future results.

[°]eparation Benefits

ertain PPL subsidiaries provide separation benefits to eligible employees. These benefits may be provided in the case of separations due to performance issues, loss of job-related qualifications or organizational changes. Until December 1, 2012, certain employees separated were eligible for cash severance payments, outplacement services, accelerated stock award vesting, continuation of group health and welfare coverage, and enhanced pension and postretirement medical benefits. As of December 1, 2012, separation benefits for certain employees were changed to eliminate accelerated stock award vesting and enhanced pension and postretirement medical benefits. Also, the continuation of group health and welfare coverage was replaced with a single sum payment approximating the dollar amount of premium payments that would be incurred for continuation of group health and welfare coverage. Separation benefits are recorded when such amounts are probable and estimable.

See Note 8 for a discussion of separation benefits recognized in 2015 and 2014 related to the spinoff of PPL Energy Supply. Separation benefits were not significant in 2016.

12. Jointly Owned Facilities

(PPL, LKE, LG&E and KU)

At December 31, 2016 and 2015, the Balance Sheets reflect the owned interests in the facilities listed below.

	Ownership Interest	Electric Plant	nulated ciation	Construction Work in Progress
PPL and LKE			 	in riogress
December 31, 2016				
Generating Plants				
Trimble County Unit 1	75.00%	\$ 407	\$ 55 S	1
Trimble County Unit 2	75.00%	1,026	161	83
December 31, 2015				
Generating Plants				
Trimble County Unit 1	75.00%	\$ 399	\$ 44 S	6
Trimble County Unit 2	75.00%	1,013	141	27
LG&E				
December 31, 2016				
Generating Plants				
E.W. Brown Units 6-7	38.00%	\$ 40	\$ 15 \$	
Paddy's Run Unit 13 & E.W. Brown Unit 5	53.00%	55	12	1
Trimble County Unit 1	75.00%	407	55	1
Trimble County Unit 2	14.25%	214	32	43
Trimble County Units 5-6	29.00%	30	8	1
Trimble County Units 7-10	37.00%	71	17	1
Cane Run Unit 7	22.00%	114	5	2
E.W. Brown Solar Unit	39.00%	10	_	_
December 31, 2015				
Generating Plants				
E.W. Brown Units 6-7	38.00%	\$ 40	\$ 12 \$	
Paddy's Run Unit 13 & E.W. Brown Unit 5	53.00%	47	10	1
Trimble County Unit 1	75.00%	399	44	6
Trimble County Unit 2	14.25%	210	28	12
Trimble County Units 5-6	29.00%	29	6	
Trimble County Units 7-10	37.00%	71	14	_
Cane Run Unit 7	22.00%	115	1	1
E.W. Brown Solar Unit	39.00%	_	_	4
	200			

The information contained herein may not be copied, adapted or distributed and is not warranted to be accurate, complete or timely. The user assumes all risks for any damages or losses arising from any use of this information, arrent to the averate such damages or losses arising from any use of this information,

	Ownership Interest	Electric Plant	ccumulated epreciation		nstruction Work Progress
<u>xu</u>					
December 31, 2016					
Generating Plants					
E.W. Brown Units 6-7	62.00%	\$ 65	\$ 23	\$	1011
Paddy's Run Unit 13 & E.W. Brown Unit 5	47.00%	50	11	*	1
Trimble County Unit 2	60.75%	812	129		40
Trimble County Units 5-6	71.00%	74	19		40
Trimble County Units 7-10	63.00%	121	29		1
Cane Run Unit 7	78.00%	412	18		4
E.W. Brown Solar Unit	61.00%	15	_		-
December 31, 2015					
Generating Plants					
E.W. Brown Units 6-7	62.00%	\$ 65	\$ 19	S	
Paddy's Run Unit 13 & E.W. Brown Unit 5	47.00%	43	9		1
Trimble County Unit 2	60.75%	803	113		15
Trimble County Units 5-6	71.00%	70	15		
Trimble County Units 7-10	63.00%	121	23		
Cane Run Unit 7	78.00%	411	6		5
E.W. Brown Solar Unit	61.00%				6

Each subsidiary owning these interests provides its own funding for its share of the facility. Each receives a portion of the total output of the generating ants equal to its percentage ownership. The share of fuel and other operating costs associated with the plants is included in the corresponding operating spenses on the Statements of Income.

13. Commitments and Contingencies

(PPL)

All commitments, contingencies and guarantees associated with PPL Energy Supply and its subsidiaries were retained by Talen Energy and its subsidiaries at the spinoff date without recourse to PPL.

Energy Purchase Commitments (PPL, LKE, LG&E and KU)

LG&E and KU enter into purchase contracts to supply the coal and natural gas requirements for generation facilities and LG&E's retail natural gas supply operations. These contracts include the following commitments:

Contract Type	Maximum Maturity Date
Natural Gas Fuel	2017
Coal	2022
Coal Transportation and Fleeting Services	2024
Natural Gas Storage	2024
Natural Gas Transportation	2024

201

The information contained herein may not be copied, adapted or distributed and is not warranted to be accurate, complete or timely. The user assumes all risks for any damages or losses rannot be limited or overladed by optimized by optimiz

G&E and KU have a power purchase agreement with OVEC expiring in June 2040. See footnote (f) to the table in "Guarantees and Other Assurances" below r information on the OVEC power purchase contract, including recent developments in credit or debt conditions relating to OVEC. Future obligations for over purchases from OVEC are unconditional demand payments, comprised of debt service payments, as well as contractually required reimbursement of plant operating, maintenance and other expenses are projected as follows:

	LG&E	KU	Total
2017	\$ 20	\$ 9	\$ 29
2018	20	9	29
2019	19	9	28
2020	20	9	29
2021	20	9	29
Thereafter	389	172	561
Total	\$ 488	\$ 217	\$ 705

LG&E and KU had total energy purchases under the OVEC power purchase agreement for the years ended December 31 as follows:

	2	016	2	2015	2	2014
LG&E	\$	16	\$	15	\$	17
KU		7		7		8
Total	\$	23	\$	22	\$	25

Legal Matters

(All Registrants)

PPL and its subsidiaries are involved in legal proceedings, claims and litigation in the ordinary course of business. PPL and its subsidiaries cannot predict the outcome of such matters, or whether such matters may result in material liabilities, unless otherwise noted.

(PPL and LKE)

/KE Indemnification

See footnote (e) to the table in "Guarantees and Other Assurances" below for information on an LKE indemnity relating to its former WKE lease, including related legal proceedings.

(PPL, LKE and LG&E)

Cane Run Environmental Claims

In December 2013, six residents, on behalf of themselves and others similarly situated, filed a class action complaint against LG&E and PPL in the U.S. District Court for the Western District of Kentucky alleging violations of the Clean Air Act and RCRA. In addition, these plaintiffs assert common law claims of nuisance, trespass and negligence. These plaintiffs seek injunctive relief and civil penalties, plus costs and attorney fees, for the alleged statutory violations. Under the common law claims, these plaintiffs seek monetary compensation and punitive damages for property damage and diminished property values for a class consisting of residents within four miles of the Cane Run plant. In their individual capacities, these plaintiffs sought compensation for alleged adverse health effects. In response to a motion to dismiss filed by PPL and LG&E, in July 2014, the court dismissed the plaintiffs' RCRA claims and all but one Clean Air Act claim, but declined to dismiss their common law tort claims. In November 2016, plaintiffs filed an amended complaint removing the personal injury claims and removing certain previously named plaintiffs. In February 2017, the District Court issued an order dismissing PPL as a defendant and dismissing the final federal claim against LG&E, under the Clean Air Act, and directed the parties to submit briefs regarding whether the court should continue to exercise supplemental jurisdiction regarding the remaining state law-only claims. PPL, LKE and LG&E cannot predict the outcome of this matter. LG&E retired one coal-fired unit at the Cane Run plant in March 2015 and the remaining two coal-fired units at the plant in June 2015.

202

Powered by Morningstar[®] Document ResearchSM

The information contained herein may not be copied, adapted or distributed and is not warranted to be accurate, complete or timely. The user assumes all risks for any damages or losses arising from any use of this information, except to the extent such damages or losses cannot be limited or excluded by applicable law. Best fipancial performance is no except to the extent such damages or losses arising from any use of this information,

Mill Creek Environmental Claims

May 2014, the Sierra Club filed a citizen suit against LG&E in the U.S. District Court for the Western District of Kentucky for alleged violations of the Clean Water Act. The Sierra Club alleged that various discharges at the Mill Creek plant constituted violations of the plant's water discharge permit. The Sierra Club sought civil penalties, injunctive relief, costs and attorney's fees. The parties reached a proposed settlement in the matter in September 2016. LG&E has agreed to limited alterations to outfall facilities and discharge practices and to fund \$1 million in environmental enhancement projects focused on tree planting and water quality in Kentucky. The settlement includes no finding or agreement of any violation of law by LG&E and does not involve fines or civil penalties. In December 2016, the court approved the proposed settlement which resolves the pending litigation.

(PPL, LKE and KU)

E.W. Brown Environmental Claims

In October 2015, KU received a notice of intent from Earthjustice and the Sierra Club informing certain federal and state agencies of the Sierra Club's intent to file a citizen suit, following expiration of the mandatory 60-day notification period, for alleged violations of the Clean Water Act. The claimants allege discharges at the E.W. Brown plant in violation of applicable rules and the plant's water discharge permit. The claimants assert that, unless the alleged discharges are promptly brought into compliance, it intends to seek civil penalties, injunctive relief and attorney's fees. In November 2015, the claimants submitted an amended notice of intent to add the Kentucky Waterways Alliance as a claimant. On October 26, 2016, the claimants submitted an additional notice of intent alleging management of waste in a manner that may present an imminent and substantial endangerment under the RCRA. PPL, LKE and KU cannot predict the outcome of this matter or the potential impact on the operations of the E.W. Brown plant, including increased capital or operating costs, if any.

(PPL, LKE, LG&E and KU)

Trimble County Unit 2 Air Permit

The Sierra Club and other environmental groups petitioned the Kentucky Environmental and Public Protection Cabinet to overtum the air permit issued for the Trimble County Unit 2 baseload coal-fired generating unit, but the agency upheld the permit in an order issued in September 2007. In response to subsequent petitions by environmental groups, the EPA ordered certain non-material changes to the permit, which in January 2010, were incorporated into a final revised permit issued by the Kentucky Division for Air Quality. In March 2010, the environmental groups petitioned the EPA to object to the revised state permit. Until the EPA issues a final ruling on the pending petition and all available appeals are exhausted, PPL, LKE, LG&E and KU cannot predict the outcome of this matter or the potential impact on the operations of the Trimble County plant, including increased capital or operating costs, if any.

imble County Water Discharge Permit

In May 2010, the Kentucky Waterways Alliance and other environmental groups filed a petition with the Kentucky Energy and Environment Cabinet (KEEC) challenging the Kentucky Pollutant Discharge Elimination System permit issued in April 2010, which covers water discharges from the Trimble County plant. In November 2010, the KEEC issued a final order upholding the permit, which was subsequently appealed by the environmental groups. In September 2013, the Franklin Circuit Court reversed the KEEC order upholding the permit and remanded the permit to the agency for further proceedings. LG&E and the KEEC appealed the order to the Kentucky Sourt of Appeals. In July 2015, the Court of Appeals upheld the lower court ruling. LG&E and the KEEC moved for discretionary review by the Kentucky Supreme Court. In February 2016, the Kentucky Supreme Court issued an order granting discretionary review and oral arguments were held in September 2016. PPL, LKE, LG&E and KU are unable to predict the outcome of this matter or the potential impact on the operations of the Trimble County plant, including increased capital or operating costs, if any.

(All Registrants)

Regulatory Issues

See Note 6 for information on regulatory matters related to utility rate regulation.



Powered by Morningstar[™] Document Research[™]

The information contained herein may not be copied, adapted or distributed and is not warranted to be accurate, complete or timely. The user assumes all risks for any damages or losses arising from any use of this information, except to the extent such damages or losses cannot be limited or excluded by anolicable law. Paet financial performance is no except to the extent such damages or losses arising from any use of this information,

Lectricity - Reliability Standards

ne NERC is responsible for establishing and enforcing mandatory reliability standards (Reliability Standards) regarding the bulk electric system in North America. The FERC oversees this process and independently enforces the Reliability Standards.

The Reliability Standards have the force and effect of law and apply to certain users of the bulk electric system, including electric utility companies, generators and marketers. Under the Federal Power Act, the FERC may assess civil penalties for certain violations.

LG&E, KU and PPL Electric monitor their compliance with the Reliability Standards and self-report or self-log potential violations of applicable reliability requirements whenever identified, and submit accompanying mitigation plans, as required. The resolution of a small number of potential violations is pending. Penalties incurred to date have not been significant. Any Regional Reliability Entity (including RFC or SERC) determination concerning the resolution of violations of the Reliability Standards remains subject to the approval of the NERC and the FERC.

In the course of implementing their programs to ensure compliance with the Reliability Standards by those PPL affiliates subject to the standards, certain other instances of potential non-compliance may be identified from time to time. The Registrants cannot predict the outcome of these matters, and cannot estimate a range of reasonably possible losses, if any.

Environmental Matters

(All Registrants)

Due to the environmental issues discussed below or other environmental matters, it may be necessary for the Registrants to modify, curtail, replace or cease operation of certain facilities or performance of certain operations to comply with statutes, regulations and other requirements of regulatory bodies or courts. In addition, legal challenges to new environmental permits or rules add to the uncertainty of estimating the future cost of these permits and rules.

WPD's distribution businesses are subject to certain statutory and regulatory environmental requirements. In connection with the matters discussed below, it may be necessary for WPD to incur significant compliance costs, which costs may be recoverable through rates subject to the approval of Ofgem. PPL believes that WPD has taken and continues to take measures to comply with all applicable environmental laws and regulations.

LG&E and KU are entitled to recover, through the ECR mechanism, certain costs of complying with the Clean Air Act, as amended, and those federal, state or local environmental requirements applicable to coal combustion wastes and by-products from facilities that generate electricity from coal in accordance with approved compliance plans. Costs not covered by the ECR mechanism for LG&E and KU and all such costs for PPL Electric are subject to rate recovery before the companies' respective state regulatory authorities, or the FERC, if applicable. Because neither WPD nor PPL Electric owns any generating plants, leir exposure to related environmental compliance costs is reduced. PPL, PPL Electric, LKE, LG&E and KU can provide no assurances as to the ultimate utcome of future environmental or rate proceedings before regulatory authorities.

Air

(PPL, LKE, LG&E and KU)

The Clean Air Act, which regulates air pollutants from mobile and stationary sources in the United States, has a significant impact on the operation of fossil fuel plants. The Clean Air Act requires the EPA periodically to review and establish concentration levels in the ambient air for six criteria pollutants to protect public health and welfare. These concentration levels are known as NAAQS. The six criteria pollutants are carbon monoxide, lead, nitrogen dioxide, ozone, particulate matter and sulfur dioxide.

Federal environmental regulations of these criteria pollutants require states to adopt implementation plans, known as state implementation plans, for certain pollutants, which detail how the state will attain the standards that are mandated by the relevant law or regulation. Each state identifies the areas within its boundaries that meet the NAAQS (attainment areas) and those that do not (non-attainment areas), and must develop a state implementation plan both to bring non-attainment areas into compliance with the NAAQS and to maintain good air quality in attainment areas. In addition, for attainment of ozone and fine particulates standards, states in the eastern portion of the country, including Kentucky, are subject to a regional program developed by the EPA known as the Cross-State Air Pollution Rule. The NAAQS, future revisions to the NAAQS and state

Source: PPL CORP, 10-K, February 17, 2017

Powered by Morningstar * Document Research

The information contained herein may not be copied, adapted or distributed and is not warranted to be accurate, complete or timely. The user assumes all risks for any damages or losses arising from any use of this information, except to the extent such damages or losses arising from any use of this information,

implementation plans, or future revisions to regional programs, may require installation of additional pollution controls, the costs of which PPL, LKE, LG&E id KU believe are subject to cost recovery.

Although PPL, LKE, LG&E and KU do not anticipate significant costs to comply with these programs, changes in market or operating conditions could result in different costs than anticipated.

National Ambient Air Quality Standards (NAAQS)

Under the Clean Air Act, the EPA is required to reassess the NAAQS for certain air pollutants on a five-year schedule. In 2008, the EPA revised the NAAQS for ozone and proposed to further strengthen the standard in November 2014. The EPA released a new ozone standard on October 1, 2015. The states and the EPA will determine attainment with the new ozone standard through review of relevant ambient air monitoring data, with attainment or nonattainment designations scheduled no later than October 2017. States are also obligated to address interstate transport issues associated with new ozone standards through the establishment of "good neighbor" state implementation plans for those states that are found to contribute significantly to another state's non-attainment. States that are not in the ozone transport region, including Kentucky, worked together to evaluate the need for further nitrogen oxide reductions from fossil-fueled plants with SCRs. Based on regulatory developments to date, PPL, LKE, LG&E, and KU do not anticipate requirements for nitrogen oxide reductions beyond those currently required under the Cross State Air Pollution Rule.

In 2010, the EPA finalized revised NAAQS for sulfur dioxide and required states to identify areas that meet those standards and areas that are in "nonattainment". In July 2013, the EPA finalized non-attainment designations for parts of the country, including part of Jefferson County in Kentucky. Attainment must be achieved by 2018. Based on regulatory developments to date, PPL, LKE, LG&E and KU expect that certain previously required compliance measures, such as upgraded or new sulfur dioxide Scrubbers and additional sulfur dioxide limits at certain plants and the retirement of coal-fired generating units at LG&E's Cane Run plant and KU's Green River plant, are sufficient to achieve compliance with the new sulfur dioxide and ozone standards.

Mercury and Air Toxics Standards (MATS)

In February 2012, the EPA finalized the MATS rule requiring reductions of mercury and other hazardous air pollutants from fossil-fuel fired power plants, with an effective date of April 16, 2012. In a subsequent judicial challenge, the U.S. Supreme Court (Supreme Court) held that the EPA failed to properly consider costs when deciding to regulate hazardous air emissions from power plants under MATS. The Supreme Court remanded the matter to the D.C. Circuit Court which, in December 2015, remanded the rule to the EPA without vacating it. The EPA has proposed a supplemental finding regarding costs of the rule. The EPA's MATS rule remains in effect during the pendency of the ongoing proceedings.

I G&E and KU have installed significant controls in response to the MATS rule and in conjunction with compliance with other environmental requirements, cluding fabric-filter baghouses, upgraded Scrubbers or chemical additive systems for which appropriate KPSC authorization and/or ECR treatment has been ceived. LG&E and KU have received KPSC approval for a compliance plan providing for installation of additional MATS-related controls; however, the estimated cost of these controls is not expected to be significant for either LG&E or KU. See Note 6 for additional information.

New Source Review (NSR)

The NSR litigation brought by the EPA, states and environmental groups against coal-fired generating plants in past years continues to proceed through the courts. Although none of this litigation directly involves PPL, LKE, LG&E or KU, it can influence the permitting of large capital projects at LG&E's and KU's power plants, the costs of which cannot presently be determined but could be significant.

Climate Change

There is continuing world-wide attention focused on issues related to climate change. In June 2016, the President announced that the United States, Canada and Mexico have established the North American Climate, Clean Energy, and Environment Partnership Plan, which specifies actions to promote clean energy, address climate change and protect the environment. The plan includes a goal to provide 50% of the energy used in North America from clean energy sources by 2025. The plan does not impose any nation-specific requirements.

In December 2015, 195 nations, including the U.S., signed the Paris Agreement on Climate, which establishes a comprehensive framework for the reduction of greenhouse gas (GHG) emissions from both developed and developing nations. Although the

205

Powered by Morningstar * Document Research SM

The information contained herein may not be copied, adapted or distributed and is not warranted to be accurate, complete or timely. The user assumes all risks for any damages or losses arising from any use of this information, except to the extent such damages or losses rannot be limited or excluded by applicable law. Best financial and the extent such damages or losses rannot be limited or excluded by applicable law. Best financial and the extent such damages or losses arising from any use of this information,

reement does not establish binding reduction requirements, it requires each nation to prepare, communicate, and maintain GHG reduction commitments. stuctions can be achieved in a variety of ways, including energy conservation, power plant efficiency improvements, reduced utilization of coal-fired neration or replacing coal-fired generation with natural gas or renewable generation. Based on the EPA's Clean Power Plan described below, the U.S. has committed to an initial reduction target of 26% to 28% below 2005 levels by 2025. However, the new U.S. presidential administration has expressed an intention to review existing Climate Change commitments to determine if changes are warranted. PPL, LKE, LG&E, and KU cannot predict the outcome of such review or the impact, if any, on plant operations, rate treatment or future capital or operating needs.

The U.K. has enacted binding carbon reduction requirements that are applicable to WPD. Under the U.K. law, WPD must purchase carbon allowances to offset emissions associated with WPD's operations. The cost of these allowances is included in WPD's current operating expenses.

The EPA's Rules under Section 111 of the Clean Air Act

As further described below, the EPA finalized rules imposing GHG emission standards for both new and existing power plants. The EPA has also issued a proposed federal implementation plan that would apply to any states that fail to submit an acceptable state implementation plan under these rules. The EPA's authority to promulgate these regulations under Section 111 of the Clean Air Act has been challenged in the D.C. Circuit Court by several states and industry groups. On February 9, 2016, the Supreme Court stayed the rule for existing plants (the Clean Power Plan) pending the D.C. Circuit Court's review and subsequent review by the Supreme Court if a writ of certiorari is filed and granted.

The EPA's rule for new power plants imposes separate emission standards for coal and natural gas units based on the application of different technologies. The coal standard is based on the application of partial carbon capture and sequestration technology, but because this technology is not presently commercially viable, the rule effectively precludes the construction of new coal-fired plants. The standard for NGCC power plants is the same as the EPA proposed in 2012 and is not continuously achievable. The preclusion of new coal-fired plants and the compliance difficulties posed for new natural gas-fired plants could have a significant industry-wide impact.

The EPA's Clean Power Plan

The EPA's rule for existing power plants, referred to as the Clean Power Plan, was published in the Federal Register in October 2015. The Clean Power Plan contains state-specific rate-based and mass-based reduction goals and guidelines for the development, submission and implementation of state implementation plans to achieve the state goals. State-specific goals were calculated from 2012 data by applying the EPA's broad interpretation and definition of the BSER, resulting in the most stringent targets to be met in 2030, with interim targets to be met beginning in 2022. The EPA believes it has offered some flexibility to the states as to how their compliance plans can be crafted, including the option to use a rate-based approach (limit total tons of emissions per year), and the option to demonstrate compliance through emissions trading and ""ulti-state collaborations. Under the rate-based approach, Kentucky would need to make a 41% reduction from its 2012 emissions rate and under a mass-

ised approach it would need to make a 36% reduction. These reductions are significantly greater than initially proposed and present significant challenges the state. If the Clean Power Plan is ultimately upheld and Kentucky fails to develop an approvable implementation plan by the applicable deadline, the EPA may impose a federal implementation plan that could be more stringent than what the state plan might provide. Depending on the provisions of the Kentucky implementation plan, LG&E and KU may need to modify their current portfolio of generating assets during the next decade and/or participate in an allowance trading program.

LG&E and KU are monitoring developments at the state and federal level. Various states, industry groups and individual companies including LKE have filed petitions for reconsideration with EPA and petitions for review with the D.C. Circuit Court challenging the Clean Power Plan. In February 2016, the U.S. Supreme Court stayed the rule pending the D.C. Circuit Court's review. A ruling from the D.C. Circuit Court is expected in 2017. The new U.S. presidential administration has expressed an intention to review the Clean Power Plan and related regulatory developments to determine if changes are warranted. PPL, LKE, LG&E and KU cannot predict the outcome of the pending litigation, any changes in regulations, interpretations, or litigation positions that may be implemented by the new U.S. presidential administration or the potential impact, if any, on plant operations, or future capital or operating costs. PPL, LKE, LG&E and KU believe that the costs, which could be significant, would be subject to cost recovery.

In April 2014, the Kentucky General Assembly passed legislation limiting the measures that the Kentucky Energy and Environment Cabinet may consider in setting performance standards to comply with the EPA's regulations governing GHG emissions from existing sources, if enacted. The legislation provides that such state GHG performance standards shall be based on emission reductions, efficiency measures and other improvements available at each power plant, rather than renewable



Powered by Morningstar[®] Document ResearchSM

The information contained herein may not be copied, adapted or distributed and is not warranted to be accurate, complete or timely. The user assumes all risks for any damages or losses arising from any use of this information, except to the extent such damages or losses cannot be limited or accluded by applicable by Declinent Research

ergy, end-use energy efficiency, fuel switching and re-dispatch. These statutory restrictions may make it more difficult for Kentucky to achieve the GHG luction levels that the EPA has established for Kentucky, if enacted.

Sulfuric Acid Mist Emissions (PPL, LKE and LG&E)

In June 2016, the EPA issued a notice of violation under the Clean Air Act alleging that LG&E violated applicable rules relating to sulfuric acid mist emissions at its Mill Creek plant. The notice alleges failure to install proper controls, failure to operate the facility consistent with good air pollution control practice, and causing emissions exceeding applicable requirements or constituting a nuisance or endangerment. LG&E believes it has complied with applicable regulations during the relevant time period. Discussion between the EPA and LG&E are ongoing. PPL, LKE and LG&E are unable to predict the outcome of this matter or the potential impact on operations of the Mill Creek plant, including increased capital or operating costs, and potential civil penalties or remedial measures, if any.

Water/Waste

(PPL, LKE, LG&E and KU)

Coal Combustion Residuals (CCRs)

In April 2015, the EPA published its final rule regulating CCRs. CCRs include fly ash, bottom ash and sulfur dioxide scrubber wastes. The rule became effective in October 2015. It imposes extensive new requirements, including location restrictions, design and operating standards, groundwater monitoring and corrective action requirements, and closure and post-closure care requirements on CCR impoundments and landfills that are located on active power plants in the United States and not closed. Under the rule, CCRs are regulated as non-hazardous under Subtitle D of RCRA and beneficial use of CCRs is allowed, with some restrictions. The rule's requirements for covered CCR impoundments and landfills include implementation of groundwater monitoring and commencement or completion of closure activities generally between three and ten years from certain triggering events. The rule requires posting of compliance documentation on a publicly accessible website. Industry groups, environmental groups, individual companies and others have filed legal challenges to the final rule, which are pending before the D.C. Circuit Court of Appeals.

Recently enacted federal legislation has authorized the EPA to approve equally protective state programs that would operate in lieu of the CCR Rule. Kentucky has proposed a state rule aimed at reflecting the requirements of the federal rule.

LG&E and KU have received KPSC approval for a compliance plan providing for construction of additional landfill capacity at the E.W. Brown station, closure of impoundments at the Mill Creek, Trimble County, E.W. Brown, and Ghent stations, and construction of process water management facilities at those plants. In addition to the foregoing measures required for compliance with federal CCR rule requirements, LG&E and KU also received KPSC approval r their plans to close impoundments at the retired Green River, Pineville and Tyrone plants to comply with applicable state law requirements. See Note 6 for lditional information.

In connection with the final CCR rule, LG&E and KU recorded adjustments to existing AROs during 2015 and 2016. See Note 19 for additional information. Further changes to AROs, current capital plans or operating costs may be required as estimates are refined based on closure developments, groundwater monitoring results, and regulatory or legal proceedings. Costs relating to this rule are subject to rate recovery.

Clean Water Act

Regulations under the federal Clean Water Act dictate permitting and mitigation requirements for facilities and construction projects in the United States. Many of those requirements relate to power plant operations, including requirements related to the treatment of pollutants in effluents prior to discharge, the temperature of effluent discharges and the location, design and construction of cooling water intake structures at generating facilities, standards intended to protect aquatic organisms that become trapped at or pulled through cooling water intake structures at generating facilities. The requirements could impose significant costs for LG&E and KU, which are subject to rate recovery.

Effluent Limitations Guidelines (ELGs)

In September 2015, the EPA released its final ELGs for wastewater discharge permits for new and existing steam electric generating facilities. The rule provides strict technology-based discharge limitations for control of pollutants in scrubber wastewater, fly ash and bottom ash transport water, mercury control wastewater, gasification wastewater and combustion

207

Powered by Morningstar * Document Research SM

The information contained herein may not be copied, adapted or distributed and is not warranted to be accurate, complete or timely. The user assumes all risks for any damages or losses arising from any use of this information,

sidual leachate. The new guidelines require deployment of additional control technologies providing physical, chemical and biological treatment of istewaters. The guidelines also mandate operational changes including "no discharge" requirements for fly ash and bottom ash transport waters and mercury introl wastewaters. The implementation date for individual generating stations will be determined by the states on a case-by-case basis according to criteria provided by the EPA, but the requirements of the rule must be fully implemented no later than 2023. Industry groups, environmental groups, individual companies and others have filed legal challenges to the final rule, which have been consolidated before the U.S. Court of Appeals for the Fifth Circuit. LG&E and KU are developing compliance strategies and schedules. PPL, LKE, LG&E and KU are unable to fully estimate compliance costs or timing at this time, although certain preliminary estimates are included in current capital forecasts for applicable periods. Costs to comply with ELGs or other discharge limits, which are expected to be significant, are subject to rate recovery.

Clean Water Act Section 316(b)

The EPA's final 316(b) rule for existing facilities became effective in October 2014, and regulates cooling water intake structures and their impact on aquatic organisms. The rule requires existing facilities to choose among several options to reduce the impact on aquatic organisms that become trapped against water intake screens (impingement) and to determine the intake structure's impact on aquatic organisms pulled through a plant's cooling water system (entrainment). Based on studies conducted by LG&E and KU to date, all plants will incur only insignificant operational costs. In addition, LG&E's Mill Creek Unit 1 is expected to incur capital costs. PPL, LKE, LG&E and KU do not expect compliance costs, which are subject to rate recovery, to be significant.

Seepages and Groundwater Infiltration

Seepages or groundwater infiltration have been detected at active and retired wastewater basins and landfills at various LG&E or KU plants. LG&E and KU have completed, or are completing, assessments of seepages or groundwater infiltration at various facilities and have completed, or are working with agencies to implement, further testing, monitoring or abatement measures, where applicable. A range of reasonable possible losses cannot currently be estimated. Depending on the circumstances in each case, certain costs, which may be subject to rate recovery, could be significant.

(All Registrants)

Waters of the United States (WOTUS)

The U.S. Court of Appeals for the Sixth Circuit has issued a stay of the EPA's rule on the definition of WOTUS pending the court's review of the rule. The effect of the stay is that the WOTUS rule is not in effect anywhere. The ultimate outcome of the court's review of the rule remains uncertain. Because of the strict permitting programs already in place in Kentucky and Pennsylvania, the Registrants do not expect the rule to have a significant impact on their operations.

ther Issues

On June 22, 2016, the "Frank Lautenberg Chemical Safety Act" took effect as an amendment to the Toxic Substance Control Act (TSCA). The Act made no changes to the pre-existing TSCA rules as it pertains to polychlorinated biphenyls (PCB). The EPA continues to reassess its PCB regulations as part of the 2010 Advanced Notice of Proposed Rulemaking (ANPRM). The EPA's ANPRM rulemaking is to occur in two phases. The first, scheduled for March 2017, relates to the use of PCBs in small capacitors and fluorescent ballasts in schools and day care centers. The second, scheduled for October 2017, relates to the use of PCBs in electrical equipment and natural gas pipelines, as well as continued use of PCB-contaminated porous surfaces. Although the first rulemaking will not directly affect the Registrants' operations, it may indicate certain approaches or principles to occur in the later rulemaking which may affect Registrants' facilities in the United States, including phase-out of some or all equipment containing PCBs. Should such a phase-out be required, the costs, which are subject to rate recovery, could be significant.

Superfund and Other Remediation

PPL Electric is potentially responsible for a share of the costs at several sites listed by the EPA under the federal Superfund program, including the Columbia Gas Plant site and the Brodhead site. Clean-up actions have been or are being undertaken at all of these sites, the costs of which have not been, and are not expected to be, significant to PPL Electric.



Source: PPL CORP, 10-K, February 17, 2017

Powered by Morningstar® Document Research

The information contained herein may not be copied, adapted or distributed and is not warranted to be accurate, complete or timely. The user assumes all risks for any damages or losses arising from any use of this information,

PL Electric, LG&E and KU are investigating, responding to agency inquiries, remediating, or have completed the remediation of, several sites that were not ldressed under a regulatory program such as Superfund, but for which PPL Electric, LG&E and KU may be liable for remediation. These include a number of mer coal gas manufacturing plants in Pennsylvania and Kentucky previously owned or operated or currently owned by predecessors or affiliates of PPL Electric, LG&E and KU. To date, the costs of these sites have not been significant.

There are additional sites, formerly owned or operated by PPL Electric, LG&E and KU predecessors or affiliates. PPL Electric, LG&E and KU lack information on the condition of such additional sites and are therefore unable to estimate any potential liability they may have or a range of reasonably possible losses, if any, related to these matters.

At December 31, 2016, PPL Electric had a recorded liability of \$10 million representing its best estimate of the probable loss incurred to remediate the sites noted above. Depending on the outcome of investigations at sites where investigations have not begun or been completed, or developments at sites for which information is incomplete, additional costs of remediation could be incurred; however, such costs are not expected to be significant.

The EPA is evaluating the risks associated with polycyclic aromatic hydrocarbons and naphthalene, chemical by-products of coal gas manufacturing. As a result of the EPA's evaluation, individual states may establish stricter standards for water quality and soil cleanup. This could require several PPL subsidiaries to take more extensive assessment and remedial actions at former coal gas manufacturing plants. PPL, PPL Electric, LKE, LG&E and KU cannot estimate a range of reasonably possible losses, if any, related to these matters.

From time to time, PPL's subsidiaries in the United States undertake testing, monitoring or remedial action in response to notices of violations, spills or other releases at various on-site and off-site locations, negotiate with the EPA and state and local agencies regarding actions necessary for compliance with applicable requirements, negotiate with property owners and other third parties alleging impacts from PPL's operations and undertake similar actions necessary to resolve environmental matters that arise in the course of normal operations. Based on analyses to date, resolution of these environmental matters is not expected to have a significant adverse impact on the operations of PPL Electric, LG&E and KU.

Future cleanup or remediation work at sites under review, or at sites not yet identified, may result in significant additional costs for PPL, PPL Electric, LKE, LG&E and KU. Insurance policies maintained by LKE, LG&E and KU may be applicable to certain of the costs or other obligations related to these matters but the amount of insurance coverage or reimbursement cannot be estimated or assured.

European Union Creosote Ban (PPL)

In 2011, the European Commission amended the European Union Biocides Directive to ban the use of creosote in contact with soil. Creosote is a wood preservative used to extend the life of wooden poles that support power lines. Although European Union member countries were required to pass inplementing laws by 2012, the U.K. has not passed an implementing law and there are no legal penalties for failing to do so. The recent U.K. referendum in

vor of the U.K.'s departure from the European Union further reduces the likelihood that the U.K. will implement the European Union directive. In the ilikely event that the U.K. were to ban the use of creosote, WPD's creosote-treated wood poles would need to be replaced with an acceptable alternative at the time of routine replacement. Although the aggregate cost to replace poles could be significant, it would be incurred as poles are replaced in the ordinary course and would be subject to rate recovery. WPD has 1.4 million wood poles in its system. There are currently no alternative wood preservatives available that are acceptable to the industry and/or regulators.

Other

(All Registrants)

Labor Union Agreements

For PPL and PPL Electric, labor agreement negotiations with the IBEW commenced in February 2017. The current three-year agreement expires in May 2017.

LG&E and KU have three-year labor agreements with the IBEW, which expire in November 2017 and August 2018. The KU IBEW agreement includes a wage reopener in 2017. KU has 54 employees that are represented by a USWA labor union, under an agreement that expires in August 2017.

Source: PPL CORP, 10-K, February 17, 2017

Powered by Morningstar[®] Document ResearchSM

The information contained herein may not be copied, adapted or distributed and is not warranted to be accurate, complete or timely. The user assumes all risks for any damages or losses arising from any use of this information, account to the extent such damages or losses arising from any use of this information,

December 31, 2016, the expiring labor agreements covered the following.

	Number of Union Employees	Percentage of Total Workforce
PPL	2,173	17%
PPL Electric	1,150	63%
LKE	819	23%
LG&E	696	68%
KU	123	13%

The Registrants cannot predict the outcome of the union labor negotiations.

Guarantees and Other Assurances

(All Registrants)

In the normal course of business, the Registrants enter into agreements that provide financial performance assurance to third parties on behalf of certain subsidiaries. Such agreements include, for example, guarantees, stand-by letters of credit issued by financial institutions and surety bonds issued by insurance companies. These agreements are entered into primarily to support or enhance the creditworthiness attributed to a subsidiary on a stand-alone basis or to facilitate the commercial activities in which these subsidiaries engage.

(PPL)

PPL fully and unconditionally guarantees all of the debt securities of PPL Capital Funding.

(All Registrants)

The table below details guarantees provided as of December 31, 2016. "Exposure" represents the estimated maximum potential amount of future payments that could be required to be made under the guarantee. The probability of expected payment/performance under each of these guarantees is remote except for "WPD guarantee of pension and other obligations of unconsolidated entities" and "Indemnification of lease termination and other divestitures." The total recorded liability at December 31, 2016 was \$22 million for PPL and \$17 million for LKE. The total recorded liability at December 31, 2015 was \$25 million or PPL and \$18 million for LKE. For reporting purposes, on a consolidated basis, all guarantees of PPL Electric, LKE, LG&E and KU also apply to PPL, and ll guarantees of LG&E and KU also apply to LKE.

	Expe Decembe	Expiration Date		
PPL				
Indemnifications related to the WPD Midlands acquisition			(a)	
WPD indemnifications for entities in liquidation and sales of assets	ş	10	(b)	2019
WPD guarantee of pension and other obligations of unconsolidated entities			(c)	2019
PPL Electric			1-1	
Guarantee of inventory value		14	(d)	2018
LKE			(4)	2010
Indemnification of lease termination and other divestitures		301	(e)	2021 - 2023
LG&E and KU		501	(0)	2021 - 2025
LG&E and KU guarantee of shortfall related to OVEC			(f)	

Indemnifications related to certain liabilities, including a specific unresolved tax issue and those relating to properties and assets owned by the seller that were transferred to WPD (a) Midlands in connection with the acquisition. A cross indemnity has been received from the seller on the tax issue. The maximum exposure and expiration of these indemnifications cannot be estimated because the maximum potential liability is not capped and the expiration date is not specified in the transaction documents.

Indemnification to the liquidators and certain others for existing liabilities or expenses or liabilities arising during the liquidation process. The indemnifications are limited to (b) distributions made from the subsidiary to its parent either prior or subsequent to liquidation or are not explicitly stated in the agreements. The indemnifications generally expire two to seven years subsequent to the date of dissolution of the entities. The exposure noted only includes those cases where the agreements provide for specific limits.

In connection with their sales of various businesses, WPD and its affiliates have provided the purchasers with indemnifications that are standard for such transactions, including indemnifications for certain pre-existing liabilities and environmental and tax matters or have agreed to continue their obligations

210

under existing third-party guarantees, either for a set period of time following the transactions or upon the condition that the purchasers make reasonable efforts to terminate the guarantees. Additionally, WPD and its affiliates remain secondarily responsible for lease payments under certain leases that they have assigned to third parties.

- Relates to certain obligations of discontinued or modified electric associations that were guaranteed at the time of privatization by the participating members. Costs are allocated to the members and can be reallocated if an existing member becomes insolvent. At December 31, 2016, WPD has recorded an estimated discounted liability for which the expected payment/performance is probable. Neither the expiration date nor the maximum amount of potential payments for certain obligations is explicitly stated in the related agreements, and as a result, the exposure has been estimated.
- (d) A third party logistics firm provides inventory procurement and fulfillment services. The logistics firm has title to the inventory, however, upon termination of the contracts, PPL Electric has guaranteed to purchase any remaining inventory that has not been used or sold.
 (e) LKE provides certain indemnifications covaring the due and purchase any remaining inventory that has not been used or sold.
- (e) LKE provides certain indemnifications covering the due and punctual payment, performance and discharge by each party of its respective obligations. The most comprehensive of these guarantees is the LKE guarantee covering operational, regulatory and environmental commitments and indemnifications made by WKE under a 2009 Transaction Termination Agreement. This guarantee has a term of 12 years ending July 2021, and a maximum exposure of \$200 million, exclusive of certain items such as government fines and penalties that may exceed the maximum. Another WKE-related LKE guarantee covers other indemnifications related to the purchase price of excess power, has a term expiring in 2023, and a maximum exposure of \$100 million. In May 2012, LKE's indemnitee received an unfavorable arbitration panel's decision interpreting this matter. In October 2014, LKE's indemnitee filed a motion for discretionary review with the Kentucky Supreme Court seeking to overturn the arbitration decision, and such motion was denied by the court in September 2015. In September 2015, the counterparty issued a demand letter to LKE's indemnitee. In February 2016, the counterparty filed a complaint in Henderson, Kentucky Circuit Court, seeking an award of damages in the matter. The proceeding is currently in the discovery phase. LKE does not believe appropriate contractual, legal or commercial grounds exist for the claim made. LKE believes its indemnification obligations in the WKE matter remain subject to various uncertainties, including additional legal and contractual developments, as well as future prices, availability and demand for the subject excess power. Although the parties have also conducted certain settlement discussions, the ultimate outcomes of the WKE termination-related indemnifications vary by entity and the maximum exposures range from being capped at the sale price to no specified maximum. LKE could be required to perform on these indemnifications vary by entity and the maximum exposures range from being capped at the sal
- (f) Pursuant to the OVEC power purchase contract, LG&E and KU are obligated to pay for their share of OVEC's excess debt service, post-retirement and decommissioning costs, as well as any shortfall from amounts included within a demand charge designed and expected to cover these costs over the term of the contract. LKE's proportionate share of OVEC's outstanding debt was \$123 million at December 31, 2016, consisting of LG&E's share of \$85 million and KU's share of \$38 million. The maximum exposure and the expiration date of these potential obligations are not presently determinable. See "Energy Purchase Commitments" above for additional information on the OVEC power purchase contract. In connection with recent credit market related developments at OVEC or certain of its sponsors, such parties, including LG&E and KU, are analyzing certain potential additional credit support actions to preserve OVEC's access to credit markets or mitigate risks or adverse impacts relating thereto, including increased interest costs and accelerated maturities of OVEC's existing short and long-term debt. The ultimate outcome of these matters, including any potential impact on LG&E's and KU's obligations relating to OVEC's debt under the power purchase contract cannot be predicted.

The Registrants provide other miscellaneous guarantees through contracts entered into in the normal course of business. These guarantees are primarily in the form of indemnification or warranties related to services or equipment and vary in duration. The amounts of these guarantees often are not explicitly stated, and the overall maximum amount of the obligation under such guarantees cannot be reasonably estimated. Historically, no significant payments have been made with respect to these types of guarantees and the probability of payment/performance under these guarantees is remote.

PPL, on behalf of itself and certain of its subsidiaries, maintains insurance that covers liability assumed under contract for bodily injury and property damage. he coverage provides maximum aggregate coverage of \$225 million. This insurance may be applicable to obligations under certain of these contractual rangements.

14. Related Party Transactions

PLR Contracts/Purchases of Accounts Receivable (PPL Electric)

PPL Electric holds competitive solicitations for PLR generation supply. PPL EnergyPlus was awarded a portion of the PLR generation supply through these competitive solicitations. The purchases from PPL EnergyPlus are included in PPL Electric's Statements of Income as "Energy purchases from affiliate" through May 31, 2015, the period through which PPL Electric and PPL EnergyPlus were affiliated entities. As a result of the June 1, 2015 spinoff of PPL Energy Supply and creation of Talen Energy, PPL EnergyPlus (renamed Talen Energy Marketing) is no longer an affiliate of PPL Electric's purchases from Talen Energy Marketing subsequent to May 31, 2015 are included as purchases from an unaffiliated third party.

PPL Electric's customers may choose an alternative supplier for their generation supply. See Note 1 for additional information regarding PPL Electric's purchases of accounts receivable from alternative suppliers, including Talen Energy Marketing. See Note 8 for additional information regarding the spinoff of PPL Energy Supply.

Wholesale Sales and Purchases (LG&E and KU)

LG&E and KU jointly dispatch their generation units with the lowest cost generation used to serve their retail customers. When LG&E has excess generation capacity after serving its own retail customers and its generation cost is lower than that of KU, KU purchases electricity from LG&E. When KU has excess generation capacity after serving its own retail customers and its

211

Powered by Morningstar[®] Document ResearchSM

The information contained herein may not be copied, adapted or distributed and is not warranted to be accurate, complete or timely. The user assumes all risks for any damages or losses arising from any use of this information, except to the extent such damages or losses cannot be limited or excluded by applicable law. Past financial performance in non-supersonal of the supersonal of the

Concration cost is lower than that of LG&E, LG&E purchases electricity from KU. These transactions are reflected in the Statements of Income as "Electric venue from affiliate" and "Energy purchases from affiliate" and are recorded at a price equal to the seller's fuel cost plus any split savings. Savings realized on such intercompany transactions are shared equally between both companies. The volume of energy each company has to sell to the other is dependent on its retail customers' needs and its available generation.

Support Costs (PPL Electric, LKE, LG&E and KU)

PPL Services, PPL EU Services and LKS provide their respective PPL, PPL Electric and LKE subsidiaries and each other with administrative, management and support services. For all service companies, the costs of these services are charged to the respective recipients as direct support costs. General costs that cannot be directly attributed to a specific entity are allocated and charged to the respective recipients as indirect support costs. PPL Services and PPL EU Services use a three-factor methodology that includes the applicable recipients' invested capital, operation and maintenance expenses and number of employees to allocate indirect costs. LKS bases its indirect allocations on the subsidiaries' number of employees, total assets, revenues, number of customers and/or other statistical information. PPL Services, PPL EU Services and LKS charged the following amounts for the years ended December 31, including amounts applied to accounts that are further distributed between capital and expense on the books of the recipients, based on methods that are believed to be reasonable.

	2	2016			2014
PPL Electric from PPL Services	\$	132	\$	125	\$ 151
LKE from PPL Services		18		16	15
PPL Electric from PPL EU Services		69		60	_
LG&E from LKS		178		155	140
KU from LKS		194		185	165

In addition to the charges for services noted above, LKS makes payments on behalf of LG&E and KU for fuel purchases and other costs for products or services provided by third parties. LG&E and KU also provide services to each other and to LKS. Billings between LG&E and KU relate to labor and overheads associated with union and hourly employees performing work for the other company, charges related to jointly-owned generating units and other miscellaneous charges. Tax settlements between LKE and LG&E and KU are reimbursed through LKS.

Intercompany Borrowings (LKE)

LKE maintains a \$225 million revolving line of credit with a PPL Energy Funding subsidiary whereby LKE can borrow funds on a short-term basis at market ased rates. The interest rates on borrowings are equal to one-month LIBOR plus a spread. At December 31, 2016 and 2015, \$163 million and \$54 million, spectively, were outstanding and reflected in "Notes payable with affiliates" on the Balance Sheets. The interest rate on the outstanding borrowings at ecember 31, 2016 and 2015 was 2.12% and 1.74%. Interest expense on the revolving line of credit was not significant for 2016, 2015 or 2014.

LKE maintains an agreement with a PPL affiliate that has a \$300 million borrowing limit whereby LKE can loan funds on a short-term basis at market-based rates. No balance was outstanding at December 31, 2016 and 2015. The interest rate on the loan based on the PPL affiliate's credit rating is currently equal to one-month LIBOR plus a spread. Interest income on this note was not significant for 2016, 2015 or 2014.

In November 2015, LKE entered into a \$400 million ten-year-note with a PPL affiliate with an interest rate of 3.5%. The proceeds were used to repay the entire \$400 million principal amount of its 2.125% Senior Unsecured Notes which matured in November 2015. At December 31, 2016 and 2015, the note was reflected in "Long-term debt to affiliate" on the Balance Sheets. Interest expense on this note was \$14 million for 2016. Interest expense on this note was not significant for 2015.

Intercompany Derivatives (LKE, LG&E and KU)

Periodically, LG&E and KU enter into forward-starting interest rate swaps with PPL. These hedging instruments have terms identical to forward-starting swaps entered into by PPL with third parties. See Note 17 for additional information on intercompany derivatives.



Powered by Morningstar " Document Research

The information contained herein may not be copied, adapted or distributed and is not warranted to be accurate, complete or timely. The user assumes all risks for any damages or losses arising from any use of this information, except to the extent such damages or losses cannot be limited or excluded by annlicable law. Past financial performance is no suprantice of titles assumes all risks for any damages or losses arising from any use of this information,

^ther (PPL Electric, LKE, LG&E and KU)

e Note 1 for discussions regarding the intercompany tax sharing agreement (for PPL Electric, LKE, LG&E and KU) and intercompany allocations of stockbased compensation expense (for PPL Electric and LKE). For PPL Electric, LG&E and KU, see Note 11 for discussions regarding intercompany allocations associated with defined benefits.

15. Other Income (Expense) - net

(PPL)

The breakdown of "Other Income (Expense) - net" for the years ended December 31, was:

Other Income	2016			2015	2014		
Economic foreign currency exchange contracts (Note 17)	s	384	\$	122	S	121	
Interest income		3	•	4	Φ	121	
AFUDC - equity component		19		14		11	
Miscellaneous		6		6		7	
Total Other Income		412		146		140	
Other Expense				140		140	
Charitable contributions		9		21		27	
Miscellaneous		13		17		27	
Total Other Expense		22	_	38		35	
Other Income (Expense) - net	\$	390	\$	108	\$	105	

16. Fair Value Measurements

(All Registrants)

Fair value is the price that would be received to sell an asset or paid to transfer a liability in an orderly transaction between market participants at the

easurement date (an exit price). A market approach (generally, data from market transactions), an income approach (generally, present value techniques and stion-pricing models), and/or a cost approach (generally, replacement cost) are used to measure the fair value of an asset or liability, as appropriate. These valuation approaches incorporate inputs such as observable, independent market data and/or unobservable data that management believes are predicated on the assumptions market participants would use to price an asset or liability. These inputs may incorporate, as applicable, certain risks such as nonperformance risk, which includes credit risk. The fair value of a group of financial assets and liabilities is measured on a net basis. Transfers between levels are recognized at end-of-reporting-period values. During 2016 and 2015, there were no transfers between Level 1 and Level 2. See Note 1 for information on the levels in the fair value hierarchy.

Recurring Fair Value Measurements

The assets and liabilities measured at fair value were:

	December 31, 2016										December 31, 2015									
		Total	I	evel 1	L	evel 2	L	evel 3		Total	1	evel 1	I	evel 2	Le	evel 3				
PPL_							-													
Assets																				
Cash and cash equivalents	\$	341	\$	341	\$		\$	_	\$	836	\$	836	S	_	s	_				
Restricted cash and cash equivalents (a)		26		26					-	33		33	-		•	_				
Price risk management assets (b):			-								-		_							
Foreign currency contracts		211		_		211				209		_		209		_				
Cross-currency swaps		188		-		188		-		86		_		86		_				
Total price risk management assets		399		_		399		_	- /	295				295						
Auction rate securities (c)		_		-		_		_	_	2		_			1.1	2				
Fotal assets	\$	766	\$	367	\$	399	\$	_	\$	1,166	\$	869	\$	295	\$	2				
			_		_				_	1,100		007	ۍ 	295	э —	_				

The information contained herein may not be copied, adapted or distributed and is not warranted to be accurate, complete or timely. The user assumes all risks for any damages or losses arising from any use of this information, except to the extent such damages or losses cannot be limited or excluded by applicable by Part lipagial conformation of the analysis of any damages or losses arising from any use of this information,

]	Decemb	er 31, 2	2016						Decemb	er 31,	2015			
		Fotal	L	evel 1	L	evel 2	L	evel 3	1	Fotal	L	evel 1	L	evel 2	L	evel 3	
Liabilities																	
Price risk management liabilities (b):																	
Interest rate swaps	\$	31	\$		\$	31	\$		\$	71	\$		\$	71	S	_	
Foreign currency contracts		27		-		27				1		_		1		_	
Total price risk management liabilities	\$	58	\$	_	\$	58	\$	-	\$	72	\$		\$	72	\$		
PPL Electric																	
Assets																	
Cash and cash equivalents	\$	13	\$	13	\$		\$	_	\$	47	\$	47	\$	_	\$		
Restricted cash and cash equivalents (a)		2		2		_		_		2		2		_		_	
Total assets	S	15	\$	15	\$	_	\$	_	\$	49	\$	49	\$	_	\$		
LKE																	
Assets																	
Cash and cash equivalents	\$	13	\$	13	\$	_	\$	_	\$	30	\$	30	\$		\$		
Cash collateral posted to counterparties (d)		3		3		_		_		9	÷	9	Ŷ		9		
Total assets	\$	16	\$	16	\$	-	\$	-	\$	39	\$	39	\$	_	\$	_	
Liabilities																	
Price risk management liabilities:																	
Interest rate swaps	\$	31	\$		\$	31	\$	_	\$	47	S		\$	47	\$	_	
Total price risk management liabilities	\$	31	\$	—	\$	31	\$	-	\$	47	\$	-	\$	47	\$		
G&E																	
Assets																	
Cash and cash equivalents	\$	5	\$	5	\$	_	\$		\$	19	\$	19	S		S	_	
Cash collateral posted to counterparties (d)		3		3						9		9				_	
Total assets	\$	8	\$	8	\$	-	\$	-	\$	28	\$	28	\$	-	\$	_	
Liabilities																	
Price risk management liabilities:																	
Interest rate swaps	\$	31	\$		\$	31	\$	_	\$	47	\$	_	S	47	S		
Total price risk management liabilities	\$	31	\$		\$	31	\$		\$	47	\$	_	\$	47	\$		
<u>KU</u>																	
Assets																	
Cash and cash equivalents	c	7	e	7	c		¢										
Fotal assets	\$	7	\$	7	\$		5		\$	11	\$	11	\$		\$		
10(4) 455615	3	/	3	1	\$		\$		\$	11	\$	11	\$	-	\$	-	

(a) Current portion is included in "Other current assets" and long-term portion is included in "Other noncurrent assets" on the Balance Sheets.

Current portion is included in "Price risk management assets" and "Other current liabilities" and noncurrent portion is included in "Price risk management assets" and "Other (b) deferred credits and noncurrent liabilities" on the Balance Sheets.

Included in "Other current assets" on the Balance Sheets. (c)

Included in "Other noncurrent assets" on the Balance Sheets. Represents cash collateral posted to offset the exposure with counterparties related to certain interest rate swaps under (d) master netting arrangements that are not offset.

Price Risk Management Assets/Liabilities - Interest Rate Swaps/Foreign Currency Contracts/Cross-Currency Swaps (PPL, LKE, LG&E and KU)

To manage interest rate risk, PPL, LKE, LG&E and KU use interest rate contracts such as forward-starting swaps, floating-to-fixed swaps and fixed-to-floating swaps. To manage foreign currency exchange risk, PPL uses foreign currency contracts such as forwards, options, and cross-currency swaps that contain characteristics of both interest rate and foreign currency contracts. An income approach is used to measure the fair value of these contracts, utilizing readily bservable inputs, such as forward interest rates (e.g., LIBOR and government security rates) and forward foreign currency exchange rates (e.g., GBP), as well

s inputs that may not be observable, such as credit valuation adjustments. In certain cases, market information cannot practicably be obtained to value credit risk and therefore internal models are relied upon. These models use projected probabilities of

214

default and estimated recovery rates based on historical observances. When the credit valuation adjustment is significant to the overall valuation, the intracts are classified as Level 3.

Nonrecurring Fair Value Measurements (PPL)

See Note 8 for information regarding the estimated fair value of the Supply segment's net assets as of the June 1, 2015 spinoff date.

Financial Instruments Not Recorded at Fair Value (All Registrants)

The carrying amounts of long-term debt on the Balance Sheets and their estimated fair values are set forth below. The fair values were estimated using an income approach by discounting future cash flows at estimated current cost of funding rates, which incorporate the credit risk of the Registrants. Long-term debt is classified as Level 2. The effect of third-party credit enhancements is not included in the fair value measurement.

	Dec	December 31, 2016						015
	Carrying Amount		F	air Value		Carrying Amount	F	air Value
PPL	\$ 18,	26	\$	21,355	\$	19,048	S	21,218
PPL Electric	2,	31		3,148		2,828		3,088
LKE	5,	65		5,439		5,088		5,384
LG&E	1,	17		1,710		1,642		1,704
KU	2,3	27		2,514		2,326		2,467

The carrying amounts of other current financial instruments (except for long-term debt due within one year) approximate their fair values because of their short-term nature.

17. Derivative Instruments and Hedging Activities

Risk Management Objectives

(All Registrants)

¹⁹L has a risk management policy approved by the Board of Directors to manage market risk associated with commodities, interest rates on debt issuances id foreign exchange (including price, liquidity and volumetric risk) and credit risk (including non-performance risk and payment default risk). The Risk anagement Committee, comprised of senior management and chaired by the Director-Risk Management, oversees the risk management function. Key risk control activities designed to ensure compliance with the risk policy and detailed programs include, but are not limited to, credit review and approval, validation of transactions, verification of risk and transaction limits, value-at-risk analyses (VaR, a statistical model that attempts to estimate the value of potential loss over a given holding period under normal market conditions at a given confidence level) and the coordination and reporting of the Enterprise Risk Management program.

Market Risk

Market risk includes the potential loss that may be incurred as a result of price changes associated with a particular financial or commodity instrument as well as market liquidity and volumetric risks. Forward contracts, futures contracts, options, swaps and structured transactions are utilized as part of risk management strategies to minimize unanticipated fluctuations in earnings caused by changes in commodity prices, interest rates and foreign currency exchange rates. Many of the contracts meet the definition of a derivative. All derivatives are recognized on the Balance Sheets at their fair value, unless NPNS is elected.

The following summarizes the market risks that affect PPL and its subsidiaries.

Interest rate risk

PPL and its subsidiaries are exposed to interest rate risk associated with forecasted fixed-rate and existing floating-rate debt issuances. PPL and WPD
hold over-the-counter cross currency swaps to limit exposure to market fluctuations on interest and principal payments from changes in foreign currency
exchange rates and interest rates. LKE and LG&E utilize over-the-counter interest rate swaps to limit exposure to market fluctuations on floating-rate
debt. PPL, LKE, LG&E and

215

Powered by Morningstar * Document Researchsm

The information contained herein may not be copied, adapted or distributed and is not warranted to be accurate, complete or timely. The user assumes all risks for any damages or losses arising from any use of this information, except to the extent such damages or losses cannot be limited or excluded by applicable law. Past financial performance is no quarantee of future recuite

KU utilize forward starting interest rate swaps to hedge changes in benchmark interest rates, when appropriate, in connection with future debt issuances. PPL and its subsidiaries are exposed to interest rate risk associated with debt securities and derivatives held by defined benefit plans. This risk is significantly mitigated to the extent that the plans are sponsored at, or sponsored on behalf of, the regulated domestic utilities and for certain plans at WPD due to the recovery mechanisms in place.

Foreign currency risk

PPL is exposed to foreign currency exchange risk primarily associated with its investments in and earnings of U.K. affiliates.

Commodity price risk

PPL is exposed to commodity price risk through its domestic subsidiaries as described below.

- PPL Electric is exposed to commodity price risk from its obligation as PLR; however, its PUC-approved cost recovery mechanism substantially eliminates its exposure to this risk. PPL Electric also mitigates its exposure to commodity price risk by entering into full-requirement supply agreements to serve its PLR customers. These supply agreements transfer the commodity price risk associated with the PLR obligation to the energy suppliers.
- LG&E's and KU's rates include certain mechanisms for fuel and fuel-related expenses. In addition, LG&E's rates include a mechanism for natural gas supply expenses. These mechanisms generally provide for timely recovery of market price fluctuations associated with these expenses.

Volumetric risk

PPL is exposed to volumetric risk through its subsidiaries as described below.

- WPD is exposed to volumetric risk which, is significantly mitigated as a result of the method of regulation in the U.K. Under the RIIO-ED1 price control period, recovery of such exposure occurs on a two year lag. See Note 1 for additional information on revenue recognition under RIIO-ED1.
- PPL Electric, LG&E and KU are exposed to volumetric risk on retail sales, mainly due to weather and other economic conditions for which there is limited mitigation between rate cases.

Equity securities price risk

- PPL and its subsidiaries are exposed to equity securities price risk associated with defined benefit plans. This risk is significantly mitigated at the regulated domestic utilities and for certain plans at WPD due to the recovery mechanisms in place.
- PPL is exposed to equity securities price risk from future stock sales and/or purchases.

redit Risk

Credit risk is the potential loss that may be incurred due to a counterparty's non-performance.

PPL is exposed to credit risk from "in-the-money" interest rate and foreign currency derivatives with financial institutions, as well as additional credit risk through certain of its subsidiaries, as discussed below.

In the event a supplier of LKE (through its subsidiaries LG&E and KU) or PPL Electric defaults on its obligation, those entities would be required to seek replacement power or replacement fuel in the market. In general, subject to regulatory review or other processes, appropriate incremental costs incurred by these entities would be recoverable from customers through applicable rate mechanisms, thus mitigating the financial risk for these entities.

PPL and its subsidiaries have credit policies in place to manage credit risk, including the use of an established credit approval process, daily monitoring of counterparty positions and the use of master netting agreements or provisions. These agreements generally include credit mitigation provisions, such as margin, prepayment or collateral requirements. PPL and its subsidiaries may request additional credit assurance, in certain circumstances, in the event that the counterparties' credit ratings fall below investment grade, their tangible net worth falls below specified percentages or their exposures exceed an established credit limit.



Source: PPL CORP, 10-K, February 17, 2017

Provide of the contract of the second of the

Master Netting Arrangements

et derivative positions on the balance sheets are not offset against the right to reclaim cash collateral (a receivable) or the obligation to return cash collateral (a payable) under master netting arrangements.

PPL had a \$19 million obligation to return cash collateral under master netting arrangements at December 31, 2016 and no obligation to return cash collateral at December 31, 2015.

LKE, LG&E and KU had no obligation to return cash collateral under master netting arrangements at December 31, 2016 and 2015.

PPL, LKE and LG&E posted \$3 million and \$9 million of cash collateral under master netting arrangements at December 31, 2016 and 2015.

KU did not post any cash collateral under master netting arrangements at December 31, 2016 and 2015.

See "Offsetting Derivative Instruments" below for a summary of derivative positions presented in the balance sheets where a right of setoff exists under these arrangements.

Interest Rate Risk

(All Registrants)

PPL and its subsidiaries issue debt to finance their operations, which exposes them to interest rate risk. Various financial derivative instruments are utilized to adjust the mix of fixed and floating interest rates in their debt portfolio, adjust the duration of the debt portfolio and lock in benchmark interest rates in anticipation of future financing, when appropriate. Risk limits under PPL's risk management program are designed to balance risk exposure to volatility in interest expense and changes in the fair value of the debt portfolio due to changes in benchmark interest rates. In addition, the interest rate risk of certain subsidiaries is potentially mitigated as a result of the existing regulatory framework or the timing of rate cases.

Cash Flow Hedges

(PPL)

Interest rate risks include exposure to adverse interest rate movements for outstanding variable rate debt and for future anticipated financings. Financial interest rate swap contracts that qualify as cash flow hedges may be entered into to hedge floating interest rate risk associated with both existing and atticipated debt issuances. PPL held no such contracts at December 31, 2016.

For 2016, 2015 and 2014, hedge ineffectiveness associated with interest rate derivatives was insignificant.

At December 31, 2016, PPL held an aggregate notional value in cross-currency interest rate swap contracts of \$802 million that range in maturity from 2017 through 2028 to hedge the interest payments and principal of WPD's U.S. dollar-denominated senior notes. In May 2016, \$460 million of WPD's U.S. dollar-denominated senior notes were repaid upon maturity and \$460 million notional value of cross-currency interest rate swap contracts matured. PPL recorded a \$46 million gain upon settlement of the cross-currency interest rate swap contracts, which largely offset a loss recorded on the revaluation of U.S. dollar-denominated senior notes.

Cash flow hedges are discontinued if it is no longer probable that the original forecasted transaction will occur by the end of the originally specified time period and any amounts previously recorded in AOCI are reclassified into earnings once it is determined that the hedged transaction is not probable of occurring.

PPL had no cash flow hedges reclassified into earnings associated with discontinued cash flow hedges in 2016 and an insignificant amount in 2014.

As a result of the June 1, 2015 spinoff of PPL Energy Supply, all PPL cash flow hedges associated with PPL Energy Supply were ineffective and discontinued - and therefore, reclassified into earnings during the second quarter of 2015 and reflected in discontinued operations for 2015. See Note 8 for additional information. PPL had no other cash flow hedges reclassified into earnings associated with discontinued cash flow hedges in 2015.

217

Powered by Morningstar * Document Research

The information contained herein may not be copied, adapted or distributed and is not warranted to be accurate, complete or timely. The user assumes all risks for any damages or losses arising from any use of this information, except to the extent such damages or losses cannot be limited or excluded by annliciable law. Past financial performance is no quarantee of future poults.

Becember 31, 2016, the accumulated net unrecognized after-tax gains (losses) on qualifying derivatives expected to be reclassified into earnings during are next 12 months is \$53 million. Amounts are reclassified as the hedged interest expense is recorded.

Economic Activity (PPL, LKE and LG&E)

LG&E enters into interest rate swap contracts that economically hedge interest payments on variable rate debt. Because realized gains and losses from the swaps, including terminated swap contracts, are recoverable through regulated rates, any subsequent changes in fair value of these derivatives are included in regulatory assets or liabilities until they are realized as interest expense. Realized gains and losses are recognized in "Interest Expense" on the Statements of Income at the time the underlying hedged interest expense is recorded. In December 2016, a swap with a notional amount of \$32 million was terminated. A cash settlement of \$9 million was paid on the terminated swap. The settlement is included in noncurrent regulatory assets on the Balance Sheet and in "Cash Flows from Operating Activities" on the Statement of Cash Flows. At December 31, 2016, LG&E held contracts with a notional amount of \$147 million that range in maturity through 2033.

Foreign Currency Risk

(PPL)

PPL is exposed to foreign currency risk, primarily through investments in and earnings of U.K. affiliates. PPL has adopted a foreign currency risk management program designed to hedge certain foreign currency exposures, including firm commitments, recognized assets or liabilities, anticipated transactions and net investments. In addition, PPL enters into financial instruments to protect against foreign currency translation risk of expected GBP earnings.

Net Investment Hedges

PPL enters into foreign currency contracts on behalf of a subsidiary to protect the value of a portion of its net investment in WPD. There were no such contracts outstanding at December 31, 2016.

At December 31, 2016 and 2015, PPL had \$21 million and \$19 million of accumulated net investment hedge after tax gains (losses) that were included in the foreign currency translation adjustment component of AOCI.

Economic Activity

PPL enters into foreign currency contracts on behalf of a subsidiary to economically hedge GBP-denominated anticipated earnings. At December 31, 2016, be total exposure hedged by PPL was approximately £1.9 billion (approximately \$2.6 billion based on contracted rates). These contracts had termination attes ranging from January 2017 through December 2018.

In the third quarter of 2016, PPL settled foreign currency hedges related to 2017 and 2018 anticipated earnings, resulting in receipt of \$310 million of cash entered into new hedges at current market rates. The notional amount of the settled hedges was approximately $\pounds1.3$ billion (approximately \$2.0 billion based on contracted rates) with termination dates from January 2017 through November 2018. The settlement did not have a significant impact on net income as the hedge values were previously marked to fair value and recognized in "Other Income (Expense) - net" on the Statement of Income.

Accounting and Reporting

(All Registrants)

All derivative instruments are recorded at fair value on the Balance Sheet as an asset or liability unless NPNS is elected. NPNS contracts for PPL and PPL Electric include certain full-requirement purchase contracts and other physical purchase contracts. Changes in the fair value of derivatives not designated as NPNS are recognized in earnings unless specific hedge accounting criteria are met and designated as such, except for the changes in fair values of LG&E's and KU's interest rate swaps that are recognized as regulatory assets or regulatory liabilities. See Note 6 for amounts recorded in regulatory assets and regulatory liabilities at December 31, 2016 and 2015.

See Note 1 for additional information on accounting policies related to derivative instruments.

218

(PPL)

ie following table presents the fair value and location of derivative instruments recorded on the Balance Sheets.

			Decembe	er 31	, 2016			December 31, 2015											
	 Derivatives designated as hedging instruments						designated struments				signated as ruments		Derivative as hedgin						
	 Assets		Liabilities		Assets		Liabilities		Assets		Liabilities	_	Assets		Liabilities				
Current:																			
Price Risk Management																			
Assets/Liabilities (a):																			
Interest rate swaps (b)	\$ -	\$		\$		\$	4	\$	_	\$	24	\$	_	S					
Cross-currency swaps (b)	32								35				_	4					
Foreign currency contracts	-		_		31		21		10		_		94						
Total current	32		_		31		25		45	_	24	-	94	-					
Noncurrent:				-		_				_		_	74						
Price Risk Management																			
Assets/Liabilities (a):																			
Interest rate swaps (b)							27						_		42				
Cross-currency swaps (b)	156		-		_		_		51						42				
Foreign currency contracts	_		_		180		6						105						
Total noncurrent	156		-		180	-	33		51	-	_	_	105	_	42				
Total derivatives	\$ 188	\$		\$	211	\$	58	\$	96	s	24	-	199	s	42				

(a) Current portion is included in "Price risk management assets" and "Other current liabilities" and noncurrent portion is included in "Price risk management assets" and "Other current liabilities" and noncurrent portion is included in "Price risk management assets" and "Other current liabilities" and noncurrent portion is included in "Price risk management assets" and "Other current liabilities" and noncurrent portion is included in "Price risk management assets" and "Other current liabilities" and noncurrent portion is included in "Price risk management assets" and "Other current liabilities" and noncurrent portion is included in "Price risk management assets" and "Other current liabilities" and noncurrent portion is included in "Price risk management assets" and "Other current liabilities" and noncurrent portion is included in "Price risk management assets" and "Other current liabilities" and noncurrent portion is included in "Price risk management assets" and "Other current liabilities" and noncurrent liabilities of the portion of the

(b)

Excludes accrued interest, if applicable.

The following tables present the pre-tax effect of derivative instruments recognized in income, OCI or regulatory assets and regulatory liabilities.

Derivative Relationships	Relationships OCI (Effective Port		Location of Gain (Loss) Recognized in Income on Derivative	Gain (Loss) Reclassified from AOCI into Income (Effective Portion)			Gain (Loss) Recogniz in Income on Derivat (Ineffective Portion a Amount Excluded fro Effectiveness Testing	ive Ind Dm
2016								37
Cash Flow Hedges:								
Interest rate swaps	\$	(21)	Interest Expense	S	(7)	\$		
Cross-currency swaps		130	Other Income (Expense) - net		116			
			Interest Expense		3			_
Total	\$	109		\$	112	\$		
Net Investment Hedges:				-		-		
Foreign currency contracts	\$	2						
2015								
Cash Flow Hedges:								
Interest rate swaps	\$	(34)	Interest Expense	\$	(11)	\$		
			Discontinued operations		_			(77)
Cross-currency swaps		60	Other Income (Expense) - net		49			
			Interest Expense		2			
Commodity contracts			Discontinued operations		13			7
Total	\$	26		\$	53	\$		(70)
Net Investment Hedges:								
Foreign currency contracts	\$	9						
			219					

reverse by wormingstan - Document nessance The information contained herein may not be copied, adapted or distributed and is not warranted to be accurate, complete or timely. The user assumes all risks for any damages or losses arising from any use of this information, except to the extent such damages or losses cannot be limited or excluded by applicable law. Past financial performance is no guarantee of future results.

Derivative Relationships	(Derivative Gain (Loss) Recognized in DCI (Effective Portion)	Location of Gain (Loss) Recognized in Income on Derivative	fre	ain (Loss) Rec om AOCI into (Effective Po	Income		in Income (Ineffecti Amount	ss) Recognized e on Derivative ve Portion and Excluded from eness Testing)		
2014											
Cash Flow Hedges:											
Interest rate swaps	¢	(01)									
Cross-currency swaps	3	(91)	Interest Expense	\$		(18)	\$			2	
cross-currency swaps		58	Other Income (Expense) - net			57					
Commedit			Interest Expense			4				-	
Commodity contracts Total			Discontinued operations			42					
	\$	(33)		\$		85	\$			2	
Net Investment Hedges:											
Foreign currency contracts	\$	23									
Derivatives Not Design Hedging Instrume		Lo	cation of Gain (Loss) Recognized in Income on Derivative		2	016		2015	,	2014	
Foreign currency contracts		Other Income (E	Expense) - net		\$	384	s	122	s	121	
Interest rate swaps		Interest Expense			÷	(7)	φ	(8)	3		
		Total			\$	377	S	114	S	(8)	
					÷	511	\$	114	3	113	
Derivatives Designat Hedging Instrume		Lo	cation of Gain (Loss) Recognized as Regulatory Liabilities/Assets		2	016		2015	2	014	
Interest rate swaps		Regulatory assets	s - noncurrent		\$	_	\$	(22)	\$	(66)	
Derivatives Not Design: Hedging Instrumer		Loca	ation of Gain (Loss) Recognized as Regulatory Liabilities/Assets		20	16		2015	2	014	
iterest rate swaps		Regulatory assets	- noncurrent		\$	7	\$	1	s	(12)	
2.V.D										()	

(LKE)

The following table presents the pre-tax effect of derivative instruments designated as cash flow hedges that are recognized in regulatory assets. All derivative instruments designated as cash flow hedges were terminated in 2015 and there is no activity in the current period.

Location of Gain (Loss)	20		2015	2014		
Regulatory assets - noncurrent	\$	-	\$	(22)	\$	(66)
			Regulatory assets nongurrant	Regulatory assate nongurrant	Regulatory assets - noncurrent \$ \$ (22)	Regulatory assets - noncurrent \$ - \$ (22) \$

(LG&E)

The following table presents the pre-tax effect of derivative instruments designated as cash flow hedges that are recognized in regulatory assets. All derivative instruments designated as cash flow hedges were terminated in 2015 and there is no activity in the current period.

Derivative Instruments	Location of Gain (Loss)	2016		2015	2014		
Interest rate swaps	Regulatory asset - noncurrent	\$	_	\$ (11)	\$	(33)	

(KU)

The following table presents the pre-tax effect of derivative instruments designated as cash flow hedges that are recognized in regulatory assets. All derivative instruments designated as cash flow hedges were terminated in 2015 and there is no activity in the current period.

Derivative Instruments	Location of Gain (Loss)	2	016	2015	2014		
Interest rate swaps	Regulatory assets - noncurrent	\$	_	\$ (11)	\$	(33)	
	220						

Powered by information contained herein may not be copied, adapted or distributed and is not warranted to be accurate, complete or timely. The user assumes all risks for any damages or losses arising from any use of this information, except to the extent such damages or losses cannot be limited or excluded by applicable law. Past financial performance is no guarantee of future results.

"KE and LG&E)

ie following table presents the fair value and the location on the Balance Sheets of derivatives not designated as hedging instruments.

		Decembe	r 31, 201	December 31, 2015					
		Assets	Li	Liabilities		Assets		Liabilities	
Current:									
Price Risk Management									
Assets/Liabilities (a):									
Interest rate swaps	\$	_	\$	4	\$	_	S	5	
Total current				4			-	5	
Noncurrent:								5	
Price Risk Management									
Assets/Liabilities (a):									
Interest rate swaps		_		27				42	
Total noncurrent		_		27				42	
Total derivatives	8		\$	31	¢		6	42	

(a) Represents the location on the Balance Sheets.

The following tables present the pre-tax effect of derivatives not designated as cash flow hedges that are recognized in income or regulatory assets.

Derivative Instruments	Location of Gain (Loss)	2	016	2	015	2014		
Interest rate swaps	Interest Expense	\$	(7)	\$	(8)	\$	(8)	
Derivative Instruments	Location of Gain (Loss)	20	16	20	015		2014	
Interest rate swaps	Regulatory assets - noncurrent	\$	7	\$	1	\$	(12)	

(PPL, LKE, LG&E and KU)

ffsetting Derivative Instruments

PPL, LKE, LG&E and KU or certain of their subsidiaries have master netting arrangements in place and also enter into agreements pursuant to which they purchase or sell certain energy and other products. Under the agreements, upon termination of the agreement as a result of a default or other termination event, the non-defaulting party typically would have a right to set off amounts owed under the agreement against any other obligations arising between the two parties (whether under the agreement or not), whether matured or contingent and irrespective of the currency, place of payment or place of booking of the obligation.

PPL, LKE, LG&E and KU have elected not to offset derivative assets and liabilities and not to offset net derivative positions against the right to reclaim cash collateral pledged (an asset) or the obligation to return cash collateral received (a liability) under derivatives agreements. The table below summarizes the derivative positions presented in the balance sheets where a right of setoff exists under these arrangements and related cash collateral received or pledged.

		Assets							Liabilities									
				Eligible for	Offset					Eligible			or (Offset				
	(Cash Derivative Collateral Gross Instruments Received Net		Net	Gross			Derivative Instruments	Cash Collateral Pledged		-	Net						
December 31, 2016							-						-					
Treasury Derivatives																		
PPL	\$	399	\$	27		19	\$	353	\$	58	\$	27	S	3	S	28		
LKE				_						31			Ŷ	3	Ψ	28		
LG&E		_		—		_		_		31		_		3		28		
					221													

The information contained herein may not be copied, adapted or distributed and is not warranted to be accurate, complete or timely. The user assumes all risks for any damages or losses arising from any use of this information, except to the extent such damages or losses cannot be limited or excluded by applicable law. Past financial performance is no guarantee of future results.

	 Assets							Liabilities									
			Eligible fo	or Off	fset						Eligible	for O	offset				
	 Derivative Gross Instruments		Cash Collateral Received		Net		Gross			erivative struments	Cash Collateral Pledged			Net			
December 31, 2015																	
Treasury Derivatives																	
PPL	\$ 295	\$	25	\$		\$	270	\$	72	\$	25	\$	9	s	38		
LKE	—		_				_		47		_		9		38		
LG&E	_		_		_		_		47				9		38		

Credit Risk-Related Contingent Features

Certain derivative contracts contain credit risk-related contingent features, which when in a net liability position, would permit the counterparties to require the transfer of additional collateral upon a decrease in the credit ratings of PPL, LKE, LG&E and KU or certain of their subsidiaries. Most of these features would require the transfer of additional collateral or permit the counterparty to terminate the contract if the applicable credit rating were to fall below investment grade. Some of these features also would allow the counterparty to require additional collateral upon each downgrade in credit rating at levels that remain above investment grade. In either case, if the applicable credit rating were to fall below investment grade, and assuming no assignment to an investment grade affiliate were allowed, most of these credit contingent features require either immediate payment of the net liability as a termination payment or immediate and ongoing full collateralization on derivative instruments in net liability positions.

Additionally, certain derivative contracts contain credit risk-related contingent features that require adequate assurance of performance be provided if the other party has reasonable concerns regarding the performance of PPL's, LKE's, LG&E's and KU's obligations under the contracts. A counterparty demanding adequate assurance could require a transfer of additional collateral or other security, including letters of credit, cash and guarantees from a creditworthy entity. This would typically involve negotiations among the parties. However, amounts disclosed below represent assumed immediate payment or immediate and ongoing full collateralization for derivative instruments in net liability positions with "adequate assurance" features.

(PPL, LKE and LG&E)

At December 31, 2016, derivative contracts in a net liability position that contain credit risk-related contingent features, collateral posted on those positions nd the related effect of a decrease in credit ratings below investment grade are summarized as follows:

	1	PPL	LKE	L	G&E
Aggregate fair value of derivative instruments in a net liability position with credit risk-related contingent features	\$	13	\$ 13	\$	13
Aggregate fair value of collateral posted on these derivative instruments		3	3		3
Aggregate fair value of additional collateral requirements in the event of a credit downgrade below investment grade (a)		10	10		10

(a) Includes the effect of net receivables and payables already recorded on the Balance Sheet.

18. Goodwill and Other Intangible Assets

Goodwill

(PPL)

The changes in the carrying amount of goodwill by segment were:

	 U.K. Regulated				Kentucky	Regul	ated	Total				
	2016		2015		2016		2015		2016		2015	
Balance at beginning of period (a)	\$ 2,888	\$	3,005	\$	662	\$	662	\$	3,550	\$	3,667	
Effect of foreign currency exchange rates	(490)		(117)						(490)		(117)	
Balance at end of period (a)	\$ 2,398	\$	2,888	\$	662	\$	662	\$	3,060	\$	3,550	
		2	22									

) There were no accumulated impairment losses related to goodwill.

Other Intangible Assets

(PPL)

The gross carrying amount and the accumulated amortization of other intangible assets were:

	Decem	ber 31, 2016			2015		
	Gross Carrying Amount	Accumu Amortiz		Car	ross rying iount		Accumulated
Subject to amortization:							
Contracts (a)	\$ 405	\$	325	\$	407	\$	300
Land and transmission rights	362		115		337		111
Emission allowances/RECs (b)	2				5		
Licenses and other	6		2		10		5
Total subject to amortization	775		442		759		416
Not subject to amortization due to indefinite life:							
Land and transmission rights	19				33		
Easements (c)	348		_		303		
Total not subject to amortization due to indefinite life	 367				336		
Total	\$ 1,142	\$	442	\$	1,095	\$	416

(a) Gross carrying amount includes the fair value at the acquisition date of the OVEC power purchase contract and coal contracts with terms favorable to market recognized as a result of the 2010 acquisition of LKE by PPL. Offsetting regulatory liabilities were recorded related to these contracts, which are being amortized over the same period as the intangible assets, eliminating any income statement impact. This is referred to as "regulatory offset" in the tables below. See Note 6 for additional information. (b)

Emission allowances/RECs are expensed when consumed or sold; therefore, there is no accumulated amortization.

The increase during 2016 was primarily from increases at WPD.

urrent intangible assets are included in "Other current assets" and long-term intangible assets are included in "Other intangibles" on the Balance Sheets.

Amortization Expense was as follows:

	2016	2016		015	2014
Intangible assets with no regulatory offset	\$	6	\$	6	\$ 6
Intangible assets with regulatory offset		24		51	47
Total	\$	30	\$	57	\$ 53

Amortization expense for each of the next five years, excluding insignificant amounts for consumption of emission allowances/RECs, is estimated to be:

	20	2017			2	2019	2	020	2021
Intangible assets with no regulatory offset	\$	6	\$	6	\$	6	\$	6	\$ 6
Intangible assets with regulatory offset		9		9		9		8	8
Total	\$	15	\$	15	\$	15	\$	14	\$ 14
Total	\$	15	\$	15	\$	15	\$	14	\$

223

The information contained herein may not be copied, adapted or distributed and is not warranted to be accurate, complete or timely. The user assumes all risks for any damages or losses arising from any use of this information, except to the extent such damages or losses cannot be limited or excluded by annicable law. Past linancial performance is no guarantee of future results

"PL Electric)

ie gross carrying amount and the accumulated amortization of other intangible assets were:

	_	Decemb	per 31, 2016		Decemb	er 31,	2015
		Gross Carrying Amount	Accumulated Amortization		Gross Carrying Amount		Accumulated
Subject to amortization:							
Land and transmission rights	\$	341	\$ 11	2 \$	316	S	108
Licenses and other		3		1	4		100
Total subject to amortization		344	11	3	320		109
Not subject to amortization due to indefinite life:							
Land and transmission rights		20	_		33		_
Total	\$	364	\$ 11	3 \$	353	\$	109
						-	

Intangible assets are shown as "Intangibles" on the Balance Sheets.

Amortization expense was insignificant in 2016, 2015 and 2014 and is expected to be insignificant in future years.

(LKE)

The gross carrying amount and the accumulated amortization of other intangible assets were:

	 Decem	ber 31	, 2016	Decemb	er 3	1, 2015
	Gross Carrying Amount	_	Accumulated Amortization	Gross Carrying Amount		Accumulated Amortization
Subject to amortization:						
Coal contracts (a)	\$ 269	\$	269	\$ 269	S	252
Land and transmission rights	21		3	21		2
Emission allowances (b)			_	3		_
OVEC power purchase agreement (c)	126		49	126		42
Total subject to amortization	\$ 416	\$	321	\$ 419	\$	296

(a) Gross carrying amount represents the fair value at the acquisition date of coal contracts with terms favorable to market recognized as a result of the 2010 acquisition by PPL. An offsetting regulatory liability was recorded related to these contracts, which was amortized over the same period as the intangible assets, eliminating any income statement impact. See Note 6 for additional information.

(b) Emission allowances are expensed when consumed or sold; therefore, there is no accumulated amortization.

(c) Gross carrying amount represents the fair value at the acquisition date of the OVEC power purchase contract recognized as a result of the 2010 acquisition by PPL. An offsetting regulatory liability was recorded related to this contract, which is being amortized over the same period as the intangible asset, eliminating any income statement impact. See Note 6 for additional information.

Long-term intangible assets are presented as "Other intangibles" on the Balance Sheets.

Amortization expense was as follows:

							2016		2015		2014	
Intangible assets with no regulatory offset							\$	1	\$	_	\$	
Intangible assets with regulatory offset								24		51		47
Total							\$	25	\$ 	51	\$	47
Amortization expense for each of the next five	e years is estimat	ted to	be:									
			2017		2018		2019		2020		2021	
Intangible assets with regulatory offset		\$		9	\$	9	\$ 	9	\$ 	8	\$	8
				224								

Source: PPL CORP, 10-K, February 17, 2017

The information contained herein may not be copied, adapted or distributed and is not warranted to be accurate, complete or timely. The user assumes all risks for any damages or losses arising from any use of this information, except to the extent such damages or losses cannot be limited or excluded by annihilable by Paet financial or formation of future markets.

" G&E)

le gross carrying amount and the accumulated amortization of other intangible assets were:

	Decemb	er 31, 201	16	Decemb	er 31,	2015
	Gross Carrying Amount		umulated ortization	Gross Carrying Amount		Accumulated Amortization
Subject to amortization:						
Coal contracts (a)	\$ 124	\$	124	\$ 124	\$	116
Land and transmission rights	7		1	7		1
Emission allowances (b)	_		_	1		_
OVEC power purchase agreement (c)	87		34	87		29
Total subject to amortization	\$ 218	\$	159	\$ 219	\$	146

(a) Gross carrying amount represents the fair value at the acquisition date of coal contracts with terms favorable to market recognized as a result of the 2010 acquisition by PPL. An offsetting regulatory liability was recorded related to these contracts, which was amortized over the same period as the intangible assets, eliminating any income statement impact. See Note 6 for additional information.

(b) Emission allowances are expensed when consumed or sold; therefore, there is no accumulated amortization.

(c) Gross carrying amount represents the fair value at the acquisition date of the OVEC power purchase contract recognized as a result of the 2010 acquisition by PPL. An offsetting regulatory liability was recorded related to this contract, which is being amortized over the same period as the intangible asset, eliminating any income statement impact. See Note 6 for additional information.

Long-term intangible assets are presented as "Other intangibles" on the Balance Sheets.

Amortization expense was as follows:

					2016		2015			2014	
Intangible assets with regulatory offset					\$	13	\$	24	\$		23
Amortization expense for each of the next five y	ears is estimated to b	e:									
		2017	2018		 2019		2020			2021	
stangible assets with regulatory offset	\$	6	\$	6	\$	6	\$	6	S		6

(KU)

The gross carrying amount and the accumulated amortization of other intangible assets were:

	 Decemb	er 31, 20	16	Decemb	er 31,	2015
	Gross Carrying Amount		cumulated ortization	Gross Carrying Amount		Accumulated Amortization
Subject to amortization:						
Coal contracts (a)	\$ 145	\$	145	\$ 145	\$	136
Land and transmission rights	14		2	14		1
Emission allowances (b)	_			2		-
OVEC power purchase agreement (c)	39		15	39		13
Total subject to amortization	\$ 198	\$	162	\$ 200	\$	150

(a) Gross carrying amount represents the fair value at the acquisition date of coal contracts with terms favorable to market recognized as a result of the 2010 acquisition by PPL. An offsetting regulatory liability was recorded related to these contracts, which was amortized over the same period as the intangible assets, eliminating any income statement impact. See Note 6 for additional information.

(b) Emission allowances are expensed when consumed or sold; therefore, there is no accumulated amortization.

(c) Gross carrying amount represents the fair value at the acquisition date of the OVEC power purchase contract recognized as a result of the 2010 acquisition by PPL. An offsetting regulatory liability was recorded related to this contract, which is being amortized over the same period as the intangible asset, eliminating any income statement impact. See Note 6 for additional information.

Long-term intangible assets are presented as "Other intangibles" on the Balance Sheets.

Source: PPL CORP, 10-K, February 17, 2017

nortization expense was as follows:

					2016			2015			2014	
				\$		1	\$		_	S		_
						11			27			24
				\$		12	\$		27	\$		24
timated t	o be:											
	2017		2018		2019			2020			2021	
	timated t	stimated to be: 2017				stimated to be:	stimated to be:	s 1 s 11 s 11 s 12 s stimated to be:	$\begin{array}{c c} \hline $ & 1 \\ \hline $ \\ $ \\ $ \\ \hline $ \\ $ \\ $ \\ $ \\ \hline $ \\ $ \\ $ \\ $ \\ $ \\ $ \\ $ \\ $ \\ $ \\ $ \\$	s 1 s $-$ 11 27 s 12 s 27 stimated to be:	$\begin{array}{c ccccccccccccccccccccccccccccccccccc$	$\begin{array}{c ccccccccccccccccccccccccccccccccccc$

19. Asset Retirement Obligations

(PPL)

WPD has recorded conditional AROs required by U.K. law related to treated wood poles, gas-filled switchgear and fluid-filled cables.

(PPL and PPL Electric)

PPL Electric has identified legal retirement obligations for the retirement of certain transmission assets that could not be reasonably estimated due to indeterminable settlement dates. These assets are located on rights-of-way that allow the grantor to require PPL Electric to relocate or remove the assets. Since this option is at the discretion of the grantor of the right-of-way, PPL Electric is unable to determine when these events may occur.

(PPL, LKE, LG&E and KU)

LG&E's and KU's AROs are primarily related to the final retirement of assets associated with generating units. LG&E also has AROs related to natural gas mains and wells. LG&E's and KU's transmission and distribution lines largely operate under perpetual property easement agreements, which do not generally require restoration upon removal of the property. Therefore, no material AROs are recorded for transmission and distribution assets. As described in Notes 1 and 6, for LKE, LG&E and KU, all ARO accretion and depreciation expenses are reclassified as a regulatory asset. ARO regulatory assets associated with approved ECR projects for CCRs are amortized to expense over a period of 10 to 25 years based on retirement expenditures made related to the obligation. For other AROs, at the time of retirement, the related ARO regulatory asset is offset against the associated cost of removal regulatory liability, PP&E and ARO ability.

The changes in the carrying amounts of AROs were as follows.

	 1	PPL		L	KE		LC	G&E		ł	κU	
	2016		2015	2016		2015	2016		2015	 2016		2015
ARO at beginning of period	\$ 586	\$	336	\$ 535	\$	285	\$ 175	\$	74	\$ 360	s	211
Accretion	24		19	22		18	7		5	15		13
Obligations incurred			5			5			3	_		2
Changes in estimated timing or cost	(84)		235	(95)		234	(19)		98	(76)		136
Effect of foreign currency exchange rates	(9)		(2)	-			_					
Obligations settled	(29)		(7)	(29)		(7)	(18)		(5)	(11)		(2)
ARO at end of period	\$ 488	\$	586	\$ 433	\$	535	\$ 145	\$	175	\$ 288	\$	360

LKE recorded decreases of \$114 million (\$90 million at KU and \$24 million at LG&E) to the existing AROs during 2016 related to the closure of CCR impoundments. These revisions are the result of changes in closure plans related to expected costs and timing of closures. Further changes to AROs, capital plans or operating costs may be required as estimates of future cash flows are refined based on closure developments and regulatory or legal proceedings.

LKE recorded increases of \$228 million (\$139 million at KU and \$89 million at LG&E) to the existing AROs during 2015 as a result of an engineering study that was performed, in connection with the final CCR rule, providing clarity on projected CCR closure costs and revisions in the timing and amounts of future expected cash flows. Further increases to AROs or changes to current capital plans or to operating costs may be required as estimates of future cash flows are refined based on closure developments, groundwater monitoring results and regulatory or legal proceedings.

226

Powered by Morningstar " Document Researchsm

The information contained herein may not be copied, adapted or distributed and is not warranted to be accurate, complete or timely. The user assumes all risks for any damages or losses arising from any use of this information, except to the extent such damages or losses cannot be limited or excluded by applicable law. Past financial performance is no quarantee of future results

e Note 13 for information on the final CCR rule and Note 6 for information on the rate recovery applications with the KPSC.

20. Accumulated Other Comprehensive Income (Loss)

(PPL and LKE)

The after-tax changes in AOCI by component for the years ended December 31 were as follows.

			 Unrealized	d gai	ns (losses)				Defined b	oenefi	t plans		
	tr	Foreign currency canslation ljustments	Available- for-sale securities		Qualifying derivatives	-	Equity investees' AOCI		Prior service costs		Actuarial gain (loss)		Total
PPL									0000		(1033)		Total
December 31, 2013	\$	(11)	\$ 172	\$	94	\$	1	\$	(6)	\$	(1,815)	\$	(1,565)
Amounts arising during the year	-	(275)	 35		(10)		_	-	5	-	(509)	9	(754)
Reclassifications from AOCI			(6)		(64)		_		4		111		(754)
Net OCI during the year		(275)	 29		(74)			-	9		(398)	-	(709)
December 31, 2014	\$	(286)	\$ 201	\$	20	\$	1	\$	3	\$	(2,213)	\$	(2,274)
Amounts arising during the year		(234)	8		26				(9)		(366)		(575)
Reclassifications from AOCI		_	(2)		2		(1)		(-)		146		(373)
Net OCI during the year		(234)	6		28		(1)	_	(9)	-	(220)		(430)
Distribution of PPL Energy Supply (See Note 8)		_	(207)		(55)	s			(2)		238		
December 31, 2015	\$	(520)	\$ -	\$	(7)	\$	_	\$	(6)	\$	(2,195)	\$	(24)
Amounts arising during the year		(1,107)	_		91				(3)		(61)		(1,080)
eclassifications from AOCI		_	_		(91)		(1)		1		121		30
et OCI during the year		(1,107)	 _		_		(1)		(2)	-	60		(1,050)
December 31, 2016	\$	(1,627)	\$ 	\$	(7)	\$	(1)	\$	(8)	\$	(2,135)	\$	(3,778)
				_					(-)	-	(1,100)		(3,770)
LKE													
December 31, 2013						\$	1	\$	(2)	6		6	
Amounts arising during the year						9	1	2	(2)	\$	14	\$	13
Reclassifications from AOCI							(1)		(7)		(50)		(57)
Net OCI during the year							(1)		(6)		(1)		(1)
December 31, 2014						\$	(1)	\$	(8)	\$	(51)	\$	(58)
						9		9	(8)	9	(37)	2	(45)
Amounts arising during the year									(3)		(4)		(7)
Reclassifications from AOCI							_		1		5		6
Net OCI during the year							_		(2)		1		(1)
December 31, 2015						\$		\$	(10)	\$	(36)	\$	(46)
								_		_			
Amounts arising during the year											(27)		(27)
Reclassifications from AOCI							(1)		2		(27)		3
Net OCI during the year							(1)		2	-	(25)		(24)
December 31, 2016						\$	(1)	\$	(8)	\$	(61)	\$	(70)
							(1)		(3)	4	(01)	9	(70)

The following table presents PPL's gains (losses) and related income taxes for reclassifications from AOCI for the years ended December 31, 2016 and 2015. LKE amounts are insignificant for the years ended December 31, 2016 and 2015. The defined benefit plan components of AOCI are not reflected in their entirety in the statement of income; rather, they are included in the

Source: PPL CORP, 10-K, February 17, 2017

Powered by Morningstar * Document Researchsm

The information contained herein may not be copied, adapted or distributed and is not warranted to be accurate, complete or timely. The user assumes all risks for any damages or losses arising from any use of this information, except to the extent such damages or losses cannot be limited or excluded by applicable law. Past financial performance is no guarantee of future results.

computation of net periodic defined benefit costs (credits) and subject to capitalization. See Note 11 for additional information.

	 Р	PL		
Details about AOCI	2016		2015	Affected Line Item on the Statements of Income
Available-for-sale securities	\$ —	\$	4	Other Income (Expense) - net
Total Pre-tax			4	
Income Taxes	—		(2)	
Total After-tax			2	
Qualifying derivatives				
Interest rate swaps	(7)		(11)	Interest Expense
			(77)	Discontinued operations
Cross-currency swaps	116		49	Other Income (Expense) - net
	3		2	Interest Expense
Commodity contracts	—		20	Discontinued operations
Total Pre-tax	 112		(17)	
Income Taxes	(21)		15	
Total After-tax	91		(2)	
Equity Investees' AOCI	1		1	Other Income (Expense) - net
Total Pre-tax	1		1	
Income Taxes	_			
Total After-tax	1		1	
Defined benefit plans				
Prior service costs	(2)			
Net actuarial loss	(156)		(192)	
, otal Pre-tax	 (158)		(192)	
Income Taxes	36		46	
Total After-tax	 (122)		(146)	
Total reclassifications during the year	\$ (30)	\$	(145)	

21. New Accounting Guidance Pending Adoption

(All Registrants)

Accounting for Revenue from Contracts with Customers

In May 2014, the Financial Accounting Standards Board (FASB) issued accounting guidance that establishes a comprehensive new model for the recognition of revenue from contracts with customers. This model is based on the core principle that revenue should be recognized to depict the transfer of promised goods or services to customers in an amount that reflects the consideration to which the entity expects to be entitled in exchange for those goods or services.

For public business entities, this guidance can be applied using either a full retrospective or modified retrospective transition method, beginning in annual reporting periods after December 15, 2017 and interim periods within those years. Public business entities may early adopt this guidance in annual reporting periods beginning after December 15, 2016. The Registrants will adopt this guidance effective January 1, 2018.

The Registrants have performed an assessment of a significant portion of their revenue under this new guidance to determine its effect on their current revenue recognition policies, and at this time they do not believe it will have a material impact. However, the Registrants will continue to monitor the development of industry specific application guidance which could have an impact on their assessments. The Registrants will determine the transition method they will apply after the industry specific application guidance is final and the implications of using either the full retrospective or modified retrospective transition methods are known.

Powered by Morningstar * Document Researchsm

The information contained herein may not be copied, adapted or distributed and is not warranted to be accurate, complete or timely. The user assumes all risks for any damages or losses arising from any use of this information, except to the extent such damages or losses cannot be limited or excluded by applicable law. Past financial performance is no guarantee of future period.

Accounting for Leases

February 2016, the FASB issued accounting guidance for leases. This new guidance requires lessees to recognize a right-of-use asset and a lease liability for virtually all of their leases (other than leases that meet the definition of a short-term lease). For income statement purposes, the FASB retained a dual model for lessees, requiring leases to be classified as either operating or finance. Operating leases will result in straight-line expense (similar to current operating leases) while finance leases will result in a front-loaded expense pattern (similar to current capital leases). Classification will be based on criteria that are largely similar to those applied in current lease accounting, but without explicit bright lines.

Lessor accounting under the new guidance is similar to the current model, but updated to align with certain changes to the lessee model and the new revenue recognition standard. Similar to current practice, lessors will classify leases as operating, direct financing, or sales-type.

The standard is effective for public companies for fiscal years, and interim periods within those fiscal years, beginning after December 15, 2018. Early adoption is permitted. The new standard must be adopted using a modified retrospective transition, and provides for certain practical expedients. Transition will require application of the new guidance at the beginning of the earliest comparative period presented.

The Registrants are currently assessing the impact of adopting this guidance.

Accounting for Financial Instrument Credit Losses

In June 2016, the FASB issued accounting guidance that requires the use of a current expected credit loss (CECL) model for the measurement of credit losses on financial instruments within the scope of this guidance, which includes accounts receivable. The CECL model requires an entity to measure credit losses using historical information, current information and reasonable and supportable forecasts of future events, rather than the incurred loss impairment model required under current GAAP.

For public business entities, this guidance will be applied using a modified retrospective approach and is effective for fiscal years beginning after December 15, 2019, and interim periods within those years. All entities may early adopt this guidance beginning after December 15, 2018, including interim periods within those years.

The Registrants are currently assessing the impact of adopting this guidance and the period they will adopt it.

Simplifying the Test for Goodwill Impairment

In January 2017, the FASB issued accounting guidance that simplifies the test for goodwill impairment by eliminating the second step of the quantitative st. The second step of the quantitative test requires a calculation of the implied fair value of goodwill, which is determined in the same manner as the nount of goodwill in a business combination. Under this new guidance, an entity will now compare the estimated fair value of a reporting unit with its carrying value and recognize an impairment charge for the amount the carrying amount exceeds the fair value of the reporting unit.

For public business entities, this guidance will be applied prospectively and is effective for annual or any interim goodwill impairment tests for fiscal years beginning after December 15, 2019. All entities may early adopt this guidance for interim or annual goodwill impairment tests performed on testing dates after January 1, 2017.

The Registrants are currently assessing the impact of adopting this guidance and the period they will adopt it.

2	2	0
4	4	9

Powered by Morningstar * Document Research SM

The information contained herein may not be copied, adapted or distributed and is not warranted to be accurate, complete or timely. The user assumes all risks for any damages or losses arising from any use of this information, except to the extent such damages or losses cannot be limited or excluded by applicable law. Past financial performance is no guarantee of future results.

^CHEDULE I - PPL CORPORATION ONDENSED UNCONSOLIDATED STATEMENTS OF COMPREHENSIVE INCOME FOR THE YEARS ENDED DECEMBER 31,

(Millions of Dollars, except share data)

	_	2016	_	2015		2014
Operating Revenues	\$	-	\$	-	\$	
Operating Expenses						
Other operation and maintenance		2		9		16
Total Operating Expenses		2		9		16
Operating Loss		(2)		(9)		(16)
Other Income (Expense) - net						
Equity in earnings of subsidiaries		1,915		711		1,776
Other income (expense)		(1)		(15)		(18)
Total	_	1,914	_	696		1,758
Interest Expense		8		9		15
Interest Expense with Affiliates	_	10	_	10	_	10
Income Before Income Taxes		1,894		668		1,717
ncome Taxes	_	(8)		(14)		(20)
Net Income	\$	1,902	\$	682	\$	1,737
Comprehensive Income Attributable to PPL Shareowners	<u>s</u>	852	\$	252	\$	1,028
Earnings Per Share of Common Stock:						
Net Income Available to PPL Common Shareowners:						
Basic	\$	2.80	\$	1.01	\$	2.64
Diluted	\$	2.79	\$	1.01	\$	2.61
Weighted-Average Shares of Common Stock Outstanding (in thousands)						
Basic		677,592		669,814		653,504
Diluted		680,446		672,586		665,973

The accompanying Notes to Condensed Unconsolidated Financial Statements are an integral part of the financial statements.

230

The information contained herein may not be copied, adapted or distributed and is not warranted to be accurate, complete or timely. The user assumes all risks for any damages or losses arising from any use of this information, except to the extent such damages or losses cannot be limited or excluded by annihilable law. Past financial performance is no guarantee of future neutron.

CHEDULE I - PPL CORPORATION ONDENSED UNCONSOLIDATED STATEMENTS OF CASH FLOWS FOR THE YEARS ENDED DECEMBER 31,

(Millions of Dollars)

Cach Flows from Organization Anti- 11		2016		2015	2014	
Cash Flows from Operating Activities						
Net cash provided by (used in) operating activities	5	1,563	\$	993	\$	1,633
Cash Flows from Investing Activities						
Capital contributions to affiliated subsidiaries		(308)		(491)		(1,045)
Return of capital from affiliated subsidiaries		(000)		112		247
Net cash provided by (used in) investing activities		(308)	_	(379)	_	(798)
Cash Flows from Financing Activities						
Issuance of equity, net of issuance costs		144		203		1,074
Net increase (decrease) in short-term debt with affiliates		(341)		215		(913)
Payment of common stock dividends		(1,030)		(1,004)		(967)
Contract adjustment payments on Equity Units		(1,000)		(1,004)		(22)
Other		(24)		(28)		. ,
Net cash provided by (used in) financing activities		(1,251)		(614)		(7) (835)
Net Increase (Decrease) in Cash and Cash Equivalents						
Cash and Cash Equivalents at Beginning of Period						
Cash and Cash Equivalents at End of Period	\$	4	\$	_	\$	
upplemental Disclosures of Cash Flow Information:						
Cash Dividends Received from Subsidiaries	\$	1,510	\$	1,198	\$	1,388

The accompanying Notes to Condensed Unconsolidated Financial Statements are an integral part of the financial statements.

231

Source: PPL CORP, 10-K, February 17, 2017 Powered by Morningstar® Document ResearchSM The information contained herein may not be copied, adapted or distributed and is not warranted to be accurate, complete or timely. The user assumes all risks for any damages or losses arising from any use of this information, except to the extent such damages or losses cannot be limited or excluded by annicable law. Past financial performance is no guarantee of future results.

CHEDULE I - PPL CORPORATION

ONDENSED UNCONSOLIDATED BALANCE SHEETS AT DECEMBER 31,

willions of Dollars, shares in thousands)

Assets	2016	2015
Current Assets		
Cash and cash equivalents	\$ 4	e.
Accounts Receivable	3 4	5 -
Other	7	1/
Affiliates	10	10
Price risk management assets	63	139
Total Current Assets	84	169
Investments		
Affiliated companies at equity	10,160	10,479
Other Noncurrent Assets		
Deferred income taxes	70	100
Price risk management assets	284	133
Other noncurrent assets	1	155
Total Other Noncurrent Assets	355	234
Total Assets	\$ 10,599	\$ 10,882
Liabilities and Equity		
Current Liabilities		
Current Liabilities Short-term debt with affiliates	S 44	S 385
Current Liabilities Short-term debt with affiliates Accounts payable with affiliates	\$ 44 30	
Current Liabilities Short-term debt with affiliates Accounts payable with affiliates Dividends	30	16
Current Liabilities Short-term debt with affiliates Accounts payable with affiliates Dividends Price risk management liabilities		16 255
Current Liabilities Short-term debt with affiliates Accounts payable with affiliates Dividends	30 259	16 255
Current Liabilities Short-term debt with affiliates Accounts payable with affiliates Dividends Price risk management liabilities	30 259 237	\$ 385 16 255 268 924
Current Liabilities Short-term debt with affiliates Accounts payable with affiliates Dividends Price risk management liabilities Other current liabilities	30 259 237 20	16 255 268
Current Liabilities Short-term debt with affiliates Accounts payable with affiliates Dividends Price risk management liabilities Other current liabilities Total Current Liabilities Deferred Credits and Other Noncurrent Liabilities	30 259 237 20 590	16 255 268
Current Liabilities Short-term debt with affiliates Accounts payable with affiliates Dividends Price risk management liabilities Other current liabilities Total Current Liabilities Deferred Credits and Other Noncurrent Liabilities	30 259 237 20 590 110	16 255 268 924 39
Current Liabilities Short-term debt with affiliates Accounts payable with affiliates Dividends Price risk management liabilities Other current liabilities Total Current Liabilities Deferred Credits and Other Noncurrent Liabilities	30 259 237 20 590 110 7	16 255 268 924 39 7
Current Liabilities Short-term debt with affiliates Accounts payable with affiliates Dividends Price risk management liabilities Other current liabilities Total Current Liabilities Deferred Credits and Other Noncurrent Liabilities Equity Common stock - \$0.01 par value (a)	30 259 237 20 590 110 7 9,841	16 255 268
Current Liabilities Short-term debt with affiliates Accounts payable with affiliates Dividends Price risk management liabilities Other current liabilities Total Current Liabilities Deferred Credits and Other Noncurrent Liabilities Equity Common stock - \$0.01 par value (a) Additional paid-in capital	30 259 237 20 590 110 7 9,841 3,829	16 255 268 924 39 7 9,687 2,953
Current Liabilities Short-term debt with affiliates Accounts payable with affiliates Dividends Price risk management liabilities Other current liabilities Total Current Liabilities Deferred Credits and Other Noncurrent Liabilities Equity Common stock - \$0.01 par value (a) Additional paid-in capital Eamings reinvested	30 259 237 20 590 110 7 9,841	16 255 268

(a)1,560,000 shares authorized; 679,731 shares issued and outstanding at December 31, 2016; 780,000 shares authorized; 673,857 shares issued and outstanding at December 31, 2015.

The accompanying Notes to Condensed Unconsolidated Financial Statements are an integral part of the financial statements.

Source: PPL CORP, 10-K, February 17, 2017

Powered by Morningstar "Document Researchsm

Subject of the control of the contro

CHEDULE I - PPL CORPORATION OTES TO CONDENSED UNCONSOLIDATED FINANCIAL STATEMENTS

1. Basis of Presentation

PPL Corporation is a holding company and conducts substantially all of its business operations through its subsidiaries. Substantially all of its consolidated assets are held by such subsidiaries. PPL Corporation uses the equity method to account for its investments in entities in which it has a controlling financial interest. PPL Corporation's cash flow and its ability to meet its obligations are largely dependent upon the earnings of these subsidiaries and the distribution or other payment of such earnings to it in the form of dividends, loans or advances or repayment of loans and advances from it. These condensed financial statements and related footnotes have been prepared in accordance with Reg. §210.12-04 of Regulation S-X. These statements should be read in conjunction with the consolidated financial statements and notes thereto of PPL Corporation.

PPL Corporation indirectly or directly owns all of the ownership interests of its significant subsidiaries. PPL Corporation relies on dividends or loans from its subsidiaries to fund PPL Corporation's dividends to its common shareowners and to meet its other cash requirements. See Note 7 to PPL Corporation's consolidated financial statements for discussions related to restricted net assets of its subsidiaries for the purposes of transferring funds to PPL in the form of distributions, loans or advances.

Balance Sheet Classification of Deferred Taxes

Effective October 1, 2015, PPL Corporation retrospectively adopted accounting guidance to simplify the presentation of deferred taxes which requires that deferred tax assets and deferred tax liabilities be classified as noncurrent on the balance sheet.

The adoption of this guidance required PPL Corporation to reclassify deferred tax assets and deferred tax liabilities from current to noncurrent on the balance sheet, and did not have a significant impact.

2. Commitments and Contingencies

See Note 13 to PPL Corporation's consolidated financial statements for commitments and contingencies of its subsidiaries.

Guarantees and Other Assurances

PPL Corporation's subsidiaries are separate and distinct legal entities and have no obligation to pay any amounts that may become due under PPL orporation's guarantees or other assurances or to make any funds available for such payment.

PPL Corporation fully and unconditionally guarantees the payment of principal, premium and interest on all of the debt securities of PPL Capital Funding. The estimated maximum potential amount of future payments that could be required under the guarantees at December 31, 2016 was \$8.6 billion. These guarantees will expire in 2073. The probability of expected payment under these guarantees is remote.

233

Powered by Morningstar * Document Research The information contained herein may not be copied, adapted or distributed and is not warranted to be accurate, complete or timely. The user assumes all risks for any damages or losses arising from any use of this information except to the extent such damages or losses cannot be limited or excluded by applicable law. Best financial performance in no automation of future security.

CHEDULE I - LG&E and KU Energy LLC ONDENSED UNCONSOLIDATED STATEMENTS OF COMPREHENSIVE INCOME FOR THE YEARS ENDED DECEMBER 31,

(Millions of Dollars)

	2016		2015		2014
Other Income (Expense) - net					
Equity in Earnings of Subsidiaries	\$ 452	\$	390	S	368
Interest Income with Affiliate			4		5
Total	461		394		373
Interest Expense	29		39		41
Interest Expense with Affiliate	18		5		3
Income Before Income Taxes	414		350		329
Income Tax Expense (Benefit)	(15)	(14)		(15)
Net Income Attributable to Member	<u>\$ 429</u>	\$	364	\$	344
Comprehensive Income Attributable to Member	\$ 405	\$	363	\$	286

The accompanying Notes to Condensed Unconsolidated Financial Statements are an integral part of the financial statements.

Powered by Morningstar® Document Research

The information contained herein may not be copied, adapted or distributed and is not warranted to be accurate, complete or timely. The user assumes all risks for any damages or losses arising from any use of this information, except to the extent such damages or losses cannot be limited or excluded by anolicable law. Past financial performance is no quarantee of livium exclude

^CHEDULE I - LG&E and KU Energy LLC ONDENSED UNCONSOLIDATED STATEMENTS OF CASH FLOWS FOR THE YEARS ENDED DECEMBER 31,

(Millions of Dollars)

	 2016	2015	2014
Cash Flows from Operating Activities			
Net cash provided by (used in) operating activities	\$ 285	\$ 246	\$ (183)
Cash Flows from Investing Activities			
Capital contributions to affiliated subsidiaries	(91)	(140)	(248)
Net decrease (increase) in notes receivable from affiliates	47	73	555
Net cash provided by (used in) investing activities	 (44)	(67)	307
Cash Flows from Financing Activities			
Net increase (decrease) in notes payable with affiliates	90	315	58
Net increase (decrease) in short-term debt	(75)	515	58
Retirement of long-term debt	()	(400)	
Contribution from member	61	125	248
Distribution to member	(316)	(219)	(436)
Net cash provided by (used in) financing activities	 (240)	(179)	(130)
Net Increase (Decrease) in Cash and Cash Equivalents	1		(6)
Cash and Cash Equivalents at Beginning of Period		1	(8)
Cash and Cash Equivalents at End of Period	\$ 1	\$	<u> </u>
upplemental disclosures of cash flow information:			
Cash Dividends Received from Subsidiaries	\$ 376	\$ 272	\$ 260

The accompanying Notes to Condensed Unconsolidated Financial Statements are an integral part of the financial statements.

235

The information contained herein may not be copied, adapted or distributed and is not warranted to be accurate, complete or timely. The user assumes all risks for any damages or losses arising from any use of this information, except to the extent such damages or losses cannot be limited or excluded by annihilable law. Past financial performance is no suprante of future results.

^CHEDULE I - LG&E and KU Energy LLC

ONDENSED UNCONSOLIDATED BALANCE SHEETS AT DECEMBER 31,

(millions of Dollars)

A		2016		
Assets				
Current Assets				
Cash and cash equivalents Accounts receivable	\$	1	\$	-
		_		1
Accounts receivable from affiliates		23		3
Income taxes receivable		31		
Notes receivable from affiliates		1,007		1,054
Total Current Assets		1,062		1,058
Investments				
Affiliated companies at equity		5,219		5,076
		5,219		5,070
Other Noncurrent Assets				
Deferred income taxes		227		228
				220
Total Assets	\$	6,508	S	(2(2
		0,508	3	6,362
Liabilities and Equity				
	s		S	75
Current Liabilities	s	179	\$	75
Current Liabilities Short-term debt	s		S	69
Current Liabilities Short-term debt Notes payable to affiliates	s	 179 450	\$	69 469
Current Liabilities Short-term debt Notes payable to affiliates Accounts payable to affiliates	S	450	S	69 469 3
Current Liabilities Short-term debt Notes payable to affiliates Accounts payable to affiliates Taxes	\$		\$	69 469
Current Liabilities Short-term debt Notes payable to affiliates Accounts payable to affiliates Taxes Other current liabilities Total Current Liabilities	\$	450 6	S	69 469 3 5
Current Liabilities Short-term debt Notes payable to affiliates Accounts payable to affiliates Taxes Other current liabilities Total Current Liabilities	5	450 6	\$	69 469 3 5
Current Liabilities Short-term debt Notes payable to affiliates Accounts payable to affiliates Taxes Other current liabilities Total Current Liabilities	s 	450 6 635	S	69 469 3 5 621
Current Liabilities Short-term debt Notes payable to affiliates Accounts payable to affiliates Taxes Other current liabilities Total Current Liabilities	s 	450 	\$	69 469 3 5 621 720
Current Liabilities Short-term debt Notes payable to affiliates Accounts payable to affiliates Taxes Other current liabilities Total Current Liabilities Long-term Debt Long-term debt	5	450 6 635	s	69 469 3 5 621
Current Liabilities Short-term debt Notes payable to affiliates Accounts payable to affiliates Taxes Other current liabilities Total Current Liabilities Long-term Debt Long-term debt Notes payable to affiliates Total Long-term Debt	\$ 	450 	\$	69 469 3 5 621 720 500
Current Liabilities Short-term debt Notes payable to affiliates Accounts payable to affiliates Taxes Other current liabilities Total Current Liabilities Long-term Debt Long-term debt Notes payable to affiliates Total Long-term Debt	S	450 <u>6</u> 635 721 480	\$	69 469 3 5 621 720 500
Current Liabilities Short-term debt Notes payable to affiliates Accounts payable to affiliates Taxes Other current liabilities Total Current Liabilities Long-term Debt Long-term debt Notes payable to affiliates	\$ 	450 	\$ 	69 469 3 5 621 720 500 1,220

The accompanying Notes to Condensed Unconsolidated Financial Statements are an integral part of the financial statements.

236

Source: PPL CORP, 10-K, February 17, 2017
Powered by Morningstar * Document Research^M
The information contained herein may not be copied, adapted or distributed and is not warranted to be accurate, complete or timely. The user assumes all risks for any damages or losses arising from any use of this information, except to the extent such damages or losses cannot be limited or excluded by annicable law. Past financial performance is no suprante of future results.

Chedule I - LG&E and KU Energy LLC otes to Condensed Unconsolidated Financial Statements

1. Basis of Presentation

LG&E and KU Energy LLC (LKE) is a holding company and conducts substantially all of its business operations through its subsidiaries. Substantially all of its consolidated assets are held by such subsidiaries. LKE uses the equity method to account for its investments in entities in which it has a controlling financial interest. LKE's cash flow and its ability to meet its obligations are largely dependent upon the earnings of these subsidiaries and the distribution or other payment of such earnings to it in the form of dividends or repayment of loans and advances from the subsidiaries. These condensed financial statements and related footnotes have been prepared in accordance with Reg. §210.12-04 of Regulation S-X. These statements should be read in conjunction with the consolidated financial statements and notes thereto of LKE.

LKE indirectly or directly owns all of the ownership interests of its significant subsidiaries. LKE relies primarily on dividends from its subsidiaries to fund LKE's distributions to its member and to meet its other cash requirements. See Note 7 to LKE's consolidated financial statements for discussions related to restricted net assets of its subsidiaries for the purposes of transferring funds to LKE in the form of distributions, loans or advances.

2. Commitments and Contingencies

See Note 13 to LKE's consolidated financial statements for commitments and contingencies of its subsidiaries.

Guarantees

LKE provides certain indemnifications covering the due and punctual payment, performance and discharge by each party of its respective obligations. The most comprehensive of these guarantees is the LKE guarantee covering operational, regulatory and environmental commitments and indemnifications made by WKE under a 2009 Transaction Termination Agreement. This guarantee has a term of 12 years ending July 2021, and a maximum exposure of \$200 million, exclusive of certain items such as government fines and penalties that may exceed the maximum. Another WKE-related LKE guarantee covers other indemnifications related to the purchase price of excess power, has a term expiring in 2023, and a maximum exposure of \$100 million. In May 2012, LKE's indemnitee received an unfavorable arbitration panel's decision interpreting this matter. In October 2014, LKE's indemnitee filed a motion for discretionary review with the Kentucky Supreme Court seeking to overtum the arbitration decision, and such motion was denied by the court in September 2015. In September 2015, the counterparty issued a demand letter to LKE's indemnitee. In February 2016, the counterparty filed a complaint in Henderson, Kentucky Circuit Court, seeking an award of damages in the matter. The proceeding is currently in the discovery phase. LKE does not believe appropriate contractual, legal or commercial grounds exist for the claim made. LKE believes its indemnification obligations in the WKE matter remain subject to various "necetainties, including additional legal and contractual developments, as well as future prices, availability and demand for the subject excess power.

Ithough the parties have also conducted certain settlement discussions, the ultimate outcomes of the WKE termination-related indemnifications cannot be redicted at this time.

Additionally, LKE has indemnified various third parties related to historical obligations for other divested subsidiaries and affiliates. The indemnifications vary by entity and the maximum exposures range from being capped at the sale price to no specified maximum. LKE could be required to perform on these indemnifications in the event of covered losses or liabilities being claimed by an indemnified party. LKE cannot predict the ultimate outcomes of the various indemnification scenarios, but does not expect such outcomes to result in significant losses above the amounts recorded.

3. Long-Term Debt

See Note 7 to LKE's consolidated financial statements for the terms of LKE's outstanding senior unsecured notes outstanding. Of the total outstanding, \$475 million matures in 2020 and \$250 million matures in 2021. These maturities are based on stated maturities. Also see Note 7 to LKE's consolidated financial statements for the terms of LKE's \$400 million note payable to PPL. This note matures in 2025. LKE's \$800 million note payable to LG&E and KU Services Company bears a variable interest rate, which resets each quarter based on LIBOR. The rate at December 31, 2016 was 1.381%. This note matures in 2019.



Powered by Morningstar " Document Research

The information contained herein may not be copied, adapted or distributed and is not warranted to be accurate, complete or timely. The user assumes all risks for any damages or losses arising from any use of this information, except to the extent such damages or losses cannot be limited or excluded by applicable law. Past financial performance is no quarantee of future performance is no quarantee of future performance.

CUARTERLY FINANCIAL, COMMON STOCK PRICE AND DIVIDEND DATA (Unaudited) PL Corporation and Subsidiaries

willions of Dollars, except per share data)

		For the Quarters Ended (a)						
		March 31		June 30		ne 30 Sept. 30		Dec. 31
2016								
Operating revenues	\$	2,011	\$	1,785	\$	1,889	\$	1,832
Operating income		823		725		786		714
Net income		481		483		473		465
Net income available to PPL common shareowners: (c)								
Basic EPS		0.71		0.71		0.70		0.68
Diluted EPS		0.71		0.71		0.69		0.68
Dividends declared per share of common stock (d)		0.38		0.38		0.38		0.38
Price per common share:						0.00		0.50
High	S	38.07	\$	39.68	S	37.71	S	34.74
Low	•	32.80	φ	36.27	9	33.63	9	34.74
2015								
Operating revenues	\$	2,230	\$	1,781	S	1,878	S	1,780
Operating income		890		638	*	686	¢	617
Income from continuing operations after income taxes		552		250		396		405
Income (loss) from discontinued operations (net of income taxes) (d)(e)		95		(1,007)		(3)		(6)
Net income (b)		647		(757)		393		399
Income from continuing operations after income taxes available to		011		(151)		575		399
PPL common shareowners: (c)								
Basic EPS		0.83		0.37		0.59		0.60
Diluted EPS		0.82		0.37		0.59		0.60
Net income (loss) available to PPL common shareowners: (c)		0.02		0.57		0.39		0.60
Basic EPS		0.97		(1.13)		0.58		0.50
Diluted EPS		0.97		(1.13) (1.13)				0.59
Dividends declared per share of common stock (d)		0.3725		0.3725		0.58		0.59
Price per common share:		0.5725		0.3723		0.3775		0.3775
High	S	36.38	¢	24.95	¢	22.50	6	24.75
Low	2		\$	34.85	\$	33.58	\$	34.75
= 5 m		31.40		29.45		29.41		32.60

(a) Quarterly results can vary depending on, among other things, weather. Accordingly, comparisons among quarters of a year may not be indicative of overall trends and changes in operations.

The second quarter of 2015 includes a loss of \$879 million from the spinoff of PPL Energy Supply. See Note 8 to the Financial Statements for additional information. (b)

(c) (d)

The second quarter of 2015 includes a loss of 3007 infinition from the spinor of 112 Energy suppry, see role of the manetal statements for additional information. The sum of the quarterly amounts may not equal annual earnings per share due to changes in the number of common shares outstanding during the year or rounding. PPL has paid quarterly cash dividends on its common stock in every year since 1946. Future dividends, declared at the discretion of the Board of Directors, will be dependent upon future earnings, cash flows, financial requirements and other factors. In the second quarter of 2015, PPL completed the spinoff of PPL Energy Supply substantially representing PPL's Supply segment. Accordingly, the previously reported operating (e)

results for PPL's Supply segment have been reclassified as discontinued operations. See Note 8 to the Financial Statements for additional information.

Source: PPL CORP, 10-K, February 17, 2017

Powered by Morningstar " Document Research SM

The information contained herein may not be copied, adapted or distributed and is not warranted to be accurate, complete or timely. The user assumes all risks for any damages or losses arising from any use of this information, except to the extent such damages or losses cannot be limited or excluded by applicable law. Past linancial performance is no guarantee of future results.

^UARTERLY FINANCIAL DATA (Unaudited)

PL Electric Utilities Corporation and Subsidiaries

willions of Dollars)

				Fo	r the Qua	rters E	Ended (a)		
	2016	M	arch 31	J	une 30		Sept. 30		Dec. 31
Operating revenues	2010	\$	585	\$	495	\$	539	\$	537
Operating income			180		154		176	4	154
Net income			94		79		90		77
	2015								
Operating revenues		\$	630	\$	476	\$	519	S	499
Operating income			175		116		121	•	126
Net income			87		49		55		61

(a) PPL Electric's business is seasonal in nature, with peak sales periods generally occurring in the winter and summer months. Accordingly, comparisons among quarters of a year may not be indicative of overall trends and changes in operations.

239

Powered by Morningstar® Document ResearchSM

Source: PPL CORP, 10-K, February 17, 2017
Powered by Morningstar* Document Researc
The information contained herein may not be copied, adapted or distributed and is not warranted to be accurate, complete or timely. The user assumes all risks for any damages or losses arising from any use of this information,
except to the extent such damages or losses cannot be limited or excluded by applicable law. Past financial performance is no subscripts.

ITEM 9. CHANGES IN AND DISAGREEMENTS WITH ACCOUNTANTS ON ACCOUNTING AND FINANCIAL DISCLOSURE

PPL Corporation, PPL Electric Utilities Corporation, LG&E and KU Energy LLC, Louisville Gas and Electric Company and Kentucky Utilities Company

None.

ITEM 9A. CONTROLS AND PROCEDURES

(a) Evaluation of disclosure controls and procedures.

PPL Corporation, PPL Electric Utilities Corporation, LG&E and KU Energy LLC, Louisville Gas and Electric Company and Kentucky Utilities Company

The Registrants' principal executive officers and principal financial officers, based on their evaluation of the Registrants' disclosure controls and procedures (as defined in Rules 13a-15(e) or 15d-15(e) of the Securities Exchange Act of 1934) have concluded that, as of December 31, 2016, the Registrants' disclosure controls and procedures are effective to ensure that material information relating to the Registrants and their consolidated subsidiaries is recorded, processed, summarized and reported within the time periods specified by the SEC's rules and forms, particularly during the period for which this annual report has been prepared. The aforementioned principal officers have concluded that the disclosure controls and procedures are also effective to ensure that information required to be disclosed in reports filed under the Exchange Act is accumulated and communicated to management, including the principal executive officers and principal financial officers, to allow for timely decisions regarding required disclosure.

(b) Changes in internal control over financial reporting.

PPL Corporation, PPL Electric Utilities Corporation, LG&E and KU Energy LLC, Louisville Gas and Electric Company, and Kentucky Utilities Company

The Registrants' principal executive officers and principal financial officers have concluded that there were no changes in the Registrants' internal control over financial reporting during the Registrants' fourth fiscal quarter that have materially affected, or are reasonably likely to materially affect, the Registrants' internal control over financial reporting.

Management's Report on Internal Control over Financial Reporting

PL Corporation

PPL's management is responsible for establishing and maintaining adequate internal control over financial reporting, as such term is defined in Exchange Act Rule 13a-15(f) or 15d-15(f). PPL's internal control over financial reporting is a process designed to provide reasonable assurance to PPL's management and Board of Directors regarding the reliability of financial reporting and the preparation of financial statements for external purposes in accordance with generally accepted accounting principles. Because of its inherent limitations, internal control over financial reporting may not prevent or detect misstatements.

Under the supervision and with the participation of our management, including our principal executive officer and principal financial officer, we conducted an evaluation of the effectiveness of our internal control over financial reporting based on the framework in "Internal Control - Integrated Framework" (2013) issued by the Committee of Sponsoring Organizations of the Treadway Commission. Based on our evaluation under the framework in "Internal Control - Integrated Framework" (2013), our management concluded that our internal control over financial reporting was effective December 31, 2016. The effectiveness of our internal control over financial reporting has been audited by Deloitte & Touche LLP, an independent registered public accounting firm, as stated in their report contained on page 90.

PPL Electric Utilities Corporation, LG&E and KU Energy LLC, Louisville Gas and Electric Company and Kentucky Utilities Company

Management of PPL's non-accelerated filer companies, PPL Electric, LKE, LG&E and KU, are responsible for establishing and maintaining adequate internal control over financial reporting, as such term is defined in Exchange Act Rule 13a-15(f) or 15d-15(f). Each of the aforementioned companies' internal control over financial reporting is a process

240

Powered by Morningstar " Document ResearchSM

to be one of the other to an reasonance of the second of t

designed to provide reasonable assurance to management and Board of Directors of these companies regarding the reliability of financial reporting and the preparation of financial statements for external purposes in accordance with generally accepted accounting principles. Because of its inherent limitations, internal control over financial reporting may not prevent or detect misstatements.

Under the supervision and with the participation of our management, including the principal executive officers and principal financial officers of the companies listed above, we conducted an evaluation of the effectiveness of our internal control over financial reporting based on the framework in "Internal Control - Integrated Framework" (2013) issued by the Committee of Sponsoring Organizations of the Treadway Commission. Based on our evaluation under the framework in "Internal Control - Integrated Framework" (2013), management of these companies concluded that our internal control over financial reporting was effective as of December 31, 2016. This annual report does not include an attestation report of Deloitte & Touche LLP, the companies' independent registered public accounting firm regarding internal control over financial reporting for these non-accelerated filer companies. The effectiveness of internal control over financial reporting for the aforementioned companies was not subject to attestation by the companies' registered public accounting firm pursuant to rules of the Securities and Exchange Commission that permit these companies to provide only management's report in this annual report.

ITEM 9B. OTHER INFORMATION

PPL Corporation, PPL Electric Utilities Corporation, LG&E and KU Energy LLC, Louisville Gas and Electric Company and Kentucky Utilities Company

None.

PART III

ITEM 10. DIRECTORS, EXECUTIVE OFFICERS AND CORPORATE GOVERNANCE

PPL Corporation

Additional information for this item will be set forth in the sections entitled "Nominees for Directors," "Board Committees - Board Committee Membership" and "Section 16(a) Beneficial Ownership Reporting Compliance" in PPL's 2017 Notice of Annual Meeting and Proxy Statement, which will be filed with the SEC not later than 120 days after December 31, 2016, and which information is incorporated herein by reference. There have been no changes to the procedures by which shareowners may recommend nominees to PPL's board of directors since the filing with the SEC of PPL's 2016 Notice of Annual Meeting and Proxy Statement.

²L has adopted a code of ethics entitled "Standards of Integrity" that applies to all directors, managers, trustees, officers (including the principal executive ficers, principal financial officers and principal accounting officers (each, a "principal officer")), employees and agents of PPL and PPL's subsidiaries for

which it has operating control (PPL Electric, LKE, LG&E and KU). The "Standards of Integrity" are posted on PPL's Internet website: <u>www.pplweb.com/Standards-of-Integrity</u>. A description of any amendment to the "Standards of Integrity" (other than a technical, administrative or other nonsubstantive amendment) will be posted on PPL's Internet website within four business days following the date of the amendment. In addition, if a waiver constituting a material departure from a provision of the "Standards of Integrity" is granted to one of the principal officers, a description of the nature of the waiver, the name of the person to whom the waiver was granted and the date of the waiver will be posted on PPL's Internet website within four business days following the date of the waiver.

PPL also has adopted its "Guidelines for Corporate Governance," which address, among other things, director qualification standards and director and board committee responsibilities. These guidelines, and the charters of each of the committees of PPL's board of directors, are posted on PPL's Internet website: www.pplweb.com/Guidelines and www.pplweb.com/board-committees.

PPL Electric Utilities Corporation, LG&E and KU Energy LLC, Louisville Gas and Electric Company and Kentucky Utilities Company

Item 10 is omitted as PPL Electric, LKE, LG&E and KU meet the conditions set forth in General Instruction (I)(1)(a) and (b) of Form 10-K.

Source: PPL CORP, 10-K, February 17, 2017

Powered by Morningstar * Document Researchsm

The information contained herein may not be copied, adapted or distributed and is not warranted to be accurate, complete or timely. The user assumes all risks for any damages or losses arising from any use of this information, except to the extent such damages or losses cannot be limited or excluded by annlicable law. Past financial parformance is no guarantee of future multi-

EXECUTIVE OFFICERS OF THE REGISTRANTS

Officers of the Registrants are elected annually by their Boards of Directors to serve at the pleasure of the respective Boards. There are no family relationships among any of the executive officers, nor is there any arrangement or understanding between any executive officer and any other person pursuant to which the officer was selected.

There have been no events under any bankruptcy act, no criminal proceedings and no judgments or injunctions material to the evaluation of the ability and integrity of any executive officer during the past five years.

Listed below are the executive officers at December 31, 2016.

PPL Corporation

Name	Age	Positions Held During the Past Five Years	Dates
William H. Spence	59	Chairman, President and Chief Executive Officer	April 2012 - present
		President and Chief Executive Officer	November 2011 - March 2012
Joanne H. Raphael	57	Senior Vice President, General Counsel and Secretary	June 2015 - present
		Senior Vice President and Chief External Affairs Officer-PPL Services	October 2012 - May 2015
		Vice President-External Affairs-PPL Services	July 2000 - September 2012
Vincent Sorgi	45	Senior Vice President and Chief Financial Officer	June 2014 - present
		Vice President and Controller	March 2010 - June 2014
Gregory N. Dudkin (a)	59	President-PPL Electric	March 2012 - present
		Senior Vice President-Operations-PPL Electric	June 2009 - March 2012
⁷ ictor A. Staffieri (a) (b)	61	Chairman of the Board, Chief Executive Officer and President-LKE	May 2001 - present
Robert A. Symons (a)	63	Chief Executive-WPD	January 2000 - present
Joseph P. Bergstein, Jr.	46	Vice President-Investor Relations and Treasurer	January 2016 - present
		Vice President-Investor Relations and Financial Planning-PPL Services	February 2015 - December 2015
		Investor Relations Vice President-PPL Services	April 2012 - February 2015
		Investor Relations Director-PPL Services	June 2010 - April 2012
Stephen K. Breininger	43	Vice President and Controller	January 2015 - present
		Controller	June 2014 - January 2015
		Assistant Controller-Business Lines	March 2013 - June 2014
		Controller-Supply Accounting	April 2010 - March 2013

(a) Designated an executive officer of PPL by virtue of their respective positions at a PPL subsidiary.

(b) Effective January 3, 2017, Paul W. Thompson was elected President and Chief Operating Officer of LKE and was deemed to be an Executive Officer of PPL as of that date. Mr. Staffieri's title changed on that date to Chairman of the Board and Chief Executive Officer of LKE.

PPL Corporation

ITEM 11. EXECUTIVE COMPENSATION

Information for this item will be set forth in the sections entitled "Compensation of Directors," "The Board's Role in Risk Oversight," "Compensation Committee Interlocks and Insider Participation" and "Executive Compensation" in PPL's 2017 Notice of Annual Meeting and Proxy Statement, which will be filed with the SEC not later than 120 days after December 31, 2016, and which information is incorporated herein by reference.

242

Source: PPL CORP, 10-K, February 17, 2017

Powered by Morningstar * Document Research

The information contained herein may not be copied, adapted or distributed and is not warranted to be accurate, complete or timely. The user assumes all risks for any damages or losses arising from any use of this information, except to the extent such damages or losses cannot be limited or excluded by applicable law. Past financial performance is no quarantee of future results.

L Electric Utilities Corporation, LG&E and KU Energy LLC, Louisville Gas and Electric Company and Kentucky Utilities Company

Item 11 is omitted as PPL Electric, LKE, LG&E and KU meet the conditions set forth in General Instructions (I)(1)(a) and (b) of Form 10-K.

ITEM 12. SECURITY OWNERSHIP OF CERTAIN BENEFICIAL OWNERS AND MANAGEMENT AND RELATED STOCKHOLDER MATTERS

PPL Corporation

Information for this item will be set forth in the section entitled "Stock Ownership" in PPL's 2017 Notice of Annual Meeting and Proxy Statement, which will be filed with the SEC not later than 120 days after December 31, 2016, and which information is incorporated herein by reference. In addition, provided below in tabular format is information as of December 31, 2016, with respect to compensation plans (including individual compensation arrangements) under which equity securities of PPL are authorized for issuance.

	Number of securities to be issued upon exercise of outstanding options, warrants and rights (3)	Weighted-average exercise price of outstanding options, warrants and rights (3)	Number of securities remaining available for future issuance under equity compensation plans (4)
Equity compensation			
plans approved by security holders (1)	591,666 – ICP 1,368,385 – SIP <u>2,521,109</u> – ICPKE 4,481,160 – Total	\$ 38.02 - ICP \$ 26.22 - SIP \$ 28.36 - ICPKE \$ 28.98 - Combined	1,769,939 – DDCP 5,946,135 – SIP <u>1.531,659</u> – ICPKE 9,247,733 – Total
Equity compensation plans not approved by security holders (2)			

Equity Compensation Plan Information

1) Includes (a) the ICP, under which stock options, restricted stock, restricted stock units, performance units, dividend equivalents and other stock-based awards were awarded to executive officers of PPL and no awards remain for issuance under this plan; (b) the ICPKE, under which stock options, restricted stock, restricted stock units, performance units, dividend equivalents and other stock-based awards may be awarded to non-executive key employees of PPL and its subsidiaries; (c) the PPL 2012 SIP approved by shareowners in 2012 under which stock options, restricted stock, restricted stock units, performance units, dividend equivalents and other stock-based awards may be awarded to executive officers of PPL and its subsidiaries; and (d) the DDCP, under which stock units may be awarded to directors of PPL. See Note 10 to the Financial Statements for additional information.

(2) All of PPL's current compensation plans under which equity securities of PPL are authorized for issuance have been approved by PPL's shareowners.
(3) Relates to common stock issuable upon the exercise of stock options awarded under the ICP, SIP and ICPKE as of December 31, 2016. In addition, as of December 31, 2016, the following other securities had been awarded and are outstanding under the ICP, SIP, ICPKE and DDCP: 15,000 shares of restricted stock under the ICP; 644,169 restricted stock units and 740,817 performance units under the SIP; 1,540,193 restricted stock units and 559,915 performance units under the ICPKE; and 385,167 stock units under the DDCP.

(4) Based upon the following aggregate award limitations under the ICP, SIP, ICPKE and DDCP: (a) under the ICP, 15,769,431 awards (i.e., 5% of the total PPL common stock outstanding as of April 23, 1999) granted after April 23, 1999; (b) under the SIP, 10,000,000 awards; (c) under the ICPKE, 16,573,608 awards (i.e., 5% of the total PPL common stock outstanding as of January 1, 2003) granted after April 25, 2003, reduced by outstanding awards for which common stock was not yet issued as of such date of 2,373,812 resulting in a limit of 14,199,796; and (d) under the DDCP, the number of stock units available for issuance was reduced to 2,000,000 stock units in March 2012. In addition, each of the ICP and ICPKE includes an annual award limitation of 2% of total PPL common stock outstanding as of January 1 of each year.

243

Powered by Morningstar [®] Document Research[™]

The information contained herein may not be copied, adapted or distributed and is not warranted to be accurate, complete or timely. The user assumes all risks for any damages or losses arising from any use of this information, except to the extent such damages or losses cannot be limited or excluded by applicable law. Past financial performance is no marantee of future results.

"PL Electric Utilities Corporation, LG&E and KU Energy LLC, Louisville Gas and Electric Company and Kentucky Utilities Company

m 12 is omitted as PPL Electric, LKE, LG&E and KU meet the conditions set forth in General Instructions (I)(1)(a) and (b) of Form 10-K.

ITEM 13. CERTAIN RELATIONSHIPS AND RELATED TRANSACTIONS, AND DIRECTOR INDEPENDENCE

PPL Corporation

Information for this item will be set forth in the sections entitled "Transactions with Related Persons" and "Independence of Directors" in PPL's 2017 Notice of Annual Meeting and Proxy Statement, which will be filed with the SEC not later than 120 days after December 31, 2016, and is incorporated herein by reference.

PPL Electric Utilities Corporation, LG&E and KU Energy LLC, Louisville Gas and Electric Company and Kentucky Utilities Company

Item 13 is omitted as PPL Electric, LKE, LG&E and KU meet the conditions set forth in General Instructions (I)(1)(a) and (b) of Form 10-K.

ITEM 14. PRINCIPAL ACCOUNTING FEES AND SERVICES

PPL Corporation

Information for this item will be set forth in the section entitled "Fees to Independent Auditor for 2016 and 2015" in PPL's 2017 Notice of Annual Meeting and Proxy Statement, which will be filed with the SEC not later than 120 days after December 31, 2016, and which information is incorporated herein by reference.

PPL Electric Utilities Corporation

For the fiscal year ended 2016, Deloitte & Touche LLP (Deloitte) served as PPL Electric's independent auditor. For the fiscal year ended 2015, Ernst & Young LLP (EY) served as PPL Electric's independent auditor. The following table presents an allocation of fees billed, including expenses, by the independent auditor to PPL Electric, for professional services rendered for the audit of PPL Electric's annual financial statements and for fees billed for other services rendered by Deloitte and EY.

		2016		2015
		(in the	ousands)	1
udit fees (a)	\$	1,104	\$	1,185
udit-related fees (b)				11

Includes estimated fees for audit of annual financial statements and review of financial statements included in PPL Electric's Quarterly Reports on Form 10-Q and for services in (a) connection with statutory and regulatory filings or engagements, including comfort letters and consents for financings and filings made with the SEC. (b) Includes fees for agreed upon procedures related to Annual EPA filings.

LG&E and KU Energy LLC

For the fiscal year ended 2016, Deloitte served as LKE's independent auditor. For the fiscal year ended 2015, EY served as LKE's independent auditor. The following table presents an allocation of fees billed, including expenses, by the independent auditor to LKE, for professional services rendered for the audits of LKE's annual financial statements and for fees billed for other services rendered by Deloitte and EY.

					2016		2015
					(in the	usands)	
Audit fees (a)				\$	1,767	\$	1,758

Includes estimated fees for audit of annual financial statements and review of financial statements included in LKE's Quarterly Reports on Form 10-Q and for services in (a) connection with statutory and regulatory filings or engagements, including comfort letters and consents for financings and filings made with the SEC.



Powered by Morningstar " Document Research "

The information contained herein may not be copied, adapted or distributed and is not warranted to be accurate, complete or timely. The user assumes all risks for any damages or losses arising from any use of this information, except to the extent such damages or losses cannot be limited or excluded by applicable law. Past financial performance is no quarantee of future results.

[•] Duisville Gas and Electric Company

or the fiscal year ended 2016, Deloitte served as LG&E's independent auditor. For the fiscal year ended 2015, EY served as LG&E's independent auditor. The following table presents an allocation of fees billed, including expenses, by the independent auditor to LG&E, for professional services rendered for the audits of LG&E's annual financial statements and for fees billed for other services rendered by Deloitte and EY.

	 2016	1	2015
	(in the	ousands)	
Audit fees (a)	\$ 814	\$	718

Includes estimated fees for audit of annual financial statements and review of financial statements included in LG&E's Quarterly Reports on Form 10-Q and for services in (a) connection with statutory and regulatory filings or engagements, including comfort letters and consents for financings and filings made with the SEC.

Kentucky Utilities Company

For the fiscal year ended 2016, Deloitte served as KU's independent auditor. For the fiscal year ended 2015, EY served as KU's independent auditor. The following table presents an allocation of fees billed, including expenses, by the independent auditor to KU, for professional services rendered for the audits of KU's annual financial statements and for fees billed for other services rendered by Deloitte and EY.

		2016		2015	
		(in thou		isands)	
Audit fees (a)	S	936	\$	717	

Includes estimated fees for audit of annual financial statements and review of financial statements included in KU's Quarterly Reports on Form 10-Q and for services in connection (a) with statutory and regulatory filings or engagements, including comfort letters and consents for financings and filings made with the SEC.

PPL Corporation, PPL Electric Utilities Corporation, LG&E and KU Energy LLC, Louisville Gas and Electric Company and Kentucky Utilities Company

Approval of Fees. The Audit Committee of PPL has procedures for pre-approving audit and non-audit services to be provided by the independent auditor. These procedures are designed to ensure the continued independence of the independent auditor. More specifically, the use of the independent auditor to perform either audit or non-audit services is prohibited unless specifically approved in advance by the Audit Committee of PPL. As a result of this approval

rocess, the Audit Committee of PPL has pre-approved specific categories of services and authorization levels. All services outside of the specified categories id all amounts exceeding the authorization levels are approved by the Chair of the Audit Committee of PPL, who serves as the Committee designee to

view and approve audit and non-audit related services during the year. A listing of the approved audit and non-audit services is reviewed with the full Audit Committee of PPL no later than its next meeting.

The Audit Committee of PPL approved 100% of the 2016 and 2015 services provided by Deloitte and EY.

245

Powered by Morningstar " Document Research St

Provide the second seco

PART IV

ITEM 15. EXHIBITS, FINANCIAL STATEMENT SCHEDULES

PPL Corporation, PPL Electric Utilities Corporation, LG&E and KU Energy LLC, Louisville Gas and Electric Company and Kentucky Utilities Company

(a) The following documents are filed as part of this report:

- 1. Financial Statements Refer to the "Table of Contents" for an index of the financial statements included in this report.
- 2. Supplementary Data and Supplemental Financial Statement Schedule included in response to Item 8.

Schedule I - PPL Corporation Condensed Unconsolidated Financial Statements.

Schedule I - LG&E and KU Energy LLC Condensed Unconsolidated Financial Statements.

All other schedules are omitted because of the absence of the conditions under which they are required or because the required information is included in the financial statements or notes thereto.

3. Exhibits

See Exhibit Index immediately following the signature pages.

Powered by Morningstar* Document Research

Powered by Momingstar Uocument Research The information contained herein may not be copied, adapted or distributed and is not warranted to be accurate, complete or timely. The user assumes all risks for any damages or losses arising from any use of this information, except to the extent such damages or losses cannot be limited or excluded by applicable law. Past financial performance is no guarantee of future results

SHAREOWNER AND INVESTOR INFORMATION

Annual Meeting: The 2017 annual meeting of shareowners of PPL will be held on Wednesday, May 17, 2017, at The Kentucky Center for the Performing Arts, Bomhard Theatre, 501 W. Main Street, Louisville, Kentucky.

Proxy Statement Material: A proxy statement and notice of PPL's annual meeting will be provided to all shareowners who are holders of record as of February 28, 2017. The latest proxy statement can be accessed at www.pplweb.com/PPLCorpProxy.

PPL Annual Report: The report will be published in the beginning of April and will be provided to all shareowners who are holders of record as of February 28, 2017. The latest annual report can be accessed at www.pplweb.com/PPLCorpProxy.

Dividends: Subject to the declaration of dividends on PPL common stock by the PPL Board of Directors or its Executive Committee, dividends are paid on the first business day of April, July, October and January. The 2017 record dates for dividends are expected to be March 10, June 9, September 8 and December 8.

PPL's Website (www.pplweb.com): Shareowners can access PPL publications such as annual and quarterly reports to the Securities and Exchange Commission (SEC Forms 10-K and 10-Q), other PPL filings, corporate governance materials, news releases, stock quotes and historical performance. Visitors to our website can subscribe to receive automated email alerts for SEC filings, earnings releases, daily stock prices or other financial news.

Financial reports which are available at www.pplweb.com will be mailed without charge upon request by writing to:

PPL Treasury Dept. Two North Ninth Street Allentown, PA 18101 Via email: invserv@pplweb.com or by calling: Shareowner Services, toll-free at 1-800-345-3085; or PPL Corporate Offices at 610-774-5151.

Online Account Access: Registered shareowners can activate their account for online access by visiting shareowneronline.com.

Dividend Reinvestment and Direct Stock Purchase Plan (Plan): PPL offers investors the opportunity to acquire shares of PPL common stock through its Plan. Through the Plan, participants are eligible to invest up to \$25,000 per calendar month in PPL common stock. Shareowners may choose to have vidends on their PPL common stock fully or partially reinvested in PPL common stock or can receive full payment of cash dividends by check or electronic nds transfer. Participants in the Plan may choose to have their common stock certificates deposited into their Plan account.

Direct Registration System: PPL participates in the Direct Registration System (DRS). Shareowners may choose to have their common stock certificates converted to book entry form within the DRS by submitting their certificates to PPL's transfer agent.

Listed Securities:

New York Stock Exchange

PPL Corporation:

Common Stock (Code: PPL)

PPL Capital Funding, Inc.:

2007 Series A Junior Subordinated Notes due 2067 (Code: PPL/67) 2013 Series B Junior Subordinated Notes due 2073 (Code: PPX)



Source: PPL CORP, 10-K, February 17, 2017

Powered by Morningstar * Document Research

The information contained herein may not be copied, adapted or distributed and is not warranted to be accurate, complete or timely. The user assumes all risks for any damages or losses arising from any use of this information, except to the extent such damages or losses cannot be limited or excluded by applicable law. Past financial performance is no quarantee of future results.

Fiscal Agents:

aransfer Agent and Registrar; Dividend Disbursing Agent; Plan Administrator

Wells Fargo Bank, N.A. Shareowner Services 1110-Centre Pointe Curve, Suite 101 Mendota Heights, MN 55120

Toll Free: 1-800-345-3085 Outside U.S.: 651-453-2129 Website: shareowneronline.com

Indenture Trustee

The Bank of New York Mellon Corporate Trust Administration 500 Ross Street Pittsburgh, PA 15262

248

Powered by Morningstar^{*} Document Research^{\$4} The information contained herein may not be copied, adapted or distributed and is not warranted to be accurate, complete or timely. The user assumes all risks for any damages or losses arising from any use of this information, except to the extent such damages or losses cannot be limited or excluded by apolicable law. Past financial performance is no guarantee of future results.

SIGNATURES

arsuant to the requirements of Section 13 or 15(d) of the Securities Exchange Act of 1934, the Registrant has duly caused this report to be signed on its behalf by the undersigned, thereunto duly authorized.

> **PPL** Corporation (Registrant)

By /s/ William H. Spence

William H. Spence -Chairman, President and Chief Executive Officer

Pursuant to the requirements of the Securities Exchange Act of 1934, this report has been signed below by the following persons on behalf of the Registrant and in the capacities and on the date indicated.

/s/ William H. Spence

William H. Spence -Chairman, President and Chief Executive Officer (Principal Executive Officer)

/s/ Vincent Sorgi

Vincent Sorgi -Senior Vice President and hief Financial Officer Principal Financial Officer)

/s/ Stephen K. Breininger Stephen K. Breininger -Vice President and Controller (Principal Accounting Officer)

Directors:

Rodney C. Adkins John W. Conway Steven G. Elliott Venkata Rajamannar Madabhushi Craig A. Rogerson

William H. Spence Natica von Althann Keith H. Williamson Armando Zagalo de Lima

/s/ William H. Spence

William H. Spence, Attorney-in-fact

Date: February 17, 2017

249

Source: PPL CORP, 10-K, February 17, 2017

Powered by Morningstar'® Document Research

The information contained herein may not be copied, adapted or distributed and is not warranted to be accurate, complete or timely. The user assumes all risks for any damages or losses arising from any use of this information, except to the extent such damages or losses cannot be limited or excluded by applicable law. Past financial performance is no quarantee of future results.

SIGNATURES

Jursuant to the requirements of Section 13 or 15(d) of the Securities Exchange Act of 1934, the Registrant has duly caused this report to be signed on its behalf by the undersigned, thereunto duly authorized.

PPL Electric Utilities Corporation

(Registrant)

By /s/ Gregory N. Dudkin

Gregory N. Dudkin -President

Pursuant to the requirements of the Securities Exchange Act of 1934, this report has been signed below by the following persons on behalf of the Registrant and in the capacities and on the date indicated.

/s/ Gregory N. Dudkin

Gregory N. Dudkin -President (Principal Executive Officer)

/s/ Marlene C. Beers

Marlene C. Beers -Controller (Principal Financial Officer and Principal Accounting Officer)

Directors:

/s/ Gregory N. Dudkin Gregory N. Dudkin

/s/ Vincent Sorgi Vincent Sorgi

/s/ Joanne H. Raphael

Joanne H. Raphael

/s/ William H. Spence William H. Spence

Date: February 17, 2017

250

Source: PPL CORP, 10-K, February 17, 2017

Powered by Morningstar[®] Document Research[™]

The information contained herein may not be copied, adapted or distributed and is not warranted to be accurate, complete or timely. The user assumes all risks for any damages or losses arising from any use of this information, except to the extent such damages or losses cannot be limited or excluded by annihilable law. Paet financial performance is no quantum of future scults

SIGNATURES

Pursuant to the requirements of Section 13 or 15(d) of the Securities Exchange Act of 1934, the Registrant has duly caused this report to be signed on its behalf by the undersigned, thereunto duly authorized.

LG&E and KU Energy LLC

(Registrant)

By /s/ Victor A. Staffieri

Victor A. Staffieri -Chairman of the Board and Chief Executive Officer

Pursuant to the requirements of the Securities Exchange Act of 1934, this report has been signed below by the following persons on behalf of the Registrant and in the capacities and on the date indicated.

/s/ Victor A. Staffieri

Victor A. Staffieri -

Chairman of the Board and Chief Executive Officer (Principal Executive Officer)

/s/ Kent W. Blake

Kent W. Blake hief Financial Officer Principal Financial Officer and - rincipal Accounting Officer)

Directors:

/s/ Kent W. Blake Kent W. Blake /s/ Victor A. Staffieri Victor A. Staffieri

/s/ Vincent Sorgi

Vincent Sorgi

/s/ William H. Spence William H. Spence

Date: February 17, 2017

/s/ Paul W. Thompson Paul W. Thompson

ource: PPL CORP, 10-K, February 17, 2017

Powered by Morningstar * Document Researchsm

The information contained herein may not be copied, adapted or distributed and is not warranted to be accurate, complete or timely. The user assumes all risks for any damages or losses arising from any use of this information, except to the extent such damages or losses cannot be limited or excluded by anolicable law. Past financial netformance is no supranto of future security.

251

SIGNATURES

Pursuant to the requirements of Section 13 or 15(d) of the Securities Exchange Act of 1934, the Registrant has duly caused this report to be signed on its behalf by the undersigned, thereunto duly authorized.

Louisville Gas and Electric Company

(Registrant)

By /s/ Victor A. Staffieri

Victor A. Staffieri -Chairman of the Board and Chief Executive Officer

Pursuant to the requirements of the Securities Exchange Act of 1934, this report has been signed below by the following persons on behalf of the Registrant and in the capacities and on the date indicated.

/s/ Victor A. Staffieri

Victor A. Staffieri -Chairman of the Board and Chief Executive Officer (Principal Executive Officer)

' s/ Kent W. Blake

ent W. Blake -Chief Financial Officer (Principal Financial Officer and Principal Accounting Officer)

Directors:

/s/ Kent W. Blake Kent W. Blake

/s/ Vincent Sorgi

Vincent Sorgi

/s/ William H. Spence William H. Spence

Date: February 17, 2017

/s/ Victor A. Staffieri

Victor A. Staffieri

/s/ Paul W. Thompson Paul W. Thompson

252

Source: PPL CORP, 10-K, February 17, 2017

Powered by Morningstar* Document ResearchSM

The information contained herein may not be copied, adapted or distributed and is not warranted to be accurate, complete or timely. The user assumes all risks for any damages or losses arising from any use of this information, except to the extent such damages or losses cannot be limited or excluded by annlicial beformance in providence of the user assumes all risks for any damages or losses arising from any use of this information,

SIGNATURES

Pursuant to the requirements of Section 13 or 15(d) of the Securities Exchange Act of 1934, the Registrant has duly caused this report to be signed on its behalf by the undersigned, thereunto duly authorized.

Kentucky Utilities Company (Registrant)

By /s/ Victor A. Staffieri

Victor A. Staffieri -Chairman of the Board and Chief Executive Officer

Pursuant to the requirements of the Securities Exchange Act of 1934, this report has been signed below by the following persons on behalf of the Registrant and in the capacities and on the date indicated.

/s/ Victor A. Staffieri

Victor A. Staffieri -Chairman of the Board and Chief Executive Officer (Principal Executive Officer)

/-/ Kent W. Blake

ent W. Blake chief Financial Officer (Principal Financial Officer and Principal Accounting Officer)

Directors:

/s/ Kent W. Blake Kent W. Blake

/s/ Vincent Sorgi Vincent Sorgi

/s/ William H. Spence

William H. Spence

Date: February 17, 2017

/s/ Victor A. Staffieri

Victor A. Staffieri

/s/ Paul W. Thompson Paul W. Thompson

253

Source: PPL CORP, 10-K, February 17, 2017

Powered by Morningstar [®] Document Research[™]

The information contained herein may not be copied, adapted or distributed and is not warranted to be accurate, complete or timely. The user assumes all risks for any damages or losses arising from any use of this information, except to the extent such damages or losses cannot be limited or excluded by applicable law. Past financial performance is no guarantee of future resulte

EXHIBIT INDEX

the following Exhibits indicated by an asterisk preceding the Exhibit number are filed herewith. The balance of the Exhibits has heretofore been filed with the Commission and pursuant to Rule 12(b)-32 are incorporated herein by reference. Exhibits indicated by a [] are filed or listed pursuant to Item 601(b)(10) (iii) of Regulation S-K.

1(a)	-	Securities Purchase and Registration Rights Agreement, dated March 5, 2014, among PPL Capital Funding, Inc., PPL Corporation, and the several purchasers named in Schedule B thereto (Exhibit 1.1 to PPL Corporation Form 8-K Report (File No. 1-11459) dated March 10, 2014)
1(b)	-	Equity Distribution Agreement, dated February 26, 2015, by and among PPL Corporation and Merrill Lynch, Pierce, Fenner & Smith Incorporation (Exhibit 1.1 to PPL Corporation Form 8-K Report (File No. 1-11459) dated February 26, 2015)
1(c)	-	Equity Distribution Agreement, dated February 26, 2015, by and among PPL Corporation and Morgan Stanley & Co. LLC (Exhibit 1.2 to PPL Corporation Form 8-K Report (File No. 1-11459) dated February 26, 2015)
2(a)	5	Separation Agreement among PPL Corporation, Talen Energy Holdings, Inc., Talen Energy Corporation, PPL Energy Supply, LLC, Raven Power Holdings LLC, C/R Energy Jade, LLC and Sapphire Power Holdings LLC., dated as of June 9, 2014 (Exhibit 2.1 to PPL Energy Supply, LLC Form 8-K Report (File No. 1-32944) dated June 12, 2014)
2(b)	-	Transaction Agreement among PPL Corporation, Talen Energy Holdings, Inc., Talen Energy Corporation, PPL Energy Supply, LLC, Talen Energy Merger Sub, Inc., C/R Energy Jade, LLC, Sapphire Power Holdings LLC. and Raven Power Holdings LLC, dated as of June 9, 2014 (Exhibit 2.2 to PPL Energy Supply, LLC Form 8-K Report (File No. 1-32944) dated June 12, 2014)
3(a)	-	Amended and Restated Articles of Incorporation of PPL Corporation, effective as of May 25, 2016 (Exhibit 3(i) to PPL Corporation Form 8-K Report (File No. 1-11459) dated May 26, 2016)
3(b)	-	Bylaws of PPL Corporation, effective as of December 18, 2015 (Exhibit 3(ii) to PPL Corporation Form 8-K Report (File No. 1- 11459) dated December 21, 2015)
(c)	-	Amended and Restated Articles of Incorporation of PPL Electric Utilities Corporation, effective as of October 31, 2013 (Exhibit 3(a) to PPL Electric Utilities Corporation Form 10-Q Report (File No. 1-905) for the quarter ended September 30, 2013)
3(d)	-	Bylaws of PPL Electric Utilities Corporation, effective as of October 27, 2015 (Exhibit 3(a) to PPL Corporation Form 10-Q Report (File No. 1-11459) for the quarter ended September 30, 2015)
3(e)	-	Articles of Organization of LG&E and KU Energy LLC, effective as of December 29, 2003 (Exhibit 3(a) to Registration Statement filed on Form S-4 (File No. 333-173665))
3(f)-1	-	Amended and Restated Operating Agreement of LG&E and KU Energy LLC, effective as of November 1, 2010 (Exhibit 3(b) to Registration Statement filed on Form S-4 (File No. 333-173665))
3(f)-2	÷	Amendment to Amended and Restated Operating Agreement of LG&E and KU Energy LLC, effective as of November 25, 2013 (Exhibit 3(h)-2) to PPL Corporation Form 10-K Report (File No. 1-11459) for the year ended December 31, 2013)
3(g)-1	-	Amended and Restated Articles of Incorporation of Louisville Gas and Electric Company, effective as of November 6, 1996 (Exhibit 3(a) to Registration Statement filed on Form S-4 (File No. 333-173676))
3(g)-2	÷	Articles of Amendment to Articles of Incorporation of Louisville Gas and Electric Company, effective as of April 6, 2004 (Exhibit 3(b) to Registration Statement filed on Form S-4 (File No. 333-173676))
		254

Source: PPL CORP, 10-K, February 17, 2017 The information contained herein may not be copied, adapted or distributed and is not warranted to be accurate, complete or timely. The user assumes all risks for any damages or losses arising from any use of this information, except to the extent such damages or losses cannot be limited or excluded by applicable law. Part lipsoid professional and complete or timely.

	· · ·		
	(h)	-	Bylaws of Louisville Gas and Electric Company, effective as of December 16, 2003 (Exhibit 3(c) to Registration Statement filed on Form S-4 (File No. 333-173676))
	3(i)-1	-	Amended and Restated Articles of Incorporation of Kentucky Utilities Company, effective as of December 14, 1993 (Exhibit 3(a) to Registration Statement filed on Form S-4 (File No. 333-173675))
	3(i)-2	-	Articles of Amendment to Articles of Incorporation of Kentucky Utilities Company, effective as of April 8, 2004 (Exhibit 3(b) to Registration Statement filed on Form S-4 (File No. 333-173675))
	3(j)	-	Bylaws of Kentucky Utilities Company, effective as of December 16, 2003 (Exhibit 3(c) to Registration Statement filed on Form S-4 (File No. 333-173675))
	<u>*4(a)</u>	-	Amended and Restated Employee Stock Ownership Plan, dated December 1, 2016
	4(b)	-	Trust Deed constituting £150 million 9.25% percent Bonds due 2020, dated November 9, 1995, between South Wales Electric plc and Bankers Trustee Company Limited (Exhibit 4(k) to PPL Corporation Form 10-K Report (File No. 1-11459) for the year ended December 31, 2004)
	4(c)-1	-	Indenture, dated as of November 1, 1997, among PPL Corporation, PPL Capital Funding, Inc. and JPMorgan Chase Bank (formerly The Chase Manhattan Bank), as Trustee (Exhibit 4.1 to PPL Corporation Form 8-K Report (File No. 1-11459) dated November 12, 1997)
	4(c)-2	-	Supplemental Indenture No. 8, dated as of June 14, 2012, to said Indenture (Exhibit 4(b) to PPL Corporation Form 8-K Report (File No. 1-11459) dated June 14, 2012)
	4(c)-3	-	Supplemental Indenture No. 9, dated as of October 15, 2012, to said Indenture (Exhibit 4(b) to PPL Corporation Form 8-K Report (File No. 1-11459) dated October 15, 2012)
-	4(c)-4	-	Supplemental Indenture No. 10, dated as of May 24, 2013, to said Indenture (Exhibit 4.2 to PPL Corporation Form 8-K Report (File No. 1-11459) dated May 24, 2013)
	4(c)-5	-	Supplemental Indenture No. 11, dated as of May 24, 2013, to said Indenture (Exhibit 4.3 to PPL Corporation Form 8-K Report (File No. 1-11459) dated May 24, 2013)
	4(c)-6	-	Supplemental Indenture No. 12, dated as of May 24, 2013, to said Indenture (Exhibit 4.4 to PPL Corporation Form 8-K Report (File No. 1-11459) dated May 24, 2013)
	4(c)-7	-	Supplemental Indenture No. 13, dated as of March 10, 2014, to said Indenture (Exhibit 4.2 to PPL Corporation Form 8-K Report (File No. 1-11459) dated March 10, 2014)
	4(c)-8	-	Supplemental Indenture No. 14, dated as of March 10, 2014, to said Indenture (Exhibit 4.3 to PPL Corporation Form 8-K Report (File No. 1-11459) dated March 10, 2014)
	4(c)-9	-	Supplemental Indenture No. 15, dated as of May 17, 2016, to said Indenture (Exhibit 4(b) to PPL Corporation Form 8-K Report (File No. 1-11459) dated May 17, 2016)
	4(d)-1	-	Indenture, dated as of March 16, 2001, among WPD Holdings UK, Bankers Trust Company, as Trustee, Principal Paying Agent, and Transfer Agent and Deutsche Bank Luxembourg, S.A., as Paying and Transfer Agent (Exhibit 4(g) to PPL Corporation Form 10-K Report (File No. 1-11459) for the year ended December 31, 2009)

Source: PPL CORP, 10-K, February 17, 2017 The information contained herein may not be copied, adapted or distributed and is not warranted to be accurate, complete or timely. The user assumes all risks for any damages or losses arising from any use of this information, except to the extent such damages or losses cannot be limited or excluded by applicable law. Past financial performance is no guarantee of future reculte.

1	[d)-2	First Supplemental Indenture constituting the creation of \$200 million 6.75% Notes due 2004, \$200 million 6.875% Notes due 2007, \$225 million 6.50% Notes due 2008, \$100 million 7.25% Notes due 2017 and \$300 million 7.375% Notes due 2028, dated as of March 16, 2001, to said Indenture (Exhibit 4(n)-2 to PPL Corporation Form 10-K Report (File No. 1-11459) for the year ended December 31, 2004)
	4(d)-3	Second Supplemental Indenture, dated as of January 30, 2003, to said Indenture (Exhibit 4(n)-3 to PPL Corporation Form 10-K Report (File No. 1-11459) for the year ended December 31, 2004)
	4(d)-4	Third Supplemental Indenture, dated as of October 31, 2014, to said Indenture (Exhibit 4(b) to PPL Corporation Form 10-Q Report (File No. 1-11459) for the quarter ended September 30, 2014)
	<u>*4(d)-5</u>	Fourth Supplemental Indenture, dated as of December 1, 2016
	4(e) -1	Indenture, dated as of August 1, 2001, by PPL Electric Utilities Corporation and JPMorgan Chase Bank (formerly The Chase Manhattan Bank), as Trustee (Exhibit 4.1 to PPL Electric Utilities Corporation Form 8-K Report (File No. 1-905) dated August 21, 2001)
	4(e)-2	Supplemental Indenture No. 6, dated as of December 1, 2005, to said Indenture (Exhibit 4(a) to PPL Electric Utilities Corporation Form 8-K Report (File No. 1-905) dated December 22, 2005)
	4(e)-3	Supplemental Indenture No. 7, dated as of August 1, 2007, to said Indenture (Exhibit 4(b) to PPL Electric Utilities Corporation Form 8-K Report (File No. 1-905) dated August 14, 2007)
	4(e)-4	Supplemental Indenture No. 9, dated as of October 1, 2008, to said Indenture (Exhibit 4(c) to PPL Electric Utilities Corporation Form 8-K Report (File No. 1-905) dated October 31, 2008)
	4(e)-5	Supplemental Indenture No. 10, dated as of May 1, 2009, to said Indenture (Exhibit 4(b) to PPL Electric Utilities Corporation Form 8-K Report (File No. 1-905) dated May 22, 2009)
`	4(e)-6	Supplemental Indenture No. 11, dated as of July 1, 2011, to said Indenture (Exhibit 4.1 to PPL Electric Utilities Corporation Form 8-K Report (File No. 1-905) dated July 13, 2011)
	4(e)-7	Supplemental Indenture No. 12, dated as of July 1, 2011, to said Indenture (Exhibit 4(a) to PPL Electric Utilities Corporation Form 8-K Report (File No. 1-905) dated July 18, 2011)
	4(e)-8	Supplemental Indenture No. 13, dated as of August 1, 2011, to said Indenture (Exhibit 4(a) to PPL Electric Utilities Corporation Form 8-K Report (File No. 1-905) dated August 23, 2011)
	4(e)-9	Supplemental Indenture No. 14, dated as of August 1, 2012, to said Indenture (Exhibit 4(a) to PPL Electric Utilities Corporation Form 8-K Report (File No. 1-905) dated August 24, 2012)
	4(e)-10	Supplemental Indenture No. 15, dated as of July 1, 2013, to said Indenture (Exhibit 4(a) to PPL Electric Utilities Corporation Form 8-K Report (File No. 1-905) dated July 11, 2013)
	4(e)-11	Supplemental Indenture No. 16, dated as of June 1, 2014, to said Indenture (Exhibit 4(a) to PPL Electric Utilities Corporation Form 8-K Report (File No. 1-905) dated June 5, 2014)
	4(e)-12	Supplemental Indenture No. 17, dated as of October 1, 2015, to said Indenture (Exhibit 4(c) to PPL Electric Utilities Corporation Form 8-K Report (File No. 1-905) dated October 1, 2015)
	4(e)-13	Supplemental Indenture No. 18, dated as of March 1, 2016, to said Indenture (Exhibit 4(c) to PPL Electric Utilities Corporation Form 8-K Report (File No. 1-905) dated March 10, 2016)
~		256
× .		

Source: PPL CORP, 10-K, February 17, 2017 The information contained herein may not be copied, adapted or distributed and is not warranted to be accurate, complete or timely. The user assumes all risks for any damages or losses arising from any use of this information, except to the extent such damages or losses cannot be limited or excluded by applicable law. Past financial performance is no supration of future neutre

(f)-1	 Trust Deed constituting £200 million 5.875 percent Bonds due 2027, dated March 25, 2003, between Western Power Distribution (South West) plc and J.P. Morgan Corporate Trustee Services Limited (Exhibit 4(o)-1 to PPL Corporation Form 10-K Report (File No. 1-11459) for the year ended December 31, 2004)
4(f)-2	 Supplement, dated May 27, 2003, to said Trust Deed, constituting £50 million 5.875 percent Bonds due 2027 (Exhibit 4(o)-2 to PPL Corporation Form 10-K Report (File No. 1-11459) for the year ended December 31, 2004)
4(g)-1	 Pollution Control Facilities Loan Agreement, dated as of October 1, 2008, between Pennsylvania Economic Development Financing Authority and PPL Electric Utilities Corporation (Exhibit 4(a) to PPL Electric Utilities Corporation Form 8-K Report (File No. 1-905) dated October 31, 2008)
4(g)-2	 Pollution Control Facilities Loan Agreement, dated as of March 1, 2016, between PPL Electric Utilities Corporation and the Lehigh County Industrial Development Authority (Exhibit 4(a) to PPL Electric Utilities Corporation Form 8-K Report (File No. 1- 905) dated March 10, 2016)
4(g)-3	 Pollution Control Facilities Loan Agreement, dated as of March 1, 2016, between PPL Electric Utilities Corporation and the Lehigh County Industrial Development Authority (Exhibit 4(b) to PPL Electric Utilities Corporation Form 8-K Report (File No. 1- 905) dated March 10, 2016)
4(h)	 Trust Deed constituting £105 million 1.541 percent Index-Linked Notes due 2053, dated December 1, 2006, between Western Power Distribution (South West) plc and HSBC Trustee (CI) Limited (Exhibit 4(i) to PPL Corporation Form 10-K Report (File No. 1-11459) for the year ended December 31, 2006)
4(i)	 Trust Deed constituting £120 million 1.541 percent Index-Linked Notes due 2056, dated December 1, 2006, between Western Power Distribution (South West) plc and HSBC Trustee (CI) Limited (Exhibit 4(j) to PPL Corporation Form 10-K Report (File No. 1-11459) for the year ended December 31, 2006)
ין י(נ)	 Trust Deed constituting £225 million 4.80436 percent Notes due 2037, dated December 21, 2006, between Western Power Distribution (South Wales) plc and HSBC Trustee (CI) Limited (Exhibit 4(k) to PPL Corporation Form 10-K Report (File No. 1-11459) for the year ended December 31, 2006)
4(k)-1	 Subordinated Indenture, dated as of March 1, 2007, between PPL Capital Funding, Inc., PPL Corporation and The Bank of New York, as Trustee (Exhibit 4(a) to PPL Corporation Form 8-K Report (File No. 1-11459) dated March 20, 2007)
4(k)-2	 Supplemental Indenture No. 1, dated as of March 1, 2007, to said Subordinated Indenture (Exhibit 4(b) to PPL Corporation Form 8-K Report (File No. 1-11459) dated March 20, 2007)
4(k)-3	 Supplemental Indenture No. 4, dated as of March 15, 2013, to said Subordinated Indenture (Exhibit 4(b) to PPL Corporation Form 8-K Report (File No. 1-11459) dated March 15, 2013)
4(1)	 Trust Deed constituting £200 million 5.75 percent Notes due 2040, dated March 23, 2010, between Western Power Distribution (South Wales) plc and HSBC Corporate Trustee Company (UK) Limited (Exhibit 4(a) to PPL Corporation Form 10-Q Report (File No. 1-11459) for the quarter ended March 31, 2010)
4(m)	 Trust Deed constituting £200 million 5.75 percent Notes due 2040, dated March 23, 2010, between Western Power Distribution (South West) plc and HSBC Corporate Trustee Company (UK) Limited (Exhibit 4(b) to PPL Corporation Form 10-Q Report (File No. 1-11459) for the quarter ended March 31, 2010)

257

.

Source: PPL CORP, 10-K, February 17, 2017 The information contained herein may not be copied, adapted or distributed and is not warranted to be accurate, complete or timely. The user assumes all risks for any damages or losses arising from any use of this information, except to the extent such damages or losses cannot be limited or excluded by applicable law. Past financial performance is no suprante of future results.

n)-1	-	Indenture, dated as of October 1, 2010, between Kentucky Utilities Company and The Bank of New York Mellon, as Trustee (Exhibit 4(q)-1 to PPL Corporation Form 10-K Report (File No. 1-11459) for the year ended December 31, 2010)
4(n)-2	-	Supplemental Indenture No. 1, dated as of October 15, 2010, to said Indenture (Exhibit 4(q)-2 to PPL Corporation Form 10-K Report (File No. 1-11459) for the year ended December 31, 2010)
4(n)-3	-	Supplemental Indenture No. 2, dated as of November 1, 2010, to said Indenture (Exhibit 4(q)-3 to PPL Corporation Form 10-K Report (File No. 1-11459) for the year ended December 31, 2010)
4(n)-4	-	Supplemental Indenture No. 3, dated as of November 1, 2013, to said Indenture (Exhibit 4(b) to PPL Corporation Form 8-K Report (File No. 1-11459) dated November 13, 2013)
4(n)-5	-	Supplemental Indenture No. 4, dated as of September 1, 2015, to said Indenture (Exhibit 4(b) to Kentucky Utilities Company Form 8-K Report (File No. 1-3464) dated September 28, 2015)
4(n)-6	-	Supplemental Indenture No. 5, dated as of August 1, 2016, to said Indenture (Exhibit 4(b) to Kentucky Utilities Company Form 8-K Report (File No. 1-3464) dated August 26, 2016)
4(o)-1	-	Indenture, dated as of October 1, 2010, between Louisville Gas and Electric Company and The Bank of New York Mellon, as Trustee (Exhibit 4(r)-1 to PPL Corporation Form 10-K Report (File No. 1-11459) for the year ended December 31, 2010)
4(o)-2	-	Supplemental Indenture No. 1, dated as of October 15, 2010, to said Indenture (Exhibit 4(r)-2 to PPL Corporation Form 10-K Report (File No. 1-11459) for the year ended December 31, 2010)
4(0)-3	^	Supplemental Indenture No. 2, dated as of November 1, 2010, to said Indenture (Exhibit 4(r)-3 to PPL Corporation Form 10-K Report (File No. 1-11459) for the year ended December 31, 2010)
(o)-4	÷	Supplemental Indenture No. 3, dated as of November 1, 2013, to said Indenture (Exhibit 4(a) to PPL Corporation Form 8-K Report (File No. 1-11459) dated November 13, 2013)
4(0)-5	-	Supplemental Indenture No. 4, dated as of September 1, 2015, to said Indenture (Exhibit 4(a) to Louisville Gas and Electric Company Form 8-K Report (File No. 1-2893) dated September 28, 2015)
4(0)-6	-	Supplemental Indenture No. 5, dated as of September 1, 2016, to said Indenture (Exhibit 4(b) to Louisville Gas and Electric Company Form 8-K (File No. 1-2893) dated September 15, 2016)
4(p)-1	-	Indenture, dated as of November 1, 2010, between LG&E and KU Energy LLC and The Bank of New York Mellon, as Trustee (Exhibit 4(s)-1 to PPL Corporation Form 10-K Report (File No. 1-11459) for the year ended December 31, 2010)
4(p)-2	-	Supplemental Indenture No. 1, dated as of November 1, 2010, to said Indenture (Exhibit 4(s)-2 to PPL Corporation Form 10-K Report (File No. 1-11459) for the year ended December 31, 2010)
4(p)-3	÷	Supplemental Indenture No. 2, dated as of September 1, 2011, to said Indenture (Exhibit 4(a) to PPL Corporation Form 8-K Report (File No. 1-11459) dated September 30, 2011)
4(q)-1	-	2002 Series A Carroll County Loan Agreement, dated February 1, 2002, by and between Kentucky Utilities Company, and County of Carroll, Kentucky (Exhibit 4(w)-1 to PPL Corporation Form 10-K Report (File No. 1-11459) for the year ended December 31, 2010)

Source: PPL CORP, 10-K, February 17, 2017
Powered by Morningstar[®] Document Research^{®M}
The information contained herein may not be copied, adapted or distributed and is not warranted to be accurate, complete or timely. The user assumes all risks for any damages or losses arising from any use of this information,
except to the extent such damages or losses cannot be limited or excluded by applicable law. Past financial performance is no guarantee of future results.

q)-2 -	Amendment No. 1 dated as of September 1, 2010 to said Loan Agreement by and between Kentucky Utilities Company, and County of Carroll, Kentucky (Exhibit 4(w)-2 to PPL Corporation Form 10-K Report (File No. 1-11459) for the year ended December 31, 2010)
4(r)-1 -	2002 Series B Carroll County Loan Agreement, dated February 1, 2002, by and between Kentucky Utilities Company, and County of Carroll, Kentucky (Exhibit 4(x)-1 to PPL Corporation Form 10-K Report (File No. 1-11459) for the year ended December 31, 2010)
4(r)-2 -	Amendment No. 1 dated as of September 1, 2010, to said Loan Agreement by and between Kentucky Utilities Company, and County of Carroll, Kentucky (Exhibit $4(x)$ -2 to PPL Corporation Form 10-K Report (File No. 1-11459) for the year ended December 31, 2010)
4(s)-1 -	2004 Series A Carroll County Loan Agreement, dated October 1, 2004 and amended and restated as of September 1, 2008, by and between Kentucky Utilities Company, and County of Carroll, Kentucky (Exhibit 4(z)-1 to PPL Corporation Form 10-K Report (File No. 1-11459) for the year ended December 31, 2010)
4(s)-2 -	Amendment No. 1 dated as of September 1, 2010, to said Loan Agreement by and between Kentucky Utilities Company, and County of Carroll, Kentucky (Exhibit 4(z)-2 to PPL Corporation Form 10-K Report (File No. 1-11459) for the year ended December 31, 2010)
4(t)-1 -	2006 Series B Carroll County Loan Agreement, dated October 1, 2006 and amended and restated September 1, 2008, by and between Kentucky Utilities Company, and County of Carroll, Kentucky (Exhibit 4(aa)-1 to PPL Corporation Form 10-K Report (File No. 1-11459) for the year ended December 31, 2010)
4(t)-2 -	Amendment No. 1 dated as of September 1, 2010, to said Loan Agreement by and between Kentucky Utilities Company, and County of Carroll, Kentucky (Exhibit 4(aa)-2 to PPL Corporation Form 10-K Report (File No. 1-11459) for the year ended December 31, 2010)
(u)-l -	2007 Series A Carroll County Loan Agreement, dated March 1, 2007, by and between Kentucky Utilities Company and County of Carroll, Kentucky (Exhibit 4(bb)-1 to PPL Corporation Form 10-K Report (File No. 1-11459) for the year ended December 31, 2010)
4(u)-2 -	Amendment No. 1 dated September 1, 2010, to said Loan Agreement by and between Kentucky Utilities Company, and County of Carroll, Kentucky (Exhibit 4(bb)-2 to PPL Corporation Form 10-K Report (File No. 1-11459) for the year ended December 31, 2010)
4(v)-1 -	2008 Series A Carroll County Loan Agreement, dated August 1, 2008 by and between Kentucky Utilities Company, and County of Carroll, Kentucky (Exhibit 4(cc)-1 to PPL Corporation Form 10-K Report (File No. 1-11459) for the year ended December 31, 2010)
4(v)-2 -	Amendment No. 1 dated September 1, 2010, to said Loan Agreement by and between Kentucky Utilities Company, and County of Carroll, Kentucky (Exhibit 4(cc)-2 to PPL Corporation Form 10-K Report (File No. 1-11459) for the year ended December 31, 2010)
4(w) -	2016 Series A Carroll County Loan Agreement dated as of August 1, 2016 between Kentucky Utilities Company and the County of Carroll, Kentucky (Exhibit 4(a) to Kentucky Utilities Company Form 8-K Report (File No. 1-3464) dated August 26, 2016)
	2000 Series A Mercer County Loan Agreement, dated May 1, 2000 and amended and restated as of September 1, 2008, by and between Kentucky Utilities Company, and County of Mercer, Kentucky (Exhibit 4(dd)-1 to PPL Corporation Form 10-K Report (File No. 1-11459) for the year ended December 31, 2010)

Source: PPL CORP, 10-K, February 17, 2017 Powered by Moningstar[®] Document Research⁵⁴⁴ The information contained herein may not be copied, adapted or distributed and is not warranted to be accurate, complete or timely. The user assumes all risks for any damages or losses arising from any use of this information, except to the extent such damages or losses cannot be limited or excluded by applicable law. Past financial performance is no guarantee of future results.

(x)-2	 Amendment No. 1 dated September 1, 2010, to said Loan Agreement by and between Kentucky Utilities Company, and County of Mercer, Kentucky (Exhibit 4(dd)-2 to PPL Corporation Form 10-K Report (File No. 1-11459) for the year ended December 31, 2010)
4(y)-1	 2002 Series A Mercer County Loan Agreement, dated February 1, 2002, by and between Kentucky Utilities Company, and County of Mercer, Kentucky (Exhibit 4(ee)-1 to PPL Corporation Form 10-K Report (File No. 1-11459) for the year ended December 31, 2010)
4(y)-2	 Amendment No. 1 dated September 1, 2010, to said Loan Agreement by and between Kentucky Utilities Company, and County of Mercer, Kentucky (Exhibit 4(ee)-2 to PPL Corporation Form 10-K Report (File No. 1-11459) for the year ended December 31, 2010)
4(z)-1	 2002 Series A Muhlenberg County Loan Agreement, dated February 1, 2002, by and between Kentucky Utilities Company, and County of Muhlenberg, Kentucky (Exhibit 4(ff)-1 to PPL Corporation Form 10-K Report (File No. 1-11459) for the year ended December 31, 2010)
4(z)-2	 Amendment No. 1 dated September 1, 2010, to said Loan Agreement by and between Kentucky Utilities Company, and County of Muhlenberg, Kentucky (Exhibit 4(ff)-2 to PPL Corporation Form 10-K Report (File No. 1-11459) for the year ended December 31, 2010)
4(aa)-1	 2007 Series A Trimble County Loan Agreement, dated March 1, 2007, by and between Kentucky Utilities Company, and County of Trimble, Kentucky (Exhibit 4(gg)-1 to PPL Corporation Form 10-K Report (File No. 1-11459) for the year ended December 31, 2010)
4(aa)-2	 Amendment No. 1 dated September 1, 2010, to said Loan Agreement by and between Kentucky Utilities Company, and County of Trimble, Kentucky (Exhibit 4(gg)-2 to PPL Corporation Form 10-K Report (File No. 1-11459) for the year ended December 31, 2010)
(bb)-1	 2001 Series A Jefferson County Loan Agreement, dated July 1, 2001, by and between Louisville Gas and Electric Company, and Jefferson County, Kentucky (Exhibit 4(ii)-1 to PPL Corporation Form 10-K Report (File No. 1-11459) for the year ended December 31, 2010)
4(bb)-2	 Amendment No. 1 dated September 1, 2010, to said Loan Agreement by and between Louisville Gas and Electric Company, and Jefferson County, Kentucky (Exhibit 4(ii)-2 to PPL Corporation Form 10-K Report (File No. 1-11459) for the year ended December 31, 2010)
4(cc)-1	- 2001 Series A Jefferson County Loan Agreement, dated November 1, 2001, by and between Louisville Gas and Electric Company, and Jefferson County, Kentucky (Exhibit 4(jj)-1 to PPL Corporation Form 10-K Report (File No. 1-11459) for the year ended December 31, 2010)
4(cc)-2	- Amendment No. 1 dated September 1, 2010, to said Loan Agreement by and between Louisville Gas and Electric Company, and Jefferson County, Kentucky (Exhibit 4(jj)-2 to PPL Corporation Form 10-K Report (File No. 1-11459) for the year ended December 31, 2010)
4(dd)-1	- 2001 Series B Jefferson County Loan Agreement, dated November 1, 2001, by and between Louisville Gas and Electric Company, and Jefferson County, Kentucky (Exhibit 4(kk)-1 to PPL Corporation Form 10-K Report (File No. 1-11459) for the year ended December 31, 2010)
4(dd)-2	- Amendment No. 1 dated September 1, 2010, to said Loan Agreement by and between Louisville Gas and Electric Company, and Jefferson County, Kentucky (Exhibit 4(kk)-2 to PPL Corporation Form 10-K Report (File No. 1-11459) for the year ended December 31, 2010)
4(ee)-1	- 2003 Series A Louisville/Jefferson County Metro Government Loan Agreement, dated October 1, 2003, by and between Louisville Gas and Electric Company and Louisville/Jefferson County Metro Government, Kentucky (Exhibit 4(II)-1 to PPL Corporation Form 10-K Report (File No. 1-11459) for the year ended December 31, 2010)

Source: PPL CORP, 10-K, February 17, 2017 The information contained herein may not be copied, adapted or distributed and is not warranted to be accurate, complete or timely. The user assumes all risks for any damages or losses arising from any use of this information, except to the extent such damages or losses cannot be limited or excluded by applicable law. Past financial performance is no susrance of future results.

(ee)-2	 Amendment No. 1 dated September 1, 2010, to said Loan Agreement by and between Louisville Gas and Electric Company, and Louisville/Jefferson County Metro Government, Kentucky (Exhibit 4(ll)-2 to PPL Corporation Form 10-K Report (File No. 1- 11459) for the year ended December 31, 2010)
4(ff)-1	- 2005 Series A Louisville/Jefferson County Metro Government Loan Agreement, dated February 1, 2005 and amended and restated as of September 1, 2008, by and between Louisville Gas and Electric Company, and Louisville/Jefferson County Metro Government, Kentucky (Exhibit 4(mm)-1 to PPL Corporation Form 10-K Report (File No. 1-11459) for the year ended December 31, 2010)
4(ff)-2	 Amendment No. 1 dated September 1, 2010, to said Loan Agreement by and between Louisville Gas and Electric Company, and Louisville/Jefferson County Metro Government, Kentucky (Exhibit 4(mm)-2 to PPL Corporation Form 10-K Report (File No. 1- 11459) for the year ended December 31, 2010)
4(gg)-1	 2007 Series A Louisville/Jefferson County Metro Government Loan Agreement, dated as of March 1, 2007 and amended and restated as of September 1, 2008, by and between Louisville Gas and Electric Company, and Louisville/Jefferson County Metro Government, Kentucky (Exhibit 4(nn)-1 to PPL Corporation Form 10-K Report (File No. 1-11459) for the year ended December 31, 2010)
4(gg)-2	 Amendment No. 1 dated September 1, 2010, to said Loan Agreement by and between Louisville Gas and Electric Company, and Louisville/Jefferson County Metro Government, Kentucky (Exhibit 4(nn)-2 to PPL Corporation Form 10-K Report (File No. 1- 11459) for the year ended December 31, 2010)
4(hh)	 2007 Series B Louisville/Jefferson County Metro Government Amended and Restated Loan Agreement, dated November 1, 2010, by and between Louisville Gas and Electric Company and Louisville/Jefferson County Metro Government, Kentucky (Exhibit 4(00) to PPL Corporation Form 10-K Report (File No. 1-11459) for the year ended December 31, 2010)
4(ii)-1	 2001 Series A Trimble County Loan Agreement, dated November 1, 2001, by and between Louisville Gas and Electric Company, and County of Trimble, Kentucky (Exhibit 4(qq)-1 to PPL Corporation Form 10-K Report (File No. 1-11459) for the year ended December 31, 2010)
4(ii)-2	- Amendment No. 1 dated September 1, 2010, to said Loan Agreement by and between Louisville Gas and Electric Company, and the County of Trimble, Kentucky (Exhibit 4(qq)-2 to PPL Corporation Form 10-K Report (File No. 1-11459) for the year ended December 31, 2010)
4(jj)-1	- 2001 Series B Trimble County Loan Agreement, dated November 1, 2001, by and between Louisville Gas and Electric Company, and County of Trimble, Kentucky (Exhibit 4(rr)-1 to PPL Corporation Form 10-K Report (File No. 1-11459) for the year ended December 31, 2010)
4(jj)-2	 Amendment No. 1 dated September 1, 2010, to said Loan Agreement by and between Louisville Gas and Electric Company, and County of Trimble, Kentucky (Exhibit 4(π)-2 to PPL Corporation Form 10-K Report (File No. 1-11459) for the year ended December 31, 2010)
4(kk)-1	- 2007 Series A Trimble County Loan Agreement, dated March 1, 2007, by and between Louisville Gas and Electric Company, and County of Trimble, Kentucky (Exhibit 4(tt)-1 to PPL Corporation Form 10-K Report (File No. 1-11459) for the year ended December 31, 2010)
4(kk)-2	 Amendment No. 1 dated September 1, 2010, to said Loan Agreement by and between Louisville Gas and Electric Company, and County of Trimble, Kentucky (Exhibit 4(tt)-2 to PPL Corporation Form 10-K Report (File No. 1-11459) for the year ended December 31, 2010)
4(11)	- 2016 Series A Trimble County Loan Agreement dated as of September 1, 2016 between Louisville Gas and Electric Company and the County of Trimble, Kentucky (Exhibit 4(a) to Louisville Gas and Electric Company Form 8-K (File No. 1-2893) dated September 15, 2016)201
	261

Source: PL CORP, 10-K, February 17, 2017 The information contained herein may not be copied, adapted or distributed and is not warranted to be accurate, complete or timely. The user assumes all risks for any damages or losses arising from any use of this information, except to the extent such damages or losses cannot be limited or excluded by applicable law. Post figurated or distributed and is not warranted to be accurate, complete or timely. The user assumes all risks for any damages or losses arising from any use of this information,

(mm)	-	Trust Deed, dated November 26, 2010, between Central Networks East plc and Central Networks West plc, the Issuers, and Deutsche Trustee Company Limited relating to Central Networks East plc and Central Network West plc £3 billion Euro Medium Term Note Programme (Exhibit 4(pp) to PPL Corporation Form 10-K Report (File No. 1-11459) for the year ended December 31, 2015)
4(nn)-1	-	Indenture, dated April 21, 2011, between PPL WEM Holdings PLC, as Issuer, and The Bank of New York Mellon, as Trustee (Exhibit 10.2 to PPL Corporation Form 8-K Report (File No. 1-11459) dated April 21, 2011)
4(nn)-2	-	Supplemental Indenture No. 1, dated April 21, 2011, to said Indenture (Exhibit 10.3 to PPL Corporation Form 8-K Report (File No. 1-11459) dated April 21, 2011)
4(nn)-3	-	Second Supplemental Indenture, dated as of October 30, 2014, to said Indenture (Exhibit 4(a) to PPL Corporation Form 10-Q Report (File No. 1-11459) for the quarter ended September 30, 2014)
4(00)-1	-	Trust Deed, dated April 27, 2011, by and among Western Power Distribution (East Midlands) plc and Western Power Distribution (West Midlands) plc, as Issuers, and HSBC Corporate Trustee Company (UK) Limited as Note Trustee (Exhibit 4.1 to PPL Corporation Form 8-K Report (File No.1-11459) dated May 17, 2011)
4(00)-2	-	Amended and Restated Trust Deed, dated September 10, 2013, by and among Western Power Distribution (East Midlands) plc, Western Power Distribution (West Midlands) plc, Western Power Distribution (South West) plc and Western Power Distribution (South Wales) plc as Issuers, and HSBC Corporate Trustee Company (UK) Limited as Note Trustee (Exhibit 4.1 to PPL Corporation Form 8-K Report (File No. 1-11459) dated October 18, 2013)
<u>*4(00)-3</u>	-	£3,000,000,000 Euro Medium Term Note Programme entered into by Western Power Distribution (East Midlands) plc, Western Power Distribution (South Wales) plc, Western Power Distribution (South West) plc and Western Power Distribution (West Midlands) plc, dated as of September 9, 2016
(pp)	-	Trust Deed constituting £500 million 3.625% Senior Unsecured Notes due 2023, dated November 6, 2015, by and among Western Power Distribution plc as Issuer, and HSBC Corporate Trustee Company (UK) Limited as Note Trustee (Exhibit 4.1 to PPL Corporation Form 8-K Report (File No. 1-11459) dated November 6, 2015)
10(a)	-	\$75 million Revolving Credit Agreement, dated as of October 30, 2013, among LG&E and KU Energy LLC, the Lenders from time to time party thereto, and PNC Bank, National Association, as the Administrative Agent and the Issuing Lender, PNC Capital Markets LLC, as Sole Lead Arranger and Sole Bookrunner, Fifth Third Bank, as Syndication Agent, and Central Bank & Trust Company, as Documentation Agent (Exhibit 10(ii) to PPL Corporation Form 10-K Report (File No. 1-11459) for the year ended December 31, 2013)
10(b)	-	\$300 million Revolving Credit Agreement, dated as of November 12, 2013, among PPL Capital Funding, Inc., as borrower, PPL Corporation, as Guarantor, the Lenders party thereof and PNC Bank National Association, as Administrative Agent, and Manufactures and Traders Trust as Syndication Agent (Exhibit 10.1 to PPL Corporation Form 8-K Report (File No. 1-11459) dated November 13, 2013)
10(c)-1	-	\$150 million Revolving Credit Agreement, dated as of March 26, 2014, among PPL Capital Funding, Inc., as Borrower, PPL Corporation, as Guarantor and The Bank of Nova Scotia, as Administrative Agent, Issuing Lender and Lender (Exhibit 10.1 to PPL Corporation Form 8-K Report (File No. 1-11459) dated April 1, 2014)
10(c)-2	-	First Amendment to said Revolving Credit Agreement, dated as of March 17, 2015 (Exhibit 10(c)-2 to PPL Corporation Form 10-K Report (File No. 1-1459) for the year ended December 31, 2015)

Source: PPL CORP, 10-K, February 17, 2017
The information contained herein may not be copied, adapted or distributed and is not warranted to be accurate, complete or timely. The user assumes all risks for any damages or losses arising from any use of this information, excent to the extent such damages or losses arising from any use of this information,

)(c)-3	-	Second Amendment to said Revolving Credit Agreement, dated as of March 17, 2016 (Exhibit 10(a) to PPL Corporation Form 10- Q Report (File No. 1-1459) for the quarter ended June 30, 2016)
10(d)	÷	Employee Matters Agreement, among PPL Corporation, Talen Energy Corporation, C/R Energy Jade, LLC, Sapphire Power Holdings LLC. and Raven Power Holdings LLC, dated as of June 9, 2014 (Exhibit 10.1 to PPL Energy Supply, LLC Form 8-K Report (File No. 1-32944) dated June 12, 2014)
10(e)-1	-	\$300 million Amended and Restated Revolving Credit Agreement, dated as of July 28, 2014, among PPL Electric Utilities Corporation, as the Borrower, the Lenders from time to time party thereto and Wells Fargo Bank, National Association, as Administrative Agent, Issuing Lender and Swingline Lender (Exhibit 10(e) to PPL Electric Utilities Corporation Form 10-Q Report (File No. 1-905) for the quarter ended June 30, 2014)
10(e)-2	-	Notice of Automatic Extension, dated as of September 29, 2014, to said Amended and Restated Credit Agreement (Exhibit 10(b) to PPL Electric Utilities Corporation Form 10-Q Report (File No. 1-905) for the quarter ended September 30, 2014)
10(e)-3	-	Amendment No. 1 to said Credit Agreement, dated as of January 29, 2016 (Exhibit 10.2 to PPL Corporation Form 8-K Report (File No. 1-11459) dated February 3, 2016)
<u>*10(e)-4</u>	-	Commitment Extension and Increase Agreement and Amendment No. 2 to said Credit Agreement, dated as of December 1, 2016
10(f)-1		\$300 million Revolving Credit Agreement, dated as of July 28, 2014, among PPL Capital Funding, Inc., as the Borrower, PPL Corporation, as the Guarantor, the Lenders from time to time party thereto and Wells Fargo Bank, National Association, as Administrative Agent, Issuing Lender and Swingline Lender (Exhibit 10(d) to PPL Corporation Form 10-Q Report (File No. 1-11459) for the quarter ended June 30, 2014)
10(f)-2	-	Amendment No. 1 to said Credit Agreement, dated as of January 29, 2016 (Exhibit 10.1 to PPL Corporation Form 8-K Report (File No. 1-11459) dated February 3, 2016)
<u>10(f)-3</u>	-	Commitment Extension and Increase Agreement and Amendment No. 2 to said Credit Agreement, dated as of December 1, 2016
10(g)-1		\$400 million Amended and Restated Revolving Credit Agreement, dated as of July 28, 2014, among Kentucky Utilities Company, as the Borrower, the Lenders from time to time party thereto and Wells Fargo Bank, National Association, as Administrative Agent, Issuing Lender and Swingline Lender (Exhibit 10(f) to PPL Corporation Form 10-Q Report (File No. 1- 11459) for the quarter ended June 30, 2014)
10(g)-2	-	Amendment No. 1 to said Credit Agreement, dated as of January 29, 2016 (Exhibit 10.4 to PPL Corporation Form 8-K Report (File No. 1-11459) dated February 3, 2016)
*10(g)-3	-	Commitment Extension Agreement and Amendment No. 2 to said Credit Agreement, dated as of January 4, 2017
10(h)-1		\$500 million Amended and Restated Revolving Credit Agreement, dated as of July 28, 2014, among Louisville Gas and Electric Company, as the Borrower, the Lenders from time to time party thereto and Wells Fargo Bank, National Association, as Administrative Agent, Issuing Lender and Swingline Lender (Exhibit 10(g) to PPL Corporation Form 10-Q Report (File No. 1-11459) for the quarter ended June 30, 2014)
10(h)-2	-	Amendment No. 1 to said Credit Agreement, dated as of January 29, 2016 (Exhibit 10.3 to PPL Corporation Form 8-K Report (File No. 1-11459) dated February 3, 2016)

Source: PPL CORP, 10-K, February 17, 2017.
The information contained herein may not be copied, adapted or distributed and is not warranted to be accurate, complete or timely. The user assumes all risks for any damages or losses arising from any use of this information, except to the extent such damages or losses cannot be limited or excluded by applicable law. Past financial performance is no numerous of firitum results.

<u>10(h)-3</u>	- Commitment Extension Agreement and Amendment No. 2 to said Credit Agreement, dated as of January 4, 2017
10(i)	- Amendment and Restatement Agreement, dated July 29, 2014, between Western Power Distribution (South West) plc and the banks party thereto, as Bookrunners and Mandated Lead Arrangers, HSBC Bank plc and Mizuho Bank, Ltd., as Joint Coordinators, and Mizuho Bank, Ltd., as Facility Agent, relating to the £245 million Multicurrency Revolving Credit Facility Agreement originally dated January 12, 2012 (Exhibit 10(h) to PPL Corporation Form 10-Q Report (File No. 1-11459) for the quarter ended June 30, 2014)
10(j)	 Amendment and Restatement Agreement, dated July 29, 2014, between Western Power Distribution (East Midlands) plc and the banks party thereto, as Bookrunners and Mandated Lead Arrangers, HSBC Bank plc and Mizuho Bank Ltd., as Joint Coordinators, and Bank of America Merrill Lynch International Limited, as Facility Agent, relating to the £300 million Multicurrency Revolving Credit Facility Agreement originally dated April 4, 2011(Exhibit 10(i) to PPL Corporation Form 10-Q Report (File No. 1-11459) for the quarter ended June 30, 2014)
10(k)	- Amendment and Restatement Agreement, dated July 29, 2014, between Western Power Distribution (West Midlands) plc and the banks party thereto, as Bookrunners and Mandated Lead Arrangers, HSBC Bank plc and Mizuho Bank Ltd., as Joint Coordinators, and Bank of America Merrill Lynch International Limited, as Facility Agent, relating to the £300 million Multicurrency Revolving Credit Facility Agreement originally dated April 4, 2011(Exhibit 10(j) to PPL Corporation Form 10-Q Report (File No. 1-11459) for the quarter ended June 30, 2014)
10(1)	 \$198,309,583.05 Letter of Credit Agreement dated as of October 1, 2014 among Kentucky Utilities Company, as the Borrower, the Lenders from time to time party hereto and The Bank of Tokyo-Mitsubishi UFJ, Ltd., New York Branch, as Administrative Agent (Exhibit 10.1 to Kentucky Utilities Company Form 8-K Report (File No. 1-3464) dated October 2, 2014)
10(m)	 £210 million Multicurrency Revolving Credit Facility Agreement, dated January 13 2016, among Western Power Distribution plc and HSBC Bank PLC and Mizuho Bank, Ltd. as Joint Coordinators and Bookrunners, Mizuho Bank, Ltd. as Facility Agent and the other banks party thereto as Mandated Lead Arrangers (Exhibit 10.1 to PPL Corporation Form 8-K Report (File No. 1-11459) dated January 19, 2016)
0(n)	 £100,000,000 Term Loan Agreement, dated May 24, 2016, between Western Power Distribution (East Midlands) plc and The Bank of Tokyo-Mitsubishi UFJ, Ltd. (Exhibit 10.1 to PPL Corporation Form 8-K Report (File No. 1-11459) dated May 26, 2016)
10(0)	 £50,000,000 Facility Letter entered into between Western Power Distribution (South West) plc and Svenska Handelsbanken AB dated as of October 11, 2016 (Exhibit 10(a) to PPL Corporation Form 10-Q Report (File No. 1-1459) for the quarter ended September 30, 2016)
[]]10(p)-1	- Amended and Restated Directors Deferred Compensation Plan, dated June 12, 2000 (Exhibit 10(h) to PPL Corporation Form 10-K Report (File No. 1-11459) for the year ended December 31, 2000)
[]10(p)-2	- Amendment No. 1 to said Directors Deferred Compensation Plan, dated December 18, 2002 (Exhibit 10(m)-1 to PPL Corporation Form 10-K Report (File No. 1-11459) for the year ended December 31, 2002)
[]10(p)-3	- Amendment No. 2 to said Directors Deferred Compensation Plan, dated December 4, 2003 (Exhibit 10(q)-2 to PPL Corporation Form 10-K Report (File No. 1-11459) for the year ended December 31, 2003)
[]10(p)-4	- Amendment No. 3 to said Directors Deferred Compensation Plan, dated as of January 1, 2005 (Exhibit 10(cc)-4 to PPL Corporation Form 10-K Report (File No. 1-11459) for the year ended December 31, 2005)

264

Source: PPL CORP, 10-K, February 17, 2017
Powered by Morningstar * Document Research⁵⁴⁴
The information contained herein may not be copied, adapted or distributed and is not warranted to be accurate, complete or timely. The user assumes all risks for any damages or losses arising from any use of this information,
except to the extent such damages or losses cannot be limited or excluded by applicable law. Past financial performance is no quarantee of future results.

_]10(p)-5	-	Amendment No. 4 to said Directors Deferred Compensation Plan, dated as of May 1, 2008 (Exhibit 10(x)-5 to PPL Corporation Form 10-K Report (File No. 1-11459) for the year ended December 31, 2008)
[]10(p)-6	-	Amendment No. 5 to said Directors Deferred Compensation Plan, dated May 28, 2010 (Exhibit 10(a) to PPL Corporation Form 10- Q Report (File No. 1-11459) for the quarter ended June 30, 2010)
[]10(p)-7	-	Amendment No. 6 to said Directors Deferred Compensation Plan, dated as of April 15, 2015 (Exhibit 10(b) to PPL Corporation Form 10-Q Report (File No. 1-11459) for the quarter ended March 31, 2015)
[]10(q)-1	-	PPL Corporation Directors Deferred Compensation Plan Trust Agreement, dated as of April 1, 2001, between PPL Corporation and Wachovia Bank, N.A. (as successor to First Union National Bank), as Trustee (Exhibit 10(hh)-1 to PPL Corporation Form 10-K Report (File No. 1-11459) for the year ended December 31, 2012)
[]10(q)-2	-	PPL Officers Deferred Compensation Plan, PPL Supplemental Executive Retirement Plan and PPL Supplemental Compensation Pension Plan Trust Agreement, dated as of April 1, 2001, between PPL Corporation and Wachovia Bank, N.A. (as successor to First Union National Bank), as Trustee (Exhibit 10(hh)-2 to PPL Corporation Form 10-K Report (File No. 1-11459) for the year ended December 31, 2012)
[]10(q)-3	-	PPL Revocable Employee Nonqualified Plans Trust Agreement, dated as of March 20, 2007, between PPL Corporation and Wachovia Bank, N.A., as Trustee (Exhibit 10(c) to PPL Corporation Form 10-Q Report (File No. 1-1149) for the quarter ended March 31, 2007)
[]10(q)-4	-	PPL Employee Change in Control Agreements Trust Agreement, dated as of March 20, 2007, between PPL Corporation and Wachovia Bank, N.A., as Trustee (Exhibit 10(d) to PPL Corporation Form 10-Q Report (File No. 1-11459) for the quarter ended March 31, 2007)
[_]10(q)-5	-	PPL Revocable Director Nonqualified Plans Trust Agreement, dated as of March 20, 2007, between PPL Corporation and Wachovia Bank, N.A., as Trustee (Exhibit 10(e) to PPL Corporation Form 10-Q Report (File No. 1-11459) for the quarter ended March 31, 2007)
[_]10(r)-1	-	Amended and Restated Officers Deferred Compensation Plan, dated December 8, 2003 (Exhibit 10(r) to PPL Corporation Form 10-K Report (File No. 1-11459) for the year ended December 31, 2003)
[]10(r)-2	-	Amendment No. 1 to said Officers Deferred Compensation Plan, dated as of January 1, 2005 (Exhibit 10(ee)-1 to PPL Corporation Form 10-K Report (File No. 1-11459) for the year ended December 31, 2005)
[]10(r)-3	-	Amendment No. 2 to said Officers Deferred Compensation Plan, dated as of January 22, 2007 (Exhibit 10(bb)-3 to PPL Corporation Form 10-K Report (File No. 1-11459) for the year ended December 31, 2006)
[]10(r)-4	-	Amendment No. 3 to said Officers Deferred Compensation Plan, dated as of June 1, 2008 (Exhibit 10(z)-4 to PPL Corporation Form 10-K Report (File No. 1-11459) for the year ended December 31, 2008)
[]10(r)-5	-	Amendment No. 4 to said Officers Deferred Compensation Plan, dated as of February 15, 2012 (Exhibit 10(ff)-5 to PPL Corporation Form 10-K Report (File No. 1-11459) for the year ended December 31, 2011)
[]10(r)-6	÷	Amendment No. 5 to said Executive Deferred Compensation Plan, dated as of May 8, 2014 (Exhibit 10(a) to PPL Corporation Form 10-Q Report (File No. 1-11459) for the quarter ended June 30, 2014)
[]10(r)-7	-	Amendment No. 6 to said Executive Deferred Compensation Plan, dated as of December 16, 2015 (Exhibit []10(q)-7 to PPL Corporation Form 10-K Report (File No. 1-1459) for the year ended December 31, 2015)
		265

Source: PPL CORP, 10-K, February 17, 2017 The information contained herein may not be copied, adapted or distributed and is not warranted to be accurate, complete or timely. The user assumes all risks for any damages or losses arising from any use of this information,

- Amended and Restated Supplemental Executive Retirement Plan, dated December 8, 2003 (Exhibit 10(s) to PPL Corporation Form 10-K Report (File No. 1-11459) for the year ended December 31, 2003)
- Amendment No. 1 to said Supplemental Executive Retirement Plan, dated December 16, 2004 (Exhibit 99.1 to PPL Corporation Form 8-K Report (File No. 1-11459) dated December 17, 2004)
- Amendment No. 2 to said Supplemental Executive Retirement Plan, dated as of January 1, 2005 (Exhibit 10(ff)-3 to PPL Corporation Form 10-K Report (File 1-11459) for the year ended December 31, 2005)
- Amendment No. 3 to said Supplemental Executive Retirement Plan, dated as of January 22, 2007 (Exhibit 10(cc)-4 to PPL Corporation Form 10-K Report (File No. 1-11459) for the year ended December 31, 2006)
- Amendment No. 4 to said Supplemental Executive Retirement Plan, dated as of December 9, 2008 (Exhibit 10(aa)-5 to PPL Corporation Form 10-K Report (File No. 1-11459) for the year ended December 31, 2008)
- Amendment No. 5 to said Supplemental Executive Retirement Plan, dated as of February 15, 2012 (Exhibit 10(gg)-6 to PPL Corporation Form 10-K Report (File No. 1-11459) for the year ended December 31, 2011)
- Amended and Restated Incentive Compensation Plan, effective January 1, 2003 (Exhibit 10(p) to PPL Corporation Form 10-K Report (File No. 1-11459) for the year ended December 31, 2002)
- Amendment No. 1 to said Incentive Compensation Plan, dated as of January 1, 2005 (Exhibit 10(gg)-2 to PPL Corporation Form 10-K Report (File 1-11459) for the year ended December 31, 2005).
- Amendment No. 2 to said Incentive Compensation Plan, dated as of January 26, 2007 (Exhibit 10(dd)-3 to PPL Corporation Form 10-K Report (File No. 1-11459) for the year ended December 31, 2006)
- Amendment No. 3 to said Incentive Compensation Plan, dated as of March 21, 2007 (Exhibit 10(f) to PPL Corporation Form 10-Q Report (File No. 1-11459) for the quarter ended March 31, 2007)
- Amendment No. 4 to said Incentive Compensation Plan, effective December 1, 2007 (Exhibit 10(a) to PPL Corporation Form 10- Q Report (File No. 1-11459) for the quarter ended September 30, 2008)
- Amendment No. 5 to said Incentive Compensation Plan, dated as of December 16, 2008 (Exhibit 10(bb)-6 to PPL Corporation Form 10-K Report (File 1-11459) for the year ended December 31, 2008)
 Form of Stock Option Agreement for stock option awards under the Incentive Compensation Plan (Exhibit 10(a) to PPL Corporation Form 8-K Report (File No. 1-11459) dated February 1, 2006)
- Form of Restricted Stock Unit Agreement for restricted stock unit awards under the Incentive Compensation Plan (Exhibit 10(b) to PPL Corporation Form 8-K Report (File No. 1-11459) dated February 1, 2006)
- Form of Performance Unit Agreement for performance unit awards under the Incentive Compensation Plan (Exhibit 10(ss) to PPL Corporation Form 10-K Report (File No. 1-11459) for the year ended December 31, 2007)
- Amended and Restated Incentive Compensation Plan for Key Employees, effective January 1, 2003 (Schedule B to Proxy Statement of PPL Corporation, dated March 17, 2003)
266

Source: PPL CORP, 10-K. February 17, 2017 The information contained herein may not be copied, adapted or distributed and is not warranted to be accurate, complete or timely. The user assumes all risks for any damages or losses arising from any use of this information,

.

Amendment No. 1 to said Incentive Compensation Plan for Key Employees, dated as of January 1, 2005 (Exhibit (hh)-1 to PPL Corporation Form 10-K Report (File 1-11459) for the year ended December 31, 2005)		
[]10(u)-3 - Amendment No. 2 to said Incentive Compensation Plan for Key Employees, dated as of January 26, 2007 (Exhibit 10(ee)-3 to F Corporation Form 10-K Report (File No. 1-11459) for the year ended December 31, 2006)		
[]10(u)-4 - Amendment No. 3 to said Incentive Compensation Plan for Key Employees, dated as of March 21, 2007 (Exhibit 10(q) to PPL Corporation Form 10-Q Report (File No. 1-11459) for the quarter ended March 31, 2007)		
[]10(u)-5 - Amendment No. 4 to said Incentive Compensation Plan for Key Employees, dated as of December 15, 2008 (Exhibit 10(cc)-5 to PPL Corporation Form 10-K Report (File No. 1-11459) for the year ended December 31, 2008)		
[]10(u)-6 - Amendment No. 5 to said Incentive Compensation Plan for Key Employees, dated as of March 24, 2011 (Exhibit 10(a) to PPL Corporation Form 10-Q Report (File No. 1-11459) for the quarter ended March 31, 2011)		
[]10(v) - Short-term Incentive Plan (Annex B to Proxy Statement of PPL Corporation, dated April 12, 2016)		
[]10(w) - Employment letter, dated May 31, 2006, between PPL Services Corporation and William H. Spence (Exhibit 10(pp) to PPL Corporation Form 10-K Report (File No. 1-11459) for the year ended December 31, 2006)		
[]10(x) - Form of Retention Agreement entered into between PPL Corporation and Gregory N. Dudkin (Exhibit 10(h) to PPL Corporation Form 10-Q Report (File No. 1-11459) for the quarter ended March 31, 2007)		
[]10(y)-1 - Form of Severance Agreement entered into between PPL Corporation and William H. Spence (Exhibit 10(i) to PPL Corporation Form 10-Q Report (File No. 1-11459) for the quarter ended March 31, 2007)		
- Amendment to said Severance Agreement (Exhibit 10(a) to PPL Corporation Form 10-Q Report (File No. 1-11459) for the quart ended June 30, 2009)		
 Form of Change in Control Severance Protection Agreement entered into between PPL Corporation and Gregory N. Dudkin, Joanne H. Raphael, Vincent Sorgi and Victor A. Staffieri (Exhibit 10(b) to PPL Corporation Form 10-Q Report (File No. 1-11459 for the quarter ended March 31, 2012) 		
[]10(aa)-1 - PPL Corporation 2012 Stock Incentive Plan (Annex A to Proxy Statement of PPL Corporation, dated April 3, 2012)		
 Form of Performance Unit Agreement for performance unit awards under the Stock Incentive Plan (Exhibit 10(tt)-2 to PPL Corporation Form 10-K Report (File No. 1-11459) for the year ended December 31, 2012) 		
[]10(aa)-3 - Form of Performance Contingent Restricted Stock Unit Agreement for restricted stock unit awards under the Stock Incentive Pla (Exhibit 10(tt)-3 to PPL Corporation Form 10-K Report (File No. 1-11459) for the year ended December 31, 2012)		
 Form of Nonqualified Stock Option Agreement for stock option awards under the Stock Incentive Plan (Exhibit 10(tt)-4 to PPL Corporation Form 10-K Report (File No. 1-11459) for the year ended December 31, 2012) 		
267		

ĺ

Source: PPL CORP, 10-K, February 17, 2017 The information contained herein may not be copied, adapted or distributed and is not warranted to be accurate, complete or timely. The user assumes all risks for any damages or losses arising from any use of this information, except to the extent such damages or losses cannot be limited or excluded by applicable law. Pest financial performance is no guarantee of future newles

_]10(bb)	-	PPL Corporation Executive Severance Plan, effective as of July 26, 2012 (Exhibit 10(d) to PPL Corporation Form 10-Q Report (File No. 1-11459) for the quarter ended June 30, 2012)
[]10(cc)	-	Form of Western Power Distribution Phantom Stock Option Award Agreement for stock option awards under the Western Power Distribution Long-Term Incentive Plan (Exhibit []10(bbb)-1 to PPL Corporation Form 10-K Report (File No. 1-11459) for the year ended December 31, 2014)
[]10(dd)		Service Agreement (including Change in Control Agreement as Exhibit A), dated March 16, 2015, between Western Power Distribution (South West) plc and Robert A. Symons (Exhibit 10(a) to PPL Corporation Form 10-Q Report (File No. 1-11459) for the quarter ended March 31, 2015)
[]10(ee)	-	Form of Retention Agreement, dated May 6, 2015, among PPL Corporation, PPL Services Corporation and Robert J. Grey (Exhibit 99.1 to PPL Corporation Form 8-K Report (File No. 1-11459) dated May 7, 2015)
[]10(ff)	÷	Form of Grant Letter dated May 29, 2015 (Exhibit 10.1 to PPL Corporation Form 8-K Report (File No. 1-11459) dated June 1, 2015)
<u>*12(a)</u>	-	PPL Corporation and Subsidiaries Computation of Ratio of Earnings to Combined Fixed Charges and Preferred Stock Dividends
<u>*12(b)</u>	-	PPL Electric Utilities Corporation and Subsidiaries Computation of Ratio of Earnings to Combined Fixed Charges and Preferred Stock Dividends
<u>*12(c)</u>	-	LG&E and KU Energy LLC and Subsidiaries Computation of Ratio of Earnings to Fixed Charges
<u>*12(d)</u>	-	Louisville Gas and Electric Company Computation of Ratio of Earnings to Fixed Charges
<u>12(e)</u>	-	Kentucky Utilities Company Computation of Ratio of Earnings to Fixed Charges
*21	-	Subsidiaries of PPL Corporation
*23(a)	-	Consent of Deloitte & Touche LLP - PPL Corporation
*23(b)	-	Consent of Deloitte & Touche LLP - PPL Electric Utilities Corporation
*23(c)	-	Consent of Deloitte & Touche LLP - LG&E and KU Energy LLC
 *23(d)	-	Consent of Deloitte & Touche LLP - Louisville Gas and Electric Company
 *23(e)	÷	Consent of Deloitte & Touche LLP - Kentucky Utilities Company

268

Source: PPL CORP, 10-K, February 17, 2017 The information contained herein may not be copied, adapted or distributed and is not warranted to be accurate, complete or timely. The user assumes all risks for any damages or losses arising from any use of this information,

		269
<u>*32(b)</u>	-	Certificate of PPL Electric's principal executive officer and principal financial officer pursuant to Section 906 of the Sarbanes- Oxley Act of 2002
<u>*32(a)</u>	-	Certificate of PPL's principal executive officer pursuant to Section 906 of the Sarbanes-Oxley Act of 2002
<u>*31(j)</u>	-	Certificate of KU's principal financial officer pursuant to Section 302 of the Sarbanes-Oxley Act of 2002
<u>*31(i)</u>	-	Certificate of KU's principal executive officer pursuant to Section 302 of the Sarbanes-Oxley Act of 2002
<u>*31(h)</u>		Certificate of LG&E's principal financial officer pursuant to Section 302 of the Sarbanes-Oxley Act of 2002
<u>*31(g)</u>	-	Certificate of LG&E's principal executive officer pursuant to Section 302 of the Sarbanes-Oxley Act of 2002
<u>31(f)</u>	÷	Certificate of LKE's principal financial officer pursuant to Section 302 of the Sarbanes-Oxley Act of 2002
<u>*31(e)</u>		Certificate of LKE's principal executive officer pursuant to Section 302 of the Sarbanes-Oxley Act of 2002
<u>*31(d)</u>	-	Certificate of PPL Electric's principal financial officer pursuant to Section 302 of the Sarbanes-Oxley Act of 2002
<u>*31(c)</u>		Certificate of PPL Electric's principal executive officer pursuant to Section 302 of the Sarbanes-Oxley Act of 2002
<u>*31(b)</u>	-	Certificate of PPL's principal financial officer pursuant to Section 302 of the Sarbanes-Oxley Act of 2002
<u>*31(a)</u>		Certificate of PPL's principal executive officer pursuant to Section 302 of the Sarbanes-Oxley Act of 2002
*24	-	Power of Attorney
<u>*23(j)</u>	-	Consent of Emst & Young LLP - Kentucky Utilities Company
<u>*23(i)</u>		Consent of Emst & Young LLP - Louisville Gas and Electric Company
<u>*23(h)</u>	-	Consent of Emst & Young LLP - LG&E and KU Energy LLC
<u>*23(g)</u>	-	Consent of Ernst & Young LLP - PPL Electric Utilities Corporation
<u>23(f)</u>	-	Consent of Ernst & Young LLP - PPL Corporation

269

Source: PPL CORP, 10-K, February 17, 2017.
The information contained herein may not be copied, adapted or distributed and is not warranted to be accurate, complete or timely. The user assumes all risks for any damages or losses arising from any use of this information, except to the extent such damages or losses cannot be limited or excluded by applicable by Det Einstein and employee in a provide by Morningstar.

<u>32(c)</u>	 Certificate of LKE's principal executive officer and principal financial officer pursuant to Section 906 of the Sarbanes-Oxley Act of 2002
<u>*32(d)</u>	- Certificate of LG&E's principal executive officer and principal financial officer pursuant to Section 906 of the Sarbanes-Oxley Act of 2002
<u>*32(e)</u>	 Certificate of KU's principal executive officer and principal financial officer pursuant to Section 906 of the Sarbanes-Oxley Act of 2002
<u>*99(a)</u>	- PPL Corporation and Subsidiaries Long-term Debt Schedule
101.INS	 XBRL Instance Document for PPL Corporation, PPL Energy Supply, LLC, PPL Electric Utilities Corporation, LG&E and KU Energy LLC, Louisville Gas and Electric Company and Kentucky Utilities Company
101.SCH	 XBRL Taxonomy Extension Schema for PPL Corporation, PPL Corporation, PPL Electric Utilities Corporation, LG&E and KU Energy LLC, Louisville Gas and Electric Company and Kentucky Utilities Company
101.CAL	 XBRL Taxonomy Extension Calculation Linkbase for PPL Corporation, PPL Corporation, PPL Electric Utilities Corporation, LG&E and KU Energy LLC, Louisville Gas and Electric Company and Kentucky Utilities Company
101.DEF	 XBRL Taxonomy Extension Definition Linkbase for PPL Corporation, PPL Corporation, PPL Electric Utilities Corporation, LG&E and KU Energy LLC, Louisville Gas and Electric Company and Kentucky Utilities Company
101.LAB	- XBRL Taxonomy Extension Label Linkbase for PPL Corporation, PPL Corporation, PPL Electric Utilities Corporation, LG&E and KU Energy LLC, Louisville Gas and Electric Company and Kentucky Utilities Company
01.PRE	 XBRL Taxonomy Extension Presentation Linkbase for PPL Corporation, PPL Corporation, PPL Electric Utilities Corporation, LG&E and KU Energy LLC, Louisville Gas and Electric Company and Kentucky Utilities Company

270

Source: PPL CORP, 10-K, February 17, 2017 The information contained herein may not be copied, adapted or distributed and is not warranted to be accurate, complete or timely. The user assumes all risks for any damages or losses arising from any use of this information, except to the extent such damages or losses cannot be limited or excluded by sentimeted to be accurate.

PPL

EMPLOYEE STOCK OWNERSHIP PLAN

EFFECTIVE JANUARY 1, 1975

Amended and Restated Effective December 1, 2016

Source: PPL CORP, 10-K, February 17, 2017

Powered by Morningstar[®] Document ResearchSM The information contained herein may not be copied, adapted or distributed and is not warranted to be accurate, complete or timely. The user assumes all risks for any damages or losses arising from any use of this information, except to the extent such damages or losses cannot be limited or excluded by applicable law. Pest financial performance is no supractor of future menters

PPL

EMPLOYEE STOCK OWNERSHIP PLAN

EFFECTIVE January 1, 1975

TABLE OF CONTENTS

ARTICLE

i.	PURPOSE		I-1
II.	DEFINITIONS		
	2.1	Account	II-1
	2.2	Affiliated Company or Affiliated Companies	li-1
	2.3	Board of Directors	II-1
	2.4	Code	ll-2
	2.5	Compensation	ll-2
	2.6	Credited Service	II-3
	2.7	Deferred Savings Plan	II-3
	2.8	Dividend-based Contribution	II-3
	2.9	Effective Date	II-3
	2.10	Eligible Employee	II-3
	2.11	Employee	ll-4
\$	2.12	Employee Benefit Plan Board	 1-4
	2.13	Employee Savings Plan	
	2.14	ERISA	
	2.15	Fund	II-5
	2.16	Highly Compensated Eligible Employee	II-5
	2.17	Hour of Service	ll-5
	2.18	Leased Employee	II-6
	2.19	Matching Contributions	II-7
	2.20	Market Value	II-7
	2.21	Officer	II-7
	2.22	Participant	II-7
	2.23	Participating Company	 II-8
	2.24	PAYSOP Contributions	II-8
	2.25	Plan	II-8
	2.26	Plan Year	II-8
	2.27	PPL	II-8
	2.28	PPL Corporation	II-8
	2.29	Qualified Military Service	II-8
	2.30	Retirement Plan	II-8
	2.31	Returning Veteran	II-8

Source: PPL CORP, 10-K, February 17, 2017 The information contained herein may not be copied, adapted or distributed and is not warranted to be accurate, complete or timely. The user assumes all risks for any damages or losses arising from any use of this information, except to the extent such damages or losses cannot be limited or excluded by applicable by the Pert floancial profession of the sector to the extent such damages or losses arising from any use of this information,

_	2.32	Spouse	II-9
	2.33	Stock	11-9 11-9
- ′	2.34	Total Disability	II-9
	2.35	TRASOP Contributions	II-9
	2.36	Trust or Trust Agreement	II-9 II-9
	2.37	Trustee	II-9 II-9
	2.38	Uniformed Services	II-9
	2.39	Valuation Date	II-9
111.	ELIGIBI	III-1	
	3.1	Eligibility	' III-1
	3.2	Participation	III-1 III-2
	3.3	Reemployment after Break of Service	III-2 III-2
	3.4	Officers, Directors, and Shareholders	-2
	3.5	Rights Affected	-2
	3.6	Data	III-3
IV.	CONTR	IV-1	
	4.1	TRASOP Contributions	IV-1
	4.2	Matching Contributions	IV-1
	4.3	PAYSOP Contributions	IV-1
	4.4	Dividend-based Contribution	IV-1
	4.5	Investment in Stock	IV-1
v .	ALLOCA	ATION	V-1
	5.1	Accounts	V-1
	5.2	Allocation of Contributions	V-1
	5.3	Allocation of Earnings.	V-2
	5.4	Special Allocation Rule	V-4
	5.5	Maximum Allocation	V-4
	5.6	Supplemental 2012 Allocation	V-4
VI.	PARTICIPANTS' ACCOUNTS		
	6.1	Accounts	VI-1
	6.2	Valuation	VI-1
	6.3	Accounting for Allocations	VI-1
VII.	DISTRIB	VII-1	
	7.1	General	VII-1
	7.2	Death	VII-1
	7.3	Beneficiary Designation.	VII-1
	7.4	Disability.	VII-2

Source: PPL CORP, 10-K, February 17, 2017 The information contained herein may not be copied, adapted or distributed and is not warranted to be accurate, complete or timely. The user assumes all risks for any damages or losses arising from any use of this information, except to the extent such damages or losses cannot be limited or excluded by applicable law. Past financial performance is no guarantee of future resulte

~	7.5	Termination of Employment	VII-3
	7.6	Valuation for Distribution	VII-3 VII-3
	7.7	Timing of Distribution.	VII-4
	7.8	Mode of Distribution	VII-6
	7.9	Withdrawals	VII-6
	7.10	Optional Direct Transfer of Eligible Rollover Distributions	VII-8
Vili.	ADMINIST	RATION	VIII-1
	8.1	Administration by Employee Benefit Plan Board.	VIII-1
	8.2	Duties and Powers of Employee Benefit Plan Board and Administrative Committee	VIII-2
	8.3	Reliance on Reports and Certificates	VIII-4
	8.4	Functions	VIII-4
	8.5	Indemnification of the Employee Benefit Plan Board	VIII-4
	8.6	Allocation of Fiduciary Responsibilities	VIII-5
IX.	THE FUNC		IX-1
	9.1	Designation of Trustee	IX-1
	9.2	Exclusive Benefit	IX-1
	9.3	No Interest in Fund	IX-1
	9.4	Trustee	IX-1
	9.5	Expenses	IX-1
X.	AMENDME	ENT OR TERMINATION OF THE PLAN	X-1
	10.1	Amendment	X-1
	10.2	Termination	X-2
	10.3	Special Rule	X-2
	10.4	Merger	X-3
XI.	TOP HEAV	Y PROVISIONS	XI-1
	11.1	General	XI-1
	11.2	Definitions	XI-1
	11.3	Minimum Contributions for Non-Key Employees	XI-4
	11.4	Social Security	× XI-6
XII.	GENERAL	PROVISIONS	XII-1
	12.1	No Employment Rights	XII-1
	12.2	Source of Benefits	XII-1
	12.3	Governing Law	XII-1
	12.4	Spendthrift Clause	XII-1
	12.5	Incapacity	XII-2
	12.6	Gender and Number	XII-3

.

Source: PPL CORP, 10-K, February 17, 2017 The information contained herein may not be copied; adapted or distributed and is not warranted to be accurate, complete or timely. The user assumes all risks for any damages or losses arising from any use of this information, except to the extent such damages or losses cannot be limited or excluded by applicable but. Pert financial performance in an exception of future period.

	12.7	Voting or Tendering Stock	XII-3
	12.8	Use of Loan Proceeds	XII-6
	12.9	Put Option	XII-6
	12.10	Compliance with Rule 16b-3	XII-7
XIII.	TREAT	MENT OF RETURNING VETERANS	XIII-1
	13.1	Applicability and Effective Date	XIII-1
	13.2	Eligibility to Participate	XIII-1
	13.3	Restoration of Dividend-based Contributions	XIII-1
	13.4	Determination of Compensation	XIII-1
	13.5	Application of Certain Limitations	XIII-2
	13.6	Administrative Rules and Procedures	XIII-2
	13.7	Additional Benefits Upon Death	XIII-2
	Appendix A		1
	Schedu	A-1	
	Schedul	le B	B-1 _

.

Source: PPL CORP, 10-K, February 17, 2017 The information contained herein may not be copied, adapted or distributed and is not warranted to be accurate, complete or timely. The user assumes all risks for any damages or losses arising from any use of this information, except to the extent such damages or losses cannot be limited or excluded by applicable law. Past figure is no supractice of first are the

WHEREAS, PPL Services Corporation ("PPL") adopted the PPL Employee Stock Ownership Plan, most recently restated effective January 1, 2002, on behalf of various affiliated companies; and

WHEREAS, PPL desires to further amend and restate the PPL Employee Stock Ownership Plan,

NOW, THEREFORE, effective December 1, 2016, except as may be provided to the contrary herein, the PPL Employee Stock Ownership Plan is amended as hereinafter set forth:

ARTICLE I PURPOSE

1.1 The purpose of this Plan is to provide Employees some ownership of stock of PPL Corporation, without requiring any reduction in pay or other employee benefits, or the surrender of any other rights on the part of Employees, and to invest primarily in the stock of PPL Corporation.

ARTICLE II DEFINITIONS

2.1 **"Account"** shall mean the separate record maintained at the direction of the Employee Benefit Plan Board which represents the individual interest of a Participant in the Fund.

2.2 "Affiliated Company" or "Affiliated Companies" shall mean with respect to any Participating Company, (a) any corporation that is a member of a controlled group of corporations, as determined under section 414(b) of the Code, which includes such Participating Company; (b) any member of an affiliated service group, as determined under section 414(m) of the Code, of which such Participating Company is a member; (c) any trade or business (whether or not incorporated) that is under common control with such Participating Company, as determined under section 414(c) of the Code; and (d) any other organization or entity which is required to be aggregated with the Participating Company under section 414(o) of the Code and regulations issued thereunder. "50% Affiliated Company" means an Affiliated Company, but determined with "more than 50%" substituted for the phrase "at least 80%" in section 1563(a) of the Code, when applying sections 414(b) and (c) of the Code.

2.3 **"Board of Directors"** shall mean the Board of Directors of PPL or the Executive Committee of the Board of irectors with respect to any powers which have been assigned thereto by the Board of Directors. Effective upon the closing of the PPL Corporation corporate realignment pursuant to which PPL will separate its electric generation and energy marketing operations from its regulated electric transmission and distribution business, "Board of Directors" shall mean the Board of Directors of PPL Services Corporation.

Powered by Morningstar[®] Document Research^{sw} urate, complete or timely. The user assumes all risks for any damages or losses arising from any use of this information, 2.4 **"Code"** shall mean the Internal Revenue Code of 1986, as amended from time to time or any predecessor or successor thereto.

2.5 "Compensation" shall have the meaning set forth in Schedule A, for Participants in the Participating Company listed therein, except as provided in the next sentence. Solely for purposes of the maximum allocation rules of Section 5.5 and the definition of "Highly Compensated Eligible Employee" in this Article, "Compensation" shall mean total wages as reported in the box titled "Wages, tips, other compensation" of Form W-2 (i.e. wages as defined in section 3401(a) of the Code and all other payments of compensation for which the Participating Company is required to furnish the employee a written statement under sections 6041(d) and 6051(a)(3) of the Code) plus salary reduction contributions and other amounts excluded from gross income under section 125 (relating to cafeteria plans), 132(f)(4) (relating to qualified transportation fringe benefit plans), 402(e)(3) (relating to section 401(k) cash or deferred plans), 402(h)(1)(B) (relating to simplified employee pensions) or 403(b) (relating to tax-deferred annuities) of the Code; and compensation deferred under an eligible deferred compensation plan within the meaning of section 457(b) of the Code. Solely for purposes of the maximum allocation rules under Section 5.5, Compensation shall exclude any amount paid after the varticipant's severance from employment with a Participating Company, unless the amount is paid by the later of (i) 2-1/2 months after the Participant's severance from employment or (ii) the end of the year that includes the date of the Participant's severance from employment and such amount is (x) regular compensation for services, including overtime, commissions, bonuses or similar payments that would have been paid to the Participant if he had continued in

Powered by Morningstar[®] Document ResearchSM

The information contained herein may not be copied, adapted or distributed and is not warranted to be accurate, complete or timely. The user assumes all risks for any damages or losses arising from any use of this information,

employment with the Participating Company, or (y) payment for unused accrued bona fide sick, vacation, or other leave,

at the Participant would have been able to use the leave if employment with the Participating Company had continued or (z) nonqualified deferred compensation that would have been paid to the Participant at the same time if he had remained in employment with the Participating Company and that is includible in the Participant's gross income. Notwithstanding the foregoing, the preceding sentence shall not apply to payments to an individual who does not currently perform services for a Participating Company by reason of Qualified Military Service, to the extent those payments do not exceed the amount the individual would have received had he continued to perform services for a Participating Company rather than entering military service.

2.6 "Credited Service" shall mean that portion of an Employee's employment with PPL and all Affiliated Companies which is used to calculate the Employee's eligibility for participation and vesting status hereunder.

2.7 "Deferred Savings Plan" shall mean the PPL Deferred Savings Plan.

2.8 **"Dividend-based Contribution"** shall mean the contribution made by a Participating Company or PPL Corporation in accordance with Section 4.4.

2.9 **"Effective Date"** shall mean January 1, 2002, the effective date of this amended and restated Plan, except is provided to the contrary herein. The Plan was effective originally on January 1, 1975.

2.10 "Eligible Employee" shall mean an Employee who has satisfied the eligibility requirements of Section 3.1.

Source PPL CORP, 10-K, February 17, 2017

Powered by Morningstar[®] Document ResearchSM

The information contained herein may not be copied, adapted or distributed and is not warranted to be accurate, complete or timely. The user assumes all risks for any damages or losses arising from any use of this information, except to the extent such damages or losses cannot be limited or excluded by applicable law. Past financial performance is no quantum fully may be a such as the extent such damages or losses cannot be limited or excluded by applicable law. Past financial performance is no quantum for the extent such damages or losses cannot be limited or excluded by applicable law. Past financial performance is no quantum for the extent such damages or losses cannot be limited or excluded by applicable law.

2.11 **"Employee"** shall mean each person who is classified by a Participating Company as a common law mployee of such Participating Company, and who:

(a) is classified by the Participating Company as (1) a Managers Compensation Plan employee, (2) a Professional Associate – Part-Time, (3) an Administrative Associate – Part-Time, or (4) a Specific Professional; or

(b) is a member of the International Brotherhood of Electrical Workers and is in a classification eligible to participate in this Plan pursuant to a collective bargaining agreement between such union and a Participating Company. An individual who is not classified by a Participating Company as a common law employee shall not be an Employee regardless of whether (1) the individual is considered an employee by reason of being a leased employee (whether or not within the meaning of section 414(n) or (o) of the Code), (2) the individual is classified by a Participating Company as an independent contractor, or (3) for employment tax or other purposes, the individual is subsequently determined to be a common law employee, or not to be a leased employee or independent contractor. For purposes of determining eligibility under the Plan, the classification to which an individual is assigned by a Participating Company shall be final and conclusive, regardless of whether a court, a governmental agency or any entity subsequently finds that such individual should have been assigned to a different classification.

2.12 "Employee Benefit Plan Board" shall mean the Board described in Article VIII.

2.13 **"Employee Savings Plan"** shall mean the PPL Employee Savings Plan (prior to February 14, 2000, the PP&L Employee Savings Plan).

Powered by Morningstar[®] Document Researchsm

The information contained herein may not be copied, adapted or distributed and is not warranted to be accurate, complete or timely. The user assumes all risks for any damages or losses arising from any use of this information, except to the extent such damages or losses cannot be limited or excluded by applicable law. Past financial performance is no marantee of future results

2.14 **"ERISA"** shall mean the Employee Retirement Income Security Act of 1974, as it may be amended from me to time.

2.15 **"Fund"** shall mean the separate fund established for this Plan, administered under the Trust Agreement, out of which benefits payable under this Plan shall be paid.

2.16 "Highly Compensated Eligible Employee" shall mean an Eligible Employee who:

(a) is a five-percent owner, as defined in section 416(i)(1) of the Code, either for the current Plan Year or the immediately preceding Plan Year; or

(b) (1) received more than \$80,000 (as indexed) in Compensation in the immediately preceding Plan Year, from a Participating Company or an Affiliated Company; and

(2) was among the top 20% of Employees of the Participating Company and Affiliated Companies ranked by Compensation in the immediately preceding Plan Year (excluding Employees described in section 414(q)(5) of the Code to the extent (A) permitted under the Code and regulations thereunder and (B) elected by the Employee Benefit Plan Board, for purposes of identifying the number of Employees in the top 20%).

2.17 "Hour of Service " shall mean an hour for which:

(a) an employee is directly or indirectly paid or entitled to payment by PPL or an Affiliated Company for the performance of employment duties;

(b) back pay, irrespective of mitigation of damages, is either awarded or agreed to; or

Powered by Morningstar® Document ResearchSM

The information contained herein may not be copied, adapted or distributed and is not warranted to be accurate, complete or timely. The user assumes all risks for any damages or losses arising from any use of this information, except to the extent such damages or losses cannot be limited or excluded by annicable law. Past financial order many of this information,

(c) an employee is directly or indirectly paid or entitled to payment by PPL or an Affiliated Company on account a period of time during which no duties are performed due to vacation, holiday, illness, incapacity (including disability), layoff, jury duty, military duty, or leave of absence.

There shall be excluded from the foregoing those periods during which payments are made or due under a plan maintained solely for the purpose of complying with applicable workers' for the compensation, unemployment compensation or disability insurance laws. No more than 501 Hours of Service shall be credited under Subsection (c) on account of any single continuous period during which no duties are performed except to the extent otherwise provided in this Plan. An Hour of Service shall not be credited where an employee is being reimbursed solely for medical or medically related expenses. An Hour of Service shall be credited in accordance with the rules set forth in U.S. Department of Labor Reg. §2530.200b-2(b) and (c).

Hours of Service shall also be credited for any individual who is considered a leased employee for purposes of this Plan under section 414(n) of the Code.

Notwithstanding the foregoing, Hours of Service shall be credited for an employee for whom no records of hours are maintained on the basis of 45 Hours of Service for each week of employment.

2.18 "Leased Employee" shall mean any person (other than an employee of a Participating Company or Affiliated Company) who pursuant to an agreement between a Participating Company or Affiliated Company and any other person ("leasing organization") has performed services for a Participating **Company** or Affiliated Company (or for a Participating Company or Affiliated Company and related persons

Source: PPL CORP, 10-K, February 17, 2017

Powered by Morningstar® Document ResearchSM

The information contained herein may not be copied, adapted or distributed and is not warranted to be accurate, complete or timely. The user assumes all risks for any damages or losses arising from any use of this information, except to the extent such damages or losses cannot be limited or excluded by applicable law. Past financial performance is no quereants of future smulti-

determined in accordance with section 414(n)(6) of the Code) on a substantially full time basis for a period of at least one

bar, which services are performed under primary direction or control of a Participating Company or Affiliated Company.

A Leased Employee shall not be considered an employee of a Participating Company or Affiliated Company if (a) such individual is covered by a money purchase pension plan maintained by the leasing organization and providing (1) a nonintegrated employer contribution rate of at least 10 percent of compensation, as defined in section 415(c)(3) of the Code, but including amounts contributed pursuant to a salary reduction agreement which are excludable from the employee's gross income under section 125, section 132(f)(4), section 402(e)(3), section 402(h)(1)(B) or section 403(b) of the Code, (2) immediate participation, and (3) full and immediate vesting; and (b) leased employees do not constitute more than 20 percent of the recipient's nonhighly compensated work force.

2.19 "Matching Contributions " shall mean the contributions made by Participants in accordance with Section 4.2.

"Market Value" shall mean, with respect to the Stock, the closing prices of the Stock reported by the New 2.20 York Stock Exchange for the third trading day immediately preceding the date on which the Stock is contributed to the Plan.

2.21 "Officer" shall mean those persons who are defined as officers in Rule 16a-1(f) promulgated under the Securities Exchange Act of 1934.

2.22 "Participant" shall mean an Employee entitled to participate in this Plan under Article III hereof or any former Employee for whom an Account is maintained under the Plan.

Powered by Morningstar® Document Researchs

The information contained herein may not be copied, adapted or distributed and is not warranted to be accurate, complete or timely. The user assu except to the extent such damages or losses cannot be limited or excluded by applicable law. Past linancial performance is no guarantee of future or mes all risks for any damages or losses arising from any use of this information,

2.23 "Participating Company" shall mean PPL (prior to February 14, 2000, PP&L, Inc.), PPL EnergyPlus, LLC rior to February 14, 2000, PP&L EnergyPlus Co., LLC) and each other Affiliated Company which is authorized by the Board to adopt this Plan by action of its board of directors, as Listed in Appendix A.

2.24 "PAYSOP Contributions" shall mean the contributions made by PPL in accordance with Section 4.3.

"Plan" shall mean the PPL Employee Stock Ownership Plan (prior to February 14, 2000, the PP&L 2.25 Employee Stock Ownership Plan), an employee stock ownership plan within the meaning of section 4975(e)(7) of the Code, as set forth herein and as hereafter amended from time to time.

2.26 "Plan Year" shall mean the fiscal year of PPL, which shall commence each January 1 and end on the next following December 31.

"PPL" shall mean PPL Services Corporation and its successors. Prior to February 14, 2000, "PPL" shall 2.27 mean PP&L. Inc.

2.28 "PPL Corporation" shall mean PPL Corporation and its successors. Prior to February 14, 2000, "PPL Corporation" shall mean PP&L Resources, Inc.

"Qualified Military Service" means any service (either voluntary or involuntary) by an individual in the 2.29 Iniformed Services if such individual is entitled to reemployment rights with a Participating Company with respect to such service.

2.30 "Retirement Plan" shall mean the PPL Retirement Plan.

2.31 "Returning Veteran" means a former Employee who on or after December 12, 1994, returns from Qualified Military Service to employment by a Participating

Powered by Morningstar[®] Document Research^s

The information contained herein may not be copied, adapted or distributed and is not warranted to be accurate, complete or timely. The user assum except to the extent such damages or losses cannot be limited or excluded by applicable law. Past financial performance is no guarantee of future res es all risks for any damages or losses arising from any use of this information,

Company within the period of time during which his reemployment rights are protected by law.

2.32 "Spouse " shall mean the person to whom a Participant is married on any date of reference.

2.33 "Stock " shall mean the common stock of PPL Corporation.

2.34 **"Total Disability** " shall mean a disability of a nature which renders a Participant eligible to participate in PPL's Long Term Disability Plan.

2.35 "TRASOP Contributions" shall mean the contributions made by PPL in accordance with Section 4.1.

2.36 **"Trust"** or **"Trust Agreement"** shall mean the Agreement and Declaration of Trust, if any, executed under this Plan.

2.37 **"Trustee"** shall mean the corporate Trustee or one or more individuals collectively appointed and acting under the Trust Agreement, if any.

2.38 **"Uniformed Services"** means the Armed Forces, the Army National Guard and Air National Guard (when engaged in active duty for training, inactive duty training, or full-time National Guard duty), the commissioned corps of the Public Health Service, and any other category of persons designated by the President of the United States in time of war or emergency.

2.39 **"Valuation Date"** shall mean the last day of each Plan Year and each interim date on which a valuation of the Fund is made.

Powered by Morningstar[®] Document ResearchSM

The information contained herein may not be copied, adapted or distributed and is not warranted to be accurate, complete or timely. The user assumes all risks for any damages or losses arising from any use of this information, except to the extent such damages or losses cannot be limited or excluded by abolicable law. Past financial performance is no quarantee of future position

ARTICLE III ELIGIBILITY

3.1 Eligibility.

All persons who were participants in the Plan immediately prior to January 1, 2015 and who are in the (a) employ of a Participating Company on January 1, 2015 shall remain Participants hereunder as of such date. All Employees as of January 1, 2015 (but who are not eligible to participate under the preceding sentence) who have completed one year of Credited Service shall be Participants as of that date. No employee hired after January 1, 2015 who is not subject to a collective bargaining agreement shall be a Participant. Effective before July 31, 2006, other Employees shall become Participants on the first day of the calendar month next following the date on which an Employee completes one year of Credited Service, or if later, on which an individual becomes an Employee. Effective on and after July 31, 2006, but prior to January 1, 2015 for employees not subject to a collective bargaining agreement, other Employees shall become Participants on the first day of the calendar month next following the date on which an individual becomes an Employee. A "year of Credited Service," for the purposes of this Article, shall require completion of at least 1,000 Hours of Service during the 12 months from commencement of employment. An Employee who fails to omplete 1,000 Hours of Service during his initial 12 months of employment shall complete a year of Credited Service as of the end of any Plan Year in which he completes 1,000 Hours of Service; provided, however, that the first Plan Year during which such Employee shall have the opportunity to complete such 1,000 Hours of Service shall include the anniversary of his commencement of employment.

Powered by Morningstar[®] Document Research[™]

The information contained herein may not be copied, adapted or distributed and is not warranted to be accurate, complete or timely. The user assu except to the extent such damages or losses cannot be limited or excluded by applicable law. Past financial performance is no guarantee of future is the all risks for any damages or losses arising from any use of this information,

(b) An Employee may elect in writing not to become a Participant by filing such election with the Employee enefit Plan Board.

3.2 **Participation.** A Participant shall share in contributions under Article V for any Plan Year during which he (a) completes at least one Hour of Service and (b) receives Compensation. A Participant shall cease to be a Participant on the date on which his entire Account is distributed to him. Notwithstanding the foregoing, for Plan Year 1990, any Participant who is totally and permanently disabled shall share in contributions under Article V.

3.3 **Reemployment after Break of Service.** In the event a Participant ceases to be an Employee and subsequently again becomes an Employee, he shall not be readmitted as a Participant if he is not subject to a collective bargaining agreement.

3.4 **Officers, Directors, and Shareholders.** Officers, directors, and shareholders of a Participating Company who are Participants shall participate in the Plan on the same basis as other Participants.

3.5 **Rights Affected.** Except as expressly provided to the contrary in the Plan, any former Employee who has retired or whose employment has terminated before the Effective Date shall receive no additional rights as a result of this amended and restated Plan, but shall have his rights and benefits determined solely under the Plan as it existed prior to the Effective Date. However, any former Employee who has terminated employment and who is reemployed as an Employee after the Effective Date shall have the rights and benefits provided hereunder.

Powered by Morningstar[®] Document ResearchSM

The information contained herein may not be copied, adapted or distributed and is not warranted to be accurate, complete or timely. The user assumes all risks for any damages or losses arising from any use of this information, except to the extent such damages or losses cannot be limited or excluded by anolicable law. Past financial performance is no quanantee of future period.

3.6 Data. Each Participant shall furnish to the Employee Benefit Plan Board such data as may be considered ecessary by the Employee Benefit Plan Board for the determination of his rights and benefits under the Plan.

Source: PPL CORP, 10-K, February 17, 2017

Source: PPL CORP, 10-K, February 17, 2017 The information contained herein may not be copied, adapted or distributed and is not warranted to be accurate, complete or timely. The user assumes all risks for any damages or losses arising from any use of this information,

ARTICLE IV CONTRIBUTIONS TO THE FUND

4.1 **TRASOP Contributions.** Prior to January 1, 1983, PPL contributed certain TRASOP contributions subject to section 409 of the Code. Effective January 1, 1983, no further TRASOP contributions shall be made.

4.2 **Matching Contributions.** Prior to January 1, 1983, Participants contributed certain Matching Contributions to be matched by PPL TRASOP contributions. Effective January 1, 1983, no further Matching Contributions shall be made.

4.3 **PAYSOP Contributions.** Prior to January 1, 1987, PPL contributed certain PAYSOP contributions subject to section 409 of the Code. Effective January 1, 1987, no further PAYSOP contributions shall be made.

4.4 **Dividend-based Contribution.** Commencing with the 1990 Plan Year, a Participating Company or PPL Corporation may contribute to the Plan an amount determined at the sole discretion of PPL or PPL Corporation relating to the reduction in taxes arising out of the payment of dividends to participants and the contribution thereof to the Plan. The Dividend-based Contribution is in addition to contributions made pursuant to Sections 4.1, 4.2 and 4.3. All contributions by PPL, PPL Corporation or a Participating Company are expressly conditioned upon their deductibility for "deral income tax purposes.

4.5 **Investment in Stock.** All TRASOP, PAYSOP, Dividend-based, and Matching Contributions may be in cash or in Stock; provided, however, that if a Contribution is in cash, the Trustee shall use such Contribution to purchase Stock from PPL Corporation or others, effective July 31, 2006, with the exception of such funds

Powered by Morningstar[®] Document ResearchSM

The information contained herein may not be copied, adapted or distributed and is not warranted to be accurate, complete or timely. The user assumes all risks for any damages or losses arising from any use of this information, except to the extent such damages or losses cannot be limited or excluded by applicable law. Past financial performance is no quarantee of future mouths

necessary to implement a Participant's direction for investment in investment options for diversification of investments Jursuant to Code Section 401(a)(28)(B) and Section 7.9(b) of the Plan. If a Contribution is in Stock, the number of shares contributed will be determined by the Market Value of the Stock.

Powered by Morningstar³ Document Research^{5M}

The information contained herein may not be copied, adapted or distributed and is not warranted to be accurate, complete or timely. The user assumes all risks for any damages or losses ansing from any use of this information, except to the extent such damages or losses ansing from any use of this information,

ARTICLE V ALLOCATION

5.1 Accounts. A separate Account shall be created for each Participant. Separate subaccounts shall also be maintained with respect to the Stock acquired with (a) TRASOP and PAYSOP Contributions, (b) Matching Contributions and (c) Dividend-based Contributions. Additional subaccounts may be established at the Employee Benefit Plan Board's discretion.

5.2 Allocation of Contributions. Contributions made for any Plan Year shall be allocated among the Participants entitled to share in the allocation of contributions pursuant to Section 3.2 in accordance with the following rules.

Subject to Section 5.2(b), Stock acquired with the Dividend-based Contribution made with respect to a Plan (a) Year shall be allocated, as of the close of such Plan Year, as follows:

> 75% of the Dividend-based Contribution shall be allocated to the Account of each Participant to (1)whom or on whose behalf dividends were paid at any time during the portion of such Plan Year in which the Participant was an Employee. The amount of such Stock allocated to each Participant's Account shall bear the same proportion to the total amount of such Stock allocated with respect to such Plan Year as the amount of dividends paid to such Participant during the portion of the Plan Year in which he was an Employee bears to the total amount of dividends paid to all Participants during the portion of such Plan Year in which they were Employees; and

Powered by Morningstar[®] Document Research^{sh}

(2) 25% of the Dividend-based Contribution shall be allocated to the Account of each Participant who was a Participant at any time during such Plan Year. The amount of such Stock allocated to each Participant's Account shall bear the same proportion to the total amount of such Stock allocated with respect to such Plan Year as the amount of the Compensation paid to such Participant bears to the total Compensation paid to all Participants during such Plan Year.

(b) In the event the allocation under Section 5.2(a)(1) fails the general test as set forth in Treas. Reg. section 1.401(a)(4)-2(c), the percentage of such contribution to be allocated under Section 5.2(a)(1) shall be decreased and the percentage of such contribution to be allocated under Section 5.2(a)(2) shall be correspondingly increased until the allocation under Section 5.2(a)(1) passes such general test. For purposes of the preceding sentence, the general test shall be performed without imputing disparity and without cross-testing, in accordance with any method permitted under Treas. Reg. 1.401(a)(4)-2(c) and related regulations, provided the general test is passed using such method; if the general test is failed using all methods permitted under Treas. Reg. 1.401(a)(4)-2(c) and related regulations, the general test shall be performed in accordance with the method that causes the smallest required adjustment under the preceding sentence in the relative percentages under Section 5.2(a)(1) and (2).

5.3 Allocation of Earnings.

(a) Any cash dividends paid prior to July 1, 2003 with respect to Stock that is allocated to a Participant's Account as of the record date of such dividend shall be paid

Source: PPL CORP, 10-K, February 17, 2017

Powered by Morningstar[®] Document ResearchSM

The information contained herein may not be copied, adapted or distributed and is not warranted to be accurate, complete or timely. The user assumes all risks for any damages or losses arising from any use of this information, except to the extent such damages or losses cannot be limited or excluded by applicable law. Past financial performance is no quarantee of future could and the could be accurate.

no later than 90 days after the close of the Plan Year to the Participant in cash either by the Trustee or directly by PPL, a a articipating Company or PPL Corporation.

(b) Any cash dividends paid on or after July 1, 2003 with respect to Stock that is allocated to a Participant's Account as of the record date of such dividend shall be, as elected by the Participant in the manner and at the time prescribed by the Employee Benefit Plan Board, (1) distributed in cash to the Participant as soon as administratively practicable following the date such dividend is paid by PPL Corporation (but in no event later than 90 days after the close of the Plan Year in which such dividend is paid by PPL Corporation) or (2) credited to the Participant's Account and invested in additional Stock. Dividends that are invested in Stock in the Plan pursuant to an election under section 404(k)(A)(iii) of the Code shall be treated as earnings under the Plan. Pursuant to rules established by the Employee Benefit Plan Board, a Participant's failure to elect either a cash distribution or investment in Stock shall be deemed an election of cash distribution.

(c) Effective July 1, 2003, any non-cash distributions paid with respect to Stock allocated to a Participant's Account shall be credited to the Participant's Account and invested in additional Stock and treated as earnings under the Plan.

The initial deposit of non-cash dividends to the Trust shall commence a blackout of any and all distribution activity under Article VII with respect to such non-cash dividends until such time as the Employee Benefit Plan Board specifies the blackout shall end. The allocable share of non-cash dividends for each Participant's account shall be established in a temporary sub-account which shall have no distributions permitted. The sub-accounts shall be liquidated and reinvested in stock in an orderly manner, and such sub-accounts, when allocated their allocable share of the

Source: PPL CORP, 10-K, February 17, 2017

Powered by Morningstar[®] Document ResearchSM

The information contained herein may not be copied, adapted or distributed and is not warranted to be accurate, complete or timely. The user assumes all risks for any damages or losses arising from any use of this information, except to the extent such damages or losses cannot be limited or excluded by andicable law. Past financial performance is no guarantee of livium smith.

stock purchased by reinvestment of non-cash dividends, shall be merged into the Participant's accounts when the lackout ends. Article VII distributions for the Participant's full account, including the additional stock from the merged sub-account, shall be permitted as of the date the blackout ends. During the blackout, only that portion of the Participant's account which is not in the temporary sub-account may have distributions described in Article VII.

5.4 **Special Allocation Rule.** No Participant may receive an allocation under the Dividend-based Contribution provided for in Section 5.2(a) above which equals or exceeds 5% of such Participant's Compensation for the Plan Year for which such allocation is being made.

5.5 **Maximum Allocation**. Notwithstanding anything in this Article to the contrary, in no event shall contributions under the Plan violate the limitations set forth in section 415 of the Code, which are hereby incorporated into the Plan. Effective for limitation years beginning on or after July 1, 2007, should there be any excess annual additions to Participant's account in excess of the limitations of section 415 of the Code, such excess annual additions shall be corrected to the extent permitted by rules set forth in Internal Revenue Service revenue rulings, notices, or other guidance published in the Internal Revenue Bulletin.

5.6 **Supplemental 2012 Allocation.** There shall be a supplemental contribution for the 2012 Plan Year that that the allocated according to the following formula, notwithstanding any other provision in this Plan:

(a) For all Participants that are not covered by a collective bargaining agreement, are not a Highly Compensated Eligible Employee, and have compensation

Source: PPL CORP, 10-K, February 17, 2017

Powered by Morningstar[®] Document ResearchSM

The information contained herein may not be copied, adapted or distributed and is not warranted to be accurate, complete or timely. The user assumes all risks for any damages or losses arising from any use of this information, except to the extent such damages or losses cannot be limited or excluded by applicable law. Past financial performance is no quarantee of future period.

less than \$70,000, there shall be an allocation of Stock with a value of \$800.

(b) For all Participants that are not covered by a collective bargaining agreement, are not a Highly Compensated Eligible Employee, and have compensation of \$70,000 or more, there shall be an allocation of Stock with a value of \$250.

(c) This supplement allocation shall be in addition to any other allocation for the 2012 Plan Year under this Article V.

Powered by Morningstar[®] Document ResearchSM

The information contained herein may not be copied, adapted or distributed and is not warranted to be accurate, complete or timely. The user assumes all risks for any damages or losses arising from any use of this information, except to the extend such adapted or excluded by contracting from any use of this information,

ARTICLE VI PARTICIPANTS' ACCOUNTS

6.1 Accounts. All contributions and earnings thereon may be invested in one commingled Fund for the benefit of all Participants. However, in order that the interest of each Participant may be accurately determined and computed, a separate Account shall be maintained for each Participant which shall represent his interest in the Fund.

6.2 Valuation. The value of each investment medium in the Fund shall be computed by the Trustee as of the close of business on each Valuation Date on the basis of the fair market value of all assets of the Fund.

6.3 Accounting for Allocations. The Employee Benefit Plan Board shall provide for the establishment of accounting procedures for the purpose of making the allocations, valuations and adjustments to Participants' Accounts provided for in this Article. From time to time, such procedures may be modified for the purpose of achieving equitable and nondiscriminatory allocations among the Accounts of Participants in accordance with the general concepts of the Plan and the provisions of this Article.

ARTICLE VII DISTRIBUTION

7.1 **General.** The interest of each Participant in the Fund shall be distributed in the manner, in the amount and at the time provided in this Article, except that in the event of termination of the Plan the provisions of Article X shall govern. Prior to July 1, 2003, each Participant shall have a nonforfeitable right to all Stock allocated to his Account, except as set forth in Sections 4.1(f), 4.7(c) and 5.5. Effective July 1, 2003, except as set forth in Section 5.5, each Participant shall have a nonforfeitable right to his Account including Stock or other amounts that are attributable to cash dividends paid on Stock to which the Participant has made or is deemed to have made an investment election pursuant to section 404(k)(A) (iii) of the Code. The provisions of this Article shall be construed in accordance with section 401(a)(9) of the Code and regulations thereunder.

7.2 **Death.** If a Participant dies either while in the employment of a Participating Company or after termination of employment but prior to the commencement of benefit payments, the full amount of his interest in the Fund shall be paid to the Participant's beneficiary in a single sum.

7.3 Beneficiary Designation.

(a) Death benefits under the Plan shall be paid to the surviving Spouse of a Participant, including the Spouse of a Participant who has retired or whose employment has terminated before the Effective Date, (1) unless (A) such Spouse consents in writing not to receive such benefit and consents to the specific beneficiary designated by the Participant, (B) such consent acknowledges its own effect, and (C) such consent is witnessed by a notary public; or (2) unless the Participant establishes to the satisfaction

Source: PPL CORP, 10-K, February 17, 2017

Powered by Morningstar[®] Document Research[™]

The information contained herein may not be copied, adapted or distributed and is not warranted to be accurate, complete or timely. The user assumes all risks for any damages or losses arising from any use of this information, except to the extent such damages or losses cannot be limited or excluded by annicable law. Bact linencial performance is no supervised by formation and use of this information,

of a Plan representative either that he has no Spouse, that his Spouse cannot be located, or that his Spouse's consent is ot required under such other circumstances as are prescribed under governmental regulations.

(b) Except as provided in this Section, each Participant shall have the unrestricted right at any time to designate the beneficiary or beneficiaries who shall receive, upon or after his death, his interest in the Fund by executing and filing with the Employee Benefit Plan Board a written instrument in such form as may be prescribed by the Employee Benefit Plan Board for that purpose. Except as provided in this Section, the Participant shall have the unrestricted right to revoke and to change, at any time and from time to time, any beneficiaries previously designated by him by executing and filing with the Employee Benefit Plan Board a written instrument in such form as may be prescribed by the Employee Benefit Plan Board a written instrument in such form as may be prescribed by the Employee Benefit Plan Board a written instrument in such form as may be prescribed by the Employee Benefit Plan Board for that purpose. No designation, revocation or change of beneficiaries shall be valid and effective unless and until filed with the Employee Benefit Plan Board.

If no designation is made, or if the beneficiaries named in such designation predecease the Participant, or if the beneficiary cannot be located by the Employee Benefit Plan Board, the interest of the deceased Participant shall be paid to the surviving spouse or if none, to the Participant's estate.

The amount payable upon the death of a Participant shall be paid in Stock or cash as elected by the recipients.

7.4 Disability.

(a) If a Participant suffers a Total Disability prior to his termination of employment with PPL and all Affiliated Companies and is on inactive status on account of

rate, complete or timely. The user as

any damages or losses arising from any use of this information

such Total Disability, the full amount of his interest in the Fund shall be paid to him or applied for his benefit upon articipant's consent in writing to such payment or application following the determination of his Total Disability in accordance with the provisions of this Article VII.

(b) Total Disability shall be determined by the Employee Benefit Plan Board which may consult with a medical examiner selected by it. The medical examiner shall have the right to make such physical examinations and other investigations as may be reasonably required to determine Total Disability.

7.5 **Termination of Employment.** Upon a Participant's retirement or other termination of employment with PPL and all Affiliated Companies, he shall be entitled to receive his interest in the Fund. Subject to Subsection 7.7(c), (a) if the value of his interest in the Fund exceeds \$5,000 (\$1,000 effective Mach 28, 2005), his interest shall not be paid to him or applied for his benefit until (1) he consents in writing to such payment or application, or (2) he attains his 65th birthday or (3) he dies; whichever occurs first; (b) otherwise, his interest shall be paid to him or applied for his benefit in a single sum within 60 days after such termination takes place.

7.6 Valuation for Distribution. For the purposes of paying the amounts to be distributed to a Participant or his beneficiaries under the provisions of this Article, the value of the Fund and the amount of the Participant's interest shall be determined in accordance with the provisions of Article VI as of the Valuation Date coincident with or next following the event which gives rise to a payment under this Article. There shall be added to such amount the additional contributions, if any, which are to be allocated to the Participant's Account pursuant to Article IV.

Source: PPL CORP, 10-K, February 17, 2017

Powered by Morningstar[®] Document Researchsm

The information contained herein may not be copied, adapted or distributed and is not warranted to be accurate, complete or timely. The user assumes all risks for any damages or losses arising from any use of this information, except to the extent such damages or losses cannot be limited or excluded by applicable law. Past financial net ormation future require

7.7 Timing of Distribution.

(a) A Participant entitled under this Article to receive benefits shall commence to receive benefits as soon as administratively practicable, but in no event shall any Participant receive benefits later than the earlier of the dates determined under (1), (2) or (3) below:

(1) the later of

(A) the 60th day after the close of the Plan Year in which the Participant attains his Normal Retirement Date or

(B) the 60th day after the close of the Plan Year in which the Participant's employment with all Participating Companies and all Affiliated Companies terminates;

(2) the later of

(A) the April 1st that follows the end of the calendar year in which the Participant attains age 701/2;

or

(B) (Effective only for Participants who attain age 70½ on or after January 1, 2002.) the April 1st that follows the end of the calendar year in which the Participant's employment terminates; provided, however, that this aragraph (a)(2)(B) shall not apply for a Participant who is a five-percent (5%) owner (as defined in section 416 of the Code) of a Participating Company at any time during the five-Plan Year period ending in the calendar year in which he attains Age 70½ or thereafter; or

(3) in the event of the Participant's death, December 31 of the calendar year following the year of the Participant's death.

Source: PPL CORP, 10-K, February 17, 2017

Powered by Morningstar® Document ResearchSM

The information contained herein may not be copied, adapted or distributed and is not warranted to be accurate, complete or timely. The user assumes all risks for any damages or losses raining from any use of this information, except to the extent such damages or losses raining from any use of this information,

(b) If a Participant attains age 70½ after December 31, 1995 but before January 1, 2002, and is not a 5-percent wner (within the meaning of section 416 of the Code) of a Participating Company at any time during the five-Plan Year period ending in the calendar year in which he attained age 70½ or thereafter, such Participant may elect to receive benefits on either (1) April 1 of the calendar year following the calendar year in which he attained age 70½ or thereafter, such Participating Companies and all Affiliated Companies. Such election must be made, in a form provided by the Administrative Committee, not later than April 1 of the calendar year following the calendar year in which the Participant attains age 70½. If the Participant fails to make a timely election, such Participant shall receive benefits not later than April 1 of the calendar year following the calendar year in which the Participant attains age 70½. If the Participant fails to make a timely election, such Participant shall receive benefits not later than April 1 of the calendar year following the calendar year in which the Participant attains age 70½.

(c) A Participant who terminates employment with a Participating Company on or after age 55, and whose Account exceeds \$5,000 (\$1,000 effective Mach 28, 2005), shall be entitled to defer payment of his benefits until a date not later than that specified in Section 7.7(a)(2).

(d) The Employee Benefit Plan Board shall supply to each Participant who is entitled to distribution before his death or attainment of age 65 and the value of whose Account exceeds \$5,000 (\$1,000 effective Mach 28, 2005), written if formation relating to his right to defer distribution under Section 7.4, 7.5 or 7.7(c). Such notice shall be furnished not less than 30 days nor more than 90 days prior to the Participant's benefit commencement date, except that such notice may be furnished less than 30 days prior to the Participant's benefit commencement date if (1) the Employee Benefit Plan Board

Powered by Morningstar[®] Document Research[™]

The information contained herein may not be copied, adapted or distributed and is not warranted to be accurate, complete or timely. The user assumes all risks for any damages or losses arising from any use of this information, except to the extent such damages or losses cannot be limited or excluded by annlicable law. Past financial performance is no guarantee of future results.

informs the Participant that the Participant has the right to a period of at least 30 days after receiving such notice to onsider the decision whether to elect a distribution, and the mode in which he desires such distribution to be made, and (2) the Participant, after receiving such notice, affirmatively elects a distribution.

7.8 Mode of Distribution. The sole form of benefit under Sections 7.2, 7.4 and 7.5 shall be a single sum payment. Any additional Stock which is subsequently allocated to the Participant's Account shall be distributed within 60 days following the date on which such allocation is actually made. At the election of the Participant, all distributions will be either in cash or in full shares of Stock and cash in lieu of fractional shares based on the price at which the Trustee sells such Stock or the fair market value thereof, if the Stock is not sold.

7.9 Withdrawals.

(a) Prior to July 31, 2006, a Participant could, by filing a written election with the Employee Benefit Plan Board, withdraw from his Account all Stock which had been allocated with respect to a Plan Year ending at least 84 months prior to the end of the Plan Year in which such election was made. The number of shares eligible for withdrawal during a Plan Year were determined on or before October 1 of the preceding Plan Year. Elections had to be received by the first day of March, June, September or December of the year in which the withdrawal was made. Payments of withdrawals are made within 60 days following the end of the quarter for which the election was made. As of July 31, 2006, a Participant may, by filing a written election with the Trustee, withdraw from his Account all Stock which has been allocated to the Participant's Account for at least 36 months prior to the date such election is made.

Powered by Morningstar's Document ResearchSM

The information contained herein may not be copied, adapted or distributed and is not warranted to be accurate, complete or timely. The user assumes all risks for any damages or losses arising from any use of this information, except to the extent such damages or losses arising from any use of this information,

(b) (1) Any Participant who has completed at least ten years of participation in the Plan and attained age 55 ay elect within 90 days after the close of each Plan Year in the election period (as defined in Subsection (b)(2) below) to withdraw 25% of his Account attributable to Stock acquired by or contributed to the Plan on or after December 31, 1986 to the extent such portion of his Account exceeds the sum of (A) the amount to which a prior election under this Subsection applies and (B) any amount withdrawn under Subsection (a) pursuant to an election made within 90 days after the close of any Plan Year in the election period. In the case of a Participant's final election, "50%" shall be substituted for "25%" in the preceding sentence to determine the amount the Participant may withdraw or, effective July 31, 2006, re-invest. The determination of the date on which Stock is acquired by or contributed to the Plan shall be made in accordance with section 401(a)(28) of the Code and regulations thereunder.

(2) The election period for purposes of this Subsection is the six Plan Year period that begins with the Plan Year in which occurs the later of (A) the Participant's attainment of age 55 or (B) the first Plan Year in which the Participant has completed ten years of participation, except that the election period shall not begin before December 31, 1986.

(3) Payments of withdrawals under this Subsection 7.9(b) will be made within 90 days following the end

(4) Effective July 31, 2006, if the Participant elects a re-investment, the portion of the Account specified in Section 7.9(b)(1) will be invested by the Trustee on behalf of the Participant in such investment choices as the Participant may select among

Powered by Morningstar® Document ResearchSM

The information contained herein may not be copied, adapted or distributed and is not warranted to be accurate, complete or timely. The user assumes all risks for any damages or losses arising from any use of this information, except to the extent such damages or losses cannot be limited or excluded by applicable law. Past financial performance is no quarantee of future results

the investments utilized by the Deferred Savings Plan and Employee Savings Plan. The transfer of investments, fees nd charges, and limitations on investment withdrawals and deposits shall be the same as that imposed on such investments by the Trustee of the Deferred Savings Plan and Employee Savings Plan. The Participant shall have the right to withdraw any and all funds so invested, subject to investment administrative timing rules as may be imposed by the Trustee.

(c) Notwithstanding the provisions of Section 7.9(a) and (b) above, Officers may not withdraw or, effective July 31, 2006, re-invest, any Stock which has been in the Plan less than six months. Any election by an Officer to make a withdrawal or, effective July 31, 2006, re-invest, pursuant to this Section 7.9 must be made not less than six months prior to the date of the withdrawal and such election shall be irrevocable.

7.10 Optional Direct Transfer of Eligible Rollover Distributions.

(a) Except to the extent otherwise provided by section 401(a)(31) of the Code and regulations thereunder, a Participant, or an alternate payee under a Qualified Domestic Relations Order who is the spouse or former spouse of a Participant, entitled to receive a withdrawal or distribution from the Plan may elect to have the Trustee transfer all or a portion of the amount to be distributed directly to:

(1) an individual retirement account described in section 408(a) of the Code,

(2) an individual retirement annuity described in section 408(b) of the Code (other than an endowment

contract),

Powered by Morningstar[®] Document Research[™]

The information contained herein may not be copied, adapted or distributed and is not warranted to be accurate, complete or timely. The user assumes all risks for any damages or losses arising from any use of this information, except to the extent such damages or losses cannot be limited or excluded by applicable law. Past financial performance is no quarantee of future results

(3) a qualified defined contribution retirement plan described in section 401(a) of the Code, the terms of hich permit the acceptance of rollover contributions from this Plan,

(4) an annuity plan described in section 403(a) of the Code, the terms of which permit the acceptance of rollover contributions from this Plan,

(5) an annuity contract described in section 403(b) of the Code, or

(6) an eligible plan under section 457(b) of the Code which is maintained by a state, political subdivision of a state, or any agency or instrumentality of a state or political subdivision of a state and which agrees to separately account for amounts transferred into such plan from this Plan.

(7) Effective with respect to distributions made after December 31, 2007, a Roth IRA described in Code section 408A of the Code.

A death beneficiary entitled to receive a distribution from the Plan shall have the right to transfer all or a portion of the amount to be distributed directly to a section 408(a) or 408(b) plan described in Subsections (a)(1) and (a) (2) above, provided that a non-spouse beneficiary shall establish such a plan in compliance with Code Section 402(c) (11) concerning an inherited individual retirement plan of a non-spouse beneficiary.

(b) the Participant or beneficiary must specify the name of the plan to which the amount is to be transferred, on a form and in a manner prescribed by the Employee Benefit Plan Board.

(c) Subsection (a) shall not apply to the following distributions:

(1) any distribution of Matching Contributions,

Source: PPL CORP, 10-K, February 17, 2017

Powered by Morningstar[®] Document Researchsm

The information contained herein may not be copied, adapted or distributed and is not warranted to be accurate, complete or timely. The user assumes all risks for any damages or losses arising from any use of this information, except to the extent such damages or losses cannot be limited or excluded by applicable law. Past financial performance is no quarantee of future coultre

(2) any distribution which is one of a series of substantially equal installments over either (1) a period of In (10) years or more, or (2) a period equal to the life or life expectancy of the Participant or the joint lives or life expectancy of the Participant and his beneficiary,

(3) that portion of any distribution after the Participant's Required Beginning Date that is required to be distributed to the Participant by the minimum distribution rules of section 401(a)(9) of the Code, or

(4) such other distributions as may be exempted by applicable statute or regulation from the requirements of section 401(a)(31) of the Code.

(d) Notwithstanding the foregoing, a Participant may take a rollover distribution of Matching Contributions, provided; however that such a rollover can only be made to an individual retirement account or annuity contract described in section 408(a) or 408(b) of the Code, or, via a direct trustee-to-trustee transfer, to a qualified plan described in section 401(a) of the Code or an annuity contract described in section 403(b) of the Code that separately accounts for after-tax rollover contributions.

Source: PPL CORP, 10-K, February 17, 2017

Powered by Morningstar³ Document ResearchSM

The information contained herein may not be copied, adapted or distributed and is not warranted to be accurate, complete or timely. The user assumes all risks for any damages or losses arising from any use of this information, except to the extent such damages or losses cannot be limited or excluded by anolicable law. Past financial performances in the constraints of future smiths

ARTICLE VIII ADMINISTRATION

8.1 Administration by Employee Benefit Plan Board.

(a) The Plan shall be administered by an Employee Benefit Plan Board, consisting of not fewer than three persons. Members of the Employee Benefit Plan Board shall be appointed from time to time by the Board of Directors of PPL Corporation and shall serve at the pleasure of the Board of Directors of PPL Corporation. Vacancies shall be filled in the same manner as appointments. Any member of the Employee Benefit Plan Board may resign by delivering a written resignation to the Board of Directors or to the Secretary of the Employee Benefit Plan Board effective upon delivery or at any other future date specified therein.

(b) The Employee Benefit Plan Board shall elect a chairman from its members and shall appoint a secretary who may be, but need not be, a member of the Employee Benefit Plan Board. The Employee Benefit Plan Board shall not receive any compensation for its services.

(c) The Employee Benefit Plan Board may act at a meeting or in writing without a meeting. A majority of the members of the Employee Benefit Plan Board at the time in office shall constitute a quorum for the transaction of usiness at all meetings and a majority of those present at any meeting shall be required for action. All decisions by the Employee Benefit Plan Board arrived at without a meeting shall be made by the vote or assent of a majority of its members. No member of the Employee Benefit Plan Board may act, vote or otherwise influence a decision of the Employee Benefit Plan Board specifically relating to the Employee Benefit Plan Board member's own participation under the Plan.

The Employee Benefit Plan Board may adopt such rules and regulations as it deems desirable for the (d) onduct of its affairs. All rules and decisions of the Employee Benefit Plan Board shall be uniformly and consistently applied. The Employee Benefit Plan Board shall have the final right of interpretation, construction and determination under the Plan and decisions of the Employee Benefit Plan Board are final and conclusive for all purposes.

8.2 Duties and Powers of Employee Benefit Plan Board and Administrative Committee.

In addition to the duties and powers described elsewhere hereunder, the Employee Benefit Plan Board shall (a) have all such powers as may be necessary to discharge its duties hereunder including but not limited to the following specific duties and powers:

(1) to retain such consultants, accountants, agents, clerical assistants and attorneys as may be deemed necessary or desirable to render statements, reports and advice with respect to the Plan and to assist the Employee Benefit Plan Board in complying with all applicable rules and regulations affecting the Plan. Any consultants, accountants, or attorneys may be the same as those retained by PPL;

> (2) to make such amendments as provided for in Article X;

to enact uniform and nondiscriminatory rules and regulations to carry out the provisions of the Plan; (3)

to compute the amount of any distribution payable to a Participant or other amounts payable under the (4) Plan and authorize disbursement from the Fund:

(5) to interpret the provisions of the Plan;

Powered by Morningstar[®] Document Research^{sk}

The information contained herein may not be copied, adapted or distributed and is not warranted to be accurate, complete or timely. The user ass except to the extent such damanes or insees cannot be limited or excluded by applicable law. Dest list and the accurate of the law of the second such as s all risks for any damages or losses arising from any use of this information, (6) to determine whether any domestic relations order received by the Plan is a qualified domestic all ations order as provided in section 414(p) of the Code;

(7) to evaluate administrative procedures;

(8) to delegate such duties and powers as the Employee Benefit Plan Board shall determine from time to time to any person or persons or to an administrative committee. To the extent of any such delegation, the delegate shall have the duties, powers, authority, and discretion of the Employee Benefit Plan Board; and

(9) to establish a claims procedure under which claims will be reviewed by the Manager-Employee Benefits of PPL (effective upon the closing of the PPL Corporation corporate realignment pursuant to which PPL will separate its electric generation and energy marketing operations from its regulated electric transmission and distribution business, by the Manager-Employee Benefits of PPL Services Corporation), or such other individual as may be designated by the Vice President-Human Resources of PPL (effective upon the closing of the PPL Corporation corporate realignment pursuant to which PPL will separate its electric generation and energy marketing operations from its regulated electric transmission and distribution business, by the Vice President-Human Resources of PPL Services Corporation) and under which each claimant shall receive notice in writing in the event any claim for benefits with spect to a Participant's participation in the Plan has been denied; such notice shall set forth the specific reasons for such denial. Such claims procedure shall also provide an opportunity for full and fair review by the Administrative Committee of the Employee Benefit Plan Board;

nplete or timely. The use

Powered by Morningstar[®] Document ResearchSM

risks for any damages or losses arising from any use of this information.

(b) In addition, to any other duties and powers it may possess, the Administrative Committee of the Employee enefit Plan Board shall have the following specific duties and powers:

(1) to resolve questions or disputes relating to eligibility for distributions or the amount of distributions under the Plan;

(2) to interpret the provisions of the Plan;

The Employee Benefit Plan Board and the Administrative Committee of the Employee Benefit Plan Board shall have the discretionary authority and final right to interpret, construe and make benefit determinations (including eligibility and amount) under the Plan. The decisions of the Employee Benefit Plan Board and the Administrative Committee of the Employee Benefit Plan Board are final and conclusive for all purposes.

8.3 **Reliance on Reports and Certificates.** The members of the Employee Benefit Plan Board and the officers and directors of PPL, any Participating Company and PPL Corporation shall be entitled to rely upon all valuations, certificates and reports made by the Trustee or by any duly appointed accountant, and upon all opinions given by any duly appointed legal counsel.

8.4 **Functions.** The Employee Benefit Plan Board shall cause to be maintained such books of account, records and other data as may be necessary or advisable in its judgment for the purpose of the proper administration of the Plan.

8.5 **Indemnification of the Employee Benefit Plan Board.** Each member of the Employee Benefit Plan Board, the Administrative Committee, and each of their designees shall be indemnified by the Participating Companies against expenses (other

Powered by Morningstar[®] Document Research[™]

The information contained herein may not be copied, adapted or distributed and is not warranted to be accurate, complete or timely. The user assumes all risks for any damages or losses arising from any use of this information, except to the extent such damages or losses arising from any use of this information,

than amounts paid in settlement to which a Participating Company does not consent) reasonably incurred by him in onnection with any action to which he may be a party by reason of the delegation to him of administrative functions and duties, except in relation to matters as to which he shall be adjudged in such action to be personally guilty of negligence or willful misconduct in the performance of his duties. The foregoing right to indemnification shall be in addition to such other rights as the member of the Employee Benefit Plan Board, the Administrative Committee, and each of their designees may enjoy as a matter of law or by reason of insurance coverage of any kind. Rights granted hereunder shall be in addition to and not in lieu of any rights to indemnification to which the member of the Employee Benefit Plan Board, the Administrative Committee and each of their designees may be entitled pursuant to the bylaws of PPL. Service on the Employee Benefit Plan Board shall be deemed in partial fulfillment of the Employee Benefit Plan Board member's function as an employee, officer and/or director of PPL or PPL Corporation, if he serves in such other capacity as well.

8.6 Allocation of Fiduciary Responsibilities. A fiduciary shall have only those specific powers, duties, responsibilities and obligations as are specifically given under this Plan or the Trust Agreement. A fiduciary may serve in more than one fiduciary capacity with respect to the Plan. It is intended that each fiduciary shall be responsible for the proper exercise of the fiduciary's own powers, duties, responsibilities and obligations under this Plan and the Trust greement, and generally shall not be responsible for any act or failure to act of another fiduciary.

Powered by Morningstar[®] Document Research^{®4}

The information contained herein may not be copied, adapted or distributed and is not warranted to be accurate, complete or timely. The user assumes all risks for any damages or losses arising from any use of this information, except to the extent such damages or losses cannot be limited or excluded by another his information,

ARTICLE IX THE FUND

9.1 **Designation of Trustee.** PPL, by appropriate resolution of its Board of Directors, shall name and designate a Trustee and enter into a Trust Agreement with such Trustee. PPL shall have the power to amend the Trust Agreement, remove the Trustee, and designate a successor Trustee, all as provided in the Trust Agreement. All of the assets of the Plan shall be held by the Trustee for use in accordance with this Plan in providing for the benefits hereunder.

9.2 **Exclusive Benefit.** Prior to the satisfaction of all liabilities under the Plan in the event of termination of the Plan, no part of the corpus or income of the Fund shall be used for or diverted to purposes other than for the exclusive benefit of Participants and their beneficiaries except as expressly provided in this Plan and in the Trust Agreement.

9.3 **No Interest in Fund.** No persons shall have any interest in, or right to, any part of the assets or income of the Fund, except as to and to the extent expressly provided in this Plan and in the Trust Agreement.

9.4 **Trustee.** The Trustee shall be the fiduciary with respect to management and control of Plan assets held by it and shall have exclusive and sole responsibility for the custody and investment thereof in accordance with the Trust Agreement.

9.5 **Expenses.** All expenses of administration of this Plan shall be paid from the Fund unless they are paid directly by a Participating Company.

Powered by Morningstar® Document Research®

The information contained herein may not be copied, adapted or distributed and is not warranted to be accurate, complete or timely. The user assumes all risks for any damages or losses arising from any use of this information, except to the extent such damages or losses cannot be limited or excluded by abolicable law. Past financial performance is no quarantee of future results

ARTICLE X AMENDMENT OR TERMINATION OF THE PLAN

10.1 Amendment. Each Participating Company shall have the power to amend the Plan by or pursuant to action of its board of directors, but any such amendment to the Plan must be approved by PPL Services Corporation, and shall only apply to those Participants who are employees of the Participating Company authorizing the amendment. Any amendment that significantly affects the cost of the Plan or significantly alters the benefit design or eligibility requirements of the Plan shall be adopted by both PPL Services Corporation and any Participating Company whose employees are affected. In addition, the Employee Benefit Plan Board may adopt any amendment that does not significantly affect the cost of the Plan or significantly alter the benefit design or eligibility requirements of the Plan. Each amendment to the Plan will be binding on the Participating Company to which it applies. Except as expressly provided elsewhere in the Plan, prior to the satisfaction of all liabilities with respect to the benefits provided under this Plan, no such amendment or termination shall cause any part of the monies contributed hereunder to revert to PPL or to be diverted to any purpose other than for the exclusive benefit of Participants and their beneficiaries. No amendment shall have the effect of retroactively depriving Participants of benefits already accrued under the Plan. Upon complete prmination of the Plan without establishment or maintenance of a successor plan (other than an employee stock ownership plan as defined in section 4975(e)(7) of the Code), Participants may receive distribution of their Accounts. Amendments to the allocation formulas contained in Article V shall not be made more frequently than once every six months.

Powered by Morningstar[®] Document ResearchSM

The information contained herein may not be copied, adapted or distributed and is not warranted to be accurate, complete or timely. The user assumes all risks for any damages or losses arising from any use of this information, except to the extent such damages or losses cannot be limited or excluded by annicable law. Past financial or formance is no quantum of future service.

10.2 **Termination**. The Plan and the Fund forming part of the Plan may be terminated or contributions ompletely discontinued at any time by or pursuant to action of the board of directors of PPL Corporation. In the event of a termination, partial termination, or a complete discontinuance of contributions or in the event PPL Corporation is dissolved, liquidated, or adjudicated a bankrupt, the interest of the Participants, their estates and beneficiaries, shall be nonforfeitable and shall be fully vested, and distributions shall be made to them in full shares of Stock and cash in lieu of fractional shares based on the price at which the Trustee sells such Stock or the fair market value thereof. When all assets have been paid out by the Trustee, the Fund shall cease. Any distribution after termination of the Plan may be made at any time, and from time to time, in whole or in part in full shares of Stock and cash in lieu of fractional shares based on the price at which the Trustee sells such Stock or the fair market value thereof, when all assets have been paid out by the Trustee, the Fund shall cease. Any distribution after termination of the Plan may be made at any time, and from time to time, in whole or in part in full shares of Stock and cash in lieu of fractional shares based on the price at which the Trustee sells such Stock or the fair market value thereof; provided, however, that no Stock may be distributed to a Participant within seven years after the month in which such Stock was allocated to the Participant's Account except in the case of the Participant's retirement, Total Disability, death or other termination of employment with PPL and all Affiliated Companies. In making such distributions, any and all determinations, divisions, appraisals, apportionments and allotments so made shall be final and conclusive.

10.3 **Special Rule.** In the event that the Plan is terminated in accordance with Section 10.2, unallocated amounts held in a suspense account described in Section 5.5 shall be allocated among Participants, subject to the limitations of Section 5.5, in the year of termination and amounts which cannot be allocated by reason of the limitations

Source: PPL CORP, 10-K, February 17, 2017

Powered by Morningstar[™] Document Research[™]

The information contained herein may not be copied, adapted or distributed and is not warranted to be accurate, complete or timely. The user assumes all risks for any damages or losses arising from any use of this information,

of Section 5.5 may be withdrawn from the Fund and returned to PPL or PPL Corporation.

10.4 **Merger.** The Plan shall not be merged with or consolidated with, or its assets be transferred to, any other qualified retirement plan unless each Participant would (assuming the Plan then terminated) receive a benefit after such merger, consolidation or transfer which is of actuarial value equal to or greater than the benefit he would have received from the value of his Account if the Plan had been terminated on the day before such merger, consolidation or transfer. No amounts shall be transferred to this Plan which would cause the Plan to be a direct or indirect transferee of a plan to which the joint and survivor annuity and pre-retirement survivor annuity requirements of sections 401(a)(11) and 417 of the Code apply.

Source: PPL CORP, 10-K, February 17, 2017

Powered by Morningstar[®] Document Research[™]

The information contained herein may not be copied, adapted or distributed and is not warranted to be accurate, complete or timely. The user assumes all risks for any damages or losses arising from any use of this information,

ARTICLE XI TOP HEAVY PROVISIONS

11.1 **General.** The following provisions shall apply automatically to the Plan and shall supersede any contrary provisions for each Plan Year in which the Plan is a Top Heavy Plan (as defined below). It is intended that this Article shall be construed in accordance with the provisions of section 416 of the Code.

11.2 **Definitions.** The following definitions shall supplement those set forth in Article II of the Plan:

(a) "Aggregation Group" shall mean:

(1) each plan (including a frozen plan or a plan which has been terminated during the 1-year period ending on the Determination Date) of PPL or an Affiliated Company in which a Key Employee is a participant,

(2) each other plan (including a frozen plan or a plan which has been terminated during the 1-year period ending on the Determination Date) of PPL or an Affiliated Company which enables any plan in which a Key Employee participates to meet the requirements of section 401(a)(4) or 410 of the Code, and

(3) each other plan (including a frozen plan or a plan which has been terminated during the 1-year period ending on the Determination Date) of PPL or an Affiliated Company which is included by the Employee Benefit Plan or an Affiliated Company which is included by the Employee Benefit Plan or an Affiliated Company which is included by the Employee Benefit Plan or an Affiliated Company which is included by the Employee Benefit Plan or an Affiliated Company which is included by the Employee Benefit Plan or an Affiliated Company which is included by the Employee Benefit Plan and the Aggregation Group, including such plan, would continue to meet the requirements of sections 401(a)(4) and 410 of the Code.

(b) "Determination Date" shall mean the last day of the preceding Plan Year, except for the first Plan Year, it shall mean the last day of that Plan Year.

ely. The user as

Powered by Morningstar[®] Document Research[™]

any damages or losses arising from any use of this information

(c) **"Key Employee"** shall mean any Employee or former Employee (including any deceased Employee) who at iny time during the Plan Year that includes the Determination Date was an officer of the employer having annual compensation greater than \$130,000 (as adjusted under section 416(i)(1) of the Code for Plan Years beginning after December 31, 2002), a 5-percent owner of the employer, or a 1-percent owner of the employer having annual compensation of more than \$150,000. For this purpose, "annual compensation" means compensation within the meaning of section 415(c)(3) of the Code. The determination of who is a Key Employee will be made in accordance with section 416(i)(1) of the Code and the applicable regulations and other guidance of general applicability issued thereunder.

(d) **"Key Employee Ratio"** shall mean the ratio for any Plan Year, calculated as of the Determination Date of such Plan Year, determined by comparing the amount described in Subsection (d)(1) with the amount described in Subsection (d)(2) after deducting from each such amount any portion thereof described in Subsection (d)(3).

(1) The sum of (A) the present value of all accrued benefits of Key Employees under all qualified defined benefit plans included in the Aggregation Group, (B) the balances in all of the accounts of Key Employees under all qualified defined contribution plans included in the Aggregation Group, and (C) the amounts distributed from all plans in uch Aggregation Group to or on behalf of any Key Employee during the 1-year period ending on the Determination Date, except benefits paid on account of death in excess of the accrued benefit or account balances immediately prior to death. The preceding sentence shall also apply to distributions under a terminated plan which, had it not been terminated, would have been aggregated with the Plan under section

Powered by Morningstar[®] Document Research[™]

complete or timely. The user assumes all risks for any damages or losses arising from any use of this information

416(g)(2)(A)(i) of the Code. In the case of a distribution made for a reason other than separation from service, death, or isability, the provisions of the foregoing subsection (C) shall be applied by substituting "5-year period" for "1-year period."

(2) The sum of (A) the present value of all accrued benefits of all participants under all qualified defined benefit plans included in the Aggregation Group, (B) the balances in all of the accounts of all participants under all qualified defined contribution plans included in the Aggregation Group and (C) the amounts distributed from all plans in such Aggregation Group to or on behalf of any participant during the 1-year period ending on the Determination Date. The preceding sentence shall also apply to distributions under a terminated plan which, had it not been terminated, would have been aggregated with the Plan under section 416(g)(2)(A)(i) of the Code. In the case of a distribution made for a reason other than separation from service, death, or disability, the provisions of the foregoing subsection (C) shall be applied by substituting "5-year period" for "1-year period."

(3) The sum of (A) all rollover contributions (or fund to fund transfers) to the Plan by an Employee after December 31, 1983, from a plan sponsored by an employer which is not PPL or an Affiliated Company, (B) any amount that is included in Subsections (d)(1) and (2) for a person who is a Non-Key Employee as to the Plan Year of reference out who was a Key Employee as to any earlier Plan Year, and (C) for Plan Years beginning after December 31, 1984, any amount that is included in Subsections (d)(1) and (2) for a person who had not performed any services for PPL during the 1-year period ending on the Determination Date.

Powered by Morningstar[®] Document ResearchSM

The information contained herein may not be copied, adapted or distributed and is not warranted to be accurate, complete or timely. The user assumes all risks for any damages or losses arising from any use of this information,

(4) The present value of accrued benefits under all qualified defined benefit plans included in the ggregation Group shall be determined (A) on the basis of the 1971 TPF&C Forecast Mortality Table and an interest rate of six and one-half percent (6½%) and (B) under the accrual method used for all qualified defined benefit plans maintained by PPL or any Affiliated Company, if a single method is used for all such plans, or otherwise, the slowest accrual method permitted under section 411 (b) (1) (C) of the Code.

(e) "Non-Key Employee" shall mean any person who is an Employee or a former Employee of PPL or an Affiliated Company in any Plan Year but who is not a Key Employee as to that Plan Year. The term Non-Key Employee shall also include the beneficiaries of such persons.

(f) **"Top Heavy Plan"** shall mean each plan in an Aggregation Group if, as of the applicable Determination Date, the Key Employee Ratio exceeds sixty percent (60%) determined in accordance with section 416 of the Code.

11.3 Minimum Contributions for Non-Key Employees.

(a) In each Plan Year in which the Plan is a Top Heavy Plan, each Eligible Employee who is not a Key Employee (except an Eligible Employee who is not a Key Employee as to the Plan Year of reference but who was a Key Employee as to any earlier Plan Year or an Eligible Employee who is covered by a collective bargaining agreement) and who is actively employed by PPL on the last day of such Plan Year will receive a total minimum Company Contribution (including forfeitures) under all plans described in Section 11.2(a)(1) and (2) of not less than three percent (3%) of the Eligible Employee's annual compensation as defined in section 415 of the Code. Salary reduction

Powered by Morningstar[®] Document ResearchSM

The information contained herein may not be copied, adapted or distributed and is not warranted to be accurate, complete or timely. The user assumes all risks for any damages or losses arising from any use of this information, except to the extent such damages or losses arising from any use of this information,

contributions to such plans made on behalf of an Eligible Employee in plan years beginning after December 31, 1984 ut before January 1, 1989, shall be deemed to be Company Contributions for the purpose of this Subsection. Company Contributions shall be taken into account for purposes of satisfying the minimum contribution requirements of section 416(c)(2) of the Code and the Plan. The preceding sentence shall apply with respect to Company Contributions under the Plan or, if the Plan provides that the minimum contribution requirement shall be met in another plan, such other plan. Company Contributions that are used to satisfy the minimum contribution requirements shall be treated as Company Contributions for purposes of the actual contribution percentage test and other requirements of section 401(m) of the Code.

(b) The percentage set forth in Section 11.3(a) shall be reduced to the percentage at which contributions, including forfeitures are made (or are required to be made) for a Plan Year for the Key Employee for whom such percentage is the highest for such Plan Year. This percentage shall be determined for each Key Employee by dividing the contribution for such Key Employee by his compensation, as defined in section 415 of the Code, for the Plan Year, determined under Section 11.4. All defined contribution plans required to be included in an Aggregation Group shall be treated as one plan for the purpose of this Section 11.3; however, this Section 11.3(b) shall not apply to any plan which is equired to be included in an Aggregation Group if such plan enables a defined benefit plan in such group to meet the requirements of section 401(a)(4) or section 410 of the Code.

(c) If a Non-Key Employee described in Subsection (a), participates in both a defined benefit plan and a defined contribution plan described in Sections 11.2(a)(1) and

Source. PPL CORP, 10-K, February 17, 2017

Powered by Morningstar's Document ResearchSM

The information contained herein may not be copied, adapted or distributed and is not warranted to be accurate, complete or timely. The user assumes all risks for any damages or losses arising from any use of this information, except to the extent such damages or losses cannot be limited or excluded by anothic has been financial poformance in a guarantee of limited and the second by morning and the second

(2) maintained by PPL, PPL is not required to provide such Employee with both the minimum benefit and the minimum ontribution. Regulations prescribed by the Secretary of the Treasury shall serve to prevent inappropriate omissions or duplications of minimum benefits or contributions.

11.4 **Social Security.** The Plan for each Plan Year in which it is a Top Heavy Plan, must meet the requirements of this Article XI without regard to any Social Security or similar contributions or benefits.

Source: PPL CORP, 10-K, February 17, 2017

Powered by Morningstar[®] Document ResearchSM

The information contained herein may not be copied, adapted or distributed and is not warranted to be accurate, complete or timely. The user assumes all risks for any damages or losses arising from any use of this information, except to the extent such damages or losses cannot be limited or excluded by annihilable law. Best financial and complete or timely. The user assumes all risks for any damages or losses arising from any use of this information,

ARTICLE XII GENERAL PROVISIONS

12.1 **No Employment Rights.** Neither the action of PPL in establishing the Plan, nor any provisions of the Plan, nor any action taken by it or by the Employee Benefit Plan Board shall be construed as giving to any employee of a Participating Company the right to be retained in its employ, or any right to payment except to the extent of the benefits provided in the Plan to be paid from the Fund.

12.2 **Source of Benefits.** All benefits payable under the Plan shall be paid or provided for solely from the Fund, and neither any Participating Company nor PPL Corporation assume liability or responsibility therefor.

12.3 **Governing Law.** All questions pertaining to the validity, construction and operation of the Plan shall be determined in accordance with the laws of Pennsylvania, except to the extent superseded by ERISA.

12.4 Spendthrift Clause.

(a) No benefit payable at any time under this Plan, and no interest or expectancy herein shall be anticipated, assigned, or alienated by any Participant or beneficiary, or be subject to attachment, garnishment, levy, execution or other legal or equitable process, except for (1) an amount necessary to satisfy a federal tax levy made pursuant to `ection 6331 of the Code, (2) any benefit payable pursuant to a domestic relations order within the meaning of the Code or (3) an offset of a Participant's benefit as described in section 206(d)(4) of ERISA on account of a crime or fiduciary breach.

(b) Any attempt to alienate or assign such benefit, whether presently or thereafter payable, shall be void. No benefit shall in any manner be liable for or subject to the debts or liability of any Participant or beneficiary. If any Participant or beneficiary shall

Source: PPL CORP, 10-K, February 17, 2017

Powered by Morningstar[®] Document ResearchSM

The information contained herein may not be copied, adapted or distributed and is not warranted to be accurate, complete or timely. The user assumes all risks for any damages or losses arising from any use of this information, except to the extent such damages or losses cannot be limited or excluded by applicable law. Part financial porter applicable law for any damages or losses arising from any use of this information,

attempt to, or shall, alienate or assign his benefits under the Plan or any part thereof, or if by reason of his bankruptcy or ther event happening at any time, such benefits would devolve upon anyone else or would not be enjoyed by him, then the Employee Benefit Plan Board may terminate payment of such benefit and hold or apply it to or for the benefit of the Participant or beneficiary.

(c) The Employee Benefit Plan Board shall review any domestic relations order to determine whether it is qualified within the meaning of section 414(p) of the Code. An order shall not be qualified unless it complies with all applicable provisions of the Plan concerning mode of payment and manner of elections. Notwithstanding the preceding sentence and any restrictions on timing of distributions and withdrawals under the Plan, an order may provide for distribution immediately or at any other time specified in the order.

12.5 Incapacity. If the Employee Benefit Plan Board deems any Participant who is entitled to receive payments hereunder incapable of receiving or disbursing the same by reason of age, illness or infirmity or incapacity of any kind, the Employee Benefit Plan Board may direct the Trustee to apply such payment directly for the comfort, support and maintenance of such Participant or to pay the same to any responsible person caring for the Participant as determined by the Employee Benefit Plan Board to be qualified to receive and disburse such payments for the Participant's benefit, and he receipt of benefit such person shall be a complete acquittance for the payment of benefit. Payments pursuant to this Section 12.5 shall be complete discharge to the extent thereof of any and all liability of the Participating Companies,

Powered by Morningstar[™] Document Research[™]

The information contained herein may not be copied, adapted or distributed and is not warranted to be accurate, complete or timely. The user assumes all risks for any damages or losses arising from any use of this information, except to the extent such damages or losses cannot be limited or excluded by applicable law. Past financial performance is no quarantee of future positive

PPL Corporation, the Employee Benefit Plan Board, the Administrative Committee (if any), the Trustee, and the Fund.

12.6 **Gender and Number.** Except where otherwise clearly indicated by context, the masculine shall include the feminine, the singular shall include the plural, and vice versa.

12.7 **Voting or Tendering Stock**. Each Participant (or, in the event of his or her death, his or her beneficiary) is, for purposes of this Section 12.7, hereby designated a "named fiduciary," within the meaning of section 403(a)(1) of ERISA with respect to his or her proportionate number of shares of Stock (such proportionate number of shares being determined at the respective times such fiduciary rights are exercisable, as set forth below).

(a) Voting Rights. Each Participant (or beneficiary) shall have the right, to the extent of his or her proportionate number of shares of Stock (as determined in the last sentence of this Section 12.7(a)) to instruct the Trustee in writing as to the manner in which to vote such Stock at any stockholders' meeting of PPL Corporation. PPL shall use its best efforts to timely distribute or cause to be distributed to each Participant (or beneficiary) the information distributed to stockholders of PPL Corporation in connection with any such stockholders' meeting, together with a form requesting confidential instructions to the Trustee on how such shares of Stock shall be voted on each such matter. Upon timely receipt of such instructions, the Trustee shall, on each such matter, vote as directed the appropriate number of shares of shock (including fractional shares). An individual's proportionate number of shares of Stock held in the trust shall be equal to the product of multiplying the total number of shares of Stock by a fraction, the numerator of

Powered by Morningstar[®] Document Research[™]

The information contained herein may not be copied, adapted or distributed and is not warranted to be accurate, complete or timely. The user assumes all risks for any damages or losses arising from any use of this information, except to the extent such damages or losses cannot be limited or excluded by applicable law. Past financial performance is no ouarantee of future results

which shall be the respective number of shares of Stock which are held in such individual's account for which he or she rovides instructions to the Trustee and the denominator of which shall be the number of shares of Stock in all such accounts for which instructions are provided to the Trustee.

(b) **Rights on Tender or Exchange Offer**. Each Participant (or beneficiary) shall have the right, to the extent of his or her proportionate number of shares of Stock (as determined in the last sentence of this Section 12.7(b)) of shares to instruct the Trustee in writing as to the manner in which to respond to a tender or exchange offer with respect to such Stock. PPL shall use its best efforts to timely distribute or cause to be distributed to each such Participant (or beneficiary) the information distributed to stockholders of PPL Corporation in connection with any such tender or exchange offer. Upon timely receipt of such instructions, the Trustee shall respond as instructed with respect to such shares. If, and to the extent that, the Trustee shall not have received timely instructions from any individual given a right to instruct the Trustee with respect to certain shares of Stock by the first sentence of this Section 12.7(b), such individual shall be deemed to have timely instructed the Trustee not to tender or exchange such shares of Stock. An individual's proportionate number of shares of Stock shall be equal to the product of multiplying the total number of shares of Stock by a fraction, the numerator of which shall be the number of shares which are held in such individual's account and the denominator of which shall be the total number of shares of Stock.

(c) **Confidentiality.** All instructions received by the Trustee from individual participants (or beneficiaries) pursuant to this Section 12.7 shall be held by the Trustee in strict confidence and shall not be divulged or released to any person; provided, that, to

Powered by Morningstar[®] Document Research[™]

The information contained herein may not be copied, adapted or distributed and is not warranted to be accurate, complete or timely. The user assumes all risks for any damages or losses arising from any use of this information, except to the extent such damages or losses cannot be limited or excluded by applicable law. Past financial performance is no quarantee of future results

the extent necessary for the operation of the Plan or compliance with applicable law, such instructions may be relayed by be Trustee to a recordkeeper, auditor or other person providing services to the Plan or responsible for monitoring compliance with applicable laws, if such person is either:

- (1) a person who is not a Participating Company or an Affiliated Company or an employee, officer or director of a Participating Company or an Affiliated Company and who agrees not to divulge such instructions to any other person, including a Participating Company, an Affiliated Company, or employees, officers and directors of a Participating Company or an Affiliated Company; or
- (2) a person who is an employee of a Participating Company or an Affiliated Company, if such person is specifically authorized by the Employee Benefit Plan Board to receive such information pursuant to confidentiality procedures designed to safeguard the confidentiality of such information. The Employee Benefit Plan Board shall be responsible for monitoring compliance with such procedures, for the adequacy of such procedures, and for appointing an independent fiduciary to carry out activities relating to any situation that, in the determination of the Employee Benefit Plan Board, involves a potential for undue employer influence on Participants (or beneficiaries) with regard to their exercise of rights under this Section 12.7.

Source: PPL CORP, 10-K, February 17, 2017

Powered by Morningstar [™] Document Research[™]

The information contained herein may not be copied, adapted or distributed and is not warranted to be accurate, complete or timely. The user assumes all risks for any damages or losses arising from any use of this information, except to the extent such damages or losses cannot be limited or excluded by applicable law. Past financial performance is no quarantee of future could be accurate.

12.8 Use of Loan Proceeds. Subject to 12.9, no Stock acquired with the proceeds of an exempt loan (within the eaning of section 4975(e)(7) of the Code) shall be subject to a put, call, or other option or buy-sell or similar arrangement while held by or when distributed from the Plan, whether or not the Plan is an employee stock ownership plan at such time.

12.9 **Put Option.** In the event the Stock is ever not readily tradeable on an established market (whether or not the Plan is an employee stock ownership plan at such time), PPL or PPL Corporation shall issue a "put option" to each Participant or beneficiary receiving a distribution of Stock from the Plan. Such put option shall permit the Participant or beneficiary to sell such Stock to PPL or PPL Corporation, at any time during two option periods (described below), at the then fair-market value, as determined by an independent appraiser (as defined in section 401(a)(28) of the Code). The first put option period shall be a period of 60 days commencing on the date the Stock is distributed to the Participant or beneficiary. If the put option is not exercised within that period, it will temporarily lapse. Upon the close of the Plan Year in which such temporary lapse of the put option occurs, the Employee Benefit Plan Board shall establish the value of the Stock, as determined by an independent appraiser, and shall notify each distributee who did not exercise the initial put option prior to its temporary lapse in the preceding Plan Year of the revised value of the Stock. The second period during which the put option may be exercised shall commence on the date such notice of revaluation is given and shall permanently terminate 60 days thereafter. The Trustee may be permitted by PPL to purchase Stock tendered to PPL or PPL Corporation under

Powered by Morningstar[®] Document ResearchSM

The information contained herein may not be copied, adapted or distributed and is not warranted to be accurate, complete or timely. The user assumes all risks for any damages or losses arising from any use of this information, except to the extent such damages or losses cannot be limited or excluded by another block and the second of the extent such damages or losses arising from any use of this information,

a put option. The Participant may elect that the payment for Stock sold pursuant to a put option shall be made in ne of the following forms:

(a) in substantially equal annual installments commencing within 30 days from the date of the exercise of the put option and over a period not exceeding five years, with interest payable at a reasonable rate on any unpaid installment balance, with adequate security provided, and without penalty for any prepayment of such installments; or

(b) in a lump sum as soon as practicable after the exercise of the put option.

The Trustee, on behalf of the Trust, may offer to purchase any shares of Stock (which are not sold pursuant to a put option) from any former Participant or beneficiary, at any time in the future, at their then fair-market value as determined by an independent appraiser.

12.10 **Compliance with Rule 16b-3.** With respect to Participants subject to section 16 of the Securities Exchange Act of 1934, transactions under this Plan are intended to comply with all applicable conditions of Rule 16b-3 or its successors under the 1934 Act. To the extent any provision of the Plan or action by the Board of Directors, the board of directors of PPL Corporation or Employee Benefit Plan Board involving such a Participant is deemed not to comply with an applicable condition of Rule 16b-3, it shall be deemed null and void to the extent permitted by law and deemed advisable by the Board of Directors, the board of directors of PPL Corporation or Employee Benefit Plan Board.

Powered by Morningstar[®] Document ResearchSM

The information contained herein may not be copied, adapted or distributed and is not warranted to be accurate, complete or timely. The user assumes all risks for any damages or losses arising from any use of this information, except to the extent such damages or losses cannot be limited or excluded by another losses arising from any use of this information,

ARTICLE XIII TREATMENT OF RETURNING VETERANS

13.1 Applicability and Effective Date. The rights of any Returning Veteran who resumes employment with a Participating Company on or after December 12, 1994 shall be modified as set forth in this Article.

13.2 Eligibility to Participate. For purposes of Section 3.1,

(a) A Returning Veteran who was an Eligible Employee immediately prior to his Qualified Military Service shall be deemed to have remained an Eligible Employee throughout his Qualified Military Service.

(b) A Returning Veteran who would have become an Eligible Employee during the period of his Qualified Military Service, but for the resulting absence from employment, shall be deemed to have become an Eligible Employee as of the date he would have become an Eligible Employee if he had not entered into Qualified Military Service.

13.3 Restoration of Dividend-based Contributions. With respect to any Plan Year for which a Returning Veteran would have been a Participant, but failed to share in Dividend-based Contributions solely by reason of his Qualified Military Service, the Participating Company shall contribute to such Participant's Account an amount equal to the Dividend-based Contributions that would have been allocated to his Account, but for his absence for Qualified lilitary Service. Such contribution shall not include the earnings that would have accrued on such amount.

13.4 Determination of Compensation. For purposes of determining the amount of any contributions under Section 13.3 and for applying the limits of Section 5.5, a Participant's compensation during any period of Qualified Military Service shall be deemed to equal either:

Powered by Morningstar'® Document Research The information contained herein may not be copied, adapted or distributed and is not warranted to be accurate, complete or timely. The user assumes all risks for any damages or losses arising from any use of this information, except to the extent such damages or losses cannot be limited or excluded by applicable law. Post financial performance is a supervision of future with the set of the se

(a) the compensation he would have received but for such Qualified Military Service, based on the rate of pay he ould have received from a Participating Company; or

(b) if the amount described in (a) above is not reasonably certain, his average compensation from a Participating Company during the 12-month period immediately preceding the Qualified Military Service (or, if shorter, the period of employment immediately preceding the Qualified Military Service). Such amount shall be adjusted as necessary to reflect the length of the Participant's Qualified Military Service.

1 3 . 5 **Application of Certain Limitations**. For purposes of applying the limitations of Section 5.5, any contributions described in Section 13.3, shall be treated as contributions for the Limitation Year to which they relate, rather than the Limitation Year in which they are actually made.

13.6 Administrative Rules and Procedures. The Employee Benefit Plan Board shall establish such rules and procedures as it deems necessary or desirable to implement the provisions of this Article, provided that they are not in violation of the Uniformed Services Employment and Reemployment Rights Act of 1994, any regulations thereunder, or any other applicable law.

13.7 Additional Benefits Upon Death. Notwithstanding anything in the Plan to the contrary, if a Participant dies on or after January 1, 2007, while performing 'qualified military service,' the beneficiary of the Participant is entitled to any additional benefits (other than benefit accruals relating to the period of qualified military service) provided under the Plan as if the Participant resumed and then terminated employment on account of death. 'Qualified military service' is service in the uniformed services (as

Source: PPL CORP, 10-K, February 17, 2017

Powered by Morningstar[™] Document Research[™]

The information contained herein may not be copied, adapted or distributed and is not warranted to be accurate, complete or timely. The user assumes all risks for any damages or losses arising from any use of this information, except to the extent such damages or losses cannot be limited or excluded by annihilable law. Past financial performance is no guarantee of fitting could a

defined in chapter 43 of Title 38, United States Code) while the Participant is entitled to reemployment rights under SERRA with respect to such service. Moreover, the Plan will credit the Participant's qualified military service for vesting purposes, as though the Participant resumed employment under USERRA immediately prior to death.

Executed this _____ day of December, 2016.

EMPLOYEE BENEFIT PLAN BOARD OF PPL CORPORATION

By_

Julissa Burgos Chair

Source: PPL CORP, 10-K, February 17, 2017

Powered by Morningstar * Document Research

The information contained herein may not be copied, adapted or distributed and is not warranted to be accurate, complete or timely. The user assumes all risks for any damages or losses arising from any use of this information, except to the extent such damages or losses cannot be limited or excluded by applicable law. Past financial performance is no quarantee of future results.

Appendix A

Participating Company

Na		<u>e</u>	Effective Date
	1.	PPL Services Corporation	July 1, 2000
	2.	PPL Electric Utilities Corporation	January 1, 1975
	3.	PPL EnergyPlus, LLC	July 14, 1998 (not participating as of June 1, 2015)
	4.	PPL Generation, LLC	July 1, 2000 (not participating as of June 1, 2015)
	5.	PPL Brunner Island, LLC	July 1, 2000 (not participating as of June 1, 2015)
	6.	PPL Holtwood, LLC	July 1, 2000 (not participating as of June 1, 2015)
	7.	PPL Martins Creek, LLC	July 1, 2000 (not participating as of June 1, 2015)
, .—·	8.	PPL Montour, LLC	July 1, 2000 (not participating as of June 1, 2015)
!) <u>.</u>	PPL Susquehanna, LLC	July 1, 2000 (not participating as of June 1, 2015)
	10.	PPLSolutions, LLC	January 1, 2002 (not participating as of July 1, 2016)
	11.	Lower Mount Bethel Energy, LLC	September 30, 2002 (not participating as of June 1, 2015)
	12.	PPL Development Company, LLC	January 1, 2006
	13.	PPL Global, LLC	January 1, 2006
	14.	PPL Energy Services Group, LLC	September 25, 2006 (not participating as of June 1, 2015)
	15.	PPL Interstate Energy Company	January 1, 2008 (not participating as of June 1, 2015)
	16.	PPL Strategic Development, LLC	January 1, 2012

Source: PPL CORP, 10-K, February 17, 2017 The information contained herein may not be copied, adapted or distributed and is not warranted to be accurate, complete or timely. The user assumes all risks for any damages or losses arising from any use of this information, except to the extent such damages or losses cannot be limited or excluded by applicable law. Past financial performance is no guarantee of future results

.

.

.

.

Source: PPL CORP, 10-K, February 17, 2017 The information contained herein may not be copied, adapted or distributed and is not warranted to be accurate, complete or timely. The user assumes all risks for any damages or losses arising from any use of this information, except to the extent such damages or losses cannot be limited or excluded by applicable law. Pest financial performance is no supraptio of future service.

Appendix A

)		Participating Company
Nam	<u>10</u>	Effective Date
17.	PPL EnergyPlus Retail, LLC	June 23, 2011 (not participating as of June 1, 2015)
18.	PPL Energy Supply, LLC	September 17, 2012 (not participating as of June 1, 2015)
19.	PPL TransLink, Inc.	February 11, 2016
20.	PPL EU Services Corporation	Effective January 1, 2015

.

,

Source: PPL CORP, 10-K, February 17, 2017 The information contained herein may not be copied, adapted or distributed and is not warranted to be accurate, complete or timely. The user assumes all risks for any damages or losses arising from any use of this information, except to the extent such damages or losses cannot be limited or excluded by applicable law. Past financial performance is no guarantee of future results

Schedule A

Effective July 1, 2000

- For all Participating Companies, "Compensation" shall mean the annual compensation received by an Employee from a Participating Company as reported on Internal Revenue Service Form W-2 or a successor form plus the Employee's elective deferrals under the Employee Savings Plan or Deferred Savings Plan; provided, however, that Compensation shall not include bonuses or fringe benefits not normally included in compensation, such as tuition refunds, moving expenses, etc. and shall not, for purposes of allocation under Section 5.2(a), include any amount in excess of (i) for the 1975 and 1976 Plan Years, \$16,000 and (ii) commencing with the 1977 Plan Year, the median annual compensation of all Participants during the Plan Year or \$100,000, whichever is less. Such median compensation shall be determined as of the close of a Plan Year and shall be rounded to an even thousand dollars. Compensation shall also include the additional compensation listed below, for Participants in the Participating Company listed herein.
- B. Effective January 1, 2000 only the following additional compensation for the following Participating Companies shall be included in Compensation, as defined in this Schedule A.
 - PPL Electric Utilities Corporation (formerly PP&L, Inc.), PPL EnergyPlus, LLC (formerly PP&L EnergyPlus Co., LLC), PPL Services Corporation, PPL Generation, LLC, PPL Brunner Island, LLC, PPL Holtwood, LLC, PPL Martins Creek, LLC, PPL Montour, LLC, PPL Susquehanna, LLC, PPL Telcom, LLC (effective 2/5/01), PPLSolutions, LLC (effective 1/1/02), Lower Mount Bethel Energy, LLC (effective 9/30/02), PPL Edgewood Energy, LLC (effective 4/1/03), PPL Maine, LLC (effective 4/1/03), PPL Wallingford Energy, LLC (effective 4/1/03), PPL Development Company,

Powered by Morningstar[®] Document Research^{€M} urate, complete or timely. The user assumes all risks for any damages or losses arising from any use of this information, LLC (effective 1/1/06), PPL Global, LLC (effective 1/1/06), and PPL Energy Services Group, LLC (effective 9/25/06).

- a) Any single sum award paid from the variable compensation fund created annually with a percentage of annualized base salaries in accordance with the Managers Compensation Plan.
- 2. PPL EnergyPlus, LLC (formerly PP&L EnergyPlus Co., LLC):
 - a) Any sales incentive award paid as a single sum on an annual basis.

Source: PPL CORP, 10-K, February 17, 2017

Powered by Morningstar[®] Document ResearchSM

.

The information contained herein may not be copied, adapted or distributed and is not warranted to be accurate, complete or timely. The user assumes all risks for any damages or losses raising from any use of this information, except to the extent such damages or losses raising from any use of this information,

SCHEDULE B

Schedule Of Minimum Distribution Requirements

Section 1. General Rules

1.1 <u>Effective Date</u>. The provisions of this Schedule will apply for purposes of determining required minimum distributions for calendar years beginning with the 2003 calendar year.

1.2 <u>Precedence</u>. The requirements of this Schedule will take precedence over any inconsistent provisions of the Plan.

1.3 <u>Requirements of Treasury Regulations Incorporated</u>. All distributions required under this Schedule will be determined and made in accordance with the Treasury regulations under section 401(a)(9) of the Code.

1.4 <u>TEFRA Section 242(b)(2) Elections</u>. Notwithstanding the other provisions of this Schedule, distributions may be made under a designation made before January 1, 1984, in accordance with section 242(b)(2) of the Tax Equity and Fiscal Responsibility Act (TEFRA) and the provisions of the Plan that relate to section 242(b)(2) of TEFRA. **Section 2.** Time and Manner of Distribution.

2.1 <u>Required Beginning Date</u>. The Participant's entire interest will be distributed, or begin to be distributed, to the Participant no later than the Participant's required beginning date.

2.2 <u>Death of Participant Before Distributions Begin</u>. If the Participant dies before distributions begin, the Participant's entire interest will be distributed, or begin to be distributed, no later than as follows:

Source: PPL CORP, 10-K, February 17, 2017

Powered by Morningstar[®] Document ResearchSM

The information contained herein may not be copied, adapted or distributed and is not warranted to be accurate, complete or timely. The user assumes all risks for any damages or losses arising from any use of this information, except to the extent such damages or losses cannot be limited or excluded by applicable law. Past financial performance is no quarantee of future ocults

(a)If the Participant's surviving spouse is the Participant's sole designated beneficiary, then distributions to the surviving spouse will begin by December 31 of the calendar year immediately following the calendar year in which the Participant died, or by December 31 of the calendar year in which the Participant died, or by December 31 of the calendar year in which the Participant would have attained age 70 1/2, if later.

(b)If the Participant's surviving spouse is not the Participant's sole designated beneficiary, then distributions to the designated beneficiary will begin by December 31 of the calendar year immediately following the calendar year in which the Participant died.

(c)If there is no designated beneficiary as of September 30 of the year following the year of the Participant's death, the Participant's entire interest will be distributed by December 31 of the calendar year containing the fifth anniversary of the Participant's death.

(d)If the Participant's surviving spouse is the Participant's sole designated beneficiary and the surviving spouse dies after the Participant but before distributions to the surviving spouse begin, this section 2.2, other than section 2.2(a), will apply as if the surviving spouse were the Participant. For purposes of this section 2.2 and section 4, unless section 2.2(d) applies, distributions are considered to begin an the Participant's required beginning date. If section 2.2(d) applies, distributions are considered to begin on the date distributions are required to begin to the surviving spouse under section 2.2(a). If distributions under an annuity purchased from an insurance company irrevocably commence to the Participant before the Participant's required

beginning date (or to the Participant's surviving spouse

Source: PPL CORP, 10-K, February 17, 2017

Powered by Morningstar[®] Document Research[™]

The information contained herein may not be copied, adapted or distributed and is not warranted to be accurate, complete or timely. The user assumes all risks for any damages or losses arising from any use of this information, except to the extent such damages or losses cannot be limited or excluded by annicable law. Past financial performance is no discrete of filting maying

before the date distributions are required to begin to the surviving spouse under section 2.2(a)), the date distributions are onsidered to begin is the date distributions actually commence.

2.3 <u>Forms of Distribution</u>. Unless the Participant's interest is distributed in the form of an annuity purchased from an insurance company or in a single sum on or before the required beginning date, as of the first distribution calendar year distributions will be made in accordance with sections 3 and 4 of this Schedule. If the Participant's interest is distributed in the form of an annuity purchased from an insurance company, distributions thereunder will be made in accordance with the requirements of section 401(a)(9) of the Code and the Treasury regulations.

Section 3. Required Minimum Distributions During Participant's Lifetime.

3.1 <u>Amount of Required Minimum Distribution For Each Distribution Calendar Year</u>. During the Participant's lifetime, the minimum amount that will be distributed for each distribution calendar year is the lesser of:

(a)the quotient obtained by dividing the Participant's account balance by the distribution period in the Uniform Lifetime Table set forth in section 1.401(a)(9)-9 of the Treasury regulations, using the Participant's age as of the Participant's birthday in the distribution calendar year; or
 (b)if the Participant's sole designated beneficiary for the distribution calendar year is the Participant's spouse, the quotient obtained by dividing the Participant's account balance by the number in the Joint and Last Survivor Table set forth in section 1.401(a)(9)-9 of the Treasury regulations, using

Source: PPL CORP, 10-K, February 17, 2017

Powered by Morningstar[®] Document ResearchSM

The information contained herein may not be copied, adapted or distributed and is not warranted to be accurate, complete or timely. The user assumes all risks for any damages or losses arising from any use of this information, except to the extent such damages or losses cannot be limited or excluded by applicable law. Past financial potermany of the superstance of financial potermany of the superstance of financial potermany of the superstance of financial potermany.

the Participant's and spouse's attained ages as of the Participant's and spouse's birthdays in the distribution calendar year.

3.2 <u>Lifetime Required Minimum Distributions Continue Through Year of Participant's Death</u>. Required minimum distributions will be determined under this section 3 beginning with the first distribution calendar year and up to and including the distribution calendar year that includes the Participant's date of death.

Section 4. Required Minimum Distributions After Participant's Death.

4.1 Death On or After Date Distributions Begin.

(a)Participant Survived by Designated Beneficiary. If the Participant dies on or after the date distributions begin and there is a designated beneficiary, the minimum amount that will be distributed for each distribution calendar year after the year of the Participant's death is the quotient obtained' by dividing the Participant's account balance by the longer of the remaining life expectancy of the Participant or the remaining life expectancy of the Participant's designated beneficiary, determined as follows:

(1) The Participant's remaining life expectancy is calculated using the age of the Participant in the ear of death, reduced by one for each subsequent year.

(2) If the Participant's surviving spouse is the Participant's sole designated beneficiary, the remaining life expectancy of the surviving spouse is calculated for each distribution calendar year after the year of the Participant's death using the surviving spouse's age as of the spouse's birthday in that year. For distribution calendar years after the year of the surviving spouse's death, the remaining life

Powered by Morningstar[®] Document Research^{sм}

The information contained herein may not be copied, adapted or distributed and is not warranted to be accurate, complete or timely. The user assumes all risks for any damages or losses arising from any use of this information, except to the extent such damages or losses arising from any use of this information,

expectancy of the surviving spouse is calculated using the age of the surviving spouse as of the spouse's birthday in the allendar year of the spouse's death, reduced by one for each subsequent calendar year.

(3) If the Participant's surviving spouse is not the Participant's sole designated beneficiary, the designated beneficiary's remaining life expectancy is calculated using the age of the beneficiary in the year following the year of the Participant's death, reduced by one for each subsequent year.

(b)No Designated Beneficiary. If the Participant dies on or after the date distributions begin and there is no designated beneficiary as of September 30 of the year after the year of the Participant's death, the minimum amount that will be distributed for each distribution calendar year after the year of the Participant's death is the quotient obtained by dividing the Participant's account balance by the Participant's remaining life expectancy calculated using the age of the Participant in the year of death, reduced by one for each subsequent year.

4.2 <u>Death Before Date Distributions Begin</u>.

(a)Participant Survived by Designated Beneficiary. If the Participant dies before the date distributions begin and there is a designated beneficiary, the minimum amount that will be distributed for each distribution calendar year after the year of the Participant's death is the quotient obtained by dividing the Participant's account balance by the remaining life expectancy of the Participant's designated beneficiary, determined as provided in section 4.1.

or timely. The use

any damages or losses arising from any use of this information

(b)No Designated Beneficiary. If the Participant dies before the date distributions begin and there is no designated beneficiary as of September 30 of the year following the year of the Participant's death, distribution of the Participant's entire interest will be completed by December 31 of the calendar year containing the fifth anniversary of the Participant's death.

(c)Death of Surviving Spouse Before Distributions to Surviving Spouse Are Required to Begin. If the Participant dies before the date distributions begin, the Participant's surviving spouse is the Participant's sole designated beneficiary, and the surviving spouse dies before distributions are required to begin to the surviving spouse under section 2.2(a), this section 4.2 will apply as if the surviving spouse were the Participant.

Section 5. Definitions.

5.1 <u>Designated beneficiary</u>. The individual who is designated as the beneficiary under Section 7.3 of the Plan and is the designated beneficiary under section 401(a)(9) of the Code and section 1.401(a)(9)-1, Q&A-4, of the Treasury regulations.

5.2 <u>Distribution calendar year</u>. A calendar year for which a minimum distribution is required. For distributions eginning before the Participant's death, the first distribution calendar year is the calendar year immediately preceding the calendar year which contains the Participant's required beginning date. For distributions beginning after the Participant's death, the first distribution calendar year is the calendar year in which distributions are required to begin under section 2.2. The required minimum distribution for the Participant's first distribution calendar year will be made on or before the Participant's required beginning date. The required minimum distribution for other distribution calendar years, including the required minimum distribution for the

Powered by Morningstar[®] Document ResearchSM

The information contained herein may not be copied, adapted or distributed and is not warranted to be accurate, complete or timely. The user assumes all risks for any damages or losses arising from any use of this information,

distribution calendar year in which the Participant's required beginning date occurs, will be made on or before December 1 of that distribution calendar year.

5.3 <u>Life expectancy</u>. Life expectancy as computed by use of the Single Life Table in section 1.401(a)(9)-9 of the Treasury regulations.

5.4 Participant's account balance. The account balance as of the last valuation date in the calendar year immediately preceding the distribution calendar year (valuation calendar year) increased by the amount of any contributions made and allocated or forfeitures allocated to the account balance as of dates in the valuation calendar year after the valuation date and decreased by distributions made in the valuation calendar year after the valuation date and decreased by distributions made in the valuation calendar year after the valuation date. The account balance for the valuation calendar year includes any amounts rolled over or transferred to the Plan either in the valuation calendar year or in the distribution calendar year if distributed or transferred in the valuation calendar year.

5.5 <u>Required beginning date</u>. The date specified in Section 7.7 of the Plan.

Source: PPL CORP, 10-K, February 17, 2017

Powered by Morningstar[®] Document ResearchSM

The information contained herein may not be copied, adapted or distributed and is not warranted to be accurate, complete or timely. The user assumes all risks for any damages or losses arising from any use of this information, except to the extent such damages or losses cannot be limited or excluded by annliciable law. Past financial performance is no guarantee of future poulde.

FOURTH SUPPLEMENTAL INDENTURE Dated as of December 1, 2016

FOURTH SUPPLEMENTAL INDENTURE, dated as of December 1, 2016, among PPL UK Distribution Holdings Limited (formerly PPL WW Holdings Limited (formerly known as Western Power Distribution Holdings Limited)), a company incorporated under the laws of England and Wales (the "Company"), Western Power Distribution plc, a company incorporated under the laws of England and Wales ("WPD"), PPL UK Management Partners, a general partnership formed under the laws of England and Wales (the "New Obligor") and Deutsche Bank Trust Company Americas (formerly known as Bankers Trust Company), a New York banking corporation, as Trustee under the Indenture, as defined below (the "Trustee").

WITNESSETH:

WHEREAS, WPD Holdings UK (the "Original Issuer") has heretofore executed and delivered to the Trustee an indenture dated as of March 16, 2001 (as supplemented and amended, the "Indenture"), to provide for the issuance by it of its indebtedness;

WHEREAS, the Original Issuer has heretofore executed and delivered to the Trustee a first supplemental indenture dated as of March 16, 2001, to create multiple series of securities to be issuable under the Indenture, including one series of the Original Issuer's 7.25% Notes Due 2017 and one series of the Original Issuer's 7.375% Notes Due 2028 (together, the "Securities");

WHEREAS, the Original Issuer and the Company have heretofore executed and delivered to the Trustee a second supplemental indenture dated as of January 30, 2003, to convey and transfer the Original Issuer's properties and assets substantially as an entirety under the Indenture, the Securities and all other documents, agreements and instruments related thereto to the Company, as the successor entity, which thereby expressly assumed the Original Issuer's applicable obligations on the Securities;

WHEREAS, the Company and WPD (together, the "Existing Obligors") have heretofore executed and delivered to the Trustee a third supplemental indenture dated as of October 31, 2014, under which WPD assumed, as full and equal co-obligor of the Company, all of the Company's obligations under the Indenture and the Securities and the performance or observance of every covenant of the Indenture and the Securities to be performed or observed;

WHEREAS, pursuant to Article One of this Fourth Supplemental Indenture, the New Obligor will assume, as full and equal coobligor of the Existing Obligors, all of the Existing Obligors' obligations under the Indenture and the Securities and the performance or observance of every covenant of the Indenture and the Securities to be performed or observed;

WHEREAS, pursuant to Article VIII and Article IX of the Indenture, the Existing Obligors, the New Obligor and the Trustee may enter into this Fourth Supplemental Indenture; and

WHEREAS, all other acts necessary to make this Fourth Supplemental Indenture a valid, binding and enforceable instrument, and all of the conditions and requirements set forth in the Indenture, have been performed and fulfilled and the execution and delivery of this Fourth Supplemental Indenture have been in all respects duly authorized.

NOW, THEREFORE, for good and valuable consideration, the receipt and sufficiency of which are hereby acknowledged, each of the Existing Obligors, New Obligor and Trustee hereby agrees for the other parties' benefit, and for the equal ratable benefit of the Holders, as follows:

Powered by Morningstar[®] Document ResearchSM

The information contained herein may not be copied, adapted or distributed and is not warranted to be accurate, complete or timely. The user assumes all risks for any damages or losses arising from any use of this information, except to the extent such damages or losses cannot be limited or excluded by applicable law. Past fipspill professional professional first statement in the second statement of the extent such damages or losses arising from any use of this information,

ARTICLE ONE

ASSUMPTION OF OBLIGATIONS BY NEW OBLIGOR

Section 1.01 ASSUMPTION OF OBLIGATIONS BY NEW OBLIGOR. The New Obligor hereby agrees that as of the date hereof it expressly, and without any further action being necessary, assumes all of the Existing Obligors' obligations under the Indenture and the Securities and the due and punctual performance and observance of all the covenants and conditions to be performed or observed by the Existing Obligors pursuant to the Indenture and the Securities in accordance with Section 801 of the Indenture, as if originally named the Company under the Indenture.

Section 1.02 WAIVER OF DISCHARGE OF OBLIGATIONS BY THE EXISTING OBLIGORS. Each of the Existing Obligors hereby agrees to waive the discharge under Section 802 of the Indenture of its obligations under the Indenture and the Securities; and without any further action being necessary, hereby reaffirms and agrees to comply with its obligations as the Company under the Indenture and the Securities and the due and punctual performance and observance of all the covenants and conditions to be performed or observed pursuant to the Indenture and the Securities in accordance with the Indenture.

Section 1.03 CO-OBLIGORS. Each of the Existing Obligors and New Obligor hereby agrees to act as co-obligors, jointly and severally, and fully and unconditionally liable on the Securities; each shall be considered for purposes of the Indenture to be the issuer of the Securities; and the Indenture and the Securities shall be construed and/or deemed amended in light of, and in order to give full effect to, the foregoing.

ARTICLE TWO

MISCELLANEOUS

Section 2.01 CAPITALIZED TERMS. Capitalized terms used herein without definition shall have the meanings assigned to them in the Indenture.

section 2.02 EXECUTION AS SUPPLEMENTAL INDENTURE. This Fourth Supplemental Indenture is executed as and shall constitute an Indenture supplemental to the Indenture, and the Indenture and this Fourth Supplemental Indenture shall form a part of the Indenture.

Section 2.03 CONFIRMATION. The Indenture as amended and supplemented by this Fourth Supplemental Indenture is in all respects confirmed and preserved.

Section 2.04 COUNTERPARTS. This Fourth Supplemental Indenture may be executed in several counterparts, each of which shall be deemed an original, but all of which together shall constitute one instrument.

Section 2.05 EFFECT OF HEADINGS. The Article and Section headings herein are for convenience only and shall not affect the construction hereof.

Section 2.06 SEPARABILITY CLAUSE. In case any provision in this Fourth Supplemental Indenture shall be invalid, illegal or unenforceable, the validity, legality and enforceability of the remaining provisions shall not in any way be affected or impaired thereby.

Section 2.07 GOVERNING LAW. This Fourth Supplemental Indenture shall be governed by and construed in accordance with the laws of the State of New York.

Powered by Morningstar[®] Document Research[™]

The information contained herein may not be copied, adapted or distributed and is not warranted to be accurate, complete or timely. The user assumes all risks for any damages or losses arising from any use of this information, except to the extent such damages or losses cannot be limited or excluded by abblicable law. Past financial performance is no guarantee of future security.

*ection 2.08 TRUSTEE MAKES NO REPRESENTATION. The Trustee makes no representation as to the validity or sufficiency if this Fourth Supplemental Indenture or the statements made in the recitals of this Fourth Supplemental Indenture.

[THE REMAINDER OF THIS PAGE IS LEFT BLANK INTENTIONALLY]

Powered by Morningstar[®] Document Researchsm

The information contained herein may not be copied, adapted or distributed and is not warranted to be accurate, complete or timely. The user assumes all risks for any damages or losses arising from any use of this information, except to the extent such damages or losses cannot be limited or excluded by applicable law. Best financial addresses in the limited or excluded by applicable law.

IN WITNESS WHEREOF, the parties hereof have caused this Fourth Supplemental Indenture to be duly executed by their spective officers or directors duly authorized thereto, all as of the day and year first above written.

PPL UK Distribution Holdings Limited

By: ______Name: ______Title:

Western Power Distribution plc

By: ______Name: ______Title:

PPL UK Management Partners

By:		
Name:		
Title:		

Powered by Morningstar * Document Researchsm

The information contained herein may not be copied, adapted or distributed and is not warranted to be accurate, complete or timely. The user assumes all risks for any damages or losses arising from any use of this information, except to the extent such damages or losses cannot be limited or excluded by another by the provided by the provi

Deutsche Bank Trust Company Americas, as Trustee

By: Deutsche Bank National Trust Company

By:			
Name:	_		
Title:			

Ву:	 	
Name:		
Title:		

Source: PPL CORP, 10-K, February 17, 2017 The information contained herein may not be copied, adapted or distributed and is not warranted to be accurate, complete or timely. The user assumes all risks for any damages or losses arising from any use of this information, except to the extent such damages or losses cannot be limited or excluded by applicable law. Past financial performance is no suprante of future market.

Important Notice

THIS OFFERING IS AVAILABLE ONLY TO INVESTORS WHO ARE NOT U.S. PERSONS (AS DEFINED IN REGULATION S UNDER THE SECURITIES ACT OF 1933, AS AMENDED (THE SECURITIES ACT) (REGULATION S)) LOCATED OUTSIDE THE UNITED STATES IN ACCORDANCE WITH REGULATION S.

IMPORTANT: You must read the following before continuing. The following applies to the prospectus following this page (the Prospectus) and you are therefore advised to read this carefully before reading, accessing or making any other use of the Prospectus. In accessing the Prospectus, you agree to be bound by the following terms and conditions, including any modifications to them any time you receive any information from us as a result of such access.

NOTHING IN THIS ELECTRONIC TRANSMISSION CONSTITUTES AN OFFER TO SELL OR THE SOLICITATION OF AN OFFER TO BUY THE SECURITIES OF WESTERN POWER DISTRIBUTION (EAST MIDLANDS) PLC, WESTERN POWER DISTRIBUTION (WEST MIDLANDS) PLC, WESTERN POWER DISTRIBUTION (SOUTH WEST) PLC OR WESTERN POWER DISTRIBUTION (SOUTH WALES) PLC (TOGETHER, THE ISSUERS) IN THE UNITED STATES OR ANY OTHER JURISDICTION WHERE IT IS UNLAWFUL TO DO SO.

THE SECURITIES HAVE NOT BEEN AND WILL NOT BE REGISTERED UNDER THE UNITED STATES SECURITIES ACT, OR THE SECURITIES LAWS OF ANY STATE OF THE UNITED STATES OR ANY OTHER JURISDICTION AND ARE SUBJECT TO U.S. TAX LAW REQUIREMENTS. THE SECURITIES MAY NOT BE OFFERED, SOLD OR DELIVERED, DIRECTLY OR INDIRECTLY, WITHIN THE UNITED STATES OR TO, OR FOR THE ACCOUNT OR BENEFIT OF, ANY U.S. PERSONS (AS DEFINED IN REGULATION S) EXCEPT PURSUANT TO AN EXEMPTION FROM, OR IN A TRANSACTION NOT SUBJECT TO, THE REGISTRATION REQUIREMENTS OF THE SECURITIES ACT AND APPLICABLE STATE SECURITIES LAWS.

THE PROSPECTUS MAY NOT BE FORWARDED OR DISTRIBUTED TO ANY OTHER PERSON AND MAY NOT BE REPRODUCED IN ANY MANNER WHATSOEVER AND, IN PARTICULAR, MAY NOT BE FORWARDED TO ANY U.S. PERSON OR TO ANY U.S. ADDRESS. ANY FORWARDING, DISTRIBUTION OR REPRODUCTION OF THE PROSPECTUS IN WHOLE OR IN PART IS UNAUTHORISED. FAILURE TO COMPLY WITH THIS DIRECTIVE MAY RESULT IN A VIOLATION OF THE SECURITIES ACT OR THE APPLICABLE LAWS OF OTHER JURISDICTIONS.

The Prospectus has been delivered to you on the basis that you are a person into whose possession the Prospectus may be lawfully delivered in accordance ith the laws of the jurisdiction in which you are located. By accessing the Prospectus, you shall be deemed to have confirmed and represented to us that (a) bu have understood and agree to the terms set out herein, (b) you consent to delivery of the Prospectus by electronic transmission, (c) you are not a U.S. forson (within the meaning of Regulation S under the Securities Act) or acting for the account or benefit of a U.S. person and the electronic mail address that you have given to us and to which this e-mail has been delivered is not located in the United States, its territories and possessions (including Puerto Rico, the U.S. Virgin Islands, Guam, American Samoa, Wake Island and the Northern Mariana Islands) or the District of Columbia, (d) you have not duplicated, distributed, forwarded, transferred or otherwise transmitted the Prospectus or any other presentational or other materials concerning this offering (including electronic copies thereof) to any persons within the United States and agree that such materials shall not be duplicated, distributed, forwarded, transferred or otherwise transmitted by you, (e) you have made your own assessment concerning the relevant tax, legal and other economic considerations relevant to an investment in the securities of the Issuers and (f) if you are a person in the United Kingdom, then you are a person who (i) has professional experience in matters relating to investments or (ii) is a high net worth entity falling within Article 49(2)(a) to (d) of the Financial Services and Markets Act (Financial Promotion) Order 2005 or a certified high net worth individual within Article 48 of the Financial Services and Markets Act (Financial Promotion) Order 2005. The materials relating to this offering (including the Prospectus) do

Powered by Morningstar® Document Research

The information contained herein may not be copied, adapted or distributed and is not warranted to be accurate, complete or timely. The user assumes all risks for any damages or losses arising from any use of this information, except to the extent such damages or losses cannot be limited or excluded by annihicable law. Pact financial performance is no guarantee of future mention

not constitute, and may not be used in connection with, an offer or solicitation in any place where offers or solicitations are not permitted by law.

nder no circumstances shall the Prospectus constitute an offer to sell or the solicitation of an offer to buy nor shall there be any sale of these securities in any in risdiction in which such offer, solicitation or sale would be unlawful.

The Prospectus has been sent to you in an electronic form. You are reminded that documents transmitted via this medium may be altered or changed during the process of electronic transmission and consequently none of the Issuers, Banco Santander, S.A., Barclays Bank PLC, HSBC Bank plc, Lloyds Bank plc, Merrill Lynch International, Mizuho International plc, MUFG Securities EMEA plc, RBC Europe Limited or The Royal Bank of Scotland plc nor any person who controls any of them nor any director, officer, employee nor agent of any of them or affiliate of any such person accepts any liability or responsibility whatsoever in respect of any difference between the Prospectus distributed to you in electronic format and the hard copy version available to you on request from Barclays Bank PLC, Banco Santander, S.A., HSBC Bank plc, Lloyds Bank plc, Merrill Lynch International, Mizuho International plc, MUFG Securities EMEA plc, RBC Europe Limited or The Royal Bank of Scotland plc nor any person second s

Source: PPL CORP, 10-K, February 17, 2017

Powered by Morningstar * Document Research SM

The information contained herein may not be copied, adapted or distributed and is not warranted to be accurate, complete or timely. The user assumes all risks for any damages or losses arising from any use of this information, except to the extent such damages or losses cannot be limited or excluded by annihilable law. Past financial performance is no guarantee of future peritors



WESTERN POWER DISTRIBUTION (EAST MIDLANDS) PLC

(incorporated and registered with limited liability in England and Wales under registration number 02366923)

and

WESTERN POWER DISTRIBUTION (SOUTH WALES) PLC

(incorporated and registered with limited liability in England and Wales under registration number 02366985)

and

WESTERN POWER DISTRIBUTION (SOUTH WEST) PLC

(incorporated and registered with limited liability in England and Wales under registration number 02366894)

and

WESTERN POWER DISTRIBUTION (WEST MIDLANDS) PLC

(incorporated and registered with limited liability in England and Wales under registration number 03600574)

£3,000,000,000

Euro Medium Term Note Programme

Under this £3,000,000,000 Euro Medium Term Note Programme (the **Programme**), Western Power Distribution (East Midlands) plc (**WPDE**), Western Power Distribution (South Wales) plc (**WPD South Wales**), Western Power Distribution (South West) plc (**WPD South Wales**), Western Power Distribution (South West) plc (**WPD South Wales**), Western Power Distribution (South West) plc (**WPD South Wales**) and Western Power Distribution (West Midlands) plc (**WPDW** and, together with WPDE, WPD South Wales and WPD South West, the **Issuers**, and each, an **Issuer**) may from time to time issue notes (the **Notes**) denominated in any currency agreed between the Issuer of such Notes (the **Relevant Issuer**) and the relevant Dealer (as defined below).

The maximum aggregate nominal amount of all Notes from time to time outstanding under the Programme will not exceed £3,000,000,000 (or its equivalent in other currencies calculated as described in the amended and restated dealer agreement dated 9 September 2016, as amended or supplemented from time to time, the Dealer Agreement), subject to increase as described in this Prospectus.

The Notes may be issued on a continuing basis to one or more of the Dealers specified under "Description of the Programme" and any additional Dealer appointed under the Programme from time to time by the Relevant Issuers (each a Dealer and together the Dealers), which appointment may be for a specific issue or on an ongoing basis. References in this Prospectus to the relevant Dealer shall, in the case of an issue of Notes being (or intended to be) subscribed by more than one Dealer, be to all Dealers agreeing to subscribe such Notes.

Application has been made to the Financial Conduct Authority (the FCA) in its capacity as competent authority (the UK Listing Authority) for Notes issued under the Programme during the period of 12 months from the date of this Prospectus to be admitted to the official list of the UK Listing Authority (the Official List) and to be admitted to trading on the London Stock Exchange's (the London Stock Exchange) regulated market.

References in this Prospectus to Notes being listed (and all related references) shall mean that such Notes have been admitted to trading on the London Stock Exchange's regulated market and have been admitted to the Official List. The London Stock Exchange's regulated market is a regulated market for the purposes of the Markets in Financial Instruments Frective (Directive 2004/39/EC).

otice of the aggregate nominal amount of the Notes, interest (if any) payable in respect of the Notes, and the issue price of the Notes and certain other information which is applicable to each Tranche (as defined under "Terms and Conditions of the Notes") of the Notes will (other than in the case of Exempt Notes, as defined below) be set out in a separate document containing the final terms for that Tranche (Final Terms) which, with respect to the Notes to be admitted to the Official List and admitted to trading by the London Stock Exchange on the regulated market, will be delivered to the UK Listing Authority and the London Stock Exchange on or before the date of issue of the Notes of such Tranche. Copies of Final Terms in relation to Notes to be listed on the London Stock Exchange will also be published on the website of the London Stock Exchange through a regulatory information service. In the case of Exempt Notes, notice of the aggregate nominal amount of Notes, interest (if any) payable in respect of the Notes, and the issue price of the Notes and certain other information which is applicable to each Tranche will be set out in a pricing supplement document (the **Pricing Supplement**). In this Prospectus, any reference to Final Terms shall, in the case of Exempt Notes, be construed as a reference to the relevant Pricing Supplement.

The Programme provides that the Notes may be listed or admitted to trading, as the case may be, on such other or further stock exchange(s) or regulated or unregulated markets as may be agreed between the Relevant Issuer, the Note Trustee (as defined below) and the relevant Dealer(s). The Relevant Issuer may also issue unlisted Notes and/or Notes not admitted to trading on any regulated or unregulated market (**Exempt Notes**). The UK Listing Authority has neither approved nor reviewed information contained in this Prospectus in connection with Exempt Notes.

Each Series (as defined in "Overview of the Programme") of Notes in bearer form will be represented on issue by a temporary global note in bearer form (each a temporary Global Note) or a permanent global note in bearer form (each a permanent Global Note). Notes in registered form will be represented by registered certificates (each a Certificate), one Certificate being issued in respect of each Noteholder's entire holding of Registered Notes of one Series (a Global Certificate). If the global notes (the Global Notes and each a Global Note) are stated in the applicable Final Terms to be issued in new global note (NGN) form they are intended to be eligible collateral for Eurosystem monetary policy and, the Global Notes will be delivered on or prior to the original issue date of the relevant Tranche to a common safekeeper (the Common Safekeeper) for Euroclear Bank SA/NV (Euroclear) and Clearstream Banking S.A. (Clearstream, Luxembourg). Registered Notes issued in global form will be represented by registered global certificates. If a Global Certificates is held under the New Safekeeping Structure (the NSS) the Global Certificate will be delivered on or prior to the original issue date of the relevant Tranche to a Common Safekeeper for Euroclear and Clearstream, Luxembourg.

Global Notes which are not issued in NGN form (Classic Global Notes or CGNs) and Global Certificates which are not held under the NSS will be deposited on the issue date to of the relevant Tranche with a common depositary on behalf of Euroclear and Clearstream, Luxembourg (the Common Depositary).

The provisions governing the exchange of interests in Global Notes for other Global Notes and definitive Notes are described in "Form of the Notes".

Source: PPL CORP, 10-K, February 17, 2017

Powered by Morningstar[®] Document ResearchSM

The information contained herein may not be copied, adapted or distributed and is not warranted to be accurate, complete or timely. The user assumes all risks for any damages or losses arising from any use of this information, except to the extent such damages or losses cannot be limited or excluded by applicable law. Past financial performance is no quarantee of future results

The Notes have not been and will not be registered under the U.S. Securities Act of 1933, as amended (the Securities Act) and may not be offered or sold in the United States or to, or for the account or benefit of, U.S. persons (as defined in Regulation S under the Securities Act) unless the Notes are registered under the Securities Act or an exemption from the registration requirements of the Securities Act is available. See "Form of the Notes" for a description of the manner in which Notes will be issued.

ch of the Issuers has been rated by Moody's Investors Service Limited (Moody's) and/or Standard & Poor's Credit Market Services Europe Limited (S&P). Each of Moody's and P is established in the European Union and registered under Regulation (EC) No. 1060/2009 (as amended) (the CRA Regulation). As such each of Moody's and S&P is included in the list of credit agencies published by the European Securities and Markets Authority (ESMA) on its website (at http://www.esma.europa.eu/page/List-registered-and-certified-CRAs) in accordance with the CRA Regulation. Notes issued under the Programme may be rated or unrated by any one or more of the rating agencies referred to above. Where a Tranche of Notes is rated, such rating will be disclosed in the Final Terms and will not necessarily be the same as the rating assigned to the Issuer by the relevant rating agency. A rating is not a recommendation to buy, sell or hold securities and may be subject to suspension, reduction or withdrawal at any time by the assigning rating agency. Please also refer to "Credit ratings may not reflect all risks" in the Risk Factors section of this Prospectus.

Prospective investors should consider carefully the risks set forth under Risk Factors on pages 14 to 22 prior to making investment decisions with respect to the Notes.

Barclays

Co-Arrangers

Dealers

Barclays HSBC Mizuho Securities RBC Capital Markets The Royal Bank of Scotland

BofA Merrill Lynch Lloyds Bank MUFG Santander Global Corporate Banking The Royal Bank of Scotland

The date of this Prospectus is 9 September 2016

Source: PPL CORP, 10-K, February 17, 2017

Powered by Morningstar[®] Document ResearchSM

The information contained herein may not be copied, adapted or distributed and is not warranted to be accurate, complete or timely. The user assumes all risks for any damages or losses arising from any use of this information, except to the extent such damages or losses cannot be limited or excluded by applicable law. Past financial performance is no quarantee of future positive

IMPORTANT INFORMATION

his Prospectus comprises a base prospectus, in respect of all Notes other than Exempt Notes issued under the Programme, for the purposes of Article 5.4 of the Prospectus Directive. When used in this Prospectus, **Prospectus Directive** means Directive 2003/71/EC (as amended, including by Directive 2010/73/EU), and includes any relevant implementing measure in a relevant Member State of the European Economic Area) and for the purpose of giving information with regard to the Relevant Issuer and the Notes which, according to the particular nature of the Relevant Issuer and the Notes, is necessary to enable investors to make an informed assessment of the assets and liabilities, financial position, profit and losses and prospects of the Relevant Issuer.

This Prospectus shall be read and construed in conjunction with any amendment or supplement hereto. Furthermore, in relation to any Series of Notes, this Prospectus should be read and construed together with the relevant Final Terms.

The Issuers have each undertaken to the Co-Arrangers and the Dealers in the Programme to comply with section 87G of the Financial Services and Markets Act 2000 (the FSMA). Following the publication of this Prospectus, a supplement may be prepared by the Issuers and approved by the UK Listing Authority which will comprise a supplementary prospectus in accordance with section 87G of the FSMA. Statements contained in any such supplement (or contained in any document incorporated by reference therein) shall, to the extent applicable (whether expressly, by implication or otherwise), be deemed to modify or supersede statements contained in this Prospectus. Any statement so modified or superseded shall not be deemed, except as so modified or superseded, to constitute part of this Prospectus.

In the case of any Notes which are to be admitted to trading on a regulated market within the European Economic Area or offered to the public in a Member State of the European Economic Area in circumstances which require the publication of a prospectus under the Prospectus Directive, the minimum specified denomination shall be &100,000 (or its equivalent in any other currency as at the date of issue of the Notes).

This Prospectus is not a prospectus for the purposes of Section 12(a)(2) or any other provision or order under the Securities Act.

Each Issuer accepts responsibility for the information contained in this Prospectus and the Final Terms for each Tranche of Notes issued inder the Programme. To the best of the knowledge and belief of each of the Issuers (each having taken all reasonable care to ensure that such is the case) the information contained in this Prospectus, is in accordance with the facts and does not omit anything likely to affect the import of such information. Any information sourced from third parties contained in this Prospectus has been accurately reproduced (and is clearly sourced where it appears in the document) and, as far as the Issuers are aware and are able to ascertain from information published by that third party, no facts have been omitted which would render the reproduced information inaccurate or misleading.

Subject as provided in the applicable Final Terms, the only persons authorised to use this Prospectus in connection with an offer of Notes are the persons named in the applicable Final Terms as the relevant Dealer or the Managers, as the case may be.

Tranches of Notes may be rated or unrated. Where a Tranche of Notes is rated, the rating assigned to such Tranche will be specified in the applicable Final Terms. A rating is not a recommendation to buy, sell or hold securities and may be subject to suspension, reduction or withdrawal at any time by the assigning rating agency.

The information contained herein may not be copied, adapted or distributed and is not warranted to be accurate, complete or timely. The user assumes all risks for any damages or losses arising from any use of this information, except to the extent such damages or losses cannot be limited or excluded by annlicable law. Past financial performance is no quarantee of future mouths

The rating of certain Tranches of Notes to be issued under the Programme may be specified in the applicable Final Terms. Whether or be the credit rating applied for in relation to the relevant Tranches of Notes has been issued by a credit rating agency established in the European Union and registered under the CRA Regulation will be disclosed in the Final Terms. Please also refer to "Credit Ratings may not reflect all risks" in the Risk Factors section of this Prospectus.

Copies of each set of Final Terms will be available from the specified office set out below of each of the Paying Agents (as defined below) and (in the case of Notes to be admitted to the Official List) will be available from the registered office of the Relevant Issuer.

Neither the Co-Arrangers, the Dealers nor the Note Trustee have independently verified the information contained herein. Accordingly, no representation, warranty or undertaking, express or implied, is made and no responsibility or liability is accepted by the Co-Arrangers, the Dealers or the Note Trustee as to the accuracy or completeness of the information contained or incorporated in this Prospectus or any other information provided by the Issuers in connection with the Programme.

No person is or has been authorised by the Issuers, any of the Co-Arrangers, the Dealers or the Note Trustee to give any information or to make any representation not contained in or not consistent with this Prospectus or any other information supplied in connection with the Programme or the Notes and, if given or made, such information or representation must not be relied upon as having been authorised by the Issuers, the Co-Arrangers, any Dealer or the Note Trustee.

Neither this Prospectus nor any other information supplied in connection with the Programme or any Notes (i) is intended to provide the basis of any credit or other evaluation or (ii) should be considered as a recommendation by the Issuers, the Co-Arrangers, any of the Dealers or the Note Trustee that any recipient of this Prospectus or any other information supplied in connection with the Programme or any Notes should purchase any Notes. Each investor contemplating purchasing any Notes should make its own independent investigation of the financial condition and affairs, and its own appraisal of the creditworthiness, of the Issuers. Neither this Prospectus nor any other information supplied in connection with the Programme or the issue of any Notes constitutes an offer or invitation by or on behalf of the Issuers, the Co-Arrangers, any of the Dealers or the Note Trustee to any person to subscribe for or to purchase any Notes.

Jeither the delivery of this Prospectus nor the offering, sale or delivery of any Notes shall in any circumstances imply that the aformation contained herein concerning the Issuers is correct at any time subsequent to the date hereof or that any other information supplied in connection with the Programme is correct as of any time subsequent to the date indicated in the document containing the same. The Co-Arrangers, the Dealers and the Note Trustee expressly do not undertake to review the financial condition or affairs of the Issuers during the life of the Programme or to advise any investor in the Notes of any information coming to their attention.

s all risks for any damages or losses arising from any use of this information

IMPORTANT INFORMATION RELATING TO THE USE OF THIS PROSPECTUS AND OFFERS OF NOTES GENERALLY

his Prospectus does not constitute an offer to sell or the solicitation of an offer to buy any Notes in any jurisdiction to any person to whom it is unlawful to make the offer or solicitation in such jurisdiction. The distribution of this Prospectus and the offer or sale of Notes may be restricted by law in certain jurisdictions. The Issuers, the Co-Arrangers, the Dealers and the Note Trustee do not represent that this Prospectus may be lawfully distributed, or that any Notes may be lawfully offered, in compliance with any applicable registration or other requirements in any such jurisdiction, or pursuant to an exemption available thereunder, nor assume any responsibility for facilitating any such distribution or offering. In particular, no action has been taken by the Issuers, the Co-Arrangers, the Dealers or the Note Trustee which would permit a public offering of any Notes or distribution of this Prospectus in any jurisdiction where action for that purpose is required. Accordingly, no Notes may be offered or sold, directly or indirectly, and neither this Prospectus nor any advertisement or other offering material may be distributed or published in any jurisdiction, except in circumstances that will result in compliance with any applicable laws and regulations. Persons into whose possession this Prospectus and the offering and sale of Notes. In particular, there are restrictions on the distribution of this Prospectus and the offering and sale of Notes. In particular, there are restrictions on the distribution of this Prospectus and the offering and sale of Notes. In particular, there are restrictions on the distribution of this Prospectus and the offering and sale of Notes, the making of any offer of Notes in circumstances in which an obligation arises for the Issuers or any Dealer to publish or supplement a prospectus for such offer.

The investment activities of certain investors are subject to legal investment laws and regulations, or review or regulation by certain authorities. Each potential investor should consult its legal advisers to determine whether and to what extent (1) the Notes are legal investments for it, (2) the Notes can be used as collateral for various types of borrowing and (3) other restrictions apply to its purchase or pledge of the Notes. Financial institutions should consult their legal advisers or the appropriate regulators to determine the appropriate treatment of the Notes under any applicable risk-based capital or similar rules.

All references in this document to Sterling and \pounds refer to the lawful currency for the time being of the United Kingdom of Great Britain and Northern Ireland, references to **euro** and \pounds refer to the currency introduced at the start of the third stage of the Economic and Monetary Union pursuant to the Treaty on the Functioning of the European Union, and references to U.S. Dollars and \$ refer to the wful currency for the time being of the United States of America.

In making an investment decision, investors must rely on their own examination of the Issuers and the terms of the Notes being offered, including the merits and risks involved. The Notes have not been approved or disapproved by the United States Securities and Exchange Commission or any other securities commission or other regulatory authority in the United States, nor have the foregoing authorities approved this Prospectus or confirmed the accuracy or determined the adequacy of the information contained in this Prospectus. Any representation to the contrary is unlawful.

NOTES ISSUED BY AN ISSUER ARE OBLIGATIONS SOLELY OF THAT ISSUER AND ARE ISSUED WITHOUT ANY RECOURSE WHATEVER TO THE OTHER ISSUERS HEREUNDER.

Powered by Morningstar[®] Document Researchsm

The information contained herein may not be copied, adapted or distributed and is not warranted to be accurate, complete or timely. The user assumes all risks for any damages or losses arising from any use of this information, except to the extent such damages or losses cannot be limited or excluded by applicable law. Past financial performance is no nuarantee of future results

STABILISATION

a connection with the issue of any Tranche of Notes, the Dealer or Dealers (if any) named as the stabilisation manager(s) (the stabilisation Manager(s)) (or persons acting on behalf of any Stabilisation Manager(s)) in the applicable Final Terms may over-allot Notes or effect transactions with a view to supporting the market price of the Notes at a level higher than that which might otherwise prevail. However, there is no assurance that the Stabilisation Manager(s) (or persons acting on behalf of such Stabilisation Manager(s)) will undertake stabilisation action. Any stabilisation action may begin on or after the date on which adequate public disclosure of the terms of the offer of the relevant Tranche of Notes is made and, if begun, may be ended at any time, but it must end no later than the earlier of 30 days after the issue date of the relevant Tranche of Notes and 60 days after the date of the allotment of the relevant Tranche of Notes. Any stabilisation action or over allotment must be conducted by the relevant Stabilisation Manager(s) (or persons acting on behalf of any Stabilisation Manager(s)) in accordance with all applicable laws and rules.

The information contained herein may not be copied, adapted or distributed and is not warranted to be accurate, complete or timely. The user assumes all risks for any damages or losses arising from any use of this information, except to the extent such damages or losses cannot be limited or excluded by applicable law. Past financial performance is no guarantee of future results.

TABLE OF CONTENTS

		Page
	OVERVIEW OF THE PROGRAMME	8
	RISK FACTORS	13
	SUPPLEMENTARY PROSPECTUSES	22
	DOCUMENTS INCORPORATED BY REFERENCE	23
	PRESENTATION OF FINANCIAL INFORMATION	25
	FORM OF THE NOTES	26
	FORM OF FINAL TERMS	31
	FORM OF PRICING SUPPLEMENT	42
:	TERMS AND CONDITIONS OF THE NOTES	52
	USE OF PROCEEDS	88
	DESCRIPTION OF THE ISSUERS	89
	TAXATION	104
	SUBSCRIPTION AND SALE	106
	GENERAL INFORMATION	109

Source. PPL CORP, 10-K, February 17, 2017 The information contained herein may not be copied, adapted or distributed and is not warranted to be accurate, complete or timely. The user assumes all risks for any damages or losses arising from any use of this information, except to the extent such damages or losses cannot be limited or excluded by applicable law. Pest financial performance is no surrante of future ments.

OVERVIEW OF THE PROGRAMME

he following description does not purport to be complete and is taken from, and is qualified in its entirety by (i) the remainder of this Prospectus and (ii) in relation to the terms and conditions of any particular Tranche of Notes, the applicable Final Terms.

Words and expressions defined in "Form of the Notes" and "Terms and Conditions of the Notes" below shall have the same meanings in this Overview.

Issuers	Western Power Distribution (East Midlands) plc
	Western Power Distribution (South Wales) plc
	Western Power Distribution (South West) plc
	Western Power Distribution (West Midlands) plc
Description	Euro Medium Term Note Programme
Co-Arrangers	Barclays Bank PLC
	The Royal Bank of Scotland plc
Dealers	Banco Santander, S.A.
÷.,	Barclays Bank PLC
	HSBC Bank plc
	Lloyds Bank plc
	Merrill Lynch International
	Mizuho International plc
	MUFG Securities EMEA plc
	RBC Europe Limited
	The Royal Bank of Scotland plc
	and any other Dealers appointed in accordance with the Dealer Agreement.
Certain Restrictions	Each issue of Notes denominated in a currency in respect of which particular laws, guidelines, regulations, restrictions or reporting requirements apply will only be issued in circumstances which comply with such laws, guidelines, regulations, restrictions or reporting requirements from time to time (see "Subscription and Sale").
Note Trustee	HSBC Corporate Trustee Company (UK) Limited
ssuing and Paying Agent, legistrar, Transfer Agent and Calculation Agent	HSBC Bank plc

Powered by Morningstar [§] Document ResearchSM

Exercise of the extent such damages or losses cannot be limited or excluded by applicable law. Past financial performance is no quarables of future results.

Method of Issue:

The Notes will be issued on a syndicated or non-syndicated basis. The Notes will be issued in series (each a Series) having one or more issue dates and on terms otherwise identical (or identical other than in respect of the first payment of interest), the Notes of each Series being intended to be interchangeable with all other Notes of that Series. Each Series may be issued in tranches (each a Tranche) on the same or different issue dates. The specific terms of each Tranche (which will be completed, where necessary, with the relevant terms and conditions and, save in respect of the issue date, issue price, first payment of interest and nominal amount of the Tranche, will be identical to the terms of other Tranches of the same Series) will be completed in the Final Terms.

Powered by Morningstar. Document Research

The information contained herein may not be copied, adapted or distributed and is not warranted to be accurate, complete or timely. The user assumes all risks for any damages or losses arising from any use of this information, except to the extent such damages or losses cannot be limited or excluded by applicable law. Past financial beformance is no quarantee of future results

Programme Size	Up to £3,000,000,000 (or its equivalent in other currencies, calculated as described in the Dealer Agreement) outstanding at any time. The Issuers may increase the amount of the Programme in accordance with the terms of the Dealer Agreement.
Distribution	Notes may be distributed by way of private or public placement and, in each case, on a syndicated or non-syndicated basis.
Currencies	Subject to any applicable legal or regulatory restrictions, any currency agreed between the Relevant Issuer and the relevant Dealer.
Maturities	Such maturities as may be agreed between the Relevant Issuer and the relevant Dealer, subject to such minimum or maximum maturities as may be allowed or required from time to time by the relevant central bank (or equivalent body) or any laws or regulations applicable to the Relevant Issuer or the relevant Specified Currency.
Issue Price	Notes will be issued on a fully-paid basis and may be issued and at an issue price which is at par or at a discount to, or premium over, par.
Form of Notes	The Notes will be issued in bearer or registered form as described in "Form of the Notes". Each Tranche of Bearer Notes will be represented on issue by a temporary Global Note if (i) definitive Notes are to be made available to Noteholders following the expiry of 40 days after their issue date or (ii) such Notes have an initial maturity of more than one year, otherwise such Tranche will be represented by a permanent Global Note. Registered Notes will be represented by Certificates, one Certificate being issued in respect of each Noteholder's entire holding of Registered Notes of one Series. Certificates representing Registered Notes that are registered in the name of a nominee for one or more clearing systems are referred to as "Global Certificates". A beneficial interest in a Global Certificate may be transferable for a Certificate in definitive form only in accordance with the rules and operating procedures of the relevant clearing system for the time being and in accordance with the detailed regulations in the Agency Agreement.
Fixed Rate Notes	Fixed interest will be payable on such date or dates as may be agreed between the Relevant Issuer and the relevant Dealer and on redemption and will be calculated on the basis of such Day Count Fraction as may be agreed between the Relevant Issuer and the relevant Dealer.
Floating Rate Notes	Floating Rate Notes will bear interest at a rate determined:
	 (i) on the same basis as the floating rate under a notional interest rate swap transaction in the relevant Specified Currency governed by an agreement incorporating the 2006 ISDA Definitions (as published by the International Swaps and Derivatives Association, Inc., and as amended and updated as at the Issue Date of the first Tranche of the Notes of the relevant Series); or
	(ii) on the basis of a reference rate appearing on the agreed screen page of a commercial quotation service at the relevant time.
	The margin (if any) relating to such floating rate will be agreed between the Relevant Issuer and the relevant Dealer for each Series of Floating Rate Notes.
Index Linked Interest Notes and Index Linked Redemption Notes	Payments of principal in respect of Index Linked Redemption Notes or of interest in respect of Index Linked Interest Notes will be calculated by reference to the UK Retail Price Index. Index Linked Redemption Notes and Index Linked Interest Notes may also specify a Minimum Indexation Factor or a Maximum Indexation Factor.

Source: PPL CORP, 10-K, February 17, 2017 The information contained herein may not be copied, adapted or distributed and is not warranted to be accurate, complete or timely. The user assumes all risks for any damages or losses arising from any use of this information, except to the extent such damages or losses cannot be limited or excluded by applicable law. Past financial performance is no guarantee of future results.

-Other provisions in Olation to Floating Rate Notes and Index Linked Interest Notes	Floating Rate Notes and Index Linked Interest Notes may also have a maximum interest rate, a minimum interest, a step-up in the interest rate after a certain date (or any combination of the foregoing).
Zero Coupon Notes	Zero Coupon Notes will be offered and sold at a discount to their nominal amount and will not bear interest.
Interest Periods and Interest Payment Dates:	The Notes (other than the Zero Coupon Notes) will have such interest periods and interest payment dates as the Issuer and the relevant Dealer may agree in relation to a particular Tranche of Notes.
Redemption by the Relevant Issuer	The applicable Final Terms will indicate either that the relevant Notes cannot be redeemed prior to their stated maturity (other than for taxation reasons or following an Event of Default) or that such Notes will be redeemable at the option of the Relevant Issuer and/or the Noteholders upon giving notice to the Noteholders or the Relevant Issuer, as the case may be, on a date or dates specified prior to such stated maturity and at a price or prices and on such other terms as may be agreed between the Relevant Issuer and the relevant Dealer.
Redemption at Option of the Noteholders on a Restructuring Event	The Notes issued may also be redeemed at the option of the Noteholders in certain circumstances following the occurrence of a Restructuring Event, as more particularly set out in Condition $6(g)$ (<i>Redemption at the Option of the Noteholders on a Restructuring Event</i>).
Redemption at the Option of Noteholders	If an Investor Put is specified in the Final Terms, the Relevant Issuer shall, at the option of the holder of any such Note, upon the holder of such Note giving not less than 15 nor more than 30 days' notice to the Relevant Issuer (or such other notice period as may be specified in the Final Terms) redeem such Note on the Optional Redemption Date(s) at its Optional Redemption Amount together with interest accrued up to (and including) the date fixed for redemption, as more particularly set out in Condition 6(f) (<i>Redemption at</i> <i>the Option of Noteholders</i>).
Denomination of Notes	Notes will be issued in such denominations as may be agreed between the Relevant Issuer and the relevant Dealer and as specified in the applicable Final Terms save that the minimum denomination of each Note admitted to trading on a regulated market within the European Economic Area or offered to the public in a Member State of the European Economic Area in circumstances which require the publication of a prospectus under the Prospectus Directive will be $\notin 100,000$ (or, if the Notes are denominated in a currency other than euro, the equivalent amount in such currency as at the date of issue of the Notes).
Taxation	All payments in respect of the Notes will be made without withholding or deduction for or on account of withholding taxes imposed by the United Kingdom, unless such deduction or withholding is required by law. In the event that any such withholding or deduction is required by law, the Relevant Issuer will, save in certain limited circumstances provided in Condition 10 (<i>Taxation</i>), be required to pay additional amounts that result in receipt by the Noteholders and Couponholders of such amounts as would have been received by them had no such withholding or deduction been required.
Negative Pledge and Restriction on Distribution of Dividends	The terms of the Notes will contain a negative pledge provision and a restriction on the a distribution of dividends as further described in Condition 4 (<i>Negative Pledge and Restriction on Distribution of Dividends</i>).

Source: PPL CORP, 10-K, February 17, 2017 The information contained herein may not be copied, adapted or distributed and is not warranted to be accurate, complete or timely. The user assumes all risks for any damages or losses arising from any use of this information, except to the extent such damages or losses cannot be limited or excluded by applicable law. Past financial performance is no quarantee of future results.

Cross Acceleration	The terms of the Notes will contain a cross acceleration provision which applies in respect of each Relevant Issuer (and not in respect of the other Issuers' obligations) as further described in Condition 12 (<i>Events of Default</i>).
Status of the Notes	The Notes will constitute direct, unconditional, unsubordinated and (subject to the provisions of Condition 3 (<i>Status</i>)) unsecured obligations of the Relevant Issuer and will rank <i>pari passu</i> among themselves and (save for certain obligations required to be preferred by law) equally with all other unsecured obligations (other than subordinated obligations, if any) of the Relevant Issuer, from time to time outstanding.
Ratings	Tranches of Notes may be rated or unrated. Where a Tranche of Notes is rated, the rating assigned to such Tranche will be specified in the applicable Final Terms. A rating is not a recommendation to buy, sell or hold securities and may be subject to suspension, reduction or withdrawal at any time by the assigning rating agency. Where Ratings Downgrade Rate Adjustment is specified as being applicable in the Final Terms, the Rate of Interest applicable to the Notes may be subject to adjustment upon a downgrading of the rating of the Notes as more fully described in the "Terms and Conditions of the Notes".
	Whether or not each credit rating applied for in relation to the relevant Tranches of Notes has been issued by a credit rating agency established in the European Union and registered under the CRA Regulation will be disclosed in the Final Terms.
Listing and admission to trading	Application has been made to the UK Listing Authority for Notes issued under the Programme to be admitted to the Official List and to admit the Notes to trading on the Regulated Market. Notes may be listed or admitted to trading, as the case may be, on other or further stock exchanges or markets agreed between the Relevant Issuer and the relevant Dealer in relation to the Series.
	Notes which are neither listed nor admitted to trading may also be issued. The UK Listing Authority has neither approved nor reviewed information contained in this Prospectus in connection with such Exempt Notes.
Governing Law	The Notes and any non-contractual obligations arising out of or in connection with the Notes will be governed by English law.
Selling Restrictions	There are restrictions on the distribution of this Prospectus and the offer or sale of Notes in the United States and the European Economic Area (including the United Kingdom), and such other restrictions as may be required in connection with the offering and sale of a particular Tranche of Notes, see "Subscription and Sale".

.

Source: PPL CORP, 10-K, February 17, 2017 The information contained herein may not be copied, adapted or distributed and is not warranted to be accurate, complete or timely. The user assumes all risks for any damages or losses arising from any use of this information, except to the extent such damages or losses cannot be limited or excluded by applicable law. Past financial performance is no guarantee of future results

RISK FACTORS

purchasing Notes, investors assume the risk that any of the Issuers may become insolvent or otherwise be unable to make all payments due in respect of the Notes. There is a wide range of factors which individually or together could result in any of the Issuers becoming unable to make all payments due. It is not possible to identify all such factors or to determine which factors are most likely to occur, as the Issuers may not be aware of all relevant factors and certain factors which they currently deem not to be material may become material as a result of the occurrence of events outside the Issuers' control. The Issuers have identified in this Prospectus a number of factors which could materially adversely affect their businesses and ability to make payments due. In addition, factors which are material for the purpose of assessing the market risks associated with the Notes are described below.

Prospective investors should also read the detailed information set out elsewhere in this Prospectus and reach their own views prior to making any investment decision. Noteholders may lose the value of their entire investment in certain circumstances.

Words and expressions defined in "Terms and Conditions of the Notes" below or elsewhere in this Prospectus have the same meaning in this section.

Factors that may affect each Issuer's ability to fulfil its obligations under the Notes under the Programme

Regulatory Risk

Under current regulation by the Great Britain Office of Gas and Electricity Markets (**Ofgem**), each Issuer's allowed revenue is determined by the distribution price controls set out under the terms of its distribution licence, and has typically been set by Ofgem every five years. However from 1 April 2015, the start of the new distribution price control review (**RIIO-ED1**), the period has been extended to eight years. Each Issuer has agreed the price control with Ofgem that covers the eight-year period from 1 April 2015 to 31 March 2023. Therefore, unless Ofgem reopens the price control, which the Issuers consider unlikely, there is a high degree of certainty as to the level of revenue permitted by regulation until 31 March 2023.

However, there can be no assurance that future price controls will permit the generation of sufficient revenues to enable the Relevant suer to meet its respective payment obligations under the Notes. There can also be no assurance that net operating revenues generated by the Relevant Issuer will be sufficient to meet such payment obligations.

Macroeconomic and geopolitical risk

The "leave" vote in the United Kingdom's recent referendum on its membership of the European Union is likely to have a significant impact on general macro-economic conditions in the United Kingdom. As at the date of this Prospectus, each of the three major credit rating agencies has taken rating actions against the United Kingdom's sovereign credit ratings, with Standard & Poor's downgrading the United Kingdom by two notches from AAA to AA, Fitch imposing a one notch downgrade on the sovereign from AA+ to AA and Moody's changing the outlook in respect of the United Kingdom's existing Aa1 rating from stable to negative. In the immediate aftermath of the result, there were material devaluations in currency, with sterling depreciating to a 31-year low against the U.S. dollar. The performance of global financial markets has also been materially affected, with international equity markets being particularly impacted in the days following the referendum result. While the longer-term impact of the "Brexit" vote on global debt and equity markets, exchange rates

Powered by Morningstar[®] Document ResearchSM

The information contained herein may not be copied, adapted or distributed and is not warranted to be accurate, complete or timely. The user assumes all risks for any damages or losses arising from any use of this information, except to the extent such damages or losses cannot be limited or excluded by annihicable law. Past financial performance is no supranto of future scribe

and on the political and macro-economic climate generally is uncertain, it is likely that there will continue to be a period of volatility pross international financial markets until the precise terms of the United Kingdom's exit from the European Union become clear. As her, no assurance can be given that such matters would not adversely affect the fiscal, monetary and regulatory landscape to which the Group is subject, the ability of the Issuers to satisfy their respective obligations under the Notes and/or the market value and/or the liquidity of the Notes in the secondary market.

Distribution licence

Failure by an Issuer to comply with the terms of its distribution licence may lead to Ofgem making an enforcement order or levying a fine on it. In respect of each Issuer, Ofgem has the power to levy fines of up to 10 per cent. of turnover of that Issuer for any breach of its distribution licence. While the distribution licence of an Issuer may be terminated immediately in exceptional circumstances, such as in the event of insolvency proceedings affecting such Issuer, it otherwise continues indefinitely until revoked following no less than 25 years' written notice.

Retail price index movements and cost-base variations

The annual revenues of each Issuer are adjusted by the published retail price index (**RPI**) in the United Kingdom. There is therefore a risk that each Issuer's cost base may increase at a faster rate than the RPI due to inflation as measured by the RPI being less than the rate of inflation on components of the licensee's cost base, even though Ofgem's price control does allow for some cost increases in excess of RPI. If that were to happen, each Issuer's profitability would be reduced and, if the differential between RPI-linked inflation and experienced operating cost inflation would also be similar. The annual revenue of each Issuer's business, financial position and results of operations. The effects of deflation would also be similar. The annual revenue of each Issuer's profitability would be reduced and, if the differential between RPI-linked degree to any deflationary impact on the component costs of the business. Again if this were to happen each Issuer's profitability would be reduced and, if the differential between RPI-linked deflation and experienced operating cost deflation would also be similar. The annual revenue of each Issuer's profitability would be reduced and, if the differential between RPI-linked deflation and experienced operating cost deflation was sufficiently large, it could adversely affect each Issuer's business, financial position and results and, if the differential between RPI-linked deflation and experienced operating cost deflation was sufficiently large, it could adversely affect each Issuer's business, financial position and results of operating cost deflation was sufficiently large, it could adversely affect each Issuer's business, financial position and results of operations

Change to measure of inflation

) n 8 January 2015, the UK Statistics Authority published a review recommending that the Office for National Statistics adopt the socalled "CPIH" measure of inflation (which, among other things, would include housing costs in its measure of inflation) as its main measure of inflation.

As at 31 March 2016, Ofgem has taken the decision to retain RPI as the inflation index; however if Ofgem decides to use the CPIH measure of inflation in the future, after the expiry of the RIIO-ED1 period, this could have an impact on the Issuers' revenue growth and, ultimately, on their respective businesses, financial positions and results of operations.

Supply Installation Regulations

Failure to comply with current supply installation regulations could lead to prosecution by the Department of Energy and Climate Change. While each Issuer has robust inspection and maintenance programmes in place to mitigate this risk, no assurance can be given that an Issuer will not be subject to such action in the future.

Health and Safety

Powered by Morningstar[®] Document Researchsm

The information contained herein may not be copied, adapted or distributed and is not warranted to be accurate, complete or timely. The user assumes all risks for any damages or losses arising from any use of this information, except to the extent such damages or losses cannot be limited or excluded by applicable law. Past financial performance is no quarantee of future results

Failure to comply with legislation, or a health and safety incident, could lead to prosecution by the Health and Safety Executive (the **SE**). Each Issuer places the highest priority on health and safety, and invests in robust training and auditing of all its employees. Jowever, assurance can be given that an Issuer will not be subject to HSE action in the future.

Ofgem Requirements

Each Issuer's activities are regulated by Ofgem. Failure to operate the network properly could lead to compensation payments or penalties or loss of incentive revenues under incentive arrangements. Failure to invest capital expenditure in line with agreed programmes could also lead to deterioration of the network and clawback of investment deferred if specified outputs are not met. While each Issuer's investment programme is targeted to maintain asset condition and meet the prescribed outputs over an eight-year period and reduce customer interruptions and customer minutes lost over the period, no guarantee can be given that these regulatory requirements will be met.

IT Systems

Each Issuer relies on a number of key IT systems for network operation. Failure to plan and execute suitable contingencies in the event of critical IT system breakdowns could result in poor customer service and/or an inability to operate the network effectively. Each Issuer has robust contingency plans in place to cover such eventualities and regularly tests these plans, but no assurance can be given as to their effectiveness going forward.

Environment

Failure to comply with legislation in the event of an environmental incident could lead to prosecution by the Environment Agency. While each Issuer has robust operating, inspection and maintenance procedures in place to mitigate this risk, ongoing compliance cannot be guaranteed.

Storm Related Supply Interruptions

ailure to manage storm related supply interruptions adequately could lead to negative customer perception, adverse publicity and a potential financial impact on the business. Each Issuer has developed robust operating procedures to manage storm related supply interruptions and has, through independent review, achieved benchmark performance in previous incidents. However, no assurance can be given that satisfactory performance can be delivered in the future.

Pensions

Employees and former employees of the Issuers have pension entitlements from the Central Networks and Western Power Distribution Groups of the Electricity Supply Pension Scheme (the WPD ESPS Schemes, further details of which are set out in "Description of the Issuers: Pensions – WPDE and WPDW and Pensions – WPD South West and WPD South Wales") which are defined benefit pension schemes. Low interest rates, recent declines in financial markets and changes in demographic factors have produced actuarial deficits that have led to increased pension deficits and which required cash contributions in recent years. Any further adverse movements in interest rates, financial markets and demographic factors amongst others may lead to even higher pensions costs, cash contributions and scheme deficits in the future As part of the electricity regulatory framework in the UK, Ofgem currently allows nearly all the costs of new benefit accrual in relation to distribution-related activities for both the WPD ESPS Schemes (which are closed to new members) and the Issuers' defined contribution scheme (the Western Power Pension Scheme or WPPS) to be charged to

rate, complete or timely. The user assu

customers. From 1 April 2015 cash contributions payable in respect of new benefit accrual in the WPD ESPS Schemes and the WPPS along with any cash contributions payable in respect of any incremental deficit arising from benefit accrual after 1 April 2010 will be enchmarked as part of total employment costs and will only be funded to the extent that they are deemed to be efficient¹. In addition, fgem carries out reasonableness reviews of the WPD ESPS Schemes' valuation outcomes and their corresponding deficit repair payment schedules following successive triennial valuations. As a result, if Ofgem deem that certain pension deficit costs have not have been efficiently and/or reasonably incurred, they may further restrict the amount that can be recovered from customers in the future.

Combined Operating Activities of WPDE, WPDW, WPD South West and WPD South Wales

As required by Ofgem in its regulation of distribution network operators (DNOs and each a DNO), WPDE, WPDW, WPD South West and WPD South Wales are separate legal entities, which are subject to financial ring-fencing and which hold separate distribution licences. However, on a management and commercial level WPDE, WPDW, WPD South West and WPD South Wales are operated on a combined basis under the commercial brand "Western Power Distribution". As a result, any event which has an adverse impact on Western Power Distribution may affect the management and delivery of operations for WPDE, WPDW, WPD South West and WPD South Wales.

Procurement Risk

In order to support its core business activities, it is necessary for each of the Issuers to purchase significant quantities of resources and enter into contracts for the supply of other products and services. Although the Issuers routinely enter into long-term contracts to protect their commercial position, significant price rises and/or failure to secure key materials could have a significant adverse effect on the operations and/or financial position of the Issuers. Whilst each Issuer receives protection from inflation through its price controls being linked to the retail price index, it will be exposed or benefit from any changes relative to inflation, either as a result of commodity prices or issues around supply and demand for plant and equipment or with its contractors. To the extent it purchases equipment from overseas, this exposure would also extend to exchange rate fluctuations.

ley management personnel and employees

Each Issuer's business depends upon the efforts and dedication of its senior management team. Competition for highly qualified personnel is intense, and the loss of the services of any of these key personnel without adequate replacement or the inability to attract new qualified personnel could have a material adverse effect on each Issuer's business, financial condition and results of operations.

Each Issuer's future business success depends in part on its ability to continue to recruit, train, motivate and retain employees and on its ability to continue to employ creative employees and consultants. The loss of service of any key personnel, or an inability to attract and retain qualified employees and consultants, could have a material adverse impact on each Issuer's business, financial condition and results of operations.

Each Issuer's workforce is covered by collective bargaining agreements, which impacts its labour costs. The current collective bargaining agreements are renewed on a rolling basis and each Issuer cannot ensure that the collective bargaining agreements will continue without required amendments or that it will reach new agreements with the unions on satisfactory terms if this event occurs. Furthermore, work stoppages, strikes or

Powered by Morningstar[®] Document Researchsm

¹These are the figures available as at the date of this Prospectus.

The information contained herein may not be copied, adapted or distributed and is not warranted to be accurate, complete or timely. The user assumes all risks for any damages or losses arising from any use of this information, except to the extent such damages or losses cannot be limited or excluded by applicable law. Past financial performance is no quarantee of future results

similar industrial actions could adversely impact each Issuer's business, financial position and results of operations.

actors which are material for the purpose of assessing the market risks associated with the Notes

Notes may not be a suitable investment for all investors

Each potential investor in any Note must determine the suitability of that investment in light of its own circumstances. In particular, each potential investor should:

- have sufficient knowledge and experience to make a meaningful evaluation of the Notes, the merits and risks of investing in the (i) Notes and the information contained in this Prospectus or any applicable supplement;
- have access to, and knowledge of, appropriate analytical tools to evaluate, in the context of its particular financial situation, an (ii) investment in the relevant Notes and the impact such investment will have on its overall investment portfolio;
- (iii) have sufficient financial resources and liquidity to bear all of the risks of an investment in the Notes;
- understand thoroughly the terms of the Notes and be familiar with the behaviour of any relevant markets; and (iv)
- (v) be able to evaluate (either alone or with the help of a financial adviser) possible scenarios for economic, interest rate and other factors that may affect its investment and its ability to bear the applicable risks.

Risks related to the structure of the Notes

Early redemption by a Relevant Issuer at its option

A Relevant Issuer may, in the limited circumstances set out in Condition 6 (Redemption, Purchase and Options) and subject to the provisions as to minimum redemption price there set out, redeem the Notes prior to their stated maturity date. This early redemption Gature may limit the market value of the Notes. The market value of the Notes is unlikely to rise substantially above the price at which ey can be redeemed. In addition, depending on prevailing market conditions at the time, an investor receiving the proceeds of an early redemption of the Notes may not be able to reinvest those proceeds in a comparable security at an effective interest rate as high as that of the Notes.

Index Linked Interest Notes and Index Linked Redemption Notes

A Relevant Issuer may issue Notes with principal and/or interest determined by reference to the UK Retail Price Index (RPI). RPI may go down as well as up. Information on the RPI can be found at www.statistics.gov.uk.

Where the amount of interest payable on a Tranche of Notes is subject to adjustment by reference to RPI, a decrease in RPI over the reference period will reduce the amount of interest payable in respect of such Notes. In a deflationary environment, the annual interest received may be lower than the rate of interest specified in the applicable Final Terms.

Source: PPL CORP, 10-K, February 17, 2017

Powered by Morningstar[®] Document ResearchSM

The information contained herein may not be copied, adapted or distributed and is not warranted to be accurate, complete or timely. The user assumes all risks for any damages or losses arising from any use of this information, except to the extent such damages or losses cannot be limited or excluded by applicable law. Past financial performance is no guarantee of future results

Where the amount payable upon redemption of any Tranche of Notes is subject to adjustment by reference to RPI, a decrease in RPI ver the reference period may reduce the amount to be repaid upon redemption of such Notes to less than the nominal amount of such otes, unless the applicable Final Terms specify a minimum redemption amount which is equal to or higher than the nominal amount of such Notes.

The historical experience of RPI should not be viewed as an indication of the future performance of RPI during the term of any Notes. Accordingly, each potential investor should consult its own financial and legal advisers about the risk entailed by an investment in any Notes linked to RPI and the suitability of such Notes in light of its particular circumstances.

There are particular risks associated with an investment in Index Linked Interest Notes and Index Linked Redemption Notes (Indexed Notes). In particular, an investor might receive less interest than expected or no interest in respect of such Notes and may lose some or all of the principal amount invested by it.

Fixed/Floating Rate Notes

Fixed/Floating Rate Notes may bear interest at a rate that the Relevant Issuer may elect to convert from a fixed rate to a floating rate, or from a floating rate to a fixed rate. The Relevant Issuer's ability to convert the interest rate will affect the secondary market in, and the market value of, such Notes since the Relevant Issuer may be expected to convert the rate when it is likely to result in a lower overall cost of borrowing for the Relevant Issuer. If the Relevant Issuer converts from a fixed rate to a floating rate, the spread on the Fixed/Floating Rate Notes may be less favourable than then prevailing spreads on comparable Floating Rate Notes tied to the same reference rate. In addition, the new floating rate at any time may be lower than the rates on other Notes. If the Relevant Issuer converts from a floating rate to a fixed rate, the fixed rate may be lower than then prevailing market rates.

Fixed Rate Notes

Investment in Fixed Rate Notes involves the risk that subsequent changes in market interest rates may adversely affect the value of the Fixed Rate Notes.

otes which are issued at a substantial discount or premium may experience price volatility in response to changes in market interest ates

The market values of securities issued at a substantial discount (such as Zero Coupon Notes) or premium to their nominal amount tend to fluctuate more in relation to general changes in interest rates than do prices for more conventional interest-bearing securities. Generally, the longer the remaining term of such securities, the greater the price volatility as compared to more conventional interestbearing securities with comparable maturities.

The conditions of the Notes contain provisions which may permit their modification without the consent of all investors and confer significant discretions on the Trustee which may be exercised without the consent of the Noteholders and without regard to the individual interests of particular Noteholders.

The Terms and Conditions of the Notes contain provisions for calling meetings of Noteholders to consider matters affecting their interests generally. These provisions permit defined majorities to bind all Noteholders including Noteholders who did not attend and vote at the relevant meeting and Noteholders who voted in a manner contrary to the majority.

Powered by Morningstar® Document Research

The information contained herein may not be copied, adapted or distributed and is not warranted to be accurate, complete or timely. The user assumes all risks for any damages or losses arising from any use of this information, except to the extent such damages or losses cannot be limited or excluded by applicable law. Past financial performance is no outrantee of future results.

The Terms and Conditions of the Notes also provide that the Note Trustee may, without the consent of Noteholders and without regard the interests of particular Noteholders, agree to (i) any modification, waiver or authorisation of any breach, or proposed breach, of iy of the provisions of the Notes or the Trust Deed or (ii) determine without the consent of the Noteholders that any Event of Default (as defined in the Trust Deed) shall not be treated as such or (iii) the substitution of another company as principal debtor under the Notes in place of the Relevant Issuer, in the circumstances described in Condition 13 (Meetings of Noteholders, Modification, Waiver and Substitution) (provided that, in each case, it is not, in the opinion of the Note Trustee, materially prejudicial to the interests of the Noteholders).

The value of the Notes could be adversely affected by a change in English law or administrative practice

The Terms and Conditions of the Notes are based on English law in effect as at the date of this Prospectus. No assurance can be given as to the impact of any possible judicial decision or change to English law or administrative practice after the date of this Prospectus and any such change could materially adversely impact the value of any Notes affected by it.

Minimum Denominations

In relation to any issue of Notes which have denominations consisting of a minimum specified denomination plus one or more higher integral multiples of another smaller amount, it is possible that such Notes may be traded in amounts in excess of the minimum specified denomination that are not integral multiples of such minimum specified denomination. In such a case a holder who, as a result of trading such amounts, holds an amount which is less than the minimum specified denomination in his account with the relevant clearing system would not be able to sell such holding without first purchasing a principal amount of Notes at or in excess of the minimum specified denomination such that its holding amounts to a specified denomination. Further, a holder who, as a result of trading such amounts, holds an amount which is less than the minimum specified denomination in his account with the relevant clearing system at the relevant time may not receive a definitive Note in respect of such holding (should definitive Notes be printed) and would need to purchase a principal amount of Notes at or in excess of minimum specified denominations such that its holding amounts to a specified denomination.

I such Notes in definitive form are issued, holders should be aware that definitive Notes which have a denomination that is not an tegral multiple of the minimum specified denomination may be illiquid and difficult to trade.

Eligibility of the Notes for Eurosystem Monetary Policy

Those Notes issued in NGN form or to be held under the NSS are intended to be held in a manner which will allow Eurosystem eligibility. This means that such Notes are upon issue deposited with one of the international central securities depositories as common safekeeper and does not necessarily mean that such Notes will be recognised as eligible collateral for Eurosystem monetary policy and intra-day credit operations by the Eurosystem (Eurosystem Eligible Collateral) either upon issue, or at any or all times during their life. Such recognition will depend upon satisfaction of the Eurosystem eligibility criteria and other obligations (including the provision of further information) as specified by the ECB from time to time. The Issuers do not give any representation, warranty, confirmation or guarantee to any investor in the Notes that the Notes will, either upon issue, or at any or all times during their life, satisfy all or any requirements for Eurosystem eligibility and be recognised as Eurosystem Eligible Collateral. Any potential investor in the Notes should make their own conclusions and seek their own advice with respect to whether or not the Notes constitute Eurosystem Eligible Collateral.

Risks applicable to certain types of Exempt Notes

here are particular risks associated with an investment in certain types of Exempt Notes, such as Index Linked Notes. In particular, an investor might receive less interest than expected or no interest in respect of such Notes and may lose some or all of the principal amount invested by it.

The Relevant Issuer may issue Notes with principal or interest determined by reference to an index or formula, to changes in the prices of securities or commodities, to movements in currency exchange rates or other factors (each, a **Relevant Factor**). In addition, the Relevant Issuer may issue Notes with principal or interest payable in one or more currencies which may be different from the currency in which the Notes are denominated. Potential investors should be aware that:

- a) the market price of such Notes may be volatile;
- b) they may receive no interest;
- c) payment of principal or interest may occur at a different time or in a different currency than expected;
- d) they may lose all or a substantial portion of their principal;
- e) a Relevant Factor may be subject to significant fluctuations that may not correlate with changes in interest rates, currencies or other indices;
- f) if a Relevant Factor is applied to Notes in conjunction with a multiplier greater than one or contains some other leverage factor, the effect of changes in the Relevant Factor on principal or interest payable likely will be magnified; and
- g) the timing of changes in a Relevant Factor may affect the actual yield to investors, even if the average level is consistent with their expectations. In general, the earlier the change in the Relevant Factor, the greater the effect on yield.

The historical experience of an index or other Relevant Factor should not be viewed as an indication of the future performance of such delevant Factor during the term of any Notes. Accordingly, each potential investor should consult its own financial and legal advisers about the risk entailed by an investment in any Notes linked to a Relevant Factor and the suitability of such Notes in light of its particular circumstances.

Notes which are issued with variable interest rates or which are structured to include a multiplier or other leverage factor are likely to have more volatile market values than more standard securities.

Notes with variable interest rates can be volatile investments. If they are structured to include multipliers or other leverage factors, or caps or floors, or any combination of those features or other similar related features, their market values may be even more volatile than those for securities that do not include those features.

Inverse Floating Rate Notes will have more volatile market values than conventional Floating Rate Notes.

Inverse Floating Rate Notes have an interest rate equal to a fixed rate minus a rate based upon a reference rate such as LIBOR. The market values of those Notes typically are more volatile than market values of other conventional floating rate debt securities based on the same reference rate (and with otherwise comparable terms). Inverse Floating Rate Notes are more volatile because an increase in the reference rate not only decreases

Source: PPL CORP, 10-K, February 17, 2017

Powered by Morningstar[®] Document Researchsm

The information contained herein may not be copied, adapted or distributed and is not warranted to be accurate, complete or timely. The user assumes all risks for any damages or losses arising from any use of this information, except to the extent such damages or losses cannot be limited or excluded by applicable law. Past financial performance is no outrante of future results

the interest rate of the Notes, but may also reflect an increase in prevailing interest rates, which further adversely affects the market value of these Notes.

Risks related to the market generally

Set out below is a brief description of certain material market risks, including liquidity risk, exchange rate risk, interest rate risk and credit risk:

An active secondary market in respect of the Notes may never be established or may be illiquid and this would adversely affect the value at which an investor could sell his Notes

The Notes may have no established trading market when issued, and one may never develop. If a market does develop, it may not be liquid. Therefore, investors may not be able to sell their Notes easily or at prices that will provide them with a yield comparable to similar investments that have a developed secondary market. Although application has been made for the Notes to be admitted to listing on the Official List and to trading on the regulated market, there is no assurance that such application will be accepted or that an active trading market will develop. Illiquidity may have a severely adverse effect on the market value of Notes.

If an investor holds Notes which are not denominated in the investor's home currency, he will be exposed to movements in exchange rates adversely affecting the value of his holding. In addition, the imposition of exchange controls in relation to any Notes could result in an investor not receiving payments on those Notes.

The Relevant Issuer will pay principal and interest on the Notes in the Specified Currency. This presents certain risks relating to currency conversions if an investor's financial activities are denominated principally in a currency or currency unit (the **Investor's Currency**) other than the Specified Currency. These include the risk that exchange rates may significantly change (including changes due to devaluation of the Specified Currency or revaluation of the Investor's Currency) and the risk that authorities with jurisdiction over the Investor's Currency may impose or modify exchange controls. An appreciation in the value of the Investor's Currency relative to the Specified Currency would decrease (1) the Investor's Currency-equivalent yield on the Notes, (2) the Investor's Currency-equivalent value of the principal payable on the Notes and (3) the Investor's Currency-equivalent market value of the Notes.

Government and monetary authorities may impose (as some have done in the past) exchange controls that could adversely affect an applicable exchange rate or the ability of the Relevant Issuer to make payments in respect of the Notes. As a result, investors may receive less interest or principal than expected, or no interest or principal.

Credit ratings assigned to the Notes may not reflect all the risks associated with an investment in those Notes

The ratings assigned to the Notes may not reflect the potential impact of all risks that may affect the value of the Notes. A credit rating is not a recommendation to buy, sell or hold securities and may be revised, suspended or withdrawn by the rating agency at any time. Any adverse change in an applicable credit rating could affect the trading price for the Notes.

In general, European regulated investors are restricted under the CRA Regulation from using credit ratings for regulatory purposes, unless such ratings are issued by a credit rating agency established in the EU and registered under the CRA Regulation (and such registration has not been withdrawn or suspended, subject to transitional provisions that apply in certain circumstances). Such general restriction will also apply in the case of credit ratings issued by non-EU credit rating agencies, unless the relevant credit ratings are endorsed by an

The information contained herein may not be copied, adapted or distributed and is not warranted to be accurate, complete or timely. The user assumes all risks for any damages or losses arising from any use of this information, except to the extent such damages or losses cannot be limited or excluded by applicable law. Past financial performance is no quarantee of future results

EU-registered credit rating agency or the relevant non-EU rating agency is certified in accordance with the CRA Regulation (and such ndorsement action or certification, as the case may be, has not been withdrawn or suspended, subject to transitional provisions that pply in certain circumstances). The list of registered and certified rating agencies published by the European Securities and Markets Authority (ESMA) on its website in accordance with the CRA Regulation is not conclusive evidence of the status of the relevant rating agency included in such list, as there may be delays between certain supervisory measures being taken against a relevant rating agency and the publication of the updated ESMA list. Certain information with respect to the credit rating agencies and ratings is set out on the cover of this Prospectus.

As the Global Notes (or Global Certificates, as applicable) are held by or on behalf of Euroclear and Clearstream, Luxembourg, investors will have to rely on their procedures for transfer, payment and communication with the Relevant Issuer

The Notes will be represented by the Global Notes (or Global Certificates, as applicable) and, except in certain limited circumstances described in the permanent Global Note, investors will not be entitled to receive definitive Notes. The Global Notes (or Global Certificates, as applicable) will be delivered to a common safekeeper for Euroclear and Clearstream, Luxembourg. Euroclear and Clearstream, Luxembourg will maintain records of the beneficial interests in the Global Notes (or Global Certificates, as applicable). While the Notes are represented by the Global Notes (or Global Certificates, as applicable), investors will be able to trade their beneficial interests only through Euroclear and Clearstream, Luxembourg.

The Relevant Issuer will discharge its payment obligations under the Notes by making payments to the common safekeeper for Euroclear and Clearstream, Luxembourg for distribution to their account holders. A holder of a beneficial interest in a Global Note (or Global Certificate, as applicable) must rely on the procedures of Euroclear and Clearstream, Luxembourg to receive payments under the Notes. The Relevant Issuer has no responsibility or liability for the records relating to, or payments made in respect of, beneficial interests in the Global Notes (or Global Certificates, as applicable).

Holders of beneficial interests in the Global Notes (or Global Certificates, as applicable) will not have a direct right to vote in respect of the Notes. Instead, such holders will be permitted to act only to the extent that they are enabled by Euroclear and Clearstream, Luxembourg to appoint appropriate proxies.

The information contained herein may not be copied, ad except to the extent such damages or losses cannot be li ndapted or distributed and is not warranted to be accurate, complete or timely. The user assumes all risks for any damages or losses arising from any use of this information, limited or excluded by applicable law. Past financial performance is no guarantee of future results.

SUPPLEMENTARY PROSPECTUSES

bllowing the publication of this Prospectus, a supplementary prospectus may be prepared by the Issuers and approved by the UK Listing Authority, which will comprise a supplementary prospectus in accordance with section 87G of the FSMA. Statements contained in any such supplementary prospectus (or contained in any document incorporated by reference therein) shall, to the extent applicable (whether expressly, by implication or otherwise), be deemed to modify or supersede statements contained in this Prospectus. Any statement so modified or superseded shall not, except as so modified or superseded, constitute a part of this Prospectus.

The Issuers will, in the event of any significant new factor, material mistake or inaccuracy relating to information included in this Prospectus which is capable of affecting the assessment of any Notes, prepare a supplementary prospectus or publish a new Prospectus for use in connection with any subsequent issue of Notes.

The information contained herein may not be copied, adapted or distributed and is not warranted to be accurate, complete or timely. The user assumes all risks for any damages or losses arising from any use of this information, except to the extent such damages or losses cannot be limited or excluded by applicable law. Past financial performance is no guarantee of future results.

DOCUMENTS INCORPORATED BY REFERENCE

he following documents which have previously been published or are published simultaneously with this Prospectus and have been filed with the FCA shall be incorporated in, and form part of, this Prospectus:

- The independent auditors annual report and financial statements set out in the annual report and financial statements of WPDE (a) for the year ended 31 March 2015 (the WPDE 2015 Annual Report). For the avoidance of doubt, the statement contained on the cover page of the WPDE 2015 Annual Report may be disregarded as irrelevant for the purposes of investors and the WPDE 2015 Annual Report may be read in isolation with regard to the financial position of WPDE;
- The directors' report, the independent auditors annual report and financial statements set out at pages 23 to 34 of the annual (b) report and financial statements of WPDE for the year ended 31 March 2016 (the WPDE 2016 Annual Report). For the avoidance of doubt, the statement contained on the cover page of the WPDE 2016 Annual Report may be disregarded as irrelevant for the purposes of investors and the WPDE 2016 Annual Report may be read in isolation with regard to the financial position of WPDE;
- The independent auditors annual report and financial statements set out in the annual report and financial statements of WPDW (c) for the year ended 31 March 2015 (the WPDW 2015 Annual Report). For the avoidance of doubt, the statement contained on the cover page of the WPDW 2015 Annual Report may be disregarded as irrelevant for the purposes of investors and the WPDW 2015 Annual Report may be read in isolation with regard to the financial position of WPDW;
- (d) The directors' report, the independent auditors annual report and financial statements set out at pages 24 to 35 of the annual report and financial statements of WPDW for the year ended 31 March 2016 (the WPDW 2016 Annual Report). For the avoidance of doubt, the statement contained on the cover page of the WPDW 2016 Annual Report may be disregarded as irrelevant for the purposes of investors and the WPDW 2016 Annual Report may be read in isolation with regard to the financial position of WPDW;
- The independent auditors annual report and financial statements set out in the annual report and financial statements of WPD (?) South West for the year ended 31 March 2015 (the WPD South West 2015 Annual Report). For the avoidance of doubt, the statement contained on the cover page of the WPD South West 2015 Annual Report may be disregarded as irrelevant for the purposes of investors and the WPD South West 2015 Annual Report may be read in isolation with regard to the financial position of WPD South West;
- (f) The directors' report, the independent auditors annual report and financial statements set out at pages 23 to 34 of the annual report and financial statements of WPD South West for the year ended 31 March 2016 (the WPD South West 2016 Annual Report). For the avoidance of doubt, the statement contained on the cover page of the WPD South West 2016 Annual Report may be disregarded as irrelevant for the purposes of investors and the WPD South West 2016 Annual Report may be read in isolation with regard to the financial position of WPD South West;
- The independent auditors annual report and financial statements set out in the annual report and financial statements of WPD (g) South Wales for the year ended 31 March 2015 (the WPD South Wales 2015 Annual Report). For the avoidance of doubt, the statement contained on the cover page of the WPD South Wales 2015 Annual Report may be disregarded as irrelevant for the purposes of investors and

Source: PPL CORP, 10-K, February 17, 2017

Powered by Morningstar[®] Document Research[™]

The information contained herein may not be copied, adapted or distributed and is not warranted to be accurate, complete or timely. The user assumes all risks for any damages or losses arising from any use of this information, except to the extent such damages or losses cannot be limited or excluded by applicable law. Past financial performance is no outrantee of future results

the WPD South Wales 2015 Annual Report may be read in isolation with regard to the financial position of WPD South Wales;

- The directors' report, the independent auditors annual report and financial statements set out at pages 23 to 34 of the annual J) report and financial statements of WPD South Wales for the year ended 31 March 2016 (the WPD South Wales 2016 Annual Report). For the avoidance of doubt, the statement contained on the cover page of the WPD South Wales 2016 Annual Report may be disregarded as irrelevant for the purposes of investors and the WPD South Wales 2016 Annual Report may be read in isolation with regard to the financial position of WPD South Wales;
- The Terms and Conditions set out on pages 39 to 73 of the prospectus dated 27 April 2011 and issued by WPDE and WPDW; (i)
- The Terms and Conditions set out on pages 52 to 86 of the prospectus dated 10 September 2013 and issued by WPDE, WPDW, (i) WPD Southwest and WPD South Wales; and
- The Terms and Conditions set out on pages 49 to 83 of the prospectus dated 14 April 2015 and issued by WPDE, WPDW, WPD (k) Southwest and WPD South Wales.

If the documents which are incorporated by reference themselves incorporate any information or other documents therein, either expressly or implicitly, such information or other documents will not form part of this Prospectus for the purposes of the Prospectus Directive except where such information or other documents are specifically incorporated by reference.

Copies of the documents incorporated by reference in this Prospectus may be viewed electronically and free of charge at www.westernpower.co.uk and will be available for viewing on the website of the Regulatory News Service operated by the London Stock Exchange at http://www.londonstockexchange.com/exchange/news/market-news/market-news-home.html.

Any non-incorporated parts of a document referred to herein are either deemed not relevant for an investor or are otherwise covered elsewhere in this Prospectus.

The information contained herein may not be copied, adapted or distributed and is not warranted to be accurate, complete or timely. The user assumes all risks for any damages or losses arising from any use of this information, except to the extent such damages or losses cannot be limited or excluded by applicable law. Past financial performance is no guarantee of future results.

PRESENTATION OF FINANCIAL INFORMATION

he financial information relating to the Issuers, as incorporated by reference into this Prospectus in respect of the financial year ended 31 March 2015 and the financial year ended 31 March 2016, has been prepared in accordance with accounting principles generally accepted in the United Kingdom and the International Financial Reporting Standards (IFRS) adopted by the EU.

The information contained herein may not be copied, adapted or distributed and is not warranted to be accurate, complete or timely. The user assumes all risks for any damages or losses arising from any use of this information, except to the extent such damages or losses cannot be limited or excluded by applicable law. Past financial performance is no guarantee of future results.

FORM OF THE NOTES

Issue of Notes

If the Global Notes or the Global Certificates are stated in the applicable Final Terms to be issued in NGN form or to be held under the NSS respectively (as the case may be), the Global Notes or the Global Certificates will be delivered on or prior to the original issue date of the Tranche to a Common Safekeeper. Depositing the Global Notes or the Global Certificates with the Common Safekeeper does not necessarily mean that the Notes will be recognised as eligible collateral for Eurosystem monetary policy and intra-day credit operations by the Eurosystem either upon issue, or at any or all times during their life. Such recognition will depend upon satisfaction of the Eurosystem eligibility criteria.

Global Notes which are issued in CGN form and Global Certificates which are not held under the NSS may be delivered on or prior to the original issue date of the Tranche to a Common Depositary.

If the Global Note is a CGN, upon the initial deposit of a Global Note with a Common Depository or if the Global Certificate is not held under the NSS, registration of Registered Notes in the name of any nominee for Euroclear and Clearstream, Luxembourg and delivery of the relative Global Certificate to the Common Depositary, Euroclear or Clearstream, Luxembourg will credit each subscriber with a nominal amount of Notes equal to the nominal amount thereof for which it has subscribed and paid. If the Global Note is a NGN, the nominal amount of the Notes shall be the aggregate amount from time to time entered in the records of Euroclear or Clearstream, Luxembourg. The records of such clearing system shall be conclusive evidence of the nominal amount of Notes represented by the Global Note and a statement issued by such clearing system at any time shall be conclusive evidence of the records of the relevant clearing system at that time.

Notes that are initially deposited with the Common Depositary may also be credited to the accounts of subscribers with (if indicated in the relevant Final Terms) other clearing systems through direct or indirect accounts with Euroclear and Clearstream, Luxembourg held by such other clearing systems. Conversely, Notes that are initially deposited with any other clearing system may similarly be credited to the accounts of subscribers with Euroclear, Clearstream, Luxembourg or other clearing systems.

Relationship of accountholders with Clearing Systems

Each of the persons shown in the records of Euroclear, Clearstream, Luxembourg or any other permitted clearing system (Alternative Clearing System) as the holder of a Note represented by a Global Note or a Global Certificate must look solely to Euroclear, Clearstream, Luxembourg or any such Alternative Clearing System (as the case may be) for his share of each payment made by the Relevant Issuer to the bearer of such Global Note or the holder of the underlying Registered Notes, as the case may be, and in relation to all other rights arising under the Global Notes or Global Certificates, subject to and in accordance with the respective rules and procedures of Euroclear, Clearstream, Luxembourg, or such Alternative Clearing System (as the case may be). Such persons shall have no claim directly against the Relevant Issuer in respect of payments due on the Notes for so long as the Notes are represented by such Global Note or Global Certificate and such obligations of the Issuer will be discharged by payment to the bearer of such Global Note or the holder of the underlying Registered Notes, as the case may be, in respect of each amount so paid.

3 Exchange

The information contained herein may not be copied, adapted or distributed and is not warranted to be accurate, complete or timely. The user assumes all risks for any damages or losses arising from any use of this information, except to the extent such damages or losses cannot be limited or excluded by applicable law. Past financial performance is no quarantee of future results.

3.1 Temporary Global Notes

Whilst any Note is represented by a temporary Global Note, payments of principal, interest (if any) and any other amount payable in respect of the Notes due prior to the Exchange Date (as defined below) will be made (against presentation of the temporary Global Note if the temporary Global Note is not intended to be issued in NGN form) only to the extent that certification (in a form to be provided) to the effect that the beneficial owners of interests in such Note are not U.S. persons or persons who have purchased for resale to any U.S. person, as required by U.S. Treasury regulations, has been received by Euroclear and/or Clearstream, Luxembourg and Euroclear and/or Clearstream, Luxembourg, as applicable, has given a like certification (based on the certifications it has received) to the Agent (Certification).

In respect of each Tranche initially represented by a temporary Global Note, on and after the date (the Exchange Date) which is 40 days after such temporary Global Note is issued, interests in such temporary Global Note will be exchangeable (free of charge) upon a request as described therein for either (i) interests in a permanent Global Note of the same Series or (ii) definitive Notes of the same Series with, where applicable, interest coupons and talons attached (as indicated in the applicable Final Terms) and subject, in the case of definitive Notes, to such notice period as is specified in the applicable Final Terms), in each case against certification of beneficial ownership as described above unless such certification has already been given, provided that purchasers in the United States and certain U.S. persons will not be able to receive definitive Notes. The holder of a temporary Global Note will not be entitled to collect any payment of interest, principal or other amount due on or after the Exchange Date unless, upon due certification, exchange of the temporary Global Note for an interest in a permanent Global Note or for definitive Notes is improperly withheld or refused.

3.2 Permanent Global Notes

Each permanent Global Note will be exchangeable, free of charge to the holder, on or after its Exchange Date in whole but not in part for Definitive Notes if the permanent Global Note is held on behalf of Euroclear or Clearstream, Luxembourg or an alternative clearing system and any such clearing system is closed for business for a continuous period of 14 days (other than by reason of holidays, statutory or otherwise) or announces an intention permanently to cease business or in fact does so.

.3 Exchange for Definitive Notes

In the event that a Global Note is exchanged for Definitive Notes, such Definitive Notes shall be issued in Specified Denomination(s) only. A Noteholder who holds a principal amount of less than the minimum Specified Denomination will not receive a Definitive Note in respect of such holding and would need to purchase a principal amount of Notes such that it holds an amount equal to one or more Specified Denominations. If temporary Global Notes are exchangeable for Definitive Notes upon notice, then such Definitive Notes may only be issued to be held in clearing systems if in denominations equal to $\pounds100,000$ (or equal to $\pounds100,000$, \$200,000, as applicable) and integral multiples thereof.

3.4 Global Certificates

If the Final Terms state that the Notes are to be represented by a Global Certificate on issue, the following will apply in respect of transfers of Notes held in Euroclear or Clearstream, Luxembourg. These provisions will not prevent the trading of interests in the Notes within a clearing system whilst

Powered by Morningstar[®] Document Researchsm

The information contained herein may not be copied, adapted or distributed and is not warranted to be accurate, complete or timely. The user assumes all risks for any damages or losses arising from any use of this information, except to the extent such damages or losses cannot be limited or excluded by applicable law. Past financial performance is no quarantee of future results

they are held on behalf of such clearing system, but will limit the circumstances in which the Notes may be withdrawn from the relevant clearing system.

Transfers of the holding of Notes represented by any Global Certificate pursuant to Condition 2(b) (*Transfer of Registered Notes*) may only be made in part:

- (i) if the relevant clearing system is closed for business for a continuous period of 14 days (other than by reason of holidays, statutory or otherwise) or announces an intention permanently to cease business or does in fact do so; or
- (ii) if principal in respect of any Notes is not paid when due; or
- (iii) with the consent of the Relevant Issuer,

provided that, in the case of the first transfer of part of a holding pursuant to paragraph 3.4(i) or 3.4(ii) above, the registered holder has given the Registrar not less than 30 days' notice at its specified office of the registered holder's intention to effect such transfer.

3.5 Delivery of Notes

If the Global Note is a CGN, on or after any due date for exchange, the holder of a Global Note may surrender such Global Note or, in the case of a partial exchange, present it for endorsement to or to the order of the Issuing and Paying Agent. In exchange for any Global Note, or the part thereof to be exchanged, the Relevant Issuer will (i) in the case of a temporary Global Note exchangeable for a permanent Global Note, deliver, or procure the delivery of, a permanent Global Note in an aggregate nominal amount equal to that of the whole or that part of a temporary Global Note to reflect such exchange or (ii) in the case of a Global Note exchange, endorse, or procure the endorsement of, a permanent Global Note to reflect such exchange or (ii) in the case of a Global Note exchange be for Definitive Notes, deliver, or procure the delivery of, an equal aggregate nominal amount of duly executed and authenticated Definitive Notes or if the Global Note is a NGN, the Relevant Issuer will procure that details of such exchange be entered *pro rata* in the records of the relevant clearing system. In this Prospectus, **Definitive Notes** means, in relation to any Global Note, the definitive Bearer Notes for which such Global Note may be exchanged (if appropriate, having attached to them all Coupons in respect of interest that have not already been paid on the Global Note and a Talon). Definitive Notes will be security printed in accordance with any applicable legal and stock exchange requirements in or substantially in the form set out in the Schedules to the Trust Deed. On exchange in full of each permanent Global Note, the relevant Definitive Notes.

4 Amendment to Conditions

The temporary Global Notes, permanent Global Notes and Global Certificates contain provisions that apply to the Notes that they represent, some of which modify the effect of the terms and conditions of the Notes set out in this Prospectus. The following is a summary of certain of those provisions:

4.1 Payment

.

No payment falling due after the Exchange Date will be made on any Global Note unless exchange for an interest in a permanent Global Note or for Definitive Notes is improperly withheld or refused

Source: PPL CORP, 10-K, February 17, 2017

Powered by Morningstar[®] Document Researchsm

The information contained herein may not be copied, adapted or distributed and is not warranted to be accurate, complete or timely. The user assumes all risks for any damages or losses arising from any use of this information, except to the extent such damages or losses cannot be limited or excluded by applicable law. Past financial performance is no nuarantee of future results

by or on behalf of the Issuer. Payments on any temporary Global Note issued in compliance with the D Rules before the Exchange Date will only be made in relation to such nominal amount of the temporary Global Note with respect to which there has been Certification dated no earlier than such due date for payment.

All payments in respect of Notes represented by a Global Note in CGN form will be made against presentation for endorsement and, if no further payment falls to be made in respect of the Notes, surrender of that Global Note to or to the order of the Issuing and Paying Agent or such other Paying Agent provided for in the Conditions. If the Global Note is in CGN form, a record of each payment so made will be endorsed on each Global Note, which endorsement will be *prima facie* evidence that such payment has been made in respect of the Notes. Condition 9(e)(vii) (*Appointment of Agents*) and Condition 10(e) (*Payment by another Paying Agent*) will apply to the Definitive Notes only.

If the Global Note is in NGN form, the Issuer shall procure that details of each such payment shall be entered pro rata in the records of the relevant clearing system and, in the case of payments of principal, the nominal amount of the Notes recorded in the records of the relevant clearing system and represented by the Global Note or the Global Certificate will be reduced accordingly. Payments under a Global Note in NGN form will be made to its holder. Each payment so made will discharge the Issuer's obligations in respect thereof. For the purpose of any payments made in respect of a Global Note, "in the relevant place of presentation" shall be disregarded in the definition of "business day" set out in Condition 9(h) (*Non-Business Days*).

All payments in respect of Notes represented by a Global Certificate will be made against presentation for endorsement and, if no further payment falls to be made in respect of the Notes, surrender of that Global Certificate. Such payments will be made to, or to the order of, the person whose name is entered on the Register at the close of business on the Clearing System Business Day immediately prior to the date for payment, where Clearing System Business Day means Monday to Friday inclusive except 25 December and 1 January.

4.2 Prescription

Claims against the Issuer in respect of Notes that are represented by a permanent Global Note will become void unless it is presented for payment within a period of 10 years (in the case of principal) and five years (in the case of interest) from the appropriate Relevant Date.

4.3 Meetings

The holder of a Global Note or of the Notes represented by a Global Certificate or single Certificate shall (so long as at least the required proportion of the aggregate principal amount of the outstanding Notes is represented by such holder) be treated as being two voters for the purposes of forming a quorum. The holder of a Global Note or of the Notes represented by a Global Certificate shall be treated as being entitled to one vote in respect of each integral currency unit of the Specified Currency of the Notes.

4.4 Cancellation

On cancellation of any Note represented by a permanent Global Note (other than upon its redemption), the Issuer shall procure that details of such cancellation shall be entered pro rata in the records of the relevant clearing systems and, upon any such entry being made, the nominal amount of the Notes

Powered by Morningstar[®] Document Research[™]

The information contained herein may not be copied, adapted or distributed and is not warranted to be accurate, complete or timely. The user assumes all risks for any damages or losses arising from any use of this information, except to the extent such damages or losses cannot be limited or excluded by applicable law. Past financial performance is no quarantee of future couldred of the sterior of the sterior

recorded in the records of the relevant clearing systems and represented by this permanent Global Note shall be reduced by the aggregate nominal amount of the Notes so cancelled.

4.5 Purchase

Notes represented by a permanent Global Note may only be purchased by the Issuer if they are purchased together with the right to receive all future payments of interest thereon.

4.6 Issuer's Option

Any option of the Issuer provided for in the Conditions of any Notes shall, while such Notes are represented by a permanent Global Note or a Global Certificate, be exercised by the Issuer giving notice to the Issuing and Paying Agent, the Noteholders and the relevant clearing systems (or procuring that such notice is given on its behalf) within the time limits set out in and containing the information required by the Conditions, except that the notice shall not be required to contain the serial numbers of Notes drawn in the case of a partial exercise of an option and accordingly no drawing of Notes shall be required. In the case of a partial exercise of an option drawing system in respect of the Notes will be governed by the standard procedures of Euroclear and/or Clearstream, Luxembourg and shall be reflected in the records of Euroclear and/or Clearstream, Luxembourg and shall be recorded in the records of the relevant clearing systems and represented by the permanent Global Note or Global Certificate shall be reduced accordingly.

4.7 Noteholder's Option

Any option of the Noteholders provided for in the Conditions of any Notes may, while such Notes are represented by a permanent Global Note or a Global Certificate, be exercised by the holder of such permanent Global Note or Global Certificate by giving notice to the Issuing and Paying Agent within the time limits relating to the deposit of Notes with a Paying Agent set out in the Conditions substantially in the form of the notice available from any Paying Agent, except that the notice shall not be required to contain the certificate numbers of the Notes in respect of which the option has been exercised. Following the exercise of any such option, the Issuer shall procure that the nominal amount of the Notes recorded in the records of the relevant clearing systems and represented by the permanent Global Note or Global Certificate shall be reduced by the aggregate nominal amount stated in the relevant exercise notice.

4.8 Trustee's Powers

So long as any Note is held by or on behalf of Euroclear or Clearstream, Luxembourg, in considering the interests of Noteholders the Note Trustee may consider the interests (either individual or by category) of its accountholders or participants with entitlements to any such Note as if such accountholders or participants were the holder(s) thereof.

4.9 Notices

Notices required to be given in respect of the Notes represented by a Global Note (or Global Certificate, as applicable) may be given by their being delivered (so long as such Global Note or Global Certificate is held on behalf of Euroclear and/or Clearstream, Luxembourg and/or an alternative clearing system)

The information contained herein may not be copied, adapted or distributed and is not warranted to be accurate, complete or timely. The user assumes all risks for any damages or losses arising from any use of this information, except to the extent such damages or losses cannot be limited or excluded by abblicable law. Past financial performance is no quarantee of future results

to Euroclear, Clearstream, Luxembourg and/or such alternative clearing system, as the case may be, or otherwise to the holder of the Global Note (or Global Certificate, as applicable), rather than by publication as required by the Conditions.

Powered by Morningstar[®] Document ResearchSM

The information contained herein may not be copied, adapted or distributed and is not warranted to be accurate, complete or timely. The user assumes all risks for any damages or losses arising from any use of this information, except to the extent such damages or losses cannot be limited or avalled by applicable law. Best financial netformation is not marranted to be accurate, complete or timely. The user assumes all risks for any damages or losses arising from any use of this information,

FORM OF FINAL TERMS

[Western Power Distribution (East Midlands) plc]/[Western Power Distribution (South Wales) plc]/ [Western Power Distribution (South West) plc]/ [Western Power Distribution (West Midlands) plc]

Issue of [Aggregate Nominal Amount of Tranche] [Title of Notes]

under the £3,000,000.000 Euro Medium Term Note Programme

Part A **Contractual Terms**

[Terms used herein shall be deemed to be defined as such for the purposes of the Conditions set forth in the Prospectus dated 9 September 2016 [and the supplement[s] dated [•][and [•]], which [together] constitute[s] a base prospectus (the Prospectus)] for the purposes of the Prospectus Directive (Directive 2003/71/EC), as amended (the Prospectus Directive). This document constitutes the Final Terms of the Notes described herein for the purposes of Article 5.4 of the Prospectus Directive and must be read in conjunction with such Prospectus [as so supplemented]. Full information on the Issuer and the offer of the Notes is only available on the basis of the combination of these Final Terms and the Prospectus [as so supplemented]. The Prospectus [and the supplemental Prospectus] [is] [are] available for viewing [at www.westernpower.co.uk] [and] during normal business hours at Avonbank, Feeder Road, Bristol BS2 0TB [and copies may be obtained from Avonbank, Feeder Road, Bristol BS2 0TB]. The Prospectus and (in the case of Notes listed and admitted to trading on the regulated market of the London Stock Exchange) the applicable Final Terms will also be published on the website of the London Stock Exchange: www.londonstockexchange.com/exchange/news/market-news/market-news-home.html.]

"Terms used herein shall be deemed to be defined as such for the purposes of the Conditions (the Conditions) set forth in the prospectus ated [•], which is incorporated by reference into the Prospectus dated 9 September 2016. This document constitutes the Final Terms of the Notes described herein for the purposes of Article 5.4 of the Prospectus Directive (Directive 2003/71/BC), as amended (the Prospectus Directive) and must be read in conjunction with the Prospectus dated 9 September 2016 [and the supplement[s] dated [•][and [•]], which [together] constitute[s] a base prospectus for the purposes of the Prospectus Directive, including the Conditions incorporated by reference in the Prospectus. The Prospectuses [and the supplement[s]] are available for viewing [at [website of relevant Issuer]] [and] during normal business hours at Avonbank, Feeder Road, Bristol BS2 0TB [and copies may be obtained from Avonbank, Feeder Road, Bristol BS2 0TB. The Prospectus and (in the case of Notes listed and admitted to trading on the regulated market of the London Stock Exchange) the applicable Final Terms will also be published on the website of the London Stock Exchange: www.londonstockexchange.com/exchange/news/market-news/market-news-home.html.]

1 Issuer:	[Western Power Distribution (East Midlands) plc/ Western Power Distribution (West Midlands) plc/Western Power Distribution (South West) plc/Western Power Distribution (South Wales) plc]
2 (i) Series Number:	[•]

)ate]

Powered by Morningstar ⁸ Document Research^{5M}

The information contained berein may not be copied, adapted or distributed and is not warranted to be accurate, complete or timely. The user assumes all risks for any damages or losses arising from any use of this information, except to the extent such damages or losses cannot be limited or excluded by applicable law. Past financial performance is no ouarantee of future results

- (ii) Tranche Number:
- (iii) Date on which the Notes will be [The Notes will be consolidated and form a single Series with consolidated and form a single Series [•] on [the Issue Date/exchange of the Temporary Global Note for interests in the Permanent Global Note, as referred to in paragraph 25 below[, which is expected to occur on or about [•]]][Not Applicable]

[•]

[•]

interest from [•]]

[●][[€/£100,000/\$200,000]

[€/£199,000/\$399,000].]

[•] [Issue Date] [Not Applicable]

3 Specified Currency or Currencies: [•]

Aggregate Nominal Amount: 4

> (i) Series: [•]

(ii) Tranche:

5 (i) Issue Price of Tranche:

- 6 (i) Specified Denominations:
 - (ii) Calculation Amount: (Applicable to [•] Notes in definitive form)

(i) Issue Date:

- (ii) Interest Commencement Date:
- Maturity Date: 8
- 9 Interest Basis:

10 Redemption Basis:

[•]

[•]

[[•] per cent. Fixed Rate] [[LIBOR/EURIBOR] +/- [•] per cent. Floating Rate] [Zero Coupon] [Index Linked Interest] [(further particulars specified below)] ·

Subject to any purchase and cancellation or early redemption, the Notes will be redeemed on the Maturity Date at [•] per cent. of their nominal amount

[•] per cent. of the Aggregate Nominal Amount [plus accrued

and

[€/£/\$1,000] in excess thereof up to and including [E/£199,000/\$399,000]. No Notes in definitive form will be issued with a denomination of integral multiples above

integral

multiples

of

(N.B. If the Final Redemption Amount is other than 100 per cent. of the nominal value the Notes may be derivative securities for the purposes of the Prospectus Directive and the requirements of Annex XII to the Prospectus Directive Regulation will apply)

Change of Interest Basis or Redemption/ [•] [Not Applicable] Payment Basis:

Source: PPL CORP, 10-K, February 17, 2017

Powered by Morningstar® Document Research

The information contained herein may not be copied, adapted or distributed and is not warranted to be accurate, complete or timely. The user assumes all risks for any damages or losses arising from any use of this information, except to the extent such damages or losses cannot be limited or excluded by applicable law. Past financial performance is no quarantee of future results.

_12	Put/Call Options:	[Investor Put] [Restructuring Put Option] [Issuer Call] [(further particulars specified in paragraph[s] [20]/[21]/[22] below)] [Not Applicable]
13	[Date approval by Committee of the Board Directors for issuance of Notes obtained:]	of[●]
Pro	visions Relating to Interest (if any) Payable	
14	Fixed Rate Note Provisions	[Applicable/Not Applicable]
	(i) Rate[(s)] of Interest:	[●] per cent. per annum [payable [annually/semi- annually/ quarterly/other (specify)] in arrear]
	(ii) Interest Payment Date(s):	$[\bullet]$ in each year up to and including the Maturity Date/ $[\bullet]$
	(iii) Fixed Coupon Amount[(s)]: (Applicable Notes in definitive form)	e to [●] per Calculation Amount
	(iv) Broken Amount(s): (Applicable to Note definitive form)	s in [[●] per Calculation Amount, payable on the Interest Payment Date falling on [●]/Not Applicable]
	(v) Day Count Fraction:	[Actual/Actual (ISDA)] / [Actual/Actual] [Actual/365 (Fixed)] [Actual/365 (Sterling)] [Actual/360] [30/360] / [360/360] / [Bond Basis] [30E/360] / [Eurobond Basis] [Actual/Actual ICMA] [30E/360 (ISDA)]
	(vi) Determination Date(s):	[●] in each year
15	Floating Rate Note Provisions	[Applicable/Not Applicable]
	(i) Specified Period(s)	[•]
	(ii) Specified Interest Payment Dates:	[•] in each year[, subject to adjustment in accordance with the Business Day Convention set out in paragraph (iv) below]
	(iii) First Interest Payment Date	[•]
×)	(iv) Business Day Convention:	[Floating Rate Convention/Following Business Day Convention/Modified Following Business Day Convention/Preceding Business Day Convention]
	(v) Additional Business Centre(s):	[•]

.

Source: PPL CORP, 10-K, February 17, 2017 The information contained herein may not be copied, adapted or distributed and is not warranted to be accurate, complete or timely. The user assumes all risks for any damages or losses arising from any use of this information, except to the extent such damages or losses cannot be limited or excluded by applicable law. Past financial performance is no guarantee of future results.

Manner in which the Rate of Interest and [Screen Rate Determination/ISDA Determination] Interest Amount is to be determined: (vi)

.

Source. PPL CORP, 10-K, February 17, 2017 The information contained herein may not be copied, adapted or distributed and is not warranted to be accurate, complete or timely. The user assumes all risks for any damages or losses arising from any use of this information, except to the extent such damages or losses cannot be limited or excluded by applicable law. Past financial performance is no guarantee of future results

(vii)	Party responsible for calculating the Rate of Interest [•]
	and Interest Amount (if not the Agent):

· /		
	(viii) Screen Rate Determination:	[Applicable/Not Applicable]
	- Reference Rate:	[•] month [LIBOR/EURIBOR]
	- Interest Determination Date(s):	[•]
	- Relevant Screen Page:	[•]
	- Relevant Time:	[•]
	(ix) ISDA Determination:	[Applicable/Not Applicable]
	- Floating Rate Option:	[•]
	- Designated Maturity:	[•]
	- Reset Date:	[•]
	-	(In the case of a LIBOR or EURIBOR based option, the first day of the Interest Period)
= 、	(x) Linear Interpolation	[Not Applicable/Applicable – the Rate of interest for the [long/short] [first/last] Interest Period shall be calculated using Linear Interpolation (<i>specify</i> for each short or long interest period)]
	(xi) Margin(s):	[+/-] [●] per cent. per annum
	(xii) Minimum Rate of Interest:	[●] per cent. per annum
	(xiii) Maximum Rate of Interest:	[●] per cent. per annum
-	(xiv) Day Count Fraction:	[Actual/Actual (ISDA)] / [Actual/Actual] [Actual/365 (Fixed)] [Actual/365 (Sterling)] [Actual/360] [30/360] / [360/360] / [Bond Basis] [30E/360] / [Eurobond Basis] [Actual/Actual ICMA] [30E/360 (ISDA)]
16 Z	Zero Coupon Note Provisions	[Applicable/Not Applicable]
	(i) Accrual Yield:	[●] per cent. per annum
	(ii) Reference Price:	[•]
	 Day Count Fraction in relation to Early Redemption Amounts and late payment: 	[Condition 6(b) (Early Redemption:) applies]
		[Actual/Actual (ISDA)] / [Actual/Actual]

[Actual/Actual (ISDA)] / [Actual/Actual] [Actual/365 (Fixed)] [Actual/365 (Sterling)]

Source: PPL CORP, 10-K, February 17, 2017 The information contained herein may not be copied, adapted or distributed and is not warranted to be accurate, complete or timely. The user assumes all risks for any damages or losses arising from any use of this information, except to the extent such damages or losses cannot be limited or excluded by applicable law. Past financial performance is no guarantee of future resulte

[Actual/360] [30/360] / [360/360] / [Bond Basis] [30E/360] / [Eurobond Basis] [Actual/Actual ICMA] [30E/360 (ISDA)]

Source: PPL CORP, 10-K, February 17, 2017 The information contained herein may not be copied, adapted or distributed and is not warranted to be accurate, complete or timely. The user assumes all risks for any damages or losses arising from any use of this information, except to the extent such damages or losses cannot be limited or excluded by applicable law. Past financial performance is no guarantee of future results

.

- 17	Index Linked Interest Note Provisions	[Applicable/Not Applicable]
	(i) Rate of Interest:	[Fixed, calculated in accordance with paragraph 15 above][Floating, calculated in accordance with paragraph 16 above]
	(ii) Minimum Indexation Factor:	[Not Applicable][•]
	(iii) Maximum Indexation Factor:	[Not Applicable][•]
	(iv) Base Index Figure:	[•]
	(v) Limited Indexation Month(s):	[•]/[Not Applicable]
	(vi) Reference Gilt:	[●] per cent. Index-Linked Treasury Stock due [●]
	(vii) Index Figure applicable	[3][8] months lag
18	Ratings Downgrade Rate Adjustment	[Applicable/Not Applicable]
Pr	ovisions Relating to Redemption	
19	Index Linked Redemption Provisions	[Applicable/Not Applicable]
	(i) Minimum Indexation Factor:	[Not Applicable][•]
) 	(ii) Maximum Indexation Factor:	[Not Applicable][•]
	(iii) Base Index Figure:	[•]
	(iv) Reference Gilt:	 [●] per cent. Index-Linked Treasury Stock due [●]
	(v) Index Figure applicable	[3][8] months lag
	(vi) Redeemable in part:	[Applicable/Not Applicable]
	(1) Minimum Redemption Amount:	[●]
	(2) Maximum Redemption Amount:	[●]
20	Issuer Call	[Applicable/Not Applicable]
	(i) Optional Redemption Date(s):	[•]
	(ii) Optional Redemption Amount(s)	[[●] per Calculation Amount]
	(iii) Redeemable in part:	[Applicable/Not Applicable]
	(1) Minimum Redemption Amount:	[•]
	(2) Maximum Redemption Amount:	[•]
21	Investor Put	[Applicable (Condition [6(f) (<i>Redemption at the Option of Noteholders</i>) applies]/Not Applicable]

Source: PPL CORP, 10-K, February 17, 2017 The information contained herein may not be copied, adapted or distributed and is not warranted to be accurate, complete or timely. The user assumes all risks for any damages or losses arising from any use of this information, except to the extent such damages or losses cannot be limited or excluded by applicable law. Past financial performance is no quarantee of future results.

- (i) Optional Redemption Date(s):
- (ii) Notice Period:
- (iii) Optional Redemption Amount(s):
- 22 [Restructuring Put Option

[[●]]

 $[\bullet]/[Refer to Condition 6(f) (Redemption at the Option of Noteholders)]$

[[•] per Calculation Amount]

[Applicable [6(g) (Redemption at the Option of the Noteholders on a Restructuring Event) applies]/Not Applicable]

The information contained herein may not be copied, adapted or distributed and is not warranted to be accurate, complete or timely. The user assumes all risks for any damages or losses arising from any use of this information, except to the extent such damages or losses cannot be limited or excluded by anoliciable law. Past financial performance is no quarantee of future performance is no quarantee of future performance.

(i) Optional Redemption Amount(s):	[[●] per Calculation Amount]
Final Redemption Amount:	[[●] per Calculation Amount]
	(N.B. If the Final Redemption Amount is other than 100 per cent. of the nominal value the Notes may be derivative securities for the purposes of the Prospectus Directive and the requirements of Annex XII to the Prospectus Directive Regulation will apply.)
Early Redemption Amount payable on redemption taxation reasons or on event of default	for [[•] per Calculation Amount]
	(N.B. If the Final Redemption Amount is 100 per cent. of the nominal value (i.e. par), the Early Redemption Amount is likely to be par (but consider). If, however, the Final Redemption Amount is other than 100 per cent. of the nominal value, consideration should be given as to what the Early Redemption Amount should be.)
neral Provisions Applicable to the Notes	
Form of Notes:	[Bearer/Registered]
(i) if issued in Bearer form:	[Temporary Global Note exchangeable for a permanent Global Note which is exchangeable for Definitive Notes in the limited circumstances specified in the permanent Global Note.]
	[Temporary Global Note exchangeable for Definitive Notes on [●] days' notice.]
	[Permanent Global Note exchangeable for Definitive Notes in the limited circumstances specified in the permanent Global Note.]
(ii) if issued in registered form:	[Global Certificate registered in the name of a nominee for [a common depositary for Euroclear and Clearstream, Luxembourg/a common safekeeper for Euroclear and Clearstream, Luxembourg (that is, held under the NSS) exchangeable for Certificates on $[\bullet]$ days' notice in the circumstances specified in the Global Certificate]
New Global Note/NSS:	[Yes] [No]
Additional Financial Centre(s) or other special provisio relating to payment dates:	ns [Not Applicable/[•]]
Talons for future Coupons to be attached to Definitiv Notes:	ve [Yes, as the Notes have more than 27 coupon payments, Talons may be required if, on exchange into definitive form, more than 27 coupon payments
	Final Redemption Amount: Early Redemption Amount payable on redemption taxation reasons or on event of default meral Provisions Applicable to the Notes Form of Notes: (i) if issued in Bearer form: (ii) if issued in registered form: New Global Note/NSS: Additional Financial Centre(s) or other special provisio relating to payment dates: Talons for future Coupons to be attached to Definitiv

THIRD PARTY INFORMATION

Powered by Morningstar³ Document Research^{5M}

are still to be made]/[No]

Source: PPL CORP, 10-K, February 17, 2017 The information contained herein may not be copied, adapted or distributed and is not warranted to be accurate, complete or timely. The user assumes all risks for any damages or losses arising from any use of this information, except to the extent such damages or losses cannot be limited or excluded by applicable law. Past financial performance is no guarantee of future results.

[[Relevant third party information] has been extracted from [specify source]. The Issuer confirms that such information has been curately reproduced and that, so far as it is aware and is able to ascertain from information published by [specify source], no facts are been omitted which would render the reproduced information inaccurate or misleading].

Signed on behalf of

[Western Power Distribution (East Midlands) plc] [Western Power Distribution (West Midlands) plc] [Western Power Distribution (South West) plc] [Western Power Distribution (South Wales) plc] By:

Powered by Morningstar[®] Document ResearchSM

The information contained herein may not be copied, adapted or distributed and is not warranted to be accurate, complete or timely. The user assumes all risks for any damages or losses arising from any use of this information, except to the extent such damages or losses cannot be limited or excluded by applicable law. Past financial performance is no marrantee of future resulte

Part A Other Information

1 Listing and Admission to Trading

(i) Listing and admission to trading:

[Application has been made by the Issuer (or on its behalf) for the Notes to be admitted to trading on the London Stock Exchange's regulated market and listing on the Official List of the UK Listing Authority with effect from [•].]

[Application is expected to be made by the Issuer (or on its behalf) for the Notes to be admitted to trading on the London Stock Exchange's regulated market and listing on the Official List of the UK Listing Authority and this is expected to be effective from $[\bullet]$.]

[Not Applicable]/[•]

(ii) Estimate of total expenses related to [•] admission to trading:

2 Ratings

Ratings:

The Notes to be issued [have been] [are expected to be] rated:

[●] by [●] [The Notes to be issued have not been rated.]

3 Interests of Natural and Legal Persons Involved in the Issue

[Save for any fees payable to the [Managers/Dealers], so far as the Issuer is aware, no person involved in the issue of the Notes has an interest material to the offer.]/[•]

4 Reasons for the Offer, Estimated Net Proceeds and Total Expenses

- (i) [Reasons for the offer [•] (ii) Estimated net proceeds: [•] (iii) Estimated total expenses: [•] 5 [Yield (Fixed Rate Notes only)] Indication of yield: [•] 6 Operational Information
 - (i) ISIN Code: [•]
 - (ii) Common Code: [•]

Source: PPL CORP, 10-K, February 17, 2017

Powered by Morningstar[®] Document ResearchSM

The information contained herein may not be copied, adapted or distributed and is not warranted to be accurate, complete or timely. The user assumes all risks for any damages or losses arising from any use of this information, except to the extent such damages or losses cannot be limited or excluded by applicable law. Past financial performance is no quarantee of future results.

- Any clearing system(s) other than Euroclear [Not Applicable/[•] (iii) Bank SA/NV and Clearstream Banking S.A. and the relevant identification number (s):
- (iv) Delivery:

Delivery [against/free of] payment

Names and addresses of additional Paying [•] (v) Agent(s) (if any):

Powered by Morningstar[®] Document ResearchSM

The information contained herein may not be copied, adapted or distributed and is not warranted to be accurate, complete or timely. The user assumes all risks for any damages or losses arising from any use of this information, except to the extent such damages or losses cannot be limited or excluded by applicable law. Past financial performance is no guarantee of future results.

(vi) [Intended to be held in a manner which would allow [Yes. Note that the designation "yes" simply Eurosystem eligibility: means that the Notes are intended upon issue to

be deposited with one of the international central securities depositories (ICSD) as common safekeeper [, and registered in the name of a nominee of one of the ICSDs acting as common safekeeper, that is, held under the NSS,] and does not necessarily mean that the Notes will be recognised as eligible collateral for Eurosystem monetary policy and intra day credit operations by the Eurosystem either upon issue or at any or all times during their life. Such recognition will depend upon the European Central Bank (the ECB) being satisfied that Eurosystem eligibility criteria have been met.]/[No. Whilst the designation is specified as "no" at the date of these Final Terms, should the Eurosystem eligibility criteria be amended in the future such that the Notes are capable of meeting them the Notes may then be deposited with one of the ICSDs as common safekeeper [, and registered in the name of a nominee of one of the ICSDs acting as common safekeeper, that is, held under the NSS]. Note that this does not necessarily mean that the Notes will then be recognised as eligible collateral for Eurosystem monetary policy and intra day credit operations by the Eurosystem at any time during their life. Such recognition will depend upon the ECB being satisfied that Eurosystem eligibility criteria have

7 Distribution

[Syndicated/Non-syndicated] (i) Method of distribution: (ii) If syndicated, names and addresses of Managers): [Not Applicable/give names, addresses] (Include names and addresses of entities agreeing to underwrite the issue on a firm commitment basis and names and addresses of the entities agreeing to place the issue without a firm commitment or on a "best efforts" basis if such entities are not the same as the Managers.) [1 (iii) Date of Dealer Agreement: (iv) Stabilisation Manager(s) (if any): [Not Applicable/give name] (v) If non-syndicated, name and address of relevant Dealer: [Not Applicable/give name and address]

been met.]]

Powered by Morningstar[®] Document ResearchSM

The information contained herein may not be copied, adapted or distributed and is not warranted to be accurate, complete or timely. The user assumes all risks for any damages or losses arising from any use of this information, except to the extent such damages or losses cannot be limited or excluded by applicable law. Past financial performance is no quarrantee of future perile

(vi) U.S. Selling Restrictions:

[Reg. S Compliance Category [1/2/3]; ; TEFRA D/TEFRA C/TEFRA not applicable]

SUULE: FELUURY, IU-N, FEDRUARY 17, 2017 The information contained herein may not be copied, adapted or distributed and is not warranted to be accurate, complete or timely. The user assumes all risks for any damages or losses arising from any use of this information, except to the extent such damages or losses cannot be limited or excluded by applicable law. Pest financial performance is no guarantee of future perife

FORM OF PRICING SUPPLEMENT

et out below is the form of Pricing Supplement which will be completed for each Tranche of Exempt Notes.

NO PROSPECTUS IS REQUIRED IN ACCORDANCE WITH DIRECTIVE 2003/71/EC FOR THE ISSUE OF NOTES DESCRIBED BELOW.

[Date]

[Western Power Distribution (East Midlands) plc]/[Western Power Distribution (South Wales) plc]/ [Western Power Distribution (South West) plc]/ [Western Power Distribution (West Midlands) plc] (the "Issuer")

Issue of [Aggregate Nominal Amount of Tranche] [Title of Notes]

under the £3,000,000,000 Euro Medium Term Note Programme

Part A

Contractual Terms

This document constitutes the Pricing Supplement for the Notes described herein. This document must be read in conjunction with the Prospectus dated $[\bullet]$ [as supplemented by the supplement[s] dated [date[s]]] (the **Prospectus**). Full information on the Issuer and the offer of the Notes is only available on the basis of the combination of this Pricing Supplement and the Prospectus. Copies of the Prospectus may be obtained from [address].

Terms used herein shall be deemed to be defined as such for the purposes of the Conditions (the **Conditions**) set forth in the Prospectus [ated [original date] which are incorporated by reference in the Prospectus].

The Notes offered pursuant to this Pricing Supplement are offered pursuant to an exemption to Prospectus Directive (Directive 2003/71/BC), as amended. The UK Listing Authority has neither approved nor reviewed information contained in the Prospectus or this Pricing Supplement relating to the Notes offered.

1 Issuer:

[Western Power Distribution (East Midlands) plc/ Western Power Distribution (West Midlands) plc/Western Power Distribution (South West) plc/Western Power Distribution (South Wales) plc]

- 2 (i) Series Number:
 - (i) Tranche Number: [•]
 - (ii) Date on which the Notes will [The Notes will be consolidated and form a single Series be consolidated and form a with [●] on [the Issue Date/exchange of the Temporary Global Note for interests in the Permanent Global Note, as referred to in paragraph 26 below[, which is expected to occur on or about [●]]][Not Applicable]

[•]

- 3 Specified Currency or Currencies: [•]
- 4 Aggregate Nominal Amount:
 - (i) Series: [•]

Source: PPL CORP, 10-K, February 17, 2017

The information contained herein may not be copied, adapted or distributed and is not warranted to be accurate, complete or timely. The user assumes all risks for any damages or losses arising from any use of this information, except to the extent such damages or losses cannot be limited or excluded by applicable law. Past financial performance is no guarantee of future results.

(ii) Tranche: [•]

- (i) Issue Price of Tranche: [●] per cent. of the Aggregate Nominal Amount [plus accrued interest from [●]]
 - (i) Specified [●][[€/£100,000/\$200,000] and integral multiples of [€/£/\$1,000] in excess thereof up to and including [€/£199,000/\$399,000]. No Notes in definitive form will be issued with a denomination of integral multiples above [€/£199,000/\$399,000].]
 - (ii) Calculation [●]
 Amount:
 (Applicable to Notes in definitive form)
- 7 (i) Issue Date:

6

(ii) Interest [•] [Issue Date] [Not Applicable] Commencement Date:

[•]

[•]

- 8 Maturity Date:
- 9 Interest Basis: [[•] per cent. Fixed Rate] [[LIBOR/EURIBOR/[•]] +/- [•] per cent. Floating Rate] [Zero Coupon] [Index Linked Interest] [(further particulars specified below)]
- 10 Redemption Basis: [Redemption at par]

[Index Linked Redemption]

[•]

- Change of Interest Basis or [•] [Not Applicable] Redemption/ Payment Basis:
- 12 Put/Call Options: [Investor Put]

[Restructuring Put Option]

[Issuer Call]

[(further particulars specified below)]

13 Status of the Notes: Senior

[Date approval by [•] Committee of the Board of Directors for issuance of Notes obtained:]

Source: PPL CORP, 10-K, February 17, 2017

4

Powered by Morningstar [®] Document ResearchSM

The information contained herein may not be copied, adapted or distributed and is not warranted to be accurate, complete or timely. The user assumes all risks for any damages or losses arising from any use of this information, except to the extent such damages or losses cannot be limited or excluded by applicable law. Best financial not complete or timely. The user assumes all risks for any damages or losses arising from any use of this information,

Provisions Relating to Interest (if any) Payable

5 Fixed Rate Note Provisions [Applicable/Not Applicable]

- (i) Rate[(s)] of Interest: [•] per cent. per annum [payable [annually/semi-annually/ quarterly/other (specify)] in arrear]
- Interest Payment [•] in each year up to and including the Maturity Date/[•] (ii) Date(s):
- (iii) Fixed Coupon [•] per Calculation Amount Amount[(s)]: (Applicable to Notes in definitive form)
- (iv) Broken Amount(s): [[•] per Calculation Amount, payable on the Interest Payment Date (Applicable to falling on [•]/Not Applicable] Notes in definitive form)

The information contained herein may not be copied, adapted or distributed and is not warranted to be accurate, complete or timely. The user assumes all risks for any damages or losses arising from any use of this information, except to the extent such damages or losses cannot be limited or excluded by applicable law. Past financial performance is no pularantee of future results

	(v)	Day Count Fraction:	[Actual/Actual (ISDA)] / [Actual/Actual] [Actual/365 (Fixed)] [Actual/365 (Sterling)] [Actual/360] [30/360] / [360/360] / [Bond Basis] [30E/360] / [Eurobond Basis] [Actual/Actual ICMA] [30E/360 (ISDA)]
	(vi)	Determination Date(s):	[●] in each year
16	Floating	g Rate Note Provisions	[Applicable/Not Applicable]
	(i) S	Specified Period(s)	[●] ·
	(ii)	Specified Interest Payment Dates:	[•] in each year[, subject to adjustment in accordance with the Business Day Convention set out in paragraph (iv) below]
	(iii)	First Interest Payment Date	[•]
	(iv)	Business Day Convention:	[Floating Rate Convention/Following Business Day Convention/Modified Following Business Day Convention/Preceding Business Day Convention]
)	(v) 4	Additional Business Centre(s):	[•]
. *	(vi)	Manner in which the Rate of Interest and Interest Amount is to be determined:	[Screen Rate Determination/ISDA Determination]
	(vii)	Party responsible for calculating the Rate of Interest and Interest Amount (if not the Agent):	[•]
	(viii)	Screen Rate Determination:	[Applicable/Not Applicable]
		- Reference Rate:	[•] month [LIBOR/EURIBOR/[•]]
		- Interest Determination Date(s):	[•]
		- Relevant Screen Page:	[•]
		- Relevant Time:	[•]
	(ix)	ISDA Determination:	[Applicable/Not Applicable]
-		- Floating Rate Option:	[•]
1		- Designated Maturity:	[•]
		- Reset Date:	[•]

.

-	(In the case of a LIBOR or EURIBOR based option, the first day of the Interest Period)
(x) Linear Interpolation	[Not Applicable/Applicable the Rate of interest for the [long/short] [first/last] Interest Period shall be calculated using Linear Interpolation (<i>specify for each short or long interest period</i>)]
(xi) Margin(s):	[+/-] [●] per cent. per annum
(xii) Minimum Rate of Interest:	[•] per cent. per annum
(xiii) Maximum Rate of Interest:	[●] per cent. per annum
(xiv) Day Count Fraction:	[Actual/Actual (ISDA)] / [Actual/Actual] [Actual/365 (Fixed)] [Actual/365 (Sterling)]

Source: PPL CORP, 10-K, February 17, 2017 The information contained herein may not be copied, adapted or distributed and is not warranted to be accurate, complete or timely. The user assumes all risks for any damages or losses arising from any use of this information, except to the extent such damages or losses cannot be limited or excluded by applicable law. Past financial performance is no guarantee of future results

	[Actual/360] [30/360] / [360/360] / [Bond Basis] [30E/360] / [Eurobond Basis] [Actual/Actual ICMA] [30E/360 (ISDA)]
17 Zero Coupon Note Provisions	[Applicable/Not Applicable]
(i) Accrual Yield:	[•] per cent. Per annum
(ii) Reference Price:	[•]
 (iii) Any other formulas/basis of determining amount payabl for Zero Coupon Notes which are Exempt Notes 	e
(iv) Day Count Fraction in relation to Early Redemption Amounts:	n [Condition 6(b) (Early Redemption:) applies] A [Actual/Actual (ISDA)] / [Actual/Actual] [Actual/365 (Fixed)] [Actual/365 (Sterling)] [Actual/360] [30/360] / [360/360] / [Bond Basis] [30E/360] / [Eurobond Basis] [Actual/Actual ICMA] [30E/360 (ISDA)]
18 Index Linked Interest Note Provisions	[Applicable/Not Applicable]
(i) Index/Formula:	UK Retail Price Index
(ii) Rate of Interest:	[Fixed, calculated in accordance with paragraph 15 above][Floating, calculated in accordance with paragraph 16 above]
(iii) Minimum Indexation Factor:	[Not Applicable][•]
(iv) Maximum Indexation Factor:	[Not Applicable][•]
(v) Base Index Figure:	[•]
(vi) Limited Indexation Month(s):	[•]/[Not Applicable]
(vii) Reference Gilt:	[●] per cent. Index-Linked Treasury Stock due [●]
(viii) Index Figure applicable	[3][8] months lag
19 Ratings Downgrade Rate Adjustment	[Applicable/Not Applicable]
Provisions Relating to Redemption	
20 Index Linked Redemption Provisions	[Applicable/Not Applicable]
(i) Index/Formula:	UK Retail Price Index
(ii) Minimum Indexation Factor:	[Not Applicable][•]

Source: PPL CORP. 10-K. February 17, 2017 Powered by Morningstar[®] Document Research^{®M} The information contained herein may not be copied, adapted or distributed and is not warranted to be accurate, complete or timely. The user assumes all risks for any damages or losses arising from any use of this information, except to the extent such damages or losses cannot be limited or excluded by annicable law. Part financial performance is not supranted or for supra

- (iii) Maximum Indexation Factor: [Not Applicable][•]
- (iv) Base Index Figure:
- (v) Reference Gilt: [•] per cent. Index-Linked Treasury Stock due [•]

[•]

- (vi) Index Figure applicable [3][8] months lag
- (vii) Redeemable in part: [Applicable/Not Applicable]
 - (1) Minimum Redemption [•] Amount:
 - (2) Maximum Redemption [•] Amount:

- 21	Issuer Call	[Applicable/Not Applicable]
> /	(i) Optional Redemption Date(s):	[•]
	(ii) Optional Redemption Amount(s):	n [[•] per Calculation Amount]
	(iii) Redeemable in part:	[Applicable/Not Applicable]
	(iv) Minimum Redemption Amount	:[•]
	(v) Maximum Redemption Amount	:[•]
22	Investor Put	[Applicable (Condition [6(f) (Redemption at the Option of Noteholders)]applies]/Not Applicable]
	(i) Optional Redemption Date(s):	[[•]
	(ii) Notice Period:	$[\bullet]/[Refer to Condition 6(f) (Redemption at the Option of Noteholders)]$
	(iii) Optional Redemption Amount(s):	n [[•] per Calculation Amount]
23	[Restructuring Put Option]	[Applicable [6(g) (Redemption at the Option of the Noteholders on a Restructuring Event) applies]/Not Applicable]
	(i) Optional Redemption Date(s):	[On the Put Date (as specified in the relevant Put Event Notice) (where Condition (6(g) (Redemption at the Option of the Noteholders on a Restructuring Event))]
	(ii) Notice Period:	[●] (in accordance with Condition 18 (Notices))
	(iii) Optional Redemption Amount(s):	[[•] per Calculation Amount]
24	Final Redemption Amount:	[[•] per Calculation Amount]
, 25	Early Redemption Amount payable on redemption for taxation reasons or on event of default and/or the method of calculating the same (if required):	-
Gei	neral Provisions Applicable to the Notes	
26	Form of Notes:	[Bearer/Registered]
	(i) if issued in Bearer form:	[Temporary Global Note exchangeable for a permanent Global Note which is exchangeable for Definitive Notes in the limited circumstances specified in the permanent Global Note.]
2		[Temporary Global Note exchangeable for Definitive Notes on [•] days' notice.]

ĺ

Source: PPL CORP, 10-K, February 17, 2017 The information contained herein may not be copied, adapted or distributed and is not warranted to be accurate, complete or timely. The user assumes all risks for any damages or losses arising from any use of this information,

	[Permanent Global Note exchangeable for Definitive Notes in the limited circumstances specified in the permanent Global Note.]
(ii) if issued in registered form:	[Global Certificate registered in the name of a nominee for [a common depositary for Euroclear and Clearstream, Luxembourg/a common safekeeper for Euroclear and Clearstream, Luxembourg (that is, held under the NSS) exchangeable for Certificates on $[\bullet]$ days' notice in the circumstances specified in the Global Certificate]
New Global Note/NSS:	[Yes] [No]

 $\left(\begin{array}{c} \\ \end{array} \right)$

.

Source: PPL CORP, 10-K, February 17, 2017 The information contained herein may not be copied, adapted or distributed and is not warranted to be accurate, complete or timely. The user assumes all risks for any damages or losses arising from any use of this information, exceed to the extent such damages or losses cannot be limited or excluded by applicable law. Best financial and is not warranted to be accurate, complete or timely. The user assumes all risks for any damages or losses arising from any use of this information,

- Additional Financial Centre(s) or other [Not Applicable/[•]] special provisions relating to payment dates:
- 28 Talons for future Coupons to be [Yes, as the Notes have more than 27 coupon payments, Talons attached to Definitive Notes: may be required if, on exchange into definitive form, more than 27 coupon payments are still to be made]/[No]
- 29 Other terms or special conditions: [Not Applicable/give details]

RESPONSIBILITY

By:

The Issuer accepts responsibility for the information contained in this Pricing Supplement. [[Relevant third party information] has been extracted from [specify source]. The Issuer confirms that such information has been accurately reproduced and that, so far as it is aware and is able to ascertain from information published by [specify source], no facts have been omitted which would render the reproduced information inaccurate or misleading].

Signed on behalf of [Western Power Distribution (East Midlands) plc] [Western Power Distribution (West Midlands) plc] [Western Power Distribution (South West) plc]

[Western Power Distribution (South Wales) plc]

Source: PPL CORP, 10-K, February 17, 2017

Powered by Morningstar[®] Document ResearchSM

Other Information

1 Listing and Admission to Trading

- (i) Listing and admission to trading: [Not Applicable]/[•]
- (ii) Estimate of total expenses related to [•] admission to trading:

2 Ratings

Ratings:

The Notes to be issued [have been] [are expected to be] rated:

[•] by [•]

[The Notes to be issued have not been rated.]

3 Interests of Natural and Legal Persons Involved in the Issue

[Save for any fees payable to the [Managers/Dealers], so far as the Issuer is aware, no person involved in the issue of the Notes has an interest material to the offer.]/[•]

4 Reasons for the Offer, Estimated Net Proceeds and Total Expenses

-	[Reasons for the offer	-
		[•]
	Estimated net proceeds:	[•]
	Estimated total expenses:	[●]
		[•]
5	[Yield (Fixed Rate Notes only)]	
	Indication of yield:	[a]
		[•]

[Performance of Index and Other Information Concerning the Underlying (Indexed Notes only) 6

(i) Name of underlying index: U.K. Retail Price Index (RPI) (all items) published by the Office of National Statistics

(ii) Information about the Index, its volatility and past and Information on RPI can be found at www.statistics.gov.uk future performance can be obtained from:

[•]

7 Operational Information

- (i) ISIN Code:
- (ii) Common Code: [•]
- (iii) Any clearing system(s) other than Euroclear [Not Applicable/[•] Bank SA/NV and Clearstream Banking S.A. and the relevant identification number(s):
- (iv) Delivery:

Delivery [against/free of] payment

Names and addresses of additional Paying [•] Agent(s) (if any): (v)

Source: PPL CORP, 10-K, February 17, 2017 The information contained herein may not be copied, adapted or distributed and is not warranted to be accurate, complete or timely. The user assumes all risks for any damages or losses arising from any use of this information, except to the extent such damages or losses cannot be limited or excluded by applicable law. Past financial performance is no guarantee of future results

(vi) Intended to be held in a manner which would allow [Yes] [No] Eurosystem eligibility:

> [Note that the designation "yes" simply means that the Notes are intended upon issue to be deposited with one of the ICSDs as common safekeeper[, and registered in the name of a nominee of one of the ICSDs acting as common safekeeper, that is, held under the NSS,] and does not necessarily mean that the Notes will be recognised as eligible collateral for Eurosystem monetary policy and intra-day credit operations by the Eurosystem either upon issue or at any or all times during their life. Such recognition will depend upon satisfaction of the Eurosystem eligibility criteria.]

> [Note that whilst the designation is specified as "no" at the date of this Pricing Supplement, should the Eurosystem eligibility criteria be amended in the future such that the Notes are capable of meeting them the Notes may then be deposited with one of the ICSDs as common safekeeper[, and registered in the name of a nominee of one of the ICSDs acting as common safekeeper, that is, held under the NSS]. Note that this does not necessarily mean that the Notes will then be recognised as eligible collateral for Eurosystem monetary policy and intra day credit operations by the Eurosystem at any time during their life. Such recognition will depend upon the ECB being satisfied that Eurosystem eligibility criteria have been met.]

(i) Method of distribution:	[Syndicated/Non-syndicated]
(ii) If syndicated, names of Managers	[Not Applicable/[●]
(iii) Date of Subscription Agreement	[Not Applicable/[●]
(iv) Stabilisation Manager(s) (if any)	[Not Applicable/[●]
(v) If non-syndicated, name of relevant Dealer:	[•]
(vi) U.S. Selling Restrictions	[Reg. S Compliance Category 2; TEFRA D/TEFRA C/TEFRA not applicable]

Source: PPL CORP, 10-K, February 17, 2017

8 Distribution

Powered by Morningstar ³ Document ResearchSM

The information contained herein may not be copied, adapted or distributed and is not warranted to be accurate, complete or timely. The user assumes all risks for any damages or losses arising from any use of this information, except to the extent such damages or losses rannot be limited or excluded by applicable law. Bact linencial portamente is in guarantee of future results

TERMS AND CONDITIONS OF THE NOTES

he following is the text of the terms and conditions that, subject to completion in accordance with the provisions of Part A of the relevant Final Terms, shall be applicable to the Notes in definitive form (if any) issued in exchange for the Global Note(s) representing each Series. Either (i) the full text of these terms and conditions together with the relevant provisions of Part A of the Final Terms or (ii) these terms and conditions as so completed (and subject to simplification by the deletion of non-applicable provisions), shall be endorsed on such Bearer Notes or on the Certificates relating to such Registered Notes. All capitalised terms that are not defined in these Conditions will have the meanings given to them in Part A of the relevant Final Terms. Those definitions will be endorsed on the definitive Notes or Certificates, as the case may be. References in the Conditions to "Notes" are to the Notes of one Series only, not to all Notes that may be issued under the Programme.

The Notes (as defined below) are constituted by, are subject to, and have the benefit of, an amended and restated trust deed dated on 9 September 2016 (as amended or supplemented from time to time, the Trust Deed) between Western Power Distribution (East Midlands) plc (WPDE), Western Power Distribution (West Midlands) plc (WPDW), Western Power Distribution (South West) plc (WPD South West) and Western Power Distribution (South Wales) plc (WPD South Wales and, together with WPDE, WPDW and WPD South West, the Issuers and each an Issuer) and HSBC Corporate Trustee Company (UK) Limited (the Note Trustee, which expression shall include all persons for the time being the trustee or trustees under the Trust Deed) as trustee for the Noteholders (as defined below). Notes issued by each Issuer are obligations solely of that Issuer (the Relevant Issuer) and without recourse whatsoever to any other Issuer. These terms and conditions (the Conditions) include summaries of, and are subject to, the detailed provisions of the Trust Deed, which includes the form of the Registered Notes, Bearer Notes, Certificates, Coupons and Talons referred to below. An amended and restated agency agreement dated on 10 September 2013 (as amended or supplemented from time to time, the Agency Agreement) has been entered into in relation to the Notes between the Issuers, the Note Trustee, HSBC Bank plc as issuing and paying agent and the other agents named in it. The issuing and paying agent, the other paying agents, the registrar, the transfer agents and the calculation agent(s) for the time being (if any) are referred to below respectively as the Issuing and Paying Agent, the Paying Agents (which expression shall include the Issuing and Paying Agent, the Registrar, the Transfer Agents (which expression shall include the Registrar) and the Calculation Agent(s). Copies of the Trust Deed, the Agency Agreement and the Prospectus are available for inspection during usual business hours at the principal office of the Note Trustee (presently at 8 Canada Square, London E14 5HQ) and t the specified offices of the Paying Agents and the Transfer Agents.

Notes means the euro medium term notes issued by the Issuers constituted by the Trust Deed and for the time being outstanding. References herein to the Notes shall be references to the relevant Series of Notes only.

The Noteholders, the holders of the interest coupons (the **Coupons**) relating to interest bearing Notes in bearer form and, where applicable in the case of such Notes, talons for further Coupons (the **Talons**) (the **Couponholders**) are entitled to the benefit of, are bound by, and are deemed to have notice of, all the provisions of the Trust Deed and are deemed to have notice of those provisions applicable to them of the Agency Agreement.

As used in these Conditions, **Tranche** means Notes which are identical in all respects and **Series** means a series of Notes comprising of one or more Tranches of Notes which are identical save for the issue date, issue price and/or the first payment of interest.

Source: PPL CORP, 10-K, February 17, 2017

Powered by Morningstar[®] Document Research[™]

The information contained herein may not be copied, adapted or distributed and is not warranted to be accurate, complete or timely. The user assumes all risks for any damages or losses arising from any use of this information, except to the extent such damages or losses cannot be limited or excluded by monifeshing the Best linearies and the accurate for timely. The user assumes all risks for any damages or losses arising from any use of this information,

Any reference in these Conditions to Final Terms shall be deemed to include a reference to Pricing Supplement, where relevant.

Form, Denomination and Title

The Notes are issued in bearer form (**Bearer Notes**) or in registered form (**Registered Notes**) in each case in the Specified Denomination(s) shown in the Final Terms provided that in the case of any Notes which are to be admitted to trading on a regulated market within the European Economic Area or offered to the public in a Member State of the European Economic Area in circumstances which require the publication of a Prospectus under the Prospectus Directive, the minimum Specified Denomination shall be $\in 100,000$ (or its equivalent in any other currency as at the date of issue of the relevant Notes).

All Registered Notes shall have the same Specified Denomination.

Unless the Note is an Exempt Note, the Note may be a Fixed Rate Note, a Floating Rate Note, a Zero Coupon Note, an Index Linked Interest Note, an Index Linked Redemption Note or a combination of any of the foregoing or any other kind of Note, depending upon the Interest and Redemption/Payment Basis shown in the Final Terms.

If the Note is an Exempt Note, the Note may be a Fixed Rate Note, a Floating Rate Note, a Zero Coupon Note, an Index Linked Interest Note, an Index Linked Redemption Note or a combination of any of the foregoing or any other kind of Note, depending upon the Interest and Redemption/Payment Basis shown in the Pricing Supplement.

Bearer Notes are serially numbered and are issued with Coupons (and, where appropriate, a Talon) attached, save in the case of Zero Coupon Notes in which case references to interest (other than in relation to interest due after the Maturity Date), Coupons and Talons in these Conditions are not applicable.

Registered Notes are represented by registered certificates (**Certificates**) and, save as provided in Condition 2(c) (Exercise of Options or Partial Redemption in Respect of Registered Notes), each Certificate shall represent the entire holding of Registered Notes by the same holder.

Title to the Bearer Notes and the Coupons and Talons shall pass by delivery. Title to the Registered Notes shall pass by registration in the register that the Issuers shall procure to be kept by the Registrar in accordance with the provisions of the Agency Agreement (the **Register**). Except as ordered by a court of competent jurisdiction or as required by law, the holder (as defined below) of any Note, Coupon or Talon shall be deemed to be and may be treated as its absolute owner for all purposes whether or not it is overdue and regardless of any notice of ownership, trust or an interest in it, any writing on it (or on the Certificate representing it) or its theft or loss (or that of the related Certificate) and no person shall be liable for so treating the holder.

In these Conditions, Noteholder means the bearer of any Bearer Note or the person in whose name a Registered Note is registered (as the case may be), holder (in relation to a Note, Coupon or Talon) means the bearer of any Bearer Note, Coupon or Talon or the person in whose name a Registered Note is registered (as the case may be) and capitalised terms have the meanings given to them in the Final Terms, the absence of any such meaning indicating that such term is not applicable to the Notes.

Source: PPL CORP, 10-K, February 17, 2017

Powered by Morningstar[®] Document ResearchSM

The information contained herein may not be copied, adapted or distributed and is not warranted to be accurate, complete or timely. The user assumes all risks for any damages or losses arising from any use of this information,

For so long as any of the Notes is represented by a Global Note held on behalf of Euroclear and/or Clearstream, Luxembourg, each person (other than Euroclear or Clearstream, Luxembourg) who is for the time being shown in the records of Euroclear, Clearstream, Luxembourg as the holder of a particular nominal amount of such Notes (in which regard any certificate or other document issued by Euroclear or Clearstream, Luxembourg as to the nominal amount of such Notes standing to the account of any person shall be conclusive and binding for all purposes save in the case of manifest error) shall be treated by the Issuer, the Note Trustee and the Agents as the holder of such nominal amount of such Notes for all purposes other than with respect to the payment of principal or interest on such nominal amount of such Notes, for which purpose the bearer of the relevant Bearer Global Note or the registered holder of the relevant Registered Global Note shall be treated by the Issuer, the Note Trustee and any Agent as the holder of such nominal amount of such Notes in accordance with and subject to the terms of the relevant Global Note and the expressions Noteholder and holder of Notes and related expressions shall be construed accordingly.

2. No Exchange of Notes and Transfers of Registered Notes

- (a) No Exchange of Notes: Registered Notes may not be exchanged for Bearer Notes. Bearer Notes of one Specified Denomination may not be exchanged for Bearer Notes of another Specified Denomination. Bearer Notes may not be exchanged for Registered Notes.
- (b) Transfer of Registered Notes: One or more Registered Notes may be transferred upon the surrender (at the specified office of the Registrar or any Transfer Agent) of the Certificate representing such Registered Notes to be transferred, together with the form of transfer endorsed on such Certificate, (or another form of transfer substantially in the same form and containing the same representations and certifications (if any), unless otherwise agreed by the Relevant Issuer), duly completed and executed and any other evidence as the Registrar or Transfer Agent may reasonably require. In the case of a transfer of part only of a holding of Registered Notes represented by one Certificate, a new Certificate shall be issued to the transferee in respect of the part transferred and a further new Certificate in respect of the balance of the holding not transferred shall be issued to the transferor. All transfers of Notes and entries on the Register will be made subject to the detailed regulations concerning transfers of Notes scheduled to the Agency Agreement. The regulations may be changed by the Issuers, with the prior written approval of the Registrar and the Note Trustee. A copy of the current regulations will be made available by the Registrar to any Noteholder upon request.
- (c) Exercise of Options or Partial Redemption in Respect of Registered Notes: In the case of an exercise of a Relevant Issuer's or Noteholders' option in respect of, or a partial redemption of, a holding of Registered Notes represented by a single Certificate, a new Certificate shall be issued to the holder to reflect the exercise of such option or in respect of the balance of the holding not redeemed. In the case of a partial exercise of an option resulting in Registered Notes of the same holding having different terms, separate Certificates shall be issued in respect of those Notes of that holding that have the same terms. New Certificates shall only be issued against surrender of the existing Certificates to the Registered Notes, a new Certificate representing the enlarged holding shall only be issued against surrender of the Certificate representing the existing holding.
- (d) Delivery of New Certificates: Each new Certificate to be issued pursuant to Conditions 2(b) (*Transfer of Registered Notes*) or (c) (*Exercise of Options or Partial Redemption in Respect of Registered Notes*) shall be available for delivery within three business days of receipt of the form of transfer or Exercise

Source: PPL CORP, 10-K, February 17, 2017

Powered by Morningstar[®] Document Research[™]

The information contained herein may not be copied, adapted or distributed and is not warranted to be accurate, complete or timely. The user assumes all risks for any damages or losses arising from any use of this information, except to the extent such damages or losses cannot be limited or excluded by annihilable law. Past financial orformance is no automation of finite article.

Notice (as defined in Condition 6(f) (*Redemption at the Option of Noteholders*)) and surrender of the Certificate for exchange. Delivery of the new Certificate(s) shall be made at the specified office of the Transfer Agent or of the Registrar (as the case may be) to whom delivery or surrender of such form of transfer, Exercise Notice or Certificate shall have been made or, at the option of the holder making such delivery or surrender as aforesaid and as specified in the relevant form of transfer, Exercise Notice or otherwise in writing, be mailed by uninsured post at the risk of the holder entitled to the new Certificate to such address as may be so specified, unless such holder requests otherwise and pays in advance to the relevant Transfer Agent the costs of such other method of delivery and/or such insurance as it may specify. In this Condition 2(d) (Delivery of New Certificates), business day means a day, other than a Saturday or Sunday, on which banks are open for business in the place of the specified office of the relevant Transfer Agent or the Registrar (as the case may be).

- (e) Transfers Free of Charge: Transfers of Notes and Certificates on registration, transfer, exercise of an option or partial redemption shall be effected without charge by or on behalf of the Relevant Issuer, the Registrar or the Transfer Agents, but upon payment of any tax or other governmental charges that may be imposed in relation to it (or the giving of such indemnity as the Registrar or the relevant Transfer Agent may require).
- (f) Closed Periods: No Noteholder may require the transfer of a Registered Note to be registered (i) during the period of 15 days ending on the due date for redemption of that Note, (ii) during the period of 15 days prior to any date on which Notes may be called for redemption by the Relevant Issuer at its option pursuant to Condition 6(e) (*Redemption at the Option of the Relevant Issuer*), (iii) after any such Note has been called for redemption or (iv) during the period of seven days ending on (and including) any Record Date.

3. Status

The Notes and the Coupons relating to them constitute (subject to Condition 4 (Negative Pledge and Restriction on Distribution of Dividends)) direct, general, unconditional and unsecured obligations of the Issuers and shall at all times rank pari passu and without any preference among themselves. The payment obligations of the Issuers under the Notes and the Coupons relating to them shall, save for such exceptions as may be provided by applicable legislation and subject to Condition 4 (Negative Pledge and Restriction on Distribution of Dividends), at all times rank at least equally with all other unsecured and unsubordinated indebtedness of the Issuers present and future.

Negative Pledge and Restriction on Distribution of Dividends

- (a) Negative Pledge: So long as any Note or Coupon remains outstanding (as defined in the Trust Deed), the Relevant Issuer will ensure that no Relevant Indebtedness (as defined below) of the Relevant Issuer and no guarantee by the Relevant Issuer of any Relevant Indebtedness of any person will be secured by a mortgage, charge, lien, pledge or other security interest (each a Security Interest) upon, or with respect to, any of the present or future business, undertaking, assets or revenues (including any uncalled capital) of the Relevant Issuer unless the Relevant Issuer, before or at the same time as the creation of the Security Interest, takes any and all action necessary to ensure that:
 - (i) all amounts payable by the Relevant Issuer under the Notes, the Coupons and the Trust Deed are secured equally and rateably with the Relevant Indebtedness or guarantee, as the case may be, by the same Security Interest, in each case to the satisfaction of the Note Trustee; or

Source: PPL CORP, 10-K, February 17, 2017

Powered by Morningstar * Document Research SM

The information contained herein may not be copied, adapted or distributed and is not warranted to be accurate, complete or timely. The user assumes all risks for any damages or losses arising from any use of this information, except to the extent such damages or losses cannot be limited or excluded by applicable law. Past financial performance is no quarantee of future results

- (ii) such other Security Interest or guarantee or other arrangement (whether or not including the giving of a Security Interest) is provided in respect of all amounts payable by the Relevant Issuer under the Notes, the Coupons and the Trust Deed either (A) as the Note Trustee shall in its absolute discretion deem not materially less beneficial to the interests of the Noteholders or (B) as shall be approved by an Extraordinary Resolution (as defined in the Trust Deed) of the Noteholders.
- (b) Restriction on distribution of dividends: So long as any Note or Coupon remains outstanding (as defined in the Trust Deed), the Relevant Issuer shall not at any time declare or make a distribution (as defined in Section 1000 of the Corporation Tax Act 2010) or grant a loan or any other credit facility to any of its shareholders unless (1) immediately following the occurrence of any such event, the Net Debt (as defined below) at such time would not exceed 85 per cent. of the Regulatory Asset Base relating to the year in which the relevant distribution or grant was first declared or made; and (2) written certification thereof, signed by two directors of the Relevant Issuer, has been provided to the Note Trustee on or prior to such distribution or grant. Such certification may be relied upon by the Note Trustee without further enquiry or evidence and, if relied upon by the Note Trustee, shall be conclusive and binding on all parties whether or not addressed to each such party.

(c) **Definitions:** In this Condition:

borrowed money means (i) money borrowed, (ii) liabilities under or in respect of any acceptance or acceptance credit or (iii) any notes, bonds, debentures, debenture stock, loan stock or other securities offered, issued or distributed whether by way of public offer, private placing, acquisition consideration or otherwise and whether issued for cash or in whole or in part for a consideration other than cash.

Net Debt at any time, means the aggregate amount of all indebtedness for borrowed money of the Relevant Issuer at such time less the aggregate of:

- (i) amounts credited to current accounts or deposits and certificates of deposit (with a term not exceeding three months) at, or issued by, any bank, building society or other financial institution;
- (ii) cash in hand;
- (iii) the lower of book and market value (calculated, where relevant, by reference to their bid price) of gilts issued by the United Kingdom Government; and
- (iv) subordinated intra-group items, loans from Affiliates (as defined in Condition 7 below) and shareholder loans,

in each case beneficially owned by the Relevant Issuer and in each case so that no amount shall be included or excluded more than once.

Regulatory Asset Base means in respect of any year, the regulatory asset base of the Relevant Issuer most recently published and as last determined and notified to the Relevant Issuer in respect of such year by the Great Britain Office of the Gas and Electricity Markets (**Ofgem**) or any successor of Ofgem (interpolated as necessary and adjusted for additions to the regulatory asset base of the Relevant Issuer and adjusted as appropriate for out-term inflation/regulatory depreciation in respect of the Relevant Issuer).

Source: PPL CORP, 10-K, February 17, 2017

Powered by Morningstar * Document Research SM

The information contained herein may not be copied, adapted or distributed and is not warranted to be accurate, complete or timely. The user assumes all risks for any damages or losses arising from any use of this information, except to the extent such damages or losses cannot be limited or excluded by applicable law. Past financial performance is no quarantee of firitum results

Relevant Indebtedness means:

- (i) any present or future indebtedness (whether being principal, premium, interest or other amounts) in the form of or represented by bonds, notes, debentures, debenture stock, loan stock or other securities, whether issued for cash or in whole or in part for a consideration other than cash, and which are or are capable of being quoted, listed or ordinarily dealt in on any stock exchange or recognised over-the-counter or other securities market;
- (ii) monies borrowed or raised from, or any acceptance credit opened by, a bank, building society or other financial institution; and
- (iii) any leasing or hire purchase agreement which would be treated as a finance lease in the accounts of the relevant person.

Any reference to an obligation being "guaranteed" shall include a reference to an indemnity being given in respect of that obligation.

5. Interest and other Calculations

(a) Interest on Fixed Rate Notes: Each Fixed Rate Note bears interest on its outstanding nominal amount from the Interest Commencement Date at the rate per annum (expressed as a percentage) equal to the Rate of Interest, such interest being payable in arrear on each Interest Payment Date. The amount of interest payable shall be determined in accordance with Condition 5(f) (Calculations).

(b) Interest on Floating Rate Notes:

- (i) Interest Payment Dates: Each Floating Rate Note bears interest on its outstanding nominal amount from the Interest Commencement Date at the rate per annum (expressed as a percentage) equal to the Rate of Interest, such interest being payable in arrear on each Interest Payment Date. The amount of interest payable shall be determined in accordance with Condition 5(f) (Calculations). Such Interest Payment Date(s) is/are either shown in the Final Terms as Specified Interest Payment Date sor, if no Specified Interest Payment Date(s) is/are shown in the Final Terms, Interest Payment Date shall mean each date which falls the number of months or other period shown in the Final Terms as the Interest Period after the preceding Interest Payment Date or, in the case of the first Interest Payment Date, after the Interest Commencement Date.
- (ii) Business Day Convention: If any date referred to in these Conditions that is specified to be subject to adjustment in accordance with a Business Day Convention would otherwise fall on a day that is not a Business Day, then, if the Business Day Convention specified is (A) the Floating Rate Business Day Convention, such date shall be postponed to the next day that is a Business Day unless it would thereby fall into the next calendar month, in which event (x) such date shall be brought forward to the immediately preceding Business Day and (y) each subsequent such date shall be the last Business Day of the month in which such date would have fallen had it not been subject to adjustment, (B) the Following Business Day Convention, such date shall be postponed to the next day that is a Business Day Convention, such date shall be postponed to the next day that is a Business Day unless it would thereby fall into the next day that is a Business Day, (C) the Modified Following Business Day Convention, such date shall be postponed to the next day that is a Business Day unless it would thereby fall into the next calendar month, in which event such date shall be brought forward to the immediately preceding Business

Powered by Morningstar³ Document Research^{5M}

The information contained herein may not be copied, adapted or distributed and is not warranted to be accurate, complete or timely. The user assumes all risks for any damages or losses arising from any use of this information, except to the extent such damages or losses cannot be limited or excluded by applicable law. Past financial performance is no quarantee of future results

Day Convention, such date shall be brought forward to the immediately preceding Business Day.

Rate of Interest for Floating Rate Notes: The Rate of Interest in respect of Floating Rate Notes for each Interest Accrual Period shall be determined in the manner specified in the Final Terms and the provisions below relating to either ISDA Determination or Screen Rate Determination shall apply, depending upon which is specified in the Final Terms.

(A) ISDA Determination for Floating Rate Notes

> Where ISDA Determination is specified in the Final Terms as the manner in which the Rate of Interest is to be determined, the Rate of Interest for each Interest Accrual Period shall be determined by the Calculation Agent as a rate equal to the relevant ISDA Rate. For the purposes of this sub-paragraph (A), ISDA Rate for an Interest Accrual Period means a rate equal to the Floating Rate that would be determined by the Calculation Agent under a Swap Transaction under the terms of an agreement incorporating the ISDA Definitions and under which:

- the Floating Rate Option is as specified in the relevant Final Terms (x)
- the Designated Maturity is a period specified in the relevant Final Terms and (y)
- (z) the relevant Reset Date is the first day of that Interest Accrual Period unless otherwise specified in the relevant Final Terms.

For the purposes of this sub-paragraph (A), Floating Rate, Calculation Agent, Floating Rate Option, Designated Maturity, Reset Date and Swap Transaction have the meanings given to those terms in the ISDA Definitions.

- (B) Screen Rate Determination for Floating Rate Notes
 - (x) Where Screen Rate Determination is specified in the Final Terms as the manner in which the Rate of Interest is to be determined, the Rate of Interest for each Interest Accrual Period will, subject as provided below, be either:

(1) the offered quotation; or

(2)the arithmetic mean of the offered quotations,

(expressed as a percentage rate per annum) for the Reference Rate (being either LIBOR or EURIBOR, as specified in the applicable Final Terms) which appears or appear, as the case may be, on the Relevant Screen Page as at either 11.00 a.m. (London time in the case of LIBOR or Brussels time in the case of EURIBOR) on the Interest Determination Date in question as determined by the Calculation Agent. If five or more of such offered quotations are available on the Relevant Screen Page, the highest (or, if there is more than one such highest quotation, one only of such quotations) and the lowest (or, if there is more than one such lowest quotation, one only of such

Powered by Morningstar* Document Research^{5*}

(iii)

The information contained herein may not be copied, ac except to the extent such damages or losses cannot be adapted or distributed and is not warranted to be accurate, complete or timely. The user assumes all risks for any damages or losses arising from any use of this information, e limited or excluded by applicable law. Past financial performance is no guarantee of future results.

quotations) shall be disregarded by the Calculation Agent for the purpose of determining the arithmetic mean of such offered quotations.

If the Reference Rate from time to time in respect of Floating Rate Notes is specified in the Final Terms as being other than LIBOR or EURIBOR, the Rate of Interest in respect of such Notes will be determined as provided in the Final Terms.

- (y) if the Relevant Screen Page is not available, or if sub-paragraph (x)(1) applies and no such offered quotation appears on the Relevant Screen Page or if sub paragraph (x)(2) above applies and fewer than three such offered quotations appear on the Relevant Screen Page in each case as at the time specified above, subject as provided below, the Calculation Agent shall request, if the Reference Rate is LIBOR, the principal London office of each of the Reference Banks or, if the Reference Rate is EURIBOR, the principal Euro-zone office of each of the Reference Banks, to provide the Calculation Agent with its offered quotation (expressed as a percentage rate per annum) for the Reference Rate is EURIBOR, at approximately 11.00 a.m. (London time), or if the Reference Rate is EURIBOR, at approximately 11.00 a.m. (Brussels time) on the Interest Determination Date in quotations, the Rate of Interest for such Interest Accrual Period shall be the arithmetic mean of such offered quotations as determined by the Calculation Agent; and
- if paragraph (y) above applies and the Calculation Agent determines that fewer than two Reference (z) Banks are providing offered quotations, subject as provided below, the Rate of Interest shall be the arithmetic mean of the rates per annum (expressed as a percentage) as communicated to (and at the request of) the Calculation Agent by the Reference Banks or any two or more of them, at which such banks were offered, if the Reference Rate is LIBOR, at approximately 11.00 a.m. (London time) or, if the Reference Rate is EURIBOR, at approximately 11.00 a.m. (Brussels time) on the relevant Interest Determination Date, deposits in the Specified Currency for a period equal to that which would have been used for the Reference Rate by leading banks in, if the Reference Rate is LIBOR, the London inter-bank market or, if the Reference Rate is EURIBOR, the Euro-zone inter-bank market, as the case may be, or, if fewer than two of the Reference Banks provide the Calculation Agent with such offered rates, the offered rate for deposits in the Specified Currency for a period equal to that which would have been used for the Reference Rate, or the arithmetic mean of the offered rates for deposits in the Specified Currency for a period equal to that which would have been used for the Reference Rate, at which, if the Reference Rate is LIBOR, at approximately 11.00 a.m. (London time) or, if the Reference Rate is EURIBOR, at approximately 11.00 a.m. (Brussels time), on the relevant Interest Determination Date, any one or more banks (which bank or banks is or are in the opinion of the Note Trustee and the Relevant Issuer suitable for

Source⁻ PPL CORP, 10-K, February 17, 2017

Powered by Morningstar[®] Document Researchsm

The information contained herein may not be copied, adapted or distributed and is not warranted to be accurate, complete or timely. The user assumes all risks for any damages or losses arising from any use of this information, except to the extent such damages or losses cannot be limited or excluded by another losses arising from any use of this information,

such purpose) informs the Calculation Agent it is quoting to leading banks in, if the Reference Rate is LIBOR, the London inter-bank market or, if the Reference Rate is EURIBOR, the Euro-zone inter-bank market, as the case may be, provided that, if the Rate of Interest cannot be determined in accordance with the foregoing provisions of this paragraph, the Rate of Interest shall be determined as at the last preceding Interest Determination Date (though substituting, where a different Margin or Maximum or Minimum Rate of Interest is to be applied to the relevant Interest Accrual Period from that which applied to the last preceding Interest Accrual Period, the Margin or Maximum or Minimum Rate of Interest Accrual Period, in place of the Margin or Maximum or Minimum Rate of Interest Accrual Period, in place of the Margin or Maximum or Minimum Rate of Interest Accrual Period, in place of the Margin or Maximum or Minimum Rate of Interest Accrual Period, in place of the Margin or Maximum or Minimum Rate of Interest Accrual Period).

- (c) Zero Coupon Notes: Where a Note the Interest Basis of which is specified to be zero coupon is repayable prior to the Maturity Date and is not paid when due, the amount due and payable prior to the Maturity Date shall be the Early Redemption Amount of such Note. As from the Maturity Date, the Rate of Interest for any overdue principal of such a Note shall be a rate per annum (expressed as a percentage) equal to the Amortisation Yield (as described in Condition 6(b)(i) (Early Redemption:).
- (d) Accrual of Interest: Interest shall cease to accrue on each Note on the due date for redemption unless, upon due presentation, payment is improperly withheld or refused, in which event interest shall continue to accrue (both before and after judgment) at the Rate of Interest in the manner provided in this Condition 5 (Interest and other Calculations) to the Relevant Date (as defined in Condition 10 (Taxation)).

(e) Margin, Maximum/Minimum Rates of Interest, Redemption Amounts and Rounding:

- (i) If any Margin is specified in the Final Terms (either (x) generally, or (y) in relation to one or more Interest Accrual Periods), an adjustment shall be made to all Rates of Interest, in the case of (x), or the Rates of Interest for the specified Interest Accrual Periods, in the case of (y), calculated in accordance with Condition 5(b) (Interest on Floating Rate Notes) above by adding (if a positive number) or subtracting the absolute value (if a negative number) of such Margin, subject always to the next paragraph.
- (ii) If any Maximum or Minimum Rate of Interest or Redemption Amount is specified in the Final Terms, then any Rate of Interest or Redemption Amount shall be subject to such maximum or minimum, as the case may be.
- (iii) For the purposes of any calculations required pursuant to these Conditions (unless otherwise specified), (x) all percentages resulting from such calculations shall be rounded, if necessary, to the nearest one hundred-thousandth of a percentage point (with halves being rounded up), (y) all figures shall be rounded to seven significant figures (with halves being rounded up) and (z) all currency amounts that fall due and payable shall be rounded to the nearest unit of such currency (with halves being rounded up), save in the case of yen, which shall be rounded down to the nearest yen. For these purposes unit means the lowest amount of such currency that is available as legal tender in the countries of such currency.
- (f) **Calculations:** The amount of interest payable per Calculation Amount in respect of any Note for any Interest Accrual Period shall be equal to the product of the Rate of Interest, the Calculation Amount specified in the Final, Terms, and the Day Count Fraction for such Interest Accrual Period, unless an

The information contained herein may not be copied, adapted or distributed and is not warranted to be accurate, complete or timely. The user assumes all risks for any damages or losses arising from any use of this information, except to the extent such damages or losses cannot be limited or excluded by anolicable law Pact linancial nerformance is no guarantee of future results.

Interest Amount (or a formula for its calculation) is applicable to such Interest Accrual Period, in which case the amount of interest payable per Calculation Amount in respect of such Note for such Interest Accrual Period shall equal such Interest Amount (or be calculated in accordance with such formula). Where any Interest Period comprises two or more Interest Accrual Periods, the amount of interest payable per Calculation Amount in respect of such Interest Period shall be the sum of the Interest Amounts payable in respect of each of those Interest Accrual Periods. In respect of any other period for which interest is required to be calculated, the provisions above shall apply save that the Day Count Fraction shall be for the period for which interest is required to be calculated.

- Determination and Publication of Rates of Interest, Interest Amounts, Final Redemption Amounts, Early Redemption (g) Amounts and Optional Redemption Amounts: The Calculation Agent shall, as soon as practicable on each Interest Determination Date, or such other time on such date as the Calculation Agent may be required to calculate any rate or amount, obtain any quotation or make any determination or calculation, determine such rate and calculate the Interest Amounts in respect of each denomination of the Notes for the relevant Interest Accrual Period, Interest Period or Interest Payment Date calculate the Final Redemption Amount, Early Redemption Amount or Optional Redemption Amount, obtain such quotation and/or make such determination or calculation, as the case may be, and cause the Rate of Interest and the Interest Amounts for each Interest Accrual Period, Interest Period or Interest Payment Date and, if required, the relevant Interest Payment Date and, if required to be calculated, the Final Redemption Amount, Early Redemption Amount or Optional Redemption Amount to be notified to the Note Trustee, the Relevant Issuer, each of the Paying Agents, the Noteholders, any other Calculation Agent appointed in respect of the Notes that is to make a further calculation upon receipt of such information and, if the Notes are listed on a stock exchange and the rules of such exchange or other relevant authority so require, such exchange or other relevant authority as soon as possible after their determination but in no event later than (i) the commencement of the relevant Interest Period, if determined prior to such time, in the case of notification to such exchange of a Rate of Interest and Interest Amount, or (ii) in all other cases, the fourth Business Day after such determination. Where any Interest Payment Date or Interest Period Date is subject to adjustment pursuant to Condition 5(b)(ii) (Interest on Floating Rate Notes), the Interest Amounts and the Interest Payment Date so published may subsequently be amended (or appropriate alternative arrangements made with the consent of the Note Trustee by way of adjustment) without notice in the event of an extension or shortening of the Interest Period. If the Notes become due and payable under Condition 12 (Events of Default), the accrued interest and the Rate of Interest payable in respect of the Notes shall nevertheless continue to be calculated as previously in accordance with this Condition but no publication of the Rate of Interest or the Interest Amount so calculated need be made unless the Note Trustee otherwise requires. The determination of any rate or amount, the obtaining of each quotation and the making of each determination or calculation by the Calculation Agent(s) shall (in the absence of manifest error) be final and binding upon all parties.
- (h) Linear Interpolation: Where "Linear Interpolation" is specified as applicable in respect of an Interest Period in the applicable Final Terms, the Rate of Interest for such Interest Period shall be calculated by the Agent by straight line linear interpolation by reference to two rates based on the relevant Reference Rate (where Screen Rate Determination is specified as applicable in the applicable Final Terms) or the relevant Floating Rate Option (where ISDA Determination is specified as applicable in the applicable Final Terms), one of which shall be determined as if the Designated Maturity were the period of time for which rates are available next shorter than the length of the relevant Interest Period and the other of which shall be determined as if the Designated Maturity were the period of time for which rates are available next longer than the length of the relevant Interest Period *provided however*

Source: PPL CORP, 10-K, February 17, 2017

Powered by Morningstar[®] Document Researchsm

The information contained herein may not be copied, adapted or distributed and is not warranted to be accurate, complete or timely. The user assumes all risks for any damages or losses arising from any use of this information, except to the extent such damages or losses cannot be limited or excluded by applicable law. Past financial performance is no quarantee of future results

that if there is no rate available for a period of time next shorter or, as the case may be, next longer, then the Agent shall determine such rate at such time and by reference to such sources as it determines appropriate.

- Determination or Calculation by Note Trustee: If the Calculation Agent does not at any time for any reason determine or calculate the Rate of Interest for an Interest Accrual Period or any Interest Amount, Final Redemption Amount, Early Redemption Amount or Optional Redemption Amount, or take any action that it is required to do pursuant to these Conditions, the Calculation Agent shall forthwith notify the Relevant Issuer, the Note Trustee and the Issuing and Paying Agent and the Note Trustee (whether or not it receives such notice) shall do so (or shall appoint an agent on its behalf to do so) and such determination or calculation shall be deemed to have been made by the Calculation Agent. In doing so, the Note Trustee shall apply the foregoing provisions of this Condition, with any necessary consequential amendments, to the extent that, in its opinion, it can do so, and, in all other respects it shall do so in such manner as it shall deem fair and reasonable in all the circumstances.
- Definitions: In these Conditions, unless the context otherwise requires, the following defined terms shall have the meanings set (j) out below:

Business Day means:

- in the case of a currency other than euro, a day (other than a Saturday or Sunday) on which commercial banks and (i) foreign exchange markets settle payments in the principal financial centre for such currency and in each (if any) Business Centre; and/or
- in the case of euro, a day on which the TARGET System is operating (a TARGET Business Day) and a day (other than (ii) a Saturday or a Sunday) on which commercial banks and foreign exchange markets settle payments in each (if any) Business Centre.

Day Count Fraction means, in respect of the calculation of an amount of interest on any Note for any period of time (from and including the first day of such period to but excluding the last) (whether or not constituting an Interest Period or an Interest Accrual Period, the Calculation Period):

- (i) if Actual/Actual or Actual/Actual (ISDA) is specified in the Final Terms, the actual number of days in the Calculation Period divided by 365 (or, if any portion of that Calculation Period falls in a leap year, the sum of (A) the actual number of days in that portion of the Calculation Period falling in a leap year divided by 366 and (B) the actual number of days in that portion of the Calculation Period falling in a non-leap year divided by 365)
- if Actual/365 (Fixed) is specified in the Final Terms, the actual number of days in the Calculation Period divided by 365 (ii)
- (iii) if Actual/365 (Sterling) is specified in the Final Terms, the actual number of days in the Calculation Period divided by 365 or, in the case of an Interest Period Date falling in a leap year, 366
- (iv) if Actual/360 is specified in the Final Terms, the actual number of days in the Calculation Period divided by 360

The information contained herein may not be copied, adapted or distributed and is not warranted to be accurate, complete or timely. The user assumes all risks for any damages or losses arising from any use of this information, except to the extent such damages or losses cannot be limited or excluded by applicable law. Past financial performance is no guarantee of future results.

if 30/360, 360/360 or Bond Basis is specified in the Final Terms, the number of days in the Calculation Period divided (v) by 360, calculated on a formula basis as follows:

Day Count Fraction =
$$\frac{[360 \times (Y_2 - Y_1)] + [30 \times (M_2 - M_1) + (D_2 - D_1)]}{360}$$

where:

Y, is the year, expressed as a number, in which the first day of the Calculation Period falls;

 Y_2 is the year, expressed as a number, in which the day immediately following the last day included in the Calculation Period falls;

 M_1 is the calendar month, expressed as a number, in which the first day of the Calculation Period falls;

M, is the calendar month, expressed as a number, in which the day immediately following the last day included in the Calculation Period falls;

 D_1 is the first calendar day, expressed as a number, of the Calculation Period, unless such number would be 31, in which case D1 will be 30; and

 D_2 is the calendar day, expressed as a number, immediately following the last day included in the Calculation Period, unless such number would be 31 and D1 is greater than 29, in which case D2 will be 30

if 30E/360 or Eurobond Basis is specified in the Final Terms, the number of days in the Calculation Period divided by (vi) 360, calculated on a formula basis as follows:

Day Count Fraction =

 $[360 x (Y_2 - Y_1)] + [30 x (M_2 - M_1) + (D_2 - D_1)]$

where:

 Y_1 is the year, expressed as a number, in which the first day of the Calculation Period falls;

 Y_2 is the year, expressed as a number, in which the day immediately following the last day included in the Calculation Period falls:

M, is the calendar month, expressed as a number, in which the first day of the Calculation Period falls;

 M_2 is the calendar month, expressed as a number, in which the day immediately following the last day included in the Calculation Period falls;

D₁ is the first calendar day, expressed as a number, of the Calculation Period, unless such number would be 31, in which case D1 will be 30; and

Source: PPL CORP, 10-K, February 17, 2017

Powered by Morningstar[®] Document Research^{sk}

The information contained herein may not be copied, adapted or distributed and is not warranted to be accurate, complete or timely. The user assumes all risks for any damages or losses arising from any use of this information, except to the extent such damages or losses cannot be limited or excluded by applicable law. Past financial performance is no guarantee of future results.

 D_2 is the calendar day, expressed as a number, immediately following the last day included in the Calculation Period, unless such number would be 31, in which case D2 will be 30

(vii)

if 30E/360 (ISDA) is specified in the Final Terms, the number of days in the Calculation Period divided by 360, calculated on a formula basis as follows:

Day Count Fraction =
$$\frac{[360 \text{ x} (Y_2 - Y_1)] + [30 \text{ x} (M_2 - M_1) + (D_2 - D_1)]}{360}$$

where:

Y₁ is the year, expressed as a number, in which the first day of the Calculation Period falls;

 Y_2 is the year, expressed as a number, in which the day immediately following the last day included in the Calculation Period falls;

M, is the calendar month, expressed as a number, in which the first day of the Calculation Period falls;

 M_2 is the calendar month, expressed as a number, in which the day immediately following the last day included in the Calculation Period falls;

 D_1 is the first calendar day, expressed as a number, of the Calculation Period, unless (i) that day is the last day of February or (ii) such number would be 31, in which case D2 will be 30; and

 D_2 is the calendar day, expressed as a number, immediately following the last day included in the Calculation Period, unless (i) that day is the last day of February but not the Maturity Date or (ii) such number would be 31, in which case D2 will be 30

- if Actual/Actual-ICMA is specified in the Final Terms, (viii)
 - if the Calculation Period is equal to or shorter than the Determination Period during which it falls, the number of (a) days in the Calculation Period divided by the product of (x) the number of days in such Determination Period and (y) the number of Determination Periods normally ending in any year; and
 - (b) if the Calculation Period is longer than one Determination Period, the sum of:
 - the number of days in such Calculation Period falling in the Determination Period in which it begins (x) divided by the product of (1) the number of days in such Determination Period and (2) the number of Determination Periods normally ending in any year; and
 - (y) the number of days in such Calculation Period falling in the next Determination Period divided by the product of (1) the number of days in such Determination Period and (2) the number of Determination Periods normally ending in any year

Source: PPL CORP, 10-K, February 17, 2017

Powered by Morningstar® Document Research⁵

The information contained herein may not be copied, adapted or distributed and is not warranted to be accurate, complete or timely. The user assumes all risks for any damages or losses arising from any use of this information, except to the extent such damages or losses cannot be limited or excluded by applicable law. Past financial performance is no quarantee of future results

where:

Determination Period means the period from and including a Determination Date in any year to but excluding the next Determination Date and

Determination Date means the date(s) specified as such in the Final Terms or, if none is so specified, the Interest Payment Date(s)

Designated Maturity means, in relation to Screen Rate Determination, the period of time designated in the Reference Rate.

Euro-zone means the region comprised of member states of the European Union that adopt the single currency in accordance with the Treaty establishing the European Community, as amended.

Interest Accrual Period means the period beginning on (and including) the Interest Commencement Date and ending on (but excluding) the first Interest Period Date and each successive period beginning on (and including) an Interest Period Date and ending on (but excluding) the next succeeding Interest Period Date.

Interest Amount means:

- in respect of an Interest Accrual Period, the amount of interest payable per Calculation Amount for that Interest Accrual (i) Period and which, in the case of Fixed Rate Notes, and unless otherwise specified in the Final Terms, shall mean the Fixed Coupon Amount or Broken Amount specified in the Final Terms as being payable on the Interest Payment Date ending the Interest Period of which such Interest Accrual Period forms part; and
- (ii) in respect of any other period, the amount of interest payable per Calculation Amount for that period.

Interest Commencement Date means the Issue Date or such other date as may be specified in the Final Terms.

Interest Determination Date means, with respect to a Rate of Interest and Interest Accrual Period, the date specified as such in the Final Terms or, if none is so specified, (i) the first day of such Interest Accrual Period if the Specified Currency is Sterling or (ii) the day falling two Business Days in London for the Specified Currency prior to the first day of such Interest Accrual Period if the Specified Currency is neither Sterling nor euro or (iii) the day falling two TARGET Business Days prior to the first day of such Interest Accrual Period if the Specified Currency is euro.

Interest Period means the period beginning on and including the Interest Commencement Date and ending on but excluding the first Interest Payment Date and each successive period beginning on and including an Interest Payment Date and ending on but excluding the next succeeding Interest Payment Date.

Interest Period Date means each Interest Payment Date unless otherwise specified in the Final Terms.

ISDA Definitions means the 2006 ISDA Definitions, as published by the International Swaps and Derivatives Association, Inc..

Powered by Morningstar's Document Researchs

The information contained herein may not be copied, adapted or distributed and is not warranted to be accurate, complete or timely. The user assumes all risks for any damages or losses arising from any use of this information, except to the extent such damages or losses cannot be limited or excluded by applicable law. Past financial performance is no quarantee of future results.

Rate of Interest means the rate of interest payable from time to time in respect of this Note and that is either specified or calculated in accordance with the provisions in the Final Terms.

Reference Banks means, in the case of a determination of LIBOR, the principal London office of four major banks in the London inter-bank market and, in the case of a determination of EURIBOR, the principal Euro-zone office of four major banks in the Euro-zone inter-bank market, in each case selected by the Calculation Agent or as specified in the Final Terms.

Reference Rate means the rate specified as such in the Final Terms (being either LIBOR or EURIBOR).

Relevant Screen Page means such page, section, caption, column or other part of a particular information service as may be specified in the Final Terms.

Specified Currency means the currency specified as such in the Final Terms or, if none is specified, the currency in which the Notes are denominated.

TARGET System means the Trans-European Automated Real-Time Gross Settlement Express Transfer (known as TARGET2) System which was launched on 19 November 2007 or any successor thereto.

- (k) Calculation Agent: The Relevant Issuer shall procure that there shall at all times be one or more Calculation Agents if provision is made for them in the Final Terms and for so long as any Note is outstanding (as defined in the Trust Deed). Where more than one Calculation Agent is appointed in respect of the Notes, references in these Conditions to the Calculation Agent shall be construed as each Calculation Agent performing its respective duties under the Conditions. If the Calculation Agent is unable or unwilling to act as such or if the Calculation Agent fails duly to establish the Rate of Interest for an Interest Accrual Period or to calculate any Interest Amount, Final Redemption Amount, Early Redemption Amount or Optional Redemption Amount, as the case may be, or to comply with any other requirement, the Relevant Issuer shall (with the prior approval of the Note Trustee) appoint a leading bank or financial institution engaged in the interbank market (or, if appropriate, money, swap or over-the-counter index options market) that is most closely connected with the calculation or determination to be made by the Calculation Agent (acting through its principal London office or any other office actively involved in such market) to act as such in its place. The Calculation Agent may not resign its duties without a successor having been appointed as aforesaid.
 - Adjustment to Rate of Interest: If, in respect of a Tranche of Notes, Ratings Downgrade Rate Adjustment is specified in the relevant Final Terms as being applicable, the Rate of Interest specified in the Final Terms (the Initial Rate of Interest) and payable on the Notes will be subject to adjustment from time to time in the event of a Rating Change or Rating Changes, within the period from and including the Issue Date of such Tranche of Notes to and including the date falling 18 months from such Issue Date (the Rating Change Period, with the final date of such Rating Change Period being the Rating Change Period End Date), which adjustment shall be determined as follows.

If, following a Rating Change within the Rating Change Period:

 the lowest Rating then assigned to the Notes is A- or A3 or higher, then (unless there is a subsequent Rating Change within the Rating Change Period) from and including the first Interest Payment Date following the Rating Change, the rate of interest payable on the Notes shall be the Initial Rate of Interest;

Source: PPL CORP, 10-K, February 17, 2017

Powered by Morningstar[®] Document ResearchSM

(l)

The information contained herein may not be copied, adapted or distributed and is not warranted to be accurate, complete or timely. The user assumes all risks for any damages or losses arising from any use of this information, except to the extent such damages or losses cannot be limited or excluded by another blaze. Best financial professional procession of future assumes all risks for any damages or losses arising from any use of this information,

- (ii) the lowest Rating then assigned to the Notes is BBB+ or Baa1, then (unless there is a subsequent Rating Change within the Rating Change Period) from and including the first Interest Payment Date following the Rating Change, the rate of interest payable on the Notes shall be the Initial Rate of Interest plus 0.25 per cent. per annum;
- (iii) the lowest Rating then assigned to the Notes is BBB or Baa2, then (unless there is a subsequent Rating Change within the Rating Change Period) from and including the first Interest Payment Date following the Rating Change, the rate of interest payable on the Notes shall be the Initial Rate of Interest plus 0.50 per cent. per annum; or
- (iv) the lowest Rating then assigned to the Notes is BBB- or Baa3 or lower, or if such Ratings are withdrawn by both of Moody's Investor Services Limited and Standard & Poor's Credit Market Services Europe Limited, then (unless there is a subsequent Rating Change within the Rating Change Period) from and including the first Interest Payment Date following the Rating Change the rate of interest payable on the Notes shall be the Initial Rate of Interest plus 0.75 per cent. per annum

in each case, the Revised Rate of Interest.

Following each Rating Change the Relevant Issuer will notify the Noteholders of the Revised Rate of Interest following such Rating Change in accordance with the provisions of Condition 18 (*Notices*) as soon as reasonably practicable after the occurrence of the Rating Change. If, in respect of an Interest Period (the **Relevant Interest Period**), there is more than one Rating Change, the Revised Rate of Interest which will apply for the succeeding Interest Period will be the Revised Rate of Interest resulting from the last Rating Change in the Relevant Interest Period.

There shall be no limit to the number of times that adjustments to the rate of interest payable on the Notes may be made pursuant to this Condition 5(l) during the Rating Change Period, provided always that at no time during the term of the Notes will the rate of interest payable on the Notes be less than the Initial Interest Rate or more than the Initial Interest Rate plus 0.75 per cent. per annum. For the avoidance of doubt, the rate of interest payable on the Notes from and including the first Interest Payment Date following the Rating Change Period End Date to maturity of the Notes shall be determined in accordance with the Ratings assigned to the Notes as of the Rating Change Period End Date.

Rating Agency means Standard & Poor's Credit Market Services Europe Limited or any of its subsidiaries and their successors or Moody's Investors Service Limited or any of its subsidiaries and their successors or any rating agency substituted for any of them (or any permitted substitute of them) by the Relevant Issuer from time to time with the prior written approval of the Note Trustee; and

Rating Change means the public announcement by any Rating Agency assigning a credit rating to the Notes of a change in, or confirmation of, the rating of the Notes or, as the case may be, of a credit rating being applied.

6. Redemption, Purchase and Options

(a) **Final Redemption:**

Source: PPL CORP, 10-K, February 17, 2017

Powered by Morningstar * Document Research SM

The information contained herein may not be copied, adapted or distributed and is not warranted to be accurate, complete or timely. The user assumes all risks for any damages or losses arising from any use of this information, except to the extent such damages or losses arising from any use of this information,

Unless previously redeemed, purchased and cancelled as provided below, each Note shall be finally redeemed on the Maturity Date specified in the Final Terms at its Final Redemption Amount (which, unless otherwise provided in the Final Terms, is its nominal amount).

(b) Early Redemption:

- (i) Zero Coupon Notes:
 - (A) The Early Redemption Amount payable in respect of any Zero Coupon Note, the Early Redemption Amount of which is not linked to an index and/or a formula, upon redemption of such Note pursuant to Condition 6(c) (*Redemption for Taxation Reasons*) or upon it becoming due and payable as provided in Condition 12 (*Events of Default*) shall be the Amortised Face Amount (calculated as provided below) of such Note unless otherwise specified in the Final Terms.
 - (B) Subject to the provisions of sub-paragraph (C) below, the Amortised Face Amount of any such Note shall be the scheduled Final Redemption Amount of such Note on the Maturity Date discounted at a rate per annum (expressed as a percentage) equal to the Amortisation Yield (which, if none is shown in the Final Terms, shall be such rate as would produce an Amortised Face Amount equal to the issue price of the Notes if they were discounted back to their issue price on the Issue Date) compounded annually.
 - (C) If the Early Redemption Amount payable in respect of any such Note upon its redemption pursuant to Condition 6(c) (*Redemption for Taxation Reasons*) or upon it becoming due and payable as provided in Condition 12 (*Events of Default*) is not paid when due, the Early Redemption Amount due and payable in respect of such Note shall be the Amortised Face Amount of such Note as defined in sub-paragraph (B) above, except that such sub-paragraph shall have effect as though the date on which the Note becomes due and payable were the Relevant Date. The calculation of the Amortised Face Amount in accordance with this subparagraph shall continue to be made (both before and after judgment) until the Relevant Date, unless the Relevant Date falls on or after the Maturity Date, in which case the amount due and payable shall be the scheduled Final Redemption Amount of such Note on the Maturity Date together with any interest that may accrue in accordance with Condition 5(c) (Zero Coupon Notes).

Where such calculation is to be made for a period of less than one year, it shall be made on the basis of the Day Count Fraction shown in the Final Terms.

- (ii) Other Notes: The Early Redemption Amount payable in respect of any Note (other than Notes described in (i) above), upon redemption of such Note pursuant to Condition 6(c) (Redemption for Taxation Reasons) or upon it becoming due and payable as provided in Condition 12 (Events of Default), shall be the Final Redemption Amount unless otherwise specified in the Final Terms.
- (c) **Redemption for Taxation Reasons**: The Notes may be redeemed at the option of the Relevant Issuer in whole, but not in part, on any Interest Payment Date (if this Note is either a Floating Rate Note or an Indexed Note) or at any time (if this Note is neither a Floating Rate Note nor an Indexed Note), on

Powered by Morningstar[®] Document Research[™]

The information contained herein may not be copied, adapted or distributed and is not warranted to be accurate, complete or timely. The user assumes all risks for any damages or losses cannot be limited or excluded by applicable law. Past linancial performance is no quarantee of future resulte

giving not less than 30 nor more than 60 days' notice to the Note Trustee and the Noteholders in accordance with Condition 18 (Notices) (which notice shall be irrevocable) at their Early Redemption Amount (as described in Condition 6(b) (Early Redemption) above) (together with interest accrued to the date fixed for redemption), if (i) the Relevant Issuer satisfies the Note Trustee immediately before the giving of such notice that it has or will become obliged to pay additional amounts as described under Condition 10 (Taxation) as a result of any change in, or amendment to, the laws or regulations of the United Kingdom or any political subdivision or any authority thereof or therein having power to tax, or any change in the application or official interpretation of such laws or regulations, which change or amendment becomes effective on or after the date on which agreement is reached to issue the first Tranche of the Notes, and (ii) such obligation cannot be avoided by the Relevant Issuer taking reasonable measures available to it, provided that no such notice of redemption shall be given earlier than 90 days prior to the earliest date on which the Relevant Issuer would be obliged to pay such additional amounts were a payment in respect of the Notes then due. Prior to the publication of any notice of redemption pursuant to this Condition 6(c) (Redemption for Taxation Reasons), the Relevant Issuer shall deliver to the Note Trustee a certificate signed by two directors of the Relevant Issuer stating that the obligation referred to in (i) above cannot be avoided by the Relevant Issuer taking reasonable measures available to it and the Note Trustee shall be entitled to accept such certificate as sufficient evidence of the satisfaction of the condition precedent set out in (ii) above, in which event it shall be conclusive and binding on Noteholders and Couponholders.

All Notes in respect of which any such notice is given shall be redeemed on the date specified in such notice in accordance with this Condition.

(d) Redemption for Indexation Reasons: Upon the occurrence of any Index Event (as defined below), the Relevant Issuer may, upon giving not less than 30 nor more than 60 days' notice to the Note Trustee and the holders of the Indexed Notes in accordance with Condition 18 (Notices), redeem all (but not some only) of the Indexed Notes of all Tranches on any Interest Payment Date at the Principal Amount Outstanding (adjusted in accordance with Condition 7(a) (Application of the Index Ratio)) plus accrued but unpaid interest. No single Tranche of Indexed Notes may be redeemed in these circumstances unless all the other Tranches of Indexed Notes linked to the same underlying Index are also redeemed at the same time. Before giving any such notice, the Relevant Issuer shall provide to the Note Trustee a certificate signed by two directors of the Relevant Issuer (a) stating that the Relevant Issuer is entitled to effect such redemption and setting forth a statement of facts showing that the conditions precedent to the right of the Relevant Issuer so to redeem have occurred and (b) confirming that the Relevant Issuer will have sufficient funds on such Interest Payment Date to effect such redemption. The Note Trustee shall be entitled to rely on such certificate without liability to any person.

All Notes in respect of which any such notice is given shall be redeemed on the date specified in such notice in accordance with this Condition.

Index Event means (i) if the Index Figure for three consecutive months falls to be determined on the basis of an Index Figure previously published as provided in Condition 7(b)(ii) (Delay in publication of Index) and the Note Trustee has been notified by the Issuing and Paying Agent or Agent Bank that publication of the Index has ceased or (ii) notice is published by Her Majesty's Treasury, or on its behalf, following a change in relation to the Index, offering a right of redemption to the holders of the Reference Gilt, and (in either case) no amendment or substitution of the Index has been advised by the Indexation Adviser to the Relevant Issuer and such circumstances are continuing.

The information contained herein may not be copied, adapted or distributed and is not warranted to be accurate, complete or timely. The user assumes all risks for any damages or losses arising from any use of this information, except to the extent such damages or losses cannot be limited or excluded by applicable law. Past financial performance is no quarantee of future results.

Redemption at the Option of the Relevant Issuer: If Call Option is specified in the Final Terms, the Relevant Issuer may, on giving not less than 15 nor more than 30 days' irrevocable notice to the Note Trustee and the Noteholders redeem all or, if so provided, some of the Notes on any Optional Redemption Date. Any such redemption of Notes shall be at their Optional Redemption Amount together with interest accrued up to (and including) the date fixed for redemption. Any such redemption or exercise must relate to Notes of a nominal amount at least equal to the Minimum Redemption Amount to be redeemed specified in the Final Terms and no greater than the Maximum Redemption Amount to be redeemed specified in the Final Terms.

All Notes in respect of which any such notice is given shall be redeemed on the date specified in such notice in accordance with this Condition.

In the case of a partial redemption the notice to Noteholders shall also contain the certificate numbers of the Bearer Notes, or in the case of Registered Notes shall specify the nominal amount of Registered Notes drawn and the holder(s) of such Registered Notes, to be redeemed, which shall have been drawn in such place as the Note Trustee may approve and in such manner as it deems appropriate, subject to compliance with any applicable laws and stock exchange or other relevant authority requirements.

In the case of a partial redemption of a Tranche of Notes represented by a New Global Note (as defined in the Trust Deed) pursuant to this Condition, the Notes to be redeemed (the Redeemed Notes) will be selected in accordance with the rules and procedures of Euroclear and/or Clearstream, Luxembourg (to be reflected in the records of Euroclear and Clearstream, Luxembourg as either a pool factor or a reduction in nominal amount, at their discretion), not more than 30 days prior to the date fixed for redemption.

Redemption at the Option of Noteholders: If Investor Put is specified in the Final Terms, the Relevant Issuer shall, at the (f) option of the holder of any such Note, upon the holder of such Note giving not less than 15 nor more than 30 days' notice to the Relevant Issuer (or such other notice period as may be specified in the Final Terms) redeem such Note on the Optional Redemption Date(s) (specified in the Final Terms) at its Optional Redemption Amount (specified in the Final Terms) together with interest accrued up to (and including) the date fixed for redemption.

To exercise such option the holder must deposit (in the case of Bearer Notes) such Note (together with all unmatured Coupons and unexchanged Talons) with any Paying Agent or (in the case of Registered Notes) the Certificate representing such Note(s) with the Registrar or any Transfer Agent at its specified office, together with a duly completed option exercise notice (Exercise Notice) in the form obtainable from any Paying Agent, the Registrar or any Transfer Agent (as applicable) within the notice period. No Note or Certificate so deposited and option exercised may be withdrawn (except as provided in the Agency Agreement) without the prior consent of the Relevant Issuer.

(g) Redemption at the Option of the Noteholders on a Restructuring Event

- (i) If Restructuring Put Option is specified in the Final Terms (and for the avoidance of doubt, the Investor Put is also specified in the Final Terms), and:
 - if, at any time while any of the Notes remains outstanding, a Restructuring Event (as defined below) occurs and (a) prior to the commencement of or during the Restructuring Period (as defined below):

Source: PPL CORP, 10-K, February 17, 2017

(e)

Powered by Morningstar[®] Document ResearchSM

The information contained herein any not be copied, adapted or distributed and is not warranted to be accurate, complete or timely. The user assumes all risks for any damages or losses arising from any use of this information, except to the extent such damages or losses cannot be limited or excluded by applicable law. Past financial performance is no ouarantee of future results.

- (A) an independent financial adviser (as described below) shall have certified in writing to the Note Trustee that such Restructuring Event will not be or is not, in its opinion, materially prejudicial to the interests of the Noteholders; or
- (B) if there are Rated Securities (as defined below), each Rating Agency (as defined below) that at such time has assigned a current rating to the Rated Securities confirms in writing to the Relevant Issuer at its request (which it shall make as set out below) that it will not be withdrawing or reducing the then current rating assigned to the Rated Securities by it from an investment grade rating (BBB-/Baa3, or their respective equivalents for the time being, or better) to a non-investment grade rating (BB+/Bal, or their respective equivalents for the time being, or worse) or, if the Rating Agency shall have already rated the Rated Securities below investment grade (as described above), the rating will not be lowered by one full rating category or more, in each case as a result, in whole or in part, of any event or circumstance comprised in or arising as a result of the applicable Restructuring Event,

the following provisions of this Condition 6(g) (*Redemption at the Option of the Noteholders on a Restructuring Event*) shall cease to have any further effect in relation to such Restructuring Event.

- (b) if, at any time while any of the Notes remains outstanding, a Restructuring Event occurs and (subject to Condition 6(g)(i)(a) (Redemption at the Option of the Noteholders on a Restructuring Event):
 - (A) within the Restructuring Period, either:
 - (i) if at the time such Restructuring Event occurs there are Rated Securities, a Rating Downgrade (as defined below) in respect of such Restructuring Event also occurs; or
 - (ii) if at such time there are no Rated Securities, a Negative Rating Event (as defined below) in respect of such Restructuring Event also occurs; and
 - (B) an independent financial adviser shall have certified in writing to the Note Trustee that such Restructuring Event is, in its opinion, materially prejudicial to the interests of the Noteholders (a Negative Certification),

then, unless at any time the Relevant Issuer shall have given notice under Condition 6(e) (*Redemption at the Option of the Relevant Issuer*) or the holder shall have given notice under Condition 6(f) (*Redemption at the Option of Noteholders*) (if applicable), the holder of each Note will, upon the giving of a Put Event Notice (as defined below), have the option (the **Restructuring Put Option**) to require the Relevant Issuer to redeem or, at the option of the Relevant Issuer, purchase (or procure the purchase of) that Note on the Put Date (as defined below), at its Optional Redemption Amount (specified in the Final Terms) together with (or, where purchased, together with an amount equal to) interest (if any) accrued to (but excluding) the Put Date..

Source: PPL CORP, 10-K, February 17, 2017

Powered by Morningstar[®] Document ResearchSM

The information contained herein may not be copied, adapted or distributed and is not warranted to be accurate, complete or timely. The user assumes all risks for any damages or losses arising from any use of this information, except to the extent such damages or losses cannot be limited or excluded by applicable law. Past financial performance is no quarantee of future results

A Restructuring Event shall be deemed not to be materially prejudicial to the interests of the Noteholders if, notwithstanding the occurrence of a Rating Downgrade or a Negative Rating Event, the rating assigned to the Rated Securities by any Rating Agency (as defined below) is subsequently increased to, or, as the case may be, there is assigned to the Notes or other unsecured and unsubordinated debt of the Relevant Issuer having an initial maturity of five years or more by any Rating Agency, an investment grade rating (BBB-/Baa3) or their respective equivalents for the time being) or better prior to any Negative Certification being issued.

Any Negative Certification shall be conclusive and binding on the Note Trustee, the Relevant Issuer and the Noteholders. The Relevant Issuer may, at any time, with the approval of the Note Trustee appoint an independent financial adviser for the purposes of this Condition 6(g) (Redemption at the Option of the Noteholders on a Restructuring Event). If, within five Business Days following the occurrence of a Rating Downgrade or a Negative Rating Event, as the case may be, in respect of a Restructuring Event, the Relevant Issuer shall not have appointed an independent financial adviser for the purposes of Condition 6(g)(i)(b)(B) and (if so required by the Note Trustee) the Note Trustee is indemnified and/or prefunded and/or secured to its satisfaction against the costs of such adviser, the Note Trustee may appoint an independent financial adviser for such purpose following consultation with the Relevant Issuer.

- (ii) Promptly upon the Relevant Issuer becoming aware that a Put Event (as defined below) has occurred, and in any event not later than 14 days after the occurrence of a Put Event, the Relevant Issuer shall, and at any time upon the Note Trustee if so requested by the holders of at least one-quarter in nominal amount of the Notes then outstanding shall, give notice (a Put Event Notice) to the Noteholders in accordance with Condition 18 (Notices) specifying the nature of the Put Event and the procedure for exercising the Restructuring Put Option.
- (iii) To exercise the Restructuring Put Option, the holder of a Note must comply with the provisions of Condition 6(f) (Redemption at the Option of Noteholders). The applicable notice period for the purposes of Condition 6(f) (Redemption at the Option of Noteholders), as applied to a Restructuring Put Option, shall be the period (the Put Period) of 45 days after that on which a Put Event Notice is given. Subject to the relevant Noteholder having complied with Condition 6(f) (Redemption at the Option of Noteholders), the Relevant Issuer shall redeem or, at the option of that Relevant Issuer, purchase (or procure the purchase of) the relevant Note on the fifteenth day after the date of expiry of the Put Period (the Put Date) unless previously redeemed or purchased.
- (iv) For the purposes of these Conditions:
 - Distribution Services Area means, in respect of a Relevant Issuer, the area specified as such in the distribution (a) licence granted to it on 1 October 2001 under section 6(1)(c) of the Electricity Act 1989 (as amended by section 30 of the Utilities Act 2000), as of the date of such distribution licence.
 - (b) A Negative Rating Event shall be deemed to have occurred if (1) a Relevant Issuer does not, either prior to or not later than 14 days after the date of the relevant Restructuring Event, seek, and thereupon use all reasonable endeavours to obtain, a rating of the Notes or any other unsecured and unsubordinated debt of that Relevant

Source: PPL CORP, 10-K, February 17, 2017

Powered by Morningstar* Document Research*

The information contained herein may not be copied, adapted or distributed and is not warranted to be accurate, complete or timely. The user assumes all risks for any damages or losses arising from any use of this information, except to the extent such damages or losses cannot be limited or excluded by applicable law. Past financial performance is no quarantee of future results

Issuer having an initial maturity of five years or more from a Rating Agency or (2) if it does so seek and use such endeavours, it is unable, as a result of such Restructuring Event, to obtain such a rating of at least investment grade (BBB-/Baa3, or their respective equivalents for the time being).

- (c) A **Put Event** occurs on the date of the last to occur of (1) a Restructuring Event, (2) either a Rating Downgrade or, as the case may be, a Negative Rating Event and (3) the relevant Negative Certification.
- (d) Rating Agency means Standard & Poor's Credit Market Services Europe Limited or any of its subsidiaries and their successors (Standard & Poor's) or Moody's Investors Service Limited or any of its subsidiaries and their successors (Moody's) or any rating agency substituted for any of them (or any permitted substitute of them) by the Relevant Issuer from time to time with the prior written approval of the Note Trustee.
- (e) A Rating Downgrade shall be deemed to have occurred in respect of a Restructuring Event if the then current rating assigned to the Rated Securities by any Rating Agency (whether provided by a Rating Agency at the invitation of the Relevant Issuer or by its own volition) is withdrawn or reduced from an investment grade rating (BBB-/Baa3), or their respective equivalents for the time being, or better) to a non-investment grade rating (BB+/Bal), or their respective equivalents for the time being, or worse) or, if the Rating Agency shall then have already rated the Rated Securities below investment grade (as described above), the rating is lowered one full rating category or more.
- (f) **Rated Securities** means the Notes, if at any time and for so long as they have a rating from a Rating Agency, and otherwise any other unsecured and unsubordinated debt of a Relevant Issuer having an initial maturity of five years or more which is rated by a Rating Agency.
- (g) **Restructuring Event** means the occurrence of any one or more of the following events:
 - (A) (i) the Secretary of State for Business, Innovation and Skills (or any successor) giving the Relevant Issuer written notice of any revocation of its Distribution Licence; or
 - (ii) the Relevant Issuer agreeing in writing with the Secretary of State for Business, Innovation and Skills (or any successor) to any revocation or surrender of its Distribution Licence; or
 - (iii) any legislation (whether primary or subordinate) being enacted which terminates or revokes the Distribution Licence of the Relevant Issuer;

except, in each such case, in circumstances where a licence or licences on substantially no less favourable terms is or are granted to the Relevant Issuer or a wholly-owned subsidiary of the Relevant Issuer where such subsidiary at the time of such grant either executes in favour of the Note Trustee an unconditional and irrevocable guarantee in respect of all Notes issued by the

Powered by Morningstar[™] Document Research[™]

The information contained herein may not be copied, adapted or distributed and is not warranted to be accurate, complete or timely. The user assumes all risks for any damages or losses arising from any use of this information, except to the extent such damages or losses cannot be limited or excluded by applicable law. Past financial performance is no quarantee of future results

Relevant Issuer in such form as the Note Trustee may approve or becomes the primary obligor under the Notes issued by the Relevant Issuer in accordance with Condition 13(c) (*Substitution*); or

- (B) any modification (other than a modification which is of a formal, minor or technical nature) being made to the terms and conditions upon which a Relevant Issuer is authorised and empowered under relevant legislation to distribute electricity in the Distribution Services Area unless two directors of such Issuer have certified in good faith to the Note Trustee that the modified terms and conditions are not materially less favourable to the business of that Relevant Issuer;
- (C) any legislation (whether primary or subordinate) is enacted which removes, qualifies or amends (other than an amendment which is of a formal, minor or technical nature) the duties of the Secretary of State for Business, Innovation and Skills (or any successor) and/or the Gas and Electricity Markets Authority (or any successor) under section 3A of the Electricity Act 1989 (as amended by the Utilities Act 2000) (as this may be amended from time to time) unless two directors of such Relevant Issuer have certified in good faith to the Note Trustee that such removal, qualification or amendment does not have a materially adverse effect on the financial condition of that Relevant Issuer.

(h) **Restructuring Period** means:

- (A) if at the time a Restructuring Event occurs there are Rated Securities, the period of 90 days starting from and including the day on which that Restructuring Event occurs; or
- (B) if at the time a Restructuring Event occurs there are no Rated Securities, the period starting from and including the day on which that Restructuring Event occurs and ending on the day 90 days following the later of (aa) the date (if any) on which the Relevant Issuer shall seek to obtain a rating as contemplated by the definition of Negative Rating Event; (bb) the expiry of the 14 days referred to in the definition of Negative Rating Event and (cc) the date on which a Negative Certification shall have been given to the Note Trustee in respect of that Restructuring Event.
- (i) A Rating Downgrade or a Negative Rating Event or a non-investment grade rating shall be deemed not to have occurred as a result or in respect of a Restructuring Event if the Rating Agency making the relevant reduction in rating or, where applicable, refusal to assign a rating of at least investment grade as provided in this Condition 6(g) (*Redemption at the Option of the Noteholders on a Restructuring Event*), does not announce or publicly confirm or inform the Relevant Issuer in writing at its request (which it shall make as set out in the following paragraph) that the reduction or, where applicable, declining to assign a rating of at least investment grade, was the result, in whole or in part, of any event or circumstance comprised in or arising as a result of the applicable Restructuring Event.

Powered by Morningstar[®] Document ResearchSM

The information contained herein may not be copied, adapted or distributed and is not warranted to be accurate, complete or timely. The user assumes all risks for any damages or losses arising from any use of this information, except to the extent such damages or losses cannot be limited or excluded by applicable law. Past financial performance is no numeration of future scrule.

The Relevant Issuer undertakes to contact the relevant Rating Agency immediately following that reduction, or where applicable the refusal to assign a rating of at least investment grade, to confirm whether that reduction, or refusal to assign a rating of at least investment grade was the result, in whole or in part, of any event or circumstance comprised in or arising as a result of the applicable Restructuring Event. The Relevant Issuer shall notify the Note Trustee immediately upon receipt of any such confirmation from the relevant Rating Agency.

- (h) **Purchases:** The Relevant Issuer may at any time purchase Notes (provided that all unmatured Coupons and unexchanged Talons relating thereto are attached thereto or surrendered therewith) in the open market or otherwise at any price.
- (i) Cancellation: All Notes purchased by or on behalf of the Relevant Issuer or its Subsidiaries may be surrendered for cancellation, in the case of Bearer Notes, by surrendering each such Note together with all unmatured Coupons and all unexchanged Talons to the Issuing and Paying Agent and, in the case of Registered Notes, by surrendering the Certificate representing such Notes to the Registrar and, in each case, if so surrendered, shall, together with all Notes redeemed by the Relevant Issuer, be cancelled forthwith (together with all unmatured Coupons and unexchanged Talons attached thereto or surrendered therewith). Any Notes so surrendered for cancellation may not be reissued or resold and the obligations of the Relevant Issuer in respect of any such Notes shall be discharged.

7. Indexation

This Condition 7 (Indexation) is applicable only if the relevant Final Terms specifies that the Notes are Index Linked Interest Notes and/or Index Linked Redemption Notes.

(a) Application of the Index Ratio

Each payment of interest in respect of the Index Linked Interest Notes shall be the amount provided in, or determined in accordance with, these Conditions, multiplied by the Index Ratio (or Limited Index Ratio in the case of Limited Indexed Notes) applicable to the month in which such payment falls to be made and rounded in accordance with Condition 5(e) (Margin, Maximum/Minimum Rates of Interest, Redemption Amounts and Rounding).

Each payment of principal in respect of the Index Linked Redemption Notes shall be the amount provided in, or determined in accordance with, these Conditions, multiplied by the Index Ratio (or Limited Index Ratio in the case of Limited Indexed Notes) applicable to the month in which such payment falls to be made and rounded in accordance with Condition 5(e) (Margin, Maximum/Minimum Rates of Interest, Redemption Amounts and Rounding).

(b) Changes in Circumstances Affecting the Index

(i) Change in base: If at any time and from time to time the Index is changed by the substitution of a new base therefore, then with effect from the calendar month from and including that in which such substitution takes effect (1) the definition of "Index" and "Index Figure" in Condition 8 (*Definitions*) shall be deemed to refer to the new date or month in substitution for January 1987 (or, as the case may be, to such other date or month as may have been substituted therefore); and (2) the new Base Index Figure shall be the product of the existing Base Index

The information contained herein may not be copied, adapted or distributed and is not warranted to be accurate, complete or timely. The user assumes all risks for any damages or losses arising from any use of this information, except to the extent such damages or losses cannot be limited or excluded by applicable law. Past financial performance is no quarantee of future results

Figure and the Index Figure immediately following such substitution, divided by the Index Figure immediately prior to such substitution.

Delay in publication of Index: If the Index Figure relating to any month (the relevant month) which is required to be (ii) taken account for the purposes of the determination of the Index Figure applicable for any date is not published on or before the fourteenth business day before the date on which any payment of interest or principal on the Notes is due (the date for payment), the Index Figure relating to the relevant month shall be (1) such substitute index figure (if any) as an Indexation Adviser considers to have been published by the Bank of England or, as the case may be, the United Kingdom Debt Management Office (or such other designated debt manager of Her Majesty's Treasury, from time to time) for the purposes of indexation of payments on the Reference Gilt or, failing such publication, on any one or more issues of index-linked Treasury Stock selected by the Indexation Adviser (and approved by the Note Trustee); or (1) if no such determination is made by such Indexation Adviser within 7 days, the Index Figure last published (or, if later, the substitute index figure last determined pursuant to Condition 7(b)(i) (Change in base)) before the date for payment.

(c) **Application of Changes**

Where the provisions of Condition 7(b)(ii) (Delay in publication of Index) apply, the determination of the Indexation Adviser as to the Index Figure applicable to the month in which the date for payment falls shall be conclusive and binding. If, an Index Figure having been applied pursuant to Condition 7(b)(ii)(2), the Index Figure relating to the relevant month is subsequently published while a Note is still outstanding, then:

- in relation to a payment of principal or interest in respect of such Note other than upon final redemption of such Note, (i) the principal or interest (as the case may be) next payable after the date of such subsequent publication shall be increased or reduced by an amount equal to (respectively) the shortfall or excess of the amount of the relevant payment made on the basis of the Index Figure applicable by virtue of Condition 7(b)(ii)(2), below or above the amount of the relevant payment that would have been due if the Index Figure subsequently published had been published on or before the fourteenth Business Day before the date for payment; and
- (ii) in relation to a payment of principal or interest upon final redemption, no subsequent adjustment to amounts paid will be made.

Cessation of or Fundamental Changes to the Index (d)

(i) If (1) the Note Trustee has been notified by the Agent Bank (or the Calculation Agent, if applicable) that the Index has ceased to be published; or (2) the Note Trustee has been notified by the Agent Bank (or the Calculation Agent, if applicable) when any change is made to the coverage or the basic calculation of the Index which constitutes a fundamental change which would, in the opinion of the Note Trustee acting solely on the advice of an Indexation Adviser, be materially prejudicial to the interests of the Noteholders, the Note Trustee will give written notice of such occurrence to the Relevant Issuer, and the Relevant Issuer and the Note Trustee together shall seek to agree for the purpose of the Notes one or more adjustments to the Index or a substitute index (with or without adjustments) with the intention that the same should leave the Relevant Issuer and the Noteholders in no better and no worse position than they

Source: PPL CORP, 10-K, February 17, 2017

Powered by Morningstar® Document Research

The information contained herein may not be copied, adapted or distributed and is not warranted to be accurate, complete or timely. The user assumes all risks for any damages or losses arising from any use of this information, except to the extent such damages or losses cannot be limited or excluded by applicable law. Past financial performance is no quarantee of future results.

would have been had the Index not ceased to be published or the relevant fundamental change not been made.

- (ii) If the Relevant Issuer and the Note Trustee fail to reach agreement as mentioned above within 20 Business Days following the giving of notice as mentioned in paragraph (i), a bank or other person in London shall be appointed by the Relevant Issuer and the Note Trustee or, failing agreement on and the making of such appointment within 20 Business Days following the expiry of the day period referred to above, by the Note Trustee (in each case, such bank or other person so appointed being referred to as the Expert), to determine for the purpose of the Notes one or more adjustments to the Index or a substitute index (with or without adjustments) with the intention that the same should leave the Relevant Issuer and the Noteholders in no better and no worse position than they would have been had the Index not ceased to be published or the relevant fundamental change not been made. Any Expert so appointed shall act as an expert and not as an arbitrator and all fees, costs and expenses of the Expert and of any Indexation Adviser and of any of the Relevant Issuer and the Note Trustee in connection with such appointment shall be borne by the Relevant Issuer.
- (iii) The Index shall be adjusted or replaced by a substitute index as agreed by the Relevant Issuer and the Note Trustee or as determined by the Expert pursuant to the foregoing paragraphs, as the case may be, and references in these Conditions to the Index and to any Index Figure shall be deemed amended in such manner as the Note Trustee and the Relevant Issuer agree are appropriate to give effect to such adjustment or replacement. Such amendments shall be effective from the date of such notification and binding upon the Relevant Issuer, the other Secured Creditors, the Note Trustee and the Noteholders, and the Relevant Issuer shall give notice to the Noteholders in accordance with Condition 18 (Notices) of such amendments as promptly as practicable following such notification.

8. Definitions

In these Conditions:

Affiliate means in relation to any person, any entity controlled, directly or indirectly, by that person, any entity that controls directly or indirectly, that person or any entity, directly or indirectly under common control with that person and, for this purpose, control means control as defined in the Companies Act;

Base Index Figure means (subject to Condition 7(b)(i) (Change in base)) the base index figure as specified in the relevant Final Terms;

Calculation Date means any date when a payment of interest or, as the case may be, principal falls due;

Capital and Reserves means the aggregate of:

- (i) the amount paid up or credited as paid up on the share capital of the Relevant Issuer; and
- (ii) the total of the capital, revaluation and revenue reserves of the Group (as defined below), including any share premium account, capital redemption reserve and credit balance on the profit and loss account, but excluding sums set aside for taxation and amounts attributable to

Source: PPL CORP, 10-K, February 17, 2017

Powered by Morningstar[®] Document Research[™]

The information contained herein may not be copied, adapted or distributed and is not warranted to be accurate, complete or timely. The user assumes all risks for any damages or losses ansing from any use of this information, except to the extent such damages or losses cannot be limited or excluded by applicable law. Past financial performance is no quarantee of future results

outside shareholders in Subsidiary Undertakings (as defined below) and deducting any debit balance on the profit and loss account.

all as shown in the then latest audited consolidated balance sheet and profit and loss account of the Group prepared in accordance with the historical cost convention (as modified by the revaluation of certain fixed assets) for the purposes of the Companies Act 2006, but adjusted as may be necessary in respect of any variation in the paid up share capital or share premium account of the Relevant Issuer since the date of that balance sheet and further adjusted as may be necessary to reflect any change since the date of that balance sheet in the Subsidiary Undertakings comprising the Group and/or as the Auditors (as defined in the Trust Deed) may consider appropriate.

consolidated means in relation to the financial statements and accounts of the Relevant Issuer and/or the Group, those statements and accounts as consolidated under International Financial Reporting Standards, provided that if such consolidated accounts are not prepared, it shall mean the non-consolidated financial statements and accounts of the Relevant Issuer prepared in accordance with generally accepted accounting principles in the United Kingdom.

Distribution Licence means an electricity distribution licence granted under section 6(1)(c) of the Electricity Act 1989, as amended from time to time.

Group means the Relevant Issuer and, if and to the extent it has any, its Subsidiary Undertakings and "member of the Group" shall be construed accordingly.

Index or Index Figure means, in relation to any relevant month (as defined in Condition 7(b)(ii) (Delay in publication of Index)), subject as provided in Condition 7(b)(i) (Change in base), the UK Retail Price Index (RPI) (for all items) published by the Office for National Statistics (January 1987 = 100) (currently contained in the Monthly Digest of Statistics) or any comparable index which may replace the UK Retail Price Index for the purpose of calculating the amount payable on repayment of the Reference Gilt.

Any reference to the Index Figure applicable to a particular Calculation Date shall, subject as provided in Condition 7(b) (Changes in Circumstances Affecting the Index) and Condition 7(d) (Cessation of or Fundamental Changes to the Index) below, and if "3 months lag" is specified in the relevant Final Terms, be calculated in accordance with the following formula:

> (Day of Calculation Date 1) Days in month of Calculation Date $IFA = RPI_{m3} + ------$ -(RPI_{m2} RPI_{m3})

and rounded to five decimal places (0.000005 being rounded upwards) and where:

IFA means the Index Figure applicable;

RPIm-3 means the Index Figure for the first day of the month that is three months prior to the month in which the payment falls due:

RPIm-2 means the Index Figure for the first day of the month that is two months prior to the month in which the payment falls due:

Powered by Morningstar[®] Document ResearchSM

The information contained herein may not be copied, adapted or distributed and is not warranted to be accurate, complete or timely. The user assumes all risks for any damages or losses arising from any use of this information, except to the extent such damages or losses cannot be limited or excluded by applicable law. Past financial performance is no guarantee of future results.

Any reference to the Index Figure applicable to a particular Calculation Date shall, subject as provided in Condition 7(b) (Changes in Circumstances Affecting the Index) and Condition 7(d) (Cessation of or Fundamental Changes to the Index) below, and if "8 months lag" is specified in the relevant Final Terms, be construed as a reference to the Index Figure published in the seventh month prior to that particular month and relating to the month before that of publication;

Index Linked Interest Notes means Notes with an Interest Basis specified as being Index Linked Interest in the relevant Final Terms.

Index Linked Redemption Notes means Notes with a Redemption Basis specified as being Index Linked Redemption in the relevant Final Terms.

Index Ratio applicable to any Calculation Date means the Index Figure applicable to such date divided by the Base Index Figure:

Indexed Notes means Index Linked Interest Notes and Index Linked Redemption Notes.

Limited Index Ratio means (a) in respect of any month prior to the relevant Issue Date, the Index Ratio for that month; (b) in respect of any Limited Indexation Month after the relevant Issue Date, the product of the Limited Indexation Factor for that month and the Limited Index Ratio as previously calculated in respect of the month twelve months prior thereto; and (c) in respect of any other month, the Limited Index Ratio as previously calculated in respect of the most recent Limited Indexation Month;

Limited Indexation Factor means, in respect of a Limited Indexation Month, the ratio of the Index Figure applicable to that month divided by the Index Figure applicable to the month twelve months prior thereto, provided that (a) if such ratio is greater than the Maximum Indexation Factor specified in the relevant Final Terms, it shall be deemed to be equal to such Maximum Indexation Factor and (b) if such ratio is less than the Minimum Indexation Factor specified in the relevant Final Terms, it shall be deemed to be equal to such Minimum Indexation Factor;

Limited Indexation Month means any month specified in the relevant Final Terms for which a Limited Indexation Factor is to be calculated;

Limited Indexed Notes means Indexed Notes to which a Maximum Indexation Factor and/or a Minimum Indexation Factor (as specified in the relevant Final Terms) applies;

Maximum Indexation Factor means the indexation factor specified as such in the relevant Final Terms;

Minimum Indexation Factor means the indexation factor specified as such in the relevant Final Terms; and

Reference Gilt means the Treasury Stock specified as such in the relevant Final Terms for so long as such stock is in issue, and thereafter such issue of index-linked Treasury Stock determined to be appropriate by a gilt-edged market maker or other adviser selected by the Relevant Issuer and approved by the Note Trustee (an Indexation Adviser).

Subsidiary means a subsidiary within the meaning of section 1159 of the Companies Act 2006.

Subsidiary Undertaking shall have the meaning given to it by section 1162 of the Companies Act 2006 (but, in relation to the Relevant Issuer, shall exclude any undertaking (as defined in section 1161 of the Companies Act 2006) whose accounts are not included in the then latest published audited consolidated accounts of the Relevant Issuer, or (in the case of an undertaking which has first become a subsidiary undertaking of a member of the Group since the date as at which any such audited accounts were prepared) would not have been so included or consolidated if it had become so on or before that date).

9. **Payments and Talons**

Bearer Notes: Payments of principal and interest in respect of Bearer Notes shall, subject as mentioned below, be made against (a) presentation and surrender of the relevant Notes (in the case of all other payments of principal and, in the case of interest, as specified in Condition 9(f)(v) (Unmatured Coupons and unexchanged Talons)) or Coupons (in the case of interest, save as specified in Condition 9(f)(ii) (Unmatured Coupons and unexchanged Talons)), as the case may be, at the specified office of any Paying Agent outside the United States by a cheque payable in the relevant currency drawn on, or, at the option of the holder, by transfer to an account denominated in such currency with, a Bank. Bank means a bank in the principal financial centre for such currency or, in the case of euro, in a city in which banks have access to the TARGET System.

(b) **Registered Notes:**

- Payments of principal in respect of Registered Notes shall be made against presentation and surrender of the relevant (i) Certificates at the specified office of any of the Transfer Agents or of the Registrar and in the manner provided in paragraph (ii) below.
- (ii) Interest on Registered Notes shall be paid to the person shown on the Register at the close of business on the day before the due date for payment thereof (the Record Date). Payments of interest on each Registered Note shall be made in the relevant currency by cheque drawn on a Bank and mailed to the holder (or to the first named of joint holders) of such Note at its address appearing in the Register. Upon application by the holder to the specified office of the Registrar or any Transfer Agent before the Record Date, such payment of interest may be made by transfer to an account in the relevant currency maintained by the payee with a Bank.
- Payments in the United States: Notwithstanding the foregoing, if any Bearer Notes are denominated in U.S. dollars, payments (c) in respect thereof may be made at the specified office of any Paying Agent in New York City in the same manner as aforesaid if (i) the Relevant Issuer shall have appointed Paying Agents with specified offices outside the United States with the reasonable expectation that such Paying Agents would be able to make payment of the amounts on the Notes in the manner provided above when due, (ii) payment in full of such amounts at all such offices is illegal or effectively precluded by exchange controls or other similar restrictions on payment or receipt of such amounts and (iii) such payment is then permitted by United States law, without involving, in the opinion of the Relevant Issuer, any adverse tax consequence to the Relevant Issuer.
- (d) Payments subject to Fiscal Laws: All payments are subject in all cases (i) to any applicable fiscal or other laws, regulations and directives in the place of payment, but without prejudice to the provisions of Condition 10 (Taxation) and (ii) any withholding or deduction required pursuant to an agreement described in Section 1471(b) of the U.S. Internal Revenue Code of 1986 (the Code) or otherwise imposed pursuant to Sections 1471 through 1474 of the Code, any regulations or agreements thereunder,

(

Powered by Morningstar * Document Research

The information contained herein may not be copied, adapted or distributed and is not warranted to be accurate, complete or timely. The user assumes all risks for any damages or losses arising from any use of this information, except to the extent such damages or losses cannot be limited or excluded by applicable law. Past financial performance is no quarantee of future results.

any official interpretations thereof, or (without prejudice to Condition 10 (Taxation)) any law implementing an intergovernmental approach thereto. No commission or expenses shall be charged to the Noteholders or Couponholders in respect of such payments.

(e) Appointment of Agents: The Issuing and Paying Agent, the Paying Agents, the Registrar, the Transfer Agents and the Calculation Agent initially appointed by the Issuers are listed in the Agency Agreement. The Issuing and Paying Agent, the Paying Agents, the Registrar, the Transfer Agents and the Calculation Agent act solely as agents of the Issuers and do not assume any obligation or relationship of agency or trust for or with any Noteholder or Couponholder. The Issuing and Paying Agent, any other Paying Agent, the Registrar, any Transfer Agent or the Calculation Agent(s) and to appoint additional or other Paying Agents or Transfer Agents, provided that the Issuers shall at all times maintain (i) an Issuing and Paying Agent, (ii) a Registrar in relation to Registered Notes, (iii) a Transfer Agent in relation to Registered Notes, (iv) one or more Calculation Agent(s) where the Conditions so require, (v) Paying Agents having specified offices in at least two major European cities, and (vi) such other agents as may be required by any other stock exchange on which the Notes may be listed in each case, as approved by the Note Trustee.

Notice of any such change or any change of any specified office shall promptly be given to the Noteholders.

(f) Unmatured Coupons and unexchanged Talons:

- (i) Upon the due date for redemption of Bearer Notes which comprise Fixed Rate Notes (other than Indexed Notes), such Notes should be surrendered for payment together with all unmatured Coupons (if any) relating thereto, failing which an amount equal to the face value of each missing unmatured Coupon (or, in the case of payment not being made in full, that proportion of the amount of such missing unmatured Coupon that the sum of principal so paid bears to the total principal due) shall be deducted from the Final Redemption Amount, Early Redemption Amount or Optional Redemption Amount, as the case may be, due for payment. Any amount so deducted shall be paid in the manner mentioned above against surrender of such missing Coupon within a period of 10 years from the Relevant Date for the payment of such principal (whether or not such Coupon has become void pursuant to Condition 11 (*Prescription*)).
- Upon the due date for redemption of any Bearer Note comprising a Floating Rate Note or Indexed Notes, unmatured
 Coupons relating to such Note (whether or not attached) shall become void and no payment shall be made in respect of them.
- (iii) Upon the due date for redemption of any Bearer Note, any unexchanged Talon relating to such Note (whether or not attached) shall become void and no Coupon shall be delivered in respect of such Talon.
- (iv) Where any Bearer Note that provides that the relative unmatured Coupons are to become void upon the due date for redemption of those Notes is presented for redemption without all unmatured Coupons, and where any Bearer Note is presented for redemption without any unexchanged Talon relating to it, redemption shall be made only against the provision of such indemnity as the Relevant Issuer may require.

Powered by Morningstar[®] Document ResearchSM

The information contained herein may not be copied, adapted or distributed and is not warranted to be accurate, complete or timely. The user assumes all risks for any damages or losses arising from any use of this information, except to the extent such damages or losses cannot be limited or excluded by applicable law. Past financial performance is no quarantee of future results

- (v) If the due date for redemption of any Note is not a due date for payment of interest, interest accrued from the preceding due date for payment of interest or the Interest Commencement Date, as the case may be, shall only be payable against presentation (and surrender if appropriate) of the relevant Bearer Note or Certificate representing it, as the case may be. Interest accrued on a Note that only bears interest after its Maturity Date shall be payable on redemption of such Note against presentation of the relevant Note or Certificate representing it, as the case may be.
- (g) Talons: On or after the Interest Payment Date for the final Coupon forming part of a Coupon sheet issued in respect of any Bearer Note, the Talon forming part of such Coupon sheet may be surrendered at the specified office of the Issuing and Paying Agent in exchange for a further Coupon sheet (and if necessary another Talon for a further Coupon sheet) (but excluding any Coupons that may have become void pursuant to Condition 11 (*Prescription*)).
- (h) Non-Business Days: Subject as provided in the relevant Final Terms, if any date for payment in respect of any Note or Coupon is not a business day, the holder shall not be entitled to payment until the next following business day nor to any interest or other sum in respect of such postponed payment. In this paragraph, business day means a day (other than a Saturday or a Sunday) on which banks are open for presentation and payment of debt securities and for dealings in foreign currency in the relevant place of presentation in such jurisdiction as shall be specified as "Additional Financial Centre(s)" in the relevant Final Terms and (in the case of a payment in a currency other than euro), where payment is to be made by transfer to an account maintained with a bank in the relevant currency, on which dealings may be carried on in the relevant currency in the principal financial centre of the country of such currency and, in relation to any sum payable in euro, a day on which the TARGET System is open.

10. Taxation

All payments of principal and interest by or on behalf of the Relevant Issuer in respect of the Notes, and the Coupons shall be made free and clear of, and without withholding or deduction for or on account of, any present or future taxes, duties, assessments or governmental charges of whatever nature imposed, levied, collected, withheld or assessed by or within the United Kingdom or any authority therein or thereof having power to tax, unless such withholding or deduction is required by law. In that event, the Relevant Issuer shall pay such additional amounts as shall result in receipt by the Noteholders and Couponholders of such amounts as would have been received by them had no such withholding or deduction been required, except that no such additional amounts shall be payable with respect to any Note or Coupon:

- (a) Other connection: to, or to a third party on behalf of, a holder who is liable for such taxes, duties, assessments or governmental charges in respect of such Note or Coupon by reason of his having some connection with the United Kingdom other than the mere holding of the Note or Coupon; or
- (b) Lawful avoidance of withholding: to, or to a third party on behalf of, a holder who could lawfully avoid (but has not so avoided) such deduction or withholding by complying or procuring that any third party complies with any statutory requirements or by making or procuring that any third party makes a declaration of non-residence or other similar claim for

Source: PPL CORP, 10-K, February 17, 2017

Powered by Morningstar [§] Document Researchsm

The information contained herein may not be copied, adapted or distributed and is not warranted to be accurate, complete or timely. The user assumes all risks for any damages or losses arising from any use of this information, except to the extent such damages or losses cannot be limited or excluded by applicable law. Past financial performance is no quarantee of future results.

exemption to any tax authority in the place where the relevant Note (or the Certificate representing it) or Coupon is presented for payment; or

Presentation more than 30 days after the Relevant Date: presented or surrendered (or in respect of which the (c) Certificate representing it is presented or surrendered) for payment more than 30 days after the Relevant Date except to the extent that the holder of it would have been entitled to such additional amounts on presenting it for payment on the thirtieth day.

As used in these Conditions, Relevant Date in respect of any Note or Coupon means the date on which payment in respect of it first becomes due or (if any amount of the money payable is improperly withheld or refused) the date on which payment in full of the amount outstanding is made or (if earlier) the date seven days after that on which notice is duly given to the Noteholders that, upon further presentation of the Note (or relative Certificate) or Coupon being made in accordance with the Conditions, such payment will be made, provided that payment is in fact made upon such presentation. References in these Conditions to (i) principal shall be deemed to include any premium payable in respect of the Notes, Final Redemption Amounts, Early Redemption Amounts, Optional Redemption Amounts, Amortised Face Amounts and all other amounts in the nature of principal payable pursuant to Condition 6 (Redemption, Purchase and Options) or any amendment or supplement to it, (ii) interest shall be deemed to include all Interest Amounts and all other amounts payable pursuant to Condition 5 (Interest and other Calculations) or any amendment or supplement to it and (iii) principal and/or interest shall be deemed to include any additional amounts that may be payable under this Condition or any undertaking given in addition to or in substitution for it under the Trust Deed.

11. Prescription

Claims against the Relevant Issuer for payment in respect of the Notes and Coupons (which, for this purpose, shall not include Talons) shall be prescribed and become void unless made within 10 years (in the case of principal) or five years (in the case of interest) from the appropriate Relevant Date in respect of them.

12. **Events of Default**

If any of the following events (Events of Default) occurs and is continuing, the Note Trustee at its discretion may, and if so requested by holders of at least one-quarter in nominal amount of the Notes then outstanding or if so directed by an Extraordinary Resolution shall, give notice to the Relevant Issuer that the Notes are, and they shall immediately become, due and payable at their Early Redemption Amount together (if applicable) with accrued interest:

- Non-Payment: if default is made in the payment of any principal or interest due in respect of the Notes or any of them (i) and the default continues for a period of 14 days in the case of principal and 21 days in the case of interest or, where relevant, the Relevant Issuer, having become obliged to redeem, purchase or procure the purchase of (as the case may be) any Notes pursuant to Condition 6 (Redemption, Purchase and Options) fails to do so within a period of 14 days of having become so obliged; or
- (ii) Breach of Other Obligations: the Relevant Issuer does not perform, observe or comply with any one or more of its other obligations, covenants, conditions or provisions under the Notes or the Trust Deed and (except where the Note Trustee shall have certified to the Issuer in writing that it considers such failure to be incapable of remedy in which case no such notice

Source: PPL CORP, 10-K, February 17, 2017

Powered by Morningstar'[®] Document ResearchSM

The information contained herein may not be copied, adapted or distributed and is not warranted to be accurate, complete or timely. The user assi except to the extent such damages or losses cannot be limited or excluded by applicable law. Past financial performance is no ouarantee of future. es all risks for any damages or losses arising from any use of this information, or continuation as is hereinafter mentioned will be required) the failure continues for the period of 30 days (or such longer period as the Note Trustee may in its absolute discretion permit) next following the service by the Note Trustee on the Issuer of notice requiring the same to be remedied; or

- Cross-Acceleration: if (A) any other indebtedness for borrowed money (as defined in Condition 4 (Negative Pledge (iii) and Restriction on Distribution of Dividends) but, for the purposes of this paragraph (iii), excluding Non-recourse Indebtedness) of the Relevant Issuer or any Principal Subsidiary becomes due and repayable prior to its stated maturity by reason of a default or (B) any such indebtedness for borrowed money is not paid when due or, as the case may be, within any applicable grace period (as originally provided) or (C) the Relevant Issuer or any Principal Subsidiary fails to pay when due (or, as the case may be, within any originally applicable grace period) any amount payable by it under any present or future guarantee for, or indemnity in respect of, any indebtedness for borrowed money of any person or (D) any security given by the Relevant Issuer or any Principal Subsidiary for any indebtedness for borrowed money of any person or any guarantee or indemnity of indebtedness for borrowed money of any person becomes enforceable by reason of default in relation thereto and steps are taken to enforce such security save in any such case where there is a bona fide dispute as to whether the relevant indebtedness for borrowed money or any such guarantee or indemnity as aforesaid shall be due and payable, provided that the aggregate amount of the relevant indebtedness for borrowed money in respect of which any one or more of the events mentioned above in this paragraph (iii) has or have occurred equals or exceeds whichever is the greater of £20,000,000 or its equivalent in other currencies (on the basis of the middle spot rate for the relevant currency against pounds sterling as quoted by any leading bank on the day on which this paragraph (iii) applies) and two per cent. of the Capital and Reserves; or
- (iv) Enforcement Proceedings: a distress, attachment, execution or other legal process is levied, enforced or sued out on or against any substantial part of the property, assets or revenues of the Relevant Issuer and is not discharged or stayed within 90 days; or
- (v) Insolvency: the Relevant Issuer is (or is, or could be, deemed by law or a court to be) insolvent or bankrupt or unable to pay its debts, stops, suspends or threatens to stop or suspend payment of its debts generally or a material part of a particular type of its debts, proposes or makes a general assignment or an arrangement or composition with or for the benefit of the relevant creditors in respect of any of such debts or a moratorium is agreed or declared or comes into effect in respect of or affecting its debts generally or any part of a particular type of the Relevant Issuer; or
- (vi) Winding-up: (A) an administrator or liquidator is appointed in relation to the Relevant Issuer (and, in each case, not discharged within 90 days) or (B) an order is made or an effective resolution passed for the winding-up or dissolution or administration of the Relevant Issuer, or (C) the Relevant Issuer shall apply or petition for a winding-up or administration order in respect of itself or (D) the Relevant Issuer ceases or threatens to cease to carry on all or substantially all of its business or operations, in each case ((A) to (D) inclusive) except for the purpose of and followed by a reconstruction, amalgamation, reorganisation, merger or consolidation on terms approved by the Note Trustee or by an Extraordinary Resolution (as defined in the Trust Deed) of the Noteholders; or

The information contained herein may not be copied, adapted or distributed and is not warranted to be accurate, complete or timely. The user assumes all risks for any damages or losses arising from any use of this information, except to the extent such damages or losses cannot be limited or excluded by applicable law. Past financial performance is no quarantee of future results

- Nationalisation: any step is taken by any person with a view to the seizure, compulsory acquisition, expropriation or (vii) nationalisation of all or a material part of the assets of the Relevant Issuer; or
- Illegality: it is or will become unlawful for the Relevant Issuer to perform or comply with any one or more of its (viii) obligations under any of the Notes or the Trust Deed,

provided that in the case of paragraph (ii) the Note Trustee shall have certified (without liability on its part) that in its opinion such event is materially prejudicial to the interests of the Noteholders.

(ix) Definitions: in this Condition:

Excluded Subsidiary means any Subsidiary (as defined in Condition 4 (Negative Pledge and Restriction on Distribution of Dividends)) of the Relevant Issuer:

- which is a single purpose company whose principal assets and business are constituted by the ownership, acquisition, (A) development and/or operation of an asset;
- none of whose indebtedness for borrowed money in respect of the financing of such ownership, acquisition, **(B)** development and/or operation of an asset is subject to any recourse whatsoever to any member of the Group (other than another Excluded Subsidiary) in respect of the repayment thereof, except as expressly referred to in subparagraph (B) (II). of the definition of Non-recourse Indebtedness below; and
- (C) which has been designated as such by the Relevant Issuer by written notice to the Note Trustee, provided that the Relevant Issuer may give written notice to the Note Trustee at any time that any Excluded Subsidiary is no longer an Excluded Subsidiary, whereupon it shall cease to be an Excluded Subsidiary.

Non-recourse Indebtedness means any indebtedness for borrowed money:

- (A) which is incurred by an Excluded Subsidiary; or
- (B) in respect of which the person or persons to whom any such indebtedness for borrowed money is or may be owed by the relevant borrower (whether or not a member of the Group) has or have no recourse whatsoever to any member of the Group (other than an Excluded Subsidiary) for the repayment thereof other than:
 - I. recourse to such borrower for amounts limited to the cash flow or net cash flow (other than historic cash flow or historic net cash flow) from any specific asset or assets over or in respect of which security has been granted in respect of such indebtedness for borrowed money; and/or
 - II. recourse to such borrower for the purpose only of enabling amounts to be claimed in respect of such indebtedness for borrowed money in an enforcement of any encumbrance given by such borrower over any such asset or assets or the income, cash flow or other proceeds deriving therefrom (or given by any shareholder or the like in the borrower over its shares or the like in the capital of the borrower) to secure such indebtedness for borrowed money, provided that (aa) the extent of such recourse

Powered by Morningstar[®] Document Research[™]

The information contained herein may not be copied, adapted or distributed and is not warranted to be accurate, complete or timely. The user assumes all risks for any damages or losses arising from any use of this information, except to the extent such damages or losses cannot be limited or excluded by applicable law. Past financial performance is no ourrantee of future results

to such borrower is limited solely to the amount of any recoveries made on any such enforcement, and (bb) such person or persons is/are not entitled, by virtue of any right or claim arising out of or in connection with such indebtedness for borrowed money, to commence proceedings for the winding up or dissolution of the borrower or to appoint or procure the appointment of any receiver, trustee or similar person or officer in respect of the borrower or any of its assets (save for the assets the subject of such encumbrance); and/or

III. recourse to such borrower generally, or directly or indirectly to a member of the Group, under any form of assurance, undertaking or support, which recourse is limited to a claim for damages (other than liquidated damages and damages required to be calculated in a specified way) for breach of an obligation (not being a payment obligation or an obligation to procure payment by another or an indemnity in respect thereof or any obligation to comply or to procure compliance by another with any financial ratios or other tests of financial condition) by the person against whom such recourse is available.

Principal Subsidiary at any time shall mean each Subsidiary of the Relevant Issuer (in each case not being an Excluded Subsidiary or any other Subsidiary of the Relevant Issuer, as the case may be, whose only indebtedness for borrowed money is Non-recourse Indebtedness):

- (A) whose (a) profits on ordinary activities before tax or (b) gross assets, in each case attributable to the Relevant Issuer represent 20 per cent. or more of the consolidated profits on ordinary activities before tax of the Group or, as the case may be, consolidated gross assets of the Group, in each case as calculated by reference to the then latest audited financial statements of such Subsidiary (consolidated in the case of a company which itself has Subsidiaries) and the then latest audited consolidated financial statements of the Group provided that in the case of a Subsidiary acquired after the end of the financial period to which the then latest audited consolidated financial statements of the Group relate, the reference to the then latest audited consolidated financial statements of the Group for the purposes of the calculation above shall, until consolidated financial statements for the financial period in which the acquisition is made have been prepared and audited as aforesaid, be deemed to be a reference to such first-mentioned financial statements as if such Subsidiary had been shown in such financial statements by reference to its then latest relevant audited financial statements, adjusted as deemed appropriate by the Auditors; or
- (B) to which is transferred all or substantially all of the business, undertaking and assets of a Subsidiary of the Relevant Issuer which immediately prior to such transfer is a Principal Subsidiary, whereupon the transferor Subsidiary shall cease to be a Principal Subsidiary and the transferee Subsidiary shall cease to be a Principal Subsidiary under the provisions of this sub-paragraph (B), upon publication of its next audited financial statements (but without prejudice to the provisions of sub-paragraph (A) above) but so that such transferor Subsidiary or such transferee Subsidiary may be a Principal Subsidiary of the Relevant Issuer on or at any time after the date on which such audited financial statements have been published by virtue of the provisions of sub-paragraph (B).

Powered by Morningstar[®] Document Research^{5M}

The information contained herein may not be copied, adapted or distributed and is not warranted to be accurate, complete or timely. The user assumes all risks for any damages or losses arising from any use of this information, except to the extent such damages or losses cannot be limited or excluded by applicable law. Past financial performance is no quarantee of future results.

A certificate by two directors of the Relevant Issuer that, in their opinion, a Subsidiary of the Relevant Issuer is or is not or was or was not at any particular time or throughout any specified period a Principal Subsidiary may be relied upon by the Note Trustee without further enquiry or evidence and the Note Trustee will not be responsible or liable for any loss occasioned by acting on such a certificate and, if relied upon by the Note Trustee, shall be conclusive and binding on all parties, whether or not addressed to each such party.

13. Meetings of Noteholders, Modification, Waiver and Substitution

- Meetings of Noteholders: The Trust Deed contains provisions for convening meetings of Noteholders of one or more Series of (a) Notes to consider any matter affecting their interests, including the sanctioning by Extraordinary Resolution (as defined in the Trust Deed) of a modification of any of these Conditions or any provisions of the Trust Deed. Such a meeting may be convened by Noteholders holding not less than 10 per cent. in nominal amount of the affected Series of Notes for the time being outstanding. The quorum for any meeting convened to consider an Extraordinary Resolution shall be two or more persons holding or representing one more than 50 per cent. in nominal amount of the affected Series of Notes for the time being outstanding, or at any adjourned meeting one or more persons being or representing Noteholders whatever the nominal amount of the affected Series of Notes held or represented, unless the business of such meeting includes consideration of proposals, inter alia:
 - to amend the dates of maturity or redemption of the Notes or any date for payment of interest or Interest Amounts on the (i) Notes:
 - (ii) to reduce or cancel the nominal amount of, or any premium payable on redemption of, the Notes;
 - (iii) to reduce the rate or rates of interest in respect of the Notes or to vary the method or basis of calculating the rate or rates or amount of interest or the basis for calculating any Interest Amount in respect of the Notes;
 - (iv) if a Minimum and/or a Maximum Rate of Interest or Redemption Amount is shown in the Final Terms, to reduce any such Minimum and/or Maximum;
 - (v) to vary any method of, or basis for, calculating the Final Redemption Amount, the Early Redemption Amount or the Optional Redemption Amount, including the method of calculating the Amortised Face Amount;
 - (vi) to vary the currency or currencies of payment or denomination of the Notes;
 - (vii) to sanction the exchange or substitution for the Notes of, or the conversion of the Notes into, shares, bonds or other obligations or securities of the Relevant Issuer, whether or not those rights arise under the Trust Deed; or
 - to modify the provisions concerning the quorum required at any meeting of Noteholders or the majority required to pass (viii) the Extraordinary Resolution,

in which case the necessary quorum shall be two or more persons holding or representing not less than 75 per cent., or at any adjourned meeting not less than 25 per cent., in nominal amount of the affected Series of Notes for the time being outstanding. Any Extraordinary Resolution duly passed shall be

Powered by Morningstar® Document Research

The information contained herein may not be copied, adapted or distributed and is not warranted to be accurate, complete or timely. The user assumes all risks for any damages or losses arising from any use of this information, except to the extent such damages or losses cannot be limited or excluded by applicable law. Past financial performance is no quarantee of future results

binding on all Noteholders (whether or not they were present at the meeting at which such resolution was passed) and on all Couponholders.

The Trust Deed provides that a resolution in writing signed by or on behalf of the holders of not less than 75 per cent. in nominal amount of the Notes outstanding shall for all purposes be as valid and effective as an Extraordinary Resolution passed at a meeting of affected Series of Noteholders duly convened and held. Such a resolution in writing may be contained in one document or several documents in the same form, each signed by or on behalf of one or more Noteholders.

- Modification of the Trust Deed: The Note Trustee may agree, without the consent of the Noteholders or Couponholders, (i) to (b) any modification of any of the provisions of the Trust Deed or the Notes, or Coupons or these Conditions that is of a formal, minor or technical nature or is made to correct a manifest error, and (ii) if in the opinion of the Note Trustee the interests of the Noteholders will not be materially prejudiced thereby, to any other modification (except as mentioned in the Trust Deed), and any waiver or authorisation of any breach or proposed breach of any of the provisions of the Trust Deed or the Notes, or Coupons or these Conditions, or determine that any Event of Default shall not be treated as such. Any such modification, authorisation or waiver shall be binding on the Noteholders and the Couponholders and, if the Note Trustee so requires, such modification shall be notified to the Noteholders as soon as practicable.
- Substitution: The Note Trustee may agree, subject to the execution of a deed or undertaking supplemental to the Trust Deed in (c) form and manner satisfactory to the Note Trustee and such other conditions as the Note Trustee may require, but without the consent of the Noteholders or the Couponholders, to the substitution of the Relevant Issuer's successor in business in place of the Relevant Issuer or of any previous substituted company, as principal debtor under the Trust Deed and the Notes. In the case of such a substitution the Note Trustee may agree, without the consent of the Noteholders or the Couponholders, to a change of the law governing the Notes, the Coupons, the Talons and/or the Trust Deed provided that such change would not in the opinion of the Note Trustee be materially prejudicial to the interests of the Noteholders.
- Entitlement of the Note Trustee: In connection with the exercise of its functions (including but not limited to those referred to (d) in this Condition) the Note Trustee shall have regard to the interests of the Noteholders as a class and shall not have regard to the consequences of such exercise for individual Noteholders or Couponholders and the Note Trustee shall not be entitled to require, nor shall any Noteholder or Couponholder be entitled to claim, from the Relevant Issuer any indemnification or payment in respect of any tax consequence of any such exercise upon individual Noteholders or Couponholders.

(e) Modifications

These Conditions may be amended, modified or varied in relation to any Series of Notes by the terms of the relevant Final Terms in relation to such Series.

14. Enforcement

At any time after the occurrence of an Event of Default which is continuing, and, in the case of paragraph (ii) of Condition 12 (Events of Default) where the Note Trustee has certified (without liability on its part) that in its opinion such event is materially prejudicial to the interests of the Noteholders, the Note Trustee may, at its discretion and without further notice, institute such proceedings against the Relevant

Powered by Morningstar® Document Research

The information contained herein may not be concided, adapted or distributed and is not warranted to be accurate, complete or timely. The user assumes all risks for any damages or losses arising from any use of this information, except to the extent such damages or losses cannot be limited or excluded by applicable law. Past financial performance is no guarantee of future results.

Issuer as it may think fit to enforce the terms of the Trust Deed, the Notes and the Coupons, but it need not take any such proceedings unless (a) it shall have been so directed by an Extraordinary Resolution or so requested in writing by Noteholders holding at least one-quarter in nominal amount of the Notes outstanding, and (b) it shall have been indemnified and/or secured and/or prefunded to its satisfaction. No Noteholder or Couponholder may proceed directly against the Relevant Issuer unless the Note Trustee, having become bound so to proceed, fails to do so within a reasonable time and such failure is continuing.

15. Indemnification of the Note Trustee

The Trust Deed contains provisions for the indemnification of the Note Trustee and for its relief from responsibility. The Note Trustee is entitled to enter into business transactions with the Issuers and any entity related to the Issuers without accounting for any profit.

The Note Trustee may rely without liability on a report, confirmation or certificate or any advice of any accountants, financial advisers, financial institution or any other expert, whether or not addressed to it and whether their liability in relation thereto is limited (by its terms or by any engagement letter relating thereto entered into by the Note Trustee or in any other manner) by reference to a monetary cap, methodology or otherwise. The Note Trustee may accept and shall be entitled to rely on any such report, confirmation or certificate or advice and such report, confirmation or certificate or advice shall be binding on the Issuers, the Note Trustee and the Noteholders.

16. Replacement of Notes, Certificates, Coupons and Talons

If a Note, Certificate, Coupon or Talon is lost, stolen, mutilated, defaced or destroyed, it may be replaced, subject to applicable laws, regulations and stock exchange or other relevant authority regulations, at the specified office of the Issuing and Paying Agent in London (in the case of Bearer Notes, Coupons or Talons) and of the Registrar (in the case of Certificates) or such other Paying Agent or Transfer Agent, as the case may be, as may from time to time be designated by the Relevant Issuer for the purpose and notice of whose designation is given to Noteholders, in each case on payment by the claimant of the fees and costs incurred in connection therewith and on such terms as to evidence, security and indemnity (which may provide, *inter alia*, that if the allegedly lost, stolen or destroyed Note, Certificate, Coupon or Talon is subsequently presented for payment or, as the case may be, for exchange for further Coupons, there shall be paid to the Relevant Issuer on demand the amount payable by the Relevant Issuer in respect of such Notes, Certificates, Coupons or further Coupons) and otherwise as the Relevant Issuer may require. Mutilated or defaced Notes, Certificates, Coupons or Talons must be surrendered before replacements will be issued.

17. Further Issues

The Relevant Issuer may from time to time without the consent of the Noteholders or Couponholders create and issue further securities either having the same terms and conditions as the Notes in all respects (or in all respects save for the Issue Date, Interest Commencement Date and Issue Price) and so that such further issue shall be consolidated and form a single series with the outstanding securities of any series (including the Notes) or upon such different terms as the Relevant Issuer may determine at the time of their issue. References in these Conditions to the Notes include (unless the context requires otherwise) any other securities issued pursuant to this Condition and forming a single series with the Notes. Any further issues may be constituted by the Trust Deed or any deed supplemental to

The information contained herein may not be copied, adapted or distributed and is not warranted to except to the extent such damages or losses cannot be limited or excluded by applicable law. Best finPowered by Morningstar[®] Document ResearchSM

lete or timely. The user assumes all risks for any damages or losses arising from any use of this informatio

it. The Trust Deed contains provisions for convening a single meeting of the Noteholders and the holders of securities of other series where the Note Trustee so decides.

18. Notices

Notices to the holders of Registered Notes shall be mailed to them at their respective addresses in the Register and deemed to have been given on the fourth weekday (being a day other than a Saturday or a Sunday) after the date of mailing. Notices to the holders of Bearer Notes shall be valid if published in a daily newspaper of general circulation in London (which is expected to be the *Financial Times*). If in the opinion of the Note Trustee any such publication is not practicable, notice shall be validly given if published in another leading daily English language newspaper with general circulation in Europe. Any such notice shall be deemed to have been given on the date of such publication or, if published more than once or on different dates, on the first date on which publication is made, as provided above.

Couponholders shall be deemed for all purposes to have notice of the contents of any notice given to the holders of Bearer Notes in accordance with this Condition.

19. Contracts (Rights of Third Parties) Act 1999

No person shall have any right to enforce any term or condition of the Notes under the Contracts (Rights of Third Parties) Act 1999.

20. Governing Law and Jurisdiction

- (a) **Governing Law:** The Trust Deed, the Notes, the Coupons and the Talons and any non-contractual obligations arising out of or in connection with them are governed by, and shall be construed in accordance with, English law.
- (b) Jurisdiction: The Courts of England are to have jurisdiction to settle any disputes that may arise out of or in connection with any Notes, Coupons or Talons and accordingly any legal action or proceedings arising out of or in connection with any Notes, Coupons or Talons (Proceedings) may be brought in such courts. The Issuers have in the Trust Deed irrevocably submitted to the jurisdiction of such courts.

The information contained herein may not be copied, adapted or distributed and is not warranted to be accurate, co except to the extent such damages or losses cannot be limited or excluded by applicable law Post figured and form

USE OF PROCEEDS

he net proceeds from each issue of Notes will be applied by the Relevant Issuer for general corporate purposes.

Ţ

Source: PPL CORP, 10-K, February 17, 2017 The information contained herein may not be copied, adapted or distributed and is not warranted to be accurate, complete or timely. The user assumes all risks for any damages or losses arising from any use of this information, except to the extent such damages or losses cannot be limited or excluded by applicable law. Past financial performance is no guarantee of future results.

DESCRIPTION OF THE ISSUERS

The four Issuers, WPDE, WPDW, WPD South West and WPD South Wales are the regulated monopoly distributors of electricity in the Midlands area of England, the South West of England and South Wales. All four companies are indirectly wholly owned subsidiaries of Western Power Distribution Limited, (registered number 09223384) (WPD, together with WPD Distribution Network Holdings Ltd (registered number 08857746), WPDE, WPDW, WPD South West and WPD South Wales, the WPD Group). The WPD Group is a wholly owned subsidiary of PPL WPD Ltd whose registered number is 09172857 and whose registered office is Avonbank, Feeder Road, Bristol, BS2 0TB. The ultimate parent of PPL WPD Limited is PPL Corporation (PPL), an energy and utility holding company based in Pennsylvania, USA. The WPD Group has been wholly-owned by PPL since 6 September 2002.

Each of the four Issuers is regulated by the Great Britain Office of Gas and Electricity Markets (Ofgem).

Key Strengths

The Issuers believe they have possession of key operational and credit strengths outlined below. The offer of the Notes presents an opportunity to invest in an investment grade regulated UK electricity distribution network business that benefits from:

- A stable, well established transparent regulatory regime;
- Strong and predictable operating cash flow;
- No volume risk;
- Inflation linked earnings and asset base;
- Positive cash flow generation before financing;
- · Industry leading delivery of Ofgem output targets; and
- Accurate forecasting and efficient delivery of investment programmes.

Description of WPDE

History

WPDE is the regulated monopoly distributor of electricity in the East Midlands area of England. WPDE was incorporated as a public limited company under the Companies Act 1985 on 1 April 1989. The registered office of WPDE is at Avonbank, Feeder Road, Bristol, BS2 0TB and its telephone number is + 44-117-9332000. WPDE joined the WPD Group on 1 April 2011.

At the date of this Prospectus WPDE has no subsidiary companies.

WPDE was formerly known as Central Networks East plc and changed its name to Western Power Distribution (East Midlands) plc on 1 April 2011.

Description of Principal Activity

PDE is one of the 14 regulated electricity distribution network operators (**DNO**) in England, Wales and Scotland. It is the regulated distributor of electricity with a distribution licence authorising it to distribute electricity in the East Midlands area of England and its principal activity is the distribution of electricity to industrial, commercial and domestic customers within its regulated area.

Its network covers approximately 16,000 square kilometres, extending from the Lincolnshire coast to the outskirts of Coventry, and from Milton Keynes in the south to the Derbyshire Peak District in the north. As a result, it serves a diverse customer base including large urban areas such as Nottingham, Derby, Northampton and Leicester, as well as rural communities.

As at 31 March 2016, WPDE distributed electricity to over 2.6 million customers through approximately 72,000 kilometres of network.

Western Power Distribution (East Midlands) plc Distribution Service Area map



Powered by Morningstar[®] Document ResearchSM

The information contained herein may not be copied, adapted or distributed and is not warranted to be accurate, complete or timely. The user assumes all risks for any damages or losses arising from any use of this information, except to the extent such damages or losses cannot be limited or excluded by applicable law. Past financial performance is no quarantee of future periods.

Description of WPDW

WPDW is the regulated monopoly distributor of electricity in the West Midlands area of England. WPDW was incorporated as a public limited company under the Companies Act 1985 on 1 April 1989. The registered office of WPDW is at Avonbank, Feeder Road, Bristol, BS2 0TB and its telephone number is + 44-117-9332000. WPDW joined the WPD Group on 1 April 2011.

At the date of this Prospectus WPDW has no subsidiary companies.

WPDW was formerly known as Central Networks West plc and changed its name to Western Power Distribution (West Midlands) plc on 1 April 2011.

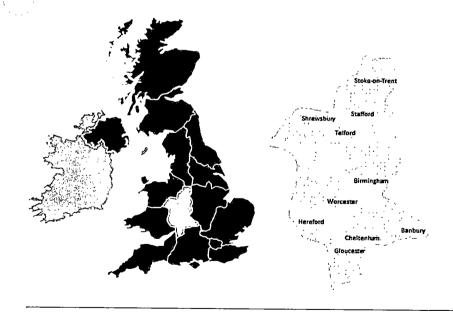
Description of Principal Activity

WPDW is also one of the 14 DNOs in England, Wales and Scotland. It is the regulated distributor of electricity with a distribution licence authorising it to distribute electricity in the West Midlands area of England and its principal activity is the distribution of electricity to industrial, commercial and domestic customers.

Its network covers approximately 13,300 square kilometres, extending from the outskirts of Bristol in the South to Staffordshire in the North and from approximately the M6 motorway to the Welsh border. As a result, WPDW serves a diverse customer base including England's second largest city, Birmingham, as well as rural communities.

As at 31 March 2016, WPDW distributed electricity to almost 2.5 million customers through approximately 64,000 kilometres of network.

Western Power Distribution (West Midlands) plc Distribution Service Area map



The information contained herein may not be copied, adapted or distributed and is not warranted to be accurate, complete or timely. The user assumes all risks for any damages or losses arising from any use of this information, except to the extent such damages or losses cannot be limited or excluded by applicable law. Past financial performance is no quarantee of future results.

Description of WPD South West

PD South West is the regulated monopoly distributor of electricity in the south-western area of England. WPD South West was incorporated as a public limited company under the Companies Act 1985 on 1 April 1989. The registered office of WPD South West is Avonbank, Feeder Road, Bristol, BS2 0TB. Its telephone number is + 44-117-933-2000. WPD South West joined the WPD Group on 1 April 2011.

At the date of this Prospectus WPD South West has no subsidiary companies.

WPD South West was formerly known as South Western Electricity plc and changed its name to Western Power Distribution (South West) plc on 31 July 2001.

Description of Principal Activity

WPD South West is also one of the 14 DNOs in England, Wales and Scotland. It is the regulated distributor of electricity with a distribution licence authorising it to distribute electricity in the South West area of England and its principal activity is the distribution of electricity to industrial, commercial and domestic customers.

Its network covers approximately 14,400 square kilometres, extending from Bristol and Bath in the northeast, southwest along the peninsula to Land's End and beyond to the Isles of Scilly. WPD South West serves a diverse customer base from the largest cities and towns in WPD South West's service area of Bath, Bristol, Exeter, Plymouth and Taunton to small rural communities.

As at 31 March 2016, WPD South West distributed electricity to almost 1.6 million customers through approximately 50,000 kilometres of network.

Western Power Distribution (South West) plc Distribution Service Area map



The information contained herein may not be copied, adapted or distributed and is not warranted to be accurate, complete or timely. The user assumes all risks for any damages or losses arising from any use of this information, except to the extent such damages or losses cannot be limited or excluded by additional participation of future assumes all risks for any damages or losses arising from any use of this information,

Description of WPD South Wales

WPD South Wales is the regulated monopoly distributor of electricity in South Wales. WPD South Wales was incorporated as a public nited company under the Companies Act 1985 on 1 April 1989. The registered office of WPD South Wales is Avonbank, Feeder Road, Bristol, BS2 0TB. Its telephone number is + 44-117-933-2000. WPD South Wales joined the WPD Group on 1 April 2011.

At the date of this Prospectus WPD South Wales has no subsidiary companies.

WPD South Wales was formerly known as South Wales Electricity plc and changed its name to Western Power Distribution (South Wales) plc on 31 July 2001.

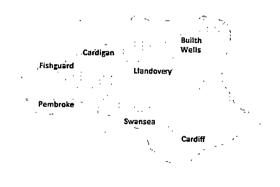
Description of Principal Activity

WPD South Wales is also one of the 14 DNOs in England, Wales and Scotland. It is the regulated distributor of electricity with a distribution licence authorising it to distribute electricity in South Wales and its principal activity is the distribution of electricity to industrial, commercial and domestic customers.

Its network covers approximately 11,800 square kilometres. The service area in Wales covers the south of the country. It covers an extremely diverse region including areas such as the Brecon Beacons National Park to the north, the Pembrokeshire Coast National Park in the West and city of Cardiff in the south. The largest cities and towns in WPD South Wales' service area are Cardiff, Swansea and Newport. Most of the population of South Wales is located in the coastal belt region between Newport and Llanelli, (to the east and west of Cardiff), or in the valleys region to the north of this coastal belt. The remainder of the area is sparsely populated.

As at 31 March 2016, WPD South Wales distributed electricity to over 1.1 million customers through approximately 35,000 kilometres of network.

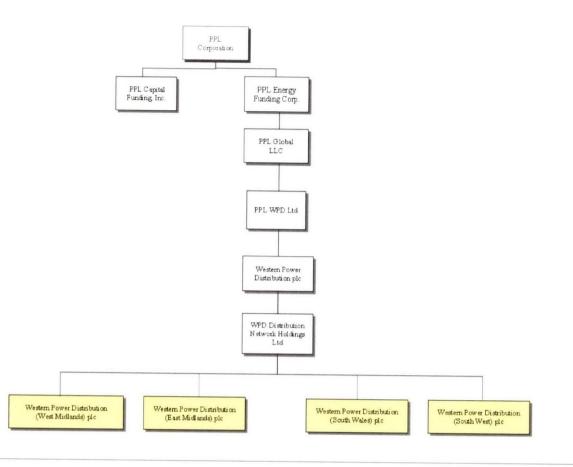
Western Power Distribution (South Wales) plc Distribution Service Area map



Powered by Morningstar[®] Document Research[™]

The information contained herein may not be copied, adapted or distributed and is not warranted to be accurate, complete or timely. The user assumes all risks for any damages or losses arising from any use of this information, except to the extent such damages or losses cannot be limited or excluded by applicable law. Best financial performance in an extended of financial performance in an extended of distributed and is not warranted to be accurate, complete or timely. The user assumes all risks for any damages or losses arising from any use of this information,

WPD Summary Group Structure Chart



Source: PPL CORP, 10-K, February 17, 2017 The information contained herein may not be copied, adapted or distributed and is not warranted to be accurate, complete or timely. The user assumes all risks for any damages or losses arising from any use of this information, except to the extent such damages or losses cannot be limited or excluded by applicable law. Past financial performance is no guarantee of future results.

Description of PPL Corporation

PL Corporation, headquartered in Allentown, Pennsylvania, is an energy and utility holding company that was incorporated in 1994. Through its subsidiaries, PPL owns or controls nearly 8,000 megawatts of generating capacity in the United States, sells energy in key U.S. markets and delivers electricity and natural gas to over 10 million customers in the United States and the United Kingdom.

Business Overview

The Western Power Distribution Business

WPDE, WPDW, WPD South West and WPD South Wales are all indirect subsidiaries of WPD which is an indirect subsidiary of PPL and operate together as a single commercial entity under the brand "Western Power Distribution". "Western Power Distribution", as used in this Prospectus, means the multiparty commercial operations of WPDE, WPDW, WPD South West and WPD South Wales.

As required by Ofgem in its regulation of DNOs, WPDE, WPDW, WPD South West and WPD South Wales, are separate legal entities, which are subject to financial ring-fencing and which hold separate distribution licences. As a result of this, all four entities are separately assessed by Ofgem and undergo a separate distribution price control review process (as further explained in the section entitled "*Regulation applying to the Issuers*").

However, on a management and commercial level, WPDE, WPDW, WPD South West and WPD South Wales, are operated on a combined basis through shared divisional management (as further explained in the section entitled "Description of the Western Power Distribution Business"). According to publicly available information accessed through the Energy Networks Association website, Western Power Distribution is the second largest electricity network operator in the United Kingdom (by customer numbers) as at 31 March 2016, with more than 7.8 million customers.

As WPDE, WPDW, WPD South West and WPD South Wales are separate entities for legal and regulatory purposes they each produce accounts. The costs of shared services, employees and operations are allocated back to each entity (as appropriate) in order to produce uch accounts.

As at 31 March 2016, WPDE and WPDW had a regulated asset value (**RAV**) of £2.13 billion and £2.14 billion respectively. In addition the WPD South West and WPD South Wales operations had a RAV of £1.35 billion and £0.93 billion respectively. In total Western Power Distribution have a total RAV of £6.55 billion making it the largest electricity network operator in the United Kingdom by RAV.

Potential investors are also referred to the section entitled "Combined Operating Activities of WPDE, WPDW, WPD South West and WPD South Wales" within the section entitled "Risk Factors" above.

Strategy

Monitoring the satisfaction of end users connected to the network with the quality of supply provided is a key element of the Western Power Distribution strategy. Each Western Power Distribution entity aims to meet or exceed all the performance criteria established by Ofgem. Network performance is measured by two key criteria:

(a) availability: the number of customer minutes lost per connected customer (CML); and

Source: PPL CORP, 10-K, February 17, 2017

Powered by Morningstar^{is} Document Research^{s™}

The information contained herein may not be copied, adapted or distributed and is not warranted to be accurate, complete or timely. The user assumes all risks for any damages or losses arising from any use of this information, except to the extent such damages or losses cannot be limited or excluded by applicable law. Past financial performance is no quarantee of future certific

(b) security: the number of supply interruptions (if greater than 3 minutes) recorded per 100 connected customers (CI).

Il licensees who operate a distribution system are required to report annually to Ofgem on their performance in maintaining system security and availability. The IIS incentive scheme financially incentivises all licensees including WPDE, WPDW, WPD South West and WPD South Wales with respect to both key measures of supply delivered to customers. Ofgem also incentivises the quality of telephone response the customer receives when they contact the licensees, which is assessed by a customer survey carried out on a monthly basis.

For the year 2015/16, the reported adjusted minutes lost per customer and the adjusted interruptions per 100 customers for each of the four companies were:

	WPD South West		WPD South Wales		WPD East Midlands		WPD West Midlands	
	CI	CML	CI	CML	CI	CML	CI	CML
OFGEM IIS Target 2015/16	59.2	43.9	55.1	35.4	53.2	40.2	89.1	55.7
IIS Outturn 2015/16	51.4	37.5	47.4	26.3	42.6	21.5	65.4	32.2
% Out Performance	13.2%	14.6%	14.0%	25.7%	19.9%	46.2%	26.6%	42.2%

(Figures unaudited)

In addition to this in 2015/16, 85.1 per cent of customers off supply in the South West as a result of a High Voltage ("**HV**") fault were restored within one hour of a fault occurring, with the figure being 86.4% for South Wales, 89.4% for WPDE and 91.5% for WPDW.

The Energy Ombudsman has the role of complaint handling and customer representation for the electricity sector in the United Kingdom and replaced *energywatch* in October 2008.

Directors of WPDE, WPDW, WPD South West and WPD South Wales

Il four entities are managed by a Board of Directors comprising the following individuals:

- r'lame	Position	Principal non-Group activities
R A Symons	Chief Executive Officer	None
D C S Oosthuizen	Finance Director	None
I R Williams	Resources and External Affairs Director	None
P Swift	Operations Director	None
M E Fletcher	Sufficiently Independent Director*	None
C R Watts	Sufficiently Independent Director*	None
W H Spence	Director	Chairman, President and Chief Executive Officer, PPL Corporation

*As required by OFGEM.

The business address of each of the Directors is Avonbank, Feeder Road, Bristol BS2 0TB. No Director has any actual or potential conflict of interest between his duties to WPDE, WPDW, WPD South West and WPD South Wales and his private interests and/or other duties.

The information contained herein may not be copied, adapted or distributed and is not warranted to be accurate, complete or timely. The user assumes all risks for any damages or losses arising from any use of this information, except to the extent such damages or losses cannot be limited or excluded by applicable law. Past financial performance is no quarantee of future results

Regulation applying to the Issuers

cences

The distribution licences held by WPDE, WPDW, WPD South West and WPD South Wales authorise the licensees to distribute electricity for the purpose of providing a supply in Great Britain with additional obligations under Section B of the distribution licence for any premises in the distribution services area specified in the distribution licence. The licence exists in perpetuity, and can only be revoked by Ofgem (giving no less than 25 years' notice) or by breach of licence. A failure of an Issuer to comply with its licence could lead to an enforcement order being issued by Ofgem. Ofgem has the power to levy fines of up to 10 per cent. of turnover for any breach. In certain circumstances, for example, insolvency, the distribution licence itself may be revoked. The licences provide for a distribution services area, equating to the former authorised area of the former public electricity suppliers in the East Midlands and West Midlands areas the South West of England and South Wales, respectively, in which the respective licensee has certain specific distribution services obligations.

Under the Electricity Act 1989 (as amended), an electricity distributor has a duty, except in certain circumstances, to make a connection between its distribution system and any premises within the designated area for the purpose of enabling electricity to be conveyed to or from the premises and to make a connection between its distribution system and any distribution system of another authorised distributor, for the purpose of enabling electricity to be conveyed to or from that other system.

Each DNO benefits from a regional monopoly and its operations are regulated by its distribution licence. Each DNO is subject to annual limits on its regulated revenues and the quality of supply it must provide, and is provided with financial incentives to minimise its costs and improve the service it provides to its customers.

Distribution Price Controls

Distribution price controls (each a **Distribution Price Control**) are intended to provide companies with sufficient revenues to allow them to finance their efficient operating costs and capital investment. In addition to setting revenues, the price controls also include targets for the overall quality of network performance based upon the average number and duration of supply outages experienced by justomers. Companies can be either rewarded or penalised for exceeding or failing these targets.

The charges made for the use of the distribution network are regulated on the basis of annually profiled revenues adjusted for RPI. The RPI is a measure of inflation and in RIIO-ED1 prices are set using a forecast of RPI; subsequently reconciled 2 years later for the actual RPI observed.

It is then for DNOs to develop a charging regime in accordance with Ofgem's approved methodology in order to recover from suppliers an amount up to the allowed revenue. Historically, these tariffs have been a matter for each company individually but Ofgem has implemented licence conditions which compel distributors to work together and set tariffs based upon a common methodology.

The current distribution price control was agreed with Ofgem in May 2014 for the period from 1 April 2015 to 31 March 2023. This has resulted in a reduction in the price for the distribution of electricity in the first year of RIIO-ED1 (2015/16). The decreases, before taking into account inflation are 9.1 per cent. for WPDE, 9.4 per cent. for WPDW and respective decreases of 17.5 per cent. and 23.8 per cent. for South West and South Wales. For the remaining seven years of RIIO-ED1 the revenues increase annually. All of these annual movements will have RPI inflation applied to them.

Powered by Morningstarst Document ResearchSM

The information contained herein may not be copied, adapted or distributed and is not warranted to be accurate, complete or timely. The user assumes all risks for any damages or losses arising from any use of this information, except to the extent such damages or losses cannot be limited or excluded by applicable law. Past financial performance is no quarantee of future results

DNOs must also meet the standards of performance, which are set by Ofgem to ensure an appropriate level of quality of supply (the uaranteed Standards of Performance). If a company fails to provide the level of service specified, it must make a fixed payment to se end user affected.

The objective of RIIO-ED1 is to drive real benefits for consumers; providing companies with strong incentives to meet the challenges of delivering a sustainable energy sector at a lower cost.

Key features of the regulation of electricity distribution businesses in RIIO-ED1 and beyond, include:

- a move to eight year price controls with mid-point reviews restricted to outputs and whether they remain appropriate; (a)
- (b) The RIIO-ED1 price control includes an Annual Iteration Process. This allows base revenues to be updated during the price control for financial adjustments covering tax, pension deficit payments and the cost of debt allowed to be recovered in revenues, adjustments relating to actual and allowed total expenditure (Totex) and the Totex Incentive Mechanism and legacy price control adjustments from preceding price control periods. Under the Annual Iteration Process, the financial model used to calculate base revenue is re-run using a series of revised input values. This process calculates an incremental change to base revenue, the "MOD" term, which is advised by 30th November preceding each regulatory year.
- more closely align regulatory and physical asset lives on new assets purchased after 2015. This resulted in a decision to extend (c) the regulatory depreciation lives for new expenditure on assets installed after 1 April 2015 from 20 years to 45 years over the course of RIIO-ED1.
- the delivery of 76 different outputs to customers (both qualitative and quantitative) across the areas of safety, reliability, (d) environment, connections, customer satisfaction and social obligations.
- the introduction of a proportionate treatment concept where the degree of scrutiny of licence holders' business plans for any (e) forthcoming price control period is related to the quality of the business plan and records of previous performance, with the possibility of some companies achieving limited scrutiny and an early settlement decision (to be known as a "Fast Track" decision); and
- more clarity around the cost of capital and capitalisation policies at the beginning of the review period as well as recognising the (f) role of equity in financing network businesses, together with a move to a rolling cost of debt allowance based on trailing averages of corporate bond indices. The allowed cost of equity for each of the Issuers is 6.4 per cent. As fast tracked companies, the cost of debt for the Issuers is calculated from a 10 year rolling average of real rates that will be determined from the arithmetical average of the iBoxx A-rated and BBB-rated non-financial indices (of eligible bonds greater than 10 years) less the implied 10-year gilt inflation break evens published daily by the Bank of England. For the year 2016/17, the cost of debt for the Issuers is set at 2.38 per cent.

The WPD business plan, covering all four DNOs, can be found on the WPD website, www.westernpower.co.uk. The comprehensive plan provides details of the level of investment, the improvements in customer service, the financing requirements, the 76 outputs, etc. that will occur within the RIIO-ED1 period.

Source: PPL CORP, 10-K, February 17, 2017

Powered by Morningstar® Document Researchs

The information contained herein may not be copied, adapted or distributed and is not warranted to be accurate, complete or timely. The user assumes all risks for any damages or losses arising from any use of this information, except to the extent such damages or losses cannot be limited or excluded by applicable law. Past financial performance is no guarantee of future results

ustomer Information

WPDE's network, which consists of approximately 51,000 kilometres of underground cables and 22,000 kilometres of overhead line (as at 31 March 2016), distributed 26.1 terawatt hours of electricity in the year ended 31 March 2016 to approximately 2.6 million end customers. While over 99 per cent. of these end users are domestic premises and smaller businesses, this group accounts for 62 per cent. of revenues and 53 per cent. of units distributed (for the year ended 31 March 2016). WPDE has approximately 13,000 larger customers as of 31 March 2016 (large commercial and industrial customers based on consumption above 100kW and half hourly metering) who account for the remaining 38 per cent. of revenues and 47 per cent. of units distributed (for the year ended 31 March 2016).

WPDW's network, which consists of approximately 40,000 kilometres of underground cables and 24,000 kilometres of overhead line (as at 31 March 2016), distributed 23.5 terawatt hours of electricity in the year ended 31 March 2016 to approximately 2.5 million end customers. While over 99 per cent. of these end users are domestic premises and smaller businesses, this group accounts for 63 per cent. of revenues and 55 per cent. of units distributed (for the year ended 31 March 2016). WPDW has approximately 12,000 larger customers as of 31 March 2016 (large commercial and industrial customers based on consumption above 100kW and half hourly metering) who account for the remaining 37 per cent. of revenues and 45 per cent. of units distributed (for the year ended 31 March 2016).

WPD South West's network, which consists of approximately 22,000 kilometres of underground cables and 28,000 kilometres of overhead line (as at 31 March 2016), distributed 13.5 terawatt hours of electricity in the year ended March 2016 to approximately 1.6 million end customers. While over 99 per cent. of these end users are domestic premises and smaller businesses, this group accounts for 73 per cent. of revenues and 63 per cent. of units distributed (for the year ended 31 March 2016). WPD South West has approximately 6,700 larger customers as of 31 March 2016 (large commercial and industrial customers based on consumption above 100kW and half hourly metering) who account for the remaining 27 per cent. of revenues and 37 per cent. of units distributed (for the year ended 31 March 2016).

WPD South Wales' network, which consists of approximately 18,000 kilometres of underground cables and 18,000 kilometres of werhead line (as at 31 March 2016), distributed 11.2 terawatt hours of electricity in the year ended 31 March 2016 to approximately 1.1 million end customers. While over 99 per cent. of these end users are domestic premises and smaller businesses, this group accounts for 65 per cent. of revenues and only 47 per cent. of units distributed (for the year ended 31 March 2016). WPD South Wales has approximately 4,700 larger customers as of 31 March 2016 (large commercial and industrial customers based on consumption above 100kW and half hourly metering) who account for the remaining 35 per cent. of revenues and 53 per cent. of units distributed (for the year ended 31 March 2016).

Transmission and Distribution Facilities

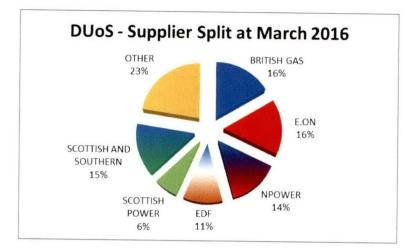
Electricity is transported across National Grid Electricity Transmission plc's transmission system at 400kV or 275kV to 14 Grid Supply Points (**GSPs**) connected to WPDE's distribution network and 16 GSPs connected to WPDW's network, and 11 GSPs connected to both the WPD South West and WPD South Wales networks, where it is transformed to 132kV and enters Western Power Distribution's distribution systems. 89 per cent. of all electricity that enters Western Power Distribution's system is received at these 52 GSPs (as at 31 March 2016). Within the last few years there has been a substantial increase in distributed generation within the WPD area, which accounts for the remaining 11 per cent. that is distributed by WPD.

Source: PPL CORP, 10-K, February 17, 2017

Powered by Morningstar[®] Document Research[™]

The information contained herein may not be copied, adapted or distributed and is not warranted to be accurate, complete or timely. The user assumes all risks for any damages or losses arising from any use of this information, except to the extent such damages or losses cannot be limited or excluded by annihilable law. Bast financial performance is no supersolo of titium service.

Whilst Western Power Distribution supplies some 7.8 million connected customers, revenue is derived via some 73 electricity suppliers berating in Western Power Distribution's area with the following market shares as of March 2016:



Operation and control of Western Power Distribution's distribution systems are continuously monitored and coordinated from three control centres located on the outskirts of Birmingham for the West Midlands, near Nottingham for the East Midlands and on the outskirts of Cardiff for the South West and South Wales. Electricity is received by end users at various voltages depending upon their requirements.

Employee Relations

The WPD Group places considerable value on the involvement of its employees in its affairs. Staff are kept informed of the WPD Group's aims, objectives, performance and plans and their effect on them as employees through newsletters, regular team briefings and ther meetings, as well as through the WPD Group's in-house journal. Formal meetings are held regularly between senior managers and presentatives of staff and their unions to discuss matters of common interest. A series of roadshow presentations by the directors of the WPD Group each year ensure that all staff are aware of, and can contribute to, the WPD Group's corporate goals.

Pensions - WPDE and WPDW

Background

WPDW and WPDE (together the **Midlands Issuers**) have an obligation to fund pensions in a number of pension arrangements. The pension arrangement which currently represents the majority of the funding the Midlands Issuers will be required to make towards their pension arrangements is the Central Networks Group of the Electricity Supply Pension Scheme (the **Central Networks Group** and **ESPS** respectively). The Central Networks Group is closed to new members and new employees join the Issuers' Defined Contribution Scheme called the Western Power Pension Scheme (or **WPPS**).

The Central Networks Group is a sectionalised group of the ESPS which was established on 1 April 2011 in order to receive a transfer of the assets and liabilities of the current and former employees of the Midlands Issuers or certain of their subsidiaries who were members of the E.On Group of the ESPS. The second actuarial

Powered by Morningstar " Document Research SM

The information contained herein may not be copied, adapted or distributed and is not warranted to be accurate, complete or timely. The user assumes all risks for any damages or losses arising from any use of this information, except to the extent such damages or losses cannot be limited or excluded by aonlicable law. Past financial netformance in no numerous of this information,

valuation of the Central Networks Group, which determined future cash contributions payable, was completed as at 31 March 2013, and the third actuarial valuation as at 31 March 2016 is currently in progress.

Cash contributions - Central Networks Group

The deficit repair payments currently agreed in relation to the 2013 Valuation (deficit of £770m) are as follows²:

- a total of £80m per annum payable by the Midlands Issuers between 1 April 2014 to 31 March 2022 payable in equal monthly instalments (subject to RPI indexation each year); plus
- an additional lump sum payable by the Midlands Issuers payable by 1 April 2022 equal to ten times the monthly instalments that would be payable over the year from 1 April 2022 after allowing for indexation.

Cash contributions - Other

In addition to contributions to eliminate the deficit, the Midlands Issuers will be required to pay contributions towards the benefits that members will continue to accrue in the Central Networks Group and the WPPS, along with contributions to meet the running costs of the Central Networks Group and the Pension Protection Fund levies payable.

² Deficit repair payments may be subject to change following the conclusion of the 2016 valuation.

The information contained herein may not be copied, adapted or distributed and is not warranted to be accurate, complete or timely. The user assumes all risks for any damages or losses arising from any use of this information, except to the extent such damages or losses cannot be limited or excluded by applicable law. Past financial performance is no suprante of fitting rate/

Pensions - WPD South West and WPD South Wales

ackground

WPD South West and WPD South Wales (together the **WW Issuers**) have an obligation to fund pensions in a number of pension arrangements. The pension arrangement requirements in relation to the WPD ESPS Schemes currently represent the majority of the pension funding requirements the WW Issuers will be required to meet. The WPD ESPS Schemes are closed to new members and new employees are to join the WPPS.

In addition, WPD South Wales is the principal employer of the Western Power Utilities Pension Scheme (WPUPS), which is a defined benefit scheme providing benefits to previous employees of various Hyder group companies and was transferred from Hyder in April 2002. However PPL WPD Limited has taken financial responsibility for this scheme. Hyder (in liquidation) was acquired by an affiliate of PPL WPD Limited and previously owned WPD South Wales. WPUPS is closed to new members and future accrual.

WPD (South Wales) is also the principal employer of the Infralec 92 Pension Scheme (I92), which is an hybrid defined contribution/defined benefit scheme providing benefits to previous employees of a Hyder group subsidiary company formerly known as Swalec and which was transferred from Swalec in August 2000.

Cash contributions – WPD Group

The deficit repair payments currently agreed in relation to the WPD Group 2013 valuation (Deficit = £828m) are as follows³:

• A total of £85m payable by the WW Issuers per annum from 1 April 2014 to 31 January 2023, payable in equal monthly instalments (subject to RPI indexation each year)

Cash contributions - WPUPS

The deficit repair payments currently agreed in relation to the 2013 valuation (deficit of £146.5m) are as follows4:

£16m per annum payable by WPD South Wales⁵ between 1 April 2014 to 30 November 2023, payable in equal monthly instalments (subject to RPI indexation each year); plus

• A lump sum payable by WPD South Wales equal to four monthly payments in December 2023.

³Deficit repair payments may be subject to change following the conclusion of the 2016 valuation.

⁴Deficit repair payments may be subject to change following the conclusion of the 2016 valuation.

⁵Reimbursed by PPL WPD Limited - See Pensions/WPD South West and WPD South Wales/Background above.

he deficit repair payments currently agreed in relation to the 2013 Valuation (deficit of £3.96m) are as follows6:

- £400k per annum payable by WPD (South Wales) plc between 31 March 2014 and 31 March 2020 (inclusive); plus
- Up to a further £245,000 each year if actual investment returns are less than 6.1 per cent. per annum.

Cash contributions – Other

In addition to contributions to eliminate the deficits, the WW Issuers will be required to pay contributions towards the benefits that members will continue to accrue in the WPD Group and the WPPS, along with contributions to meet the running costs of the WPD Group, the WPUPS, the WPPS and the Pension Protection Fund levies payable.

Deficit repair payments may be subject to change following the conclusion of the 2016 valuation.

The information contained herein may not be copied, adapted or distributed and is not warranted to be accurate, complete or timely. The user assumes all risks for any damages or losses arising from any use of this information, except to the extent such damages or losses cannot be limited or excluded by annihis and particular protocol and the extent such damages or losses cannot be limited or excluded by annihis and particular protocol and the extent such damages or losses arising from any use of this information, except to the extent such damages or losses cannot be limited or excluded by annihis and particular protocol and the extent such damages or losses arising from any use of this information,

TAXATION

K Taxation

The following is a summary of each Issuer's understanding of current United Kingdom law and published HM Revenue & Customs (HMRC) practice relating only to the United Kingdom withholding tax treatment of payments of interest (as that term is understood for United Kingdom tax purposes) in respect of the Notes. It does not necessarily apply where income is deemed for tax purposes to be the income of any other person. Some aspects do not apply to certain classes of person to whom special rules may apply and it is not intended to be exhaustive. It does not deal with any other United Kingdom taxation implications of acquiring, holding or disposing of the Notes. The United Kingdom tax treatment of prospective Noteholders depends on their individual circumstances and may be subject to change in the future. Prospective Noteholders who may be subject to tax in a jurisdiction other than the United Kingdom or who may be unsure as to their tax position should seek their own professional advice.

Interest on the Notes

Payments of interest on the Notes may be made without deduction of or withholding on account of United Kingdom income tax provided that the Notes carry a right to interest and the Notes are and continue to be listed on a "recognised stock exchange", within the meaning of section 1005 of the Income Tax Act 2007. The London Stock Exchange is a recognised stock exchange. Securities will be treated as listed on the London Stock Exchange if they are included in the Official List (within the meaning of, and in accordance with, the provisions of Part 6 of the Financial Services and Markets Act 2000) and admitted to trading on the London Stock Exchange. Provided, therefore, that the Notes carry a right to interest and are and remain so listed on a "recognised stock exchange", interest on the Notes will be payable without withholding or deduction on account of United Kingdom tax.

Payments of interest on the Notes may be made without withholding or deduction on account of United Kingdom tax where the maturity of the Notes is less than 365 days and those Notes do not form part of a scheme or arrangement or borrowing intended to be capable of remaining outstanding for more than 364 days.

In other cases, an amount must generally be withheld from payments of interest on the Notes that has a United Kingdom source on account of United Kingdom income tax at the basic rate (currently 20 per cent.), subject to any other available exemptions and reliefs. However, where an applicable double tax treaty provides for a lower rate of withholding tax (or for no tax to be withheld) in relation to a Noteholder, HMRC can issue a notice to the Issuer to pay interest to the Noteholder without deduction or tax (or for interest to be paid with tax deducted at the rate provided for in the relevant double tax treaty).

The proposed financial transactions tax (FTT)

On 14 February 2013, the European Commission published a proposal (the **Commission's Proposal**) for a Directive for a common FTT in Belgium, Germany, Estonia, Greece, Spain, France, Italy, Austria, Portugal, Slovenia and Slovakia (the **participating Member States**). However, Estonia has since stated that it will not participate.

rate, complete or timely. The user assumes all risks for any damages or losses arising from any use of this information

The Commission's Proposal has very broad scope and could, if introduced, apply to certain dealings in the Notes (including secondary market transactions) in certain circumstances.

Under the Commission's Proposal the FTT could apply in certain circumstances to persons both within and outside of the participating Member States. Generally, it would apply to certain dealings in the Notes where at least one party is a financial institution, and at least one party is established in a participating Member State. A financial institution may be, or be deemed to be, "established" in a participating Member State in a broad range of circumstances, including (a) by transacting with a person established in a participating Member State or (b) where the financial instrument which is subject to the dealings is issued in a participating Member State.

However, the FTT proposal remains subject to negotiation between the participating Member States. It may therefore be altered prior to any implementation, the timing of which remains unclear. Additional EU Member States may decide to participate.

Prospective holders of the Notes are advised to seek their own professional advice in relation to the FTT.

Foreign Account Tax Compliance Act

Pursuant to certain provisions of the U.S. Internal Revenue Code of 1986, commonly known as "FATCA", a "foreign financial institution" (as defined by FATCA) may be required to withhold on certain payments it makes ("foreign passthru payments") to persons that fail to meet certain certification, reporting or related requirements. The Issuer may be a foreign financial institution for these purposes. A number of jurisdictions (including the United Kingdom) have entered into, or have agreed in substance to, intergovernmental agreements with the United States to implement FATCA (" IGAs"), which modify the way in which FATCA applies in their jurisdictions. Under the provisions of IGAs as currently in effect, a foreign financial institution in an IGA jurisdiction would generally not be required to withhold under FATCA or an IGA from payments that it makes. Certain aspects of the application of FATCA provisions and IGAs to instruments such as Notes, including whether withholding would ever be required pursuant to FATCA or an IGA with respect to payments on instruments such as the Notes, are uncertain and may be subject to change. Even if withholding would be required pursuant to FATCA or an IGA with respect to payments on instruments such as Notes, such withholding would not apply prior to 1 January 2019 and Notes issued on or prior to the date that is six months after the date on which final regulations defining foreign passthru payments are filed with the U.S. Federal Register generally would be grandfathered for purposes of FATCA withholding unless materially modified after such date (including by reason of a substitution of the Issuer). However, if additional Notes (as described under "Terms and Conditions of the Notes - Further Issues") that are not distinguishable from previously issued Notes are issued after the expiration of the grandfathering period and are subject to withholding under FATCA, then withholding agents may treat all Notes, including the Notes offered prior to the expiration of the grandfathering period, as subject to withholding under FATCA. Holders should consult their own tax advisers regarding how these rules may apply to their investment in the Notes.

Powered by Morningstar[®] Document ResearchSM

The information contained herein may not be copied, adapted or distributed and is not warranted to be accurate, complete or timely. The user assumes all risks for any damages or losses arising from any use of this information, except to the extent such damages or losses cannot be limited or excluded by annlicable law Paet financial performance is no guarantee of future security.

SUBSCRIPTION AND SALE

he Dealers have, in the Dealer Agreement, agreed with the Issuers a basis upon which they or any of them may from time to time agree to purchase Notes. Any such agreement will extend to those matters stated under "Form of the Notes" and "Terms and Conditions of the Notes". In the Dealer Agreement, the Issuers have agreed to reimburse the Dealers for certain of their expenses in connection with the establishment and any future update of the Programme and the issue of Notes under the Programme and to indemnify the Dealers against certain liabilities incurred by them in connection therewith.

United States

The Notes have not been and will not be registered under the Securities Act and may not be offered or sold within the United States or to, or for the account or benefit of, U.S. persons except in accordance with Regulation S under the Securities Act or pursuant to an exemption from the registration requirements of the Securities Act. Terms used in the paragraph have the meanings given to them by Regulation S under the Securities Act.

The Notes are subject to U.S. tax law requirements and may not be offered, sold or delivered within the United States or its possessions or to a United States person, except in certain transactions permitted by U.S. tax regulations. Terms used in this paragraph have the meanings given to them by the U.S. Internal Revenue Code of 1986 and regulations thereunder.

Each Dealer has represented and agreed, and each further Dealer appointed under the Programme will be required to represent and agree, that, it will offer and sell Notes (i) as part of their distribution at any time or (ii) otherwise until 40 days after the later of the commencement of the offering of any Series of Notes or the closing date related to such Series of Notes (such period the Distribution Compliance Period) only in accordance with Rule 903 of Regulation S under the Securities Act. Each Dealer has further agreed, and each further Dealer appointed under the Programme will be required to agree, that it will send to each dealer to which it sells any Notes during the distribution compliance period a confirmation or other notice setting forth the restrictions on offers and sales of the Notes within the United States or to, or for the account or benefit of, U.S. persons.

Until the end of the Distribution Compliance Period for any Series of Notes, an offer or sale of such Notes within the United States by ny dealer (whether or not participating in the offering) may violate the registration requirements of the Securities Act if such offer or male is made otherwise than in accordance with an available exemption from registration under the Securities Act.

Each issuance of Indexed Notes shall be subject to such additional U.S. selling restrictions as the Relevant Issuer and the relevant Dealer may agree as a term of the issuance and purchase of such Notes, which additional selling restrictions shall be set out in the applicable Final Terms.

Public Offer Selling Restriction under the Prospectus Directive

In relation to each Member State of the European Economic Area which has implemented the Prospectus Directive (each, a Relevant Member State), each Dealer has represented and agreed, and each further Dealer appointed under the Programme will be required to represent and agree that with effect from and including the date on which the Prospectus Directive is implemented in that Relevant Member State (the Relevant Implementation Date) it has not made and will not make an offer of Notes which are the subject of the offering contemplated by this Prospectus as completed by the Final Terms in relation thereto to the public in that Relevant

Powered by Morningstar[®] Document Research^{sw}

The information contained herein may not be copied, adapted or distributed and is not warranted to be accurate, complete or timely. The user assumes all risks for any damages or losses arising from any use of this information, except to the extent such damages or losses cannot be limited or excluded by applicable law. Past financial performance is no quarantee of future results.

Member State except that it may, with effect from and including the Relevant Implementation Date, make an offer of such Notes to the applic in that Relevant Member State:

- (a) if the Final Terms in relation to the Notes specify that an offer of those Notes may be made other than pursuant to Article 3(2) of the Prospectus Directive in that Relevant Member State (a Non-exempt Offer State), following the date of publication of a prospectus in relation to such Notes which has been approved by the competent authority in that Relevant Member State or, where appropriate, approved in another Relevant Member State, and notified to the competent authority in that Relevant Member Sate, provided that any such prospectus has subsequently been completed by the Final Terms contemplating such Nonexempt Offer, in accordance with the Prospectus Directive, in the period beginning and ending on the dates specified in such prospectus or final terms, as applicable and the Relevant Issuer has consented in writing to its use for the purpose of that Nonexempt Offer;
- (b) at any time to any legal entity which is a qualified investor as defined in the Prospectus Directive;
- (c) at any time to fewer than 150 natural or legal persons (other than qualified investors as defined in the Prospectus Directive), subject to obtaining the prior consent of the relevant Dealer or Dealers nominated by the Relevant Issuer for any such offer; or
- (d) at any time in any other circumstances falling within Article 3(2) of the Prospectus Directive,

provided that no such offer of Notes referred to in (b) to (d) above shall require the Relevant Issuer or any Dealer to publish a prospectus pursuant to Article 3 of the Prospectus Directive, or supplement a prospectus pursuant to Article 16 of the Prospectus Directive.

For the purposes of this provision, (i) the expression an "offer of Notes to the public" in relation to any Notes in any Relevant Member State means the communication in any form and by any means of sufficient information on the terms of the offer and the Notes to be offered so as to enable an investor to decide to purchase or subscribe for the Notes, as the same may be varied in that Member State by any measure implementing the Prospectus Directive in that Member State, and (ii) the expression "Prospectus Directive" means Directive 2003/71/EC (as amended, including by Directive 2010/73/EU) and includes any relevant implementing measure in the 'elevant Member State.

Selling Restrictions Addressing Additional United Kingdom Securities Laws

Each Dealer has represented and agreed and each further Dealer appointed under the Programme will be required to represent and agree that:

- (i) in relation to any Notes having a maturity of less than one year (a) it is a person whose ordinary activities involve it in acquiring, holding managing or disposing of investments (as principal or agent) for the purposes of its business and (b) it has not offered or sold and will not offer or sell any Notes other than to persons whose ordinary activities involve them in acquiring, holding, managing or disposing of investments (as principal or as agent) for the purposes of their businesses or who it is reasonable to expect will acquire, hold, manage or dispose of investments (as principal or agent) for the purposes of their businesses of their businesses, where the issue of the Notes would otherwise constitute a contravention of section 19 of the FSMA by the Relevant Issuer;
- (ii) it has only communicated or caused to be communicated and will only communicate or cause to be communicated an invitation or inducement to engage in investment activity (within the meaning of

Powered by Morningstar[®] Document ResearchSM

The information contained herein may not be copied, adapted or distributed and is not warranted to be accurate, complete or timely. The user assumes all risks for any damages or losses arising from any use of this information, except to the extent such damages or losses cannot be limited or excluded by applicable law. Past financial performance is no quarantee of future results

section 21 of the FSMA) received by it in connection with the issue or sale of any Notes in circumstances in which section 21(1) of the FSMA does not apply to the Relevant Issuer; and

(ii) it has complied and will comply with all applicable provisions of the FSMA with respect to anything done by it in relation to any Notes in, from or otherwise involving the United Kingdom.

General

Each Dealer has agreed and each further Dealer appointed under the Programme will be required to agree that it will (to the best of its knowledge and belief) comply with all applicable securities laws and regulations in force in any jurisdiction in which it purchases, offers, sells or delivers Notes or possesses or distributes this Prospectus and will obtain any consent, approval or permission required by it for the purchase, offer, sale or delivery by it of Notes under the laws and regulations in force in any jurisdiction to which it is subject or in which it makes such purchases, offers, sales or deliveries and neither the Relevant Issuer, the Note Trustee nor any of the other Dealers shall have any responsibility therefore.

Neither the Relevant Issuer, the Note Trustee nor any of the Dealers represents that Notes may at any time lawfully be sold in compliance with any applicable registration or other requirements in any jurisdiction, or pursuant to any exemption available thereunder, or assumes any responsibility for facilitating such sale.

With regard to each Tranche, the relevant Dealer will be required to comply with such other restrictions as the Relevant Issuer and the relevant Dealer shall agree.

The information contained herein may not be copied, adapted or distributed and is not warranted to be accurate, complete or timely. The user ass except to the extent such damages or losses cannot be limited or excluded by applicable law. Past financial performance is no quarantee of future

GENERAL INFORMATION

uthorisation

The establishment of the Programme and the issue of Notes have been duly authorised by resolutions of the Board of Directors of WPDW passed on 4 September 2013, of WPDE passed on 4 September 2013, of WPD South West passed on 4 September 2013 and of WPD South Wales passed on 4 September 2013. The update of the Programme has been duly authorised by a resolution of the Board of Directors of each of the Issuers passed at a meeting of each of the Board of Directors held on 7 September 2016.

Each issue of Notes under the Programme will be authorised by the Committee of the Board of Directors of the Relevant Issuer.

Listing of Notes

It is expected that each Tranche of Notes which is to be admitted to the Official List and to trading on the Regulated Market of the London Stock Exchange will be admitted separately as and when issued, subject only to the issue of a Global Note or Notes initially representing the Notes of such Tranche. Application has been made to the UK Listing Authority for Notes issued under the Programme to be admitted to the Official List and to be admitted to trading on the regulated market of the London Stock Exchange. The listing of the Programme in respect of Notes is expected to be granted on or before 15 September 2016.

Documents Available

For the period of 12 months following the date of this Prospectus, copies of the documents referred to in the section Documents Incorporated by Reference and the following documents will, when published, be available from the registered office of each Issuer and from the specified office of the Paying Agents for the time being in London:

- (i) the memorandum and articles of association of each Issuer;
- Gi) the Agency Agreement:
- (iii) the Trust Deed: and
- (iv) a copy of this Prospectus and of any supplements thereto.

In addition, the documents referred to in the section Documents Incorporated by Reference, this Prospectus and each Final Terms relative to the Notes which are admitted to trading on the regulated market of the London Stock Exchange are also available at the website of the Regulatory News Service operated by the London Stock Exchange at http://www.londonstockexchange.com/exchange/news/market-news/market-news-home.html.

Clearing Systems

The Notes have been accepted for clearance through Euroclear and Clearstream, Luxembourg (which are the entities in charge of keeping records). The appropriate Common Code and ISIN for each Tranche of Notes allocated by Euroclear and Clearstream, Luxembourg will be specified in the applicable Final Terms. If the

Powered by Morningstar® Document Research

The information contained herein may not be copied, adapted or distributed and is not warranted to be accurate, complete or timely. The user assumes all risks for any damages or losses arising from any use of this information, except to the extent such damages or losses cannot be limited or excluded by applicable law. Past financial performance is no quarantee of future results.

Notes are to clear through an additional or alternative clearing system the appropriate information will be specified in the applicable "inal Terms.

The address of Euroclear is Euroclear Bank SA/NV, 1 Boulevard du Roi Albert II, B-1210 Brussels, Belgium and the address of Clearstream, Luxembourg is Clearstream Banking, 42 Avenue JF Kennedy, L 1855 Luxembourg.

Conditions for determining price

The price and amount of Notes to be issued under the Programme will be determined by the Relevant Issuer and the relevant Dealer at the time of issue in accordance with prevailing market conditions.

Material Contracts

There are no material contracts entered into other than in the ordinary course of the Issuers' businesses which could result in either being under an obligation or entitlement that is material to the Issuers' ability to meet their obligations to Noteholders in respect of the Notes being issued.

Significant or Material Change

There has been no significant change in the financial or trading position of any of the Issuers and / or of their subsidiaries since 31 March 2016 and there has been no material adverse change in the prospects of any of the Issuers since 31 March 2016.

Litigation

There are no governmental, legal or arbitration proceedings (including any such proceedings which are pending or threatened of which any Issuer is aware) of any of the Issuers in the 12 months preceding the date of this document which may have or have in the recent past had a significant effect on the financial position or profitability of any of the Issuers.

uditors

Ernst & Young LLP, registered to carry out audit work by the Institute of Chartered Accountants in England and Wales, have audited, without qualification, in accordance with International Standards on Auditing (UK and Ireland) issued by the Auditing Practices Board the financial statements of WPD South West, WPD South Wales, WPDW and WPDE for the financial years ended on 2015 and 2016.

Ernst & Young LLP, as previous auditors of the Issuers, did not have any material interest in any Issuer.

Deloitte LLP, as incumbent auditors of the Issuers, do not have any material interest in any Issuer

The audit reports in respect of the financial years ended 2015 and 2016 for WPD South West, WPD South Wales, WPDW and WPDE contain the statement that such report is made solely to the company's members, as a body, in accordance with Chapter 3 of Part 16 of the Companies Act 2006 and that their audit work has been undertaken so that they might state to the company's members those matters they are required to state to them in an auditor's report and for no other purpose.

Powered by Morningstar[®] Document Research[™]

The information contained herein may not be copied, adapted or distributed and is not warranted to be accurate, complete or timely. The user assumes all risks for any damages or losses arising from any use of this information, except to the extent such damages or losses cannot be limited or excluded by applicable law. Past financial performance is no quarantee of future results

Such a statement is recommended in guidance issued by the Institute of Chartered Accountants in England and Wales for inclusion in I Section 235 and Chapter 3 of Part 16 audit reports (as applicable) produced by audit firms.

Post-issuance information

The Issuers do not intend to provide any post-issuance information in relation to any issues of Notes.

Dealers transacting with the Issuers

Certain of the Dealers and their affiliates have engaged, and may in the future engage, in investment banking and/or commercial banking transactions with, and may perform services for the Issuers, other members of the WPD Group and their affiliates in the ordinary course of business. Certain of the Dealers and their affiliates may have positions, deal or make markets in the Notes issued under the Programme, related derivatives and reference obligations, including (but not limited to) entering into hedging strategies on behalf of the Issuers, other members of the WPD Group and their affiliates, investor clients, or as principal in order to manage their exposure, their general market risk, or other trading activities.

In addition, in the ordinary course of their business activities, the Dealers and their affiliates may make or hold a broad array of investments and actively trade debt and equity securities (or related derivative securities) and financial instruments (including bank loans) for their own account and for the accounts of their customers. Such investments and securities activities may involve securities and/or instruments of the Issuers or Issuers' affiliates. Certain of the Dealers or their affiliates that have a lending relationship with the Issuers routinely hedge their credit exposure to the Issuers consistent with their customary risk management policies. Typically, such Dealers and their affiliates would hedge such exposure by entering into transactions which consist of either the purchase of credit default swaps or the creation of short positions in securities, including potentially the Notes issued under the Programme. Any such positions could adversely affect future trading prices of Notes issued under the Programme. The Dealers and their affiliates may also make investment recommendations and/or publish or express independent research views in respect of such securities or financial instruments.

Powered by Morningstar[®] Document Research[™]

The information contained herein may not be copied, adapted or distributed and is not warranted to be accurate, complete or timely. The user assumes all risks for any damages or losses arising from any use of this information, except to the extent such damages or losses arising from any use of this information,

INDEX OF DEFINED TERMS

30/360	62	Euroclear	
30E/360	62		1
30E/360 (ISDA)	62	Eurosystem Eligible Collateral Euro-zone	19
360/360	62	Events of Default	64
Actual/360	61	Exchange Date	80
Actual/365 (Fixed)	61	Excluded Subsidiary	27
Actual/365 (Sterling)	61	Exempt Notes	82
Actual/Actual	61	Exercise Notice	1
Actual/Actual (ISDA)	61	Expert	69
Actual/Actual-ICMA	63	FCA	74
Additional Financial Centre(s)	79	Final Terms	1
Affiliate	75	Floating Rate	1
Agency Agreement	52	Floating Rate Option	57
Amortised Face Amount	66	FSMA	57
Bank	77	FTT	3
Base Index Figure	75	Global Certificate	104
Bearer Notes	53	Global Certificates	1
Bond Basis	62	Global Note	1
borrowed money	56	Global Notes	1
business day	54, 79	GSPs	1 99
Business Day	61	Guaranteed Standards of Performance	99
Calculation Agent	57	HMRC	
Calculation Agent(s)	52	holder	104 53
Calculation Date	75	HSE	
Calculation Period	61	ICSD	14 40
Capital and Reserves	75	IFA	40 76
Central Networks Group	100	IGAs	105
Certificate	1	Index	76
Certificates	53	Index Event	68
Certification	27	Index Figure	76
CGNs	2	Index Figure applicable	76
CI	95	Index Linked Interest Notes	76
Classic Global Notes	2	Index Linked Redemption Notes	76
Clearstream, Luxembourg	1	Index Ratio	76
CML	95	Indexation Adviser	70
Common Depositary	2	Indexed Notes	76
Common Safekeeper	1	Initial Rate of Interest	65
Conditions	31,52	interest	80
control	75	Interest Accrual Period	64
Couponholders	52	Interest Amount	64
Coupons	52	Interest Commencement Date	64
date for payment	74	Interest Determination Date	64
Day Count Fraction	61	Interest Period	64
Dealer	1	Interest Period Date	64
Dealer Agreement	1	ISDA Definitions	64
Dealers	1	ISDA Rate	57

Source: PPL CORP, 10-K, February 17, 2017 The information contained herein may not be copied, adapted or distributed and is not warranted to be accurate, complete or timely. The user assumes all risks for any damages or losses arising from any use of this information, except to the extent such damages or losses cannot be limited or excluded by applicable law. Past financial performance is no guarantee of future orguite

Definitive Notes	28	Issuer	1,52
Designated Maturity	57,63	Issuers	
Determination Date	63	Issuing and Paying Agent	1,52
Determination Period	63	Limited Index Ratio	76
Distribution Licence	76	Limited Indexation Factor	78
Distribution Price Control	97	Limited Indexation Month	77
Distribution Services Area	71	Limited Indexed Notes	77
DNO	15,89	Linear Interpolation	60
DNOs	15	Maximum Indexation Factor	77
ECB	40	Midlands Issuers	100
ESPS	100	Minimum Indexation Factor	77
Eurobond Basis	62	Moody's	2

Source: PPL CORP, 10-K, February 17, 2017.
The information contained herein may not be copied, adapted or distributed and is not warranted to be accurate, complete or timely. The user assumes all risks for any damages or losses arising from any use of this information,

Negative Certification	70	Relevant Member State	106
Vegative Rating Event	71	relevant month	73
JGN	1	Relevant Screen Page	64
Non-exempt Offer State	107	Reset Date	57
Non-recourse Indebtedness	82	Restructuring Event	71
Note Trustee	52	Restructuring Period	72
Noteholder	53	Restructuring Put Option	72
Notes	1,52	Revised Rate of Interest	66
NSS	1	RIIO-ED1	13
Official List	1	Risk Factors	2
Ofgem	13, 56, 89	RPI	14,76
Paying Agents	52	RPIm-2	76
permanent Global Note	1	RPIm-3	76
PPL	89	S&P	
Pricing Supplement	1	Securities Act	2
principal	80	Security Interest	2
Principal Subsidiary	83	Series	55
Proceedings	87	Specified Currency	52
Programme	1	Stabilisation Manager(s)	65
Prospectus	i	Subsidiary	6
Prospectus Directive	3, 31	Subsidiary Undertaking	77
Put Date	70	Swap Transaction	77
Put Event	71	Talons	57
Put Event Notice	70	TARGET Business Day	52
Put Period	70	TARGET System	61
Rate of Interest	64	temporary Global Note	65
Rated Securities	71	Tranche	1
Rating Agency	66, 71	Transfer Agents	52
Rating Change	66	Trust Deed	52
Rating Change Period	65	UK Listing Authority	52
Rating Change Period End Date	65	unit	1
Rating Downgrade	71	WPD	60
Ratings Downgrade Rate Adjustment	65	WPD Group	89
RAV	95	WPD South Wales	89
Receipts	52	WPD South Wales 2015 Annual Report	1,52
Record Date	52	WPD South Wales 2016 Annual Report	23
Redeemed Notes	68	WPD South Wates 2010 Annual Report	24
Reference Banks	64	WPD South West 2015 Annual Report	1,52
Reference Gilt	77	WPD South West 2015 Annual Report	23
Reference Rate	64	WPD Wales	23
Register	53	WPDE	95
Registered Notes	53	WPDE 2015 Annual Report	1,52
Registrar	52	WPDE 2016 Annual Report	23
Regulatory Asset Base	56	WPDE 2016 Annual Report	23
Relevant Date	80		1,52
elevant Dealer	1	WPDW 2015 Annual Report	23
Relevant Factor	19	WPDW 2016 Annual Report WPPS	23 100

Source: PPL CORP, 10-K, February 17, 2017
Powered by Morningstar* Document ResearchSM
The information contained herein may not be copied, adapted or distributed and is not warranted to be accurate, complete or timely. The user assumes all risks for any damages or losses arising from any use of this information,
except to the extent such damages or losses cannot be limited or excluded by applicable law. Past financial performance is no guarantee of future periffic

Relevant Implementation Date	106	WPUPS	102
Relevant Indebtedness	56	WW Issuers	102
Relevant Interest Period	66	Zero Coupon Notes	59
Relevant Issuer	1,52	and the state of the state of the state of the	

Source: PPL CORP, 10-K, February 17, 2017.
The information contained herein may not be copied, adapted or distributed and is not warranted to be accurate, complete or timely. The user assumes all risks for any damages or losses arising from any use of this information, except to the extent such damages or losses cannot be limited or excluded by applicable law. Past financial performance is no supervised of the extent such damages or losses arising from any use of this information.

ISSUERS

Western Power Distribution (West Midlands) plc

Avonbank Feeder Road Bristol BS2 0TB Western Power Distribution (East Midlands) plc Avonbank Feeder Road Bristol BS2 0TB

Western Power Distribution (South West) plc

Avonbank Feeder Road Bristol BS2 0TB Western Power Distribution (South Wales) plc Avonbank Feeder Road Bristol BS2 0TB

NOTE TRUSTEE

HSBC Corporate Trustee Company (UK) Limited 8 Canada Square London E14 5HQ

ISSUING AND PAYING AGENT, REGISTRAR, TRANSFER AGENT AND CALCULATION AGENT

HSBC Bank plc 8 Canada Square London E14 5HQ

To the Issuers as to English Law

Allen & Overy LLP One Bishops Square London E1 6AD

LEGAL ADVISERS

To the Co-Arrangers, the Dealers and the Note Trustee as to English Law

Clifford Chance LLP 10 Upper Bank Street London E14 5JJ

AUDITORS

Deloitte LLP Hill House 1 Little New Street London EC4A 3TR

CO-ARRANGERS

Barclays Bank PLC 5 The North Colonnade Canary Wharf

London E14 4BB

The Royal Bank of Scotland plc 135 Bishopsgate London EC2M 3UR

DEALERS

Barclays Bank PLC 5 The North Colonnade Canary Wharf London E14 4BB

Lloyds Bank plc 10 Gresham Street London EC2V 7AE

Source: PPL CORP, 10-K, February 17, 2017

Powered by Morningstar[®] Document Researchsm

The information contained herein may not be copied, adapted or distributed and is not warranted to be accurate, complete or timely. The user assumes all risks for any damages or losses arising from any use of this information, except to the extent such damages or losses cannot be limited or excluded by applicable law. Past financial performance is no quarantee of livium cavita

Banco Santander, S.A. Ciudad Grupo Santander Edificio Encinar Avenida de Cantabria s/n 28660, Boadilla del Monte Madrid, Spain

, - .

HSBC Bank ple 8 Canada Square London E14 5HQ

RBC Europe Limited Riverbank House 2 Swan Lane London EC4R 3BF

Merrill Lynch International 2 King Edward Street London EC1A 1HQ

MUFG Securities EMEA plc Ropemaker Place 25 Ropemaker Street London EC2Y 9AJ

Mizuho International plc Mizuho House 30 Old Bailey London EC4M 7AU

The Royal Bank of Scotland plc 135 Bishopsgate London EC2M 3UR

Powered by Morningstar[®] Document ResearchSM

The information contained herein may not be copied, adapted or distributed and is not warranted to be accurate, complete or timely. The user assumes all risks for any damages or losses arising from any use of this information,

COMMITMENT EXTENSION AND INCREASE AGREEMENT AND AMENDMENT NO. 2 TO CREDIT AGREEMENT (Commitment Extension Pursuant to Section 2.08(d) of Credit Agreement and Commitment Increase Pursuant to Section 2.19 and Amendment Pursuant to Section 9.05 of Existing Credit Agreement)

This COMMITMENT EXTENSION AND INCREASE AGREEMENT AND AMENDMENT NO. 2 TO CREDIT AGREEMENT (this "Agreement") dated as of December 1, 2016, is entered into by and among PPL ELECTRIC UTILITIES CORPORATION, a Pennsylvania corporation ("Borrower"), the undersigned Lenders (as defined in the Credit Agreement) extending their Commitments (as defined in the Credit Agreement) (collectively, the "Extending Lenders"), the undersigned lenders providing the increased Commitments (collectively, the "Increasing Lenders") and WELLS FARGO BANK, NATIONAL ASSOCIATION, as Administrative Agent (in such capacity, the "Administrative Agent"), Swingline Lender and Issuing Lender. Capitalized terms used herein and not otherwise defined herein shall have the meanings attributed to them in the Credit Agreement (as hereinafter defined).

RECITALS

A. Borrower, the Increasing Lenders, the Extending Lenders, the Lenders (as defined in the Existing Credit Agreement) and the Administrative Agent are parties to that certain Amended and Restated Revolving Credit Agreement dated as of July 28, 2014 (as amended, restated, or otherwise modified from time to time prior to the date hereof, the "Existing Credit Agreement" and as amended hereby, the "Credit Agreement").

B. The Borrower desires to amend Section 2.08(d) of the Existing Credit Agreement to change the existing extension provisions, effective as of the date hereof, and the Lenders party hereto agree to such amendment (the "Extension Amendment"). Pursuant to Section 2.08(d) of the Credit Agreement, after giving effect to the Extension Amendment, Borrower has requested an extension of the Termination Date (the "Commitment Extension") of the Commitments from January 29, 2021 to January 27, 2022, effective on January 27, 2017 (the "Extension Date").

Pursuant to Section 2.19 of the Existing Credit Agreement, this Agreement is being executed to evidence Borrower's requested increase in the aggregate Lenders' Commitments from \$400,000,000 to \$650,000,000 (the "Commitment Increase"), effective on the Increase Effective Date (as hereafter defined in Section 3).

D. Each of the undersigned Extending Lenders has agreed to extend its Commitment in accordance with Schedule I hereto. Each of the undersigned Increasing Lenders has agreed to increase its Commitment in accordance with Schedule II hereto.

NOW, THEREFORE, for good and valuable consideration, the receipt and sufficiency of which are hereby acknowledged, the parties hereto agree as follows:

1. Extension of and/or Increase in Commitments. Effective as of the Extension Date, the Termination Date of the Commitment of each Extending Lender identified on Schedule I shall be extended to January 27, 2022, which, for purposes of Section 2.08(d)(ii) of the Credit Agreement, shall be the "Current Termination Date." Effective as of the Increase Effective Date, each Increasing Lender identified on Schedule II agrees that its aggregate Commitment shall be in the amount set forth on Schedule II.

Conditions Precedent to Effectiveness of Commitment Extension. Subject to the satisfaction of the following conditions, the Commitment 2. Extension shall be effective as of the Extension Date:

- 1) Administrative Agent shall have received:
 - counterparts of this Agreement, executed by Borrower and each Extending Lender; a)
 - b) an Extension Letter:

Source: PPL CORP, 10-K, February 17, 2017

Powered by Morningstar[®] Document Research^{s™}

The information contained herein may not be copied, adapted or distributed and is not warranted to be accurate, complete or timely. The user assuu except to the extent such damages or losses cannot be limited or excluded by applicable law. Past financial performance is no quarantee of future or these all risks for any damages or losses arising from any use of this information,

- c) a certificate (in the form of <u>Exhibit A</u> hereto) of the Borrower dated the Extension Date signed by a Responsible Officer of the Borrower, certifying that:
 - i) on such date, no Default under the Credit Agreement has occurred and is continuing;
 - ii) the representations and warranties of the Borrower contained in the Credit Agreement are true and correct as of the Extension Date, except to the extent that such representations and warranties specifically refer to an earlier date, in which case they were true and correct as of such earlier date and except for the representations and warranties in Section 5.04(c), Section 5.05 and Section 5.13 of the Credit Agreement; and
 - iii) any governmental, regulatory and third party approvals of any Governmental Authority, including, without limitation, the PUC and/or FERC, required to authorize the Commitment Extension are attached thereto and remain in full force and effect.
- d) Opinions of counsel (in the form of Exhibit B) for the Borrower, addressed to the Administrative Agent and each Lender, dated the Extension Date, in form and substance satisfactory to the Administrative Agent.
- 2) No action shall have been taken by any competent authority in connection with the approvals referred to in Section 2(1)(c)(iii) which could restrain or prevent the Commitment Extension or impose, in the reasonable judgment of the Administrative Agent, materially adverse conditions upon the consummation of the Commitment Extension.
- 3) Borrower shall have paid all fees and expenses that are required to be paid as of the date set forth in that certain fee letter dated October 31, 2016, between the Borrower and Wells Fargo Securities, LLC;
- Lenders holding Commitments that aggregate at least 51% of the aggregate Revolving Commitments of the Lenders on or prior to the Election Date shall have agreed to extend the Current Termination Date.

3. Conditions Precedent to Effectiveness of Commitment Increase. Subject to the satisfaction of the following conditions, the Commitment Increase shall be effective as of the date hereof (such date the "Increase Effective Date"):

- 1) Administrative Agent shall have received:
 - a) counterparts of this Agreement, executed by Borrower and each Increasing Lender;
 - b) a Notice of Revolving Increase Letter;
 - c) a certificate of the Secretary or Assistant Secretary of the Borrower dated the Increase Effective Date, certifying that the resolutions adopted by the Borrower authorizing the Commitment Increase are attached thereto and such resolutions are true and correct and have not been altered, amended or repealed and are in full force and effect.
 - d) a certificate of the Borrower dated the Increase Effective Date signed by a Responsible Officer of the Borrower, certifying that:
 - the representations and warranties of the Borrower contained in Article V of the Credit Agreement are true and correct in all material respects on and as of the Increase Effective Date, except to the extent that such representations and warranties specifically refer to an earlier date, in which case they were true and correct in all material respects as of such earlier date;
 - ii) on such date and after giving effect to the Commitment Increase, no Default under the Credit Agreement has occurred and is continuing; and

Powered by Morningstar[®] Document ResearchSM

The information contained herein may not be copied, adapted or distributed and is not warranted to be accurate, complete or timely. The user assumes all risks for any damages or losses arising from any use of this information, excend to the extend of the extended by another the second of the extended by another the second of the extended by another the second of the extended by another the extended by another the second of the extended by another the extended by an other the extended by another the extended by an other t

- iii) any governmental, regulatory and third party approvals of any Governmental Authority, including, without limitation, the PUC and/or FERC, required to approve the Commitment Increase are attached thereto and remain in full force and effect.
- 2) No action shall have been taken by any competent authority in connection with the approvals referred to in Section 3(1)(d)(iii) which could restrain or prevent the Commitment Increase or impose, in the reasonable judgment of the Administrative Agent, materially adverse conditions upon the consummation of the Commitment Increase.
- 3) Borrower shall have paid all fees and expenses that are required to be paid as of the date set forth in that certain fee letter dated October 31, 2016, between the Borrower and Wells Fargo Securities, LLC;

4. Termination Date Amendment. Upon execution of this Agreement by the requisite Lenders under Section 9.05 of the Existing Credit Agreement, with effect from and including the date hereof, Section 2.08(d)(ii) of the Existing Credit Agreement is amended by adding the words "up to" immediately prior to "one year after the Current Termination Date."

5. Changes in Commitment Ratios. On the Increase Effective Date, the Commitment Ratio of the Lenders shall be redetermined giving effect to the adjustments to the Commitments referred to in Section 1, and the participations of the Lenders in and the obligations of the Lenders in respect of any Letters of Credit outstanding on the Increase Effective Date shall be reallocated to reflect such redetermined Commitment Ratio.

6. Miscellaneous.

- (a) (i) Headings and captions may not be construed in interpreting provisions; (ii) this Agreement shall be governed by, and construed in accordance with, the law of the State of New York; and (iii) this Agreement may be executed in any number of counterparts with the same effect as if all signatories had signed the same document, and all of those counterparts must be construed together to constitute the same document. This Agreement shall become effective when each party hereto shall have received a counterpart hereof signed by the other parties hereto.
- (b) Upon and after the execution of this Agreement by each of the parties hereto, each reference in the Credit Agreement to "this Agreement", "hereunder", "hereof" or words of like import referring to the Credit Agreement, and each reference in the other Loan Documents to "the Credit Agreement", "thereunder", "thereof" or words of like import referring to the Credit Agreement, shall mean and be a reference to the Credit Agreement as modified hereby. This Amendment shall constitute a Loan Document.

7. FULL FORCE AND EFFECT; RATIFICATION; ENTIRE AGREEMENT. EXCEPT AS EXPRESSLY MODIFIED HEREIN, ALL OF THE TERMS AND CONDITIONS OF THE EXISTING CREDIT AGREEMENT ARE UNCHANGED AND REMAINS IN FULL FORCE AND EFFECT, AND, AS MODIFIED HEREBY, THE BORROWER CONFIRMS AND RATIFIES ALL OF THE TERMS, COVENANTS AND CONDITIONS OF THE EXISTING CREDIT AGREEMENT. THIS AGREEMENT SHALL CONSTITUTE A LOAN DOCUMENT FOR ALL PURPOSES OF THE CREDIT AGREEMENT AND THE OTHER LOAN DOCUMENTS. THE EXECUTION, DELIVERY AND EFFECTIVENESS OF THIS AGREEMENT SHALL "OT, EXCEPT AS EXPRESSLY PROVIDED HEREIN, OPERATE AS A WAIVER OF ANY RIGHT, POWER OR REMEDY OF ANY LENDER OR "HE ADMINISTRATIVE AGENT UNDER ANY OF THE LOAN DOCUMENTS, NOR, EXCEPT AS EXPRESSLY APPROVED HEREIN, CONSTITUTE A WAIVER OR AMENDMENT OF ANY PROVISION OF ANY OF THE LOAN DOCUMENTS. THE CREDIT AGREEMENT AND THE OTHER LOAN DOCUMENTS, TOGETHER WITH THIS AGREEMENT, REPRESENT THE FINAL AGREEMENT BETWEEN THE PARTIES AND MAY NOT BE CONTRADICTED BY EVIDENCE OF PRIOR, CONTEMPORANEOUS, OR SUBSEQUENT ORAL AGREEMENTS OF THE PARTIES. THERE ARE NO UNWRITTEN ORAL AGREEMENTS BETWEEN THE PARTIES.

[Signature Pages to Follow]

Source: PPL CORP, 10-K, February 17, 2017

Powered by Morningstar[®] Document Researchsm

The information contained herein may not be copied, adapted or distributed and is not warranted to be accurate, complete or timely. The user assumes all risks for any damages or losses arising from any use of this information, except to the extent such damages or losses arising from any use of this information,

IN WITNESS WHEREOF, the parties hereto have caused this Agreement to be duly executed as of the date first above written.

PPL ELECTRIC UTILITIES CORPORATION a Pennsylvania corporation

By: /s/ Joseph P. Bergstein, Jr.

> Name: Joseph P. Bergstein, Jr. Title: Treasurer

Source: PPL CORP, 10-K, February 17, 2017

Powered by Morningstar[®] Document Researchsm

The information contained herein may not be copied, adapted or distributed and is not warranted to be accurate, complete or timely. The user assumes all risks for any damages or losses arising from any use of this information, except to the extent such damages or losses cannot be limited or excluded by applicable law. Past financial performance is no suprative of future service.



WELLS FARGO BANK, NATIONAL ASSOCIATION as Administrative Agent, Swingline Lender and Issuing Lender

By: /s/ Frederick W. Price

> Name: Frederick W. Price Title: Managing Director

Source: PPL CORP, 10-K, February 17, 2017

Dource: FFL CURF, 1U-K, FEDTUARY 1.7, 2017 Powered by Morningstar[®] Document Research^{\$4} The information contained herein may not be copied, adapted or distributed and is not warranted to be accurate, complete or timely. The user assumes all risks for any damages or losses arising from any use of this information, excert to the extent such damages or losses cannot be limited or excluded by applicable law. Past financial performance is no guerante of future results.

WELLS FARGO BANK, NATIONAL ASSOCIATION as an Increasing Lender

By: /s/ Frederick W. Price

> Name: Frederick W. Price Title: Managing Director

Source: PPL CORP, 10-K, February 17, 2017 The information contained herein may not be copied, adapted or distributed and is not warranted to be accurate, complete or timely. The user assumes all risks for any damages or losses arising from any use of this information, except to the extent such damages or losses cannot be limited or excluded by applicable law. Pest financial performance is no suprante of future neutron.

WELLS FARGO BANK, NATIONAL ASSOCIATION as an Extending Lender

By: /s/ Fredrick W. Price

> Name: Frederick W. Price Title: Managing Director

Source: PPL CORP, 10-K, February 17, 2017 The information contained herein may not be copied, adapted or distributed and is not warranted to be accurate, complete or timely. The user assumes all risks for any damages or losses arising from any use of this information, executed to be accurate, complete or timely. The user assumes all risks for any damages or losses arising from any use of this information,

BANK OF AMERICA, N.A. as an Increasing Lender

.

By: /s/ Maggie Halleland Name: Maggie Halleland Title: Vice President

Source: PPL CORP, 10-K, February 17, 2017 The information contained herein may not be copied, adapted or distributed and is not warranted to be accurate, complete or timely. The user assumes all risks for any damages or losses arising from any use of this information,

BANK OF AMERICA, N.A. as an Extending Lender

By: /s/ Maggie Halleland

Maggie Halleland Name: Title: Vice President

Source: PPL CORP, 10-K, February 17, 2017 The information contained herein may not be copied, adapted or distributed and is not warranted to be accurate, complete or timely. The user assumes all risks for any damages or losses arising from any use of this information, except to the extent such damages or losses cannot be limited or excluded by applicable law. Pest financial performance is no guarantee of future neutre.

JPMORGAN CHASE BANK, N.A. as an Increasing Lender

By: /s/ Juan J. Javellana

Name: Juan J. Javellana Title: Executive Director

Source: PPL CORP, 10-K, February 17, 2017 The information contained herein may not be copied, adapted or distributed and is not warranted to be accurate, complete or timely. The user assumes all risks for any damages or losses arising from any use of this information, except to the extent such damages or losses cannot be limited or excluded by applicable law. Past financial performance is no guarantee of future results.

JPMORGAN CHASE BANK, N.A. as an Extending Lender

By: /s/ Juan J. Javellana

> Name: Juan J. Javellana Title: Executive Director

Source: PPL CORP, 10-K, February 17, 2017 The information contained herein may not be copied, adapted or distributed and is not warranted to be accurate, complete or timely. The user assumes all risks for any damages or losses arising from any use of this information, except to the extent such damages or losses cannot be limited or excluded by applicable law. Past financial performance is no suprember of future assumes all risks for any damages or losses arising from any use of this information,

BARCLAYS BANK PLC

as an Increasing Lender

By: /s/ Vanessa Kurbatskiy

Name: Vanessa Kurbatskiy Title: Vice President

Source: PPL CORP, 10-K, February 17, 2017 The information contained herein may not be copied, adapted or distributed and is not warranted to be accurate, complete or timely. The user assumes all risks for any damages or losses arising from any use of this information, except to the extent such damages or losses cannot be limited or excluded by applicable law. Pest financial performance is no supranto of future results.

BARCLAYS BANK PLC as an Extending Lender

By: /s/ Vanessa Kurbatskiy

Name: Vanessa Kurbatskiy Title: Vice President

.

CITIBANK, N.A., as an Increasing Lender

By: /s/ Richard Rivera Name: Richard Rivera Title: Vice President

Source: PPL CORP, 10-K, February 17, 2017 The information contained herein may not be copied, adapted or distributed and is not warranted to be accurate, complete or timely. The user assumes all risks for any damages or losses arising from any use of this information, except to the extent such damages or losses cannot be limited or excluded by applicable law. Bort financial performance is a manufactor of the extent such damages or losses cannot be limited or excluded by applicable law. Bort financial performance is a manufactor of the extent such damages or losses arising from any use of this information,

CITIBANK, N.A., as an Extending Lender

By:

/s/ Richard Rivera Name: Richard Rivera Title: Vice President

MIZUHO BANK, LTD. as an Increasing Lender

By: /s/ David Lim

> Name: David Lim

Title: Authorized Signatory



Source: PPL CURP, 10-K, February 17, 2017 The information contained herein may not be copied, adapted or distributed and is not warranted to be accurate, complete or timely. The user assumes all risks for any damages or losses arising from any use of this information,

MIZUHO BANK, LTD. as an Extending Lender

/s/ David Lim By:

Name: David Lim Title: Authorized Signatory

Source: PPL CORP, 10-K, February 17, 2017 The information contained herein may not be copied, adapted or distributed and is not warranted to be accurate, complete or timely. The user assumes all risks for any damages or losses arising from any use of this information, except to the extent such damages or losses cannot be limited or excluded by applicable law. Past financial performance is no guarantee of future results.

THE BANK OF NOVA SCOTIA as an Increasing Lender

By: /s/ David Dewar

> Name: David Dewar Title: Director

> > . .

.

Source: PPL CORP, 10-K, February 17, 2017 The information contained herein may not be copied, adapted or distributed and is not warranted to be accurate, complete or timely. The user assumes all risks for any damages or losses arising from any use of this information, except to the extent such damages or losses cannot be limited or excluded by applicable law. Past financial performance is no quarantee of future methers

THE BANK OF NOVA SCOTIA as an Extending Lender

By: /s/ David Dewar

> Name: David Dewar Title: Director

.

Source: PPL CORP, 10-K, February 17, 2017 The information contained herein may not be copied, adapted or distributed and is not warranted to be accurate, complete or timely. The user assumes all risks for any damages or losses arising from any use of this information, except to the extent such damages or losses cannot be limited or excluded by applicable law. Pest financial performance is no guarantee of future months



THE BANK OF TOKYO-MITSUBISHI UFJ, LTD., as an Increasing Lender

By: /s/ Chi-Cheng Chen

Name: Chi-Cheng Chen

Title: Director

,

Source: PPL CORP, 10-K, February 17, 2017 The information contained herein may not be copied, adapted or distributed and is not warranted to be accurate, complete or timely. The user assumes all risks for any damages or losses arising from any use of this information, except to the extent such damages or losses cannot be limited or excluded by applicable law. Pest financial performance is no currente of livium neutron.



THE BANK OF TOKYO-MITSUBISHI UFJ, LTD., as an Extending Lender

By: /s/ Chi-Cheng Chen

Name: Chi-Cheng Chen Title: Director

.

Source: PPL CORP, 10-K, February 17, 2017 The information contained herein may not be copied, adapted or distributed and is not warranted to be accurate, complete or timely. The user assumes all risks for any damages or losses arising from any use of this information, except to the extent such damages or losses cannot be limited or excluded by applicable law. Past financial performance is no supractice of future neutron.

BNP PARIBAS

as an Increasing Lender

By:	/s/ Francis DeLaney		
	Name:	Francis DeLaney	
	Title:	Managing Director	

BNP PARIBAS

as an Increasing Lender

By:	/s/ Karima Omar		
	Name:	Karima Omar	
	Title:	Vice President	

Source: PPL CORP, 10-K, February 17, 2017 The information contained herein may not be copied, adapted or distributed and is not warranted to be accurate, complate or timely. The user assumes all risks for any damages or losses arising from any use of this information,


BNP PARIBAS

as an Extending Lender

By:	/	/s/ Francis DeLaney
	Name:	Francis DeLaney
	Title:	Managing Director

BNP PARIBAS

as an Extending Lender



1

Source: PPL CORP, 10-K, February 17, 2017

Source: PPL CORP, 10-K, February 17, 2017 The information contained herein may not be copied, adapted or distributed and is not warranted to be accurate, complete or timely. The user assumes all risks for any damages or losses arising from any use of this information, excent to the extent such damages or losses arising from any use of this information,

CANADIAN IMPERIAL BANK OF COMMERCE, NEW YORK BRANCH as an Increasing Lender

_	/s/ Gordon R. Eadon	
Name:	Gordon R. Eadon	
Title:	Authorized Signatory	
	/s/ Anju Abraham	
Name:	Anju Abraham	
Title:	Authorized Signatory	
	Name: Title: Name:	Title: Authorized Signatory /s/ Anju Abraham Name: Anju Abraham

.

Source: PPL CORP, 10-K, February 17, 2017 The information contained herein may not be copied, adapted or distributed and is not warranted to be accurate, complete or timely. The user assumes all risks for any damages or losses arising from any use of this information, except to the extent such damages or losses cannot be limited or excluded by applicable law. Pest financial performance is on currents of future results.

CANADIAN IMPERIAL BANK OF COMMERCE, NEW YORK BRANCH as an Extending Lender

By:		/s/ Gordon R. Eadon	
	Name:	Gordon R. Eadon	
	Title:	Authorized Signatory	
By:		/s/ Anju Abraham	
	Name:	Anju Abraham	· ·
	Title:	Authorized Signatory	

Source: PPL CORP, 10-K, February 17, 2017 The information contained herein may not be copied, adapted or distributed and is not warranted to be accurate, complete or timely. The user assumes all risks for any damages or losses arising from any use of this information, except to the extent such damages or losses cannot be limited or excluded by applicable law. Past financial conformance is no suprante of livity provide



By:		/s/ Mikhail Faybusovich	
	Name:	Mikhail Faybusovich	
	Title:	Authorized Signatory	
By:		/s/ Lorenz Meier	
By:	Name:	/s/ Lorenz Meier Lorenz Meier	

-

Source: PPL CORP, 10-K, February 17, 2017 The information contained herein may not be copied, adapted or distributed and is not warranted to be accurate, complete or timely. The user assumes all risks for any damages or losses arising from any use of this information, except to the extent such damages or losses cannot be limited or excluded by applicable law. Past financial performance is no guarantee of future results.

CREDIT SUISSE AG, CAYMAN ISLANDS BRANCH as an Extending Lender

By:		/s/ Mikhail Faybusovich	
	Name:	Mikhail Faybusovich	
	Title:	Authorized Signatory	
By:		/s/ Lorenz Meier	
	Name:	Lorenz Meier	
	Title:	Authorized Signatory	

-

.

Source: PPL CORP, 10-K, February 17, 2017 The information contained herein may not be copied, adapted or distributed and is not warranted to be accurate, complete or timely. The user assumes all risks for any damages or losses arising from any use of this information, except to the extent such damages or losses cannot be limited or excluded by applicable law. Past financial performance is no suprante of future results.



GOLDMAN SACHS BANK USA as an Increasing Lender

By: /s/ Josh Rosenthal

> Name: Josh Rosenthal Title: Authorized Signatory

Source: PPL CORP, 10-K, February 17, 2017 The information contained herein may not be copied, adapted or distributed and is not warranted to be accurate, complete or timely. The user assumes all risks for any damages or losses arising from any use of this information, except to the extent such damages or losses cannot be limited or excluded by applicable law. Past financial performance is no guarantee of future results

GOLDMAN SACHS BANK USA as an Extending Lender

By: /s/ Josh Rosenthal

> Name: Josh Rosenthal Title: Authorized Signatory

.

Source: PPL CORP, 10-K, February 17, 2017 The information contained herein may not be copied, adapted or distributed and is not warranted to be accurate, complete or timely. The user assumes all risks for any damages or losses arising from any use of this information, except to the extent such damages or losses cannot be limited or excluded by applicable law. Past financial performance is no guarantee of future results

MORGAN STANLEY BANK, N.A., as an Increasing Lender

By: /s/ Michael King

> Name: Michael King Title: Authorized Signatory

Source: PPL CORP, 10-K, February 17, 2017 The information contained herein may not be copied, adapted or distributed and is not warranted to be accurate, complete or timely. The user assumes all risks for any damages or losses arising from any use of this information, except to the extent such damages or losses cannot be limited or archived by applicable by Provide by Morningstar[®]

MORGAN STANLEY BANK, N.A., as an Extending Lender

By: /s/ Michael King

> Name: Michael King Title: Authorized Signatory

Source. PPL CORP, 10-K, February 17, 2017
The information contained herein may not be copied, adapted or distributed and is not warranted to be accurate, complete or timely. The user assumes all risks for any damages or losses arising from any use of this information, event to the accurate, complete or timely.

ROYAL BANK OF CANADA as an Increasing Lender

By: /s/ Frank Lambrinos

> Name: Frank Lambrinos Title: Authorized Signatory

.

Source. PPL CORP, 10-K, February 17, 2017 The information contained herein may not be copied, adapted or distributed and is not warranted to be accurate, complete or timely. The user assumes all risks for any damages or losses arising from any use of this information,

,

.

ROYAL BANK OF CANADA as an Extending Lender

By: /s/ Frank Lambrinos

> Frank Lambrinos Name: Title: Authorized Signatory

Source: PPL CORP, 10-K, February 17, 2017 The information contained herein may not be copied, adapted or distributed and is not warranted to be accurate, complete or timely. The user assumes all risks for any damages or losses arising from any use of this information, except to the extent such damages or losses cannot be limited or excluded by applicable law. Past financial performance is no supractice of future source.



SUN TRUST BANK

as an Increasing Lender

/s/ Shannon Juhan By:

Name: Shannon Juhan Title:

Director

.

SUN TRUST BANK

as an Extending Lender

By: /s/ Shannon Juhan

Shannon Juhan Name:

Title: Director

Source: PPL CORP, 10-K, February 17, 2017
Powered by Morningstar[®] Document Research^{®M}
The information contained herein may not be copied, adapted or distributed and is not warranted to be accurate, complete or timely. The user assumes all risks for any damages or losses arising from any use of this information,
except to the extent such damages or losses cannot be limited or excluded by applicable law. Past figancial performance is no supratice of figure service.

UBS AG, STAMFORD BRANCH as an Increasing Lender

By:		/s/ Craig Pearson	
	Name:	Craig Pearson	
	Title:	Associate Director	
By:		/s/ Darlene Arias	
	Name:	Darlene Arias	
	Title:	Director	

Source: PPL CORP, 10-K, February 17, 2017 The information contained herein may not be copied, adapted or distributed and is not warranted to be accurate, complete or timely. The user assumes all risks for any damages or losses arising from any use of this information,

UBS AG, STAMFORD BRANCH as an Extending Lender

.

By:		/s/ Craig Pearson
	Name:	Craig Pearson
	Title:	Associate Director
By:		/s/ Darlene Arias
	Name:	Darlene Arias
	Title:	Director

.

Source: PPL-CORP, 10-K, February 17, 2017 The information contained herein may not be copied, adapted or distributed and is not warranted to be accurate, complete or timely. The user assumes all risks for any damages or losses arising from any use of this information, except to the extent such damages or losses cannot be limited or excluded by applicable law. Past financial performance is no supractice of future results.

U.S. BANK NATIONAL ASSOCIATION as an Increasing Lender

By: /s/ James O'Shaughnessy

James O'Shaughnessy Name: Title: Vice President

Source: PPL CORP, 10-K, February 17, 2017 The information contained herein may not be copied, adapted or distributed and is not warranted to be accurate, complete or timely. The user assumes all risks for any damages or losses arising from any use of this information, except to the extent such damages or losses cannot be limited or excluded by applicable law. Past financial performance is no suprante of future results.



U.S. BANK NATIONAL ASSOCIATION as an Extending Lender

By: /s/ James O'Shaughnessy

> Name: James O'Shaughnessy Title: Vice President

а

Source: PPL CORP, 10-K, February 17, 2017 The information contained herein may not be copied, adapted or distributed and is not warranted to be accurate, complete or timely. The user assumes all risks for any damages or losses arising from any use of this information,



THE BANK OF NEW YORK MELLON as an Increasing Lender

/s/ Mark W. Rogers By:

Name: Mark W. Rogers Title: Vice President

Source: PPL CORP, 10-K, February 17, 2017 The information contained herein may not be copied, adapted or distributed and is not warranted to be accurate, complete or timely. The user assumes all risks for any damages or losses arising from any use of this information, except to the extent such damages or losses cannot be limited or excluded by applicable law. Past financial performance is no guarantee of future results



THE BANK OF NEW YORK MELLON as an Extending Lender

By: /s/ Mark W. Rogers

> Name: Mark W. Rogers Title: Vice President

Source: PPL CORP, 10-K, February 17, 2017

Powered by Morningstar^S Document ResearchSM The information contained herein may not be copied, adapted or distributed and is not warranted to be accurate, complete or timely. The user assumes all risks for any damages or losses arising from any use of this information, except to the extent such damages or losses cannot be limited or excluded by applicable law. Past financial performance is no guarantee of future results.

PNC BANK, NATIONAL ASSOCIATION as an Increasing Lender

By: /s/ Thomas E. Redmond

> Name: Thomas E. Redmond Title: Managing Director

Source: PPL CORP, 10-K, February 17, 2017 The information contained herein may not be copied, adapted or distributed and is not warranted to be accurate, complete or timely. The user assumes all risks for any damages or losses arising from any use of this information, except to the extent such damages or losses cannot be limited or excluded by applicable law. Past financial performance is no guarantee of future results.

PNC BANK, NATIONAL ASSOCIATION as an Extending Lender

By: /s/ Thomas E. Redmond

> Name: Thomas E. Redmond Title: Managing Director

> > .

Source: PPL CORP, 10-K, February 17, 2017 The information contained herein may not be copied, adapted or distributed and is not warranted to be accurate, complete or timely. The user assumes all risks for any damages or losses arising from any use of this information, except to the extent such damages or losses cannot be limited or excluded by applicable law. Past financial performance is no guarantee of future results

SCHEDULE I

COMMITMENTS AND APPLICABLE PERCENTAGES OF EXTENDING LENDERS

LENDERS	COMMITMENT	PERCENTAGE
Vells Fargo Bank, National Association	\$ 42,250,000	6.5%
Bank of America, N.A.	42,250,000	6.5%
PMorgan Chase Bank, N.A.	42,250,000	6.5%
arclays Bank PLC	42,250,000	6.5%
itibank, N.A.	42,250,000	6.5%
lizuho Bank, Ltd.	42,250,000	6.5%
he Bank of Nova Scotia	32,500,000	5.0%
he Bank of Tokyo-Mitsubishi UFJ, Ltd.	32,500,000	5.0%
NP Paribas	32,500,000	5.0%
anadian Imperial Bank of Commerce	32,500,000	5.0%
redit Suisse AG, Cayman Islands Branch	32,500,000	5.0%
oldman Sachs Bank USA	32,500,000	5.0%
organ Stanley Bank, N.A.	32,500,000	5.0%
oyal Bank of Canada	32,500,000	5.0%
untrust Bank	32,500,000	5.0%
BS AG, Stamford Branch	32,500,000	5.0%
S. Bank National Association	32,500,000	5.0%
he Bank of New York Mellon	19,500,000	3.0%
NC Bank, National Association	19,500,000	3.0%
otal	\$ 650,000,000	100%

Source. PPL CORP, 10-K, February 17, 2017 The information contained herein may not be copied, adapted or distributed and is not warranted to be accurate, complete or timely. The user assumes all risks for any damages or losses arising from any use of this information, except to the extent such damages or losses cannot be limited or excluded by annificable law. Past financial performance is no guarantee of future results.

SCHEDULE II

COMMITMENTS AND APPLICABLE PERCENTAGES OF INCREASING LENDERS

,

LENDERS	COMMITMENT	PERCENTAGE
Wells Fargo Bank, National Association	\$ 42,250,000	6,5%
Bank of America, N.A.	42,250,000	6.5%
JPMorgan Chase Bank, N.A.	42,250,000	6.5%
Barclays Bank PLC	42,250,000	6.5%
Citibank, N.A.	42,250,000	6.5%
Mizuho Bank, Ltd.	42,250,000	6.5%
The Bank of Nova Scotia	32,500,000	5.0%
The Bank of Tokyo-Mitsubishi UFJ, Ltd.	32,500,000	5.0%
BNP Paribas	32,500,000	5.0%
Canadian Imperial Bank of Commerce	32,500,000	5.0%
Credit Suisse AG, Cayman Islands Branch	32,500,000	5.0%
Goldman Sachs Bank USA	32,500,000	5.0%
Morgan Stanley Bank, N.A.	32,500,000	5.0%
Royal Bank of Canada	32,500,000	5.0%
Suntrust Bank	32,500,000	5.0%
UBS AG, Stamford Branch	32,500,000	5.0%
U.S. Bank National Association	32,500,000	5.0%
The Bank of New York Mellon	19,500,000	3.0%
PNC Bank, National Association	19,500,000	3.0%
		0/0.2
Total	\$ 650,000,000	100%

Source PPL CORP, 10-K, February 17, 2017 The information contained herein may not be copied, adapted or distributed and is not warranted to be accurate, complete or timely. The user assumes all risks for any damages or losses arising from any use of this information, except to the extent such damages or losses cannot be limited or excluded by applicable law. Past financial performance is no guarantee of future results.

Exhibit A - Form of Officer's Certificate to be dated the Extension Date

e

.

Source: PPL CORP, 10-K, February 17, 2017 The information contained herein may not be copied, adapted or distributed and is not warranted to be accurate, complete or timely. The user assumes all risks for any damages or losses arising from any use of this information, except to the extent such damages or losses cannot be limited or excluded by annicable law. Past financial performance is no surrantee of future source.

Exhibit B - Form of Counsel's Opinion to be dated the Extension Date

Source: PPL CORP, 10-K, February 17, 2017 The information contained herein may not be copied, adapted or distributed and is not warranted to be accurate, complete or timely. The user assumes all risks for any damages or losses arising from any use of this information, except to the extent such damages or losses cannot be limited or excluded by applicable law. Past financial performance is no guarantee of future results.

COMMITMENT EXTENSION AND INCREASE AGREEMENT AND AMENDMENT NO. 2 TO CREDIT AGREEMENT (Commitment Extension Pursuant to Section 2.08(d) of Credit Agreement and Commitment Increase Pursuant to Section 2.19 and Amendment Pursuant to Section 9.05 of Existing Credit Agreement)

This COMMITMENT EXTENSION AND INCREASE AGREEMENT AND AMENDMENT NO. 2 TO CREDIT AGREEMENT (this "Agreement") dated as of December 1, 2016, is entered into by and among PPL CAPITAL FUNDING, INC., a Delaware corporation ("Borrower"), PPL Corporation, a Pennsylvania corporation ("Guarantor"), the undersigned Lenders (as defined in the Credit Agreement) extending their Commitments (as defined in the Credit Agreement) (collectively, the "Extending Lenders"), the undersigned lenders providing the increased Commitments (collectively, the "Increasing Lenders") and WELLS FARGO BANK, NATIONAL ASSOCIATION, as Administrative Agent (in such capacity, the "Administrative Agent"), Swingline Lender and Issuing Lender. Capitalized terms used herein and not otherwise defined herein shall have the meanings attributed to them in the Credit Agreement (as hereinafter defined).

RECITALS

A. Borrower, Guarantor, the Increasing Lenders, the Extending Lenders, the Lenders (as defined in the Existing Credit Agreement) and the Administrative Agent are parties to that certain Revolving Credit Agreement dated as of July 28, 2014 (as amended, restated, or otherwise modified from time to time prior to the date hereof, the "*Existing Credit Agreement*" and as amended hereby, the "*Credit Agreement*").

B. The Borrower desires to amend Section 2.08(d) of the Existing Credit Agreement to change the existing extension provisions, effective as of the date hereof, and the Lenders party hereto agree to such amendment (the "*Extension Amendment*"). Pursuant to Section 2.08(d) of the Credit Agreement, after giving effect to the Extension Amendment, Borrower has requested an extension of the Termination Date (the "*Commitment Extension*") of the Commitments from January 29, 2021 to January 27, 2022, effective on January 27, 2017 (the "*Extension Date*").

C. Pursuant to Section 2.19 of the Existing Credit Agreement, this Agreement is being executed to evidence Borrower's requested increase in the aggregate Lenders' Commitments from \$700,000,000 to \$950,000,000 (the "Commitment Increase"), effective on the Increase Effective Date (as hereafter defined in Section 3).

D. Each of the undersigned Extending Lenders has agreed to extend its Commitment in accordance with Schedule I hereto. Each of the undersigned Increasing Lenders has agreed to increase its Commitment in accordance with Schedule II hereto.

NOW, THEREFORE, for good and valuable consideration, the receipt and sufficiency of which are hereby acknowledged, the parties hereto agree as pllows:

1. Extension of and/or Increase in Commitments. Effective as of the Extension Date, the Termination Date of the Commitment of each Extending Lender identified on Schedule I shall be extended to January 27, 2022, which, for purposes of Section 2.08(d)(ii) of the Credit Agreement, shall be the "Current Termination Date." Effective as of the Increase Effective Date, each Increasing Lender identified on Schedule II agrees that its aggregate Commitment shall be in the amount set forth on Schedule II.

2. Conditions Precedent to Effectiveness of Commitment Extension. Subject to the satisfaction of the following conditions, the Commitment Extension shall be effective as of the Extension Date:

- 1) Administrative Agent shall have received:
 - a) counterparts of this Agreement, executed by Borrower, Guarantor and each Extending Lender;
 - b) an Extension Letter;

Powered by Morningstar[≆] Document Research[™]

The information contained herein may not be copied, adapted or distributed and is not warranted to be accurate, complete or timely. The user assumes all risks for any damages or losses arising from any use of this information, except to the extent such damages or losses cannot be limited or excluded by applicable law. Past financial nerformance is no marganee of future results

- c) a certificate (in the form of Exhibit A hereto) of the Borrower dated the Extension Date signed by an Authorized Officer of the Borrower, certifying that:.
 - i) on such date, no Default under the Credit Agreement has occurred and is continuing;
 - ii) the representations and warranties of the Borrower contained in the Credit Agreement are true and correct as of the Extension Date, except to the extent that such representations and warranties specifically refer to an earlier date, in which case they were true and correct as of such earlier date and except for the representations and warranties in Section 5.04(c), Section 5.05, Section 5.13 and Section 5.14(a) of the Credit Agreement; and
 - iii) no authorization, consent or approval of any Governmental Authority is required to be obtained by the Borrower to authorize the Commitment Extension.
- a certificate (in the form of Exhibit B hereto) of the Guarantor dated the Extension Date signed by an Authorized Officer of the Guarantor, certifying that:
 - i) on such date, no Default under the Credit Agreement has occurred and is continuing;
 - ii) the representations and warranties of the Guarantor contained in the Credit Agreement are true and correct as of the Extension Date, except to the extent that such representations and warranties specifically refer to an earlier date, in which case they were true and correct as of such earlier date and except for the representations and warranties in Section 5.04(c), Section 5.05, Section 5.13 and Section 5.14(a) of the Credit Agreement; and
 - iii) no authorization, consent or approval of any Governmental Authority is required to be obtained by the Guarantor to authorize the Commitment Extension.
- e) Opinions of counsel (in the form of Exhibit C) for each of the Loan Parties, addressed to the Administrative Agent and each Lender, dated the Extension Date, in form and substance satisfactory to the Administrative Agent.
- Borrower shall have paid all fees and expenses that are required to be paid as of the date set forth in that certain fee letter dated October 31, 2016, 2) between the Borrower and Wells Fargo Securities, LLC;
- 3) Lenders holding Commitments that aggregate at least 51% of the aggregate Revolving Commitments of the Lenders on or prior to the Election Date shall have agreed to extend the Current Termination Date.

3. Conditions Precedent to Effectiveness of Commitment Increase. Subject to the satisfaction of the following conditions, the Commitment Increase hall be effective as of the date hereof (such date the "Increase Effective Date"):

- 1) Administrative Agent shall have received:
 - a) counterparts of this Agreement, executed by Borrower and each Increasing Lender;
 - b) a Notice of Revolving Increase Letter;
 - c) a certificate of the Secretary or Assistant Secretary of the Borrower dated the Increase Effective Date, certifying that the resolutions adopted by the Borrower authorizing the Commitment Increase are attached thereto and such resolutions are true and correct and have not been altered, amended or repealed and are in full force and effect.
 - d) a certificate of the Borrower dated the Increase Effective Date signed by an Authorized Officer of the Borrower, certifying that:
 - the representations and warranties of the Borrower contained in Article V of the Credit Agreement are true and correct in all material i) respects on and as of the Increase Effective Date, except to the

Source: PPL CORP, 10-K, February 17, 2017

Powered by Morningstar[®] Document Researchsm

The information contained herein may not be copied, adapted or distributed and is not warranted to be accurate, complete or timely. The user assumes all risks for any damages or losses arising from any use of this information, except to the extent such damages or losses cannot be limited or excluded by applicable law. Past financial performance is no quarantee of future results.

extent that such representations and warranties specifically refer to an earlier date, in which case they were true and correct in all material respects as of such earlier date;

- ii) on such date and after giving effect to the Commitment Increase, no Default under the Credit Agreement has occurred and is continuing; and
- iii) no authorization, consent or approval of any Governmental Authority is required to be obtained by the Borrower to authorize the Commitment Increase.
- a certificate of the Secretary or Assistant Secretary of the Guarantor dated the Increase Effective Date, certifying that the resolutions adopted by the Guarantor authorizing the Commitment Increase are attached thereto and such resolutions are true and correct and have not been altered, amended or repealed and are in full force and effect.
- f) a certificate of the Guarantor dated the Increase Effective Date signed by an Authorized Officer of the Guarantor, certifying that:
 - i) the representations and warranties of the Guarantor contained in Article V of the Credit Agreement are true and correct in all material respects on and as of the Increase Effective Date, except to the extent that such representations and warranties specifically refer to an earlier date, in which case they were true and correct in all material respects as of such earlier date;
 - ii) on such date and after giving effect to the Commitment Increase, no Default under the Credit Agreement has occurred and is continuing; and
 - iii) no authorization, consent or approval of any Governmental Authority is required to be obtained by the Guarantor to authorize the Commitment Increase.
- Borrower shall have paid all fees and expenses that are required to be paid as of the date set forth in that certain fee letter dated October 31, 2016, between the Borrower and Wells Fargo Securities, LLC;

4. Termination Date Amendment. Upon execution of this Agreement by the requisite Lenders under Section 9.05 of the Existing Credit Agreement, with effect from and including the date hereof, Section 2.08(d)(ii) of the Existing Credit Agreement is amended by adding the words "up to" immediately prior to "one year after the Current Termination Date."

5. Changes in Commitment Ratios. On the Increase Effective Date, the Commitment Ratio of the Lenders shall be redetermined giving effect to the adjustments to the Commitments referred to in Section 1, and the participations of the Lenders in and the obligations of the Lenders in respect of any Letters of Credit outstanding on the Increase Effective Date shall be reallocated to reflect such redetermined Commitment Ratio.

6. Miscellaneous.

- (a) (i) Headings and captions may not be construed in interpreting provisions; (ii) this Agreement shall be governed by, and construed in accordance with, the law of the State of New York; and (iii) this Agreement may be executed in any number of counterparts with the same effect as if all signatories had signed the same document, and all of those counterparts must be construed together to constitute the same document. This Agreement shall become effective when each party hereto shall have received a counterpart hereof signed by the other parties hereto.
- (b) Upon and after the execution of this Agreement by each of the parties hereto, each reference in the Credit Agreement to "this Agreement", "hereunder", "hereof" or words of like import referring to the Credit Agreement, and each reference in the other Loan Documents to "the Credit Agreement", "thereunder", "thereof" or words of like import referring to the Credit Agreement, shall mean and be a reference to the Credit Agreement as modified hereby. This Amendment shall constitute a Loan Document.

Powered by Morningstar³ Document Research[™]

The information contained herein may not be copied, adapted or distributed and is not warranted to be accurate, complete or timely. The user assumes all risks for any damages or losses arising from any use of this information, except to the extent such damages or losses cannot be limited or excluded by applicable law. Past financial performance is no guarantee of future results

7. FULL FORCE AND EFFECT; RATIFICATION; ENTIRE AGREEMENT. EXCEPT AS EXPRESSLY MODIFIED HEREIN, ALL OF THE TERMS AND CONDITIONS OF THE EXISTING CREDIT AGREEMENT ARE UNCHANGED AND REMAINS IN FULL FORCE AND EFFECT, ND, AS MODIFIED HEREBY, THE BORROWER AND THE GUARANTOR CONFIRM AND RATIFY ALL OF THE TERMS, COVENANTS AND ONDITIONS OF THE EXISTING CREDIT AGREEMENT. THIS AGREEMENT SHALL CONSTITUTE A LOAN DOCUMENT FOR ALL PURPOSES OF THE CREDIT AGREEMENT AND THE OTHER LOAN DOCUMENTS. THE EXECUTION, DELIVERY AND EFFECTIVENESS OF THIS AGREEMENT SHALL NOT, EXCEPT AS EXPRESSLY PROVIDED HEREIN, OPERATE AS A WAIVER OF ANY RIGHT, POWER OR REMEDY OF ANY LENDER OR THE ADMINISTRATIVE AGENT UNDER ANY OF THE LOAN DOCUMENTS, NOR, EXCEPT AS EXPRESSLY APPROVED HEREIN, CONSTITUTE A WAIVER OR AMENDMENT OF ANY PROVISION OF ANY OF THE LOAN DOCUMENTS. THE CREDIT AGREEMENT AND THE OTHER LOAN DOCUMENTS, TOGETHER WITH THIS AGREEMENT, REPRESENT THE FINAL AGREEMENT BETWEEN THE PARTIES AND MAY NOT BE CONTRADICTED BY EVIDENCE OF PRIOR, CONTEMPORANEOUS, OR SUBSEQUENT ORAL AGREEMENTS OF THE PARTIES. THERE ARE NO UNWRITTEN ORAL AGREEMENTS BETWEEN THE PARTIES.

[Signature Pages to Follow]

Powered by Morningstar® Document Research

The information contained herein may not be cooled, adapted or distributed and is not warranted to be accurate, complete or timely. The user assumes all risks for any damages or losses arising from any use of this information, except to the extent such damages or losses cannot be limited or excluded by applicable law. Past financial performance is no guarantee of future results.

IN WITNESS WHEREOF, the parties hereto have caused this Agreement to be duly executed as of the date first above written.

PPL CAPITAL FUNDING, INC. a Delaware corporation

By: /s/ Joseph P. Bergstein, Jr. Name: Joseph P. Bergstein, Jr. Title: Treasurer

PPL CORPORATION

a Pennsylvania corporation

By: /s/ Joseph P. Bergstein, Jr.

Name: Joseph P. Bergstein, Jr. Title: Treasurer

Source: PPL CORP, 10-K, February 17, 2017 The information contained herein may not be copied, adapted or distributed and is not warranted to be accurate, complete or timely. The user assumes all risks for any damages or losses arising from any use of this information, except to the extent such damages or losses cannot be limited or excluded by applicable law. Past financial performance is no guarantee of future results

WELLS FARGO BANK, NATIONAL ASSOCIATION as Administrative Agent, Swingline Lender and Issuing Lender

By: /s/ Frederick W. Price

Name: Frederick W. Price Title: Managing Director

Source: PPL-CORP, 10-K, February 17, 2017 The information contained herein may not be copied, adapted or distributed and is not warranted to be accurate, complete or timely. The user assumes all risks for any damages or losses arising from any use of this information, except to the extent such damages or losses cannot be limited or excluded by applicable law. Past financial performance is no guarantee of future results.

WELLS FARGO BANK, NATIONAL ASSOCIATION as an Increasing Lender

By: /s/ Frederick W. Price

Name: Frederick W. Price Title: Managing Director

.

The information contained herein may not be copied, adapted or distributed and is not warranted to be accurate, complete or timely. The user assumes all risks for any damages or losses arising from any use of this information, except to the extent such damages or losses cannot be limited or excluded by applicable law. Past financial potentianed is a guarantee of fitting multi-

WELLS FARGO BANK, NATIONAL ASSOCIATION as an Extending Lender

:

By: /s/ Frederick W. Price

> Name: Frederick W. Price Title: Managing Director

Source: PPL CUHP, 10-K, February 17, 2017 The information contained herein may not be copied, adapted or distributed and is not warranted to be accurate, complete or timely. The user assumes all risks for any damages or losses arising from any use of this information, except to the extent such damages or losses cannot be limited or excluded by applicable law. Past financial performance is no except of future scule.



BANK OF AMERICA, N.A. as an Increasing Lender

By: /s/ Maggie Halleland

Name: Maggie Halleland Title: Vice President

Source: PPL CORP, 10-K, February 17, 2017 The information contained herein may not be copied, adapted or distributed and is not warranted to be accurate, complete or timely. The user assumes all risks for any damages or losses arising from any use of this information, except to the extent such damages or losses cannot be limited or excluded by applicable law. Past financial performance is no guarantee of future results

BANK OF AMERICA, N.A. as an Extending Lender

/s/ Maggie Halleland By:

Name: Maggie Halleland Title: Vice President

Source: PPL CORP, 10-K, February 17, 2017 The information contained herein may not be copied, adapted or distributed and is not warranted to be accurate, complete or timely. The user assumes all risks for any damages or losses arising from any use of this information, except to the extent such damages or losses cannot be limited or excluded by applicable law. Past financial performance is no guarantee of future reculte

JPMORGAN CHASE BANK, N.A. as an Increasing Lender

By: /s/ Juan J. Javellana

> Name: Juan J. Javellana Title: Executive Director

Source: PPL CORP, 10-K, February 17, 2017 The information contained herein may not be copied, adapted or distributed and is not warranted to be accurate, complete or timely. The user assumes all risks for any damages or losses arising from any use of this information, except to the extent such damages or losses range the limited or excluded by applicable law. Best financial performance in a such as the financial performance in a such as the second to the extent such damages or losses range the limited or excluded by applicable law. Best financial performance in a such as the second to the second to the extent such damages or losses range the limited or excluded by applicable law. Best financial performance in a such as the second to the second tot

JPMORGAN CHASE BANK, N.A. as an Extending Lender

.

/s/ Juan J. Javellana By:

> Name: Juan J. Javellana Title: Executive Director

> > .

Source: PPL CORP, 10-K, February 17, 2017 The information contained herein may not be copied, adapted or distributed and is not warranted to be accurate, complete or timely. The user assumes all risks for any damages or losses arising from any use of this information, except to the extent such damages or losses cannot be limited or excluded by applicable law. Past financial performance is no guarantee of future results



BARCLAYS BANK PLC

as an Increasing Lender

By: /s/ Vanessa Kurbatskiy

> Name: Vanessa Kurbatskiy Title: Vice President

.

BARCLAYS BANK PLC as an Extending Lender

.

By: /s/ Vanessa Kurbatskiy

Name: Vanessa Kurbatskiy Title: Vice President

.

Source: PPL CORP, 10-K, February 17, 2017 The information contained herein may not be copied, adapted or distributed and is not warranted to be accurate, complete or timely. The user assumes all risks for any damages or losses arising from any use of this information, except to the extent such damages or losses cannot be limited or excluded by applicable law. Past financial performance is no ourrantee of future results

CITIBANK, N.A., as an Increasing Lender

> By: /s/ Richard Rivera

> > Name: Richard Rivera Title: Vice President

Source: PPL CORP, 10-K, February 17, 2017 The information contained herein may not be copied, adapted or distributed and is not warranted to be accurate, complete or timely. The user assumes all risks for any damages or losses arising from any use of this information, except to the extent such damages or losses cannot be limited or excluded by applicable law. Past financial performance is no guarantee of future results



CITIBANK, N.A., as an Extending Lender

By: /s/ Richard Rivera

Name: Richard Rivera Title: Vice President

Source: PPL CORP, 10-K, February 17, 2017 The information contained herein may not be copied, adapted or distributed and is not warranted to be accurate, complete or timely. The user assumes all risks for any damages or losses arising from any use of this information, except to the extent such damages or losses cannot be limited or excluded by applicable law. Past financial performance is no guarantee of future results.

.



.

MIZUHO BANK, LTD.

as an Increasing Lender

By: /s/ David Lim

Name: David Lim Title: Authorized Signatory

MIZUHO BANK, LTD. as an Extending Lender

By: /s/ David Lim

> Name: David Lim Title: Authorized Signatory

Source: PPL CORP, 10-K, February 17, 2017 The information contained herein may not be copied, adapted or distributed and is not warranted to be accurate, complete or timely. The user assumes all risks for any damages or losses arising from any use of this information, except to the extent such damages or losses cannot be limited or excluded by applicable law. Past financial performance is no guarantee of future results



THE BANK OF NOVA SCOTIA as an Increasing Lender

By: /s/ David Dewar

> Name: David Dewar Title: Director

Source: PPL CORP, 10-K, February 17, 2017 The information contained herein may not be copied, adapted or distributed and is not warranted to be accurate, complete or timely. The user assumes all risks for any damages or losses arising from any use of this information, except to the extent such damages or losses cannot be limited or excluded by applicable law. Past financial performance is no guarantee of future resulte

THE BANK OF NOVA SCOTIA as an Extending Lender

By: /s/ David Dewar

> Name: David Dewar Title: Director

Source: PPL CORP, 10-K, February 17, 2017 The information contained herein may not be copied, adapted or distributed and is not warranted to be accurate, complete or timely. The user assumes all risks for any damages or losses arising from any use of this information, except to the extent such damages or losses cannot be limited or excluded by applicable law. Past financial performance is no guarantee of future results

THE BANK OF TOKYO-MITSUBISHI UFJ, LTD., as an Increasing Lender

By: /s/ Chi-Cheng Chen

Name: Chi-Cheng Chen Title: Director

Source: PPL CORP, 10-K, February 17, 2017 The information contained herein may not be copied, adapted or distributed and is not warranted to be accurate, complete or timely. The user assumes all risks for any damages or losses arising from any use of this information, except to the extent such damages or losses cannot be limited or excluded by applicable law. Past financial performance is no quarantee of future ments.

THE BANK OF TOKYO-MITSUBISHI UFJ, LTD., as an Extending Lender

By: /s/ Chi-Cheng Chen

> Name: Chi-Cheng Chen Title: Director

Source: PPL CORP, 10-K, February 17, 2017 The information contained herein may not be copied, adapted or distributed and is not warranted to be accurate, complete or timely. The user assumes all risks for any damages or losses arising from any use of this information, except to the extent such damages or losses cannot be limited or excluded by applicable law. Past financial performance is no guarantee of future results

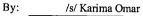
BNP PARIBAS

as an Increasing Lender

By:		/s/ Francis DeLaney
	Name:	Francis DeLaney
	Title:	Managing Director

BNP PARIBAS

as an Increasing Lender



Name: Karima Omar Title: Vice President

Source PPL CORP, 10-K, February 17, 2017 The information contained herein may not be copied, adapted or distributed and is not warranted to be accurate, complete or timely. The user assumes all risks for any damages or losses arising from any use of this information, except to the extent such damages or losses cannot be limited or excluded by applicable law. Past financial performance is no guarantee of future ments

BNP PARIBAS

as an Extending Lender

By:		/s/ Francis DeLaney
	Name:	Francis DeLaney
	Title:	Managing Director

BNP PARIBAS

as an Extending Lender

By: /s/ Karima Omar Name: Karima Omar

Title: Vice President

.

Source: PPL CORP, 10-K, February 17, 2017 The information contained herein may not be copied, adapted or distributed and is not warranted to be accurate, complete or timely. The user assumes all risks for any damages or losses arising from any use of this information, except to the extent such damages or losses cannot be limited or excluded by applicable law. Past financial performance is no guarantee of future results

CANADIAN IMPERIAL BANK OF COMMERCE, NEW YORK BRANCH as an Increasing Lender

By:		/s/ Gordon R. Eadon
	Name:	Gordon R. Eadon
	Title:	Authorized Signatory
By:		/s/ Anju Abraham
	Name:	Anju Abraham
	Title:	Authorized Signatory

Source: PPL CORP, 10-K, February 17, 2017 The information contained herein may not be copied, adapted or distributed and is not warranted to be accurate, complete or timely. The user assumes all risks for any damages or losses arising from any use of this information, except to the extent such damages or losses cannot be limited or excluded by applicable law. Past financial performance is no ourrantee of future results

CANADIAN IMPERIAL BANK OF COMMERCE, NEW YORK BRANCH as an Extending Lender

By:		/s/ Gordon R. Eadon	
	Name:	Gordon R. Eadon	
	Title:	Authorized Signatory	
Bw.		/s/ Aniu Abmham	

By: /s/ Anju Abraham

Name: Anju Abraham Title: Authorized Signatory

Source: PPL CORP, 10-K, February 17, 2017 The information contained herein may not be copied, adapted or distributed and is not warranted to be accurate, complete or timely. The user assumes all risks for any damages or losses arising from any use of this information, except to the extent such damages or losses cannot be limited or excluded by applicable law. Past financial performance is no guarantee of future results.

CREDIT SUISSE AG, CAYMAN ISLANDS BRANCH as an Increasing Lender

By:		/s/ Mikhail Faybusovich	
	Name:	Mikhail Faybusovich	
	Title:	Authorized Signatory	
-			

/s/ Lorenz Meier By:

Name: Lorenz Meier

Title: Authorized Signatory

Source: PPL CORP, 10-K, February 17, 2017 The information contained herein may not be copied, adapted or distributed and is not warranted to be accurate, complete or timely. The user assumes all risks for any damages or losses arising from any use of this information, except to the extent such damages or losses cannot be limited or excluded by applicable law. Past financial performance is no guarantee of future results.



CREDIT SUISSE AG, CAYMAN ISLANDS BRANCH as an Extending Lender

By:	/s/ Mikhail Faybusovich	
	Name: Mikhail Faybusovich	
	Title: Authorized Signatory	
By:	/s/ Lorenz Meier	
	Name: Lorenz Meier	

Title: Authorized Signatory

Source: PPL CORP, 10-K, February 17, 2017 The information contained herein may not be copied, adapted or distributed and is not warranted to be accurate, complete or timely. The user assumes all risks for any damages or losses arising from any use of this information, except to the extent such damages or losses cannot be limited or excluded by applicable law. Past financial performance is no guarantee of future results



GOLDMAN SACHS BANK USA

as an Increasing Lender

By: /s/ Josh Rosenthal

Name: Josh Rosenthal

Title: Authorized Signatory

Source: PPL CORP, 10-K, February 17, 2017 The information contained herein may not be copied, adapted or distributed and is not warranted to be accurate, complete or timely. The user assumes all risks for any damages or losses arising from any use of this information, except to the extent such damages or losses cannot be limited or excluded by applicable law. Past financial performance is no guarantee of future results

GOLDMAN SACHS BANK USA as an Extending Lender

• By: /s/ Josh Rosenthal

> Name: Josh Rosenthal Title: Authorized Signatory

Source: PPL CORP, 10-K, February 17, 2017 The information contained herein may not be copied, adapted or distributed and is not warranted to be accurate, complete or timely. The user assumes all risks for any damages or losses arising from any use of this information, except to the extent such damages or losses cannot be limited or excluded by applicable law. Past financial performance is no guarantee of future results

MORGAN STANLEY BANK, N.A., as an Increasing Lender

By: /s/ Michael King

> Name: Michael King Title: Authorized Signatory

.

.

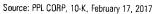
. -- .

Source: PPL CORP, 10-K, February 17, 2017 The information contained herein may not be copied, adapted or distributed and is not warranted to be accurate, complete or timely. The user assumes all risks for any damages or losses arising from any use of this information, except to the extent such damages or losses cannot be limited or excluded by applicable law. Past financial performance is no quarantee of future results.

MORGAN STANLEY BANK, N.A., as an Extending Lender

By: /s/ Michael King

> Name: Michael King Title: Authorized Signatory



DOULD: FIL CONF, TU-N, FEDRUARY 17, ZU17/ The information contained herein may not be copied, adapted or distributed and is not warranted to be accurate, complete or timely. The user assumes all risks for any damages or losses arising from any use of this information, except to the extent such damages or losses cannot be limited or excluded by annihilable law. Past financial reformance is no sustained of future results.

ROYAL BANK OF CANADA as an Increasing Lender

By: /s/ Frank Lambrinos

> Name: Frank Lambrinos Title: Authorized Signatory

,

Source. PPL CORP, 10-K, February 17, 2017 The information contained herein may not be copied, adapted or distributed and is not warranted to be accurate, complete or timely. The user assumes all risks for any damages or losses arising from any use of this information, except to the extent such damages or losses cannot be limited or excluded by applicable law. Past financial performance is no currents of future newly.



ROYAL BANK OF CANADA as an Extending Lender

By: /s/ Frank Lambrinos

> Name: Frank Lambrinos Title: Authorized Signatory

.

Source: PPL CORP, 10-K, February 17, 2017 The information contained herein may not be copied, adapted or distributed and is not warranted to be accurate, complete or timely. The user assumes all risks for any damages or losses arising from any use of this information, except to the extent such damages or losses cannot be limited or excluded by applicable law. Past financial performance is no guarantee of future results.

SUN TRUST BANK as an Increasing Lender

By: /s/ Shannon Juhan

Name: Shannon Juhan Title: Director

Source: PPL CORP, 10-K, February 17, 2017 The information contained herein may not be copied, adapted or distributed and is not warranted to be accurate, complete or timely. The user assumes all risks for any damages or losses arising from any use of this information, except to the extent such damages or losses cannot be limited or excluded by applicable law. Pest financial performance is no quarantee of future results.

SUN TRUST BANK as an Extending Lender

By: /s/ Shannon Juhan

> Name: Shannon Juhan Title: Director

.

Source: PPL CORP, 10-K, February 17, 2017 The information contained herein may not be copied, adapted or distributed and is not warranted to be accurate, complete or timely. The user assumes all risks for any damages or losses arising from any use of this information, except to the extent such damages or losses cannot be limited or excluded by applicable law. Past financial performance is no guarantee of future service.

UBS AG, STAMFORD BRANCH as an Increasing Lender

.

.

By:		/s/ Craig Pearson
	Name:	Craig Pearson
	Title:	Associate Director
By:		/s/ Darlene Arias

Name: Darlene Arias Title: Director

Source: PPL CORP, 10-K, February 17, 2017
The information contained herein may not be copied, adapted or distributed and is not warranted to be accurate, complete or timely. The user assumes all risks for any damages or losses arising from any use of this information, except to the extent such damages or losses rannot be limited or excluded by applicable by Powered by Morningstar¹⁰

UBS AG, STAMFORD BRANCH as an Extending Lender

By:		/s/ Craig Pearson
	Name:	Craig Pearson
	Title:	Associate Director
By:		/s/ Darlene Arias
	Name:	Darlene Arias
	Title:	Director

Source: PPL CORP, 10-K, February 17, 2017 The information contained herein may not be copied, adapted or distributed and is not warranted to be accurate, complete or timely. The user assumes all risks for any damages or losses arising from any use of this information, except to the extent such damages or losses cannot be limited or excluded by applicable law. Past financial performance is no guarantee of future results

U.S. BANK NATIONAL ASSOCIATION as an Increasing Lender

By: /s/ James O'Shaughnessy

Name: James O'Shaughnessy Title: Vice President

Source: PPL CORP, 10-K, February 17, 2017 The information contained herein may not be copied, adapted or distributed and is not warranted to be accurate, complete or timely. The user assumes all risks for any damages or losses arising from any use of this information, except to the extent such damages or losses cannot be limited or excluded by applicable law. Past financial beformance is no quarantee of future results.

U.S. BANK NATIONAL ASSOCIATION

as an Extending Lender

By: /s/ James O'Shaughnessy

Name: James O'Shaughnessy Title: Vice President

.

.

.

Source: PPL CURP, 1U-K, February 17, 2017 The information contained herein may not be copied, adapted or distributed and is not warranted to be accurate, complete or timely. The user assumes all risks for any damages or losses arising from any use of this information, except to the extent such damages or losses cannot be limited or excluded by applicable law. Past financial performance is no supranted of first-service.



THE BANK OF NEW YORK MELLON as an Increasing Lender

By: /s/ Mark W. Rogers

Name: Mark W. Rogers Title: Vice President

.

Source: PPL CORP, 10-K, February 17, 2017 The information contained herein may not be copied, adapted or distributed and is not warranted to be accurate, complete or timely. The user assumes all risks for any damages or losses arising from any use of this information, except to the extent such damages or losses cannot be limited or excluded by applicable law. Past financial performance is no quarantee of future neutre

THE BANK OF NEW YORK MELLON as an Extending Lender

By: /s/ Mark W. Rogers

Name: Mark W. Rogers Title: Vice President

Source. PPL CORP, 10-K, February 17, 2017 The information contained herein may not be copied, adapted or distributed and is not warranted to be accurate, complete or timely. The user assumes all risks for any damages or losses arising from any use of this information, except to the extent such damages or losses cannot be limited or excluded by applicable law. Past financial performance is no quarantee of future mente



PNC BANK, NATIONAL ASSOCIATION as an Increasing Lender

By: /s/ Thomas E. Redmond

Name: Thomas E. Redmond Title: Managing Director

PNC BANK, NATIONAL ASSOCIATION as an Extending Lender

.

By: /s/ Thomas E. Redmond

Name: Thomas E. Redmond Title: Managing Director

Source: PPL CORP, 10-K, February 17, 2017

.

.

Source: PPL CUHP, 1U-K, February 17, 2017 The information contained herein may not be copied, adapted or distributed and is not warranted to be accurate, complete or timely. The user assumes all risks for any damages or losses arising from any use of this information, except to the extent such damages or losses cannot be limited or excluded by applicable law. Post financial performance is no summer in a summer

SCHEDULE I

COMMITMENTS AND APPLICABLE PERCENTAGES OF EXTENDING LENDERS

LENDERS	COMMITMENT	PERCENTAGE
Wells Fargo Bank, National Association	\$ 61 750 000	(50/
Bank of America, N.A.	\$ 61,750,000	6.5%
JPMorgan Chase Bank, N.A.	61,750,000	6.5%
Barclays Bank PLC	61,750,000	6.5%
Citibank, N.A.	61,750,000	6.5%
Mizuho Bank, Ltd.	61,750,000	6.5%
The Bank of Nova Scotia	61,750,000	6.5%
The Bank of Tokyo-Mitsubishi UFJ, Ltd.	47,500,000	5.0%
BNP Paribas	47,500,000	5.0%
Canadian Imperial Bank of Commerce	47,500,000	5.0%
Credit Suisse AG, Cayman Islands Branch	47,500,000	5.0%
Goldman Sachs Bank USA	47,500,000	5.0%
	47,500,000	5.0%
Morgan Stanley Bank, N.A.	47,500,000	5.0%
Royal Bank of Canada Suntrust Bank	47,500,000	5.0%
	47,500,000	5.0%
UBS AG, Stamford Branch	47,500,000	5.0%
U.S. Bank National Association	47,500,000	5.0%
The Bank of New York Mellon	28,500,000	3.0%
PNC Bank, National Association	28,500,000	3.0%
Total		
10(a)	\$ 950,000,000	100%
1		

.

Source: PPL CORP, 10-K, February 17, 2017 The information contained herein may not be copied, adapted or distributed and is not warranted to be accurate, complete or timely. The user assumes all risks for any damages or losses arising from any use of this information, except to the extent such damages or losses cannot be limited or excluded by applicable law. Destination to the complete or timely.

SCHEDULE II

COMMITMENTS AND APPLICABLE PERCENTAGES OF INCREASING LENDERS

6.5% 6.5% 6.5% 6.5% 6.5% 5.0% 5.0%
6.5% 6.5% 6.5% 6.5% 6.5% 5.0%
6.5% 6.5% 6.5% 6.5% 5.0%
6.5% 6.5% 6.5% 5.0%
6.5% 6.5% 5.0%
6.5% 5.0%
5.0%
5.0%
5.0%
5.0%
5.0%
5.0%
5.0%
5.0%
5.0%
5.0%
3.0%
3.0%
47,500,000 47,500,000 28,500,000 28,500,000

,/ ⁻⁻ |

Source: YPL CURP, 10-K, February 17, 2017 The information contained herein may not be copied, adapted or distributed and is not warranted to be accurate, complete or timely. The user assumes all risks for any damages or losses arising from any use of this information, except to the extent such damages or losses cannot be limited or excluded by applicable law. Best financial performance is no superstead of future assumes all risks for any damages or losses arising from any use of this information,

Exhibit A - Form of Officer's Certificate of Borrower to be dated the Extension Date

Source: PPL CORP, 10-K, February 17, 2017

.

.

Source: PPL CORP, 10-K, February 17, 2017 The information contained herein may not be copied, adapted or distributed and is not warranted to be accurate, complete or timely. The user assumes all risks for any damages or losses arising from any use of this information, except to the extent such damages or losses cannot be limited or excluded by applicable by Poet financial performance in a superstance of the section of the

Exhibit B - Form of Officer's Certificate of Guarantor to be dated the Extension Date

Source: PPL CORP, 10-K, February 17, 2017 The information contained herein may not be copied, adapted or distributed and is not warranted to be accurate, complete or timely. The user assumes all risks for any damages or losses arising from any use of this information, except to the extent such damages or losses cannot be limited or excluded by applicable law. Pest financial performance is no supractice of future results.

Exhibit C - Form of Counsel's Opinion to be dated the Extension Date

.

Source: PPL CORP, 10-K, February 17, 2017 The information contained herein may not be copied, adapted or distributed and is not warranted to be accurate, complete or timely. The user assumes all risks for any damages or losses arising from any use of this information,

Exhibit 10(g)-3

COMMITMENT EXTENSION AGREEMENT AND AMENDMENT NO. 2 TO CREDIT AGREEMENT (Commitment Extension Pursuant to Section 2.08(d) of Credit Agreement and Amendment Pursuant to Section 9.05 of Existing Credit Agreement)

This COMMITMENT EXTENSION AGREEMENT AND AMENDMENT NO. 2 TO CREDIT AGREEMENT (this "Agreement") dated as of January 4, 2017, is entered into by and among KENTUCKY UTILITIES COMPANY, a Kentucky corporation and a Virginia Corporation ("Borrower"), the undersigned Lenders (as defined in the Credit Agreement) extending their Commitments (as defined in the Credit Agreement) (collectively, the "Extending Lenders"), the other Lenders party hereto and WELLS FARGO BANK, NATIONAL ASSOCIATION, as Administrative Agent (in such capacity, the "Administrative Agent"), Swingline Lender and Issuing Lender. Capitalized terms used herein and not otherwise defined herein shall have the meanings attributed to them in the Credit Agreement (as hereinafter defined).

RECITALS

A. Borrower, the Extending Lenders, the Lenders (as defined in the Existing Credit Agreement) and the Administrative Agent are parties to that certain Amended and Restated Revolving Credit Agreement dated as of July 28, 2014 (as amended, restated, or otherwise modified from time to time prior to the date hereof, the "Existing Credit Agreement" and as amended hereby, the "Credit Agreement").

The Borrower desires to amend the Existing Credit Agreement to change the existing Termination Date, effective as of the date hereof, from R December 31, 2020 to January 27, 2021, and to make certain additional changes to Section 2.08(d) of the Existing Credit Agreement, and the Lenders party hereto agree to such amendment (the "Termination Date Amendment"). Pursuant to Section 2.08(d) of the Credit Agreement, after giving effect to the Termination Date Amendment, Borrower has requested a further extension of the Termination Date (the "Commitment Extension") of the Commitments by one year, from January 27, 2021 to January 27, 2022, effective on January 27, 2017 (the "Extension Date").

C. Each of the undersigned Extending Lenders has agreed to extend its Commitment in accordance with Schedule I hereto.

NOW, THEREFORE, for good and valuable consideration, the receipt and sufficiency of which are hereby acknowledged, the parties hereto agree as follows:

1. Extension of Commitments. Effective as of the Extension Date, the Termination Date of the Commitment of each Extending Lender identified on Schedule I shall be extended to January 27, 2022, which, for purposes of Section 2.08(d)(ii) of the Credit Agreement, shall be the "Current Termination Date."

Conditions Precedent to Effectiveness of Commitment Extension. Subject to the satisfaction of the following conditions, the Commitment 2. ttension shall be effective as of the Extension Date:

- 1) Administrative Agent shall have received:
 - a) counterparts of this Agreement, executed by Borrower and each Extending Lender;
 - b) an Extension Letter:
 - c) a certificate (in the form of Exhibit A hereto) of the Borrower dated the Extension Date signed by a Responsible Officer of the Borrower, certifying that:
 - on such date, no Default under the Credit Agreement has occurred and is continuing; i)
 - ii) the representations and warranties of the Borrower contained in the Credit Agreement are true and correct as of the Extension Date, except to the extent that such representations and warranties specifically refer to an earlier date, in which case they were true and correct as of such earlier date and except for the representations and warranties in Section 5.04(c), Section 5.05 and Section 5.13 of the Credit Agreement; and

Source: PPL CORP, 10-K, February 17, 2017

Powered by Morningstar® Document Research^{SN}

The information contained herein may not be copied, adapted or distributed and is not warranted to be accurate, complete or timely. The user assun except to the extent such damages or losses cannot be limited or excluded by applicable law. Past financial performance is no quarantee of future re nes all risks for any damages or losses arising from any use of this information.

- iii) any governmental, regulatory and third party approvals of any Governmental Authority, including, without limitation, the KPSC, TRA, VSCC and/or FERC, required to authorize the Commitment Extension are attached thereto and remain in full force and effect.
- d) Opinions of counsel (in the form of <u>Exhibit B</u>) for the Borrower, addressed to the Administrative Agent and each Lender, dated the Extension Date, in form and substance satisfactory to the Administrative Agent.
- 2) No action shall have been taken by any competent authority in connection with the approvals referred to in Section 2(1)(c)(iii) which could restrain or prevent the Commitment Extension or impose, in the reasonable judgment of the Administrative Agent, materially adverse conditions upon the consummation of the Commitment Extension.
- 3) Borrower shall have paid all fees and expenses that are required to be paid as of the date set forth in that certain fee letter dated October 31, 2016, between the Borrower and Wells Fargo Securities, LLC;
- 4) Lenders holding Commitments that aggregate at least 51% of the aggregate Revolving Commitments of the Lenders on or prior to the Election Date shall have agreed to extend the Current Termination Date.

3. Termination Date Amendment. Upon execution of this Agreement by the requisite Lenders under Section 9.05 of the Existing Credit Agreement, with effect from and including the date hereof, (a) Section 1.01 of the Existing Credit Agreement is amended by amending the definition of "Termination Date" by replacing "December 31, 2020" in clause (i) thereof with "January 27, 2021," and (b) Section 2.08(d)(ii) of the Existing Credit Agreement is amended by adding the words "up to" immediately prior to "one year after the Current Termination Date."

4. Miscellaneous.

- (a) (i) Headings and captions may not be construed in interpreting provisions; (ii) this Agreement shall be governed by, and construed in accordance with, the law of the State of New York; and (iii) this Agreement may be executed in any number of counterparts with the same effect as if all signatories had signed the same document, and all of those counterparts must be construed together to constitute the same document. This Agreement shall become effective when each party hereto shall have received a counterpart hereof signed by the other parties hereto.
- (b) Upon and after the execution of this Agreement by each of the parties hereto, each reference in the Credit Agreement to "this Agreement", "hereunder", "hereof" or words of like import referring to the Credit Agreement, and each reference in the other Loan Documents to "the Credit Agreement", "thereunder", "thereof" or words of like import referring to the Credit Agreement, shall mean and be a reference to the Credit Agreement as modified hereby. This Amendment shall constitute a Loan Document.

5. FULL FORCE AND EFFECT; RATIFICATION; ENTIRE AGREEMENT. EXCEPT AS EXPRESSLY MODIFIED HEREIN, ALL OF THE ERMS AND CONDITIONS OF THE EXISTING CREDIT AGREEMENT ARE UNCHANGED AND REMAINS IN FULL FORCE AND EFFECT, ND, AS MODIFIED HEREBY, THE BORROWER CONFIRMS AND RATIFIES ALL OF THE TERMS, COVENANTS AND CONDITIONS OF THE EXISTING CREDIT AGREEMENT. THIS AGREEMENT SHALL CONSTITUTE A LOAN DOCUMENT FOR ALL PURPOSES OF THE CREDIT AGREEMENT AND THE OTHER LOAN DOCUMENTS. THE EXECUTION, DELIVERY AND EFFECTIVENESS OF THIS AGREEMENT SHALL NOT, EXCEPT AS EXPRESSLY PROVIDED HEREIN, OPERATE AS A WAIVER OF ANY RIGHT, POWER OR REMEDY OF ANY LENDER OR THE ADMINISTRATIVE AGENT UNDER ANY OF THE LOAN DOCUMENTS, NOR, EXCEPT AS EXPRESSLY APPROVED HEREIN, CONSTITUTE A WAIVER OR AMENDMENT OF ANY PROVISION OF ANY OF THE LOAN DOCUMENTS. THE CREDIT AGREEMENT AND THE OTHER LOAN DOCUMENTS, TOGETHER

2

Powered by Morningstar[®] Document Research[™]

The information contained herein may not be copied, adapted or distributed and is not warranted to be accurate, complete or timely. The user assumes all risks for any damages or losses arising from any use of this information, except to the extent such damages or losses arising from any use of this information,

WITH THIS AGREEMENT, REPRESENT THE FINAL AGREEMENT BETWEEN THE PARTIES AND MAY NOT BE CONTRADICTED BY EVIDENCE OF PRIOR, CONTEMPORANEOUS, OR SUBSEQUENT ORAL AGREEMENTS OF THE PARTIES. THERE ARE NO UNWRITTEN RAL AGREEMENTS BETWEEN THE PARTIES.

[Signature Pages to Follow]

Powered by Morningstar® Document Researchsm

Source: PPL CORP, 10-K, February 17, 2017 The information contained herein may not be copied, adapted or distributed and is not warranted to be accurate, complete or timely. The user assumes all risks for any damages or losses arising from any use of this information, except to the extent such damages or losses cannot be limited or excluded by applicable law. Past financial performance is no guarantee of future results.

IN WITNESS WHEREOF, the parties hereto have caused this Agreement to be duly executed as of the date first above written.

KENTUCKY UTILITIES COMPANY

a Kentucky corporation and a Virginia Corporation

By: /s/ Daniel K. Arbough

> Name: Daniel K. Arbough Title: Treasurer

Source: PPL CORP, 10-K, February 17, 2017 The information contained herein may not be copied, adapted or distributed and is not warranted to be accurate, complete or timely. The user assumes all risks for any damages or losses arising from any use of this information, errorn to the sector study of the user assumes all risks for any damages or losses arising from any use of this information,

•



WELLS FARGO BANK, NATIONAL ASSOCIATION as Administrative Agent, Swingline Lender and Issuing

Lender

By: /s/ Frederick W. Price

> Name: Frederick W. Price Title: Managing Director

Source: PPL CORP, 10-K, February 17, 2017 The information contained herein may not be copied, adapted or distributed and is not warranted to be accurate, complete or timely. The user assumes all risks for any damages or losses arising from any use of this information, except to the extent such damages or losses cannot be limited or concluded by applicable by the protocol of the information,



WELLS FARGO BANK, NATIONAL ASSOCIATION as an Extending Lender

By: /s/ Frederick W. Price

> Frederick W. Price Name: Title: Managing Director

Source: PPL CORP, 10-K, February 17, 2017

SUBJEC: PTL CURF, 10-K, FEBRUARY 17, 2017 The information contained herein may not be copied, adapted or distributed and is not warranted to be accurate, complete or timely. The user assumes all risks for any damages or losses arising from any use of this information, exceed to the extend such damages or losses range to lister assume and the second such as the extend such damages or losses arising from any use of this information,

BANK OF AMERICA, N.A. as an Extending Lender

By: /s/ Maggie Halleland

> Name: Maggie Halleland Title: Vice President

.

Source: PPL CORP, 10-K, February 17, 2017 The information contained herein may not be copied, adapted or distributed and is not warranted to be accurate, complete or timely. The user assumes all risks for any damages or losses arising from any use of this information, except to the extent such damages or losses cannot be limited or excluded by applicable law. Past financial performance is no guarantee of future results.

JPMORGAN CHASE BANK, N.A. as an Extending Lender

By: /s/ Juan J. Javellana

.

Name: Juan J. Javellana Title: **Executive Director**

Source: PPL CORP, 10-K, February 17, 2017 The information contained herein may not be copied, adapted or distributed and is not warranted to be accurate, complete or timely. The user assumes all risks for any damages or losses arising from any use of this information,

BARCLAYS BANK PLC as an Extending Lender

By: /s/ Vanessa A. Kurbatskiy

> Name: Vanessa A. Kurbatskiy Title: Vice President

Source: PPL CORP, 10-K, February 17, 2017 The information contained herein may not be copied, adapted or distributed and is not warranted to be accurate, complete or timely. The user assumes all risks for any damages or losses arising from any use of this information, except to the extent such damages or losses cannot be limited or excluded by applicable law. Past financial performance is no guarantee of future source.

CITIBANK, N.A. as an Extending Lender

By: /s/ Richard Rivera

> Name: Richard Rivera Title: Vice President

Source: PPL CORP, 10-K, February 17, 2017 The information contained herein may not be copied, adapted or distributed and is not warranted to be accurate, complete or timely. The user assumes all risks for any damages or losses arising from any use of this information, except to the extent such damages or losses arising from any use of this information,

,

,

MIZUHO BANK, LTD. as an Extending Lender

By: /s/ David Lim

> Name: David Lim Title: Authorized Signatory

Source: PPL CORP, 10-K, February 17, 2017 The information contained herein may not be copied, adapted or distributed and is not warranted to be accurate, complete or timely. The user assumes all risks for any damages or losses arising from any use of this information,

.



THE BANK OF NOVA SCOTIA as an Extending Lender

By: /s/ David Dewar

> Name: David Dewar Title: Director

Source: PPL CORP, 10-K, February 17, 2017 The information contained herein may not be copied, adapted or distributed and is not warranted to be accurate, complete or timely. The user assumes all risks for any damages or losses arising from any use of this information, except to the extent such damages or losses cannot be limited or excluded by applicable law. Pest financial performance is no suprante of future results.

THE BANK OF TOKYO-MITSUBISHI UFJ, LTD., as an Extending Lender

By: /s/ Chi-Cheng Chen

> Name: Chi-Cheng Chen Title: Director

Source: YFL GURP, 10-K, February 17, 2017 The information contained herein may not be copied, adapted or distributed and is not warranted to be accurate, complete or timely. The user assumes all risks for any damages or losses arising from any use of this information, except to the extent such damages or losses cannot be limited or excluded by applicable law. Post financial performance is no supervised of distributed and is not warranted to be accurate, complete or timely. The user assumes all risks for any damages or losses arising from any use of this information,

.

BNP PARIBAS as an Extending Lender

By: /s/ Francis DeLaney

> Name: Francis DeLaney Title: Managing Director

BNP PARIBAS

as an Extending Lender

By: /s/ Karima Omar

> Name: Karima Omar Title: Vice President

.

Source: PPL CORP, 10-K, February 17, 2017 The information contained herein may not be copied, adapted or distributed and is not warranted to be accurate, complete or timely. The user assumes all risks for any damages or losses arising from any use of this information,

CANADIAN IMPERIAL BANK OF COMMERCE, NEW YORK BRANCH as an Extending Lender

.

By: /s/ Gordon R. Eadon

Name: Gordon R. Eadon Title: Authorized Signatory

By: /s/ Anju Abraham

> Name: Anju Abraham Title: Authorized Signatory

25 s 1 1

Source: PPL CORP, 10-K, February 17, 2017 The information contained herein may not be copied, adapted or distributed and is not warranted to be accurate, complete or timely. The user assumes all risks for any damages or losses arising from any use of this information, except to the extent such damages or losses cannot be limited or excluded by applicable law. Past financial performance is no guarantee of future members



CREDIT SUISSE AG, CAYMAN ISLANDS BRANCH as an Extending Lender

/s/ Mikhail Faybusovich By: Name: Mikhail Faybusovich Title: Authorized Signatory . By: /s/ Lorenz Meier Name: Lorenz Meier Title: Authorized Signatory

Source: PPL CORP, 10-K, February 17, 2017

Source: YPL CURP, 1U-K, February 17, 2017 The information contained herein may not be copied, adapted or distributed and is not warranted to be accurate, complete or timely. The user assumes all risks for any damages or losses arising from any use of this information, except to the extent such damages or losses cannot be limited or excluded by applicable law. Pest financial performance is no supervise of future neutrons

GOLDMAN SACHS BANK USA as an Extending Lender

By: /s/ Josh Rosenthal

> Name: Josh Rosenthal Title: Authorized Signatory

MORGAN STANLEY BANK, N.A. as an Extending Lender

By: /s/ Michael King

Michael King Name: Title: Authorized Signatory

ROYAL BANK OF CANADA as an Extending Lender

By: /s/ Frank Lambrinos

> Name: Frank Lambrinos Title: Authorized Signatory

SUN TRUST BANK as an Extending Lender

By: /s/ Shannon Juhan

> Name: Shannon Juhan Title: Director

.

UBS AG, STAMFORD BRANCH as an Extending Lender

By: /s/ Craig Pearson Craig Pearson Name:

Associate Director Title:

By: /s/ Darlene Arias

> Name: Darlene Arias Title: Director

,

U.S. BANK NATIONAL ASSOCIATION as an Extending Lender

By: /s/ James O'Shaughnessy

> Name: James O'Shaughnessy Title: Vice President

Source: PPL CORP, 10-K, February 17, 2017 The information contained herein may not be copied, adapted or distributed and is not warranted to be accurate, complete or timely. The user assumes all risks for any damages or losses arising from any use of this information, except to the extent such damages or losses range the limited or excluded by applicable law. Best financial and any termination of the extent such damages or losses range the limited or excluded by applicable law. Best financial and any termination of the extent such damages or losses arising from any use of this information,

THE BANK OF NEW YORK MELLON as an Extending Lender

By: /s/ Mark W. Rogers

> Name: Mark W. Rogers Title: Vice President

PNC BANK, NATIONAL ASSOCIATION as an Extending Lender

/s/ Thomas E. Redmond By:

> Name: Thomas E. Redmond Title: Managing Director

SCHEDULE I

LENDERS	COMMITMENT	PERCENTAGE	
Wells Fargo Bank, National Association	\$ 26,000,000	6.5%	
Bank of America, N.A.	26,000,000	6.5%	
JPMorgan Chase Bank, N.A.	26,000,000	6.5%	
Barclays Bank PLC	26,000,000	6.5%	
Citibank, N.A.	26,000,000		
Mizuho Bank, Ltd.	26,000,000	6.5%	
The Bank of Nova Scotia	20,000,000	6.5%	
The Bank of Tokyo-Mitsubishi UFJ, Ltd.	20,000,000	5.0%	
BNP Paribas		5.0%	
Canadian Imperial Bank of Commerce	20,000,000	5.0%	
Credit Suisse AG, Cayman Islands Branch	20,000,000	5.0%	
Goldman Sachs Bank USA	20,000,000	5.0%	
Morgan Stanley Bank, N.A.	20,000,000	5.0%	
Royal Bank of Canada	20,000,000	5.0%	
Suntrust Bank	20,000,000	5.0%	
UBS AG, Stamford Branch	20,000,000	5.0%	
,	20,000,000	5.0%	
U.S. Bank National Association	20,000,000	5.0%	
The Bank of New York Mellon	12,000,000	3.0%	
PNC Bank, National Association	12,000,000	3.0%	
Total	\$ 400,000,000	100%	

COMMITMENTS AND APPLICABLE PERCENTAGES OF EXTENDING LENDERS

Exhibit A - Form of Officer's Certificate to be dated the Extension Date

Exhibit B - Form of Counsel's Opinion to be dated the Extension Date

.

/ _

Source: PPL CORP, 10-K, February 17, 2017 The information contained herein may not be copied, adapted or distributed and is not warranted to be accurate, complete or timely. The user assumes all risks for any damages or losses arising from any use of this information, except to the extent such damages or losses cannot be limited or excluded by applicable law. Past financial performance is no guarantee of future results.

.

Exhibit 10(h)-3

EXECUTION VERSION

COMMITMENT EXTENSION AGREEMENT AND AMENDMENT NO. 2 TO CREDIT AGREEMENT (Commitment Extension Pursuant to Section 2.08(d) of Credit Agreement and Amendment Pursuant to Section 9.05 of Existing Credit Agreement)

This COMMITMENT EXTENSION AGREEMENT AND AMENDMENT NO. 2 TO CREDIT AGREEMENT (this "Agreement") dated as of January 4, 2017, is entered into by and among LOUISVILLE GAS AND ELECTRIC COMPANY, a Kentucky corporation ("Borrower"), the undersigned Lenders (as defined in the Credit Agreement) extending their Commitments (as defined in the Credit Agreement) (collectively, the "Extending Lenders"), the other Lenders party hereto and WELLS FARGO BANK, NATIONAL ASSOCIATION, as Administrative Agent (in such capacity, the "Administrative Agent"), Swingline Lender and Issuing Lender. Capitalized terms used herein and not otherwise defined herein shall have the meanings attributed to them in the Credit Agreement (as hereinafter defined).

RECITALS

A. Borrower, the Extending Lenders, the Lenders (as defined in the Existing Credit Agreement) and the Administrative Agent are parties to that certain Amended and Restated Revolving Credit Agreement dated as of July 28, 2014 (as amended, restated, or otherwise modified from time to time prior to the date hereof, the "Existing Credit Agreement" and as amended hereby, the "Credit Agreement").

B. The Borrower desires to amend the Existing Credit Agreement to change the existing Termination Date, effective as of the date hereof, from December 31, 2020 to January 27, 2021, and to make certain additional changes to Section 2.08(d) of the Existing Credit Agreement, and the Lenders party hereto agree to such amendment (the "Termination Date Amendment"). Pursuant to Section 2.08(d) of the Credit Agreement, after giving effect to the Termination Date Amendment, Borrower has requested a further extension of the Termination Date (the "Commitment Extension") of the Commitments by one year, from January 27, 2021 to January 27, 2022, effective on January 27, 2017 (the "Extension Date").

C. Each of the undersigned Extending Lenders has agreed to extend its Commitment in accordance with Schedule I hereto.

NOW, THEREFORE, for good and valuable consideration, the receipt and sufficiency of which are hereby acknowledged, the parties hereto agree as follows:

1. Extension of Commitments. Effective as of the Extension Date, the Termination Date of the Commitment of each Extending Lender identified on Schedule I shall be extended to January 27, 2022, which, for purposes of Section 2.08(d)(ii) of the Credit Agreement, shall be the "Current Termination Date."

Conditions Precedent to Effectiveness of Commitment Extension. Subject to the satisfaction of the following conditions, the Commitment 2. xtension shall be effective as of the Extension Date:

- 1) Administrative Agent shall have received:
 - a) counterparts of this Agreement, executed by Borrower and each Extending Lender;
 - b) an Extension Letter;
 - a certificate (in the form of Exhibit A hereto) of the Borrower dated the Extension Date signed by a Responsible Officer of the Borrower, c) certifying that:
 - i) on such date, no Default under the Credit Agreement has occurred and is continuing:

1

Powered by Morningstar® Document Research

The information contained herein may not be copied, adapted or distributed and is not warranted to be accurate, complete or timely. The user assumes all risks for any damages or losses arising from any use of this information, except to the extent such damages or losses cannot be limited or excluded by applicable law. Past financial performance is no quarantee of future results

ii) the representations and warranties of the Borrower contained in the Credit Agreement are true and correct as of the Extension Date, except to the extent that such representations and warranties specifically refer to an earlier date, in which case they were true and correct as of such earlier date and except for the representations and warranties in Section 5.04(c), Section 5.05 and Section 5.13 of the Credit Agreement; and

- iii) any governmental, regulatory and third party approvals of any Governmental Authority, including, without limitation, the KPSC and/or FERC, required to authorize the Commitment Extension are attached thereto and remain in full force and effect.
- d) Opinions of counsel (in the form of Exhibit B) for the Borrower, addressed to the Administrative Agent and each Lender, dated the Extension Date, in form and substance satisfactory to the Administrative Agent.
- 2) No action shall have been taken by any competent authority in connection with the approvals referred to in Section 2(1)(c)(iii) which could restrain or prevent the Commitment Extension or impose, in the reasonable judgment of the Administrative Agent, materially adverse conditions upon the consummation of the Commitment Extension.
- 3) Borrower shall have paid all fees and expenses that are required to be paid as of the date set forth in that certain fee letter dated October 31, 2016, between the Borrower and Wells Fargo Securities, LLC;
- 4) Lenders holding Commitments that aggregate at least 51% of the aggregate Revolving Commitments of the Lenders on or prior to the Election Date shall have agreed to extend the Current Termination Date.

3. Termination Date Amendment. Upon execution of this Agreement by the requisite Lenders under Section 9.05 of the Existing Credit Agreement, with effect from and including the date hereof, (a) Section 1.01 of the Existing Credit Agreement is amended by amending the definition of "Termination Date" by replacing "December 31, 2020" in clause (i) thereof with "January 27, 2021," and (b) Section 2.08(d)(ii) of the Existing Credit Agreement is amended by adding the words "up to" immediately prior to "one year after the Current Termination Date."

4. Miscellaneous.

- (a) (i) Headings and captions may not be construed in interpreting provisions; (ii) this Agreement shall be governed by, and construed in accordance with, the law of the State of New York; and (iii) this Agreement may be executed in any number of counterparts with the same effect as if all signatories had signed the same document, and all of those counterparts must be construed together to constitute the same document. This Agreement shall become effective when each party hereto shall have received a counterpart hereof signed by the other parties hereto.
- (b) Upon and after the execution of this Agreement by each of the parties hereto, each reference in the Credit Agreement to "this Agreement", "hereunder", "hereof" or words of like import referring to the Credit Agreement, and each reference in the other Loan Documents to "the Credit Agreement", "thereunder", "thereof" or words of like import referring to the Credit Agreement, shall mean and be a reference to the Credit Agreement as modified hereby. This Amendment shall constitute a Loan Document.

5. FULL FORCE AND EFFECT; RATIFICATION; ENTIRE AGREEMENT. EXCEPT AS EXPRESSLY MODIFIED HEREIN, ALL OF THE TERMS AND CONDITIONS OF THE EXISTING CREDIT AGREEMENT ARE UNCHANGED AND REMAINS IN FULL FORCE AND EFFECT, ND, AS MODIFIED HEREBY, THE BORROWER CONFIRMS AND RATIFIES ALL OF THE TERMS, COVENANTS AND CONDITIONS OF THE EXISTING CREDIT AGREEMENT. THIS AGREEMENT SHALL CONSTITUTE A LOAN DOCUMENT FOR ALL PURPOSES OF THE CREDIT AGREEMENT AND THE OTHER LOAN DOCUMENTS. THE EXECUTION, DELIVERY AND EFFECTIVENESS OF THIS AGREEMENT SHALL NOT, EXCEPT AS EXPRESSLY PROVIDED HEREIN, OPERATE AS A WAIVER OF ANY RIGHT, POWER OR REMEDY OF ANY LENDER OR THE ADMINISTRATIVE AGENT UNDER ANY OF THE LOAN DOCUMENTS, NOR, EXCEPT AS EXPRESSLY PROVIDED HEREIN, CONSTITUTE A WAIVER OR AMENDMENT OF ANY PROVISION OF ANY OF THE LOAN DOCUMENTS. THE CREDIT AGREEMENT AND THE OTHER LOAN DOCUMENTS, TOGETHER

3

Powered by Morningstar[®] Document ResearchSM

The information contained herein may not be copied, adapted or distributed and is not warranted to be accurate, complete or timely. The user assumes all risks for any damages or losses arising from any use of this information, except to the extent such damages or losses cannot be limited or excluded by anolicable law. Past financial performance is no guarantee of future perifers

WITH THIS AGREEMENT, REPRESENT THE FINAL AGREEMENT BETWEEN THE PARTIES AND MAY NOT BE CONTRADICTED BY VIDENCE OF PRIOR, CONTEMPORANEOUS, OR SUBSEQUENT ORAL AGREEMENTS OF THE PARTIES. THERE ARE NO UNWRITTEN ARAL AGREEMENTS BETWEEN THE PARTIES.

.

[Signature Pages to Follow]

;

IN WITNESS WHEREOF, the parties hereto have caused this Agreement to be duly executed as of the date first above written.

LOUISVILLE GAS AND ELECTRIC COMPANY a Kentucky corporation

....

By: /s/ Daniel K. Arbough

Name: Daniel K. Arbough Title: Treasurer

Powered by Morningstar[®] Document ResearchSM

The information contained herein may not be copied, adapted or distributed and is not warranted to be accurate, complete or timely. The user assumes all risks for any damages or losses arising from any use of this information, except to the extent such damages or losses cannot be limited or excluded by applicable law. Best financial information for timely. The user assumes all risks for any damages or losses arising from any use of this information,



, — · .

.

WELLS FARGO BANK, NATIONAL ASSOCIATION

as Administrative Agent, Swingline Lender and Issuing Lender

By: /s/ Frederick W. Price

> Name: Frederick W. Price Title: Managing Director



WELLS FARGO BANK, NATIONAL ASSOCIATION as an Extending Lender

.

By: /s/ Frederick W. Price

> Frederick W. Price Name: Title: Managing Director

BANK OF AMERICA, N.A. as an Extending Lender

By: /s/ Maggie Halleland

> Maggie Halleland Name: Title: Vice President

JPMORGAN CHASE BANK, N.A. as an Extending Lender

By: /s/ Juan J. Javellana

> Name: Juan J. Javellana Title: **Executive Director**

BARCLAYS BANK PLC as an Extending Lender

By: /s/ Vanessa A. Kurbatskiy

> Name: Vanessa A. Kurbatskiy Title: Vice President



CITIBANK, N.A. as an Extending Lender

By: /s/ Richard Rivera

Name: Richard Rivera Title: Vice President

.

MIZUHO BANK, LTD. as an Extending Lender

By: /s/ David Lim

.

Name: David Lim Title: Authorized Signatory

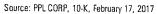


THE BANK OF NOVA SCOTIA as an Extending Lender

By: /s/ David Dewar

> David Dewar Name: Title:

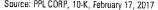
Director



THE BANK OF TOKYO-MITSUBISHI UFJ, LTD., as an Extending Lender

/s/ Chi-Cheng Chen By:

Name: Chi-Cheng Chen Title: Director



(

BNP PARIBAS

as an Extending Lender

/s/ Francis DeLaney By:

Francis DeLaney Name: Title: Managing Director

BNP PARIBAS

as an Extending Lender

By: /s/ Karima Omar

> Name: Karima Omar Title: Vice President

.

Source: PPL CORP, 10-K, February 17, 2017 The information contained herein may not be copied, adapted or distributed and is not warranted to be accurate, complete or timely. The user assumes all risks for any damages or losses arising from any use of this information, except to the extent such damages or losses cannot be limited or excluded by applicable limited or excluded by

CANADIAN IMPERIAL BANK OF COMMERCE, NEW YORK BRANCH as an Extending Lender

By: /s/ Gordon R. Eadon

> Name: Gordon R. Eadon Title: Authorized Signatory

By: /s/ Anju Abraham

> Name: Anju Abraham Title: Authorized Signatory

Source: PPL CORP, 10-K, February 17, 2017 The information contained herein may not be copied, adapted or distributed and is not warranted to be accurate, complete or timely. The user assumes all risks for any damages or losses arising from any use of this information, except to the extent such damages or losses cannot be limited or excluded by applicable law. Peet financial performance is a complete or timely.

CREDIT SUISSE AG, CAYMAN ISLANDS BRANCH as an Extending Lender

By: /s/ Mikhail Faybusovich Name: Mikhail Faybusovich Title: Authorized Signatory

By: /s/ Lorenz Meier

Name: Lorenz Meier Title: Authorized Signatory

Powered by Morningstar[®] Document ResearchSM

GOLDMAN SACHS BANK USA as an Extending Lender

By: /s/ Josh Rosenthal

> Name: Josh Rosenthal Title: Authorized Signatory

.(__)

MORGAN STANLEY BANK, N.A. as an Extending Lender

/s/ Michael King By:

Name: Michael King Title: Authorized Signatory

í.

ROYAL BANK OF CANADA as an Extending Lender

By: /s/ Frank Lambrinos

,

Name: Frank Lambrinos Title: Authorized Signatory

Source. PPL CORP, 10-K, February 17, 2017 The information contained herein may not be copied, adapted or distributed and is not warranted to be accurate, complete or timely. The user assumes all risks for any damages or losses arising from any use of this information, except to the extent such damages or losses cannot be limited or excluded by applicable law. Past financial performance is no supration of future results.

.

SUN TRUST BANK as an Extending Lender

By: /s/ Shannon Juhan

> Name: Shannon Juhan Title: Director

• .

UBS AG, STAMFORD BRANCH as an Extending Lender

By:	/s/ Craig Pearson		
	Name:	Craig Pearson	
	Title:	Associate Director	
By:	/s/ Darlene Arias		
	Name:	Darlene Arias	
	[·] Title:	Director	

ì

U.S. BANK NATIONAL ASSOCIATION as an Extending Lender

By: /s/ James O'Shaughnessy

> Name: James O'Shaughnessy Title: Vice President

THE BANK OF NEW YORK MELLON as an Extending Lender

By: /s/ Mark W. Rogers

Name: Mark W. Rogers Title: Vice President

PNC BANK, NATIONAL ASSOCIATION as an Extending Lender

By: /s/ Thomas E. Redmond

> Name: Thomas E. Redmond Title: Managing Director



SCHEDULE I

COMMITMENTS AND APPLICABLE PERCENTAGES OF EXTENDING LENDERS

LENDERS	COMMITMENT	PERCENTAGE
Wells Fargo Bank, National Association Bank of America, N.A.	\$ 32,500,000	6.5%
JPMorgan Chase Bank, N.A.	32,500,000	6.5%
Barclays Bank PLC	32,500,000	6.5%
Citibank, N.A.	32,500,000	6.5%
Mizuho Bank, Ltd.	32,500,000	6.5%
The Bank of Nova Scotia	32,500,000 25,000,000	6.5%
The Bank of Tokyo-Mitsubishi UFJ, Ltd.	25,000,000	5.0% 5.0%
BNP Paribas	25,000,000	5.0%
Canadian Imperial Bank of Commerce	25,000,000	5.0%
Credit Suisse AG, Cayman Islands Branch	25,000,000	5.0%
Goldman Sachs Bank USA	25,000,000	5.0%
Morgan Stanley Bank, N.A.	25,000,000	5.0%
Royal Bank of Canada	25,000,000	5.0%
Suntrust Bank	25,000,000	5.0%
UBS AG, Stamford Branch	25,000,000	5.0%
U.S. Bank National Association	25,000,000	5.0%
The Bank of New York Mellon	15,000,000	3.0%
PNC Bank, National Association	15,000,000	3.0%
Total	\$ 500,000,000	100%

Source: PPL CORP, 10-K, February 17, 2017 The information contained herein may not be copied, adapted or distributed and is not warranted to be accurate, complete or timely. The user assumes all risks for any damages or losses arising from any use of this information, except to the extent such damages or losses cannot be limited or excluded by applicable law. Past financial performance is no guarantee of future results

.

.

Source: PPL CORP, 10-K, February 17, 2017 The information contained herein may not be copied, adapted or distributed and is not warranted to be accurate, complete or timely. The user assumes all risks for any damages or losses arising from any use of this information, except to the extent such damages or losses cannot be limited or excluded by applicable law. Past financial performance is no guarantee of future neutron.

Exhibit B - Form of Counsel's Opinion to be dated the Extension Date

.

Source: PPL CORP, 10-K, February 17, 2017 The information contained herein may not be copied, adapted or distributed and is not warranted to be accurate, complete or timely. The user assumes all risks for any damages or losses arising from any use of this information, except to the extent such damages or losses cannot be limited or excluded by applicable law. Past financial performance is on guarantee of future mente

LOUISVILLE GAS AND ELECTRIC COMPANY

COMPUTATION OF RATIO OF EARNINGS TO FIXED CHARGES

(Millions of Dollars)

	I D	Year Ended Dec. 31, 2016	l D	Year Ended Dec. 31, 2015		Year Ended Dec. 31, 2014		Year Ended Dec. 31, 2013		Year Ended Dec. 31, 2012
Earnings, as defined:										
Income Before Income Taxes	\$	329	\$	299	\$	272	\$	257	\$	192
Total fixed charges as below		76		61		51		36		44
Total earnings	\$	405	\$	360	\$	323	\$	293	\$	236
Fixed charges, as defined:										
Interest charges (a) (b)	S	71	S	57	S	49	S	34	s	42
Estimated interest component of operating rentals		5		4	•	2	•	2	9	42
Total fixed charges	\$	76	\$	61	\$	51	\$	36	\$	44
Ratio of earnings to fixed charges		5.3		5.9	-	6.3		8.1		5.4

Includes interest on long-term and short-term debt, as well as amortization of debt discount, expense and premium - net.
 Includes a credit for amortization of a fair market value adjustment of \$7 million in 2013.

PPL CORPORATION AND SUBSIDIARIES

COMPUTATION OF RATIO OF EARNINGS TO COMBINED FIXED CHARGES AND PREFERRED STOCK DIVIDENDS

(Millions of Dollars)

Familian os definad		Year Ended Dec. 31, 2016		Year Ended Dec. 31, 2015 (a)		Year Ended Dec. 31, 2014 (a)		Year Ended Dec. 31, 2013 (a)		Year Ended Dec. 31, 2012 (a)
Earnings, as defined: Income from Continuing Operations Before										
Income Taxes	S	2,550	\$	2,068	\$	2,129	\$	1,728	S	1,406
Adjustment to reflect earnings from equity method investments on a cash basis (b)		(1)		(1)	÷		Ŷ	1,720	9	34
		2,549		2,067		2,129		1,728		1,440
Total fixed charges as below		917		1,054		1,095		1,096		1.075
Less:		211		1,054		1,095		1,090		1,065
Capitalized interest		4		11		11		11		6
Preferred security distributions of subsidiaries on a pre-tax basis		_						11		5
Interest expense and fixed charges related to discontinued operations				150		186		235		235
Total fixed charges included in Income from Continuing Operations Before Income Taxes		913		893		898	_	850		819
Total earnings	\$	3,462	\$	2,960	\$	3,027	\$	2,578	\$	2,259
Fixed charges, as defined:										
Interest charges (c)	\$	900	\$	1,038	S	1.073	\$	1,058	\$	1.019
Estimated interest component of operating rentals		17	•	16	Ψ	22	φ	38	J	41
Preferred securities distributions of subsidiaries on a pre-tax basis		_		_		_				5
Total fixed charges (d)	\$	917	\$	1,054	\$	1,095	\$	1,096	\$	1,065
Ratio of earnings to fixed charges		3.8		2.8		2.8		2.4		2.1
Ratio of earnings to combined fixed charges and preferred stock dividends (e)		3.8		2.8	-	2.8	-	2.4	_	2.1

(a) Reflects PPL's former Supply segment as Discontinued Operations. See Note 8 to the Financial Statements for additional information.
 (b) Includes other-than-temporary impairment loss of \$25 million in 2012.

(c) Includes interest on long-term and short-term debt, as well as amortization of debt discount, expense and premium - net.

 (d) Interest on unrecognized tax benefits is not included in fixed charges.
 (e) PPL, the parent holding company, does not have any preferred stock outstanding; therefore, the ratio of earnings to combined fixed charges and preferred stock dividends is the same as the ratio of earnings to fixed charges.

Source: PPL CORP, 10-K, February 17, 2017
The information contained herein may not be copied, adapted or distributed and is not warranted to be accurate, complete or timely. The user assumes all risks for any damages or losses arising from any use of this information, except to the extent such damages or losses cannot be limited or excluded by applicable law. Past financial performance is no quarantee of future results.

PPL ELECTRIC UTILITIES CORPORATION AND SUBSIDIARIES

COMPUTATION OF RATIO OF EARNINGS TO COMBINED FIXED CHARGES AND PREFERRED STOCK DIVIDENDS

(Millions of Dollars)

	Г	Year Ended Dec. 31, 2016		Year Ended Dec. 31, 2015	 Year Ended Dec. 31, 2014		Year Ended Dec. 31, 2013		Year Ended Dec. 31, 2012
Earnings, as defined:									
Income Before Income Taxes	\$	552	\$	416	\$ 423	\$	317	\$	204
Total fixed charges as below		141		139	131		117		107
Total earnings		693	_	555	 554		434		311
Fixed charges, as defined:									
Interest charges (a)		137		135	127		113		104
Estimated interest component of operating rentals		4		4	4		4		3
Total fixed charges (b)		141	_	139	 131	_	117		107
Ratio of earnings to fixed charges		4.9		4.0	 4.2		3.7	_	2.9
Preferred stock dividend requirements on a pre-tax									
basis	\$		\$		\$ 	\$	_	S	6
ixed charges, as above		141		139	131		117	-	107
Total fixed charges and preferred stock dividends	\$	141	\$	139	\$ 131	\$	117	S	113
Ratio of earnings to combined fixed charges and preferred stock dividends		4.9		4.0	4.2	_	3.7	•	2.8

(a) Includes interest on long-term and short-term debt, as well as amortization of debt discount, expense and premium - net.

(b) Interest on unrecognized tax benefits is not included in fixed charges.

The information contained herein may not be copied, adapted or distributed and is not warranted to be accurate, complete or timely. The user assumes all risks for any damages or losses cannot be limited or excluded by applicable law. Past financial performance is no guarantee of future results.

LG&E AND KU ENERGY LLC AND SUBSIDIARIES

COMPUTATION OF RATIO OF EARNINGS TO FIXED CHARGES

(Millions of Dollars)

		Year Ended Dec. 31, 2016	Yea End Dec. 201	ed 31,	 Year Ended Dec. 31, 2014		Year Ended Dec. 31, 2013		Ye Enc Dec. 20	ded . 31,
Earnings, as defined:								_		
Income from Continuing Operations Before Income Taxes	\$	686	\$	603	\$ 553	\$	551	\$		331
Adjustment to reflect earnings from equity method investments on a cash basis (a)		(1)		(1)	(1)					
		685			 	-	(1)	_		33
		005		602	 552		550	_	. (364
Total fixed charges as below		223		189	173		151			157
Total earnings	\$	908	\$	791	\$ 725	\$	701	\$		521
Fixed charges, as defined:										
Interest charges (b) (c)		214		181	167		145			151
Estimated interest component of operating rentals	_	9		8	 6		6			6
Total fixed charges		223		189	 173	_	151			157
Ratio of earnings to fixed charges		4.1		4.2	 4.2		4.6			3.3

(a) Includes other-than-temporary impairment loss of \$25 million in 2012.
(b) Includes interest on long-term and short-term debt, as well as amortization of debt discount, expense and premium - net.
(c) Includes a credit for amortization of a fair market value adjustment of \$7 million in 2013.

Source: PPL CORP, 10-K, February 17, 2017 The information contained herein may not be copied, adapted or distributed and is not warranted to be accurate, complete or timely. The user assumes all risks for any damages or losses arising from any use of this information, except to the extent such damages or losses cannot be limited or excluded by applicable law. Past financial performance is no guarantee of future results.

KENTUCKY UTILITIES COMPANY

COMPUTATION OF RATIO OF EARNINGS TO FIXED CHARGES

(Millions of Dollars)

	E	Year Ended Dec. 31, 2016	D	Year Ended Dec. 31, 2015		Year Ended Dec. 31, 2014		Year Ended Dec. 31, 2013		Yea End Dec. 201	ed 31,
Earnings, as defined:											
Income Before Income Taxes	\$	428	\$	374	\$	355	\$	360	\$		215
Adjustment to reflect earnings from equity method investments on a cash basis (a)		(1)		(1)		(1)		(1)			33
		427		373		354		359			248
Total fixed charges as below	00 <u>91</u>	100		86		80	_	73			72
Total earnings	\$	527	\$	459	\$	434	\$	432	\$	a na ni	320
Fixed charges, as defined:											
Interest charges (b)	\$	96	S	82	\$	77	S	70	\$		69
Estimated interest component of operating rentals		4		4	-	3	ф 	3	9		3
Total fixed charges	\$	100	\$	86	\$	80	\$	73	\$		72
Ratio of earnings to fixed charges		5.3		5.3		5.4		5.9			4.4

(a) Includes other-than-temporary impairment loss of \$25 million in 2012.
(b) Includes interest on long-term and short-term debt, as well as amortization of debt discount, expense and premium - net.

Source: PPL CORP, 10-K, February 17, 2017 The information contained herein may not be copied, adapted or distributed and is not warranted to be accurate, complete or timely. The user assumes all risks for any damages or losses arising from any use of this information, except to the extent such damages or losses cannot be limited or excluded by applicable law. Past financial performance is no guarantee of future results

PPL Corporation ubsidiaries of the Registrant

at December 31, 2016

The following listing of subsidiaries omits subsidiaries which, considered in the aggregate as a single subsidiary, would not constitute a significant subsidiary as of December 31, 2016.

Company Name Business Conducted under Same Name	State or Jurisdiction of Incorporation/Formation
CEP Reserves, Inc.	Delaware
Kentucky Utilities Company	Kentucky and Virginia
LG&E and KU Energy LLC	Kentucky
Louisville Gas and Electric Company	Kentucky
PMDC International Holdings, Inc.	Delaware
PPL (Barbados) SRL	Barbados
PPL Capital Funding, Inc.	Delaware
PL Electric Utilities Corporation	, Pennsylvania
PPL Energy Funding Corporation	Pennsylvania
PPL Global, LLC	Delaware
PPL UK Distribution Holdings Limited	United Kingdom
PPL UK Holdings, LLC	Delaware
PPL UK Resources Limited	United Kingdom
PPL WPD Limited	United Kingdom
Western Power Distribution (East Midlands) plc	United Kingdom
Western Power Distribution (South West) plc	United Kingdom
Western Power Distribution (West Midlands) plc	United Kingdom

{

Source: PPL CORP, 10-K, February 17, 2017 The information contained herein may not be copied, adapted or distributed and is not warranted to be accurate, complete or timely. The user assumes all risks for any damages or losses arising from any use of this information, except to the extent such damages or losses cannot be limited or excluded by applicable law. Past financial performance is no guarantee of future results

We consent to the incorporation by reference in Registration Statement Nos. 333-202290 and 333-202278 on Form S-3 and the Registration Statement Nos. 333-215193, 333-209618, 333-181752, and 333-197629 on Form S-8 of our reports dated February 17, 2017, relating to the financial statements and financial statement schedule of PPL Corporation and subsidiaries (the "Company") and the effectiveness of the Company's internal control over financial reporting appearing in this Annual Report on Form 10-K of PPL Corporation for the year ended December 31, 2016.

/s/ Deloitte & Touche LLP

Parsippany, NJ

February 17, 2017

Powered by Morningstar® Document Research

The information contained herein may not be copied, adapted or distributed and is not warranted to be accurate, complete or timely. The user assu except to the extent such damages or losses cannot be limited or excluded by applicable law. Past financial performance is no guarantee of future or mes all risks for any damages or losses arising from any use of this information,

.

CONSENT OF INDEPENDENT REGISTERED PUBLIC ACCOUNTING FIRM

We consent to the incorporation by reference in Registration Statement No. 333-202290-01 on Form S-3 of our report dated February 17, 2017, relating to the financial statements of PPL Electric Utilities Corporation appearing in this Annual Report on Form 10-K of PPL Electric Utilities Corporation for the year ended December 31, 2016.

/s/ Deloitte & Touche LLP

Parsippany, NJ

February 17, 2017

We consent to the incorporation by reference in Registration Statement No. 333-202290-02 on Form S-3 of our report dated February 17, 2017, relating to the consolidated financial statements and financial statement schedule of LG&E and KU Energy LLC appearing in this Annual Report on Form 10-K of LG&E and KU Energy LLC for the year ended December 31, 2016.

/s/ Deloitte & Touche LLP

Louisville, Kentucky

February 17, 2017

We consent to the incorporation by reference in Registration Statement No. 333-202290-03 on Form S-3 of our report dated February 17, 2017, relating to the financial statements of Louisville Gas and Electric Company appearing in this Annual Report on Form 10-K of Louisville Gas and Electric Company for the year ended December 31, 2016.

/s/ Deloitte & Touche LLP

Louisville, Kentucky

February 17, 2017

We consent to the incorporation by reference in Registration Statement No. 333-202290-04 on Form S-3 of our report dated February 17, 2017, relating to the financial statements of Kentucky Utilities Company appearing in this Annual Report on Form 10-K of Kentucky Utilities Company for the year ended December 31, 2016.

/s/ Deloitte & Touche LLP

Louisville, Kentucky

February 17, 2017

Powered by Morningstar[®] Document Researchsm

roweled by including in the information of the information of the information contained herein may not be copied, adapted or distributed and is not warranted to be accurate, complete or timely. The user assumes all risks for any damages or losses arising from any use of this information, except to the extent such damages or losses cannot be limited or excluded by applicable law. Past financial performance is no quarantee of future results.

We consent to the incorporation by reference in PPL Corporation's Registration Statements on Form S-3 (Nos. 333-202290 and 333-202278) and the Registration Statements on Form S-8 (Nos. 333-215193, 333-209618, 333-181752, and 333-197629) of our report dated February 19, 2016, with respect to the consolidated financial statements and schedule of PPL Corporation included in this Annual Report (Form 10-K) for the year ended December 31, 2016.

/s/ Ernst & Young LLP

Philadelphia, Pennsylvania February 17, 2017

We consent to the incorporation by reference in PPL Electric Utilities Corporation's Registration Statement on Form S-3 (No. 333-202290-01) of our report dated February 19, 2016, with respect to the consolidated financial statements of PPL Electric Utilities Corporation, included in this Annual Report (Form 10-K) for the year ended December 31, 2016.

/s/ Ernst & Young LLP

Philadelphia, Pennsylvania February 17, 2017

Powered by Morningstar[®] Document Researchsm The information contained herein may not be copied, adapted or distributed and is not warranted to be accurate, complete or timely. The user assumes all risks for any damages or losses arising from any use of this information,

We consent to the incorporation by reference in LG&E and KU Energy LLC's Registration Statement on Form S-3 (No. 333-202290-02) of our report dated February 19, 2016, with respect to the consolidated financial statements and schedule of LG&E and KU Energy LLC, included in this Annual Report (Form 10-K) for the year ended December 31, 2016.

Louisville, Kentucky February 17, 2017

/s/ Ernst & Young LLP

We consent to the incorporation by reference in Louisville Gas and Electric Company's Registration Statement on Form S-3 (No. 333-202290-03) of our report dated February 19, 2016, with respect to the financial statements of Louisville Gas and Electric Company, included in this Annual Report (Form 10-K) for the year ended December 31, 2016.

/s/ Ernst & Young LLP

Louisville, Kentucky February 17, 2017

The information contained herein may not be copied, adapted or distributed and is not warranted to be accurate, complete or timely. The user assumes all risks for any damages or losses arising from any use of this information, except to the extent such damages or losses arising from any use of this information,

We consent to the incorporation by reference in Kentucky Utilities Company's Registration Statement on Form S-3 (No. 333-202290-04) of our report dated February 19, 2016, with respect to the financial statements of Kentucky Utilities Company, included in this Annual Report (Form 10-K) for the year ended December 31, 2016.

Louisville, Kentucky February 17, 2017

/s/ Ernst & Young LLP

PPL CORPORATION

2016 ANNUAL REPORT TO THE SECURITIES AND EXCHANGE COMMISSION ON FORM 10-K

POWER OF ATTORNEY

The undersigned directors of PPL Corporation, a Pennsylvania corporation, that is to file with the Securities and Exchange Commission, Washington, D.C., under the provisions of the Securities Exchange Act of 1934, as amended, its Annual Report on Form 10-K for the year ended December 31, 2016 ("Form 10-K Report"), do hereby appoint each of William H. Spence, Vincent Sorgi, Joanne H. Raphael, Michael A. McGrail and Frederick C. Paine, and each of them, their true and lawful attorney, with power to act without the other and with full power of substitution and resubstitution, to execute for them and in their names the Form 10-K Report and any and all amendments thereto, whether said amendments add to, delete from or otherwise alter the Form 10-K Report, or add or withdraw any exhibits or schedules to be filed therewith and any and all instruments in connection therewith. The undersigned hereby grant to each said attorney full power and authority to do and perform in the name of and on behalf of the undersigned, and in any and all capacities, any act and thing whatsoever required or necessary to be done in and about the premises, as fully and to all intents and purposes as the undersigned might do, hereby ratifying and approving the acts of each of the said attorneys.

IN WITNESS WHEREOF, the undersigned have hereunto set their hands this 27th day of January, 2017.

/s/ Rodney C. Adkins	/s/ William H. Spence
Rodney C. Adkins	William H. Spence
/s/ John W. Conway	/s/ Natica von Althann
John W. Conway	Natica von Althann
/s/ Steven G. Elliott	/s/ Keith H. Williamson
Steven G. Elliott	Keith H. Williamson
/s/ Venkata Rajamannar Madabhushi	/s/ Armando Zagalo de Lima
Venkata Rajamannar Madabhushi	Armando Zagalo de Lima
/s/ Craig A. Rogerson	

Craig A. Rogerson

Source: PPL CORP, 10-K, February 17, 2017

Powered by Morningstar[®] Document Researchsm

The information contained herein may not be copied, adapted or distributed and is not warranted to be accurate, complete or timely. The user assumes all risks for any damages or losses arising from any use of this information, except to the extent such damages or losses cannot be limited or excluded by annlicable law Part financial performance is no support of future results.

I, WILLIAM H. SPENCE, certify that:

- 1. I have reviewed this annual report on Form 10-K of PPL Corporation (the "registrant") for the year ended December 31, 2016;
- 2. Based on my knowledge, this report does not contain any untrue statement of a material fact or omit to state a material fact necessary to make the statements made, in light of the circumstances under which such statements were made, not misleading with respect to the period covered by this report;
- 3. Based on my knowledge, the financial statements, and other financial information included in this report, fairly present in all material respects the financial condition, results of operations and cash flows of the registrant as of, and for, the periods presented in this report;
- 4. The registrant's other certifying officer and I are responsible for establishing and maintaining disclosure controls and procedures (as defined in Exchange Act Rules 13a-15(e) and 15d-15(e)) and internal control over financial reporting (as defined in Exchange Act Rules 13a-15(f) and 15d-15(f)) for the registrant and have:
 - a. Designed such disclosure controls and procedures, or caused such disclosure controls and procedures to be designed under our supervision, to ensure that material information relating to the registrant, including its consolidated subsidiaries, is made known to us by others within those entities, particularly during the period in which this report is being prepared;
 - b. Designed such internal control over financial reporting, or caused such internal control over financial reporting to be designed under our supervision, to provide reasonable assurance regarding the reliability of financial reporting and the preparation of financial statements for external purposes in accordance with generally accepted accounting principles;
 - c. Evaluated the effectiveness of the registrant's disclosure controls and procedures and presented in this report our conclusions about the effectiveness of the disclosure controls and procedures, as of the end of the period covered by this report based on such evaluation; and
 - d. Disclosed in this report any change in the registrant's internal control over financial reporting that occurred during the registrant's most recent fiscal quarter (the registrant's fourth fiscal quarter in the case of an annual report) that has materially affected, or is reasonably likely to materially affect, the registrant's internal control over financial reporting; and

The registrant's other certifying officer and I have disclosed, based on our most recent evaluation of internal control over financial reporting, to the registrant's auditors and the audit committee of the registrant's board of directors (or persons performing the equivalent functions):

- a. All significant deficiencies and material weaknesses in the design or operation of internal control over financial reporting which are reasonably likely to adversely affect the registrant's ability to record, process, summarize and report financial information; and
- b. Any fraud, whether or not material, that involves management or other employees who have a significant role in the registrant's internal control over financial reporting.

Date: February 17, 2017

/s/ William H. Spence

William H. Spence Chairman, President and Chief Executive Officer (Principal Executive Officer) PPL Corporation

Source: PPL CORP, 10-K, February 17, 2017

Powered by Morningstar[®] Document ResearchSM

The information contained herein may not be copied, adapted or distributed and is not warranted to be accurate, complete or timely. The user assumes all risks for any damages or losses arising from any use of this information, except to the extent such damages or losses cannot be limited or excluded by applicable law. Past financial performance is no guarantee of future results

I, VINCENT SORGI, certify that:

- 1. I have reviewed this annual report on Form 10-K of PPL Corporation (the "registrant") for the year ended December 31, 2016;
- 2. Based on my knowledge, this report does not contain any untrue statement of a material fact or omit to state a material fact necessary to make the statements made, in light of the circumstances under which such statements were made, not misleading with respect to the period covered by this report;
- 3. Based on my knowledge, the financial statements, and other financial information included in this report, fairly present in all material respects the financial condition, results of operations and cash flows of the registrant as of, and for, the periods presented in this report;
- 4. The registrant's other certifying officer and I are responsible for establishing and maintaining disclosure controls and procedures (as defined in Exchange Act Rules 13a-15(e) and 15d-15(e)) and internal control over financial reporting (as defined in Exchange Act Rules 13a-15(f) and 15d-15(f)) for the registrant and have:
 - a. Designed such disclosure controls and procedures, or caused such disclosure controls and procedures to be designed under our supervision, to ensure that material information relating to the registrant, including its consolidated subsidiaries, is made known to us by others within those entities, particularly during the period in which this report is being prepared;
 - b. Designed such internal control over financial reporting, or caused such internal control over financial reporting to be designed under our supervision, to provide reasonable assurance regarding the reliability of financial reporting and the preparation of financial statements for external purposes in accordance with generally accepted accounting principles;
 - c. Evaluated the effectiveness of the registrant's disclosure controls and procedures and presented in this report our conclusions about the effectiveness of the disclosure controls and procedures, as of the end of the period covered by this report based on such evaluation; and
 - d. Disclosed in this report any change in the registrant's internal control over financial reporting that occurred during the registrant's most recent fiscal quarter (the registrant's fourth fiscal quarter in the case of an annual report) that has materially affected, or is reasonably likely to materially affect, the registrant's internal control over financial reporting; and

The registrant's other certifying officer and I have disclosed, based on our most recent evaluation of internal control over financial reporting, to the registrant's auditors and the audit committee of the registrant's board of directors (or persons performing the equivalent functions):

- a. All significant deficiencies and material weaknesses in the design or operation of internal control over financial reporting which are reasonably likely to adversely affect the registrant's ability to record, process, summarize and report financial information; and
- b. Any fraud, whether or not material, that involves management or other employees who have a significant role in the registrant's internal control over financial reporting.

Date: February 17, 2017

/s/ Vincent Sorgi

Vincent Sorgi Senior Vice President and Chief Financial Officer (Principal Financial Officer) PPL Corporation

Powered by Morningstar[®] Document Research[™]

The information contained herein may not be copied, adapted or distributed and is not warranted to be accurate, complete or timely. The user assumes all risks for any damages or losses arising from any use of this information, excent to the extent such damages or losses arising from any use of this information,

I, GREGORY N. DUDKIN, certify that:

- 1. I have reviewed this annual report on Form 10-K of PPL Electric Utilities Corporation (the "registrant") for the year ended December 31, 2016;
- 2. Based on my knowledge, this report does not contain any untrue statement of a material fact or omit to state a material fact necessary to make the statements made, in light of the circumstances under which such statements were made, not misleading with respect to the period covered by this report;
- 3. Based on my knowledge, the financial statements, and other financial information included in this report, fairly present in all material respects the financial condition, results of operations and cash flows of the registrant as of, and for, the periods presented in this report;
- 4. The registrant's other certifying officer and I are responsible for establishing and maintaining disclosure controls and procedures (as defined in Exchange Act Rules 13a-15(e) and 15d-15(e)) and internal control over financial reporting (as defined in Exchange Act Rules 13a-15(f) and 15d-15(f)) for the registrant and have:
 - a. Designed such disclosure controls and procedures, or caused such disclosure controls and procedures to be designed under our supervision, to ensure that material information relating to the registrant, including its consolidated subsidiaries, is made known to us by others within those entities, particularly during the period in which this report is being prepared;
 - b. Designed such internal control over financial reporting, or caused such internal control over financial reporting to be designed under our supervision, to provide reasonable assurance regarding the reliability of financial reporting and the preparation of financial statements for external purposes in accordance with generally accepted accounting principles;
 - c. Evaluated the effectiveness of the registrant's disclosure controls and procedures and presented in this report our conclusions about the effectiveness of the disclosure controls and procedures, as of the end of the period covered by this report based on such evaluation; and
 - d. Disclosed in this report any change in the registrant's internal control over financial reporting that occurred during the registrant's most recent fiscal quarter (the registrant's fourth fiscal quarter in the case of an annual report) that has materially affected, or is reasonably likely to materially affect, the registrant's internal control over financial reporting; and

The registrant's other certifying officer and I have disclosed, based on our most recent evaluation of internal control over financial reporting, to the registrant's auditors and the audit committee of the registrant's board of directors (or persons performing the equivalent functions):

- a. All significant deficiencies and material weaknesses in the design or operation of internal control over financial reporting which are reasonably likely to adversely affect the registrant's ability to record, process, summarize and report financial information; and
- b. Any fraud, whether or not material, that involves management or other employees who have a significant role in the registrant's internal control over financial reporting.

Date: February 17, 2017

/s/ Gregory N. Dudkin

Gregory N. Dudkin President (Principal Executive Officer) PPL Electric Utilities Corporation

The information contained herein may not be copied, adapted or distributed and is not warranted to be accurate, complete or timely. The user assumes all risks for any damages or losses arising from any use of this information, present to the extend of the second be accurated to be accurate, complete or timely.

I, MARLENE C. BEERS, certify that:

- 1. I have reviewed this annual report on Form 10-K of PPL Electric Utilities Corporation (the "registrant") for the year ended December 31, 2016;
- 2. Based on my knowledge, this report does not contain any untrue statement of a material fact or omit to state a material fact necessary to make the statements made, in light of the circumstances under which such statements were made, not misleading with respect to the period covered by this report;
- 3. Based on my knowledge, the financial statements, and other financial information included in this report, fairly present in all material respects the financial condition, results of operations and cash flows of the registrant as of, and for, the periods presented in this report;
- 4. The registrant's other certifying officer and I are responsible for establishing and maintaining disclosure controls and procedures (as defined in Exchange Act Rules 13a-15(e) and 15d-15(e)) and internal control over financial reporting (as defined in Exchange Act Rules 13a-15(f) and 15d-15(f)) for the registrant and have:
 - a. Designed such disclosure controls and procedures, or caused such disclosure controls and procedures to be designed under our supervision, to ensure that material information relating to the registrant, including its consolidated subsidiaries, is made known to us by others within those entities, particularly during the period in which this report is being prepared;
 - b. Designed such internal control over financial reporting, or caused such internal control over financial reporting to be designed under our supervision, to provide reasonable assurance regarding the reliability of financial reporting and the preparation of financial statements for external purposes in accordance with generally accepted accounting principles;
 - c. Evaluated the effectiveness of the registrant's disclosure controls and procedures and presented in this report our conclusions about the effectiveness of the disclosure controls and procedures, as of the end of the period covered by this report based on such evaluation; and
 - d. Disclosed in this report any change in the registrant's internal control over financial reporting that occurred during the registrant's most recent fiscal quarter (the registrant's fourth fiscal quarter in the case of an annual report) that has materially affected, or is reasonably likely to materially affect, the registrant's internal control over financial reporting; and

The registrant's other certifying officer and I have disclosed, based on our most recent evaluation of internal control over financial reporting, to the registrant's auditors and the audit committee of the registrant's board of directors (or persons performing the equivalent functions):

- a. All significant deficiencies and material weaknesses in the design or operation of internal control over financial reporting which are reasonably likely to adversely affect the registrant's ability to record, process, summarize and report financial information; and
- b. Any fraud, whether or not material, that involves management or other employees who have a significant role in the registrant's internal control over financial reporting.

Date: February 17, 2017

/s/ Marlene C. Beers

Marlene C. Beers Controller (Principal Financial Officer) PPL Electric Utilities Corporation

The information contained herein may not be copied, adapted or distributed and is not warranted to be accurate, complete or timely. The user assumes all risks for any damages or losses arising from any use of this information, except to the extent such damages or losses cannot be limited or excluded by annicable law. Past financial performance is no guarantee of future neutro

I, VICTOR A. STAFFIERI, certify that:

- 1. I have reviewed this annual report on Form 10-K of LG&E and KU Energy LLC (the "registrant") for the year ended December 31, 2016;
- 2. Based on my knowledge, this report does not contain any untrue statement of a material fact or omit to state a material fact necessary to make the statements made, in light of the circumstances under which such statements were made, not misleading with respect to the period covered by this report;
- 3. Based on my knowledge, the financial statements, and other financial information included in this report, fairly present in all material respects the financial condition, results of operations and cash flows of the registrant as of, and for, the periods presented in this report;
- 4. The registrant's other certifying officer and I are responsible for establishing and maintaining disclosure controls and procedures (as defined in Exchange Act Rules 13a-15(e) and 15d-15(e)) and internal control over financial reporting (as defined in Exchange Act Rules 13a-15(f) and 15d-15(f)) for the registrant and have:
 - a. Designed such disclosure controls and procedures, or caused such disclosure controls and procedures to be designed under our supervision, to ensure that material information relating to the registrant, including its consolidated subsidiaries, is made known to us by others within those entities, particularly during the period in which this report is being prepared;
 - b. Designed such internal control over financial reporting, or caused such internal control over financial reporting to be designed under our supervision, to provide reasonable assurance regarding the reliability of financial reporting and the preparation of financial statements for external purposes in accordance with generally accepted accounting principles;
 - c. Evaluated the effectiveness of the registrant's disclosure controls and procedures and presented in this report our conclusions about the effectiveness of the disclosure controls and procedures, as of the end of the period covered by this report based on such evaluation; and
 - d. Disclosed in this report any change in the registrant's internal control over financial reporting that occurred during the registrant's most recent fiscal quarter (the registrant's fourth fiscal quarter in the case of an annual report) that has materially affected, or is reasonably likely to materially affect, the registrant's internal control over financial reporting; and

The registrant's other certifying officer and I have disclosed, based on our most recent evaluation of internal control over financial reporting, to the registrant's auditors and the audit committee of the registrant's board of directors (or persons performing the equivalent functions):

- a. All significant deficiencies and material weaknesses in the design or operation of internal control over financial reporting which are reasonably likely to adversely affect the registrant's ability to record, process, summarize and report financial information; and
- b. Any fraud, whether or not material, that involves management or other employees who have a significant role in the registrant's internal control over financial reporting.

Date: February 17, 2017

/s/ Victor A. Staffieri

Victor A. Staffieri Chairman of the Board and Chief Executive Officer (Principal Executive Officer) LG&E and KU Energy LLC

Source: PPL CORP, 10-K, February 17, 2017

Powered by Morningstar[®] Document Research[™]

The information contained herein may not be copied, adapted or distributed and is not warranted to be accurate, complete or timely. The user assumes all risks for any damages or losses arising from any use of this information, except to the extent such damages or losses arising from any use of this information,

I, KENT W. BLAKE, certify that:

- I have reviewed this annual report on Form 10-K of LG&E and KU Energy LLC (the "registrant") for the year ended December 31, 2016; 1.
- 2. Based on my knowledge, this report does not contain any untrue statement of a material fact or omit to state a material fact necessary to make the statements made, in light of the circumstances under which such statements were made, not misleading with respect to the period covered by this report.
- Based on my knowledge, the financial statements, and other financial information included in this report, fairly present in all material respects the 3 financial condition, results of operations and cash flows of the registrant as of, and for, the periods presented in this report;
- 4. The registrant's other certifying officer and I are responsible for establishing and maintaining disclosure controls and procedures (as defined in Exchange Act Rules 13a-15(e) and 15d-15(e)) and internal control over financial reporting (as defined in Exchange Act Rules 13a-15(f) and 15d-15(f)) for the registrant and have:
 - Designed such disclosure controls and procedures, or caused such disclosure controls and procedures to be designed under our supervision, a. to ensure that material information relating to the registrant, including its consolidated subsidiaries, is made known to us by others within those entities, particularly during the period in which this report is being prepared;
 - b. Designed such internal control over financial reporting, or caused such internal control over financial reporting to be designed under our supervision, to provide reasonable assurance regarding the reliability of financial reporting and the preparation of financial statements for external purposes in accordance with generally accepted accounting principles;
 - Evaluated the effectiveness of the registrant's disclosure controls and procedures and presented in this report our conclusions about the c. effectiveness of the disclosure controls and procedures, as of the end of the period covered by this report based on such evaluation; and
 - Disclosed in this report any change in the registrant's internal control over financial reporting that occurred during the registrant's most d. recent fiscal quarter (the registrant's fourth fiscal quarter in the case of an annual report) that has materially affected, or is reasonably likely to materially affect, the registrant's internal control over financial reporting; and

The registrant's other certifying officer and I have disclosed, based on our most recent evaluation of internal control over financial reporting, to the registrant's auditors and the audit committee of the registrant's board of directors (or persons performing the equivalent functions):

- All significant deficiencies and material weaknesses in the design or operation of internal control over financial reporting which are a. reasonably likely to adversely affect the registrant's ability to record, process, summarize and report financial information; and
- Any fraud, whether or not material, that involves management or other employees who have a significant role in the registrant's internal b. control over financial reporting.

Date: February 17, 2017

/s/ Kent W. Blake Kent W. Blake Chief Financial Officer (Principal Financial Officer) LG&E and KU Energy LLC

Source: PPL CORP, 10-K, February 17, 2017

Powered by Morningstar³ Document Research[™]

The information contained herein may not be copied, adapted or distributed and is not warranted to be accurate, complete or timely. The user assumes all risks for any damages or losses arising from any use of this information, except to the extent such damages or losses cannot be limited or excluded by applicable law. Post financial and except to the extent such damages or losses cannot be limited or excluded by applicable law.

I, VICTOR A. STAFFIERI, certify that:

- 1. I have reviewed this annual report on Form 10-K of Louisville Gas and Electric Company (the "registrant") for the year ended December 31, 2016;
- 2. Based on my knowledge, this report does not contain any untrue statement of a material fact or omit to state a material fact necessary to make the statements made, in light of the circumstances under which such statements were made, not misleading with respect to the period covered by this report;
- 3. Based on my knowledge, the financial statements, and other financial information included in this report, fairly present in all material respects the financial condition, results of operations and cash flows of the registrant as of, and for, the periods presented in this report;
- 4. The registrant's other certifying officer and I are responsible for establishing and maintaining disclosure controls and procedures (as defined in Exchange Act Rules 13a-15(e) and 15d-15(e)) and internal control over financial reporting (as defined in Exchange Act Rules 13a-15(f) and 15d-15(f)) for the registrant and have:
 - a. Designed such disclosure controls and procedures, or caused such disclosure controls and procedures to be designed under our supervision, to ensure that material information relating to the registrant, including its consolidated subsidiaries, is made known to us by others within those entities, particularly during the period in which this report is being prepared;
 - b. Designed such internal control over financial reporting, or caused such internal control over financial reporting to be designed under our supervision, to provide reasonable assurance regarding the reliability of financial reporting and the preparation of financial statements for external purposes in accordance with generally accepted accounting principles;
 - c. Evaluated the effectiveness of the registrant's disclosure controls and procedures and presented in this report our conclusions about the effectiveness of the disclosure controls and procedures, as of the end of the period covered by this report based on such evaluation; and
 - d. Disclosed in this report any change in the registrant's internal control over financial reporting that occurred during the registrant's most recent fiscal quarter (the registrant's fourth fiscal quarter in the case of an annual report) that has materially affected, or is reasonably likely to materially affect, the registrant's internal control over financial reporting; and

The registrant's other certifying officer and I have disclosed, based on our most recent evaluation of internal control over financial reporting, to the registrant's auditors and the audit committee of the registrant's board of directors (or persons performing the equivalent functions):

- a. All significant deficiencies and material weaknesses in the design or operation of internal control over financial reporting which are reasonably likely to adversely affect the registrant's ability to record, process, summarize and report financial information; and
- b. Any fraud, whether or not material, that involves management or other employees who have a significant role in the registrant's internal control over financial reporting.

Date: February 17, 2017

/s/ Victor A. Staffieri

Victor A. Staffieri Chairman of the Board and Chief Executive Officer (Principal Executive Officer) Louisville Gas and Electric Company

Source: PPL CORP, 10-K, February 17, 2017

Powered by Morningstar[®] Document Research^{s™}

The information contained herein may not be copied, adapted or distributed and is not warranted to be accurate, complete or timely. The user assumes all risks for any damages or losses arising from any use of this information, except to the extent such damages or losses arising from any use of this information,

I, KENT W. BLAKE, certify that:

- 1. I have reviewed this annual report on Form 10-K of Louisville Gas and Electric Company (the "registrant") for the year ended December 31, 2016;
- 2. Based on my knowledge, this report does not contain any untrue statement of a material fact or omit to state a material fact necessary to make the statements made, in light of the circumstances under which such statements were made, not misleading with respect to the period covered by this report;
- 3. Based on my knowledge, the financial statements, and other financial information included in this report, fairly present in all material respects the financial condition, results of operations and cash flows of the registrant as of, and for, the periods presented in this report;
- 4. The registrant's other certifying officer and I are responsible for establishing and maintaining disclosure controls and procedures (as defined in Exchange Act Rules 13a-15(e) and 15d-15(e)) and internal control over financial reporting (as defined in Exchange Act Rules 13a-15(f) and 15d-15(f)) for the registrant and have:
 - a. Designed such disclosure controls and procedures, or caused such disclosure controls and procedures to be designed under our supervision, to ensure that material information relating to the registrant, including its consolidated subsidiaries, is made known to us by others within those entities, particularly during the period in which this report is being prepared;
 - b. Designed such internal control over financial reporting, or caused such internal control over financial reporting to be designed under our supervision, to provide reasonable assurance regarding the reliability of financial reporting and the preparation of financial statements for external purposes in accordance with generally accepted accounting principles;
 - c. Evaluated the effectiveness of the registrant's disclosure controls and procedures and presented in this report our conclusions about the effectiveness of the disclosure controls and procedures, as of the end of the period covered by this report based on such evaluation; and
 - d. Disclosed in this report any change in the registrant's internal control over financial reporting that occurred during the registrant's most recent fiscal quarter (the registrant's fourth fiscal quarter in the case of an annual report) that has materially affected, or is reasonably likely to materially affect, the registrant's internal control over financial reporting; and

The registrant's other certifying officer and I have disclosed, based on our most recent evaluation of internal control over financial reporting, to the registrant's auditors and the audit committee of the registrant's board of directors (or persons performing the equivalent functions):

- a. All significant deficiencies and material weaknesses in the design or operation of internal control over financial reporting which are reasonably likely to adversely affect the registrant's ability to record, process, summarize and report financial information; and
- b. Any fraud, whether or not material, that involves management or other employees who have a significant role in the registrant's internal control over financial reporting.

Date: February 17, 2017

s/ Kent W. Blake

Kent W. Blake Chief Financial Officer (Principal Financial Officer) Louisville Gas and Electric Company

Source: PPL CORP, 10-K, February 17, 2017

Powered by Morningstar[®] Document ResearchSM

The information contained herein may not be copied, adapted or distributed and is not warranted to be accurate, complete or timely. The user assumes all risks for any damages or losses arising from any use of this information, except to the extent such damages or losses arising from any use of this information,

I, VICTOR A. STAFFIERI, certify that:

- 1. I have reviewed this annual report on Form 10-K of Kentucky Utilities Company (the "registrant") for the year ended December 31, 2016;
- 2. Based on my knowledge, this report does not contain any untrue statement of a material fact or omit to state a material fact necessary to make the statements made, in light of the circumstances under which such statements were made, not misleading with respect to the period covered by this report;
- 3. Based on my knowledge, the financial statements, and other financial information included in this report, fairly present in all material respects the financial condition, results of operations and cash flows of the registrant as of, and for, the periods presented in this report;
- 4. The registrant's other certifying officer and I are responsible for establishing and maintaining disclosure controls and procedures (as defined in Exchange Act Rules 13a-15(e) and 15d-15(e)) and internal control over financial reporting (as defined in Exchange Act Rules 13a-15(f) and 15d-15(f)) for the registrant and have:
 - a. Designed such disclosure controls and procedures, or caused such disclosure controls and procedures to be designed under our supervision, to ensure that material information relating to the registrant, including its consolidated subsidiaries, is made known to us by others within those entities, particularly during the period in which this report is being prepared;
 - b. Designed such internal control over financial reporting, or caused such internal control over financial reporting to be designed under our supervision, to provide reasonable assurance regarding the reliability of financial reporting and the preparation of financial statements for external purposes in accordance with generally accepted accounting principles;
 - c. Evaluated the effectiveness of the registrant's disclosure controls and procedures and presented in this report our conclusions about the effectiveness of the disclosure controls and procedures, as of the end of the period covered by this report based on such evaluation; and
 - d. Disclosed in this report any change in the registrant's internal control over financial reporting that occurred during the registrant's most recent fiscal quarter (the registrant's fourth fiscal quarter in the case of an annual report) that has materially affected, or is reasonably likely to materially affect, the registrant's internal control over financial reporting; and

The registrant's other certifying officer and I have disclosed, based on our most recent evaluation of internal control over financial reporting, to the registrant's auditors and the audit committee of the registrant's board of directors (or persons performing the equivalent functions):

- a. All significant deficiencies and material weaknesses in the design or operation of internal control over financial reporting which are reasonably likely to adversely affect the registrant's ability to record, process, summarize and report financial information; and
- b. Any fraud, whether or not material, that involves management or other employees who have a significant role in the registrant's internal control over financial reporting.

Date: February 17, 2017

/s/ Victor A. Staffieri

Victor A. Staffieri Chairman of the Board and Chief Executive Officer (Principal Executive Officer) Kentucky Utilities Company

I, KENT W. BLAKE, certify that:

- 1. I have reviewed this annual report on Form 10-K of Kentucky Utilities Company (the "registrant") for the year ended December 31, 2016;
- 2. Based on my knowledge, this report does not contain any untrue statement of a material fact or omit to state a material fact necessary to make the statements made, in light of the circumstances under which such statements were made, not misleading with respect to the period covered by this report;
- 3. Based on my knowledge, the financial statements, and other financial information included in this report, fairly present in all material respects the financial condition, results of operations and cash flows of the registrant as of, and for, the periods presented in this report;
- 4. The registrant's other certifying officer and I are responsible for establishing and maintaining disclosure controls and procedures (as defined in Exchange Act Rules 13a-15(e) and 15d-15(e)) and internal control over financial reporting (as defined in Exchange Act Rules 13a-15(f) and 15d-15(f)) for the registrant and have:
 - a. Designed such disclosure controls and procedures, or caused such disclosure controls and procedures to be designed under our supervision, to ensure that material information relating to the registrant, including its consolidated subsidiaries, is made known to us by others within those entities, particularly during the period in which this report is being prepared;
 - b. Designed such internal control over financial reporting, or caused such internal control over financial reporting to be designed under our supervision, to provide reasonable assurance regarding the reliability of financial reporting and the preparation of financial statements for external purposes in accordance with generally accepted accounting principles;
 - c. Evaluated the effectiveness of the registrant's disclosure controls and procedures and presented in this report our conclusions about the effectiveness of the disclosure controls and procedures, as of the end of the period covered by this report based on such evaluation; and
 - d. Disclosed in this report any change in the registrant's internal control over financial reporting that occurred during the registrant's most recent fiscal quarter (the registrant's fourth fiscal quarter in the case of an annual report) that has materially affected, or is reasonably likely to materially affect, the registrant's internal control over financial reporting; and

The registrant's other certifying officer and I have disclosed, based on our most recent evaluation of internal control over financial reporting, to the registrant's auditors and the audit committee of the registrant's board of directors (or persons performing the equivalent functions):

- a. All significant deficiencies and material weaknesses in the design or operation of internal control over financial reporting which are reasonably likely to adversely affect the registrant's ability to record, process, summarize and report financial information; and
- b. Any fraud, whether or not material, that involves management or other employees who have a significant role in the registrant's internal control over financial reporting.

Date: February 17, 2017

/s/ Kent W. Blake Kent W. Blake Chief Financial Officer (Principal Financial Officer) Kentucky Utilities Company

Source: PPL CORP, 10-K, February 17, 2017

Powered by Morningstar[≇] Document ResearchsM

The information contained herein may not be copied, adapted or distributed and is not warranted to be accurate, complete or timely. The user assumes all risks for any damages or losses arising from any use of this information, except to the extent such damages or losses cannot be limited or excluded by andicable law. Pact linancial pofermance is no summaries of future neutrino.

CERTIFICATE PURSUANT TO 18 U.S.C. SECTION 1350 AS ADOPTED PURSUANT TO SECTION 906 OF THE SARBANES-OXLEY ACT OF 2002 FOR PPL CORPORATION'S FORM 10-K FOR THE YEAR ENDED DECEMBER 31, 2016

In connection with the annual report on Form 10-K of PPL Corporation (the "Company") for the year ended December 31, 2016, as filed with the Securities and Exchange Commission on the date hereof (the "Covered Report"), we, William H. Spence, the Principal Executive Officer of the Company, and Vincent Sorgi, the Principal Financial Officer of the Company, pursuant to 18 U.S.C. Section 1350, as adopted pursuant to Section 906 of the Sarbanes-Oxley Act of 2002, hereby certify that:

- The Covered Report fully complies with the requirements of Section 13(a) or 15(d) of the Securities Exchange Act of 1934, as amended; and
- The information contained in the Covered Report fairly presents, in all material respects, the financial condition and results of
 operations of the Company.

Date: February 17, 2017

/s/ William H. Spence

William H. Spence Chairman, President and Chief Executive Officer (Principal Executive Officer) PPL Corporation

/s/ Vincent Sorgi

Vincent Sorgi Senior Vice President and Chief Financial Officer (Principal Financial Officer) PPL Corporation

A signed original of this written statement required by Section 906 has been provided to the Company and will be retained by the Company and furnished to the Securities and Exchange Commission or its staff upon request.

Source: PPL CORP, 10-K, February 17, 2017

Powered by Morningstar[®] Document ResearchSM

The information contained herein may not be copied, adapted or distributed and is not warranted to be accurate, complete or timely. The user assumes all risks for any damages or losses arising from any use of this information, except to the extent such damages or losses cannot be limited or excluded by another blaze. Best linearly and complete or timely.

CERTIFICATE PURSUANT TO 18 U.S.C. SECTION 1350 AS ADOPTED PURSUANT TO SECTION 906 OF THE SARBANES-OXLEY ACT OF 2002 FOR PPL ELECTRIC UTILITIES CORPORATION'S FORM 10-K FOR THE YEAR ENDED DECEMBER 31, 2016

In connection with the annual report on Form 10-K of PPL Electric Utilities Corporation (the "Company") for the year ended December 31, 2016, as filed with the Securities and Exchange Commission on the date hereof (the "Covered Report"), we, Gregory N. Dudkin, the Principal Executive Officer of the Company, and Marlene C. Beers, the Principal Financial Officer and Principal Accounting Officer of the Company, pursuant to 18 U.S.C. Section 1350, as adopted pursuant to Section 906 of the Sarbanes-Oxley Act of 2002, hereby certify that:

- The Covered Report fully complies with the requirements of Section 13(a) or 15(d) of the Securities Exchange Act of 1934, as amended; and
- The information contained in the Covered Report fairly presents, in all material respects, the financial condition and results of
 operations of the Company.

Date: February 17, 2017

/s/ Gregory N. Dudkin

Gregory N. Dudkin President (Principal Executive Officer) PPL Electric Utilities Corporation

/s/ Marlene C. Beers

Marlene C. Beers Controller (Principal Financial Officer) PPL Electric Utilities Corporation

A signed original of this written statement required by Section 906 has been provided to the Company and will be retained by the Company and furnished to the Securities and Exchange Commission or its staff upon request.

Source: PPL CORP, 10-K, February 17, 2017

Powered by Morningstar[®] Document Research[™]

The information contained herein may not be copied, adapted or distributed and is not warranted to be accurate, complete or timely. The user assumes all risks for any damages or losses arising from any use of this information, except to the extent such damages or losses rannot be limited or excluded by another bland by the second to the extent such damages or losses arising from any use of this information,

CERTIFICATE PURSUANT TO 18 U.S.C. SECTION 1350 AS ADOPTED PURSUANT TO SECTION 906 OF THE SARBANES-OXLEY ACT OF 2002 FOR LG&E AND KU ENERGY LLC'S FORM 10-K FOR THE YEAR ENDED DECEMBER 31, 2016

In connection with the annual report on Form 10-K of LG&E and KU Energy LLC (the "Company") for the year ended December 31, 2016, as filed with the Securities and Exchange Commission on the date hereof (the "Covered Report"), we, Victor A. Staffieri, the Principal Executive Officer of the Company, and Kent W. Blake, the Principal Financial Officer of the Company, pursuant to 18 U.S.C. Section 1350, as adopted pursuant to Section 906 of the Sarbanes-Oxley Act of 2002, hereby certify that:

- The Covered Report fully complies with the requirements of Section 13(a) or 15(d) of the Securities Exchange Act of 1934, as amended; and
- The information contained in the Covered Report fairly presents, in all material respects, the financial condition and results of
 operations of the Company.

Date: February 17, 2017

/s/ Victor A. Staffieri

Victor A. Staffieri Chairman of the Board and Chief Executive Officer (Principal Executive Officer) LG&E and KU Energy LLC

/s/ Kent W. Blake

Kent W. Blake Chief Financial Officer (Principal Financial Officer) LG&E and KU Energy LLC

A signed original of this written statement required by Section 906 has been provided to the Company and will be retained by the Company and prnished to the Securities and Exchange Commission or its staff upon request.

Source. PPL CORP, 10-K, February 17, 2017

Powered by Morningstar[®] Document ResearchSM

The information contained herein may not be copied, adapted or distributed and is not warranted to be accurate, complete or timely. The user assumes all risks for any damages or losses arising from any use of this information, except to the extent such damages or losses cannot be limited or excluded by applicable law. Past financial performance is no guarantee of firsting results.

CERTIFICATE PURSUANT TO 18 U.S.C. SECTION 1350 AS ADOPTED PURSUANT TO SECTION 906 OF THE SARBANES-OXLEY ACT OF 2002 FOR LOUISVILLE GAS AND ELECTRIC COMPANY'S FORM 10-K FOR THE YEAR ENDED DECEMBER 31, 2016

In connection with the annual report on Form 10-K of Louisville Gas and Electric Company (the "Company") for the year ended December 31, 2016, as filed with the Securities and Exchange Commission on the date hereof (the "Covered Report"), we, Victor A. Staffieri, the Principal Executive Officer of the Company, and Kent W. Blake, the Principal Financial Officer of the Company, pursuant to 18 U.S.C. Section 1350, as adopted pursuant to Section 906 of the Sarbanes-Oxley Act of 2002, hereby certify that:

- The Covered Report fully complies with the requirements of Section 13(a) or 15(d) of the Securities Exchange Act of 1934, as amended; and
- The information contained in the Covered Report fairly presents, in all material respects, the financial condition and results of
 operations of the Company

Date: February 17, 2017

/s/ Victor A. Staffieri

Victor A. Staffieri Chairman of the Board and Chief Executive Officer (Principal Executive Officer) Louisville Gas and Electric Company

/s/ Kent W. Blake

Kent W. Blake Chief Financial Officer (Principal Financial Officer) Louisville Gas and Electric Company

A signed original of this written statement required by Section 906 has been provided to the Company and will be retained by the Company and furnished to the Securities and Exchange Commission or its staff upon request.

Powered by Morningstar[®] Document Research[™]

The information contained herein may not be copied, adapted or distributed and is not warranted to be accurate, complete or timely. The user assumes all risks for any damages or losses arising from any use of this information, except to the extent such damages or losses cannot be limited or perturbed by annifesblo by Bert linguid and demonstration of the extent such damages or losses arising from any use of this information,

CERTIFICATE PURSUANT TO 18 U.S.C. SECTION 1350 AS ADOPTED PURSUANT TO SECTION 906 OF THE SARBANES-OXLEY ACT OF 2002 FOR KENTUCKY UTILITIES COMPANY'S FORM 10-K FOR THE YEAR ENDED DECEMBER 31, 2016

In connection with the annual report on Form 10-K of Kentucky Utilities Company (the "Company") for the year ended December 31, 2016, as filed with the Securities and Exchange Commission on the date hereof (the "Covered Report"), we, Victor A. Staffieri, the Principal Executive Officer of the Company, and Kent W. Blake, the Principal Financial Officer of the Company, pursuant to 18 U.S.C. Section 1350, as adopted pursuant to Section 906 of the Sarbanes-Oxley Act of 2002, hereby certify that:

- The Covered Report fully complies with the requirements of Section 13(a) or 15(d) of the Securities Exchange Act of 1934, as amended; and
- The information contained in the Covered Report fairly presents, in all material respects, the financial condition and results of operations of the Company.

Date: February 17, 2017

/s/ Victor A. Staffieri

Victor A. Staffieri Chairman of the Board and Chief Executive Officer (Principal Executive Officer) Kentucky Utilities Company

/s/ Kent W. Blake

Kent W. Blake Chief Financial Officer (Principal Financial Officer) Kentucky Utilities Company

A signed original of this written statement required by Section 906 has been provided to the Company and will be retained by the Company and furnished to the Securities and Exchange Commission or its staff upon request.

Powered by Morningstar[®] Document Researchsm

The information contained herein may not be copied, adapted or distributed and is not warranted to be accurate, complete or timely. The user assumes all risks for any damages or losses arising from any use of this information, except to the extent such damages or losses cannot be limited or excluded by anoticable law. Past linguishing and another the second to the extent such damages or losses cannot be limited or excluded by another blaw. Past linguishing and another the second to the extent such damages or losses cannot be limited or excluded by another blaw. Past linguishing and another blaw.

Exhibit 99(a)

PPL CORPORATION AND SUBSIDIARIES LONG-TERM DEBT SCHEDULE

(Unaudited)

(Millions of Dollars)

	Interest Rate	Maturity Date	December 31, 2016
<u>PPL</u>			
<u>U.S.</u>			
PPL Capital Funding			
Senior Unsecured Notes			
69352PAD5	4.200%	06/15/2022	\$ 400
69352PAE3	3.500%	12/01/2022	400
69352PAG8	1.900%	06/01/2018	250
69352PAF0	3.400%	06/01/2023	600
69352PAH6	4.700%	06/01/2043	300
69352PAK9	3.950%	03/15/2024	350
69352PAJ2	5.000%	03/15/2044	400
69352PAL7	3.100%	05/15/2026	650
Total Senior Unsecured Notes			3,350
Junior Subordinated Notes		-	5,000
69352PAC7	6.700%	03/30/2067	480
69352P202	5.900%	04/30/2073	450
Total Junior Subordinated Notes			930
Total PPL Capital Funding Long-term Debt		-	4,280
PL Electric			4,280
Senior Secured Notes/First Mortgage Bonds			2,864
Total PPL Electric Long-term Debt		-	2,864
LKE			2,804
Senior Unsecured Notes			725
First Mortgage Bonds			
Total LKE Long-term Debt '			3,985
Total U.S. Long-term Debt		_	4,710
		-	11,854

Source: PPL CORP, 10-K, February 17, 2017 The information contained herein may not be copied, adapted or distributed and is not warranted to be accurate, complete or timely. The user assumes all risks for any damages or losses arising from any use of this information,

	Interest Rate	Maturity Date	December 31, 2016
<u>.K.</u>			
Senior Unsecured Notes			
USG7208UAA90	5.375%	05/01/2021	500
USG9796VAD58	7.250%	12/15/2017	100
USG9796VAE32	7.375%	12/15/2028	202
XS1315962602	3.625%	11/06/2023	625
XS0627333221	5.250%	01/17/2023	875
XS0568142482	6.250%	12/10/2040	312
XS0568142052	6.000%	05/09/2025	312
XS0627336323	5.750%	04/16/2032	1,000
XS0979476602	3.875%	10/17/2024	500
XS0061222484	9.250%	11/09/2020	188
XS0280014282	4.804%	12/21/2037	281
XS0496999219	5.750%	03/23/2040	250
XS0165510313	5.875%	03/25/2027	312
XS0496975110	5.750%	03/23/2040	250
Total Senior Unsecured Notes		-	5,707
Index-Linked Notes ²			
XS0632038666	2.671%	06/01/2043	199
XS0974143439	1.676%	09/24/2052	139
XS0277685987	1.541%	12/01/2053	174
XS0279320708	1.541%	12/01/2056	199
N/A ³	0.498%	05/31/2026	127
Total Index-Linked Notes		G 17	838
Total U.K. Long-term Debt		-	6,545
Total Long-term Debt Before Adjustments			18,399
Fair market value adjustments			22
Unamortized premium and (discount), net			20
Unamortized debt issuance costs			(115
Total Long-term Debt		-	18,326
Less current portion of Long-term Debt			518
Total Long-term Debt, noncurrent		\$	

Source: PPL CORP, 10-K, February 17, 2017.
Powered by Morningstar[®] Document ResearchSM
The information contained herein may not be copied, adapted or distributed and is not warranted to be accurate, complete or timely. The user assumes all risks for any damages or losses arising from any use of this information,

DI Electric	Interest Rate	Maturity Date	December 31, 2016
PL Electric Senior Secured Notes/First Mortgage Bonds			
524808BU5 ⁴	0.0008/	00/01/2020	<u>^</u>
524808BV3 ⁴	0.900%	09/01/2029	
70869MAC8	0.900%	02/15/2027	10
69351UAG8	4.000%	10/01/2023	9
69351UAP8	5.150%	12/15/2020	10
69351UAQ6	3.000%	09/15/2021	40
69351UAH6	2.500%	09/01/2022	25
69351UAM5	6.450%	08/15/2037	25
69351UAN3	6.250%	05/15/2039	30
69351UAR4	5.200%	07/15/2041	25
69351UAR4	4.750%	07/15/2043	35
69351UAT0	4.125%	06/15/2044	30
	4.150%	10/01/2045	35
Total Senior Secured Notes			2,86
Total Long-term Debt Before Adjustments			2,86
Unamortized discount			(1
Unamortized debt issuance costs			(2
Total Long-term Debt			2,83
Less current portion of Long-term Debt			22
Total Long-term Debt, noncurrent			\$ 2,60
<u>KE</u>			
Senior Unsecured Notes			
50188FAD7	3.750%	11/15/2020	¢
50188FAE5	4.375%	10/01/2021	
Total Senior Unsecured Notes	4.57570	10/01/2021	25
LG&E			72
First Mortgage Bonds			1 (2
KU			1,63
First Mortgage Bonds			2.25
Total Long-term Debt Before Adjustments			2,35
			4,71
Fair market value adjustments			(
Unamortized discount			(1
Unamortized debt issuance costs			(2
Total Long-term Debt			4,66
Less current portion of Long-term Debt			19
Total Long-term Debt, noncurrent ¹			\$ 4,47

Source: PPL CORP, 10-K, February 17, 2017 The information contained herein may not be copied, adapted or distributed and is not warranted to be accurate, complete or timely. The user assumes all risks for any damages or losses arising from any use of this information,

	Interest Rate	Maturity Date	December 31, 2016
<u>G&E</u>			
First Mortgage Bonds			
47302PAA8 ⁵	1.300%	09/01/2027 \$	10
473044BV6 ^{5,7}	0.850%	09/01/2026	23
546676AU1	5.125%	11/15/2040	285
546676AV9	4.650%	11/15/2043	250
546676AW7	3.300%	10/01/2025	300
546676AX5	4.375%	10/01/2045	250
546749AJ1 ⁴	1.650%	10/01/2033	128
546749AK8 ⁴	2.200%	02/01/2035	40
546749AL6 ⁴	1.350%	11/01/2027	35
546751AE8 ⁴	1.150%	06/01/2033	31
546751AG3 ⁴	1.600%	06/01/2033	35
896221AA6	4.600%	06/01/2033	60
896224AW2 ⁴	1.350%	11/01/2027	35
896224AX0 ⁴	1.050%	09/01/2026	27
896224AY8 ^{5,7}	0.830%	09/01/2044	125
Total Long-term Debt Before Adjustments		-	1,634
Fair market value adjustments			(1)
Unamortized discount			(4)
Unamortized debt issuance costs			(12)
Total Long-term Debt			1,617
Less current portion of Long-term Debt		-	194
Total Long-term Debt, noncurrent		S	1,423

Source: PPL CORP, 10-K, February 17, 2017.
The information contained herein may not be copied, adapted or distributed and is not warranted to be accurate, complete or timely. The user assumes all risks for any damages or losses arising from any use of this information,

Interest Rate	Maturity Date	December 31, 2016
0.850%	02/01/2032 \$	21
0.850%	02/01/2032	2
1.050%		96
5.750%		18
0.750%		50
0.730%		78
0.710%		54
3.250%		500
		750
		250
3,300%		250
		250
		8
		13
0.850%		2
		9
		2,351
		(9)
		(5)
		2,327
		2,327
	0	2,327
	Rate 0.850% 0.850% 1.050% 5.750% 0.750% 0.730%	Rate Date 0.850% 02/01/2032 \$ 0.850% 02/01/2032 \$ 1.050% 09/01/2042 \$ 5.750% 02/01/2026 \$ 0.750% 10/01/2034 \$ 0.730% 02/01/2032 \$ 0.710% 10/01/2034 \$ 3.250% 11/01/2020 \$ 5.125% 11/01/2040 \$ 4.650% 11/15/2043 \$ 3.300% 10/01/2025 \$ 4.375% 10/01/2045 \$ 0.850% 02/01/2032 \$ 0.740% 05/01/2023 \$

(1)Excludes a \$400 million intercompany note between LKE and an affiliate due 2026.
 (2)Principal amount of the notes are adjusted based on changes in a specified index, as detailed in the terms of the related indentures.

(3)No CUSIP - Facility loan.

(3)No CUSH - Fachily ioan.
(4)Securities are currently in a term rate mode. Securities may be put back to the company on a date prior to the stated maturity date.
(5)Securities have a floating rate of interest that periodically resets. At December 31, 2016 the weighted average rate of the \$158 million of notes at LG&E was 0.86%.
(6)Securities have a floating rate of interest that periodically resets. At December 31, 2016 the weighted average rate of the \$228 million of notes at KU was 0.75%.
(7)Securities may be put back to the company on a date prior to the stated maturity date.

The information contained herein may not be copied, adapted or distributed and is not warranted to be accurate, complete or timely. The user assumes all risks for any damages or losses arising from any use of this information.