DORSEY, GRAY, NORMENT & HOPGOOD

ATTORNEYS-AT-LAW

318 SECOND STREET

JOHN DORSEY (1920-1986) STEPHEN D. GRAY WILLIAM B. NORMENT, JR. J. CHRISTOPHER HOPGOOD S. MADISON GRAY DAVIS L. HUNTER HENDERSON, KENTUCKY 42420

TELEPHONE (270) 826-3965 TELEFAX (270) 826-6672 www.dkgnlaw.com

January 23, 2020



FEB 0 7 2020

PUBLIC SERVICE COMMISSION

Mr. Kent Chandler Executive Director Public Service Commission of Kentucky Post Office Box 615 211 Sower Boulevard Frankfort, Kentucky 40602

Re:

Henderson County Water District

2020 Purchased Water filing

No. 2020-00035

Dear Mr. Chandler:

Enclosed for filing is the Purchased Water Adjustment filing for the Henderson County Water District including Form 1, the audit report, the Board's Resolution, the calculations for the adjustment and a proposed tariff.

Your assistance in this matter is appreciated.

Very truly yours,

DORSEY, GRAY, NORMENT & HOPGOOD

By

J. Christopher Hopgood

JCH/cds Encls.

Purchased Water Adjustment Form 1 July 2014

PURCHASED WATER ADJUSTMENT FOR
WATER DISTRICTS AND WATER ASSOCIATIONS
(807 KAR 5:068)

R	EC	E		E	
---	----	---	--	---	--

20

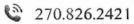
ICE N

	(807 K A				
	(007 127	R 5:068)			FEB 0 7
					PUBLIC SE
	Henderson (County V	Vater	District	COMMISS
Name of Utility	A STATE OF THE STA	_			
	1/22/2020				
Date					
	655 South I	Main, P.	.O. B	30x 655	
Address					
	Henderson	KY, 4243	19		
City, State, Zip					
	(270)826-9	802			
Celephone Number					
	pconrad@he	nderson	count	.y.ky.gov	
Email Address					
	2.00				
.a. Name of all wholesale				_	
he event the water purchased					ate schedule, the
ntire rate schedule must be s			ts if ne		
Supplier(s)		Rate			ed Rate
	1 6 7 7 6 7 6		- 1	\$3.0029	
	\$3.1509		1	73.0023	
Henderson Water Utility, North					
Jtility, North Henderson Water	\$2.5039			\$2.6818	
Jtility, North					
tility, North Menderson Water					
tility, North Menderson Water			uar.		
tility, North Tenderson Water Ttility, South	\$2.5039	ad unto also		\$2.6818	
tility, North enderson Water tility, South b. A copy of the supplier's r	\$2.5039	ed rate sho	wing t	\$2.6818	e of the increase
Itility, North Menderson Water Stility, South b. A copy of the supplier's n	\$2.5039	ed rate sho	wing t	\$2.6818	e of the increase
Jtility, North Henderson Water	\$2.5039	ed rate sho	wing t	\$2.6818	e of the increase
Jtility, North Henderson Water Jtility, South b. A copy of the supplier's a stached as Exhibit	\$2.5039			\$2.6818 he effective date	
Jtility, North Jenderson Water Jtility, South b. A copy of the supplier's restartached as Exhibit Twelve-month period upo	\$2.5039 notice of the chang	ased water a		\$2.6818 he effective date	
Itility, North Henderson Water Utility, South Ib. A copy of the supplier's a stached as Exhibit Twelve-month period upononth period must end within	\$2.5039 notice of the chang	ased water a	adjustr	\$2.6818 he effective date ment is based. (
Lility, North Menderson Water Stility, South Lib. A copy of the supplier's restartached as Exhibit Twelve-month period upon month period must end within 1/2019	\$2.5039 notice of the chang	ased water a	adjustr	\$2.6818 he effective date	
Itility, North Henderson Water Utility, South Ib. A copy of the supplier's a stached as Exhibit Twelve-month period upononth period must end within	\$2.5039 notice of the chang on which the purcha	ased water a	adjustr	\$2.6818 he effective date ment is based. (

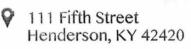
sheet if necessary.

Supplier(s)	Gallons Purchased during 12 month period
Henderson Water Utility, North	432,274,750
Henderson Water Utility, South	32,090,197
TOTAL PURCH	464,364,947 (ASES
4. Total gallons sold for the 12 month period	334,990,394
5. Decreased water cost	\$58,267.82
The decreased water cost is the cost difference between purchases at new rate. The calculation and all supportions of the purchased water costs sufficient to determine attached as Exhibit	porting documents used to determine the
6. Purchased water adjustment factor	\$0.1739
The purchased water adjustment factor is obtained by detotal gallons sold. Note: The purchased water adjustment factor is add minimum usage is 2,000 gallons then the purchased water minimum bill twice.	ed to each thousand gallons sold. If the
7. A schedule listing the current and proposed rates is	attached as Exhibit
8. A copy of the resolution or other document of the ut proposed rates is attached as Exhibit	ility's governing body authorizing the
9. Proposed effective date	March 31,2020
For E Cy	
Signature of Utility	Officer
Superintendent	
Title	









January 8, 2020

Mr. Pete Conrad Henderson County Water District 655 South Main Street P.O. Box 655 Henderson, Kentucky 42419

Dear Mr. Conrad:

In accordance with the contract between the Henderson Water Utility (HWU) and the Henderson County Water District, the costs of providing water services based on our fiscal year June 30, 2019 audit have been calculated by HWU and examined by our auditors, Riney Hancock CPAs PSC for our North and South Water Systems. Enclosed is a copy of each individual calculation and the accountant's report provided by our auditors. The following table summarizes the current versus the new rates:

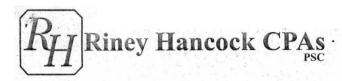
Henderson County Water District					
	Current Rate Per 1,000 Gallons	New Rate Per 1,000 Gallons			
North	\$3.1509	\$3.0029			
South	\$2.5039	\$2.6818			

These revised rates are to go into effect on the first billing after March 31, 2020. We appreciate the opportunity to serve the Henderson County Water District. If you have questions concerning this letter please contact me.

Sincerely,

Todd Bowley

Chief Financial Officer



INDEPENDENT ACCOUNTANT'S REPORT

Water and Sewer Commission of the City of Henderson Henderson Water Utility

We have examined the accompanying Henderson County Water District Calculation of North Water Cost per Contract (Calculation) of the Henderson Water Utility for the year ended June 30, 2019. Henderson Water Utility's management is responsible for the Calculation in accordance with the Water Contract (Contract) dated June 1, 1989, as amended February 11, 1997. Our responsibility is to express an opinion on the Calculation based on our examination.

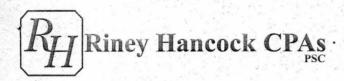
Our examination was conducted in accordance with attestation standards established by the American Institute of Certified Public Accountants. Those standards require that we plan and perform the examination to obtain reasonable assurance about whether the Calculation is in accordance with the Contract, in all material respects. An examination involves performing procedures to obtain evidence about the Calculation. The nature, timing, and extent of the procedures selected depend on our judgment, including an assessment of the risks of material misstatement of the Calculation, whether due to fraud or error. We believe that the evidence we obtained is sufficient and appropriate to provide a reasonable basis for our opinion.

In our opinion, the Henderson County Water District Calculation of North Water Cost per Contract of the Henderson Water Utility for the year ended June 30, 2019, is presented in accordance with the Contract, in all material respects.

Owensboro, Kentucky December 16, 2019 Ring Hamock COK PSC

Henderson County Water District Calculation of North Water Cost per Contract 6/30/2019

Operating expenses	\$	5,479,289
Interest expense		106,519
Total cost		5,585,808
Less: City of Henderson overhead allocation		(217,000)
Net expenses applicable to Henderson County Water District	\$	5,368,808
Calculation of North Water Cost per Contract:		
Expenses per above	\$	5,368,808
Volume in gallons	2,	234,826,585
Rate per 1000 gallons	\$	2.4023
Times contract factor		1.25
Calculated rate per 1,000 gallons	\$	3.0029



INDEPENDENT ACCOUNTANT'S REPORT

Water and Sewer Commission of the City of Henderson Henderson Water Utility

We have examined the accompanying Henderson County Water District Calculation of South Water Cost per Contract (Calculation) of the Henderson Water Utility for the year ended June 30, 2019. Henderson Water Utility's management is responsible for the Calculation in accordance with the Water Contract (Contract) dated June 1, 1989, as amended February 11, 1997. Our responsibility is to express an opinion on the Calculation based on our examination.

Our examination was conducted in accordance with attestation standards established by the American Institute of Certified Public Accountants. Those standards require that we plan and perform the examination to obtain reasonable assurance about whether the Calculation is in accordance with the Contract, in all material respects. An examination involves performing procedures to obtain evidence about the Calculation. The nature, timing, and extent of the procedures selected depend on our judgment, including an assessment of the risks of material misstatement of the Calculation, whether due to fraud or error. We believe that the evidence we obtained is sufficient and appropriate to provide a reasonable basis for our opinion.

In our opinion, the Henderson County Water District Calculation of South Water Cost per Contract of the Henderson Water Utility for the year ended June 30, 2019, is presented in accordance with the Contract, in all material respects.

Owensboro, Kentucky December 16, 2019 Ring Hanot OPH PSC

Henderson County Water District Calculation of South Water Cost per Contract 6/30/2019

Operating expenses	\$ 2,0	05,557
Interest expense		49,207
Total cost	2,0	54,764
Less: City of Henderson overhead allocation		62,000)
Net expenses applicable to HCWD	\$ 1,9	92,764
Calculation of South Water Cost per Contract:		
Expenses per above Volume in gallons		92,764 34,708
Rate per 1000 gallons Times contract factor	\$	2.1454
Calculated rate per 1,000 gallons	\$	2.6818

NOTICE

Notice is hereby given that Henderson County Water District ("District") received approval from the Public Service Commission ("PSC") to adjust its rates pursuant to a decreased wholesale rate from its water supplier, Henderson Water Utility. The new rates shown below will be effective for service rendered after March 31, 2020.

Monthly Rates		Prior Rate	New Rates	\$ Decrease	% Decrease
5/8-Inch x 3/4 -Inch M	<u>eter</u>				
First 2,000 gallons	(minimum bill)	\$20.26	\$19.92	\$0.34	1.68%
Next 8,000 gallons	(per 1,000 gallons)	7.44	7.27	0.17	2.28%
Next 20,000 gallons	(per 1,000 gallons)	6.91	6.74	0.17	2.46%
Over 30,000 gallons	(per 1,000 gallons)	6.38	6.21	0.17	2.66%
1-Inch Meter					
First 5,000 gallons	(minimum bill)	\$42.58	\$41.73	\$0.85	2.00%
Next 5,000 gallons	(per 1,000 gallons)	7.44	7.27	0.17	2.28%
Next 20,000 gallons	(per 1,000 gallons)	6.91	6.74	0.17	2.46%
Over 30,000 gallons	(per 1,000 gallons)	6.38	6.21	0.17	2.66%
O Joseph Madain					
2-Inch Meter First 16,000 gallons	(minimum bill)	\$121.24	\$118.52	\$2.72	2.24%
Next 14,000 gallons	(per 1,000 gallons)	6.91	6.74	0.17	2.24%
Over 30,000 gallons	(per 1,000 gallons)	6.38	6.21	0.17	
Over 30,000 galloris	(per 1,000 gailoris)	0.36	0.21	0.17	2.66%
3-Inch Meter					
First 30,000 gallons	(minimum bill)	\$217.98	\$212.88	\$5.10	2.70%
Over 30,000 gallons	(per 1,000 gallons)	6.38	6.21	0.17	2.66%
A broke Materia					
4-Inch Meter First 50,000 gallons	(minimum bill)	\$345.58	\$337.08	¢0 50	0.460/
Over 50,000 gallons	(per 1,000 gallons)	6.38	φ337.06 6.21	\$8.50	2.46%
Over 50,000 galloris	(per 1,000 galloris)	0.30	0.21	0.17	2.66%
6-Inch Meter					
First 100,000 gallons	(minimum bill)	\$664.58	\$647.58	\$17.00	2.56%
Over100,000 gallons	(per 1,000 gallons)	6.38	6.21	0.17	2.66%
Vol. Fire Dept. (Metere	ed Services/Flat Rate)	\$20.26	\$19.92	\$0.34	1.68%

The monthly bill for an average customer using 4,000 gallons of water each month will decrease \$0.68 (or 1.9%) from \$35.14 to \$34.46.

A person may examine this application at the district's office located at 655 South Main Street in Henderson; telephone (270)826-9802.

A person may also examine this application at the PSC located at 211 Sower Boulevard, Frankfort, Kentucky, Monday through Friday, 8:00 a.m. to 4:30 p.m. or on the PSC website at http://psc.ky.gov; telephone (502) 564-3940.

HCWD 2020 Pass-Thru calculation

HWU-North

	Purchased Water	Cost		Total
Current Rate	432,274.750		3.1509	1,362,054.50978
Proposed Rate	432,274.750		3.0029	1,298,077.84678
3350	7	Difference		-63,976.66300
	HWU-South			
	Purchased Water	Cost		Total
Current Rate	32,090.197		2.5039	80,350.64427
Proposed Rate	32,090.197		2.6818	86,059.49031
		Difference		5,708.84605
	HWU-North			-63,976.66300
	HWU-South			5,708.84605
	Total Difference			-58,267.81695
	Cost Divded by		-58,267.81695	
	Water Sold		334,990.394	
Purchased water	adjustment factor		-0.17393877	

Resolution

The Henderson County Water District met at its regular monthly business
meeting on Wednesday January 22, 2020 at the office of the Henderson County Water
District and upon motion of Commissioner Brien PritcheTT seconded by
Commissioner Kenny Rideost, the following resolution was enacted:

Whereas, the Henderson County Water District received notice from the Henderson Water Utility of the decreased wholesale cost of water beginning with the first bill after March 31, 2020: and

Whereas, the Henderson County Water District's auditor has approved the Henderson Water Utility's methodology for determining the cost;

Now, therefore, upon unanimous vote after motion and second as set forth above, the Board of Commissioners resolve as follows:

- 1. The purchased water decrease is accepted and the decrease is to be implemented upon approval by the Kentucky Public Service Commission.
- 2. The Henderson County Water District herby authorizes the Superintendent and counsel to file the necessary purchased water application with the Kentucky Public Service Commission

This the 22nd day of January, 2020.

Chairman, Henderson County Water District

Attest:

Secretary

	FOR <u>Henderson & Webster Counties</u>		
	PSC KY NO		
	SHEET NO. 3		
Henderson County Water District	CANCELLING PSC KY NO		
(NAME OF UTILITY)	SHEET NO. 3		
Volunteer Fire Department (Metered Services)	\$19.92 per month		
The monthly charge for water usage of the respective mi set out above shall be computed in increments of 10 gallering the state of 10 gallering the 10 galle	ons. Accordingly,		
a customer having a 5/8 inch meter who consumes at lea water and not more than 2,019 gallons of water in any m			
amount of \$19.99 for the month (\$19.92 plus \$0.07). A	customer having a		
5/8 inch meter who consumes at least 2,020 and not mor of water in any month shall pay the amount of \$20.06 for			
(\$19.92 plus \$0.14).			
THE BASE RATE FOR PURCHASED WATER SHAL	L BE:		
Supplier	Rate		
Henderson Water Utilities (North) PWSID #0510188	\$3.0029 per 1,000 Gallons		
Henderson Water Utilities (South) PWSID #0510510	\$2.6818 per 1,000 Gallons		
	1		
DATE OF			
DATE EFFECTIVE March 31, 2020 MONTH / DATE / YEAR			
ISSUED BY			
SIGNATURE OF OFFICER TITLE Superintendent			
BY AUTHORITY OF ORDER OF THE PUBLIC SERVICE COMMISSI	ION		
IN CASE NO. 2020- DATED 2020	IUN		