RECEIVED

APR 1 2 2019


PUBLIC SERVICE COMMISSION

COMMONWEALTH OF KENTUCKY BEFORE THE PUBLIC SERVICE COMMISSION

In the Matter of:

DEMAND-SIDE MANAGEMENT)	
FILING OF FIFTEEN OF EAST)	
KENTUCKY POWER)	CASE NO.
COOPERATIVE, INC.'S)	2019-00060
COOPERATIVES)	

SALT RIVER ELECTRIC COOPERATIVE CORPORATION'S RESPONSE TO COMMISSION STAFF'S INITIAL REQUEST FOR INFORMATION DATED MARCH 28, 2019



COMMONWEALTH OF KENTUCKY

BEFORE THE PUBLIC SERVICE COMMISSION

In the Matter of:
DEMAND-SIDE MANAGEMENT FILING OF FIFTEEN OF) EAST KENTUCKY POWER COOPERATIVE, INC.'S) COOPERATIVES) CASE NO. 2019 - 00060
AFFIDAVIT OF PREPARER
STATE OF KENTUCKY)) COUNTY OF NELSON)
Tim Sharp, President and CEO of Salt River Electric Cooperative Corporation, states that he has supervised the preparation of the response of Salt River Electric to the Public Service commission Staff's Initial Request for Information in the Appendix dated March 28, 2019, in the above-referenced case, and that the matters and things set forth therein are true and accurate to the best of his knowledge, information and belief, formed after reasonable inquiry.
Witness my hand this 11 th day of April, 2019.
Tim Sharp
Subscribed and sworn before me this 11 th day of April, 2019.
Taxie (Hedge pet 1)
My Commission Expires: 3/21/3023 Identification No.: 6/8465

COMMONWEALTH OF KENTUCKY

BEFORE THE PUBLIC SERVICE COMMISSION

In the Matter of:

DEMAND-SIDE MANAGEMENT FILING OF FIFTEEN OF)	CASE NO.
EAST KENTUCKY POWER COOPERATIVE, INC.'S)	2019 - 00060
COOPERATIVES)	2019 - 00000

SALT RIVER ELECTRIC COOPERATIVE CORPORATION'S RESPONSE TO COMMISSION STAFF'S INITIAL REQUEST FOR INFORMATION TO FIFTEEN OF EAST KENTUCKY POWER COOPERATIVE, INC.'S COOPERATIVES

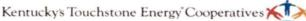
1. For Salt River Electric Cooperative Corporation (SRECC), provide the number of participants in each Demand-Side Management (DSM) program offered by year in each of the past five years.

RESPONSE:

Responsible Party: Tim Sharp

The number of participants for the years 2014, 2015, 2016, 2017 and 2018 are shown in the tables that follow along with other pertinent information for each program. Note that the amounts listed in the column labeled as "Total Cost" represents the cost of SRECC's DSM programs that was reimbursed by EKPC except for advertising costs. Reimbursed advertising costs are not included in the tables that follow.

Salt River Electric January 01, 2014 to **December 31, 2014**





Measure	# Customers	Rebates + Co-op Admin	Lost Revenue Amount	Total Cost
Commercial	7	\$7,259	\$10,906	\$18,165
C&I Lighting Upgrade	7	\$7,259	\$10,906	\$18,165
Residential	8,299	\$74,892	\$42,843	\$117,735
Button Up - Level I	51	\$20,500	\$5,560	\$26,060
CFL	7,680	\$6,912	\$0	\$6,912
Heat Pump Retrofit	48	\$41,780	\$34,723	\$76,503
TSE Home (Performance)	2	\$1,900	\$760	\$2,660
TSE Home (Prescriptive)	4	\$3,800	\$1,800	\$5,600
Direct Load Control	514			
Total	8,306	\$82,151	\$53,749	\$135,900

Note: Direct Load Control participants are new participants in the year.



Salt River Electric January 01, 2015 to December 31, 2015

sure	# Customers	Rebate + Co-op Admin	Lost Revenue Amount	Total Cost
Commercial	12	\$31,965	\$48,022	\$79,98
C&I Lighting Upgrade	12	\$31,965	\$48,022	\$79,98
Residential	9,376	\$171,050	\$125,330	\$296,38
Appliance Recycling Freezer	33	\$3,808	\$2,430	\$6,23
Appliance Recycling Refrigerator	132	\$18,167	\$13,050	\$31,21
Button Up - Level I	47	\$17,918	\$8,856	\$26,77
CFL	7,680	\$6,912	\$0	\$6,91
Energy Audit - Audit Estimator	14	\$0	\$0	\$
Energy Audit - Billing Insights Audit	45	\$0	\$0	\$
Energy Audit - Energy Insights Audit	6	\$0	\$0	\$
ENERGY STAR Air Source Heat Pump	51	\$15,600	\$18,895	\$34,49
ENERGY STAR Central Air Conditioner	10	\$3,000	\$1,000	\$4,00
ENERGY STAR Clothes Washer	161	\$12,075	\$8,405	\$20,48
ENERGY STAR Dishwasher	191	\$9,550	\$2,565	\$12,1
ENERGY STAR Freezer	26	\$1,300	\$340	\$1,64
ENERGY STAR Heat Pump Water Heater ENERGY STAR Refrigerator	8	\$2,400	\$2,310	\$4,71
Heat Pump Retrofit	264	\$26,400	\$5,050	\$31,45
LED-Promotional	50	\$47,270	\$59,279	\$106,54
	116	\$0	\$0	5
TSE Home (Performance)	1	\$950	\$450	\$1,40
TSE Home (Prescriptive)	6	\$5,700	\$2,700	\$8,40
Direct Load Control	535			
	9,388	\$203,014	\$173,352	\$376,30

Notes: Direct Load Control participants are new participants in the year.

Appliance Recycling Rebate + Co-op Admin includes 3rd party admin costs paid by EKPC.




Salt River Electric January 01, 2016 to December 31, 2016

Measure		# Customers	RUS Amount (Incentives + Admin)	Lost Revenue Amount	Total Transfer Payment
Co	mmercial	12	\$38,704	\$56,753	\$95,458
	C&I Lighting Upgrade	12	\$38,704	\$56,753	\$95,458
Re	sidential	9,668	\$287,915	\$177,952	\$465,867
	Appliance Recycling Freezer	55	\$7,105	\$4,860	\$11,965
	Appliance Recycling Refrigerator	202	\$27,035	\$18,720	\$45,755
	Button Up - Level I	42	\$14,990	\$7,148	\$22,138
	CFL	7,000	\$6,300	\$0	\$6,300
	Energy Audit - Billing Insights Audit	38	\$0	\$0	\$0
	Energy Audit - Energy Insights Audit	37	\$0	\$0	\$0
	ENERGY STAR Air Source Heat Pump	98	\$31,500	\$37,510	\$69,010
	ENERGY STAR Central Air Conditioner	27	\$8,100	\$2,700	\$10,800
	ENERGY STAR Clothes Washer	499	\$37,125	\$26,380	\$63,505
	ENERGY STAR Dishwasher	555	\$27,700	\$6,765	\$34,465
	ENERGY STAR Freezer	87	\$4,300	\$820	\$5,120
	ENERGY STAR Heat Pump Water Heater	30	\$7,200	\$8,085	\$15,285
	ENERGY STAR Refrigerator	600	\$59,100	\$11,545	\$70,645
	Heat Pump Retrofit	39	\$37,510	\$43,969	\$81,479
	LED-Promotional	61	\$0	\$0	\$0
	TSE Home (Performance)	6	\$5,700	\$2,700	\$8,400
	TSE Home (Prescriptive)	15	\$14,250	\$6,750	\$21,000
	Direct Load Control	277			
otal		9,680	\$326,619	\$234,705	\$561,324

Notes: Direct Load Control participants are new participants in the year.

Appliance Recycling Rebate + Co-op Admin includes 3rd party admin costs paid by EKPC.




Salt River Electric January 01, 2017 to December 31, 2017

asure	# Customers	Rebates + Co-op Admin	Lost Revenue Amount	Total Cost
Commercial	29	\$98,236	\$147,458	\$245,695
C&I Lighting Upgrade	29	\$98,236	\$147,458	\$245,695
Residential	9,000	\$307,404	\$209,813	\$517,218
Appliance Recycling Freezer	55	\$6,803	\$4,320	\$11,123
Appliance Recycling Refrigerator	212	\$43,822	\$30,150	\$73,972
Button Up - Level I	48	\$14,789	\$6,997	\$21,787
CFL	6,500	\$5,850	\$0	\$5,850
Energy Audit - Billing Insights Audit	44	\$0	\$0	\$0
Energy Audit - Energy Insights Audit	5	\$0	\$0	\$0
ENERGY STAR Air Source Heat Pump	159	\$47,700	\$58,500	\$106,200
ENERGY STAR Central Air Conditioner	42	\$11,400	\$3,600	\$15,000
ENERGY STAR Clothes Washer	511	\$34,950	\$21,365	\$56,315
ENERGY STAR Dishwasher	542	\$26,500	\$4,000	\$30,500
ENERGY STAR Freezer	80	\$3,650	\$965	\$4,619
ENERGY STAR Heat Pump Water Heater	30	\$4,800	\$3,865	\$8,665
ENERGY STAR Refrigerator	609	\$56,200	\$17,380	\$73,580
Heat Pump Retrofit	51	\$48,090	\$57,321	\$105,411
LED-Promotional	62	\$0	\$0	\$0
TSE Home (Prescriptive)	3	\$2,850	\$1,350	\$4,200
Direct Load Control	47			
ial	9,029	\$405,641	\$357,271	\$762,912

Notes: Direct Load Control participants are new participants in the year.

Appliance Recycling Rebate + Co-op Admin includes 3rd party admin costs paid by EKPC.



Salt River Electric January 01, 2018 to December 31, 2018

Measure	# Customers	Rebates + Co-op Admin	Lost Revenue Amount	Total Cost
Commercial	13	\$28,234	\$42,389	\$70,623
C&I Lighting Upgrade	13	\$28,234	\$42,389	\$70,623
Residential	10,046	\$269,925	\$184,709	\$454,634
Appliance Recycling Freezer	29	\$4,115	\$2,610	\$6,725
Appliance Recycling Refrigerator	165	\$25,188	\$16,020	\$41,208
Button Up - Level I	52	\$18,783	\$9,017	\$27,800
Energy Audit - Billing Insights Audit	20	\$0	\$0	\$0
ENERGY STAR Air Source Heat Pump	163	\$37,800	\$43,875	\$81,675
ENERGY STAR Central Air Conditioner	44	\$9,000	\$2,800	\$11,800
ENERGY STAR Clothes Washer	409	\$23,850	\$13,025	\$36,875
ENERGY STAR Dishwasher	464	\$21,850	\$4,045	\$25,895
ENERGY STAR Freezer	54	\$2,200	\$445	\$2,645
ENERGY STAR Heat Pump Water Heater	42	\$3,900	\$3,465	\$7,365
ENERGY STAR Refrigerator	508	\$51,400	\$17,610	\$69,010
Heat Pump Retrofit	58	\$57,990	\$68,647	\$126,637
LED	8,000	\$7,200	\$0	\$7,200
LED-Promotional	29	\$0	\$0	\$0
TSE Home (Prescriptive)	7	\$6,650	\$3,150	\$9,800
Direct Load Control	2	\$0	\$0	\$0
otal	10,059	\$298,159	\$227,098	\$525,2

Notes: Direct Load Control participants are new participants in the year.

Appliance Recycling Rebate + Co-op Admin includes 3rd party admin costs paid by EKPC.

2. For SRECC, provide the total cost for each DSM program by year for the past five years and indicate the amount of the total cost that was reimbursed by East Kentucky Power Cooperative, Inc. (EKPC) and the amount not reimbursed by EKPC.

RESPONSE:

Responsible Party: Tim Sharp

Salt River Electric January 01, 2014 to December 31, 2014




Measure	Reimbursed "Total Cost"	Unreimbursed Advertising	Unreimbursed Bulbs	Total
Commercial	\$18,165			\$18,165
C&I Lighting Upgrade	\$18,165			\$18,165
Residential	\$117,735			\$128,262
Button Up - Level I	\$26,060			\$26,060
CFL	\$6,912		\$10,527	\$17,439
Heat Pump Retrofit	\$76,503			\$76,503
TSE Home (Performance)	\$2,660			\$2,660
TSE Home (Prescriptive)	\$5,600			\$5,600
Direct Load Control				
Total	\$135,900	\$0	\$10,527	\$146,427
Advertising	\$20,207	\$5,052		\$25,258
DSM Programs	\$20,207	\$5,052		\$25,258
Total	\$156,106	\$5,052	\$10,527	\$171,685



Salt River Electric January 01, 2015 to December 31, 2015

Measure	Reimbursed "Total Cost"	Unreimbursed Advertising	Unreimbursed Bulbs	Total
Commercial	\$79,986			\$79,986
C&I Lighting Upgrade	\$79,986			\$79,986
Residential	\$296,380			\$296,380
Appliance Recycling Freezer	\$6,238			\$6,238
Appliance Recycling Refrigerator	\$31,217			\$31,217
Button Up - Level I	\$26,774			\$26,774
CFL	\$6,912		\$5,760	\$12,672
Energy Audit - Audit Estimator	\$0			\$0
Energy Audit - Billing Insights Audit	\$0			\$0
Energy Audit - Energy Insights Audit	\$0			\$0
ENERGY STAR Air Source Heat Pump	\$34,495			\$34,495
ENERGY STAR Central Air Conditioner	\$4,000			\$4,000
ENERGY STAR Clothes Washer	\$20,480			\$20,480
ENERGY STAR Dishwasher	\$12,115			\$12,115
ENERGY STAR Freezer	\$1,640			\$1,640
ENERGY STAR Heat Pump Water Heater	\$4,710			\$4,710
ENERGY STAR Refrigerator	\$31,450			\$31,450
Heat Pump Retrofit	\$106,549			\$106,549
LED-Promotional	\$0			\$0
TSE Home (Performance)	\$1,400			\$1,400
TSE Home (Prescriptive)	\$8,400			\$8,400
Direct Load Control				
otal	376,366	\$0	\$5,760	\$382,126
dvertising	\$15,740	\$3,93	5	\$19,675
DSM Programs	\$4,664	\$1,16	6	\$5,830
Appliance Recycling	\$1,313	\$32	8	\$1,641
TSE Home	\$2,199	\$55	0	\$2,749
Billing Insights	\$1,719	\$43	0	\$2,149
Button Up	\$2,727	\$68	2	\$3,409
ES Appliance	\$1,793	\$44	8	\$2,241
Heat Pump Retrofit	\$1,328	\$33	2	\$1,660
Fotal	\$392,109	\$3,93	5 \$5,760	\$401,804

Salt River Electric January 01, 2016 to December 31, 2016




Measure	Reimbursed "Total Cost"	Unreimbursed Advertising	Unreimbursed Bulbs	Total
Commercial	\$95,458			\$95,458
C&I Lighting Upgrade	\$95,458			\$95,458
Residential	\$465,867			\$470,763
Appliance Recycling Freezer	\$11,965			\$11,965
Appliance Recycling Refrigerator	\$45,755			\$45,755
Button Up - Level I	\$22,138			\$22,138
CFL	\$6,300		\$4,896	\$11,19
Energy Audit - Billing Insights Audit	\$0			\$0
Energy Audit - Energy Insights Audit	\$0			\$(
ENERGY STAR Air Source Heat Pump	\$69,010			\$69,01
ENERGY STAR Central Air Conditioner	\$10,800			\$10,80
ENERGY STAR Clothes Washer	\$63,505			\$63,50
ENERGY STAR Dishwasher	\$34,465			\$34,46
ENERGY STAR Freezer	\$5,120			\$5,12
ENERGY STAR Heat Pump Water Heater	\$15,285			\$15,28
ENERGY STAR Refrigerator	\$70,645			\$70,64
Heat Pump Retrofit	\$81,479			\$81,47
LED-Promotional	\$0			\$
TSE Home (Performance)	\$8,400			\$8,40
TSE Home (Prescriptive)	\$21,000			\$21,00
Direct Load Control				
otal	\$561,324		\$4,896	\$566,22
dvertising	\$27,108	\$6,777		\$33,88
Appliance Recycling	\$450	\$113		\$5
TSE Home	\$206	\$52		\$2
Billing Insights	\$2,996	\$749		\$3,7
Button Up	\$3,753	\$938		\$4,6
ES Appliance	\$17,806	\$4,452		\$22,2
Heat Pump Retrofit	\$1,898	\$475	San Caralla	\$2,3
Fotal	\$588,433	\$6,777	\$4.896	\$600,10



Salt River Electric January 01, 2017 to December 31, 2017

Measure	Reimbursed "Total Cost"	Unreimbursed Advertising	Unreimbursed Bulbs	Total
Commercial	\$245,695			\$245,695
C&I Lighting Upgrade	\$245,695			\$245,695
Residential	\$517,218			\$519,363
Appliance Recycling Freezer	\$11,123			\$11,12
Appliance Recycling Refrigerator	\$73,972			\$73,972
Button Up - Level I	\$21,787			\$21,78
CFL	\$5,850		\$2,145	\$7,99
Energy Audit - Billing Insights Audit	\$0			\$
Energy Audit - Energy Insights Audit	\$0			\$
ENERGY STAR Air Source Heat Pump	\$106,200			\$106,20
ENERGY STAR Central Air Conditioner	\$15,000			\$15,00
ENERGY STAR Clothes Washer	\$56,315			\$56,31
ENERGY STAR Dishwasher	\$30,500			\$30,50
ENERGY STAR Freezer	\$4,615			\$4,61
ENERGY STAR Heat Pump Water Heater	\$8,665			\$8,66
ENERGY STAR Refrigerator	\$73,580			\$73,58
Heat Pump Retrofit	\$105,411			\$105,41
LED-Promotional	\$0			\$
TSE Home (Prescriptive)	\$4,200			\$4,20
Direct Load Control				
Total	\$762,912		\$2,145	\$765,05
Advertising	\$16,225	\$4,056		\$20,28
Appliance Recycling	\$1,650	\$413		\$2,06
TSE Home	\$2,911	\$728		\$3,63
Button Up	\$896	\$224		\$1,12
ES Appliance	\$3,268	\$817		\$4,08
DSM Programs	\$7,500	\$1,875		\$9,37
Total	\$779,137	\$4,056	\$2,145	\$785,338



Salt River Electric January 01, 2018 to December 31, 2018

Measure	Reimbursed "Total Cost"	Unreimbursed Advertising	Unreimbursed Bulbs	Total
Commercial	\$70,623			\$70,623
C&I Lighting Upgrade	\$70,623			\$70,623
Residential	\$454,634			\$458,954
Appliance Recycling Freezer	\$6,725			\$6,725
Appliance Recycling Refrigerator	\$41,208			\$41,208
Button Up - Level I	\$27,800			\$27,800
Energy Audit - Billing Insights Audit	\$0			\$0
ENERGY STAR Air Source Heat Pump	\$81,675			\$81,675
ENERGY STAR Central Air Conditioner	\$11,800			\$11,800
ENERGY STAR Clothes Washer	\$36,875			\$36,875
ENERGY STAR Dishwasher	\$25,895			\$25,895
ENERGY STAR Freezer	\$2,645			\$2,645
ENERGY STAR Heat Pump Water Heater	\$7,365			\$7,365
ENERGY STAR Refrigerator	\$69,010			\$69,010
Heat Pump Retrofit	\$126,637			\$126,637
LED	\$7,200		\$4,320	\$11,520
LED-Promotional	\$0			\$0
TSE Home (Prescriptive)	\$9,800			\$9,800
Direct Load Control	\$0			\$0
otal	\$525,257	\$0	\$4,320	\$529,577
Advertising				
Appliance Recycling				
TSE Home				
Button Up				
ES Appliance				
DSM Programs				
Total	\$525,257	\$0	\$4,320	\$529,577

In addition to the DSM programs referred to above, Salt River Electric employs personnel who perform energy audits. Salt River Electric also employs an outside contractor to assist in these energy audits. The chart below reflects the cost of the outside contractor over the previous years. EKPC provides no reimbursement for these costs.

	Year							
_	<u>2014</u>	2015	2016	<u>2017</u>	2018			
Estimated Cost	\$12,847.04	\$7,879.88	\$8,669.08	\$5,542.73	\$10,154.18			

3. Provide the names of the members of EKPC's DSM Steering Committee which represent SRECC, and describe the process used to evaluate the cost effectiveness and need for existing DSM programs offered by SRECC.

RESPONSE:

Responsible Party: Tim Sharp

Alan Coffey (South Kentucky RECC), Barry Drury (Blue Grass Energy), Caralyne Pennington (Farmers RECC), Charlie Pasley (Clark Energy), Chuck Filiatreau (Salt River Electric), Jared Fouth (Shelby Energy), Dan Hitchcock (Inter-County Energy), John May (Licking Valley RECC), Jonie Hazelrigg (Fleming-Mason Energy), Natasha Wiley (Big Sandy RECC), Rich Prewitt (Cumberland Valley), Rick Ryan (Nolin RECC), Sandy Painter (Jackson Energy), Jack Scott Lawless (Owen Electric), Tina Preece (Grayson), Ann Beard (Taylor Co. RECC), Scott Drake (EKPC), Joe Settles (EKPC), Hank Smith (EKPC), Tom Castle (EKPC), Bill Blair (EKPC), Sha Phillips (EKPC), and Josh Littrell (EKPC).

The DSM Steering Committee reviews the DSM Potential Study performed by GDS Associated for each EKPC IRP. That study identifies all potential cost-effective DSM programs. John Farley, DSM consultant, also provides additional insight to DSM program cost-effectiveness evaluations. The DSM Steering Committee, based on their field experience working the membership, helps to identify the need for cost-effective programs. Although no formal process exists to determine need for new DSM programs, participation levels of existing programs are reviewed to assist in determining the need to continue cost-effective programs. Both the DSM Steering Committee and the owner-member CEOs expressed a desire to continue cost-effective residential programs that assist their members having high bills due to energy-inefficient housing.

4. Provide a copy of all marketing materials and brochures currently used to promote each DSM program that SRECC proposes to continue.

RESPONSE:

Responsible Party: Tim Sharp

Salt River Electric uses several methods to promote our DSM programs, such as our website, Facebook, print and radio advertising, and our monthly member newsletter in *Kentucky Living* Magazine. Since the Commission's order in case 2019-00060 dated February 27, 2019, Salt

River Electric pulled all DSM member communication brochures, information on Facebook, print ads, radio ads and ads in *Kentucky Living* magazine. Our website was updated immediately with the revised DSM programs, found on our website under the "Products and Services" tab, under "rebates" (see below). We are currently in the process of creating new DSM advertising material for the revised programs. Once new materials are created, we will continue to promote the programs through the methods mentioned above.



5. For SRECC, provide a list and cost of any DSM programs that SRECC offers that EKPC does not offer, if any.

RESPONSE:

Responsible Party: Tim Sharp

Salt River Electric offers no traditional DSM programs which provide rebates or incentives to participants, other than the programs listed and discussed in Salt River Electric's Response to Commission Staff's Initial Request for Information, Items 1 and 2.

6. For SRECC, provide a list of any DSM programs targeted at low-income customers and provide a description of said programs.

RESPONSE:

Responsible Party: Tim Sharp

Salt River Electric does not participate in any specific programs targeted toward low income customers beyond those programs listed in Salt River Electric's Response to Commission Staff's Initial Request for Information, Items 1 and 2.

*Big Sandy R.E.C.C. Big Sandy R.E.C.C. 504 11th Street Paintsville, KY 41240 *Blue Grass Energy Cooperative Corp. Blue Grass Energy Cooperative Corp. 1201 Lexington Road P. O. Box 990 Nicholasville, KY 40340-0990 *Grayson R.E.C.C. Grayson R.E.C.C. 109 Bagby Park Grayson, KY 41143

*Taylor County R.E.C.C. Taylor County R.E.C.C. 625 West Main Street P. O. Box 100 Campbellsville, KY 42719 *Clark Energy Cooperative, Inc. Clark Energy Cooperative, Inc. 2640 Ironworks Road P. O. Box 748 Winchester, KY 40392-0748 *Salt River Electric Cooperative Corp Salt River Electric Cooperative Corp. 111 West Brashear Avenue P. O. Box 609 Bardstown, KY 40004

*Farmers R.E.C.C. Farmers R.E.C.C. 504 South Broadway P. O. Box 1298 Glasgow, KY 42141-1298 *Cumberland Valley Electric, Inc. Cumberland Valley Electric, Inc. Highway 25E P. O. Box 440 Gray, KY 40734

*Gregory R. Lee Nolin R.E.C.C. 411 Ring Road Elizabethtown, KY 42701-6767 *Inter-County Energy Cooperative Corp Inter-County Energy Cooperative Corporation 1009 Hustonville Road P. O. Box 87 Danville, KY 40423-0087

*Fleming-Mason Energy Cooperative, In Fleming-Mason Energy Cooperative, Inc. 1449 Elizaville Road P. O. Box 328 Flemingsburg, KY 41041 *Licking Valley R.E.C.C. Licking Valley R.E.C.C. P. O. Box 605 271 Main Street West Liberty, KY 41472

*Nolin R.E.C.C. Nolin R.E.C.C. 411 Ring Road Elizabethtown, KY 42701-6767 *Owen Electric Cooperative, Inc. Owen Electric Cooperative, Inc. 8205 Highway 127 North P. O. Box 400 Owenton, KY 40359

*South Kentucky R.E.C.C. South Kentucky R.E.C.C. 925-929 N Main Street P. O. Box 910 Somerset, KY 42502-0910 *Shelby Energy Cooperative, Inc. Shelby Energy Cooperative, Inc. 620 Old Finchville Road Shelbyville, KY 40065