

Ghent Unit 3 PJFF challenges

- Site constraints
- Long ductwork for Unit 3
- Restricted access around the footprint of Unit 3 ESP – tight space
- Difficult crane access for tie in of Unit 3 fabric filter inlet/outlet ductwork




October 6, 2010



Ghent Unit 4 PJFF challenges

- Demolish and relocate underground utilities
 - Electrical manholes
 - Water wells
 - Storm sewer boxes and piping
 - Circulating cooling water piping





Typical PJFF schedule

- 32 to 36 months
 - Engineering & procurement 16 months
 - Erect PJFF foundations 6 months
 - Erect PJFF 12 months
 - Tie-in outage 1 month
 - Start-up 1 month


BLACKS VEATCH

BUILDING A WORLD OF DIFFERENCE®

Typical SCR schedule

- 32 to 36 months
 - Engineering & procurement 16 months
 - Erect SCR foundations 4 months
 - Erect SCR support steel 4 months
 - Erect SCR & ductwork 8 months
 - Tie-in outage 1 month
 - Start-up 1 month

B&V - 26

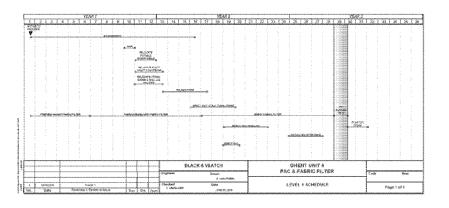


October 6, 2010

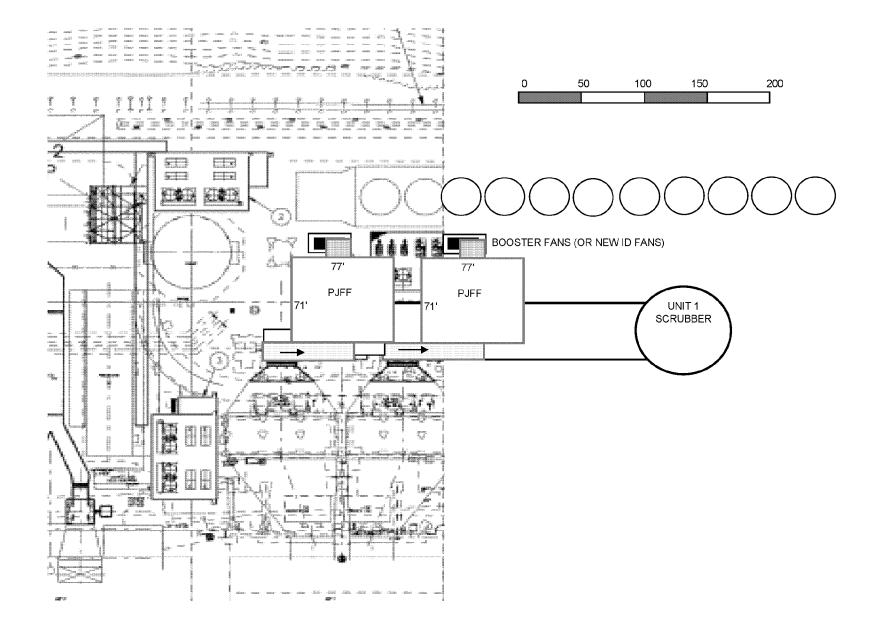


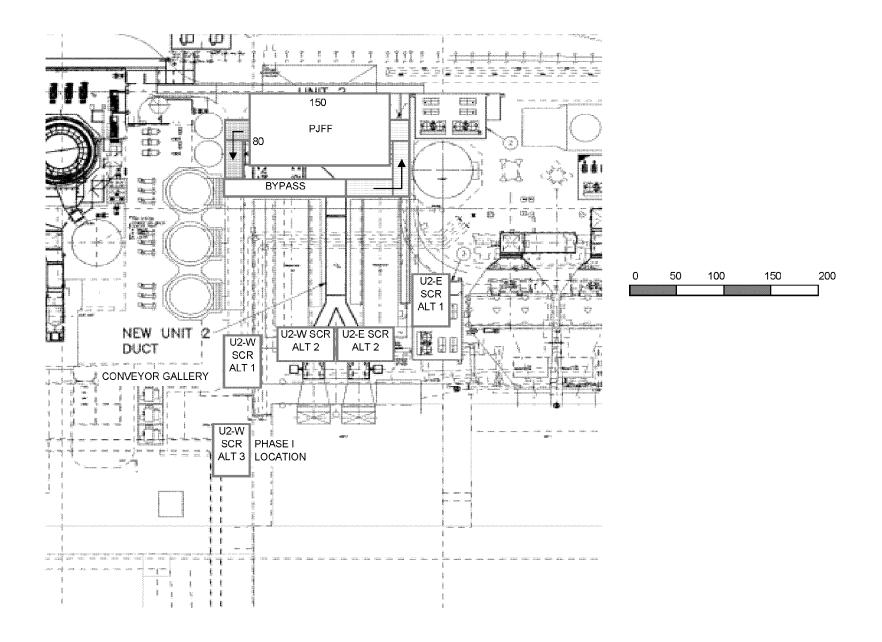
Phase I implementation schedule

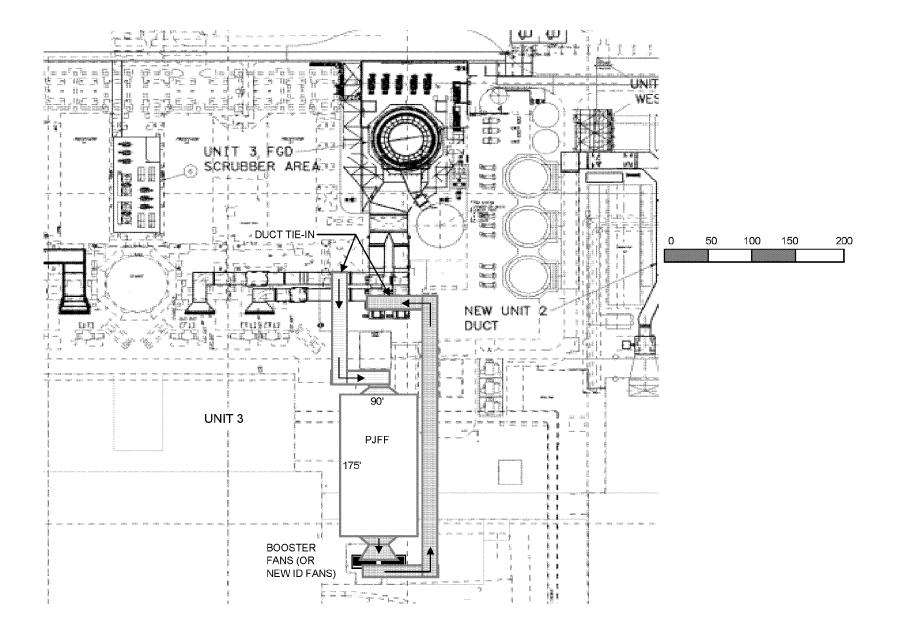
- Ghent Unit 1 PJFF 36 months
- Ghent Unit 2 SCR & PJFF 44 months
- Ghent Unit 3 PJFF 32 months
- Ghent Unit 4 PJFF 32 months

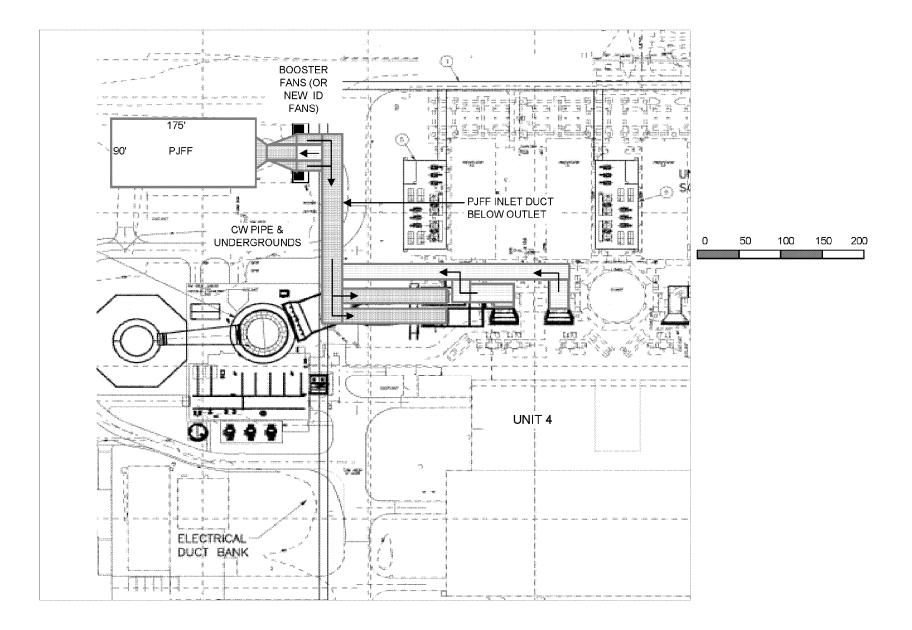


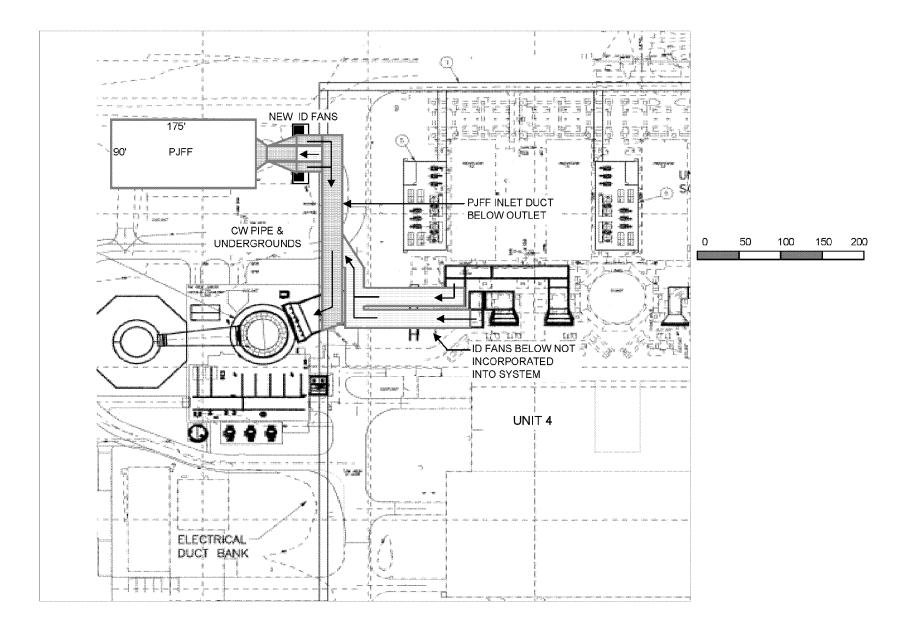
October 6, 2010











From:	Hillman, Timothy M.
То:	Saunders, Eileen
CC:	168908 E.ON-AQC; Jackson, Audrey; Crabtree, Jonathan D.; Mahabaleshwarkar, Anand; Wehrly, M.
	R.; Lausman, Rick L.; Hintz, Monty E.; Goodlet, Roger F.; Betz, Alex; Lucas, Kyle J.; Smith, Dave;
	Mehta, Pratik D.; Greenwell, Sarah
Sent:	11/29/2010 9:42:30 AM
Subject:	168908.28.3000 101129 - Action Item List
Attachments:	168908 LG&E AND KU ACTION ITEM LIST.xls

Eileen,

Attached is the updated action item list for our weekly Monday call.

Regards,

Tim Hillman | Project Manager Power Generation - Environmental Services Black & Veatch - Building a World of Difference™ 11401 Lamar Avenue Overland Park, KS 66211 Phone: (913) 458-7928 Email: hillmantm@bv.com

	Α	В	С	D	E	F	G	Н	J	K	L	М
1	ITEM #	SOURC	CE	DESCRIPTION	FILE NO.	FACILITY	RESPON	ISIBILITY	DATE ADDEI	IG DUE DA	RR DUE D	OMPL DAT
2		DOC/MTNG	DATE				CO.	INITIAL				
3		GENERAL				n	A					
	27	Conf Call 10102	10/25/10	Prepare letter spec for Fabric Filter workshop.	41.0806	n	B&V	AM/RL	10/19/10	TBD		
4		MILL CREEK				Mill Creek	A					
5	35		11/8/10	Incorporate LG&E and KU comments to Mill Creek PDN	22.1000	Mill Creek	B&V	MW/JC	11/08/10	11/16/10	11/29/10	
6	32	Email 41.0803 1	11/5/10	Provide comments and direction on Mill Creek Validation	41.0803	Mill Creek	LG&E/KU	ES	11/08/10	11/16/10	11/29/10	
7	43	Email 14.1000 1	11/16/10	Provide LG&E/KU comments on Mill Creek validation pr	14.1000	Mill Creek	LG&E/KU	ES	11/16/10	11/22/10	11/29/10	<u> </u>
8		GHENT		· · · · · · · · · · · · · · · · · · ·		Ghent	A					
9	40		11/8/10	Incorporate LG&E and KU comments to Ghent PDM an	22 1000	Ghent	B&V	MW/JC	11/15/10	11/30/10	12/06/10	
10		E.W. BROWN				Brown	A					
11						BIOWII						
12	41	Brown KO Mtg N	11/15/10	Review U3 SCR arrgmnts & comment on potential PJFF	14.1000	Brown	B&V	TH/ MH	11/16/10	12/10/10		
13	38	Brown KO Mtg N	11/15/10	Prepare Unit 1 and 2 sketches with and without SCR	14.1000	Brown	B&V	ΤН	11/15/10	01/10/11		
14	42	Email 14.1000 1	11/16/10	Provide LG&E/KU comments on Brown Kick Off Meetin	14.1000	Brown	LG&E/KU	ES	11/16/10	11/22/10	11/29/10	
15	44	Conf Call 10112:	11/22/10	Establish date for Brown Validation meeting.	41.0803	Brown	LG&E/KU	ES	11/22/10	11/29/10		
16	45	Email 22.1000 1	11/24/10	Provide comments on Brown Project Design Memorand	22.1000	Brown	LG&E/KU	ES	11/29/10	12/03/10		
	46											
17	47											
18	48											
19	49											<u> </u>
20	50											
21	51											
22	52											
23												
24	53											

	N	0	Р	Q	R	S	Т
1	STATUS	NOTES					
<u> </u>							
2							
3							
4	Open	Discuss what the spec and workshop would look lil	ke during	the	11/29 conf	erence call	(11/22)
5							
6	In Progress						
7	Open						
8	Open						
9							
10	In Progress						
11							
12	Open	Pending the receipt of the Unit 3 SCR arrangemen	ts from t	he E	srown Into F	request	
13	Open						
14	Open		170 (4				
15	Open	Potentially to be scheduled for the week of January	/ 1/th. (1	1/2)		
16	Open						
17							
18							
19							
20							
21							
22							
23							
24							

	Α	В	С	D	E	F	G	Н	J	K	L	М
25	54											
	55											
26	56											
27												
28	57											
29	58											
30	59											
	60											
31	61											
32												
33	62											
34	63											
35	64											
36	65											
	66											
37	67											
38												
39	68											
40	69											
41	70											
42	71											
43	72											
	73											
44	74											
45												
46	75											
47	76											
48	77											
		I	1		I	1	1			1		

	N	0	Р	Q	R	S	Т
25							
26							
27							
28							
29							
30							
31							
32							
33							
34							
35							
36							
37							
38							
39							
40							
41							
42							
43							
44							
45							
46							
47							
48							

	Α	В	С	D	E	F	G	Н	J	K	L	М
49	78											
	79											
50	80											
51	81											
52												
53	82											
54	83											
	84											
55	85											
56	86											I
57												
58	87											
59	88											
60	89											
	90											
61	91											
62	92											
63												
64	93											
65	94											
66	95											
	96											
67	97											
68	98											
69												
70	99											
71	100											
72	101											
12												

	N	0	Р	Q	R	S	Т
49							
50							
51							
52							
53							
54							
55							
56							
57							
58							
59							
60							
61							
62							
63							
64							
65							
66							
67							
68							
69							
70							
71							
72							

	Α	В	С	D	E	F	G	Н	J	K	L	М
73	102											
1 1	103											
74	104											
75	105											
76	106											
77												
78	107											
79	108											
80	109											
	110											
81	111											
82	112											
83												
84	113											
85	114											
86	115											
	116											
87	117											
88	118											
89	119											
90												
91	120											
92	121											
93	122											
	123											
94	124											
95	125											
96	120											

	N	0	Р	Q	R	S	Т
73							
74							
75							
76							
77							
78							
79							
80							
81							
82							
83							
84							
85							
86							
87							
88							
89							
90							
91							
92							
93							
94							
95							
96							

	Α	В	С	D	E	F	G	Н	J	K	L	М
97	126											
98	127											
	128											
99	129											
100												
101	130											
102	131											
103	132											
104	133											
104	134											
	135											
106	136											
107	137											
108	138											
109												
110	139											
111	140											
112	141											
113	142											
	143											
114 115	144											
	145											
116	146											
117	147											
118												
119	140											
120	149											

	N	0	Р	Q	R	S	Т
97							
98							
99							
100							
101							
102							
103							
104							
105							
106							
107							
108							
109							
110							
111							
112							
113							
114							
115							
116							
117							
118							
119							
120							

	А	В	С	D	E	F	G	Н	J	K	L	М
121	150											
122	151											
	152											
123	153											
124	154											
125	155											
126												
127	156											
128	157											
129	158											
130	159											
	160											
131	161											
132	162											
133	163											
134	164											
135												
136	165											
137	166											
138	167											
139	168											
	169											
140	170											
141	171											
142	172											
143												
144	173											

	N	0	Р	Q	R	S	Т
121							
122							
123							
124							
125							
126							
127							
128							
129							
130							
131							
132							
133							
134							
135							
136							
137							
138							
139							
140							
141							
142							
143							
144							

	Α	В	С	D	E	F	G	Н	J	K	L	М
145	174											
	175											
146	176											
147	177											
148	178											
149	179											
150												
151	180											
152	181											
153	182											
	183											
154	184											
155	185											
156												
157	186											
158	187											
159	188											
160	189											
	190											
161	191											
162	192											
163												
164	193											
165	194											
166	195											
	196											
167	197											
168												

	N	0	Р	Q	R	S	Т
145							
146							
147							
148							
149							
150							
151							
152							
153							
154							
155							
156							
157							
158							
159							
160							
161							
162							
163							
164							
165							
166							
167							
168							

	Α	В	С	D	E	F	G	Н	J	K	L	М
	198											
169												
170	199											
170	200											
171	200											
172												
173												
174												
175												
176												
177												
178												
179												
180												
181 182												
182												
184												
185												
186												
187												
188												
189												
190												
191												
192												
193												
194												
195 196												
196												
198												
199												
200												
201												
202												
202 203 204 205												
204												
205												
206												
207												
208 209												
209												
210												
211												
212												
214												
			1			1	1			1	1	

	N	0	Р	Q	R	S	Т
169							
170							
171							
172 173							
173							
174							
176							
177							
178							
179							
179 180							
181							
182							
183							
184							
185							
186							
187							
188 189							
189							
190							
191							
193							
194							
195							
196							
197							
198							
199 200							
200							
201							
202							
203							
204							
205							
206 207							
207							
208							
209							
210							
212							
212							
213							
<u> </u>						1	

	Α	В	С	D	E	F	G	Н	J	К	L	М
7047												
7048												
7049												
7050												
7051												
7052												
7053												
7054												
7055												
7056												
7057												
7058												
7059												
7060												
7061												
7062												
7063												
7064												
7065	58											

	N	0	Р	Q	R	S	Т
7047							
7048							
7049							
7050							
7051							
7052							
7053							
7054							
7055							
7056							
7057							
7058							
7059							
7060							
7061							
7062							
7063							
7064							
7065							

	Α	В	С	D	E	F	G	н	J	K	L	М	Ν
	ITEM #	SOURC	E	DESCRIPTION	FILE NO.	FACILITY	RESPON	ISIBILITY	ATE ADDE	IG DUE DA	RR DUE D/	OMPL DAT	STATUS
1		DOC/MTNG	DATE			-	co.	INITIAL	-				
2		Beekinne											
3	34		11/8/10	Prepare and issue draft of Project Design Memorandum	22.1000	Brown	B&V	тн	11/08/10	11/25/10		11/24/10	Complete
	36	Brown KO Mta	######	Provide a list of "sacred ground" areas at Brown.	14.1000	Brown	LG&E/KU	FS	11/15/10	11/19/10		11/23/10	Complete
4		J		, i i i i i i i i i i i i i i i i i i i									
5	39	Brown KO Mtg	######	Identify a contact person for data collection	14.1000	Brown	LG&E/KU	ES	11/15/10	11/19/10		11/22/10	Complete
	33		11/8/10	Prepare Data Request for Brown Station.	41.0100	Brown	B&V	тн	11/08/10	11/18/10		11/19/10	Complete
6													
7	37	Brown KO Mtg	######	Provide drawings of the Unit 3 SO3 mitigation project	14.1000	Brown	LG&E/KU	ES	11/15/10	11/19/10		11/11/10	Complete
	25	Email 22.1000	######	Provide LG&E and KU comments on Ghent Project Des	22.1000	Ghent	LG&E/KU	ES	10/21/10	10/28/10		11/08/10	Complete
8													
9	23	Conf Call 1010 [.]	######	Provide draft of Mill Creek Validation Report for LG&E/K	41.0803	Mill Creek	B&V	TH/MW	10/19/10	11/05/10		11/05/10	Complete
\vdash	29		######	Provide Brown Kickoff presentation .	14.1000	Brown	B&V	тн	10/29/10	11/05/10		11/03/10	Complete
10													
11	24	Conf Call 1010 [.]	######	Prepare differences between SCR and SNCR for Brown	14.1000	Brown	B&V	AM/RL	10/19/10	11/09/10		11/03/10	Complete
	28		######	Provide Mill Creek Validation presentation.	41.0803	Mill Creek	B&V	тн	10/29/10	11/05/10		11/03/10	Complete
12				-									
13	31	Email 14.1000	######	Provide comments on Brown Kickoff meeting agenda	14.1000	Brown	LG&E/KU	ES	10/27/10	11/02/10		11/01/10	Complete
	30	Email 14.1000	######	Provide comments on Mill Creek Validation meeting age	14.1000	Mill Creek	LG&E/KU	ES	10/27/10	11/02/10		11/01/10	Complete
14													
15	26		######	Provide sketches of Unit 4 AQC equipment in the thicke	41.0402	Mill Creek	B&V	мн	10/25/10	10/27/10	10/27/10	11/01/10	Complete
	22	Email 14.1000	######	Provide LG&E/KU comments on Ghent Site Visit meeti	14.1000	Ghent	LG&E/KU	ES	10/15/10	10/19/10		10/22/10	Complete
16	11	KO & MO Cite)	0/20/40	Evaluate pros and cons of NID system for November teo	14 1000	n	B&V	AM/RL	00/21/10	Nov. 2010		10/21/10	Complete
17		KO & NC Site V	9/20/10	Evaluate pros and cons of NID system for November ted	14.1000	n	D&V	AWIRL	09/21/10	1000.2010		10/21/10	Complete
	21	Ghent Site Visit	######	Prepare Ghent Information Request.	41.0100	Ghent	B&V	тн	10/11/10	10/15/10		10/18/10	Complete
18	15	KO & MC Site)	0/20/40	Review B&V electrical study conducted in the 1990s	14 1000	Mill Creek	Dev	JB	09/21/10	09/24/10	TBD	10/18/10	Complete
19	15		9/20/10	Review Bay electrical study conducted in the 1990s	14.1000	Will Creek		10	09/21/10	09/24/10		10/16/10	Complete
	18	Email 41.0100	9/29/10		41.0100	n	LG&E/KU	ES	09/30/10	10/06/10		10/18/10	Complete
20	4		0/20/40	Choose the coal fuel design basis for Mill Creek, Ghent, Use B&V file system to set up LG&E/KU document stora	14.1000	n	LG&E/KU	E0	09/21/10	ТВД		10/18/10	Complete
21	4	INC & IVIC SILE V	9/20/10	Use Dav me system to set up LGAE/NO document stor	14.1000	11		23	09/21/10			10/16/10	Complete
	12	KO & MC Site \	9/20/10	Schedule vendors for evaluation of existing scrubbers	14.1000	n	LG&E/KU	ES	09/21/10	TBD		10/18/10	Complete
22	1		0/20/40	Determine location for Mill Creek Task 6 Technology Se	14 1000	Mill Crock		E0	09/21/10	10/15/10		10/12/10	Complete
23	1	IND & IVIC SILE \	/ 3/20/ IU	Determine location for will Creek rask o rechnology Se	14.1000	I will Creek	LGAE/NU	23	09/21/10			10/12/10	Complete
	20	Email 22.1000	10/5/10	Provide comments on the Mill Creek Project Design Me	22.1000	Mill Creek	LG&E/KU	ES	10/11/10	10/12/10		10/12/10	Complete
24													

	0	Р	Q	R	S	Т	U	V	W	Х
	NOTES									
1										
2										
2	PDM issued for In-House Review (11/18)									
3										
	Added to Info Request Priority 1									
4										
5										
6										
–										
7										
8										
9										
10										
	To be included in Brown KO presentation. Also inc	lude fabi	ric fil	ter discussi	on. (10/25)					
11					· /					
	Final sent on 11/5									
12										
13										
13	Confirmed LG&E and KU team is available for the	afternoo	l n on	11/ 9						
14		anternoo		1110						
15										
	Eileen has no comments (10/18). Waiting for com	ments fro	om L	.G&E/KU m	embers.					
16			(4)	2(10)	1					
17	Will send powerpoint presentation in the next coup	le of day	s (1	J/18).						
			Г							
18										
	B&V could not locate study. Added to Data Reque	st. Will i	revie	w when LG	&E/KU prov	ides study.				
19										
	Use future coal. (10/11) Chlorine needs to be corre	ected (10)/18)							
20		4		(4.0)						
21	Audrey is working on it (10/11). It is set up. Eileen	to reviev	v (10	#18).						
<u> _ </u>	To be scheduled week of 10/25. B&V requested to	he inclu	ided	in debriefin	l a w/ each w	i endor				
22		Se more			g .v/ cuoit v					
	MC Technology selection meeting to be held in Lo	uisville o	n 11	/9 with Brov	vn KO mtg o	on 11/10&1	1.			
23					-					
	Eileen's comments provided on 10/12. Sent to Ale	ex for furt	her	comments.						
24										

	Α	В	С	D	Е	F	G	Н	J	K	L	М	Ν
25	13	KO & MC Site \	9/20/10	Provide structural steel study assessments	14.1000	n	LG&E/KU	ES	09/21/10	09/24/10	09/30/10	10/04/10	Complete
26	14	KO & MC Site \	9/20/10	Provide minimum access dimension box	14.1000	n	LG&E/KU	ES	09/21/10	09/24/10	09/30/10	10/04/10	Complete
27	7			Determine personnel assignments for document review		n	LG&E/KU	ES	09/21/10	TBD		10/04/10	Complete
28	19	Re: Email 41.01	9/30/10	B&V to provide schedule/deadlines for Mill Creek inform	41.0100	Mill Creek	B&V	ΤΗ	09/30/10	10/06/10		10/04/10	Complete
29	6	KO & MC Site \	9/20/10	Create IBackup FTP site for large file transfer	14.1000		B&V	KL	09/21/10	09/24/10		09/29/10	Complete
30	10	KO & MC Site \	9/20/10	Prepare data inventory and information request	14.1000	Mill Creek	B&V	MW/JC	09/21/10	09/24/10		09/29/10	Complete
31	5	KO & MC Site \	9/20/10	Provide engineering cost estimate at end of each month	14.1000	n	B&V	ТΗ	09/21/10	09/30/10		09/28/10	Complete
32	2	KO & MC Site \	9/20/10	Determine dates for Ghent kick-off meeting	14.1000	Ghent	LG&E/KU	ES	09/21/10	09/23/10		09/27/10	Complete
33	16	KO & MC Site \	9/20/10	Evaluate the possibility of accelerating the installation of	14.1000	Mill Creek	LG&E/KU	ES &TH	09/21/10	TBD		09/27/10	Complete
34	17	Email 14.1000	9/20/10	Provide LG&E/KU comments on Kick Off Meeting and N	14.1000		LG&E/KU	ES	09/21/10	09/24/10		09/24/10	Complete
35	3	KO & MC Site \	9/20/10	Provide DVD copy of Phase I Report	14.1000		B&V	ТΗ	09/21/10	09/24/10		09/22/10	Complete
36	9	KO & MC Site \	9/20/10	Update PIM with Eileen's Ghent contact information	14.1000		B&V	MW	09/21/10	09/24/10		09/21/10	Complete
37	8	KO & MC Site \	9/20/10	Determine if a Monday, 2 pm EST project conference ca	14.1000		B&V	TH/MW	09/21/10	09/23/10		09/21/10	Complete
38													
39													
40													
41													
42													
43													
44													
45													
46													
47													
48													

	0	Р	Q	R	S	Т	U	V	W	Х
25	CD received 9/27. Units 1, 2, and 4 on CD. Unit 3					9/28.				
26	CD received 9/27. Access Dimension not included				3.					
27	MC - Alex Betz and a couple others at plant. Proce	ss in pla	ce (1	0/4)						
28										
29										
30										
31	Sent 9/28.									
32	Scheduled for October 6&7									
33	B&V email addressed the acceleration of the SCR	install fo	r MC	5 1 & 2 (9/1	7). LG&E/I	KU replied r	io change ir	n direction a	t this time (§	୬/27).
34	Final issued on 9/24									
35	Set received on 9/22									
36										
37	Scheduled									
38										
39										
40										
41										
42										
43										
44										
45										
46										
47										
48										

	Α	В	С	D	E	F	G	Н	J	K	L	М	N
7095													
7096													
7097													
7098													
7099													
7100													
7101													
7102													
7103													
7104													
7105													
7106													
7107													
7108													
7109													
7110													
7111													
7112													
7113	58												

	0	Р	Q	R	S	Т	U	V	W	Х
7095										
7096										
7097										
7098										
7099										
7100										
7101										
7102										
7103										
7104										
7105										
7106										
7107										
7108										
7109										
7110										
7111										
7112										
7113										

	А	В	С	D			
1	LG&E/KU	LG&E and KU					
2	АВ	Alex Betz - Mill Creek					
3	DS	Dave Smith - Ghent					
4	ES	Eileen Saunders					
5	GB	Greg Black					
6	GR	Gary Revlett					
7							
8							
9							
10							
11							
12							
13							
14							
15							
16							
17	<u>BV</u>	Black & Veatch (B&V)					
18	TH	Tim Hillman					
19	KL	Kyle Lucas					
20	AM	Anand Mahabaleshwarker					
21	MK	Mike King					
22	RL	Rick Lausman					
23	MW	M.R. Wehrly					
24	МН	Monty Hintz					
25	JB	Jim Bayless					
26	JC	Jonathan Crabtree					

From:	Saunders, Eileen
То:	Straight, Scott; Kirkland, Mike
CC:	Didelot, Joe; Buckner, Mike; Betz, Alex; 'Hillman, Timothy M.'
Sent:	10/25/2010 2:08:17 PM
Subject:	FW: 168908.41.0803 101021 Mill Creek - Comparison Pros/Cons of NID System vs. CDS
	PowerPoint
Attachments:	CDS vs NIDS.pdf

Scott and Mike,

Enclosed, please find additional information regarding NID Systems as requested.

Thank you,

Eileen

From: Hillman, Timothy M. [mailto:HillmanTM@bv.com]
Sent: Thursday, October 21, 2010 10:28 AM
To: Saunders, Eileen
Cc: Jackson, Audrey; 168908 E.ON-AQC; Wehrly, M. R.; Crabtree, Jonathan D.; Lucas, Kyle J.; Mahabaleshwarkar, Anand
Subject: 168908.41.0803 101021 Mill Creek - Comparison Pros/Cons of NID System vs. CDS PowerPoint

Eileen,

During the Mill Creek kickoff meeting on September 15th, plant personnel requested a general comparison (pros and cons) of the NID system with a standard circulating dry scrubber (CDS). Therefore, in response to action item #11, please find subject attached for your review and consideration. We can also include this in the November 9th validation presentation if you desire.

Best regards,

Tim Hillman | Project Manager Power Generation - Environmental Services Black & Veatch - Building a World of Difference™ 11401 Lamar Avenue Overland Park, KS 66211 Phone: (913) 458-7928 Email: hillmantm@bv.com

BUILDING A WORLD OF DIFFERENCE®



Circulating Dry Scrubber (CDS) vs Novel Innovative Desulfurization (NID) General Comparison

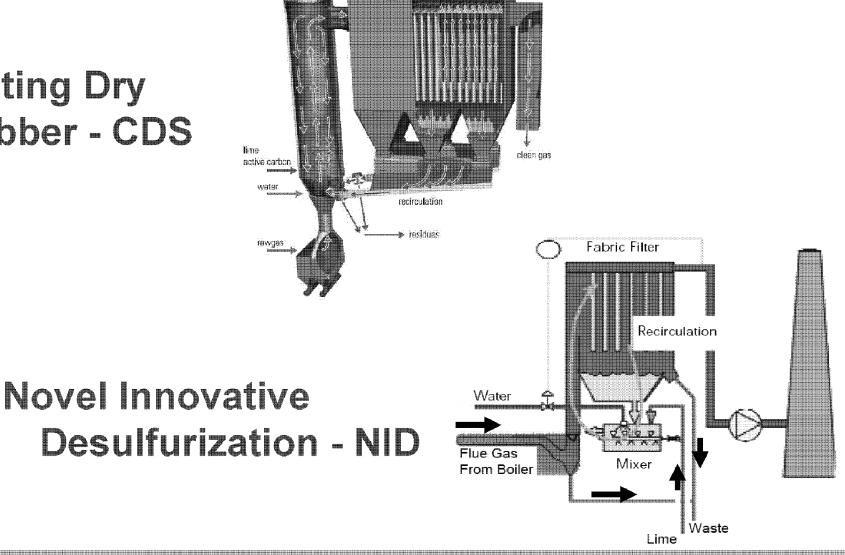
Black & Veatch

October 19, 2010



A Closer look at two dry FGD systems

Circulating Dry Scrubber - CDS

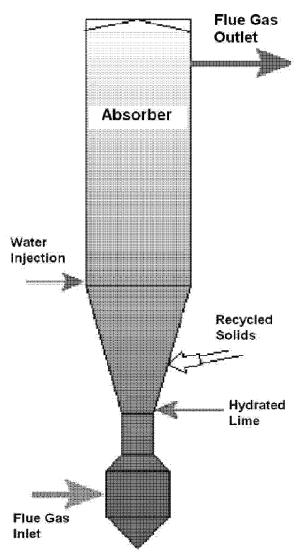


Source: AE&E



Circulating Dry Scrubber (CDS)

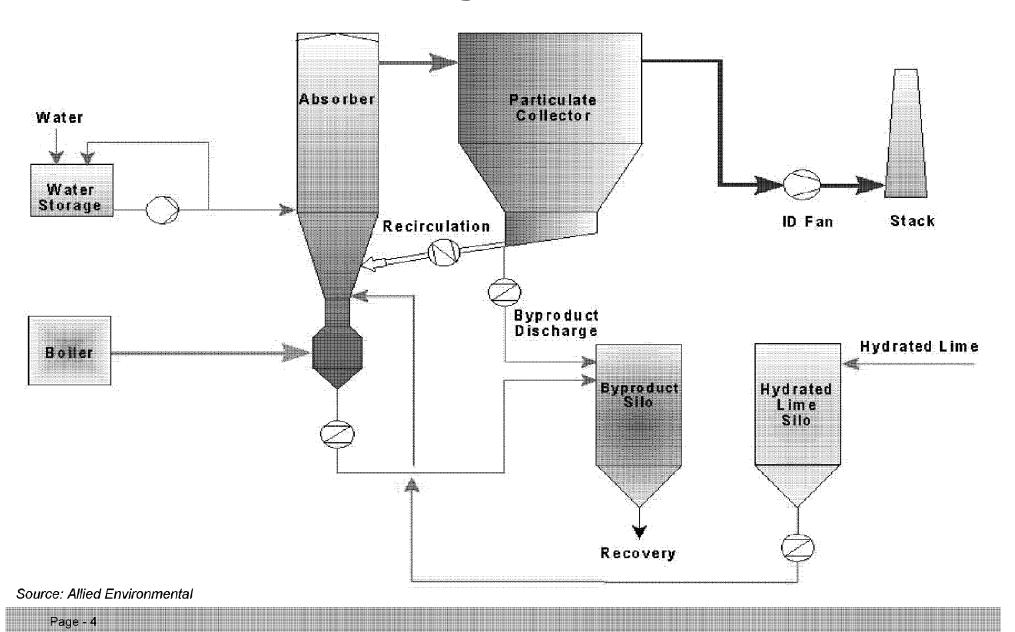
- Dry free flowing powder of Ca(OH)₂ reagent fed into vessel
- Fluid bed of recycled ash/byproduct solids, and fresh reagent
- Water injected separately
- High solids recycle rate



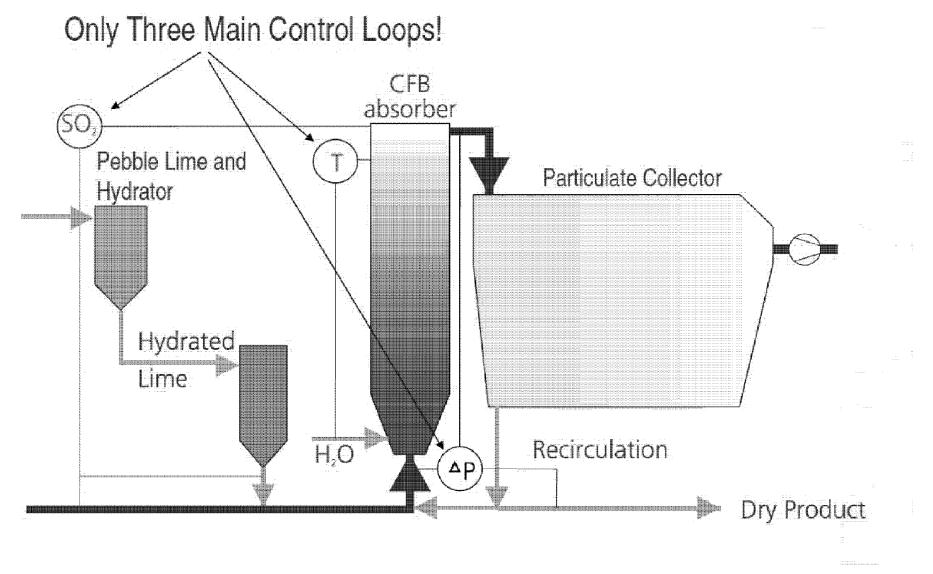
Source: Allied Environmental

BLACK & VEATCH

CDS Process Flow Diagram



Process Control of CDS scrubber

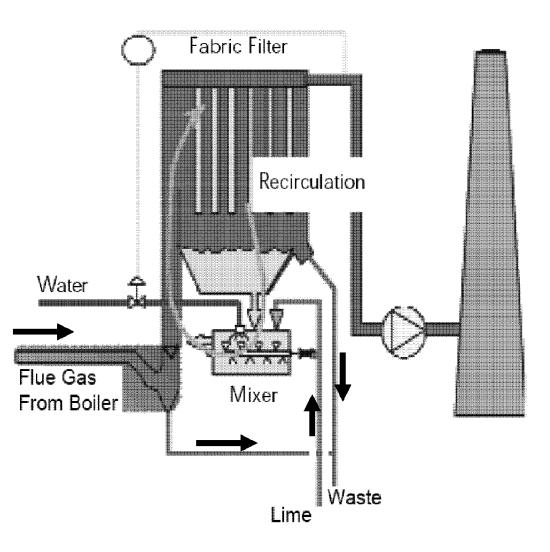


Source: Allied Environmental

BLACK & VEATCH

Novel Innovative Desulfurization (NID) Process

- Ash, byproduct, fresh lime and water recycled to the Jreactor
- Flue gas moves through J-reactor where major SO₂ capture takes place

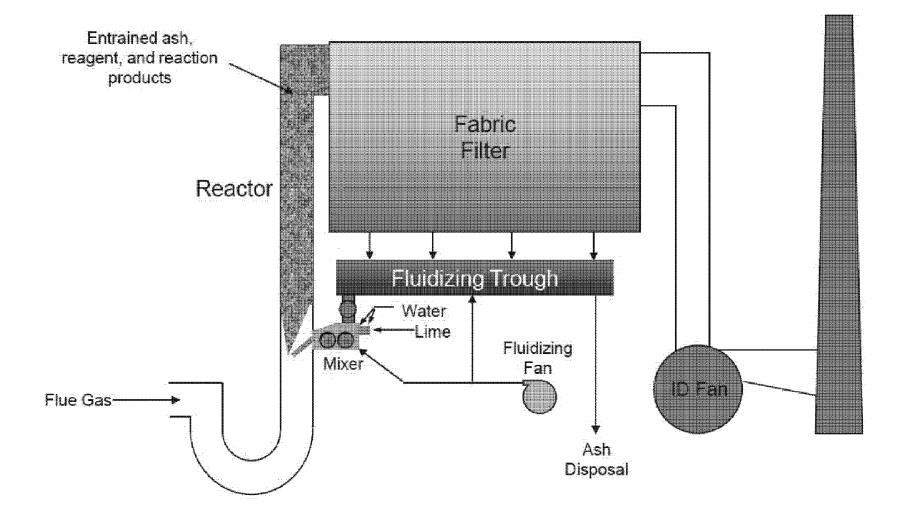


Source: Alstom

Pade - f

BLACK & VEATCH

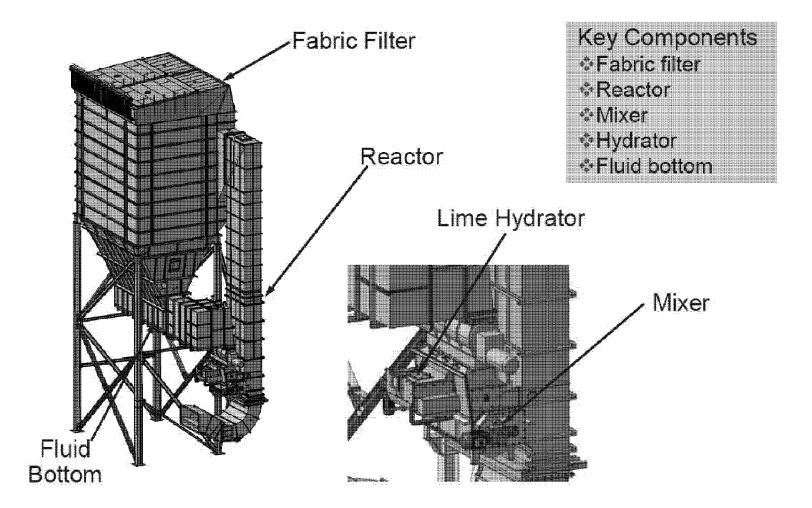
New Innovative Device (NID)



Source: Alstom

Page - 7

NID Components

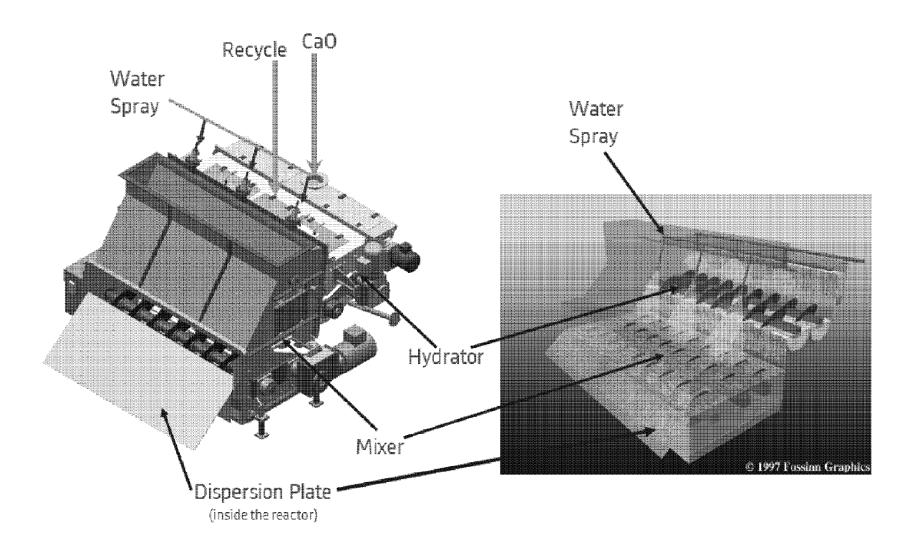


Source: Alstom

R,

BLACK & VEATCH

NID Components

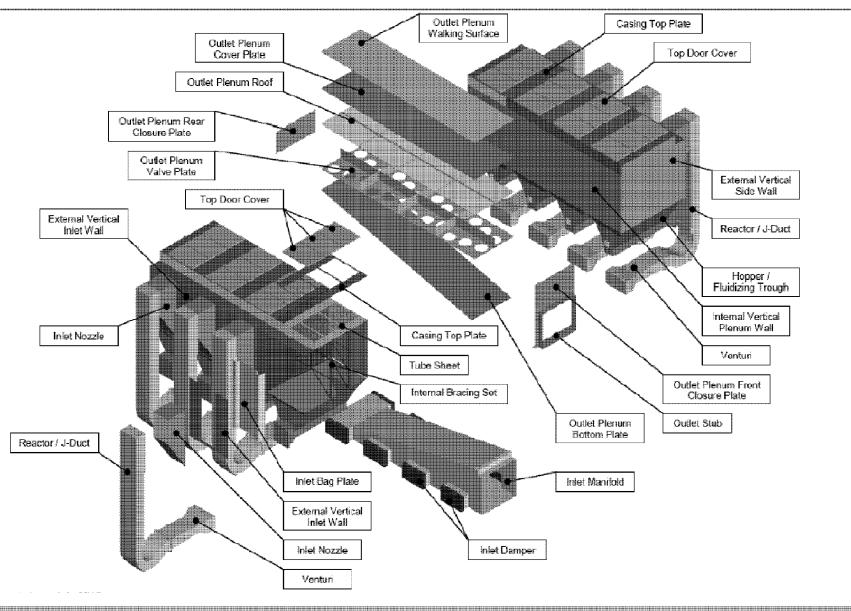


Source: Alstom

Page - 9

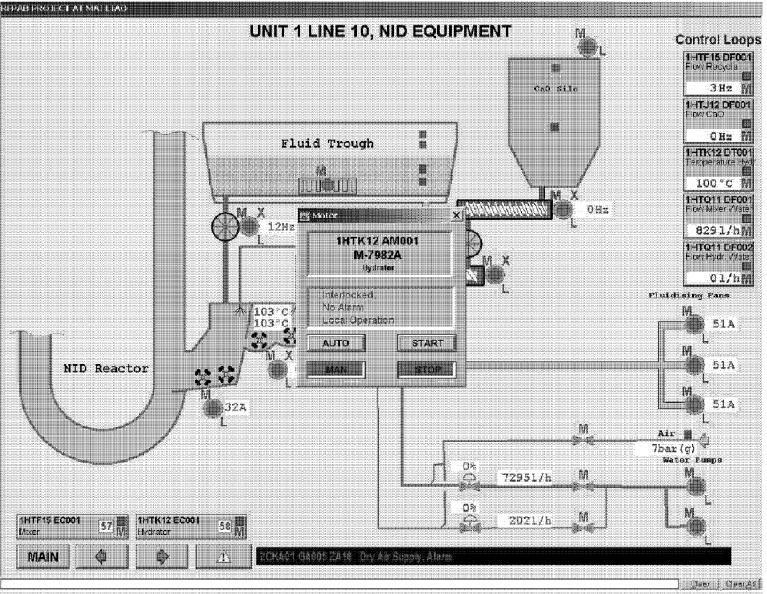
BLACK & VEATCH

NID Components Schematic



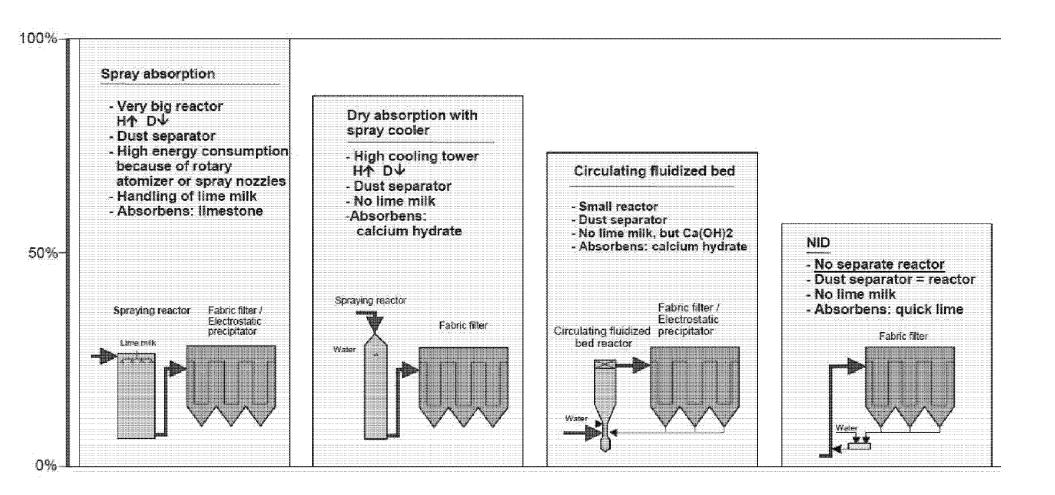
BLACK & <u>VEATCH</u>

NID Process Control





Footprint comparison





CDS / NID technology comparison

Factor	CDS	NID
Approach Temperature	30°F	25°F
Lime Consumption	SR of 1.7 – 1.85	SR of 2.0 – 2.25
Coal Sulfur Content	All	Low and Medium
Turndown	Recirculation fan for <50%	Excellent capabilities
Pluggage Potential	None	Potential at mixer- hydrator assembly



CDS / NID technology comparison

Factor	CDS	NID		
Standard Lime Size	3/4" x 0"	1/8" x 0"		
Plenum Design	Walk-in	Top Door		
Footprint	Larger	Smaller		
Pressure Drop	High	Less		
Equipment Cost	Less	More		




CDS / NID technology comparison

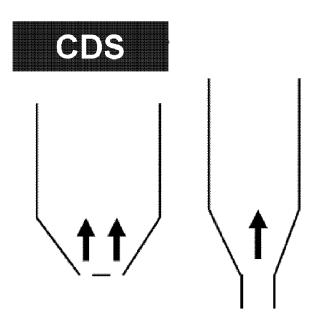
Factor	CDS	NID			
Maintenance	Low	High			
Corrosion potential	Low	High			
Inlet Temperature Limitations	None	< 350 F			
Auxiliary Power	High	Low			
Water Requirements	Low	High			



Flow Comparison



- •Same flow velocity in whole reactor.
- •Same lifting force all the time
- •Agglomerates are following the flow
- •No water spraying inside reactor/flue gas



Lower velocity in upper part of reactor, acceleration through venturi
Lower lifting force in upper part
Agglomerates are to a higher extend collected in the reactor and can't leave it
Water addition inside reactor

NID has 4-8 week savings over CDS

Activity	NID 34-35 months	CDS 36 months
Engineering/ Procurement	12 months	12 months
Foundations	6 months	6 months
Erection	14-15 months (J-tubes shop fabricated in 3 pieces)	16 months (requires welding of reactor plates)
Tie-in Outage	1 month	1 month
Start-up	1 month	1 month

Vendors

NID system

Alstom Power Inc

CDS system

- Allied Environmental Inc
- Austrian Energy & Environmental Inc
- Babcock Power Environmental Inc
- Nooter Eriksen

Black & Veatch has recent experience with all of these vendors









B&V PC Boiler CDS/NID Experience

- First CDS scrubber in U.S.
 - Black Hills Power & Light
 Wygen Station
 - Started up in 1995
 - 80 MW operating unit in Wyoming
- Currently installing CDS technology on 220 MW Whelan Energy Center #2
- NID on 5 x 5 MW industrial application in 1994





From:	Hillman, Timothy M.
То:	Saunders, Eileen
CC:	168908 E.ON-AQC; Jackson, Audrey; Crabtree, Jonathan D.; Mahabaleshwarkar, Anand; Wehrly, M.
	R.; Hintz, Monty E.; Goodlet, Roger F.; Betz, Alex; Lucas, Kyle J.; Smith, Dave; Mehta, Pratik D.;
	Greenwell, Sarah
Sent:	12/6/2010 10:23:11 AM
Subject:	168908.28.3000 101206 - Action Item List
Attachments:	168908 LG&E AND KU ACTION ITEM LIST.xls

Eileen,

While we have cancelled the Monday conference call for today, I thought I would still send out the action item list. We may be able to find a few minutes to review after the validation presentation tomorrow.

Thanks,

TIM HILLMAN | Project Manager, Energy

Black & Veatch Corporation | 11401 Lamar Ave., Overland Park, KS 66211 + 1 913-458-7928 P |HillmanTM@BV.com Building a World of Difference.®

Please consider the environment before printing my e-mail

Please note that the information and attachments in this email are intended for the exclusive use of the addressee and may contain confidential or privileged information. If you are not the intended recipient, please do not forward, copy or print the message or its attachments. Notify me at the above address, and delete this message and any attachments. Thank you

ITEM # SCURCE DESCRIPTION FLE NO. FACILITY FLE NO. RESPONSIBILITY FLE NO. DATE ADDECTS DUE DATE ADDEC		Α	В	С	D	E	F	G	Н	J	K	L	М
2 DOC/MTNG DATE CC. INITIAL CC. INITIAL 3 GENERAL n= A n= A n= A n= A n= A n= n= A n= A n= A n= N <td></td> <td>ITEM #</td> <td>SOURC</td> <td>CE</td> <td>DESCRIPTION</td> <td>FILE NO.</td> <td>FACILITY</td> <td>RESPON</td> <td>ISIBILITY</td> <td>PATE ADDEI</td> <td>IG DUE DA</td> <td>RR DUE D/</td> <td>OMPL DAT</td>		ITEM #	SOURC	CE	DESCRIPTION	FILE NO.	FACILITY	RESPON	ISIBILITY	PATE ADDEI	IG DUE DA	RR DUE D/	OMPL DAT
1 1 6 1	1												
3 CENERAL 100 n A n A n A n A n A n A n A n A n A n A n B N B </td <td>2</td> <td></td> <td>DUC/MITING</td> <td>DATE</td> <td></td> <td></td> <td></td> <td>0.</td> <td>INTTAL</td> <td></td> <td></td> <td></td> <td></td>	2		DUC/MITING	DATE				0.	INTTAL				
4 27 Conf Call 10102 10/25/10 Prepare letter spec for Fabric Filter workshop. 41.0806 n B&V AM/RL 10/19/10 TBD 5 MILL CREEK MIII Creek A 11/0/10 12/10/10 12/10/10 12/10/10 11/0/10 12/10/10 11/0/10 12/10/10			GENERAL				n	A					
4 MIL CREEK Additional and the set of the	3												
5 MILL CREEK NIIL CREEK NIIL CREEK NIII Creek A Image: Creek		27	Conf Call 10102	10/25/10	Prepare letter spec for Fabric Filter workshop.	41.0806	n	B&V	AM/RL	10/19/10	TBD		
5 - 11/16/10	4						Mill Crook						
32 Email 41.0803 1 11/5/10 Provide comments and direction on Mill Creek Validation 41.0803 Mill Creek LG&E:KU ES 11/06/10 11/06/10 12/10/10 7 43 Email 14.1000 1 11/16/10 Provide LG&E/KU comments on Mill Creek Validation pr 14.1000 Mill Creek LG&E:KU ES 11/16/10 11/22/10 12/10/10 8 GHENT Ghent A 11/16/10 11/22/10 12/10/10 9 40 - 11/16/10 Incorporate LG&E and KU comments to Ghent PDM an 22.1000 Ghent A 11/16/10 11/16/10 12/10/10 12/10/10 12/10/10 12/10/10 12/10/10 12/10/10 12/10/10 12/10/10 12/10/10 11/16/10 11/22/10 12/10/10 12/10/10 11/16/10 11/22/10 12/10/10 12/10/10 12/10/10 12/10/10 12/10/10 12/10/10 12/10/10 12/10/10 12/10/10 12/10/10 12/10/10 12/10/10 12/10/10 12/10/10 12/10/10 12/10/10 <	5												
43 Email 14.1000 1 11/16/10 Provide LG&E/KU comments on Mill Creek validation pr 14.1000 Mill Creek LG&E/KU ES 11/16/10 11/12/10 12/10/10 8 GHENT Ghent A Ghent A Image: Comments on Mill Creek validation pr 14.1000 Mill Creek LG&E/KU ES 11/16/10 11/12/10 12/10/10 9 40 11/8/10 incorporate LG&E and KU comments to Ghent PDM an 22.1000 Ghent B&V MW/JCC 11/16/10 12/10/10 12/10/10 10 E.W. BROWN EW. BROWN Brown KO Mtg N 11/15/10 Review U3 SCR argmits & comment on potential PJFf 14.1000 Brown B&V TH 11/16/10 12/10/10 12/10/10 11 41 Brown KO Mtg N 11/15/10 Prepare Unit 1 and 2 sketches with and without SCR 14.1000 Brown B&V TH 11/16/10 11/12/10 12/10/10 14 42 Email 14.1000 1 11/12/10 Provide LG&E/KU comments on Brown Kick Off Meetin 14.1000 Brown LG&E/KU ES 11/12/10 12/10/10	<u> </u>	32	Email 41.0803 1	11/5/10	Provide comments and direction on Mill Creek Validation	41.0803	Mill Creek	LG&E/KU	ES	11/08/10	11/16/10	12/10/10	
7 6 6 6 6 6 6 7 6 7 6 7 <th7< th=""> <th7< th=""> <th7< th=""></th7<></th7<></th7<>	6												
8 GHENT 11/8/10 Incorporate LG&E and KU comments to Ghent PDM an 22.1000 Ghent A MW/JC 11/15/10 11/13/10 12/10/10 9 40 - 11/8/10 Incorporate LG&E and KU comments to Ghent PDM an 22.1000 Ghent B&V MW/JC 11/15/10 11/13/10 12/10/10 12/10/10 10 E.W. BROWN 8 Brown A Brown A 11/15/10 12/10/10 12/17/10 12/10/10 12/10/10 12/10/10 12/10/10 12/10/10 12/10/10 12/10/10 12/10/10	_	43	Email 14.1000 1	11/16/10	Provide LG&E/KU comments on Mill Creek validation pr	14.1000	Mill Creek	LG&E/KU	ES	11/16/10	11/22/10	12/10/10	
8 - 11/6/10 Incorporate LG&E and KU comments to Ghent PDM an 22.100 Ghent B&V MW/JC 11/15/10 11/30/10 12/10/10 9 0 - 11/8/10 Incorporate LG&E and KU comments to Ghent PDM an 22.1000 Ghent B&V MW/JC 11/15/10 11/15/10 12/10/10 12/10/10 10 E.W. BROWN Brown KO Mtg N 11/15/10 Review U3 SCR argmts & comment on potential PJFi 14.1000 Brown B&V TH 11/16/10 12/17/10 12/17/10 11 41 Brown KO Mtg N 11/15/10 Prepare Unit 1 and 2 sketches with and without SCR 14.1000 Brown B&V TH 11/16/10 12/10/10 12/17/10 13 42 Email 14.1000 1 11/16/10 Provide LG&E/KU comments on Brown Kick Off Meetin 14.1000 Brown LG&E/KU ES 11/12/10 12/10/10 12/10/10 14 44 Conf Call 10112 11/24/10 Provide comments on Brown Project Design Memorand 22.1000 Brown LG&E/KU ES 11/129/10 12/10/10 <td< td=""><td></td><td></td><td>CHENT</td><td></td><td></td><td></td><td>Chant</td><td></td><td></td><td></td><td></td><td></td><td></td></td<>			CHENT				Chant						
9 40 11/8/10 Incorporate LG&E and KU comments to Ghent PDM and 22.1000 Ghent B&V MW/JC 11/15/10 11/15/10 12/10/10 10 E.W. BROWN Brown KO Mtg N 11/15/10 Review U3 SCR argmints & comment on potential PJFF 14.1000 Brown A Incorporate LG&E model Information for model Information for model Information for model Informodel Information for model	8		GHENI				Griefic						
9		40		11/8/10	Incorporate LG&E and KU comments to Ghent PDM an	22.1000	Ghent	B&V	MW/JC	11/15/10	11/30/10	12/10/10	
10 12/10/10 12/10/10 12/10/10 12/10/10 12/10/10 12/10/10 12/10/10 12/10/10 12/10/10 12/10/10 12/10/10 11/16/10 11/16/10 11/16/10 11/12/10 12/10/10 11/12/10 12/10/10 12/10/10 11/12/10 12/10/10 12/10/10 11/12/10 12/10/10 12/10/10 11/12/10 12/10/10 12/10/10 11/12/10 11/12/10 12/10/10 12/10/10 12/10/10 12/10/10 11/12/10 12/10/10 12/10/10 12/10/10 12/10/10 11/12/10 11/12/10 12/10/10	9												
41 Brown KO Mtg N 11/15/10 Review U3 SCR arrgmnts & comment on potential PJF1 14.1000 Brown B&V TH/ MH 11/16/10 12/17/10 12 38 Brown KO Mtg N 11/15/10 Prepare Unit 1 and 2 sketches with and without SCR 14.1000 Brown B&V TH 11/16/10 12/10/10 12/17/10 13 42 Email 14.1000 1 11/16/10 Provide LG&E/KU comments on Brown Kick Off Meetin 14.1000 Brown LG&E/KU ES 11/16/10 11/22/10 12/10/10 14 44 Conf Call 10112 11/22/10 Establish date for Brown Validation meeting. 41.0803 Brown LG&E/KU ES 11/22/10 11/29/10 12/10/10 15 45 Email 22.1000 1 11/24/10 Provide comments on Brown Project Design Memorand 22.1000 Brown LG&E/KU ES 11/29/10 12/01/10 12/10/10 16 46 1 11/24/10 Provide comments on Brown Project Design Memorand 22.1000 Brown LG&E/KU ES 11/29/10 12/10/10 17 47 1			E.W. BROWN				Brown	A					
11	10	44		11/15/10	Deview U2 COD extension & command on extential D IC	14 1000	Braum	Dev	TH/ MALL	11/16/10	10/10/10	10/17/10	
38 Brown KO Mtg N 11/15/10 Prepare Unit 1 and 2 sketches with and without SCR 14.1000 Brown B&V TH 11/15/10 01/10/11 42 Email 14.1000 1 11/16/10 Provide LG&E/KU comments on Brown Kick Off Meetin 14.1000 Brown LG&E/KU ES 11/16/10 11/12/10 12/10/10 14 44 Conf Call 10112 11/12/10 Establish date for Brown Validation meeting. 41.0803 Brown LG&E/KU ES 11/12/10 12/10/10 45 Email 22.1000 1 11/12/10 Provide comments on Brown Project Design Memorand 22.1000 Brown LG&E/KU ES 11/29/10 12/10/10 16 46 <td>11</td> <td>41</td> <td>Brown KO Ivilg Iv</td> <td>11/15/10</td> <td>Review 03 SCR arrgmints & comment on potential PJFF</td> <td>14.1000</td> <td>Drown</td> <td></td> <td></td> <td>11/16/10</td> <td>12/10/10</td> <td>12/17/10</td> <td></td>	11	41	Brown KO Ivilg Iv	11/15/10	Review 03 SCR arrgmints & comment on potential PJFF	14.1000	Drown			11/16/10	12/10/10	12/17/10	
12 -	<u> </u>	38	Brown KO Mtg M	11/15/10	Prepare Unit 1 and 2 sketches with and without SCR	14.1000	Brown	B&V	тн	11/15/10	01/10/11		
$ \begin{array}{c c c c c c c c c c c c c c c c c c c $	12		-										
44 Conf Call 10112 11/22/10 Establish date for Brown Validation meeting. 41.0803 Brown LG&E/KU ES 11/22/10 12/10/10 15 Email 22.1000 1 11/24/10 Provide comments on Brown Project Design Memorand 22.1000 Brown LG&E/KU ES 11/22/10 12/10/10 16 46 11/24/10 Provide comments on Brown Project Design Memorand 22.1000 Brown LG&E/KU ES 11/29/10 12/10/10 16 46 11/24/10 Provide comments on Brown Project Design Memorand 22.1000 Brown LG&E/KU ES 11/29/10 12/10/10 16 46 11/24/10 Provide comments on Brown Project Design Memorand 22.1000 Brown LG&E/KU ES 11/29/10 12/10/10 16 47 1 11/24/10 Provide comments on Brown Project Design Memorand 10 10 11/29/10 12/10/10 17 48 1 11/24/10 12/10/10 12/10/10 12/10/10 11/20/10 12/10/10 19 49 1 50 1 1 1 1 1		42	Email 14.1000 1	11/16/10	Provide LG&E/KU comments on Brown Kick Off Meetin	14.1000	Brown	LG&E/KU	ES	11/16/10	11/22/10	12/10/10	
14 45 6 6 6 6 6 6 6 $11/29/10$ $12/03/10$ $12/10/10$ 15 46 6 6 6 6 6 $11/29/10$ $12/03/10$ $12/10/10$ 16 <td< td=""><td>13</td><td>44</td><td></td><td>11/22/10</td><td>Establish data fay Dyawa Validatian waasting</td><td>41.0002</td><td>Drawn</td><td></td><td>50</td><td>11/00/10</td><td>11/20/10</td><td>10/10/10</td><td></td></td<>	13	44		11/22/10	Establish data fay Dyawa Validatian waasting	41.0002	Drawn		50	11/00/10	11/20/10	10/10/10	
45 Email 22.1000 1 11/24/10 Provide comments on Brown Project Design Memorand 22.1000 Brown LG&E/KU ES 11/29/10 12/10/10 16 16 11/24/10 Provide comments on Brown Project Design Memorand 22.1000 Brown LG&E/KU ES 11/29/10 12/10/10 16 16 11/24/10 Provide comments on Brown Project Design Memorand 22.1000 Brown LG&E/KU ES 11/29/10 12/10/10 16 16 11/24/10 11/24/10 Provide comments on Brown Project Design Memorand 22.1000 Brown LG&E/KU ES 11/29/10 12/10/10 17 47 17 17 11/24/10 11/24/10 12/10/10 12/10/10 12/10/10 12/10/10 18 48 1 <td>14</td> <td>44</td> <td>Coni Cali 10112.</td> <td>11/22/10</td> <td></td> <td>41.0603</td> <td>Brown</td> <td></td> <td>E5</td> <td>11/22/10</td> <td>11/29/10</td> <td>12/10/10</td> <td></td>	14	44	Coni Cali 10112.	11/22/10		41.0603	Brown		E5	11/22/10	11/29/10	12/10/10	
$\begin{array}{c c c c c c c c c c c c c c c c c c c $	<u> </u>	45	Email 22.1000 1	11/24/10	Provide comments on Brown Project Design Memorand	22.1000	Brown	LG&E/KU	ES	11/29/10	12/03/10	12/10/10	
$\begin{array}{c c c c c c c c c c c c c c c c c c c $	15												
$\begin{array}{c ccccccccccccccccccccccccccccccccccc$		46											
$\begin{array}{c c c c c c c c c c c c c c c c c c c $	16	47											
$\begin{array}{c ccccccccccccccccccccccccccccccccccc$	17	47											
$\begin{array}{c c c c c c c c c c c c c c c c c c c $		48											
$\begin{array}{c c c c c c c c c c c c c c c c c c c $	18												
$\begin{array}{c c c c c c c c c c c c c c c c c c c $		49											
$\begin{array}{c c c c c c c c c c c c c c c c c c c $	19	50											
$\begin{array}{c c c c c c c c c c c c c c c c c c c $	20	50											
$\begin{array}{c c c c c c c c c c c c c c c c c c c $	<u> </u>	51											
22	21												
23 53		52											
23 54 6 6 6 6 6 6 6 6 6 6 6 6 6 6 6 6 6 6	22	50											
54	23	53											
	<u> </u>	54											<u> </u>
	24												

	N	0	Р	Q	R	S	Т
4	STATUS	NOTES					
1							
2							
3							
	Open	Discuss after NID visit to E. KY Power on 12/1.					
4							
5							
6	Open	No comments as of 11/29.					
-	Open						
7							
8							
9	In Progress	Pending information for Load Model.					
10							
	In Progress	Received Unit 3 arrangements on 12/02. Commen	l its pendir	l ng re	l eview of the	I drawings.	
11			-	-		_	
12	Open						
13	Open						
13	Open	Potentially to be scheduled for the week of Januar	I γ17th. №	leed	l I to ask Jeff	I Railey (11/:	29)
14	Open						
15	Open						
16							
17							
18							
19							
20							
21							
22							
23							
23							
24							

	Α	В	С	D	E	F	G	Н	J	K	L	М
25	55											
	56											
26	57											
27												
28	58											
29	59											
30	60											
31	61											
32	62											
33	63											
34	64											
35	65											
36	66											
37	67											
38	68											
39	69											
40	70											
41	71											
42	72											
43	73											
44	74											
45	75											
46	76											
47	77											
48	78				_							

	N	0	Р	Q	R	S	Т
25							
26							
27							
28							
29							
30							
31							
32							
33							
34							
35							
36							
37							
38							
39							
40							
41							
42							
43							
44							
45							
46							
40							
48							

$ \begin{array}{ c c c c c c c c c c c c c c c c c c c$		Α	В	С	D	E	F	G	Н	J	K	L	М
$ \begin{array}{c ccccccccccccccccccccccccccccccccccc$	49	79											
51 81 <t< td=""><td></td><td>80</td><td></td><td></td><td></td><td></td><td></td><td></td><td></td><td></td><td></td><td></td><td></td></t<>		80											
$ \begin{array}{c c c c c c c c c c c c c c c c c c c $		81											
$ \begin{array}{c ccccccccccccccccccccccccccccccccccc$	51	82											
$ \begin{array}{c ccccccccccccccccccccccccccccccccccc$	52												
$ \begin{array}{c c c c c c c c c c c c c c c c c c c $	53												
$ \begin{array}{c c c c c c c c c c c c c c c c c c c $		84											
$ \begin{array}{c c c c c c c c c c c c c c c c c c c $		85											
$ \begin{array}{c ccccccccccccccccccccccccccccccccccc$		86											
$ \begin{array}{c c c c c c c c c c c c c c c c c c c $	56	87											
$ \begin{array}{c ccccccccccccccccccccccccccccccccccc$	57												
$ \begin{array}{c ccccccccccccccccccccccccccccccccccc$	58												
$ \begin{array}{c ccccccccccccccccccccccccccccccccccc$	59	89											
$\begin{array}{c ccccccccccccccccccccccccccccccccccc$		90											
$\begin{array}{c ccccccccccccccccccccccccccccccccccc$		91											
$\begin{array}{c ccccccccccccccccccccccccccccccccccc$		92											
64 94 94 94 94 94 95 95 95 95 96 96 96 97 97 97 97 97 97 97 97 98 98 98 99 99 99 99 99 99 99 99 99 99 99 99 99 99 99 99 90		93											
$ \begin{bmatrix} 64 \\ 95 \\ 65 \end{bmatrix} = \begin{bmatrix} 95 \\ 96 \\ 96 \\ 67 \end{bmatrix} = \begin{bmatrix} 97 \\ 97 \\ 67 \end{bmatrix} = \begin{bmatrix} 97 \\ 97 \\ 68 \end{bmatrix} = \begin{bmatrix} 97 \\ 98 \\ 98 \\ 98 \\ 99 \end{bmatrix} = \begin{bmatrix} 99 \\ 98 \\ 99 \\ 99 \\ 99 \end{bmatrix} = \begin{bmatrix} 99 \\ 99 \\ 99 \\ 99 \\ 99 \\ 99 \\ 99 \\ $	63	94											
$ \begin{array}{c c c c c c c c c c c c c c c c c c c $	64												<u> </u>
$ \begin{array}{c c c c c c c c c c c c c c c c c c c $	65												
$ \begin{bmatrix} 97 \\ 97 \\ 88 \end{bmatrix} = \begin{bmatrix} 97 \\ 98 \\ 99 \\ 99 \\ 99 \\ 99 \\ 99 \\ 99 \\$	66												
$\begin{array}{c c c c c c c c c c c c c c c c c c c $		97											
$\begin{array}{c c c c c c c c c c c c c c c c c c c $		98											
100 100		99											
101 101 102 <td></td> <td>100</td> <td></td>		100											
	70	101											<u> </u>
	71												<u> </u>
	72	102											

	N	0	Р	Q	R	S	Т
49							
50							
51							
52							
53							
54							
55							
56							
57							
58							
59							
60							
61							
62							
63							
64							
65							
66							
67							
68							
69							
70							
71							
72							

	Α	В	С	D	E	F	G	Н	J	K	L	М
73	103											
	104											
74	105											
75	106											
76												
77	107											
	108											
78	109											
79	110											
80												
81	111											
82	112											
	113											
83	114											
84	115											
85												
86	116											
87	117											
	118											
88	119											
89	120											
90												
91	121											
92	122											
	123											
93	124											┝────┦
94												
95	125											
96	126											
90		I	1									

	N	0	Р	Q	R	S	Т
73							
74							
75							
76							
77							
78							
79							
80							
81							
82							
83							
84							
85							
86							
87							
88							
89							
90							
91							
92							
93							
94							
95							
96							

	Α	В	С	D	E	F	G	Н	J	К	L	М
97	127											
	128											
98	129											
99												
100	130											
	131											
101												
102	132											
103	133											
	134											
104												
105	135											
106	136											
	137											
107	138											
108												
109	139											
	140											
110	141											
111												
112	142											
	143											
113	144											
114												
115	145											
1 1	146											
116	147											
117												
118	148											
	149											
119	150											
120												

	N	0	Р	Q	R	S	Т
97							
98							
99							
100							
101							
102							
102							
104							
105							
106							
107							
108							
109							
110							
111							
112							
113							
114							
115							
116							
117							
118							
119							
120							

	Α	В	С	D	E	F	G	Н	J	K	L	М
121	151											
122	152											
	153											
123	154											
124	155											
125	156											
126												
127	157											
128	158											
129	159											
	160											
130	161											
131	162											
132	163											
133												
134	164											
135	165											
136	166											
	167											
137	168											
138	169											
139	170											
140												
141	171											
142	172											
	173											
143	174											
144												<u> </u>

121		N	0	Р	Q	R	S	Т
122	121							
123								
124								
125								
126								
127								
128								
129								
130								
131								
132								
133	131							
134	132							
135	133							
136	134							
137	135							
138	136							
139	137							
140	138							
140	139							
141								
142								
144								

******	Α	В	С	D	E	F	G	Н	J	K	L	М
145	175											
	176											
146	177											
147	178											
148	179											
149	180											<u> </u>
150												
151	181											
152	182											
153	183											
154	184											
	185											
155	186											
156	187											
157	188											
158												
159	109											
160	190											
161	191											
	192											
162	193											
163	194											
164	195											ļ
165												
166	196											
167	197											
168	198											
100												

	N	0	Р	Q	R	S	Т
145							
146							
147							
148							
149							
150							
151							
152							
153							
154							
155							
156							
157							
158							
159							
160							
161							
162							
163							
164							
165							
166							
167			L		<u> </u>		
			ļ				
168							

	А	В	С	D	E	F	G	Н	J	К	L	М
	199											
169												
170	200											
170 171												
172												
172												
174												
175												
176												
177												
178												
179												
180												
181 182												
183												<u> </u>
184												
185												
186												
187												
188												
189												
190												
191												
192												
193 194												<u> </u>
194												
196												<u> </u>
197												<u> </u>
198												
199												
200												
201 202												
202												
203 204												
204												
205												
206												
207 208												┝───┤
208												┝───┤
209												├
210												<u> </u>
212												├───┤
212												<u> </u>
214												
215												
			•		•	•	•	•			•	

	N	0	Р	Q	R	S	Т
******	`						
169							
170							
171							
172							
173							
174							
175 176							
176							
179							
178 179							
180							
181							
182							
183							
184							
185							
186							
187							
188							
189 190							
190							
191							
192							
193							
194							
195							
196							
197							
198 199							
200							
200							
201							
202							
203							
205							
206							
207							
208							
209							
210							
211							
212							
213 214							
214							
215							

	Α	В	С	D	E	F	G	Н	J	К	L	М
7047												
7048												
7049												
7050												
7051												
7052												
7053												
7054												
7055												
7056												
7057												
7058												
7059												
7060												
7061												
7062												
7063												
7064	58											

	N	0	Р	Q	R	S	Т
7047							
7048							
7049							
7050							
7051							
7052							
7053							
7054							
7055							
7056							
7057							
7058							
7059							
7060							
7061							
7062							
7063							
7064							

	Α	В	С	D	E	F	G	н	J	К	L	М	N
	ITEM #	SOURC	E	DESCRIPTION	FILE NO.	FACILITY	RESPON	SIBILITY	ATE ADDE	IG DUE DA	RR DUE D/	OMPL DAT	STATUS
1		DOC/MTNG	DATE			-	co.	INITIAL	-				
2													
3	35		11/8/10	Incorporate LG&E and KU comments to Mill Creek PDN	22.1000	Mill Creek	B&V	MW/JC	11/08/10	11/16/10	11/29/10	11/29/10	Complete
	34		11/8/10	Prepare and issue draft of Project Design Memorandum	22.1000	Brown	B&V	тн	11/08/10	11/25/10		11/24/10	Complete
4		D KONK			444000				14/15/10	11/10/10		11/20/110	
5	36	Brown KO Mitg	######	Provide a list of "sacred ground" areas at Brown.	14.1000	Brown	LG&E/KU	ES	11/15/10	11/19/10		11/23/10	Complete
6	39	Brown KO Mtg	######	Identify a contact person for data collection	14.1000	Brown	LG&E/KU	ES	11/15/10	11/19/10		11/22/10	Complete
7	33		11/8/10	Prepare Data Request for Brown Station.	41.0100	Brown	B&V	ТН	11/08/10	11/18/10		11/19/10	Complete
8	37	Brown KO Mtg	######	Provide drawings of the Unit 3 SO3 mitigation project	14.1000	Brown	LG&E/KU	ES	11/15/10	11/19/10		11/11/10	Complete
9	25	Email 22.1000 ·	######	Provide LG&E and KU comments on Ghent Project Des	22.1000	Ghent	LG&E/KU	ES	10/21/10	10/28/10		11/08/10	Complete
10	23	Conf Call 1010	######	Provide draft of Mill Creek Validation Report for LG&E/K	41.0803	Mill Creek	B&V	TH/MW	10/19/10	11/05/10		11/05/10	Complete
11	29		######	Provide Brown Kickoff presentation .	14.1000	Brown	B&V	ТН	10/29/10	11/05/10		11/03/10	Complete
12	24	Conf Call 1010 ⁻	######	Prepare differences between SCR and SNCR for Browr	14.1000	Brown	B&V	AM/RL	10/19/10	11/09/10		11/03/10	Complete
13	28		######	Provide Mill Creek Validation presentation.	41.0803	Mill Creek	B&V	ТН	10/29/10	11/05/10		11/03/10	Complete
14	31	Email 14.1000	######	Provide comments on Brown Kickoff meeting agenda	14.1000	Brown	LG&E/KU	ES	10/27/10	11/02/10		11/01/10	Complete
15	30	Email 14.1000	######	Provide comments on Mill Creek Validation meeting age	14.1000	Mill Creek	LG&E/KU	ES	10/27/10	11/02/10		11/01/10	Complete
16	26		######	Provide sketches of Unit 4 AQC equipment in the thicke	41.0402	Mill Creek	B&V	мн	10/25/10	10/27/10	10/27/10	11/01/10	Complete
	22	Email 14.1000	######	Provide LG&E/KU comments on Ghent Site Visit meeti	14.1000	Ghent	LG&E/KU	ES	10/15/10	10/19/10		10/22/10	Complete
17													
18	11	KO & MC Site \	9/20/10	Evaluate pros and cons of NID system for November teo	14.1000	n	B&V	AM/RL	09/21/10	Nov. 2010		10/21/10	Complete
19	21	Ghent Site Visit	######	Prepare Ghent Information Request.	41.0100	Ghent	B&V	ТН	10/11/10	10/15/10		10/18/10	Complete
20	15	KO & MC Site \	9/20/10	Review B&V electrical study conducted in the 1990s	14.1000	Mill Creek	B&V	JB	09/21/10	09/24/10	TBD	10/18/10	Complete
21	18	Email 41.0100	9/29/10	Choose the coal fuel design basis for Mill Creek, Ghent,	41.0100	n	LG&E/KU	ES	09/30/10	10/06/10		10/18/10	Complete
22	4	KO & MC Site \	9/20/10	Use B&V file system to set up LG&E/KU document store	14.1000	n	LG&E/KU	ES	09/21/10	TBD		10/18/10	Complete
23	12	KO & MC Site \	9/20/10	Schedule vendors for evaluation of existing scrubbers	14.1000	n	LG&E/KU	ES	09/21/10	TBD		10/18/10	Complete
24	1	KO & MC Site \	9/20/10	Determine location for Mill Creek Task 6 Technology Se	14.1000	Mill Creek	LG&E/KU	ES	09/21/10	10/15/10		10/12/10	Complete

	0	Р	Q	R	S	Т	U	V	W	Х
	NOTES									
1										
2										
<u> </u>			\vdash							
3										
	PDM issued for In-House Review (11/18)									
4	Added to Info Request Priority 1		-							
5	Added to find Request Fridity 1									
6										
7										
<u> </u>			\vdash							
8										
9										
10										
			\vdash							
11										
	To be included in Brown KO presentation. Also inc	lude fabi	ric fil	ter discussi	on. (10/25)					
12		-			1					
1	Final sent on 11/5									
13			-							
14										
	Confirmed LG&E and KU team is available for the	afternoo	n on	11/9						
15										
16										
10	Eileen has no comments (10/18). Waiting for com	ments fr	l om l	G&E/KII m	embers					
					embero.					
17										
	Will send powerpoint presentation in the next coup	le of day	s (1	0/18).						
18										
19										
19	B&V could not locate study. Added to Data Reque	l st∖Will∍	1 revie	w when IG	l &E/KU prov	l rides study				
20	Date stand for locale stady. Added to Data Reque	U. VVIII	0110							
	Use future coal. (10/11) Chlorine needs to be corre	ected (10)/18))						
21										
1	Audrey is working on it (10/11). It is set up. Eileen	to reviev	v (10	/18).						
22	To be scheduled week of 10/25. B&V requested to	be inclu	ided	in debriefin	l na w/ each w	l endor				
23	To be concluded week of 10/20. Boy requested to	be molt	-ucu		g m caon v	0.1001.				
	MC Technology selection meeting to be held in Lo	uisville o	n 11	/9 with Brow	vn KO mtg o	on 11/10&1 ⁻	1.			
24										

	Α	В	С	D	Е	F	G	Н	J	К	L	М	Ν
25	20	Email 22.1000	10/5/10	Provide comments on the Mill Creek Project Design Me	22.1000	Mill Creek	LG&E/KU	ES	10/11/10	10/12/10		10/12/10	Complete
26	13	KO & MC Site \	9/20/10	Provide structural steel study assessments	14.1000	n	LG&E/KU	ES	09/21/10	09/24/10	09/30/10	10/04/10	Complete
27	14	KO & MC Site \	9/20/10	Provide minimum access dimension box	14.1000	n	LG&E/KU		09/21/10	09/24/10	09/30/10	10/04/10	Complete
28	7	KO & MC Site \	9/20/10	Determine personnel assignments for document review	14.1000	n	LG&E/KU	ES	09/21/10	TBD		10/04/10	Complete
29	19	Re: Email 41.01	9/30/10	B&V to provide schedule/deadlines for Mill Creek inform	41.0100	Mill Creek		TH	09/30/10	10/06/10		10/04/10	Complete
30	6	KO & MC Site \	9/20/10	Create IBackup FTP site for large file transfer	14.1000		B&V	KL	09/21/10	09/24/10		09/29/10	Complete
31	10	KO & MC Site \	9/20/10	Prepare data inventory and information request	14.1000	Mill Creek	B&V	MW/JC	09/21/10	09/24/10		09/29/10	Complete
32	5	KO & MC Site \	9/20/10	Provide engineering cost estimate at end of each month	14.1000	n	B&V	ТН	09/21/10	09/30/10		09/28/10	Complete
33	2	KO & MC Site \	9/20/10	Determine dates for Ghent kick-off meeting	14.1000	Ghent	LG&E/KU	ES	09/21/10	09/23/10		09/27/10	Complete
34	16	KO & MC Site \	9/20/10	Evaluate the possibility of accelerating the installation of	14.1000	Mill Creek	LG&E/KU	ES &TH	09/21/10	TBD		09/27/10	Complete
35	17	Email 14.1000	9/20/10	Provide LG&E/KU comments on Kick Off Meeting and N	14.1000		LG&E/KU	ES	09/21/10	09/24/10		09/24/10	Complete
36	3	KO & MC Site \	9/20/10	Provide DVD copy of Phase I Report	14.1000		B&V	ΤΗ	09/21/10	09/24/10		09/22/10	Complete
37	9	KO & MC Site \	9/20/10	Update PIM with Eileen's Ghent contact information	14.1000		B&V	MW	09/21/10	09/24/10		09/21/10	Complete
38	8	KO & MC Site \	9/20/10	Determine if a Monday, 2 pm EST project conference ca	14.1000		B&V	TH/MW	09/21/10	09/23/10		09/21/10	Complete
39													
40													
41													
42													
43													
44													
45													
46													
47													
48													

	0	Р	Q	R	S	Т	U	V	W	Х
25	Eileen's comments provided on 10/12. Sent to Ale									
26	CD received 9/27. Units 1, 2, and 4 on CD. Unit 3					9/28.				
27	CD received 9/27. Access Dimension not included.	. Email re	que	st sent 9/28	3.					
28	MC - Alex Betz and a couple others at plant. Proce	ss in plac	e (1	0/4)						
29										
30										
31										
32	Sent 9/28.									
33	Scheduled for October 6&7									
34	B&V email addressed the acceleration of the SCR	install for	MC	: 1 & 2 (9/1	7). LG&E/I	KU replied r	io change ir	n direction a	t this time (9/27).
35	Final issued on 9/24									
36	Set received on 9/22									
37										
38	Scheduled									
39										
40										
41										
42										
43										
44										
45										
46										
47										
48										

	A	В	С	D	E	F	G	Н	J	К	L	М	N
7095													
7096													
7097													
7098													
7099													
7100													
7101													
7102													
7103													
7104													
7105													
7106													
7107													
7108													
7109													
7110													
7111													
7112													
7113													
7114	58												

	0	Р	Q	R	S	Т	U	V	W	Х
7095										
7096										
7097										
7098										
7099										
7100										
7101										
7102										
7103										
7104										
7105										
7106										
7107										
7108										
7109										
7110										
7111										
7112										
7113										
7114										

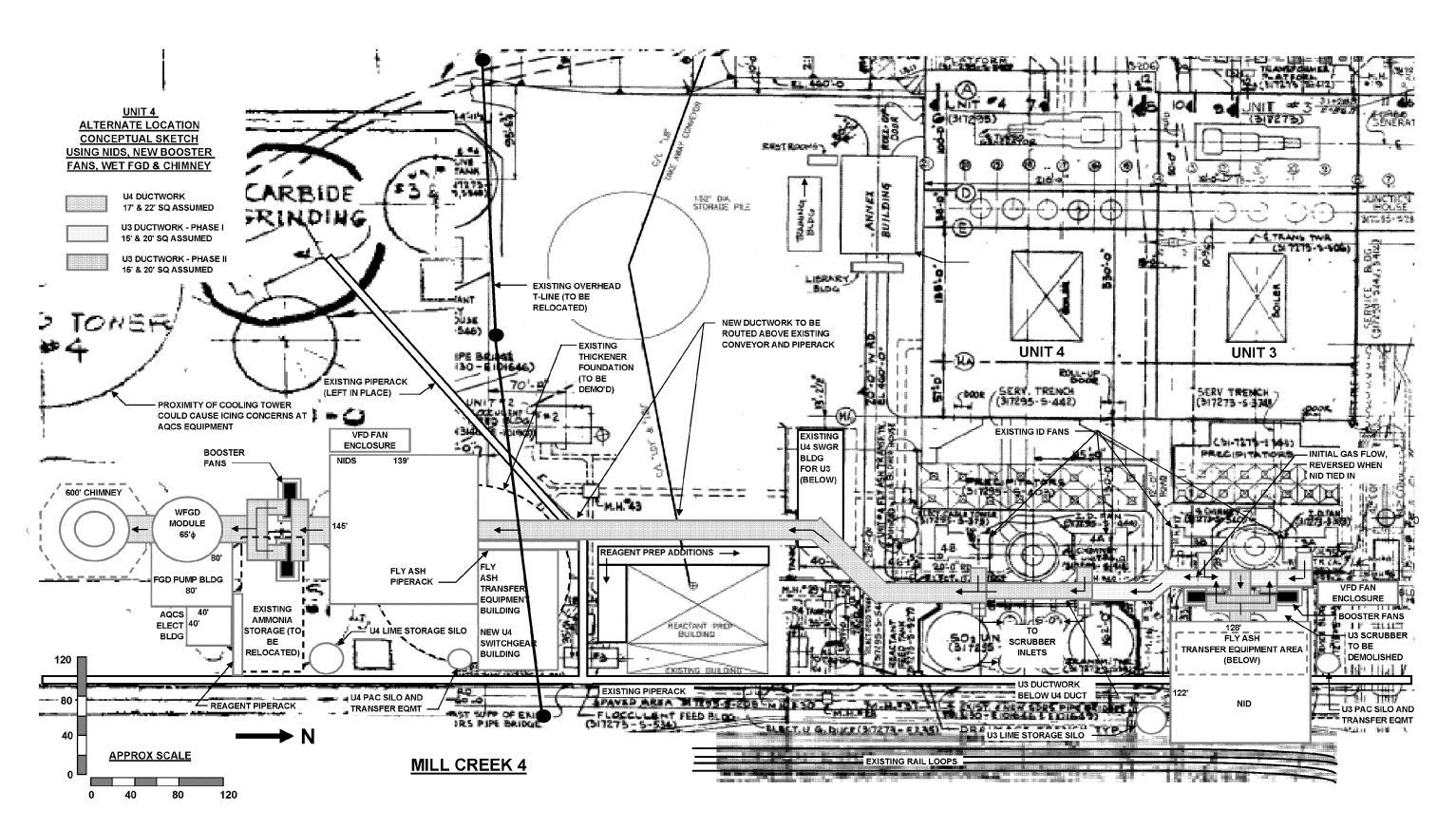
	А	В	С	D
1	LG&E/KU	LG&E and	KU	
2	AB	Alex Betz -	Mill Creek	
3	DS	Dave Smith	n - Ghent	
4	ES	Eileen Sau	nders	
5	GB	Greg Black		
6	GR	Gary Revle	tt	
7				
8				
9				
10				
11				
12				
13				
14				
15				
16				
17	<u>BV</u>	Black & Ve	atch (B&V)	
18	TH	Tim Hillma	n	
19	KL	Kyle Lucas		
20	AM	Anand Mar	nabaleshwai	rker
21	MK	Mike King		
22	RL	Rick Lausn	nan	
23	MW	M.R. Wehr	ly	
24	МН	Monty Hint	z	
25	JB	Jim Bayles	s	
26	JC	Jonathan C	Crabtree	

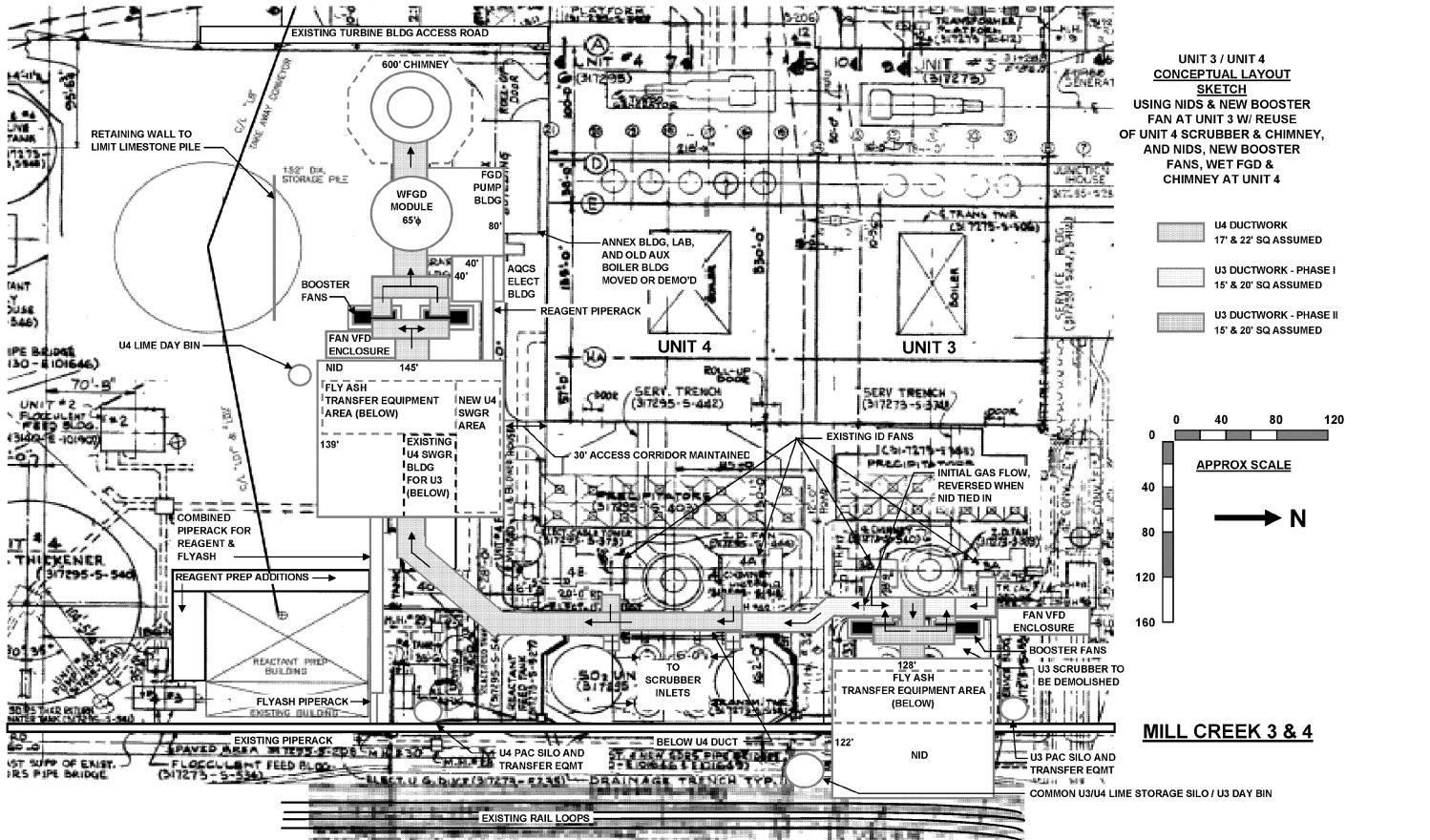
From:	Hillman, Timothy M.
То:	Saunders, Eileen
CC:	Jackson, Audrey; 168908 E.ON-AQC; Wehrly, M. R.; Crabtree, Jonathan D.; Lucas, Kyle J.; Mehta,
	Pratik D.; Mahabaleshwarkar, Anand; Lausman, Rick L.; Goodlet, Roger F.; Ballard, Michael W;
	Hintz, Monty E.
Sent:	10/27/2010 3:19:36 PM
Subject:	168908.41.0803 101027 - Mill Creek U4 Alternative AQC Arrangement Sketches for Nov 1st
	Conference Call
Attachments:	MC U3-U4 NID Sketch Alt.pdf; MC U3-U4 NID Sketch.pdf; MC U3-U4 PJFF Sketch Alt.pdf; MC U3-U4 PJFF Sketch.pdf

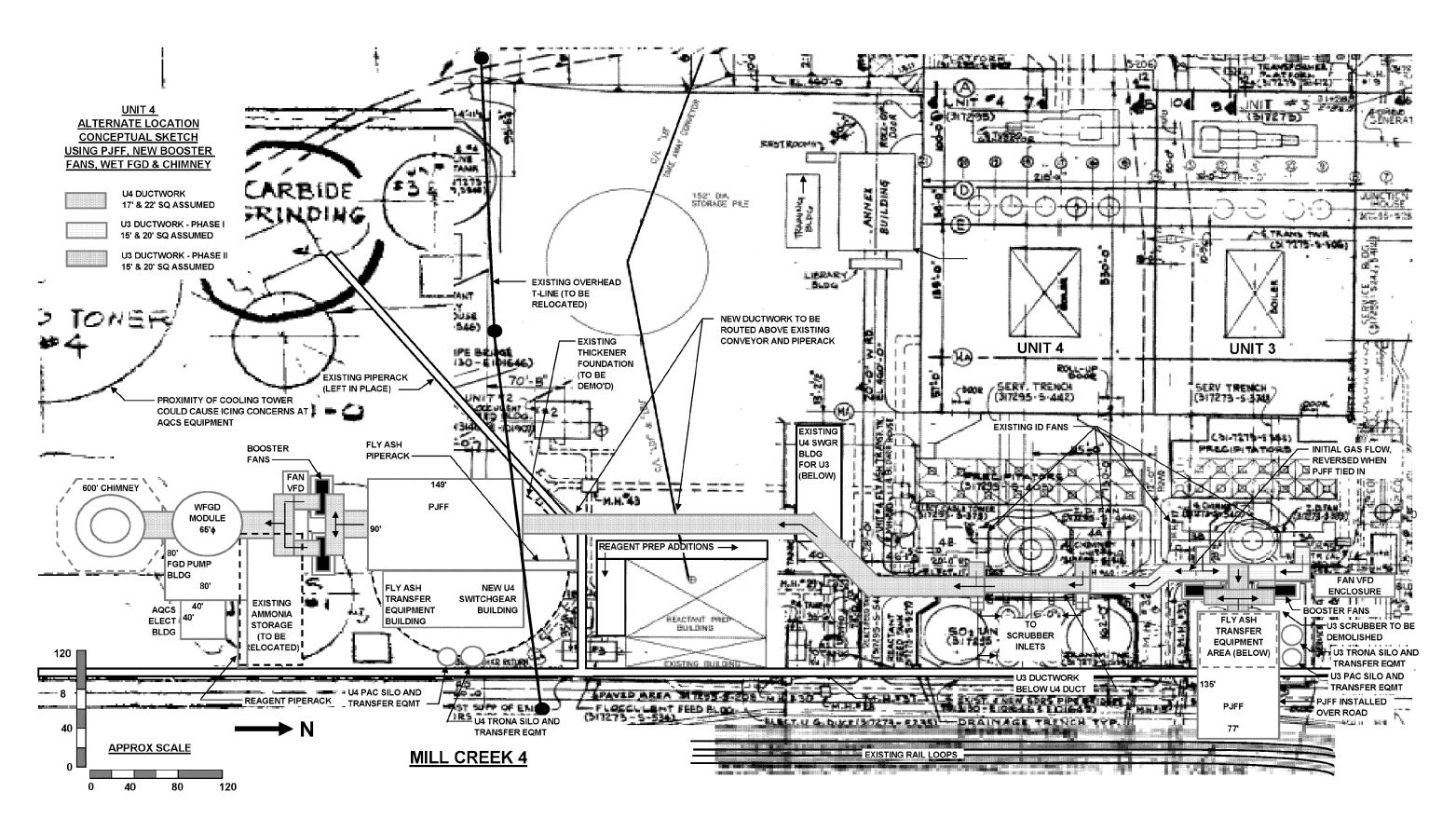
In preparation for our Nov 1st conference call, please find attached sketches of the potential Mill Creek U4 AQC arrangements. The sketches include both NID and PJFF versions of an east-west configuration along the south side of U4, and a north-south configuration in the old thickener area.

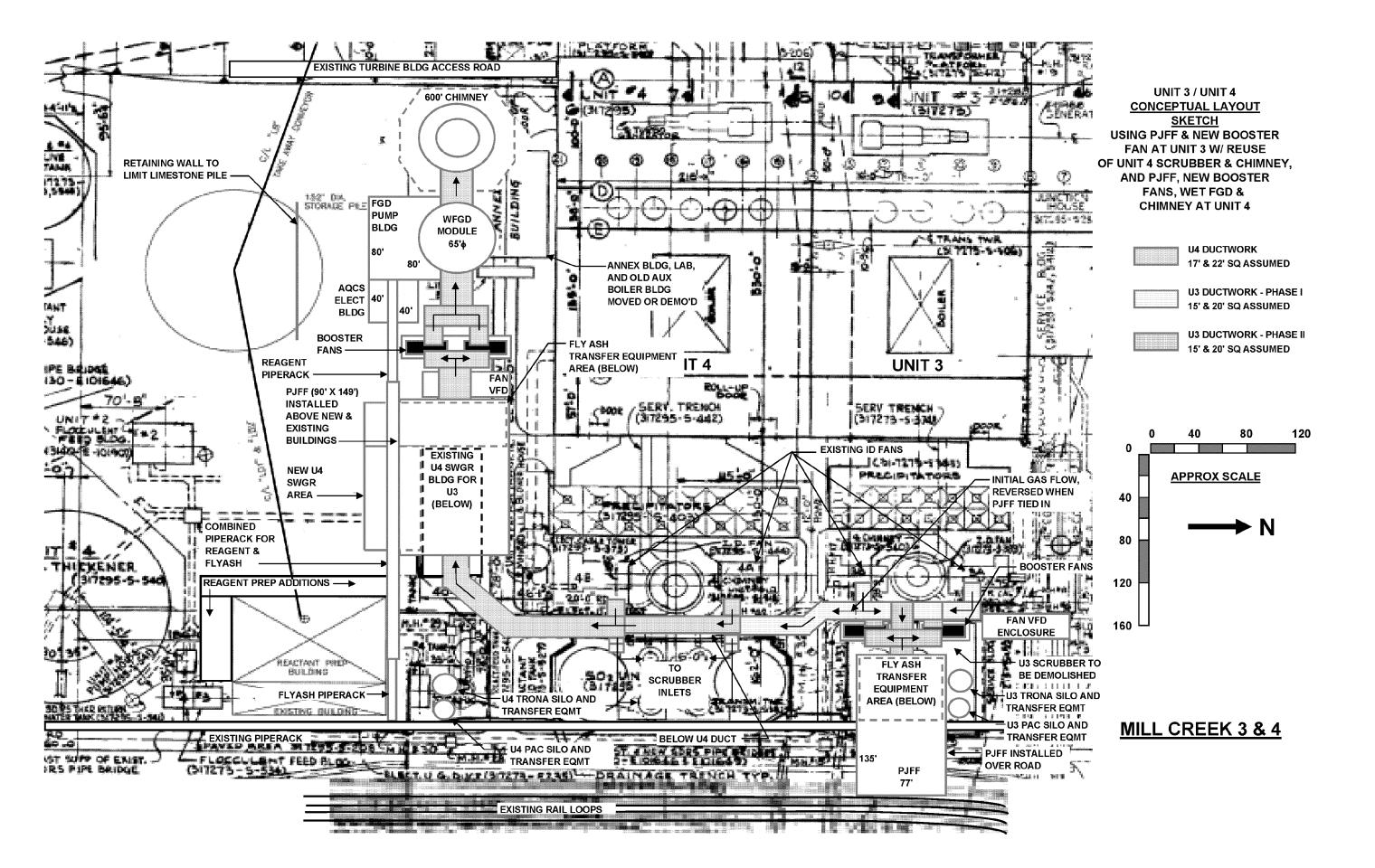
Best regards,

Tim Hillman | Project Manager Power Generation - Environmental Services Black & Veatch - Building a World of Difference™ 11401 Lamar Avenue Overland Park, KS 66211 Phone: (913) 458-7928 Emaik hillmantm@bv.com









From:	Hillman, Timothy M.
То:	Saunders, Eileen
CC:	Jackson, Audrey; 168908 E.ON-AQC; Wehrly, M. R.; Lucas, Kyle J.
Sent:	10/27/2010 3:23:07 PM
Subject:	168908.14.1000 101027 Draft Meeting Agendas for Mill Creek Validation and Brown Kickoff
Attachments:	EON Brown Kickoff Meeting Agenda.doc; EON Mill Creek Validation Meeting Agenda.doc

Please find attached draft meeting agendas for the Mill Creek validation meeting on Nov 9th, and the Brown Kickoff meeting Nov 10-11. Please advise of any comments or edits. Also, for the Mill Creek validation meeting, we anticipate you will distribute the electronic validation report to the E.ON meeting attendees, as we have an agenda item (# IV) to review the report during the meeting.

Best regards,

Tim Hillman | Project Manager Power Generation - Environmental Services Black & Veatch - Building a World of Difference™ 11401 Lamar Avenue Overland Park, KS 66211 Phone: (913) 458-7928 Ernaik hillmantm@by.com

AGENDA

Phase II Air Quality Control Study Brown Kickoff Meeting and Site Visit November 10 - 11, 2010 Location: Brown Generating Station

Day 1, November 10th, B&V arrives at approximately 8:30 am

- I. Introductions (Starts at 9 am)
- II. Project/Scope Description (E.ON Eileen S.)
- III. Environmental Drivers Presentation (E.ON Gary R.)
- IV. Phase I Study Results/AQC Overview Presentation (B&V Anand M.)
- V. Lunch (on site)
- VI. Begin Escorted Site Walk Down and Data Collection

Day 2, November 11th, B&V arrives at approximately 8:30 am

- I. Continue Escorted Site Walk Down and Data Collection
- II. Lunch (on site)
- III. Site Debriefing Meeting
- IV. Additional Walk Down Time if Required
- V. B&V Depart (no later than 4 pm)

AGENDA

Phase II Air Quality Control Study Mill Creek Validation Meeting November 9, 2010 Location: Mill Creek Generating Station

November 9th, B&V arrives at approximately 8:30 am

- I. Introductions (Starts at 9 am)
- II. Meeting Purpose (E.ON Eileen S.)
- III. Project Status and Background (B&V Tim H.)
- IV. AQC Validation Report Summary (B&V M.R. W.)
- V. AQC Validation Arrangement Presentation (B&V Anand M.)
- VI. Lunch (on site)
- VII. Open Discussion and Next Steps
- VIII. B&V Depart

From:	Lucas, Kyle J.
To:	Saunders, Eileen
CC:	Wehrly, M. R.; Hillman, Timothy M.; Mahabaleshwarkar, Anand; Mehta, Pratik D.; Crabtree, Jonathan
Sent:	D. 12/8/2010 2:45:55 PM
Subject:	168908 101208 - Example Mill Creek Unit 1 AQC Table
Attachments:	Mill Creek Unit 1.pdf

As discussed yesterday on our conference call with Scott Straight, please find attached a draft table containing a high level summary of Mill Creek Unit 1's AQC equipment. The table includes those pollutants from the Phase II project which we are targeting specific emissions reductions (illustrated in a percent removal). Also, the table includes a notation for certain AQC equipment which has the potential to provide a level of co-benefit control of certain pollutants (removal efficiencies not provided as they have not been calculated for this project). Please review this example table and provide your comments. Once we have these, we'll draft 17 other tables, one for each of the remaining coal-fired units. It would be helpful to receive your comments by COB today to allow us to complete these additional tables by Friday. Regards,

Kyle

Kyle Lucas | Environmental Permitting Manager Black & Veatch - Building a World of Difference™ 11401 Lamar Avenue Overland Park, KS 66211 Phone: (913) 458-9062 | Fax: (913) 458-9062 Ernaik Iucaskj@bv.com

This communication is intended solely for the benefit of the intended addressee(s). It may contain privileged and/or confidential information. If this message is received in error by anyone other than the intended recipient(s), please delete this communication from all records, and advise the sender via electronic mail of the deletion.

AQC Technologies

AQC Technologies for N	Mill Creek Unit 1	
Equipment	Pollutant Control	Removal Efficiency
Boiler with Existing Low NOx Burners and Existing Over-Fire Air	NO _x Control	(1)
New Neural Networks	CO Control	⁽²⁾
	PM Control	(3)
	NO _x Control	(4)
New SCR	NO _x Control	56.14% ⁽⁵⁾
	Hg Control	 ⁽⁶⁾
	SO ₃ Control	⁽⁷⁾
Existing Air Heater	SO ₃ Control	(8)
New Cold-Side Dry ESP	PM Control	⁽⁹⁾
	Hg Control	(10)
	Dioxin/Furan Control	(11)
New Ceshend Interview		
New Sorbent Injection	SO ₃ Control	93.91% ⁽¹²⁾
	HCl Control	(13)
	SO ₂ Control	
New PAC Injection	Hg Control	90% ⁽¹⁵⁾
	Dioxin/Furan Control	(16)
	SO ₃ Control	(1?)
New PJFF	PM Control	99.66% ⁽¹⁸⁾
	HC1 Control	(19)
	Hg Control	(20)
	Dioxin/Furan Control	(21)
	SO ₃ Control	(22)
Refurbished existing WFGD	SO ₂ Control	96% ⁽²³⁾
	HCl Control	98.64% ⁽²⁴⁾
	SO ₃ Control	(25)
	Hg Control	⁽²⁶⁾
Notes:		
 Combustion control provides co-benefit for NO_x removal. P. CO is an operational constraint which can be managed in op Ib/MBtu. Percentage removal efficiency can not be determin Neural network provides co-benefit for PM removal by redu 	timization process. Neural network	
(4) Neural network provides co-benefit for NO _x removal. Percent	0	considered.
 NO_x removal efficiency of SCR is based on NO_x inlet conce 0.139 lb/MBtu. 		
(6) SCR provides co-benefit for Hg removal by increasing the o considered.	xidation of Hg. Percentage ren	noval efficiency is not
(7) SCR increases the amount of SO_3 content in the flue gas by		
(8) Air heater provides co-benefit for SO_3 removal. Percentage :	•	
 (9) Cold-side dry ESP provides co-benefit for PM removal. Perc (10) Cold-side dry ESP provides co-benefit for Hg removal. Perc 		
(10) Cold-side dry ESP provides co-benefit for dioxin/furan remo		
 (12) SO₃ removal efficiency for sorbent injection is based on SO concentration of 5 ppmvd. 	•	•
(13) Sorbent injection provides co-benefit for HCl removal. Perc		
 (14) Sorbent injection provides co-benefit for SO₂ removal. Perce (15) Hg removal efficiency for PAC injection is based on Hg into of 1.07 lb/TBtu. 		
(16) PAC injection may reduce dioxin/furan up to 15×10^{-18} lb/M	1Btu. Percentage removal effic	iency can not be determined.
(17) DAC injection provides on henefit for SO removal Descent	e	•

- (18) PM removal efficiency for PJFF is based on PM inlet concentration of 8.746 lb/MBtu and PM outlet concentration of 0.03 lb/MBtu.
- (19) PJFF provides co-benefit for HCl removal. Percentage removal efficiency is not considered.
- (20) PJFF provides co-benefit for Hg removal. Percentage removal efficiency is not considered.
- (21) PJFF provides co-benefit for dioxin/furan removal. Percentage removal efficiency can not be determined.

(17) PAC injection provides co-benefit for SO₃ removal. Percentage removal efficiency is not considered.

- (22) PJFF provides co-benefit for SO₃ removal. Percentage removal efficiency is not considered.
- (23) Expected efficiency based on LG&E prediction.
- (24) HCl removal efficiency for WFGD is based on HCl inlet concentration of 0.147 lb/MBtu and HCl outlet concentration of 0.002 lb/MBtu.
- (25) WFGD provides co-benefit for SO₃ removal. Percentage removal efficiency is not considered.
- (26) WFGD provides co-benefit for Hg removal. Percentage removal efficiency is not considered.

From:	Crabtree, Jonathan D.
То:	Saunders, Eileen; Betz, Alex
CC:	Hillman, Timothy M.; Wehrly, M. R.; 168908 E.ON-AQC
Sent:	10/27/2010 7:00:54 PM
Subject:	168908. 41.0100 101027 Mill Creek Information Request - PDM Tables
Attachments:	Environmental Compliance Proj quality data.xlsx

Since it is getting late in eastern time, I am responding by email. I listened to your voicemail that Tim forwarded me regarding Table 1-4: Limestone Properties. The response below will hopefully clarify any questions you had in regards to Table 1-4. Also, your email mentioned you had questions regarding Table 1-2. If so, please feel free to call me at your convenience tomorrow at 913-458-2403 or send me an email. I'll be in the office tomorrow from 8:30am - 6:30pm EST.

Table 1-4:

The top half of the table "Dry Basis, Percent by Weight" has two columns: "% Guaranteed" and "Nominal". I filled out the "% Guaranteed" column based on the attached spreadsheet provided during Phase I. In PDMs from past projects, we have had the "nominal" column for typical/expected values. The highlighted values are old values from a past PDM. If E.ON has numbers readily available to replace them, please update the table those values. Otherwise, we can just delete that half of the column for this phase of the project. Additionally, information that is shown as crossed out and highlighted are values that are typically included in our PDM table but have not yet been provided. If this information is available, please update the table or we will just leave them out for this phase of the project.

The bottom half of the table "Bulk Density Design basis" has only a "Nominal" column. The values highlighted are standard numbers that B&V uses for Limestone Bulk Density. If E.ON has their own values for these parameters, please update the table or else we will just use the standard numbers at this time.

Please let me know if you have any further questions. And as I mentioned before, if you would like to discuss another table or info request, please give me a call or send me an email.

Thanks,

Jonathan D. Crabtree

Black & Veatch Corporation 11401 Lamar Avenue Overland Park, KS 66211 USA * CrabtreeJD@bv.com ((913) 458-2403

Building a World of Difference[®]

From: Saunders, Eileen [mailto:Eileen.Saunders@eon-us.com]
Sent: Wednesday, October 27, 2010 4:29 PM
To: Crabtree, Jonathan D.; Betz, Alex
Cc: Hillman, Timothy M.; Wehrly, M. R.; 168908 E.ON-AQC
Subject: RE: 168908. 41.0100 101012 Mill Creek Information Request from PDM

Jonathan,

I am working with Alex to complete Table 1-2 and I have a few clarifying questions. Would you please contact me at Ghent on 502-347-4023 sometime today or tomorrow morning? I also left Tim a voice mail detailing some of my questions.

Thanks,

Eileen

From: Crabtree, Jonathan D. [mailto:CrabtreeJD@bv.com]
Sent: Tuesday, October 12, 2010 5:33 PM
To: Betz, Alex
Cc: Saunders, Eileen; Hillman, Timothy M.; Wehrly, M. R.; 168908 E.ON-AQC
Subject: 168908. 41.0100 101012 Mill Creek Information Request from PDM

Alex,

As you may have recently seen, there are tables in the Mill Creek Project Design Memorandum (PDM) that were requested to be filled in or confirmed by E.ON. In response to Eileen's comments, we would like to add these fill-in tables from the PDM to the Information Request, which will hopefully clarify some of the existing requests.

Attached are the following four word documents:

Table 1-2 - Design Basis Water Analysis - This information was previously requested on the Information Request under "3. Plant Data g. Water analyses and supply information." This table is an example of the kind of information we are looking for and in what form it will be placed in the PDM. (PRIORITY LVL 4)

Table 1-4 - Limestone Properties - This information was previously requested on the Information Request under "3. Plant Data o. Need current limestone quality analysis." From Phase I of this project, we had information that filled out the "%Guaranteed" column but are still interested if you have information that can fill in the "Nominal" column or any of the values under "Bulk Density Design Basis". I reviewed the limestone quality you uploaded on i-backup and if you prefer those values could be used to fill in the first two rows under the "Nominal" column. (PRIORITY LVL 2)

Table 1-11 and 1-12 - Electrical Design Data and Electrical Equipment and System Voltages - This information could not be filled in based on previously supplied electrical information. If possible, it would be helpful if these values could be filled in and confirmed by someone on site or in the T&D group. (PRIORITY LVL 4)

Table 1-14 (mislabeled in PDM as 1-11) - Load Model - Recent operating information will be helpful when performing economic analysis of the different equipment options. (PRIORITY LVL 4)

Feel free to fill out the tables in the attached word documents or provide the necessary data to fill in these tables, whichever is easier for you. These tables can be placed in i-Backup or emailed to us.

Let me know if you have any questions.

Thanks,

Jonathan D. Crabtree

Black & Veatch Corporation 11401 Lamar Avenue Overland Park, KS 66211 USA * CrabtreeJD@bv.com ((913) 458-2403

Building a World of Difference[®]

From: Betz, Alex [mailto:Alex.Betz@eon-us.com]
Sent: Tuesday, October 12, 2010 3:12 PM
To: Crabtree, Jonathan D.
Cc: Saunders, Eileen; Hillman, Timothy M.; Wehrly, M. R.; 168908 E.ON-AQC
Subject: RE: 168908. 41.0100 101011 Mill Creek Information Request

Jonathan,

Sorry about forgetting the attachment yesterday. It should be attached this time.

We had already found one drawing on Unit 2 that was requested, so I am uploading it today. We will mark that one as being complete and if you find otherwise, please let me know.

We do have percent volume CO2 at the stack and I am in the process of getting that data (should be tomorrow). I am planning to get the year-to-date data, if you need more, let me know.

I'm not positive I can find testing results in those areas, but I would say they probably have been done before. I will try to find any test results I can.

I will get an uncorrupted version of "MC 3 SCR General Arrangt Plan Section E-20.pdf" uploaded tomorrow.

What address, and to whose attention, should the B&V Short Circuit Study be sent?

Thanks,

Alex Betz

(502) 933-6602 Office (502) 217-2286 Fax (502) 817-3733 Cell

From: Crabtree, Jonathan D. [mailto:CrabtreeJD@bv.com]
Sent: Monday, October 11, 2010 5:11 PM
To: Betz, Alex
Cc: Saunders, Eileen; Hillman, Timothy M.; Wehrly, M. R.; 168908 E.ON-AQC
Subject: 168908. 41.0100 101011 Mill Creek Information Request

Alex,

Thanks for the update. I believe your attachment did not make it on there with your email. Feel free to resend it or wait until your next update.

Regarding the plant arrangements, if the ones we requested are Unit 2 drawings, we already have clear copies of those and you do not need to rescan them. Unless you have additional Unit 1 plant arrangement drawings, we will assume we have everything we need and we can close that item.

Additionally, in response to the "Not measured" items on the data request (air heater leakage, precipitator leakage, and stack gas outlet oxygen percent) please provide information regarding the following (if available):

1) Do you have measurements of percent volume CO2 at the stack on any or all units?

2) Has the plant conducted any flue gas testing on any of the units at the air heater gas outlets and/or the cold-side ESPs? The type of information we would be looking for would again be percent volume O2 and/or CO2.

Lastly, in the priority 2 folder, the "MC 3 SCR General Arrangt Plan Section E-20.pdf" appears to be corrupted and we are unable to open it. If possible, please send another copy.

Thanks for your help,

Jonathan D. Crabtree

Black & Veatch Corporation 11401 Lamar Avenue Overland Park, KS 66211 USA * CrabtreeJD@bv.com ((913) 458-2403

Building a World of Difference[®]

From: Betz, Alex [mailto:Alex.Betz@eon-us.com]
Sent: Monday, October 11, 2010 2:59 PM
To: Wehrly, M. R.
Cc: Saunders, Eileen; Hillman, Timothy M.; Bayless, James W. III (Jim); 168908 E.ON-AQC; Crabtree, Jonathan D.
Subject: RE: 168908. 41.0143 101011 Mill Creek Information Request

M.R.,

Thanks for the feedback on these issues. I will get the AH info uploaded as soon as possible. We're looking for the prints you've listed below. We've found some, but they are not the latest revisions you've listed. Just for clarification, these prints you've listed are for Unit 2, not Unit 1.

Once again, the sheet is attached. There wasn't much that was added today, only 4 foundation prints under the Priority 2 folder.

Thanks,

Alex Betz

(502) 933-6602 Office (502) 217-2286 Fax (502) 817-3733 Cell

From: Wehrly, M. R. [mailto:WehrlyMR@bv.com]
Sent: Monday, October 11, 2010 10:03 AM
To: Betz, Alex
Cc: Saunders, Eileen; Hillman, Timothy M.; Bayless, James W. III (Jim); 168908 E.ON-AQC; Crabtree, Jonathan D.
Subject: 168908. 41.0143 101011 Mill Creek Information Request

Alex,

Sorry for any confusion on the Unit 1 Plant arrangements.

There are six Unit 1 PA drawings that just fuzz out to the point you can't read the characters when you blow them up to readable size. It may just be bad files or poor copies of good files. The six drawings are:

F-663-253-16, -16A, & 16B (drawings are actually numbered as F-663-253, shts 1 of 3, 2 of 3 & 3 of 3) F-663-254-12, -12A, & 12B (drawings are actually numbered as F-663-254, shts 1 of 3, 2 of 3 & 3 of 3)

Please do the best you can. If the originals are real light, they may never scan well.

I'll let you know if we need anything further on Limestone.

Thanks, M.R.

From: Betz, Alex [mailto:Alex.Betz@eon-us.com]
Sent: Friday, October 08, 2010 2:19 PM
To: Wehrly, M. R.
Cc: Saunders, Eileen; Hillman, Timothy M.; Bayless, James W. III (Jim); 168908 E.ON-AQC; Crabtree, Jonathan D.
Subject: RE: 168908. 41.0143 101005 Mill Creek RE: B&V Short Circuit Study

M.R.,

Attached is the updated spreadsheet for today. There is some confusion on the Unit 1 Plant Arrangement Drawings. If possible, please list the drawing numbers of the prints that are unreadable or the file names and I will look for better copies of those prints.

Also, please check the limestone analysis file | uploaded to see if that is the information you're looking for.

Thanks,

Alex Betz

(502) 933-6602 Office (502) 217-2286 Fax (502) 817-3733 Cell

From: Betz, Alex
Sent: Thursday, October 07, 2010 3:18 PM
To: 'Wehrly, M. R.'
Cc: Saunders, Eileen; Hillman, Timothy M.; Bayless, James W. III (Jim); 168908 E.ON-AQC; Crabtree, Jonathan D.
Subject: RE: 168908. 41.0143 101005 Mill Creek RE: B&V Short Circuit Study

M.R.,

Attached is the updated spreadsheet for today. A lot of information has been added. We are having trouble finding "Original/Operating performance data" for the Air Heaters. We do have actual operating data, but are not sure if that's what you're looking for. Please advise on that item.

The Excess O2 spreadsheet shows the actual data in 4 hour averages for the year to date. If you need more data, please let me know.

Thanks,

Alex Betz

(502) 933-6602 Office (502) 217-2286 Fax (502) 817-3733 Cell

From: Wehrly, M. R. [mailto:WehrlyMR@bv.com]
Sent: Wednesday, October 06, 2010 8:59 PM
To: Betz, Alex
Cc: Saunders, Eileen; Hillman, Timothy M.; Bayless, James W. III (Jim); 168908 E.ON-AQC; Crabtree, Jonathan D.
Subject: RE: 168908. 41.0143 101005 Mill Creek RE: B&V Short Circuit Study

Alex,

Thanks for the update.

Send the study when you can. With the transformer nameplate pictures/drawings, we should be able to get started on the electrical review.

I've forwarded the structural steel study information on to Monty and if we think it will be useful, we'll try to get it from our storage. M.R.

From: Betz, Alex [mailto:Alex.Betz@eon-us.com]
Sent: Wednesday, October 06, 2010 2:23 PM
To: Wehrly, M. R.
Cc: Saunders, Eileen; Hillman, Timothy M.; Bayless, James W. III (Jim); 168908 E.ON-AQC; Crabtree, Jonathan D.
Subject: RE: 168908. 41.0143 101005 Mill Creek RE: B&V Short Circuit Study

M.R.,

I am in the process of getting you a copy of the study, but I doubt it will be to you by Friday.

The attached sheet shows everything that I've uploaded to the website. Notice that some of the items could not be found either because we don't measure them, can't find them, or they don't exist. For the MC3 FD Fan Curve and MC1 & MC2 ID Booster Fan Curves, please see the comments in the "Completed" column.

I did find a structural report on Unit 3 FGD from 1993 by B&V, but it does not look that helpful, especially since it's from 1993. The cover letter is attached which shows the B&V Project and File number for you to reference in the B&V files if you think it would be valuable.

Thanks,

Alex Betz

(502) 933-6602 Office (502) 217-2286 Fax (502) 817-3733 Cell

From: Wehrly, M. R. [mailto:WehrlyMR@bv.com]
Sent: Tuesday, October 05, 2010 10:22 PM
To: Betz, Alex
Cc: Saunders, Eileen; Hillman, Timothy M.; Bayless, James W. III (Jim); 168908 E.ON-AQC; Crabtree, Jonathan D.
Subject: 168908. 41.0143 101005 Mill Creek RE: B&V Short Circuit Study

Alex,

Thanks for finding this information. Yes we can still use SKM although we have a newer version and we'd have to update the data anyway. Our Ann Arbor office told us they have the SKM model disks also, so we can get them from them if we need to. Just a copy of the report would do it for now. Thanks, M.R.

From: Betz, Alex [mailto:Alex.Betz@eon-us.com] Sent: Tuesday, October 05, 2010 12:16 PM To: Wehrly, M. R. Cc: Saunders, Eileen; Hillman, Timothy M. Subject: B&V Short Circuit Study

M.R.,

I have located the short circuit study, but I also found out from the guy who has the study that he has a model in an SKM (PTW) format. I think I remember you mentioning that format during the conference call yesterday, but don't remember if you said you could use that or couldn't use that, so please let me know.

Thanks,

Alex Betz

Mechanical Engineer II LG&E - Mill Creek Station 14660 Dixie Hwy Louisville, KY 40272 (502) 933-6602 Office (502) 217-2286 Fax (502) 817-3733 Cell

The information contained in this transmission is intended only for the person or entity to which it is directly addressed or copied. It may contain material of confidential and/or private nature. Any review, retransmission, dissemination or other use of, or taking of any action in reliance upon, this information by persons or entities other than the intended recipient is not allowed. If you received this message and the information contained therein by error, please contact the sender and delete the material from your/any storage medium.

The information contained in this transmission is intended only for the person or entity to which it is directly addressed or copied. It may contain material of confidential and/or private nature. Any review, retransmission, dissemination or other use of, or taking of any action in reliance upon, this information by persons or entities other than the intended recipient is not allowed. If you received this message and the information contained therein by error, please contact the sender and delete the material from your/any storage medium.

The information contained in this transmission is intended only for the person or entity to which it is directly addressed or copied. It may contain material of confidential and/or private nature. Any review, retransmission, dissemination or other use of, or taking of any action in reliance upon, this information by persons or entities other than the intended recipient is not allowed. If you received this message and the information contained therein by error, please contact the sender and delete the material from your/any storage medium.

The information contained in this transmission is intended only for the person or entity to which it is directly addressed or copied. It may contain material of confidential and/or private nature. Any review, retransmission, dissemination or other use of, or taking of any action in reliance upon, this information by persons or entities other than the intended recipient is not allowed. If you received this message and the information contained therein by error, please contact the sender and delete the material from your/any storage medium.

The information contained in this transmission is intended only for the person or entity to which it is directly addressed or copied. It may contain material of confidential and/or private nature. Any review, retransmission, dissemination or other use of, or taking of any action in reliance upon, this information by persons or entities other than the intended recipient is not allowed. If you received this message and the information contained therein by error, please contact the sender and delete the material from your/any storage medium.

The information contained in this transmission is intended only for the person or entity to which it is directly addressed or copied. It may contain material of confidential and/or private nature. Any review, retransmission, dissemination or other use of, or taking of any action in reliance upon, this information by persons or entities other than the intended recipient is not allowed. If you received this message and the information contained therein by error, please contact the sender and delete the material from your/any storage medium.

	A	В	С	D	E	F	G	Н		J	К	L	М	N	0
1	E.ON U	J.S. Cor	porate Fu	els											
2	Environ	mental Co	ompliance P	roject - Co	oal Qua	lity Da	ta								
3	5/3/10														
4															
5												Ultim	ate		
-															
6	Coal Qua	lity Averag	e for 2009	Moisture	Ash AR	Volatile AR	ixed Carbon A	BTU AR	Sulfur AR	Alkalinity AF	Carbon AR	lydrogen AF	litrogen AF	Oxygen ARI	uminum Oxic
7				%	%	%	%	BTU/lb	%	mg/L	%	%	%	%	%
8		Brown Aver	age	6.01	10.62	36.72	46.65	12,403	1.51	0.19	69.39	4.67	1.37	6.42	27.93
9									2.44		100.00				
10	(Green River A	verage	10.55	8.60	36.71	44.15	11,827	2.36	0.21	66.00	4.46	1.34	6.69	19.54
11		Cono Dun Av		13.59	10.36	34.92	41.13	40.022	3.99 2.72	0.21	100.00 60.83	4.18	1.34	6.99	23.42
12 13		Cane Run Av	erage	13.59	10.30	J4.9Z	41.13	10,933	4.97	0.21	100.00	4.10	1.34	0.99	23.42
14		Ghent Aver	200	10.77	11.27	35.66	42.30	11,286	2.81	0.22	62.70	4.31	1.27	6.88	21.41
15				10.17	11.21	33.00	42.50	11,200	4.98	V.22	100.00	1,7,1	1.21	0.00	21.41
16		Mill Creek Av	erage	11.43	11.36	35.68	41.54	11,115	3.02	0.23	61.67	4.22	1.28	7.01	20.89
17								,	5.44		100.00				
18	Tr	imble County	Average	10.30	11.96	35.67	42.07	11,261	3.09	0.24	62.36	4.31	1.26	6.72	22.62
19			_						5.48		100.00				
20															
21															
22	JTYPICAL	/Average C	uality for Futu	ure Coals											
23	Ghent, Mill	Creek, Cane	e Run, Trimble C	11.00	12.00	36.00	42.00	11,200	3.36	0.22	61.21	4.28	1.27	6.89	21.69
24					12100			,200	6.00		100.01			0.00	
25	Bro	wn Low Su	fur Coal	6.50	11.50	37.00	47.00	12,000	1.50	0.19	68.04	4.67	1.37	6.42	27.93
26	1				· · · · · ·			_,	2.50		100.00				
27	6	reen River A	Verage	10.50	9.00	37.00	44.00	11,600	2.60	0.21	65.41	4.46	1.34	6.69	19.45
27			verage	10.30	3.00	57.00	44.00	11,000	4.48	0.21	100.00	4.40	1.54	0.09	13.43
29		PRB for TC2	Blend	28.00	7.00	36.00	30.00	8,500	0.60	0.40	48.00	3.53	0.86	12.01	18.00
30			DIGIN	20.00	7.00	30.00	30.00	0,000	0.00	0.40	100.00	5.55	0.00	12.01	10.00
L 30	I										100.00				

1	AB AC AD	Z AA	Y	Х	W	V	U	Т	S	R	Q	Р	
3 Anthony Anth													1
4 0 Asti Analysis Asti Analysis 6 arium Oxicalcium Oxid ron Oxide agresium Oxidinganese Oxiephorus Pentovtassium Oxid licon Dioxiedium Oxiculfur Trioxianium Diox Silica Undetermined Antimony, SEAra 7 %													2
6 Ash Analysis 6 arium Oxicalcium Oxic Iron Oxide agnesium Oxianganese Oxisphorus Pentovotassium Oxid licon Dioxiodium Oxicorontium Oxiculfur Trioxianium Diox Silica Undetermined Antimony, SEArs 7 %													3
6 arium Oxicalcium Oxid iron Oxide agnesium Oxianganese Oxisphorus Pento/otassium Oxid licon Dioxiofdium Oxid/Irur Trioxianium Diox Silica Undetermined Antimony, SEArs 7 % </td <td></td> <td>4</td>													4
$ \begin{array}{c ccccccccccccccccccccccccccccccccccc$						sh Analysis	A				1	1	5
$ \begin{array}{c ccccccccccccccccccccccccccccccccccc$													
$ \begin{array}{c ccccccccccccccccccccccccccccccccccc$	iox Silico Undetermined Antimony	ulfur Trioxionium Diox	rontium Ovid	odium Oxid		otossium Oxid	nhorus Bontov			Iron Ovido	alaium Oxic	orium Ovic	6
$ \begin{array}{c ccccccccccccccccccccccccccccccccccc$	-							-	-				
$ \begin{array}{c ccccccccccccccccccccccccccccccccccc$													8
$\begin{array}{c ccccccccccccccccccccccccccccccccccc$													9
$\begin{array}{c ccccccccccccccccccccccccccccccccccc$	8 67.72 1.0	2.47 1.08	0.04	0.77	49.61	2.41	0.21	0.04	0.91	19.97	2.89	0.06	
$\begin{array}{c ccccccccccccccccccccccccccccccccccc$	0 64.72 0.47 1.5	0.05 1.10	0.05	0.24	45.05	2.62	0.24	0.02	0.00	22.04	4.04	0.05	⊢ – – +
14 0.07 2.70 21.39 0.89 0.04 0.24 2.24 46.56 0.52 0.05 2.58 1.07 65.14 0.25 1.00 15 16 0.08 3.41 21.84 0.92 0.04 0.27 2.37 45.26 0.48 0.04 3.36 1.00 63.44 0.04 1.12 16 0.08 3.41 21.84 0.92 0.04 0.27 2.37 45.26 0.48 0.04 3.36 1.00 63.44 0.04 1.12 17	0 04.72 0.17 1.3	0.95 1.10	0.05	0.51	45.95	2.03	0.24	0.05	0.99	22.91	1.21	0.05	
$\begin{array}{c ccccccccccccccccccccccccccccccccccc$	7 65.14 0.25 1.0	2.58 1.07	0.05	0.52	46.56	2.24	0.24	0.04	0.89	21.39	2.70	0.07	
17													15
18 0.08 2.57 22.23 0.92 0.04 0.29 2.39 45.09 0.45 0.06 2.24 1.01 63.70 0.94 19	0 63.44 0.04 1.1	3.36 1.00	0.04	0.48	45.26	2.37	0.27	0.04	0.92	21.84	3.41	0.08	
19	1 63 70 0.0	2 24 1 01	0.06	0.45	45.00	2 30	0.20	0.04	0.02	22.23	2.57	0.09	
20	0.9	2.24 1.01	0.00	0.45	43.09	2.35	0.25	0.04	0.92	22.23	2.51	0.00	10
22													20
23 0.07 2.74 21.80 0.91 0.04 0.26 2.33 45.88 0.48 0.05 2.58 1.04 64.37 0.12 1.05 24													21
24													22
24													
24													
25 0.13 1.40 12.63 0.84 0.03 0.35 2.21 51.11 0.33 0.15 1.09 1.55 77.53 0.25 0.76 26	4 64.37 0.12 1.0	2.58 1.04	0.05	0.48	45.88	2.33	0.26	0.04	0.91	21.80	2.74	0.07	23
26 27 0.06 2.89 19.90 0.91 0.04 0.21 2.41 49.65 0.77 0.04 2.47 1.08 67.72 0.13 1.07 28 28 28 28 28 29 20													
27 0.06 2.89 19.90 0.91 0.04 0.21 2.41 49.65 0.77 0.04 2.47 1.08 67.72 0.13 1.07 28	<u>5 (1.53 0.25 0.7</u>	1.09 1.55	0.15	0.33	51.11	2.21	0.35	0.03	0.84	12.63	1.40	0.13	$ \rightarrow$
28 1													$ \rightarrow $
	<u>8 67.72 0.13 1.0</u>	2.47 1.08	0.04	0.77	49.65	2.41	0.21	0.04	0.91	19.90	2.89	0.06	27
	0 58.00 2.0	11 00 1 20	0.40	1.60	40.27	0 90	0.50	0.03	3 60	5 10	17.00	0.40	
		11.00 1.20	0.40	1.00	40.27	0.30	0.50	0.00	0.00	5.10	17.00	0.40	30

	AF	AG	AH	Al	AJ	AK	AL	AM	AN	AO	AP	AQ	AR	AS
1														
2														
3														
4														
5					Trac	e Elemer	nts							
6	Barium, Ba	Cadmium, Co	Chlorine, Cl	Chromium, Cr	Flourine, Fl	Lead, Pt	Magnesium, Mg	Mercury, Hç	Nickel, Ni S	elenium, Se	Strontium, Sı	Vanadium, V	Zinc, Zn	
7	ppm	ppm	ppm	ppm	ppm	ppm	ppm	ppm	ppm	ppm	ppm	ppm	ppm	
8 9	115	0.08	863	20	85	8	547	0.12	15	4.73	135	31	14	
10	49	0.30	1,845	17	71	11	509	0.10	14	1.93	30	40	50	
11														
12 13	63	0.20	155	23	86	12	721	0.09	29	2.32	58	48	32	
14	72	0.60	964	21	93	12	663	0.13	19	3.16	56	40	44	
15					400	40		0.40					- 4	
16 17	77	0.68	622	23	102	10	703	0.13	20	2.65	47	37	51	
18	79	0.89	624	25	108	11	693	0.12	21	3.02	67	39	59	
19 20														
20														
22														
23	74	0.65	1,600	23	98	11	684	0.12	20	2.94	56	40	48	
24						-								
25	115	0.08	863	20	85	8	547	0.12	15	4.73	135	31	14	
26 27	49	0.30	1,845	17	71	11	509	0.10	14	1.93	30	40	50	
28														
29 30	270	1.40	125	10	63	4	1,525	0.08	7	2.00	250	28	11	
30														

2 M 3 4 5 6 7 8 9 10	imesto Iill Cree	one Qua ek, Trimb	l ity le Count	y and Gh	ont													
3 4 5 6 7 8 9 10	1ill Cree	ek, Trimb	le Count	y and Gh	ont													
4 5 7 8 9 10					ent													
6 7 8 9 10																		
6 7 8 9 10					C 4 C		L	erren zi	* 1									
6 7 8 9 10				ş	6.1 <u>S</u>	<u>pecific</u>	ations.	The	limes	stone	è de	elivere	d here	under	shall	conform	n to th	e folle
8 9 10						-												
9 10				• ~	-													
10			sp	ecifica	tions (on a "d	ry" bas	is:										
							•											
11																		
12																		
13				Į.	Active	Ingred	lient Pr	morti	one			(<u>%) Gu</u>	arante	ьđ			
15				<u>r</u>	LOUIVO	<u>III și Cu</u>		oporu	ous			7	<u>/0/ \u</u>	ananne				
12 13 14 15 16 17																		
				S	urface	Moist	ure					7	0.0% M	lavimi	m			
18				5	'HI.I.UVV	· LVENDEDE	UL U						•070 IV	IGAIIII	41.51			
19																		
20				C	aCO_3							G	0.0%	Minim	um *			
22				~	~~~~~~~~~~~~~~~~~~~~~~~~~~~~~~~~~~~~~~								0.0703		. 1 . 4. 8. 18. 19.			
18 19 20 21 22 23 24 25 26 27																		
24				\mathbb{N}	4gCO ₃	p						6	5.0% M	laxim	m			
25					-8	,									***			
26																		
28				S	iO_2							3	.5% N	faxim	m			
29													www.c.wc.uc.		····			
28 29 30 31																		
31				F	e_2O_3							1	.5% M	faxim	ım			
32					J J.							-						
32 33 34 35 36 37 38 39																		
35				A	d_2O_3							4	.30%]	Maxin	num			
36					~ /													
37																		
38				Ir	nerts							7	1.0% M	faximı	ım			
39																		
40 41				1.444														
42				F	lourid	e						5	500 PP	М				
43																		
42 43 44 45 46 47														_				
45				C	hloide	2S						5	50PPN	М				
46																		
4/				-			-											
48 49				В	ond W	vork In	dex					1	2 Max	imum				
50																		

	R	S
1		_
2		
2		
4		
5		
6	owing	
7		
8		
9		
10		
11		
12		
13		
14		
15		
16 17		
18		
19		
20		
21		
22		
23		
24		
25		
26		
27		
28		
29 30		
31		
32		
33		
34		
35		
36		
37		
38		
39		
40		
41		
42 43		
43		
44		
46		
47		
48		
49		
50		

	Α	В	C	D	E	F	G	Н		J	K	L	М	N	0	Р	Q
51				säe	1717 E	N 88	1 11	•. y		•	3	· ·			•		~ ~
52				· W ·	I ne c	seller s	nall us	ie its d	est em	orts to	supply	y limes	stone c	ontain	ıng a ı	minimi	um of 9
53				C	CaCO ₃												
54 55				-		•											
56																	
57																	
58			1	1		1	1	1			1	1		1			1

	R	S
51		
52	2.0%	
53		
52 53 54 55 56		
55		
56		
57		
58		

	A	В	С	D	E	F	G	Н		J	К	L	M	N	0	Р	Q
1	Limesto	one Qua	lity														
2	Brown																
3																	
3 4 5																	
5																	
67				S (6.1 S	pecific	ations.	The	limes	stone d	elivere	d here	under :	shall (conform	n to th	e folle
6 7 8 9 10				0	<u></u>	•											
9																	
10			spe	ecifica	tions c	m an ":	as rece	ived"	basis:								
11			1														
12																	
13					Active	Ingred	ient Pr	oporti	ons		C	%) Gu	arantee	ed			
14						<u>(</u> +						ก่างหนังหมู่ใหม่องการสารเหมาะการ					
13 14 15 16 17																	
17				Si	urface	Moist	ure				4	.0% M	laximu	um			
18																	
19																	
20				C	aCO ₃						9	2.0% I	Minim	um			
21																	
23																	
24				\mathbf{M}	fgCO ₃						6	$.0\%{ m M}$	laximu	ım			
18 19 20 21 22 23 24 25 26 27					L												
26																	
27				Si	iO ₂						3	.5% M	laximu	m			
28					2												
30																	
31				Fe	e_2O_3						1	.0% M	laximu	m			
32																	
33					~		~ ~ `						· .				
34				R	$_2O_3(A$	$1_2O_3 + F$	e_2O_3)					90% Tj	ypical				
36							•					_					
28 29 30 31 32 33 34 35 36 37 38 39 40 41				~									r +				
38				S								05% M	laximu	ım			
39																	
40				тэ	0												
41				\mathbf{P}_2	205						.4	40% M	laximu	lm			
43																	
42 43 44 45 46 47					11	NT. A.	77 AS				-	002 3					
45				A	ікан (Na_2O+	К ₂ О)				L	.0% M	laximu	m			
46																	
47					10								r •				
48 49				A	$1_{2}O_{3}$						1	.5% M	laximu	m			
49 50		1			I	I	I	I	I		1	I	I	1	1	1	1
50				1	1	1	1	1	1		1	1	1	1		1	

1 - 1 - 2 - 3 - 4 - 5 6 7 7 8 9 10 11 11 12 13 14 15 16 17 18 19 20 21 22 23 24 25 26 27 28 29 30 31 32 33 34 35 36 37 38 39 40 41 42 43 44 45 46 47 48 49 50	ſ		R	S
2	ŀ		N	<u> </u>
3	ļ			
4 5 6 7 8 9 10 11 12 13 14 15 16 17 18 19 20 21 22 23 24 25 26 27 28 29 30 31 32 33 34 35 36 37 38 39 40 41 42 43 44 45 46 47 48 49	ļ	2		
5 6 7 8 9 10 11 12 13 14 15 16 17 18 19 20 21 22 23 24 25 26 27 28 29 30 31 32 33 34 35 36 37 38 39 40 41 42 43 44 45 46 47 48 49				
6 7 8 9 10 11 12 13 14 15 16 17 18 19 20 21 22 23 24 25 26 27 28 29 30 31 32 33 34 35 36 37 38 39 40 41 42 43 44 45 46 47 48 49		4		
7 WIIIg 8 9 10 11 12 13 14 15 16 17 18 19 20 21 22 23 24 25 26 27 28 29 30 31 32 33 34 35 36 37 38 39 40 41 42 43 44 45 46 47 48 49		5		
$ \begin{array}{r} 8 \\ 9 \\ 10 \\ 11 \\ 12 \\ 13 \\ 14 \\ 15 \\ 16 \\ 17 \\ 18 \\ 19 \\ 20 \\ 21 \\ 22 \\ 23 \\ 24 \\ 25 \\ 26 \\ 27 \\ 28 \\ 29 \\ 30 \\ 31 \\ 32 \\ 33 \\ 34 \\ 35 \\ 36 \\ 37 \\ 38 \\ 39 \\ 40 \\ 41 \\ 42 \\ 43 \\ 44 \\ 45 \\ 46 \\ 47 \\ 48 \\ 49 \\ 49 \\ 49 \\ 4 $	ļ		wing	
9 10 11 12 13 14 15 16 17 18 19 20 21 22 23 24 25 26 27 28 29 30 31 32 33 34 35 36 37 38 39 40 41 42 43 44 45 46 47 48 49	ļ	7		
$ \begin{array}{r} 10 \\ 11 \\ 12 \\ 13 \\ 14 \\ 15 \\ 16 \\ 17 \\ 18 \\ 19 \\ 20 \\ 21 \\ 22 \\ 23 \\ 24 \\ 25 \\ 26 \\ 27 \\ 28 \\ 29 \\ 30 \\ 31 \\ 32 \\ 33 \\ 34 \\ 35 \\ 36 \\ 37 \\ 38 \\ 39 \\ 40 \\ 41 \\ 42 \\ 43 \\ 44 \\ 45 \\ 46 \\ 47 \\ 48 \\ 49 \\ 49 \\ 49 \\ 4 4 45 46 \\ 47 48 \\ 49 49 4 4 45 46 47 48 49 4 4 4 4 4 $	ŀ	8		
$ \begin{array}{c} 11\\ 12\\ 13\\ 14\\ 15\\ 16\\ 17\\ 18\\ 19\\ 20\\ 21\\ 22\\ 23\\ 24\\ 25\\ 26\\ 27\\ 28\\ 29\\ 30\\ 31\\ 32\\ 33\\ 34\\ 35\\ 36\\ 37\\ 38\\ 39\\ 40\\ 41\\ 42\\ 43\\ 44\\ 45\\ 46\\ 47\\ 48\\ 49\\ \end{array} $	ł			
$ \begin{array}{r} 12 \\ 13 \\ 14 \\ 15 \\ 16 \\ 17 \\ 18 \\ 19 \\ 20 \\ 21 \\ 22 \\ 23 \\ 24 \\ 25 \\ 26 \\ 27 \\ 28 \\ 29 \\ 30 \\ 31 \\ 31 \\ 32 \\ 33 \\ 34 \\ 35 \\ 36 \\ 37 \\ 38 \\ 39 \\ 40 \\ 41 \\ 42 \\ 43 \\ 44 \\ 45 \\ 46 \\ 47 \\ 48 \\ 49 \\ 49 \\ 49 \\ 4 4 45 46 47 48 49 4 4 45 46 47 48 49 4 4 4 4 4 $	ł	10		
$ \begin{array}{c} 13 \\ 14 \\ 15 \\ 16 \\ 17 \\ 18 \\ 19 \\ 20 \\ 21 \\ 22 \\ 23 \\ 24 \\ 25 \\ 26 \\ 27 \\ 28 \\ 29 \\ 30 \\ 31 \\ 32 \\ 33 \\ 34 \\ 35 \\ 36 \\ 37 \\ 38 \\ 39 \\ 40 \\ 41 \\ 42 \\ 43 \\ 44 \\ 45 \\ 46 \\ 47 \\ 48 \\ 49 \\ \end{array} $	ł	10		
$ \begin{array}{r} 15 \\ 16 \\ 17 \\ 18 \\ 19 \\ 20 \\ 21 \\ 22 \\ 23 \\ 24 \\ 25 \\ 26 \\ 27 \\ 28 \\ 29 \\ 30 \\ 31 \\ 32 \\ 33 \\ 34 \\ 35 \\ 36 \\ 37 \\ 38 \\ 39 \\ 40 \\ 41 \\ 42 \\ 43 \\ 44 \\ 45 \\ 46 \\ 47 \\ 48 \\ 49 \\ 49 \\ 49 \\ 4 4 4 4 4 $	ł	12		
$ \begin{array}{r} 15 \\ 16 \\ 17 \\ 18 \\ 19 \\ 20 \\ 21 \\ 22 \\ 23 \\ 24 \\ 25 \\ 26 \\ 27 \\ 28 \\ 29 \\ 30 \\ 31 \\ 32 \\ 33 \\ 34 \\ 35 \\ 36 \\ 37 \\ 38 \\ 39 \\ 40 \\ 41 \\ 42 \\ 43 \\ 44 \\ 45 \\ 46 \\ 47 \\ 48 \\ 49 \\ 49 \\ 49 \\ 4 4 4 4 4 $	ŀ	14		
$ \begin{array}{r} 16 \\ 17 \\ 18 \\ 19 \\ 20 \\ 21 \\ 22 \\ 23 \\ 24 \\ 25 \\ 26 \\ 27 \\ 28 \\ 29 \\ 30 \\ 31 \\ 32 \\ 33 \\ 34 \\ 35 \\ 36 \\ 37 \\ 38 \\ 39 \\ 40 \\ 41 \\ 42 \\ 43 \\ 44 \\ 45 \\ 46 \\ 47 \\ 48 \\ 49 \\ 49 \\ 49 \\ 4 4 $	ŀ	14		
17 18 19 20 21 22 23 24 25 26 27 28 29 30 31 32 33 34 35 36 37 38 39 40 41 42 43 44 45 46 47 48 49	ŀ	16		
18 19 20 21 22 23 24 25 26 27 28 29 30 31 32 33 34 35 36 37 38 39 40 41 42 43 44 45 46 47 48 49	ł	17		
19 20 21 22 23 24 25 26 27 28 29 30 31 32 33 34 35 36 37 38 39 40 41 42 43 44 45 46 47 48 49	ŀ	18		
20 21 22 23 24 25 26 27 28 29 30 31 32 33 34 35 36 37 38 39 40 41 42 43 44 45 46 47 48 49	ľ	19		
21 22 23 24 25 26 27 28 29 30 31 32 33 34 35 36 37 38 39 40 41 42 43 44 45 46 47 48 49	ľ	20		
22 23 24 25 26 27 28 29 30 31 32 33 34 35 36 37 38 39 40 41 42 43 44 45 46 47 48 49	ľ	21		
23 24 25 26 27 28 29 30 31 32 33 34 35 36 37 38 39 40 41 42 43 44 45 46 47 48 49	ľ	22		
24 25 26 27 28 29 30 31 32 33 34 35 36 37 38 39 40 41 42 43 44 45 46 47 48 49	Ī	23		
26 27 28 29 30 31 32 33 34 35 36 37 38 39 40 41 42 43 44 45 46 47 48 49	[24		
27 28 29 30 31 32 33 34 35 36 37 38 39 40 41 42 43 44 45 46 47 48 49	[25		
28 29 30 31 32 33 34 35 36 37 38 39 40 41 42 43 44 45 46 47 48 49				
29 30 31 32 33 34 35 36 37 38 39 40 41 42 43 44 45 46 47 48 49	ļ	27		
30 31 32 33 34 35 36 37 38 39 40 41 42 43 44 45 46 47 48 49	ļ	28		
31 32 33 34 35 36 37 38 39 40 41 42 43 44 45 46 47 48 49		29		
32 33 34 35 36 37 38 39 40 41 42 43 44 45 46 47 48 49	ļ	30		
33 34 35 36 37 38 39 40 41 42 43 44 45 46 47 48 49	ŀ	31		
34 35 36 37 38 39 40 41 42 43 44 45 46 47 48 49	ł	32		
35 36 37 38 39 40 41 42 43 44 45 46 47 48 49	ł	33		
36 37 38 39 40 41 41 42 43 44 45 46 47 48 49	ł	34		
37 38 39 40 41 42 43 44 45 46 47 48 49	ł	36		
38 39 40 41 42 43 44 45 46 47 48 49	ŀ	37		
39 40 41 42 43 44 45 46 47 48 49	ŀ	38		
40 41 42 43 44 45 46 47 48 49	ł			
41 42 43 44 45 46 47 48 49	ł	40		
42 43 44 45 46 47 48 49	ł	41		
43 44 45 46 47 48 49	Ì	42		
44 45 46 47 48 49	1	43		
45 46 47 48 49	1	44		
47 48 49	[45		
48	[46		
49	[47		
49 50	ļ			
50	ļ	49		l
	L	50		1

	Α	В	С	D	E	F	G	Н	I	J	k	(L	М	Ν	0	Р	Q
51 52		-		Īn	erts							21	09/ Ma					
52		+		LL.	UIS							3.	0% Ma	IXIIII U				
54		1																
55 56		+		Fl	ouride	:			1,250 PPM									
57		1																
58 59		+		CI	ıloride	×C						25	O PPM	ſ				
60					1101100	6						ل مند		L .				
61 62		-		-			_											
63		-		Be	ond W	ork In	dex					10).5 Maz	cimun	1			
64			1			1									1		1	

	R	S
51		
52		
53		
54		
51 52 53 54 55 56 57		
56		
57		
58 59		
59		
60		
61		
62		
63		
62 63 64		

From:	Lucas, Kyle J.
То:	Saunders, Eileen
CC:	Wehrly, M. R.; Hillman, Timothy M.; Mahabaleshwarkar, Anand; Mehta, Pratik D.; Crabtree, Jonathan
	D.
Sent:	12/10/2010 11:56:26 AM
Subject:	168908 101210 - AQC Summary Table for 18 Coal-Fired Units
Attachments:	AQC Technologies 121010.pdf

Eileen,

Attached, please a draft table containing a high level summary of the AQC technologies for the 18 coal-fired units. The table includes those pollutants from the Phase II project which we are targeting specific emissions reductions (illustrated in a percent removal). Also, the table includes a notation for certain AQC equipment which has the potential to provide a level of co-benefit of control of certain pollutants (removal efficiencies not provided as they have not been calculated for this project). Additionally, those Phase I units do not contain specific emission reductions as they are not part of the Phase II study. However, similar to those Phase II units, an indication has been made for co-benefit should technology be implemented for these units.

Please let me know if you have any questions.

Have a nice weekend, Regards, Kyle

> Kyle Lucas | Environmental Permitting Manager Black & Veatch - Building a World of Difference™ 11401 Lamar Avenue Overland Park, KS 66211 Phone: (913) 458-9062 | Fax: (913) 458-9062 Ernaik Iucaski@bv.com

This communication is intended solely for the benefit of the intended addressee(s). It may contain privileged and/or confidential information. If this message is received in error by anyone other than the intended recipient(s), please delete this communication from all records, and advise the sender via electronic mail of the deletion.

Fleet-wide AQC Technologies

							Phase II Study	7							Pha	se I Study		
							•									Green Riv	er Removal	Trimble County
Equipment	Pollutant Control	Unit 1	Mill Creek Ren Unit 2	noval Efficiency Unit 3	Unit 4	Unit 1	Ghent Remo	val Efficien <i>cy</i> Unit 3	Unit 4	Brow Unit 1	n Removal Effic Unit 2	ciency Unit 3	Cane F Unit 4	tun Removal Ef	ficiency Unit 6	Effic Unit 3	ciency Unit 4	Removal Efficiency Unit 1
Boiler with Existing Low NOx Burners		(1)	(1)	N/A	N/A	N/A	(1)	(1)	(1)	N/A	(1)	(1)	N/A	N/A	N/A	N/A	N/A	(1)
	NO _x Control NO _x Control	N/A	N/A	(1)	(1)	(1)	N/A	N/A	N/A	(1)	N/A	N/A	(1)	(1)	N/A	(1)	(1)	N/A
Boiler with Existing Over-Fire Air	NO _x Control	N/A	N/A	 N/Λ	 N/Λ	 N/Λ	Ν/Λ	N/A	N/Λ	 N/Λ	N/A	N/Λ	 N/Λ	N/A	(1)	N/A	N/A	N/A
New Neural Networks		(2)	(2)	(2)	(2)	(2)	(2)	(2)	- (2)	(2)	(2)	(2)	(2)	(2)	(2)	(2)	(2)	(2)
Now Noural Notivorks	CO Control PM Control	(3)	(3)	(3)	(3)	(3)	(3)	(3)	(3)	(3)	(3)	(3)	(3)	(3)	6	(3)	(3)	(3)
	NO _x Control	(4)	(4)	(4)	(4)	(4)	(4)	(4)	⁽⁴⁾	(4)	(4)	(4)	⁽⁴⁾	- (4)		- (4)	(4)	(4)
Existing Hot-Side Dry ESP	PM Control	N/A	N/A	N/A	N/A	N/A	⁽⁹⁾	(9)	⁽⁹⁾	N/A	N/A	N/A	N/A	NA	N/A	N/A	- (9)	N/A
	Hg Control	N/A	N/A	N/A	N/A	N/A	(10)	(10)	(10)	N/A	N/A	N/A	N/A	N/A	N/A	N/A	(10)	N/A
	Dioxin/Furan Control	N/A	N/A	N/A	N/A	N/A	(11)	(11)	- (11)	N/A	N/A	N/A	N/A	N/A	N/A	N/A	(11)	N/A
Existing SCR	NO _x Control	N/A	N/A	N/Λ ⁽¹²⁾	N/Λ ⁽¹²⁾	N/ Λ ⁽¹²⁾	N/A	N/ Λ ⁽¹²⁾	N/Λ ⁽¹²⁾	N/A	N/A	N/A	N/A	N/A	N/A	N/A	N/A	N/A ⁽¹²⁾
	IIg Control	N/A	N/A	(6)	(6)	(6)	N/A	(6)	(6)	N/A	N/A	N/A	N/A	N/A	N/A	N/A	N/A	(6)
	SO3 Control	N/A	N/A	(7)	- ⁽⁷⁾	(7)	N/A	(7)	⁽⁷⁾	N/A	N/A	N/A	N/A	N/A	N/A	N/A	N/A	(7)
New SCR	NO _x Control	56.14% ⁽⁵⁾	55.72% ⁽²⁶⁾	N/A	N/A	N/A	85.14% ⁽²⁸⁾	N/A	N/A	65.04% ⁽³⁰⁾	64.33% ⁽³²⁾	N/A ⁻⁽¹²⁾	N/A ⁽³⁵⁾	N/A				
	Hg Control	(6)	(6)	N/A	N/A	N/A	(6)	N/A	N/A	(6)		(6)	(6)	(6)	(6)	(6)	(6)	N/A
	SO3 Control	(7)	(7)	N/A	N/A	N/A	- (7)	N/A	N/A		(7)	- 71	(7)	⁽⁷⁾	(7)	(7)	(7)	N/A
	SO3 Control	(8)	(8)	(8)	(8)	(8)	(8)	(8)	(8)	(8)	(8)	(8)	N/A	N/A	N/A	N/A	(8)	(8)
	SO3 Control	N/A	N/A	N/A	N/A	N/A	N/A	N/A	N/A	N/A	N/A	N/A	(8)	- (8)	(8)	(8)	N/A	N/A
Existing Cold-Side Dry ESP	PM Control	N/A	N/A	(9)	- (9)	- (9)	N/A	N/A	N/A	(9)	- 0	(9)	N/A	N/A	N/A	N/A	N/A	(9)
	Hg Control	N/Λ	N/A	(10)	- (10)	(10)	Ν/Λ	Ν/Λ	N/A		(10)	(10)	N/A	N/A	Ν/Λ	Ν/Λ	Ν/Λ	(10)
New Cold-Side Dry ESP	Dioxin/Furan Control	N/A (9)	N/A	(11)	(11)	⁽¹¹⁾	N/A	N/A	N/A	***	(11)	⁽¹¹⁾	N/A	N/A	N/A	N/A	N/A	(1)
New Cold-Slue Dry ESP	PM Control	(10)	(10)	N/A	N/A	N/A	N/A	N/A N/A	N/A	N/A	N/A	N/A	N/A	N/A	N/A	N/A	N/A	N/A
	Hg Control Dioxin/Furan Control	(11)	(1)	N/A N/A	N/A N/A	N/A N/A	N/A N/A	N/A N/A	N/A	N/A N/A	N/A N/A	N/A N/A	N/A N/A	N/A N/A	N/A N/A	N/A N/A	N/A N/A	N/A N/A
Existing Sorbent Injection	SO ₃ Control	N/A	N/A	N/A (12)	N/A (12)	N/A (12)	N/A N/A	N/A (12)	N/A (12)	N/A N/A	N/A N/A	N/A N/A	N/A N/A	N/A N/A	N/A N/A	N/A N/A	N/A N/A	N/A (12)
Existing borbent injection	HCl Control	N/A N/A	N/A N/A	IN/A (13)	IN/A (13)	IN/A (13)	N/A N/A	(13)	IN/A (13)	N/A N/A	N/A N/A	N/A N/A	N/A N/A	N/A N/A	N/A N/A	N/A N/A	N/A N/A	(13)
	SO, Control	N/A	N/A	(14)	(14)	(14)	M/A	(14)	(14)	N/A	N/A	N/A	N/A	N/A	N/A	N/A	N/A	(14)
New Sorbent Injection	SO3 Control	N/A ⁽¹²⁾	N/A (12)	N/A	N/A	N/A	93,51% (29)	NA	N/A	93.24% ⁽³¹⁾	94.05% (33)	94.12% ⁽³⁴⁾	N/A ⁽³⁵⁾	N/A ⁽³⁵⁾	N/A ⁽³⁵⁾	N/A	N/A	N/A
_	HCl Control	(13)	- (13)	N/A	N/A	N/A	(13)	N/A	N/A	- (13)	(13)	(13)	- (13)	- (13)	- (13)	N/A	N/A	N/A
	SO ₂ Control	(14)	(14)	N/A	N/A	N/A	- (14)	N/A	N/A	(14)	(14)	(14)	- (14)	- (14)	(14)	N/A	N/A	N/A
New PAC Injection	Hg Control	90% ⁽¹⁵⁾	90% ⁽¹⁵⁾	90% ⁽¹⁵⁾	90% ⁽¹⁵⁾	90% ⁽¹⁵⁾	90°° ⁽¹⁵⁾	90% ⁽¹⁵⁾	90% ⁽¹⁵⁾	90% ⁽¹⁵⁾	90% ⁽¹⁵⁾	90% ⁽¹⁵⁾	N/A ⁽³⁵⁾					
	Dioxin/Furan Control	(16)	(16)	(16)	(16)	(16)	(16)	(16)	(1.6)	(16)	(16)	(16)	- (16)	- (16)	(16)	(16)	(16)	(16)
	SO3 Control	(17)	(17)	(17)	- (17)	(17)	(17)	(17)	- (17)	(17)	(17)	(17)	- (17)	- (17)	(17)	(17)	- (17)	(17)
New PJFF	PM Control	99.66% ⁽¹⁸⁾	99.66% ⁽¹⁸⁾	99.66% ⁽¹⁸⁾	99.66% ⁽¹⁸⁾	99.66% ⁽¹⁸⁾	99.66% ⁽¹⁸⁾	99.66% ⁽¹⁸⁾	99.66% ⁽¹⁸⁾	99.66% ⁽¹⁸⁾	99.66% ⁽¹⁸⁾	99.66% ⁽¹⁸⁾	N/A ⁽³⁵⁾	N/A ⁽³⁵⁾	N/A ⁽³⁵⁾	N/A	N/A	N/A ⁽³⁵⁾
	HCl Control	(19)	(19)	(19)	(19)	(19)	(19)	(19)	(19)	(19)	(19)	(19)	- (19)	(19)	(19)	N/A	N/A	(19)
	Hg Control	(20)	(20)	(20)	(20)	(20)	(20)	(20)	(20)	(20)	(20)	(20)	- (20)	- (20)	(20)	N/A	N/A	(20)
	Dioxin/Furan Control	(21)	- (21)	(21)	(21)	(21)	(21)	(21)	- (21)	- (21)	(21)	(21)	- (21)	- (21)	(21)	N/A	N/A	(21)
	SO ₃ Control	(22)	(22)	(az)	(22)	(22)	(22)	(22)	- (22)	(22)	⁽²²⁾	(22)	- (22)	- (22)	(22)	N/A	N/A	(22)
Existing wFGD	SO ₂ Control	N/A ⁽¹²⁾ N/A ⁽¹²⁾	N/A ⁽¹²⁾	N/A ⁽¹²⁾	N/A N/A	N/A ⁽¹²⁾ N/A ⁽¹²⁾	N/A N/A	N/A	N/A N/A	N/A	N/A N/A	N/A ⁽¹²⁾ N/A ⁽¹²⁾						
	HCl Control SO3 Control	N/A	(24)	(24)	N/A N/A	N/A (24)	N/A (24)	(24)	(24)	N/A (24)	N/A (24)	(24)	N/A N/A	N/A N/A	N/A N/A	N/A N/A	N/A N/A	⁽²⁴⁾
	Hg Control	(25)	(25)	(25)	N/A N/A	(25)	(25)	(25)	(25)	(25)	(25)	(25)	N/A N/A	N/A N/A	N/A N/A	N/A N/A	N/A N/A	(25)
New WFGD	SO ₂ Control	N/A	N/A	N/A	98% ⁽²⁷⁾	N/A	N/A (35)	N/A ⁽³⁵⁾	N/A ⁽³⁵⁾	N/A	N/A	N/A						
	HCl Control	N/A	N/A	N/A	98.64% ⁽²³⁾	N/A	N/A ⁽³⁵⁾	N/A (35)	N/A (35)	N/A	N/A	N/A						
	SO ₃ Control	N/A	N/A	N/A	(24)	N/A	(24)	- (24)	- (24)	N/A	N/A	N/A						
	Hg Control	N/A	N/A	N/A	(25)	N/A	- (25)	- (25)	(25)	N/A	N/A	N/A						
New Semi-Dry Scrubber	SO ₂ Control	N/A	N/A	N/A	N/A	N/A	N/A	N/A	N/A	N/A	N/A	N/A	N/A	N/A	N/A	N/A ⁽³⁵⁾	N/A ⁽³⁵⁾	N/A
	HCl Control	N/A	N/A	N/A	N/A	N/A	N/A	N/A	N/A	N/A	N/A	N/A	N/A	N/A	N/A	N/A ⁽³⁵⁾	N/A ⁽³⁵⁾	N/A
	SO3 Control	N/A	N/A	N/A	N/A	N/A	N/A	N/A	N/A	N/A	N/A	N/A	N/A	N/A	N/A	N/A ⁽³⁵⁾	N/A ⁽³⁵⁾	N/A
	PM Control	N/A	N/A	N/A	N/A	N/A	N/A	N/A	N/A	N/A	N/A	N/A	N/A	N/A	N/A	N/A ⁽³⁵⁾	N/A ⁽³⁵⁾	N/A
	Hg Control	N/A	N/A	N/A	N/A	N/A	N/A	N/A	N/A	N/A	N/A	N/A	N/A	N/A	N/A	(20)	(20)	N/A
	Dioxin/Furan Control	N/A	N/A	N/A	N/A	N/A	N/A	N/A	N/A	N/A	N/A	N/A	N/A	N/A	N/A	(21)	(21)	N/A

168908

Notes: . Combustion control provides co-benefit for NOx removal. Percentage removal efficiency is not considered. 2. CO is an operational constraint which can be managed in optimization process. Neural networks may reduce CO to 0.1 lb/MBtu. Percentage removal efficiency can not be deter 3. Neural network provides co-benefit for PM removal by reducing the LOI content. 4. Neural network provides co-benefit for NO, removal. Percentage removal efficiency is not considered. 5. NO_x removal efficiency of SCR is based on NO_x inlet concentration of 0.3169 lb/MBtu and NO_x outlet concentration of 0.139 lb/MBtu. 6. SCR provides co-benefit for Hg removal by increasing the oxidation of Hg. Percentage removal efficiency is not considered. 7. SCR increases the amount of SO_3 content in the flue gas by oxidation of SO_2 . 8. Air heater provides co-benefit for SO₃ removal. Percentage removal efficiency is not considered. 9. Cold-side dry ESP provides co-benefit for PM removal. Percentage removal efficiency is not considered. 10. Cold-side dry ESP provides co-benefit for Hg removal. Percentage removal efficiency is not considered. 11. Cold-side dry ESP provides co-benefit for dioxin/furan removal. Percentage removal efficiency can not be determined. 12. Not applicable for Phase II study. 13. Sorbent injection provides co-benefit for HCl removal. Percentage removal efficiency is not considered 14. Sorbent injection provides co-benefit for SO₂ removal. Percentage removal efficiency is not considered. 15. Hg removal efficiency for PAC injection is based on Hg inlet concentration of 10.71 lb/TBtu and Hg outlet concentration of 1.07 lb/TBtu 16. PAC injection may reduce dioxin/furan up to 15×10^{-18} lb/MBtu. Percentage removal efficiency can not be determined. 17. PAC injection provides co-benefit for SO₃ removal. Percentage removal efficiency is not considered. 18. PM removal efficiency for PJFF is based on PM inlet concentration of 8.746 lb/MBtu and PM outlet concentration of 0.03 lb/MBtu 19. PJFF provides co-benefit for HCl removal. Percentage removal efficiency is not considered. 20. PJFF provides co-benefit for Hg removal. Percentage removal efficiency is not considered. 21. PJFF provides co-benefit for dioxin/furan removal. Percentage removal efficiency can not be determined 22. PJFF provides co-benefit for SO_3 removal. Percentage removal efficiency is not considered. 23. HCl removal efficiency for WFGD is based on HCl inlet concentration of 0.147 lb/MBtu and HCl outlet concentration of 0.002 lb/MBtu. 24. WFGD provides co-benefit for SO_3 removal. Percentage removal efficiency is not considered. 25. WFGD provides co-benefit for Hg removal. Percentage removal efficiency is not considered. 26. NO_x removal efficiency of SCR is based on NO_x inlet concentration of 0.3139 lb/MBtu and NO_x outlet concentration of 0.139 lb/MBtu. 27. SO₂ removal efficiency of WFGD is based on SO₂ inlet concentration of 6.0 lb/MBtu and SO₂ outlet concentration of 0.12 lb/MBtu. 28. NO_x removal efficiency of SCR is based on NO_x inlet concentration of 0.276 lb/MBtu and NO_x outlet concentration of 0.041 lb/MBtu. 29. SO₃ removal efficiency for sorbent injection is based on SO₃ inlet concentration of 77 ppmvd and SO₃ outlet concentration of 5 ppmvd. 30. NO_x removal efficiency of SCR is based on NO_x inlet concentration of 0.4463 lb/MBtu and NO_x outlet concentration of 0.156 lb/MBtu. 31. SO₃ removal efficiency for sorbent injection is based on SO₃ inlet concentration of 74 ppmvd and SO₃ outlet concentration of 5 ppmvd. 32. NO_x removal efficiency of SCR is based on NO_x inlet concentration of 0.4374 lb/MBtu and NO_x outlet concentration of 0.156 lb/MBtu. 33. SO₃ removal efficiency for sorbent injection is based on SO₃ inlet concentration of 84 ppmvd and SO₃ outlet concentration of 5 ppmvd. 34. SO₃ removal efficiency for sorbent injection is based on SO₃ inlet concentration of 85 ppmvd and SO₃ outlet concentration of 5 ppmvd. 35. Final emission limit and equipment yet to be determined. Not part of Phase II study.

168908

rmined.		

From:	Saunders, Eileen
То:	Billiter, Delbert
CC:	Betz, Alex
Sent:	10/28/2010 8:44:16 AM
Subject:	FW: 168908. 41.0100 101027 Mill Creek Information Request - PDM Tables
Attachments:	Environmental Compliance Proj quality data.xlsx; Table 1_04 Limestone Props.doc

Delbert,

Alex Betz and I have been working with B&V on the Mill Creek portion of the Phase II Environmental Compliance Study. The attached Excel Spreadsheet was provided to B&V during Phase I. Is it ok to use that original information for Phase II or should we update them on the word document (Table 1-4)?

Also, the Bulk Density numbers in the second part of Table 1-4 are standard numbers that B&V uses. Should we allow them to continue with those numbers or should do we have new inputs for them?

In addition to the two attachments, please see the emails below for further details of their request.

I would appreciate any guidance you can give us.

Thank you,

Eileen

From: Crabtree, Jonathan D. [mailto:CrabtreeJD@bv.com]
Sent: Wednesday, October 27, 2010 7:01 PM
To: Saunders, Eileen; Betz, Alex
Cc: Hillman, Timothy M.; Wehrly, M. R.; 168908 E.ON-AQC
Subject: 168908. 41.0100 101027 Mill Creek Information Request - PDM Tables

Eileen,

Since it is getting late in eastern time, I am responding by email. I listened to your voicemail that Tim forwarded me regarding Table 1-4: Limestone Properties. The response below will hopefully clarify any questions you had in regards to Table 1-4. Also, your email mentioned you had questions regarding Table 1-2. If so, please feel free to call me at your convenience tomorrow at 913-458-2403 or send me an email. I'll be in the office tomorrow from 8:30am - 6:30pm EST.

<u>Table 1-4:</u>

The top half of the table "Dry Basis, Percent by Weight" has two columns: "% Guaranteed" and "Nominal". I filled out the "% Guaranteed" column based on the attached spreadsheet provided during Phase I. In PDMs from past projects, we have had the "nominal" column for typical/expected values. The highlighted values are old values from a past PDM. If E.ON has numbers readily available to replace them, please update the table those values. Otherwise, we can just delete that half of the column for this phase of the project. Additionally, information that is shown as crossed out and highlighted are values that are typically included in our PDM table but have not yet been provided. If this information is available, please update the table or we will just leave them out for this phase of the project.

The bottom half of the table "Bulk Density Design basis" has only a "Nominal" column. The values highlighted are standard numbers that B&V uses for Limestone Bulk Density. If E.ON has their own values for these parameters, please update the table or else we will just use the standard numbers at this time.

Please let me know if you have any further questions. And as I mentioned before, if you would like to discuss another table or info request, please give me a call or send me an email.

Thanks,

Jonathan D. Crabtree

Black & Veatch Corporation 11401 Lamar Avenue Overland Park, KS 66211 USA * CrabtreeJD@bv.com ((913) 458-2403

Building a World of Difference[®]

From: Saunders, Eileen [mailto:Eileen.Saunders@eon-us.com]
Sent: Wednesday, October 27, 2010 4:29 PM
To: Crabtree, Jonathan D.; Betz, Alex
Cc: Hillman, Timothy M.; Wehrly, M. R.; 168908 E.ON-AQC
Subject: RE: 168908. 41.0100 101012 Mill Creek Information Request from PDM

Jonathan,

I am working with Alex to complete Table 1-2 and I have a few clarifying questions. Would you please contact me at Ghent on 502-347-4023 sometime today or tomorrow morning? I also left Tim a voice mail detailing some of my questions.

Thanks,

Eileen

From: Crabtree, Jonathan D. [mailto:CrabtreeJD@bv.com]
Sent: Tuesday, October 12, 2010 5:33 PM
To: Betz, Alex
Cc: Saunders, Eileen; Hillman, Timothy M.; Wehrly, M. R.; 168908 E.ON-AQC
Subject: 168908. 41.0100 101012 Mill Creek Information Request from PDM

Alex,

As you may have recently seen, there are tables in the Mill Creek Project Design Memorandum (PDM) that were requested to be filled in or confirmed by E.ON. In response to Eileen's comments, we would like to add these fill-in tables from the PDM to the Information Request, which will hopefully clarify some of the existing requests.

Attached are the following four word documents:

Table 1-2 - Design Basis Water Analysis - This information was previously requested on the Information Request under "3. Plant Data g. Water analyses and supply information." This table is an example of the kind of information we are looking for and in what form it will be placed in the PDM. (PRIORITY LVL 4)

Table 1-4 - Limestone Properties - This information was previously requested on the Information Request under "3. Plant Data o. Need current limestone quality analysis." From Phase I of this project, we had information that filled out the "%Guaranteed" column but are still interested if you have information that can fill in the "Nominal" column or any of the values under "Bulk Density Design Basis". I reviewed the limestone quality you uploaded on i-backup and if you prefer those values could be used to fill in the first two rows under the "Nominal" column. (PRIORITY LVL 2)

Table 1-11 and 1-12 - Electrical Design Data and Electrical Equipment and System Voltages - This information could not be filled in based on previously supplied electrical information. If possible, it would be helpful if these values could be filled in and confirmed by someone on site or in the T&D group. (PRIORITY LVL 4)

Table 1-14 (mislabeled in PDM as 1-11) - Load Model - Recent operating information will be helpful when performing economic analysis of the different equipment options. (PRIORITY LVL 4)

Feel free to fill out the tables in the attached word documents or provide the necessary data to fill in these tables, whichever is easier for you. These tables can be placed in i-Backup or emailed to us.

Let me know if you have any questions.

Thanks,

Jonathan D. Crabtree

Black & Veatch Corporation 11401 Lamar Avenue Overland Park, KS 66211 USA * CrabtreeJD@bv.com ((913) 458-2403

Building a World of Difference[®]

From: Betz, Alex [mailto:Alex.Betz@eon-us.com]
Sent: Tuesday, October 12, 2010 3:12 PM
To: Crabtree, Jonathan D.
Cc: Saunders, Eileen; Hillman, Timothy M.; Wehrly, M. R.; 168908 E.ON-AQC
Subject: RE: 168908. 41.0100 101011 Mill Creek Information Request

Jonathan,

Sorry about forgetting the attachment yesterday. It should be attached this time.

We had already found one drawing on Unit 2 that was requested, so I am uploading it today. We will mark that one as being complete and if you find otherwise, please let me know.

We do have percent volume CO2 at the stack and I am in the process of getting that data (should be tomorrow). I am planning to get the year-to-date data, if you need more, let me know.

I'm not positive I can find testing results in those areas, but I would say they probably have been done before. I will try to find any test results I can.

I will get an uncorrupted version of "MC 3 SCR General Arrangt Plan Section E-20.pdf" uploaded tomorrow.

What address, and to whose attention, should the B&V Short Circuit Study be sent?

Thanks,

Alex Betz

(502) 933-6602 Office (502) 217-2286 Fax (502) 817-3733 Cell

From: Crabtree, Jonathan D. [mailto:CrabtreeJD@bv.com]
Sent: Monday, October 11, 2010 5:11 PM
To: Betz, Alex
Cc: Saunders, Eileen; Hillman, Timothy M.; Wehrly, M. R.; 168908 E.ON-AQC
Subject: 168908. 41.0100 101011 Mill Creek Information Request

Alex,

Thanks for the update. I believe your attachment did not make it on there with your email. Feel free to resend it or wait until your next update.

Regarding the plant arrangements, if the ones we requested are Unit 2 drawings, we already have clear copies of those and you do not need to rescan them. Unless you have additional Unit 1 plant arrangement drawings, we will assume we have everything we need and we can close that item.

Additionally, in response to the "Not measured" items on the data request (air heater leakage, precipitator leakage, and stack gas outlet oxygen percent) please provide information regarding the following (if available):

1) Do you have measurements of percent volume CO2 at the stack on any or all units?

2) Has the plant conducted any flue gas testing on any of the units at the air heater gas outlets and/or the cold-side ESPs? The type of information we would be looking for would again be percent volume O2 and/or CO2.

Lastly, in the priority 2 folder, the "MC 3 SCR General Arrangt Plan Section E-20.pdf" appears to be corrupted and we are unable to open it. If possible, please send another copy.

Thanks for your help,

Jonathan D. Crabtree

Black & Veatch Corporation 11401 Lamar Avenue Overland Park, KS 66211 USA * CrabtreeJD@bv.com ((913) 458-2403

Building a World of Difference®

From: Betz, Alex [mailto:Alex.Betz@eon-us.com]
Sent: Monday, October 11, 2010 2:59 PM
To: Wehrly, M. R.
Cc: Saunders, Eileen; Hillman, Timothy M.; Bayless, James W. III (Jim); 168908 E.ON-AQC; Crabtree, Jonathan D.
Subject: RE: 168908. 41.0143 101011 Mill Creek Information Request

M.R.,

Thanks for the feedback on these issues. I will get the AH info uploaded as soon as possible. We're looking for the prints you've listed below. We've found some, but they are not the latest revisions you've listed. Just for clarification, these prints you've listed are for Unit 2, not Unit 1.

Once again, the sheet is attached. There wasn't much that was added today, only 4 foundation prints under the Priority 2 folder.

Thanks,

Alex Betz

(502) 933-6602 Office (502) 217-2286 Fax (502) 817-3733 Cell

From: Wehrly, M. R. [mailto:WehrlyMR@bv.com]
Sent: Monday, October 11, 2010 10:03 AM
To: Betz, Alex
Cc: Saunders, Eileen; Hillman, Timothy M.; Bayless, James W. III (Jim); 168908 E.ON-AQC; Crabtree, Jonathan D.
Subject: 168908. 41.0143 101011 Mill Creek Information Request

Alex,

Sorry for any confusion on the Unit 1 Plant arrangements.

There are six Unit 1 PA drawings that just fuzz out to the point you can't read the characters when you blow them up to readable size. It may just be bad files or poor copies of good files. The six drawings are:

 $\begin{array}{l} \mbox{F-663-253-16, -16A, \& 16B} & (drawings are actually numbered as F-663-253, shts 1 of 3, 2 of 3 \& 3 of 3) \\ \mbox{F-663-254-12, -12A, \& 12B} & (drawings are actually numbered as F-663-254, shts 1 of 3, 2 of 3 \& 3 of 3) \\ \end{array}$

Please do the best you can. If the originals are real light, they may never scan well.

I'll let you know if we need anything further on Limestone.

Thanks,

From: Betz, Alex [mailto:Alex.Betz@eon-us.com]
Sent: Friday, October 08, 2010 2:19 PM
To: Wehrly, M. R.
Cc: Saunders, Eileen; Hillman, Timothy M.; Bayless, James W. III (Jim); 168908 E.ON-AQC; Crabtree, Jonathan D.
Subject: RE: 168908. 41.0143 101005 Mill Creek RE: B&V Short Circuit Study

M.R.,

Attached is the updated spreadsheet for today. There is some confusion on the Unit 1 Plant Arrangement Drawings. If possible, please list the drawing numbers of the prints that are unreadable or the file names and I will look for better copies of those prints.

Also, please check the limestone analysis file I uploaded to see if that is the information you're looking for.

Thanks,

Alex Betz

(502) 933-6602 Office (502) 217-2286 Fax (502) 817-3733 Cell

From: Betz, Alex

Sent: Thursday, October 07, 2010 3:18 PM
To: 'Wehrly, M. R.'
Cc: Saunders, Eileen; Hillman, Timothy M.; Bayless, James W. III (Jim); 168908 E.ON-AQC; Crabtree, Jonathan D.
Subject: RE: 168908. 41.0143 101005 Mill Creek RE: B&V Short Circuit Study

M.R.,

Attached is the updated spreadsheet for today. A lot of information has been added. We are having trouble finding "Original/Operating performance data" for the Air Heaters. We do have actual operating data, but are not sure if that's what you're looking for. Please advise on that item.

The Excess O2 spreadsheet shows the actual data in 4 hour averages for the year to date. If you need more data, please let me know.

Thanks,

Alex Betz

(502) 933-6602 Office (502) 217-2286 Fax (502) 817-3733 Cell

From: Wehrly, M. R. [mailto:WehrlyMR@bv.com]
Sent: Wednesday, October 06, 2010 8:59 PM
To: Betz, Alex
Cc: Saunders, Eileen; Hillman, Timothy M.; Bayless, James W. III (Jim); 168908 E.ON-AQC; Crabtree, Jonathan D.
Subject: RE: 168908. 41.0143 101005 Mill Creek RE: B&V Short Circuit Study

Alex, Thanks for the update. Send the study when you can. With the transformer nameplate pictures/drawings, we should be able to get started on the electrical review. I've forwarded the structural steel study information on to Monty and if we think it will be useful, we'll try to get it from our storage. M.R.

From: Betz, Alex [mailto:Alex.Betz@eon-us.com]
Sent: Wednesday, October 06, 2010 2:23 PM
To: Wehrly, M. R.
Cc: Saunders, Eileen; Hillman, Timothy M.; Bayless, James W. III (Jim); 168908 E.ON-AQC; Crabtree, Jonathan D.
Subject: RE: 168908. 41.0143 101005 Mill Creek RE: B&V Short Circuit Study

M.R.,

I am in the process of getting you a copy of the study, but I doubt it will be to you by Friday.

The attached sheet shows everything that I've uploaded to the website. Notice that some of the items could not be found either because we don't measure them, can't find them, or they don't exist. For the MC3 FD Fan Curve and MC1 & MC2 ID Booster Fan Curves, please see the comments in the "Completed" column.

I did find a structural report on Unit 3 FGD from 1993 by B&V, but it does not look that helpful, especially since it's from 1993. The cover letter is attached which shows the B&V Project and File number for you to reference in the B&V files if you think it would be valuable.

Thanks,

Alex Betz

(502) 933-6602 Office (502) 217-2286 Fax (502) 817-3733 Cell

From: Wehrly, M. R. [mailto:WehrlyMR@bv.com]
Sent: Tuesday, October 05, 2010 10:22 PM
To: Betz, Alex
Cc: Saunders, Eileen; Hillman, Timothy M.; Bayless, James W. III (Jim); 168908 E.ON-AQC; Crabtree, Jonathan D.
Subject: 168908. 41.0143 101005 Mill Creek RE: B&V Short Circuit Study

Alex,

Thanks for finding this information. Yes we can still use SKM although we have a newer version and we'd have to update the data anyway. Our Ann Arbor office told us they have the SKM model disks also, so we can get them from them if we need to. Just a copy of the report would do it for now. Thanks, M.R.

From: Betz, Alex [mailto:Alex.Betz@eon-us.com] Sent: Tuesday, October 05, 2010 12:16 PM To: Wehrly, M. R. Cc: Saunders, Eileen; Hillman, Timothy M. Subject: B&V Short Circuit Study

M.R.,

I have located the short circuit study, but I also found out from the guy who has the study that he has a model in an SKM (PTW) format. I think I remember you mentioning that format during the conference call yesterday, but don't remember if you said you could use that or couldn't use that, so please let me know.

Thanks,

Alex Betz

Mechanical Engineer II LG&E - Mill Creek Station 14660 Dixie Hwy Louisville, KY 40272 (502) 933-6602 Office (502) 217-2286 Fax (502) 817-3733 Cell

The information contained in this transmission is intended only for the person or entity to which it is directly addressed or copied. It may contain material of confidential and/or private nature. Any review, retransmission, dissemination or other use of, or taking of any action in reliance upon, this information by persons or entities other than the intended recipient is not allowed. If you received this message and the information contained therein by error, please contact the sender and delete the material from your/any storage medium.

The information contained in this transmission is intended only for the person or entity to which it is directly addressed or copied. It may contain material of confidential and/or private nature. Any review, retransmission, dissemination or other use of, or taking of any action in reliance upon, this information by persons or entities other than the intended recipient is not allowed. If you received this message and the information contained therein by error, please contact the sender and delete the material from your/any storage medium.

The information contained in this transmission is intended only for the person or entity to which it is directly addressed or copied. It may contain material of confidential and/or private nature. Any review, retransmission, dissemination or other use of, or taking of any action in reliance upon, this information by persons or entities other than the intended recipient is not allowed. If you received this message and the information contained therein by error, please contact the sender and delete the material from your/any storage medium.

The information contained in this transmission is intended only for the person or entity to which it is directly addressed or copied. It may contain material of confidential and/or private nature. Any review, retransmission, dissemination or other use of, or taking of any action in reliance upon, this information by persons or entities other than the intended recipient is not allowed. If you received this message and the information contained therein by error, please contact the sender and delete the material from your/any storage medium.

The information contained in this transmission is intended only for the person or entity to which it is directly addressed or copied. It may contain material of confidential and/or private nature. Any review, retransmission, dissemination or other use of, or taking of any action in reliance upon, this information by persons or entities other than the intended recipient is not allowed. If you received this message and the information contained therein by error, please contact the sender and delete the material from your/any storage medium.

The information contained in this transmission is intended only for the person or entity to which it is directly addressed or copied. It may contain material of confidential and/or private nature. Any review, retransmission, dissemination or other use of, or taking of any action in reliance upon, this information by persons or entities other than the intended recipient is not allowed. If you received this message and the information contained therein by error, please contact the sender and delete the material from your/any storage medium.

	A	В	С	D	E	F	G	Н		J	К	L	М	N	0
1	E.ON U	J.S. Cor	porate Fu	els											
2	Environ	mental Co	ompliance P	roject - Co	oal Qua	lity Da	ta								
3	5/3/10														
4															
5												Ultim	ate		
-															
6	Coal Qua	lity Averag	e for 2009	Moisture	Ash AR	Volatile AR	ixed Carbon A	BTU AR	Sulfur AR	Alkalinity AF	Carbon AR	lydrogen AF	litrogen AF	Oxygen ARI	uminum Oxic
7				%	%	%	%	BTU/lb	%	mg/L	%	%	%	%	%
8		Brown Aver	age	6.01	10.62	36.72	46.65	12,403	1.51	0.19	69.39	4.67	1.37	6.42	27.93
9				10.00					2.44		100.00				
10	(Green River A	verage	10.55	8.60	36.71	44.15	11,827	2.36	0.21	66.00	4.46	1.34	6.69	19.54
11		Cono Dun Av		13.59	10.36	34.92	41.13	40.022	3.99 2.72	0.21	100.00 60.83	4.18	1.34	6.99	23.42
12 13		Cane Run Av	erage	13.59	10.30	J4.9Z	41.13	10,933	4.97	0.21	100.00	4.10	1.34	0.99	23.42
14		Ghent Aver	200	10.77	11.27	35.66	42.30	11,286	2.81	0.22	62.70	4.31	1.27	6.88	21.41
15				10.17	11.21	33.00	42.50	11,200	4.98	V.22	100.00	1,7,1	1.21	0.00	21.41
16		Mill Creek Av	erage	11.43	11.36	35.68	41.54	11,115	3.02	0.23	61.67	4.22	1.28	7.01	20.89
17								,	5.44		100.00				
18	Tr	imble County	Average	10.30	11.96	35.67	42.07	11,261	3.09	0.24	62.36	4.31	1.26	6.72	22.62
19			_						5.48		100.00				
20															
21															
22	JTYPICAL	/Average C	uality for Futu	ure Coals											
23	Ghent, Mill	Creek, Cane	e Run, Trimble C	11.00	12.00	36.00	42.00	11,200	3.36	0.22	61.21	4.28	1.27	6.89	21.69
24					12100			,200	6.00		100.01			0.00	
25	Bro	wn Low Su	fur Coal	6.50	11.50	37.00	47.00	12,000	1.50	0.19	68.04	4.67	1.37	6.42	27.93
26	1				· · · · · ·			_,	2.50		100.00				
27	6	reen River A	Verage	10.50	9.00	37.00	44.00	11,600	2.60	0.21	65.41	4.46	1.34	6.69	19.45
27			verage	10.30	3.00	57.00	44.00	11,000	4.48	0.21	100.00	4.40	1.54	0.09	13.43
29		PRB for TC2	Blend	28.00	7.00	36.00	30.00	8,500	0.60	0.40	48.00	3.53	0.86	12.01	18.00
30				20.00	7.00	30.00	50.00	0,000	0.00	0.40	100.00	5.55	0.00	12.01	10.00
L 30	I										100.00				

	Р	Q	R	S	Т	U	V	W	Х	Y	Z	AA	AB	AC	AD	AE
1																
2																
3																
4																
5	1					Δ	sh Analysis									
6	arium Ovic	alojum Ovic				phorus Pento	otassium Ovid		odium Oxic		ulfur Triovia		Silica	Undetermined	Antimony S	EArsonic As
7	%		%	%	%	%	%	%	%	%		%	311Ca %	%	ppm	ppm
8	0.13	1.40	12.63	0.84	0.03	0.35	2.21	51.11	0.33	0.15	1.09	1.55	77.53	0.25	0.76	
9																
10	0.06	2.89	19.97	0.91	0.04	0.21	2.41	49.61	0.77	0.04	2.47	1.08	67.72		1.07	10
11	0.05	4.04	00.04	0.00	0.02	0.04	2.62	45.05	0.24	0.05	0.05	4.40	64 70	0.47	4.07	15
12 13	0.05	1.21	22.91	0.99	0.03	0.24	2.63	45.95	0.31	0.05	0.95	1.10	64.72	0.17	1.37	15
14	0.07	2.70	21.39	0.89	0.04	0.24	2.24	46.56	0.52	0.05	2.58	1.07	65.14	0.25	1.00	13
15																
16	0.08	3.41	21.84	0.92	0.04	0.27	2.37	45.26	0.48	0.04	3.36	1.00	63.44	0.04	1.12	12
17		0.53	~~~~~					45.00	0.45	0.00		4.04				40
18 19	0.08	2.57	22.23	0.92	0.04	0.29	2.39	45.09	0.45	0.06	2.24	1.01	63.70		0.94	13
20																
21																
22																
23	0.07	2.74	21.80	0.91	0.04	0.26	2.33	45.88	0.48	0.05	2.58	1.04	64.37	0.12	1.05	13
24																
25	0.13	1.40	12.63	0.84	0.03	0.35	2.21	51.11	0.33	0.15	1.09	1.55	77.53	0.25	0.76	21
26																
27	0.06	2.89	19.90	0.91	0.04	0.21	2.41	49.65	0.77	0.04	2.47	1.08	67.72	0.13	1.07	10
28																
29	0.40	17.00	5.10	3.60	0.03	0.50	0.90	40.27	1.60	0.40	11.00	1.20	58.00		2.00	4
30																

	AF	AG	AH	Al	AJ	AK	AL	AM	AN	AO	AP	AQ	AR	AS
1														
2														
3														
4														
5					Trac	e Eleme	nts							
6	Barium, Ba	Cadmium, Co	Chlorine, Cl	Chromium, Cr	Flourine, Fl	Lead, Pt	Magnesium, Mg	Mercury, Hç	Nickel, Ni	Selenium, Se	Strontium, Sı	Vanadium, V	Zinc, Zn	I
7	ppm	ppm	ppm	ppm	ppm	ppm	ppm	ppm	ppm	ppm	ppm	ppm	ppm	
8 9	115	0.08	863	20	85	8	547	0.12	15	4.73	135	31	14	
9 10	49	0.30	1,845	17	71	11	509	0.10	14	1.93	30	40	50	
11														
12	63	0.20	155	23	86	12	721	0.09	29	2.32	58	48	32	
13 14	72	0.60	964	21	93	12	663	0.13	19	3.16	56	40	44	
15	12	0.00				12	000	0.10	10	0.10	00			
16	77	0.68	622	23	102	10	703	0.13	20	2.65	47	37	51	
17 18	79	0.00	624	25	409	11	602	0.12	21	3.02	67	39	59	
18	79	0.89	624	20	108	- 11	693	0.12	21	3.02	07	39	28	
20														
21														
22														
23	74	0.65	1,600	23	98	11	684	0.12	20	2.94	56	40	48	
24														
25	115	0.08	863	20	85	8	547	0.12	15	4.73	135	31	14	
26														
27	49	0.30	1,845	17	71	11	509	0.10	14	1.93	30	40	50	
28	270	1.40	125	10	63	4	1,525	0.08	7	2.00	250	28	11	
29 30	210	1.40	120	10	00	4	1,525	0.00	1	2.00	230	20	11	

2 M 3 4 5 6 7 8 9 10	imesto Iill Cree	one Qua ek, Trimb	l ity le Count	y and Gh	ont													
3 4 5 6 7 8 9 10	1ill Cree	ek, Trimb	le Count	y and Gh	ont													
4 5 7 8 9 10					ent													
6 7 8 9 10																		
6 7 8 9 10					C 4 C		L	erren zi	* 1									
6 7 8 9 10				ş	6.1 <u>S</u>	<u>pecific</u>	ations.	The	limes	stone	è de	elivere	d here	under	shall	conform	n to th	e folle
8 9 10						-												
9 10				• ~	-													
10			sp	ecifica	tions (on a "d	ry" bas	is:										
							•											
11																		
12																		
13				Į.	Active	Ingred	lient Pr	morti	one			(<u>%) Gu</u>	arante	ьđ			
15				<u>r</u>	LOUIVO	<u>III și Cu</u>		oporu	ous			7	<u>/0/ \u</u>	ananne				
12 13 14 15 16 17																		
				S	urface	Moist	ure					7	0.0% M	lavimi	m			
18				5	'HI.I.UVV	· LVENDEDE	UL U						•070 IV	IGAIIII	41.51			
19																		
20				C	aCO_3							G	0.0%	Minim	um *			
22				~	~~~~~~~~~~~~~~~~~~~~~~~~~~~~~~~~~~~~~~								0.0703		. 1 . 4. 8. 18. 19.			
18 19 20 21 22 23 24 25 26 27																		
24				\mathbb{N}	4gCO ₃	p						6	5.0% M	faxim	m			
25					-8	,									****			
26																		
28				S	iO_2							3	.5% N	faxim	m			
29													www.c.wo.u		····			
28 29 30 31																		
31				F	e_2O_3							1	.5% M	faxim	ım			
32					J J.							-						
32 33 34 35 36 37 38 39																		
35				A	d_2O_3							4	.30%]	Maxin	num			
36					~ /													
37																		
38				Ir	nerts							7	1.0% M	faximı	ım			
39																		
40 41				1.444														
42				F	lourid	e						5	600 PP	М				
43																		
42 43 44 45 46 47														_				
45				C	hloide	2S						5	50PPN	М				
46																		
4/				-			-											
48 49				В	ond W	vork In	dex					1	2 Max	imum				
50																		

	R	S
1		
2		
3		
4		
5		
6	owing	
6 7		
8		
9		
10		
11		
12		
13		
14		
15		
16		
17		
18		
19		
20 21		
22		
22		
24		
25		
26		
27		
28		
29		
30		
31		
32		
33		
34		
35		
36		
37		
38		
39 40		
40 41		
41		
43		
44		
45		
46		
47		
48		
49		
50		

	Α	В	С	D	E	F	G	Н		J	K	L	М	N	0	Р	Q
51				.5.	rimis in	u 11	1 19 19	F. 3			3	4.1			•		~ ~ ~
52				1	The S	seller s	hall us	e its b	est ette	orts to	supply	<i>i</i> limes	stone c	ontain	mg a i	nnm	Im of 9
53				C	aCO3.												
54				L	ac Og.												
55 56																	
57																	1
58			1	1	1	1	1	1	1		1	1	I		I	I	1

	R	S
51	0.001	
52	2.0%	
53		
52 53 54 55 56 57		
55		
56		
58		

	A	В	С	D	E	F	G	Н		J	К	L	M	N	0	Р	Q			
1	Limesto	one Qua	lity																	
2	Brown																			
3																				
3 4 5																				
5																				
67				S (6.1 S	pecific	ations.	The	limes	stone d	elivere	d here	under :	shall (conform	n to th	e folle			
6 7 8 9 10				0	<u></u>	•														
9																				
10			spe	ecifica	tions c	m an ":														
11			1																	
12																				
13					Active	Ingred	C	%) Gu	arantee	ed										
14								ก่างหนังหมู่ใหม่องกละเหมอะการ												
13 14 15 16 17																				
17				Si	urface	Moist	ure				4	.0% M	laximu	um						
18																				
19																				
20				C	aCO ₃						9	2.0% I	Minim	um						
21																				
23																				
24				\mathbf{M}	fgCO ₃					6	$.0\%{ m M}$	laximu	ım							
18 19 20 21 22 23 24 25 26 27					L															
26																				
27				Si	iO ₂						3	.5% M	laximu	m						
28					2															
30																				
31				Fe	e_2O_3						1.0% Maximum									
32																				
33					~		~ ~ `													
34				R	$_2O_3(A$	$1_{2}O_{3}+F$	e_2O_3)					90% Tj	ypical							
36							•					_								
28 29 30 31 32 33 34 35 36 37 38 39 40 41				~									r +							
38				S								05% M	laximu	ım						
39																				
40				тэ	0															
41				\mathbf{P}_2	205					.40% Maximum										
43																				
42 43 44 45 46 47					11	NT. A.	77 AS		1.00/ 3.6											
45				A	ікан (Na_2O+	К ₂ О)		1.0% Maximum											
46																				
47					10								r •							
48 49				A	$1_{2}O_{3}$						1	.5% M	laximu	m						
49 50		1			I	I	I	I	I		I.	I	I	1	1	1	1			
50				1	1	1	1	1	1		1	1	1	1		1				

	R	S
4		-
1		
2		
3		
4		
5		
6	wing	
7	, , me	
8		
9		
10		
11		
12		
13 14		
14		
15		
16 17		
17		
18		
19		
20 21		
21		
22		
23		
24		
25		
26		
27		
28		
29		
30 31		
31		
32		
33		
34		
35		
36		
37 38		
38 39		
39 40		
40		
41		
42 43		
43		
44		
45		
40		
48		
49		
50		
00		

	Α	В	С	D	E	F	G		Н	I	J	k	(L	М	Ν	0	Р	Q
51 52		-		Īn	orte								21	09/ Ma					
52		+	Inerts											0% Ma	IXIIII U				
54		1																	
55 56		+		Fl	ouride	:							1,	250 PP	M				
57		1																	
58 59		+		CI	ıloride	×C							25	O PPM	ſ				
60					1101100	6							ل مند		L .				
61 62		-		-			_												
63		-		Be	ond W	ork In	dex						10).5 Maz	cimun	1			
64			1			1										1		1	

	R	S
51 52 53 54 55 56 57 58 59		
52		
53		
54		
55		
56		
57		
58		
59		
60		
61		
62		
63		
62 63 64		

Table 1-4 Limestone Properties [E.ON TO CONFIRM]											
Dry Basis, Percent (%) by Weight	Nominal	<u>% Guaranteed</u>									
Calcium Carbonate, CaCO ₃	94%	90% minimum									
Magnesium Carbonate, MgCO ₃	3%	6% maximum (1.5% max insoluble)									
Silica Dioxide, SiO ₂	-	3.5% maximum									
Ferric Oxide, Fe ₂ O ₃	-	1.5% maximum									
Aluminum Oxide, Al ₂ O ₃	-	4.3% maximum									
Total Inerts (non CaCO ₃)	6%	7% maximum									
Moisture	5%	12% maximum									
Bond Work Index (kWh/t)	12	12 maximum 4 minimum									
Surface Moisture	12%	7% maximum									
Fluorides	500	ppm									
Chlorides	550	ppm									
Bulk Density Design Basis											
Volumentric Sizing	55	pcf									
Structural Loading	115	pcf									
Angle of Repose	30	degree									
Surcharge Angle	25	degree									
Maximum lump size	3⁄4	inch									
Data from Environmental Compliance Pro	ject Quality Data sp	preadsheet.									

From:Lucas, Kyle J.To:Saunders, EileenCC:Wehrly, M. R.; Hillman, Timothy M.; Mahabaleshwarkar, Anand; Mehta, Pratik D.; Crabtree, Jonathan
D.Sent:12/10/2010 2:47:23 PMSubject:RE: 168908 101210 - AQC Summary Table for 18 Coal-Fired UnitsAttachments:AQC Technologies.xls

Eileen, As requested.

> Kyle Lucas | Environmental Permitting Manager Black & Veatch - Building a World of Difference™ 11401 Lamar Avenue Overland Park, KS 66211 Phone: (913) 458-9062 | Fax: (913) 458-9062 Ernaik Iucaskj@bv.com

This communication is intended solely for the benefit of the intended addressee(s). It may contain privileged and/or confidential information. If this message is received in error by anyone other than the intended recipient(s), please delete this communication from all records, and advise the sender via electronic mail of the deletion.

From: Lucas, Kyle J. Sent: Friday, December 10, 2010 10:56 AM To: Saunders, Eieen

Cc: Wehrly, M. R.; Hilman, Timothy M.; Mahabaleshwarkar, Anand; Mehta, Pratik D.; Crabtree, Jonathan D.

Subject: 168908 101210 - AQC Summary Table for 18 Coal-Fired Units

Eileen,

Attached, please a draft table containing a high level summary of the AQC technologies for the 18 coal-fired units. The table includes those pollutants from the Phase II project which we are targeting specific emissions reductions (illustrated in a percent removal). Also, the table includes a notation for certain AQC equipment which has the potential to provide a level of co-benefit of control of certain pollutants (removal efficiencies not provided as they have not been calculated for this project). Additionally, those Phase I units do not contain specific emission reductions as they are not part of the Phase II study. However, similar to those Phase II units, an indication has been made for co-benefit should technology be implemented for these units.

Please let me know if you have any questions.

Have a nice weekend, Regards, Kyle

> Kyle Lucas | Environmental Permitting Manager Black & Veatch - Building a World of Difference™ 11401 Lamar Avenue Overland Park, KS 66211 Phone: (913) 458-9062 | Fax: (913) 458-9062 Emaik Iucaskj@bv.com

This communication is intended solely for the benefit of the intended addressee(s). It may contain privileged and/or confidential information. If this message is received in error by anyone other than the intended recipient(s), please delete this communication from all records, and advise the sender via electronic mail of the deletion.

	A	В	С	D	E	F	G	Н	I	J
1	1							Phase II Study		
2					noval Efficiency				val Efficiency	
3	Equipment	Pollutant Control	Unit 1	Unit 2	Unit 3	Unit 4	Unit 1	Unit 2	Unit 3	Unit 4
4	Boiler with Existing Low NOx Burners a	NO _x Control	(1)	- (1)	N/A	N/A	N/A	(1)	- (1)	(1)
5	Boiler with Existing Low NOx Burners	NO _x Control	N/A	N/A	(1)	(1)	(1)	N/A	N/A	N/A
6	Boiler with Existing Over-Fire Air	NO _x Control	N/A	N/A	N/A	N/A	N/A	N/A	N/A	N/A
7	New Neural Networks	CO Control	(2)	(2)	(2)	(2)	(2)	(2)	- (2)	(2)
8		PM Control	- (3)	- (3)	(3)	(3)	- (3)	- (3)	- (3)	(3)
9		NO _x Control	(4)	(4)	(4)	(4)	(4)	- (4)	(4)	(4)
10	Existing Hot-Side Dry ESP	PM Control	N/A	N/A	N/A	N/A	N/A	(9)	- (9)	⁽⁹⁾
11		Hg Control	N/A	N/A	N/A	N/A	N/A	(10)	(10)	(10)
12		Dioxin/Furan Control	N/A	N/A	N/A	N/A	N/A	(11)	(11)	(11)
13	Existing SCR	NO _x Control	N/A	N/A	N/A (12)	N/A ⁽¹²⁾	N/A (12)	N/A	N/A (12)	N/A ⁽¹²⁾
14		Hg Control	N/ Λ	N/Λ	(6)	(6)	(6)	N/Λ	- (6)	(6)
15		SO3 Control	N/A	N/A	(7)	(7)	(7)	N/A	- (7)	(7)
16	New SCR	NO _x Control	56.14% ⁽⁵⁾	55.72% ⁽²⁶⁾	N/A	N/A	N/A	85.14% (28)	N/A	N/A
17		Hg Control	(6)	(6)	N/A	N/A	N/A	(6)	N/A	N/A
18		SO3 Control	- 7	(7)	N/A	N/A	N/A	- (7)	N/A	N/A
19	Existing Air Heater	SO3 Control	(8)	(8)	(8)	(8)	(8)	(8)	- (8)	(8)
20	New Air Heater	SO3 Control	N/A	N/A	N/A	N/A	N/A	N/A	N/A	N/A
21	Existing Cold-Side Dry ESP	PM Control	N/A	N/A	⁽⁹⁾	(9)	⁽⁹⁾	N/A	N/A	N/A
22		Hg Control	N/A	N/A	(10)	(10)	(10)	N/A	N/A	NA
23		Dioxin/Furan Control	N/A	N/A	(11)	(11)	(11)	N/A	NYA	N/A
24	New Cold-Side Dry ESP	PM Control	⁽⁹⁾	⁽⁹⁾	N/A	N/A	N/A	N/A 🧹	NA \	A A
25		Hg Control	(10)	(10)	N/A	N/A	N/A	N/A	T N/A	NA
26		Dioxin/Furan Control	(11)	- (11)	N/A	N/A	N/A	N/A	N/A	N/A
27	Existing Sorbent Injection	SO3 Control	N/A	N/A	N/A (12)	N/A ⁽¹²⁾	N/A (12)	N(A \	N/A ⁽¹²⁾	N/A (NZ
28		HCl Control	N/A	N/A	(13)	(13)	(£1) <u>_</u>	N/A	(13)	(13)
29		SO ₂ Control	N/A	N/A	(14)	(14)		N/A	\ ⁽¹⁴⁾	(14)
30	New Sorbent Injection	SO3 Control	N/A (12)	N/A (12)	N/A	N/A	N/A	(29)	N/A	N/A
31	1	HCl Control	(13)	(13)	N/A	N/A	N_{A-1}	(13)	N/A	N/A
32		SO ₂ Control	(14)	- The	N/A	N/A	N/A	(14)	N/A	N/A
33	New PAC Injection	Hg Control	90% ⁽¹⁵⁾	90% (15)	5 90% ⁽¹⁵⁾	90% ⁽¹⁵⁾	90% ⁽¹⁵⁾	90%(15)	90% ⁽¹⁵⁾	90% ⁽¹⁵⁾
34	1	Dioxin/Furan Control	(16)	(M)	(16)	16)	(16)	(16)	(16)	(16)
35		SO3 Control	(17)		(17)	(17)	(17)	 ⁽¹⁷⁾	(17)	(17)
36	New PJFF	PM Control	99.66% ⁽¹⁸⁾	99.66% ⁽¹⁸⁾	\99.66% ⁽¹⁸⁾	99.66% ⁽¹⁸⁾	99.66% ⁽¹⁸⁾	99.66% ⁽¹⁸⁾	99.66% ⁽¹⁸⁾	99.66% ⁽¹⁸⁾
37	1	HCl-Control	<u>(19)</u>	F-(19)	\ ⁽¹⁹⁾	(19)	(19)	 ⁽¹⁹⁾	(19)	(19)
38		Hg Controt	- 20)	(20)		(20)	(20)	(20)	(20)	(20)

	к	L	м	N	0	Р	Q	R	S	Т
1	·					Pha	se I Study			
2	Brow	n Removal Effic	ciency	Cane F	tun Removal Ef	ficiency	Green River Re	moval Efficienc	County Removal	Efficiency
3	Unit 1	Unit 2	Unit 3	Unit 4	Unit 5	Unit 6	Unit 3	Unit 4	Unit 1	
4	N/A	(1)	- (1)	N/A	N/A	N/A	N/A	N/A	(1)	
5	(1)	N/A	N/A	(1)	_ (1)	N/A	(1)	(1)	N/A	
6	N/A	N/A	N/A	N/A	N/A	(1)	N/A	N/A	N/A	
7	(2)	(2)	(2)	(2)	_ (2)	(2)	(2)	(2)	- (2)	
8	(3)	(3)	- (3)	- (3)	_ (3)	- (3)	Λ - ⁽³⁾	(3)	(3)	
9	(4)	(4)	(4)	(4)	_ (4)	-9	(4)	(4)	(4)	
10	N/A	N/A	N/A	N/A	N/A	<u> </u>	N/A	(9)	N/A	
11	N/A	N/A	N/A	N/A	D#A		N/A	(10)	N/A	
12	N/A	N/A	N/A	N/A	√ N/A	/ W/A/	N N/A	(11)	N/A	
13	N/A	N/A	N/A	ANA /	N/A	\\N} \\ \\	. Ŋ∕A	N/A	N/A ⁽¹²⁾	
14	N/A	Ν/Λ	N/A	\N/A	$\sqrt{N/\Lambda}$		\ NA	Ν/Λ	(6)	
15	N/A	N/A	M/A	N/A	N/A	NXA \	A.V.A	N/A	(7)	
16	65.04% ⁽³⁰⁾	64.33% (32)	N/A (1/2)	N/N (35)	N/A (35)	N/A (30)	N/A ⁽³⁵⁾	N/A ⁽³⁵⁾	N/A	
17	(6)		(6)	(6)	/ <i>F</i> @/	(6)	(6)	(6)	N/A	
18	- (7) 🧹			<u> </u>		(7)	⁽⁷⁾	⁽⁷⁾	N/A	
19	(8)	\ <u>\</u>	(8)	N/A	LAHA	N/A	N/A	(8)	(8)	
20	ŇĄ	\ MA /	N/A	7 (8)	- (8)	(8)	(8)	N/A	N/A	
21	(9)	\ [®]	\ ⁽⁹⁾) N/A	N/A	N/A	N/A	N/A	⁽⁹⁾	
22		\ ⁽¹ 0)	(10)	N/A	N/A	N/A	N/A	N/A	(10)	
23	\\ ⁽¹¹⁾	$-f_{\rm m}/$		N/A	N/A	N/A	N/A	N/A	(11)	
24	N/A	NA	N/A	N/A	N/A	N/A	N/A	N/A	N/A	
25	N/A	N/A	N/A	N/A	N/A	N/A	N/A	N/A	N/A	
26	N/A	N/A	N/A	N/A	N/A	N/A	N/A	N/A	N/A	
27	N/Λ	N/A	N/A	N/A	N/Λ	N/A	N/A	N/A	N/A (12)	
28	N/A	N/A	N/A	N/A	N/A	N/A	N/A	N/A	(13)	
29	N/A	N/A	N/A	N/A	N/A	N/A	.N/A	N/A	(14)	
30	93.24% ⁽³¹⁾	94.05% ⁽³³⁾	94.12% ⁽³⁴⁾	N/A ⁽³⁵⁾	N/A ⁽³⁵⁾	N/A ⁽³⁵⁾	N/A	N/A	N/A	
31	(13)	(13)	(13)	(13)	(13)	(13)	N/A	N/A	N/A	
32	(14)	(14)	(14)	(14)	(14)	(14)	N/A	N/A	N/A	
33	90% ⁽¹⁵⁾	90% ⁽¹⁵⁾	90% ⁽¹⁵⁾	N/A ⁽³⁵⁾						
34	(16)	(16)	(16)	(16)	(16)	(16)	(16)	(16)	(16)	
35	 ⁽¹⁷⁾	- (17)	⁽¹⁷⁾	(17)	(17)	(17)	- (17)	(17)	(17)	
36	99.66% ⁽¹⁸⁾	99.66% ⁽¹⁸⁾	99.66% ⁽¹⁸⁾	N/A ⁽³⁵⁾	N/A ⁽³⁵⁾	N/A ⁽³⁵⁾	N/A	N/A	N/A ⁽³⁵⁾	
37	(19)	(19)	⁽¹⁹⁾	(19)	(19)	(19)	N/A	N/A	(19)	
38	(20)	(20)	(20)	(20)	(20)	(20)	N/A	N/A	(20)	

	A	В	С	D	E	F	G	Н	I	J
39		Dioxin/Furan Control	Let \	(21)	(21)	(21)	(21)	(21)	- (21)	⁽²¹⁾
40		SO3 Control	(22)	(1-2-(22))	(22)	(22)	(22)	(22)	(22)	(22)
41	Existing WFGD	SP2 Control	N/A (12)	N/A (12)	N/A (12)	N/A	N/A (12)	N/A (12)	N/A (12)	N/A (12)
42		HC1 Control	12)	N/A (12)	N/A (12)	N/A	N/A (12)	N/A (12)	N/A (12)	N/A (12)
43		\$O₃)Control \	- (24)	(24)	- (24)	N/A	(24)	(24)	- (24)	(24)
44		Hg Control	- (25)	(25)	(25)	N/A	(25)	(25)	- (25)	(25)
45	New WFGD	SO2 Control	N/A	N/A	N/A	98% ⁽²⁷⁾	N/A	N/A	N/A	N/A
46		HCl Control	N/A	N/A	N/A	98.64% ⁽²³⁾	N/A	N/A	N/A	N/A
47		SO3 Control	N/A	N/A	N/A	(24)	N/A	N/A	N/A	N/A
48		Hg Control	N/A	N/A	N/A	(25)	N/A	N/A	N/A	N/A
49	New Semi-Dry Scrubber	SO2 Control	N/A	N/A	N/A	N/A	N/A	N/A	N/A	N/A
50		HCl Control	N/A	N/A	N/A	N/A	N/A	N/A	N/A	N/A
51		SO3 Control	N/A	N/A	N/A	N/A	N/A	N/A	N/A	N/A
52		PM Control	N/A	N/A	N/A	N/A	N/A	N/A	N/A	N/A
53		Hg Control	N/A	N/A	N/A	N/A	N/A	N/A	N/A	N/A
54		Dioxin/Furan Control	N/A	N/A	N/A	N/A	N/A	N/A	N/A	N/A

	К	L	M	N	0	Р	Q	R	S	Т
39	(21)	(21)	(21)	(21)	(21)	(21)	N/A	N/A	(21)	
40	(22)	(22)	(22)	(22)	(22)	(22)	N/A	N/A	(22)	
41	N/A (12)	N/A (12)	N/A (12)	N/A	N/A	N/A	N/A	N/A	N/A (12)	
42	N/A (12)	N/A (12)	N/A (12)	N/A	N/A	N/A	N/A	N/A	N/A (12)	
43	- (24)	(24)	(24)	N/A	N/A	N/A	N/A	N/A	(24)	
44	(25)	(25)	(2.5)	N/A	N/A	N/A	N/A	N/A	(2.5)	
45	N/A	N/A	N/A	N/A ⁽³⁵⁾	N/A ⁽³⁵⁾	N/A ⁽³⁵⁾	N/A	N/A	N/A	
46	N/A	N/A	N/A	N/A ⁽³⁵⁾	N/A ⁽³⁵⁾	N/A ⁽³⁵⁾	N/A	N/A	N/A	
47	N/A	N/A	N/A	(24)	(24)	(24)	N/A	N/A	N/A	
48	N/A	N/A	N/A	(25)	(25)	(25)	N/A	N/A	N/A	
49	N/A	N/A	N/A	N/A	N/A	N/A	N/A ⁽³⁵⁾	N/A ⁽³⁵⁾	N/A	
50	N/A	N/A	N/A	N/A	N/A	N/A	N/A ⁽³⁵⁾	N/A ⁽³⁵⁾	N/A	
51	N/A	N/A	N/A	N/A	N/A	N/A	N/A ⁽³⁵⁾	N/A ⁽³⁵⁾	N/A	
52	N/A	N/A	N/A	N/A	N/A	N/A	N/A ⁽³⁵⁾	N/A (35)	N/A	
53	N/A	N/A	N/A	N/A	N/A	N/A	- (20)	(20)	N/A	
54	N/A	N/A	N/A	N/A	N/A	N/A	- (21)	(21)	N/A	

	Α	В	С	D	E	F	G	Н	1	J
55	Notes:									
56	1. Combustion control pr				0		2			
	2. CO is an operational co				A			works may	reduce C	O to 0.1 lb
	3. Neural network provid									
59	4. Neural network provid	es co-benefit fo	r NO _x rem	oval. Perc	entage rem	ioval effici	ency is not	considere	d.	
60	5. NO_x removal efficiency	y of SCR is base	ed on NO_x	inlet conc	entration c	of 0.3169 ll	o/MBtu an	d NO $_{\rm x}$ outl	et concent	ration of 0
61	6. SCR provides co-bene:	fit for Hg remov	al by incre	easing the	oxidation o	of Hg. Perc	entage rer	noval effic	iency is no	t considere
62	7. SCR increases the amo	ount of SO ₃ con-	tent in the	flue gas by	y oxidation	of SO ₂ .				
63	8. Air heater provides co-	benefit for SO ₃	removal.	Percentage	e removal e	efficiency i	s not consi	dered.		
64	9. Cold-side dry ESP pro	vides co-benefi	t for PM r	emoval. Pe	ercentage r	emoval eff	ficiency is a	not conside	ered.	
	10. Cold-side dry ESP pro									
66	11. Cold-side dry ESP pro	ovides co-benef	it for diox	in/furan re	moval. Per	centage re	moval effi	ciency can	not be det	ermined.
	12. Not applicable for Ph									N T
	68 13. Sorbent injection provides co-benefit for HCl removal. Percentage removal efficiency is not considered.									
_	14. Sorbent injection prov									
	15. Hg removal efficiency						1	1 1 1		
71	16. PAC injection may re					-		- <u>\</u> - <u>\</u> -\		termined.
72	17. PAC injection provid	es co-benefit fo	r SO ₃ remo	oval. Perce	entage rem	oval efficie	ency is not	considered		
	18. PM removal efficienc	•					- + +	- + + +	t concentra	ition of 0.0
	19. PJFF provides co-ben									
	20. PJFF provides co-ben									
	21. PJFF provides co-ben								nined.	
	22. PJFF provides co-ben									
	23. HCl removal efficient								utlet conce	entration o
	24. WFGD provides co-b									
	25. WFGD provides-co-b									
	26. NO _x removal efficien			/						
82	27. SO2 removal efficience	cy of WEGD is	based on S	O_2 inlet co	oncentratio	n of 6.0 lb	/MBtu and	l SO ₂ outle	t concentra	ation of 0.1

55		K	L	М	N	0	Р	Q	R	S	Т
57 MBtu. Percentage removal efficiency can not be determined. 58 58 59 50 60 139 lb/MBtu. 50 61 139 lb/MBtu. 50 62 50 50 63 50 50 64 50 50 65 50 50 66 50 50 67 50 50 68 50 50 69 50 50 70 51 50 71 51 50 72 51 50 73 31b/MBtu. 50 74 51 50 75 51 50 76 51 50 77 51 50 78 50 50 79 51 50 81 51 50 71 51 50 71 51 50 78 51 50 71 50 <t< td=""><td>55</td><td></td><td></td><td></td><td></td><td></td><td></td><td></td><td></td><td></td><td></td></t<>	55										
58											
59	57	MBtu. Per	rcentage re	emoval effi	ciency can	not be det	termined.				
60 139 lb/MBtu. 61 d. 62	58						\neg []				
61 bd. 62 63 64 65 66 66 67 68 68 69 70 n of 1.07 lb/TBtu. 70 n of 1.07 lb/TBtu. 71 72 73 3 lb/MBtu. 74 74 75 68 76 71 77 74 78 79 80 713 9 lb/MBtu. 78 714	59										
62 63 64 64 65 66 66 66 66 67 68 68 68 68 68 69 68 68 70 10 f 1.07 lb/TBtu. 71 71 71 71 72 73 3 lb/MBtu. 74 74 71 75 76 71 77 77 71 78 70.002 lb/MBtu. 71 79 72 73 80 73 73 81 73 73			Btu.		75		/ /				
63 64 65 66 66 66 67 66 66 68 68 68 69 69 68 70 1 of 1.07 lb/TBtu. 71 71 71 71 72 73 3 lb/MBtu. 74 74 71 75 76 71 77 77 71 78 70.002 lb/MBtu. 72 80 69 60 81 0.139 lb/MBtu. 72	61	ed.		5	1511			\			
64 65 66 66 67 68 69 69 70 h of 1.07 lb/TBtu. 68 71 71 72 71 73 3 lb/MBtu. 71 74 71 75 71 76 71 77 71 78 f 0.002 lb/MBtu. 71 79 60 80 60 81 0.139 lb/MBtu. 60	62										
65 66 67 67 68 68 68 69 68 70 of 1.07 lb/TBtu. 68 71 71 71 72 71 71 73 3 lb/MBtu. 71 74 72 71 75 72 71 76 71 72 77 73 74 78 0.002 lb/MBtu. 73 79 74 74 79 73 74 79 74 74 79 73 74 79 74 75 79 74 74 79 74 75 79 74 74 79 74 75 79 74 75 71 74 75 73 74 75 74 75 75 77 75 75 78 76 76 79	63			\Box	$\land \land \land$						
66 67 68 69 68 69 69 69 60 <td< td=""><td>64</td><td></td><td>1 /</td><td></td><td>())</td><td></td><td>1.</td><td></td><td></td><td></td><td></td></td<>	64		1 /		())		1.				
67 68 69 68 69 60 <td< td=""><td>65</td><td>5</td><td>$\gamma \gamma \gamma \gamma$</td><td></td><td></td><td></td><td></td><td></td><td></td><td></td><td></td></td<>	65	5	$\gamma \gamma \gamma \gamma$								
68 69 69 69 60 <td< td=""><td>66</td><td>$\land \land \land$</td><td>\mathcal{V}</td><td>\int</td><td></td><td></td><td></td><td></td><td></td><td></td><td></td></td<>	66	$\land \land \land$	\mathcal{V}	\int							
69 0 0 1.07 lb/TBtu. 0	67		21								
70 of 1.07 lb/TBtu.	68										
71											
72 Image: strain s	70	<u>h of 1.07 lt</u>	o/TBtu.								
73 3 lb/MBtu. Image: state st	71										
74 Image: state of the	72										
75 Image: state of the	73	3 lb/MBtu	l.								
76 Image: state of the	74										
77	75										
78 F0.002 lb/MBtu. Image: Constraint of the second se	76										
79	77										
80 Image: Second s	78	£0.002 lb/I	MBtu.								
81 0.139 lb/MBtu.	79										
	80										
82 2 lb/MBtu.	81	þ.139 lb/M	fBtu.								
	82	2 lb/MBtu	I.								

	A	В	C	D	E	F	G	Н		J
83	28. NO _x removal efficien	cy of SCR is be	ised on NC	0_{x} inlet con	centration	of 0.276 ll	o/MBtu an	d NO _x out	let concent	ration of 0
84	29. SO_3 removal efficient	cy for sorbent in	njection is	based on S	O_3 inlet co	oncentratio	n of 77 pp	mvd and S	O ₃ outlet o	concentrati
85	30. NO _x removal efficiency of SCR is based on NO _x inlet concentration of 0.4463 lb/MBtu and NO _x outlet concentration of									
86	31. SO ₃ removal efficient	cy for sorbent in	njection is	based on S	O_3 inlet co	oncentratio	n of 74 pp	mvd and S	O ₃ outlet o	oncentrati
87	32. NO_x removal efficien	cy of SCR is ba	sed on NC	0_{x} inlet con	centration	of 0.4374	lb/MBtu a	nd NO_x ou	tlet concer	ntration of
88	33. SO3 removal efficient	ey for sorbent in	njection is	based on S	O_3 inlet co	oncentratio	n of 84 pp	mvd and S	O ₃ outlet o	concentrati
89	34. SO3 removal efficient	ey for sorbent in	njection is	based on S	O_3 inlet co	oncentratio	n of 85 pp	mvd and S	O ₃ outlet o	oncentrati
90	35. Final emission limit a	nd equipment y	vet to be de	etermined.	Not part of	f Phase II s	study.			
91										

	K	L	M	N	0	Р	Q	R	S	Т
83	з 041 lb/MBtu.									
84	84 on of 5 ppmvd.									
85	þ.156 lb/N	fBtu.								
86	86 pn of 5 ppmvd.									
87	87 0.156 lb/MBtu.									
88	88 pn of 5 ppmvd.									
89	on of 5 pp	mvd.								
90										
91										

From:	Hillman, Timothy M.
То:	Saunders, Eileen
CC:	168908 E.ON-AQC; Jackson, Audrey; Crabtree, Jonathan D.; Mahabaleshwarkar, Anand; Wehrly, M.
	R.; Hintz, Monty E.; Goodlet, Roger F.; Betz, Alex; Lucas, Kyle J.; Smith, Dave; Mehta, Pratik D.;
	Greenwell, Sarah
Sent:	12/13/2010 11:40:34 AM
Subject:	168908.28.3000 101213 - Action Item List
Attachments:	168908 LG&E AND KU ACTION ITEM LIST.xls

Eileen,

Attached is the action item list for our weekly Monday conference call.

Regards,

TIM HILLMAN | Project Manager, Energy

Black & Veatch Corporation | 11401 Lamar Ave., Overland Park, KS 66211 + 1 913-458-7928 P |HillmanTM@BV.com Building a World of Difference.®

Please consider the environment before printing my e-mail

Please note that the information and attachments in this email are intended for the exclusive use of the addressee and may contain confidential or privileged information. If you are not the intended recipient, please do not forward, copy or print the message or its attachments. Notify me at the above address, and delete this message and any attachments. Thank you

	Α	В	С	D	E	F	G	Н	J	K	L	М
1	ITEM #	# SOURCE		DESCRIPTION	FILE NO.	FACILITY	RESPONSIBILITY		DATE ADDEI	IG DUE DA	RR DUE D	OMPL DAT
		DOC/MTNG DATE					CO.	INITIAL				
2		GENERAL				n	A					
3	07	Conf Call 10102	40/05/40	Den and letter and fan Ealais Eillen oarde han	44.0000		B&V	AM/RL	10/19/10			
4	27	Conf Call 10102:	10/25/10	Prepare letter spec for Fabric Filter workshop.	41.0806	n	D&V	AM/RL	10/19/10	TBD		
5		MILL CREEK				Mill Creek	A					
6	46	Conf Call 10120	12/7/10	Develop high level cost comparison between the installa	14.1000	Mill Creek	B&V	тн	12/13/10	TBD		
7	32	Email 41.0803 1	11/5/10	Provide comments and direction on Mill Creek Validation	41.0803	Mill Creek	LG&E/KU	ES	11/08/10	11/16/10	12/13/10	
8	43	Email 14.1000 1	11/16/10	Provide LG&E/KU comments on Mill Creek validation pr	14.1000	Mill Creek	LG&E/KU	ES	11/16/10	11/22/10	12/13/10	
		GHENT				Ghent	A					
9	40		11/8/10	Incorporate LG&E and KU comments to Ghent PDM an	22.1000	Ghent	B&V	MW/JC	11/15/10	11/30/10	12/20/10	
10	55	Ghent Val Mtg M	12/7/10	Provide reference/experience list for plants who inject tro	14.1000	Ghent	B&V	АМ	12/13/10	12/17/10		
11	56	Ghent Val Mtg M	12/7/10	Provide a qualitative comparison between unit sorbent ir	14.1000	Ghent	B&V	АМ	12/13/10	12/17/10		
12	51	Ghent Val Mtg M	12/7/10	Provide suggestions to balance/bias the flows downstrea	14.1000	Ghent	B&V	MW	12/13/10	01/07/11		
13	52	Ghent Val Mtg M	12/7/10	Include demolition costs in the project cost estimate as a	14.1000	Ghent	B&V	RF	12/13/10	st estimate)		
14	48	Ghent Val Mtg M	12/7/10	Provide technical information on PJFF to LG&E/KU for i	14.1000	Ghent	B&V	AM	12/13/10	TBD		
15	57	Ghent Val Mtg M	12/7/10	Jeff Joyce from LG&E/KU will investigate what the plant	14.1000	Ghent	LG&E/KU	JJ	12/13/10	12/13/10		
16	54	Ghent Val Mtg M	12/7/10	Review and provide comments on the Ghent Validation	14.1000	Ghent	LG&E/KU	Ghent Tea	12/13/10	12/14/10		
17	50	Ghent Val Mtg M	12/7/10	Confirm if there will be any issues or concerns if the exis	14.1000	Ghent	LG&E/KU	ES	12/13/10	12/17/10		
18 19	53	Ghent Val Mtg M	12/7/10	LG&E/KU to schedule visit to Trimble County Unit 2	14.1000	Ghent	LG&E/KU	ES	12/13/10	12/17/10		
	58	Email 14.1000 1	12/10/10	Provide comments on Ghent Validation Meeting Minutes	14.1000	Ghent	LG&E/KU	ES	12/13/10	12/17/10		
20	47	Ghent Val Mtg M	12/7/10	Review requirements for fire protection on PJFFs.	14.1000	Ghent	LG&E/KU	ES	12/13/10	12/30/10		
21	49	Ghent Val Mtg M	12/7/10	Inform professionals involved in the Ghent ash handling	14.1000	Ghent	LG&E/KU	ESMW	12/13/10	12/17/10		
22		E.W. BROWN				Brown	A					
23 24	41	Brown KO Mtg N	11/15/10	Review U3 SCR arrgmnts & comment on potential PJFF	14.1000	Brown	B&V	TH/ MH	11/16/10	12/10/10	12/17/10	

	N	0	Р	Q	R	S	Т
1	STATUS	NOTES					
- 1							
2							
3							
4	Open	Discuss after NID visit to E. KY Power on 12/1.					
5							
6	Open						
7	Open	No comments as of 11/29.					
8	Open						
9							
10	In Progress	Pending information for Load Model.					
11	Open						
12	Open						
13	Open						
14	Open						
15	Open						
16	Open	Jeff will attend the Monday conference call 12/13 t	o discus	s sp	ecifics with	B&V.	
17	Open						
18	Open	LG&E/KU to check with their Environmental Affairs	s Departr	nen	t.		
19	Open						
20	Open						
21	Open						
22	Open						
23							
24	In Progress	Received Unit 3 arrangements on 12/02. Commen	ts pendir	ng re	view of the	drawings.	

1 3 Brown KO Mag 11/15/10 Prepare Unit 1 and 2 sete/cles with and without SCR 14 1000 BeV TH 11/15/10 01/10/11 2 42 Email 14.1000 11/16/10 Provide LGSE/KU comments on Brown Kick Off Meetin 1410803 Brown LGSE/KU ES 11/16/10 11/12/10 12/13/10 2 42 Conf Call 10112 11/12/10 Provide LGSE/KU comments on Brown Kick Off Meetin 1410803 Brown LGSE/KU ES 11/12/10 11/12/10 12/13/10 28 45 Email 22.1000 1 11/12/10 Provide comments on Brown Vaidation meeting. 21.000 Brown LGSE/KU ES 11/12/10 12/10/10 29 60 Provide comments on Brown Vaidation meeting. 21.000 Brown LGSE/KU ES 11/12/10 12/10/10 30 61 Provide comments on Brown Vaidation meeting. 3		Α	В	С	D	E	F	G	н	J	К	L	М
1 2 2 5mail 14 10001 11/16/10 Provide LGSE/KU comments on Brown Kak Off Meetin 14.1000 Brown LGSE/KU ES 11/16/10 11/22/10 12/13/10 7 44 Conf Call 10112 11/22/10 Establish date for Brown Validation meeting. 41.0803 Brown LGSE/KU ES 11/12/10 12/13/10 12/13/10 8 55 Establish date for Brown Validation meeting. 41.0803 Brown LGSE/KU ES 11/12/10 12/23/10 12/13/10 9 59 11/12/10 Provide comments on Brown Project Design Memorand 21.000 Brown LGSE/KU ES 11/12/10 12/23/10 12/23/10 10 60 11/12/10 Provide comments on Brown Project Design Memorand 21.000 LGSE/KU ES 11/12/10 12/23/10 12/23/10 10 11/12/10 11/12/10 Provide comments on Brown Project Design Memorand 21.00 LGSE/KU ES 11/12/10 12/23/10 12/23/10 10 11/12/10 11/12	25	38	Brown KO Mtg N	11/15/10	Prepare Unit 1 and 2 sketches with and without SCR	14.1000	Brown	B&V	тн	11/15/10	01/10/11		
1 44 Conf Call 10112 11/22/10 Establish date for Brown Validation meeting. 41.0803 Brown IG&E/KU ES 11/22/10 11/29/10 12/10/10 8 Email 22.1000 1 11/24/10 Provide comments on Brown Project Design Memorand 22.1000 Brown IG&E/KU ES 11/29/10 12/10/10 9 9 Provide comments on Brown Project Design Memorand 22.1000 Brown IG&E/KU ES 11/29/10 12/10/10 9 9 Provide comments on Brown Project Design Memorand 22.1000 Brown IG&E/KU ES 11/29/10 12/10/10 10 60 Provide comments on Brown Project Design Memorand 22.1000 Brown IG&E/KU ES 11/29/10 12/10/10 11 60 Provide comments on Brown Project Design Memorand 21.00 Provide Comments on Brown Project Design Memorand IG&E/KU ES 11/29/10 12/10/10 11 Provide Comments on Brown Project Design Memorand Provide Project Design Memorand Provide Project Design Memorand Provide Project Design Memorand Provide		42	Email 14.1000 1	11/16/10	Provide LG&E/KU comments on Brown Kick Off Meetin	14.1000	Brown	LG&E/KU	ES	11/16/10	11/22/10	12/13/10	
$ \begin{array}{ c c c c c c c c c c c c c c c c c c c$		44	Conf Call 10112:	11/22/10	Establish date for Brown Validation meeting.	41.0803	Brown	LG&E/KU	ES	11/22/10	11/29/10	12/10/10	
$ \begin{array}{c ccccccccccccccccccccccccccccccccccc$		45	Email 22.1000 1	11/24/10	Provide comments on Brown Project Design Memorand	22.1000	Brown	LG&E/KU	ES	11/29/10	12/03/10	12/10/10	
$ \begin{array}{c ccccccccccccccccccccccccccccccccccc$		59											
30 -	29	60											
$\begin{array}{c c c c c c c c c c c c c c c c c c c $	30												
32 62 1 <t< td=""><td>31</td><td>61</td><td></td><td></td><td></td><td></td><td></td><td></td><td></td><td></td><td></td><td></td><td></td></t<>	31	61											
$ \begin{array}{c ccccccccccccccccccccccccccccccccccc$		62											
$ \begin{array}{c ccccccccccccccccccccccccccccccccccc$	32	63											
34 \sim	33	64											
35 \sim	34												
$\begin{array}{c ccccccccccccccccccccccccccccccccccc$	35	65											
$ \begin{array}{c ccccccccccccccccccccccccccccccccccc$	36	66											
$\begin{array}{c ccccccccccccccccccccccccccccccccccc$		67											
$\begin{array}{c ccccccccccccccccccccccccccccccccccc$		68											
$\begin{array}{c ccccccccccccccccccccccccccccccccccc$		69											
40 1	39	70											
$\begin{array}{c c c c c c c c c c c c c c c c c c c $	40												
$\begin{array}{c c c c c c c c c c c c c c c c c c c $	41												
$\begin{array}{c ccccccccccccccccccccccccccccccccccc$	42	72											
$\begin{array}{c c c c c c c c c c c c c c c c c c c $		73											
45 75		74											
46 76		75											
46	45	76											
47 78 9 9 9 9 9 9 9 9 9 9 9 9 9 9 9 9 9 9	46												
	47												
	48	78											

	N	0	Р	Q	R	S	Т
25	Open						
26	Open						
27	Open	Potentially to be scheduled for the week of January	/17th. N	leed	to ask Jeff	Railey (11/	29)
28	Open						
29							
30							
31							
32							
33							
34							
35							
36							
37							
38							
39							
40							
41							
42							
43							
44							
45							
46							
47							
48							

	А	В	С	D	E	F	G	Н	J	K	L	М
49	79											
50	80											
	81											
51	82											
52												
53	83											
54	84											
55	85											
56	86											
	87											
57	88											
58	89											
59												
60	90											
61	91											
62	92											
63	93											
	94											
64	95											
65	96											
66												
67	97											
68	98											
69	99											
70	100											
	101											
71	102											
72												

	N	0	Р	Q	R	S	Т
49							
50							
51							
52							
53							
54							
55							
56							
57							
58							
59							
60							
61							
62							
63							
64							
65							
66							
67							
68							
69							
70							
71							
72							

	А	В	С	D	E	F	G	Н	J	K	L	М
73	103											
	104											
74	105											
75	106											
76	107											
77												
78	108											
79	109											
80	110											
	111											
81	112											
82	113											
83												ļ
84	114											
85	115											
86	116											
87	117											
	118											
88	119											
89	120											
90												
91	121											
92	122											
93	123											
	124											
94	125											
95	126											
96	120											

N O P Q R S 73	
74	
75	
76	
77	
78	
79	-
80	
81	
82	+
83	
84	
85	
86	
87	
88	
89	
90	
91	
92	
93	
94	
95	1
96	+

	Α	В	С	D	E	F	G	Н	J	K	L	М
97	127											
98	128											
	129											
99	130											
100												
101	131											
102	132											
102	133											
	134											
104	135											
105	136											
106	137											
107	138											
108												
109	139											
110	140											
111	141											
112	142											
	143											
113	144											
114	145											
115	146											
116	147											
117												
118	148											
119	149											
120	150											

	N	0	Р	Q	R	S	Т
97							
98							
99							
100							
101							
102							
103							
104							
105							
106							
107							
108							
109							
110							
111							
112							
113							
114							
115							
116							
117							
118							
119							
120							

	Α	В	С	D	E	F	G	Н	J	K	L	М
121	151											
122	152											
	153											
123	154											
124	155											
125	156											
126												
127	157											
128	158											
129	159											
130	160											
	161											
131	162											
132	163											
133	164											
134	165											
135												
136	166											
137	167											
138	168											
139	169											
	170											
140	171											
141	172											
142	173											
143												
144	174											

	N	0	Р	Q	R	S	Т
121							
122							
123							
124							
125							
126							
127							
128							
129							
130							
131							
132							
133							
134							
135							
136							
137							
138							
139							
140							
141							
142							
143							
144							

******	Α	В	С	D	E	F	G	Н	J	K	L	М
145	175											
	176											
146	177											
147	178											
148	179											
149	180											
150												
151	181											
152	182											
153	183											
154	184											
	185											
155	186											
156	187											
157	188											
158												
159	109											
160	190											
161	191											
	192											
162	193											
163	194											
164	195											
165												
166	196											
167	197											
168	198											
100												

	N	0	Р	Q	R	S	Т
145							
146							
147							
148							
149							
150							
151							
152							
153							
154							
155							
156							
157							
158							
159							
160							
161							
162							
163							
164							
165							
166							
167							
168							

	A	В	С	D	E	F	G	Н	J	К	L	М
	199											
169												
	200											
170 171												L
171												├ ───┤
172												├──── ┨
173												II
174												<u> </u>
176												
177												
178												
179												
180												
181												
182												
183												
184												
185												
186												L
187												
188 189												
189												├─── ┃
190												II
191												├ ────┨
193												<u> </u>
194												
195												
196												
197												
198												
199												
200												
201 202												
202												ļ]
203												<u> </u>
204												
205 206												
206												┝───┨
207												┝───┨
208												┝───┨
203											<u> </u>	
211												├── ┤
212												
213												
214												
215												
			•		•	•				•		

	N	0	Р	Q	R	S	Т
	5						
169							
170							
171							
172							
173 174							
174							
176							
177							
178							
178 179							
180							
181							
182							
183							
184 185							
185							
186							
187							
188							
189 190							
190							
191							
192							
193							
195							
196							
197							
198							
199							
200							
201							
202							
203							
204							
205							
206							
207							
208							
209							
210 211							
211							
212							
213							
214							
213						1	

	А	В	С	D	E	F	G	Н	J	К	L	М
7047												
7048												
7049												
7050												
7051												
7052												
7053												
7054												
7055												
7056												
7057												
7058												
7059												
7060												
7061												
7062												
7063												
7064	58											

	N	0	Р	Q	R	S	Т
7047							
7048							
7049							
7050							
7051							
7052							
7053							
7054							
7055							
7056							
7057							
7058							
7059							
7060							
7061							
7062							
7063							
7064							

	Α	В	С	D	E	F	G	н	J	К	L	М	Ν
	ITEM #	SOURC	E	DESCRIPTION	FILE NO.	FACILITY	RESPON	SIBILITY	ATE ADDE	IG DUE DA	RR DUE D/	OMPL DAT	STATUS
1		DOC/MTNG	DATE			-	co.	INITIAL	-				
2													
3	35		11/8/10	Incorporate LG&E and KU comments to Mill Creek PDN	22.1000	Mill Creek	B&V	MW/JC	11/08/10	11/16/10	11/29/10	11/29/10	Complete
	34		11/8/10	Prepare and issue draft of Project Design Memorandum	22.1000	Brown	B&V	тн	11/08/10	11/25/10		11/24/10	Complete
4		D. KO.M			444000				14/15/10	11/10/10		11/20/110	
5	36	Brown KO Mitg	######	Provide a list of "sacred ground" areas at Brown.	14.1000	Brown	LG&E/KU	ES	11/15/10	11/19/10		11/23/10	Complete
6	39	Brown KO Mtg	######	Identify a contact person for data collection	14.1000	Brown	LG&E/KU	ES	11/15/10	11/19/10		11/22/10	Complete
7	33		11/8/10	Prepare Data Request for Brown Station.	41.0100	Brown	B&V	ТН	11/08/10	11/18/10		11/19/10	Complete
8	37	Brown KO Mtg	######	Provide drawings of the Unit 3 SO3 mitigation project	14.1000	Brown	LG&E/KU	ES	11/15/10	11/19/10		11/11/10	Complete
9	25	Email 22.1000 ·	######	Provide LG&E and KU comments on Ghent Project Des	22.1000	Ghent	LG&E/KU	ES	10/21/10	10/28/10		11/08/10	Complete
10	23	Conf Call 1010	######	Provide draft of Mill Creek Validation Report for LG&E/K	41.0803	Mill Creek	B&V	TH/MW	10/19/10	11/05/10		11/05/10	Complete
11	29		######	Provide Brown Kickoff presentation .	14.1000	Brown	B&V	ТН	10/29/10	11/05/10		11/03/10	Complete
12	24	Conf Call 1010 ⁻	######	Prepare differences between SCR and SNCR for Browr	14.1000	Brown	B&V	AM/RL	10/19/10	11/09/10		11/03/10	Complete
13	28		######	Provide Mill Creek Validation presentation.	41.0803	Mill Creek	B&V	ТН	10/29/10	11/05/10		11/03/10	Complete
14	31	Email 14.1000	######	Provide comments on Brown Kickoff meeting agenda	14.1000	Brown	LG&E/KU	ES	10/27/10	11/02/10		11/01/10	Complete
15	30	Email 14.1000	######	Provide comments on Mill Creek Validation meeting age	14.1000	Mill Creek	LG&E/KU	ES	10/27/10	11/02/10		11/01/10	Complete
16	26		######	Provide sketches of Unit 4 AQC equipment in the thicke	41.0402	Mill Creek	B&V	мн	10/25/10	10/27/10	10/27/10	11/01/10	Complete
	22	Email 14.1000	######	Provide LG&E/KU comments on Ghent Site Visit meeti	14.1000	Ghent	LG&E/KU	ES	10/15/10	10/19/10		10/22/10	Complete
17													
18	11	KO & MC Site \	9/20/10	Evaluate pros and cons of NID system for November teo	14.1000	n	B&V	AM/RL	09/21/10	Nov. 2010		10/21/10	Complete
19	21	Ghent Site Visit	######	Prepare Ghent Information Request.	41.0100	Ghent	B&V	ТН	10/11/10	10/15/10		10/18/10	Complete
20	15	KO & MC Site \	9/20/10	Review B&V electrical study conducted in the 1990s	14.1000	Mill Creek	B&V	JB	09/21/10	09/24/10	TBD	10/18/10	Complete
21	18	Email 41.0100 ⁻	9/29/10	Choose the coal fuel design basis for Mill Creek, Ghent,	41.0100	n	LG&E/KU	ES	09/30/10	10/06/10		10/18/10	Complete
22	4	KO & MC Site \	9/20/10	Use B&V file system to set up LG&E/KU document store	14.1000	n	LG&E/KU	ES	09/21/10	TBD		10/18/10	Complete
23	12	KO & MC Site \	9/20/10	Schedule vendors for evaluation of existing scrubbers	14.1000	n	LG&E/KU	ES	09/21/10	TBD		10/18/10	Complete
24	1	KO & MC Site \	9/20/10	Determine location for Mill Creek Task 6 Technology Se	14.1000	Mill Creek	LG&E/KU	ES	09/21/10	10/15/10		10/12/10	Complete

	0	Р	Q	R	S	Т	U	V	W	Х
	NOTES									
1										
2										
<u> </u>			-							
3										
	PDM issued for In-House Review (11/18)									
4										
	Added to Info Request Priority 1									
5										
6										
<u> </u>										
7										
8										
9			-							
10										
11										
	To be included in Brown KO presentation. Also inc	lude fabi	ric fil	ter discussi	on. (10/25)					
12										
13	Final sent on 11/5									
13										
14										
	Confirmed LG&E and KU team is available for the	afternoo	n on	11/9						
15										
16	Eileen has no comments (10/18). Waiting for com	6		095/1/11						
	Elleen has no comments (10/18). Waiting for com	ments fro	om L	.G&E/KU m	empers.					
17										
<u> </u>	Will send powerpoint presentation in the next coup	le of dav	s (1)	0/18)						
18		,	• (
19										
	B&V could not locate study. Added to Data Reque	st. Wil⊟ı	revie	w when LG	&E/KU prov	ides study.				
20	Use future coal. (10/11) Chlorine needs to be corre	noted (1r	1/10							
21	Use future coal. (10/11) Chionne needs to be corre	ectea (1t	<i>и</i> 18)	l						
<u> </u>	Audrey is working on it (10/11). It is set up. Eileen	to reviev	v (10	/18).						
22										
	To be scheduled week of 10/25. B&V requested to	be inclu	ıded	in debriefin	g w/ each v	endor.				
23										
	MC Technology selection meeting to be held in Lo	uisville o	n 11	/9 with Brow	vn KO mtg o	on 11/10&1	1.			
24										

	Α	В	С	D	Е	F	G	Н	J	К	L	М	Ν
25	20	Email 22.1000	10/5/10	Provide comments on the Mill Creek Project Design Me	22.1000	Mill Creek	LG&E/KU	ES	10/11/10	10/12/10		10/12/10	Complete
26	13	KO & MC Site \	9/20/10	Provide structural steel study assessments	14.1000	n	LG&E/KU	ES	09/21/10	09/24/10	09/30/10	10/04/10	Complete
27	14	KO & MC Site \	9/20/10	Provide minimum access dimension box	14.1000	n	LG&E/KU		09/21/10	09/24/10	09/30/10	10/04/10	Complete
28	7	KO & MC Site \	9/20/10	Determine personnel assignments for document review	14.1000	n	LG&E/KU	ES	09/21/10	TBD		10/04/10	Complete
29	19	Re: Email 41.01	9/30/10	B&V to provide schedule/deadlines for Mill Creek inform	41.0100	Mill Creek		TH	09/30/10	10/06/10		10/04/10	Complete
30	6	KO & MC Site \	9/20/10	Create IBackup FTP site for large file transfer	14.1000		B&V	KL	09/21/10	09/24/10		09/29/10	Complete
31	10	KO & MC Site \	9/20/10	Prepare data inventory and information request	14.1000	Mill Creek	B&V	MW/JC	09/21/10	09/24/10		09/29/10	Complete
32	5	KO & MC Site \	9/20/10	Provide engineering cost estimate at end of each month	14.1000	n	B&V	ТН	09/21/10	09/30/10		09/28/10	Complete
33	2	KO & MC Site \	9/20/10	Determine dates for Ghent kick-off meeting	14.1000	Ghent	LG&E/KU	ES	09/21/10	09/23/10		09/27/10	Complete
34	16	KO & MC Site \	9/20/10	Evaluate the possibility of accelerating the installation of	14.1000	Mill Creek	LG&E/KU	ES &TH	09/21/10	TBD		09/27/10	Complete
35	17	Email 14.1000	9/20/10	Provide LG&E/KU comments on Kick Off Meeting and N	14.1000		LG&E/KU	ES	09/21/10	09/24/10		09/24/10	Complete
36	3	KO & MC Site \	9/20/10	Provide DVD copy of Phase I Report	14.1000		B&V	ΤΗ	09/21/10	09/24/10		09/22/10	Complete
37	9	KO & MC Site \	9/20/10	Update PIM with Eileen's Ghent contact information	14.1000		B&V	MW	09/21/10	09/24/10		09/21/10	Complete
38	8	KO & MC Site \	9/20/10	Determine if a Monday, 2 pm EST project conference ca	14.1000		B&V	TH/MW	09/21/10	09/23/10		09/21/10	Complete
39													
40													
41													
42													
43													
44													
45													
46													
47													
48													

	0	Р	Q	R	S	Т	U	V	W	Х
25	Eileen's comments provided on 10/12. Sent to Ale									
26	CD received 9/27. Units 1, 2, and 4 on CD. Unit 3 :					9/28.				
27	CD received 9/27. Access Dimension not included. Email request sent 9/28.									
28	MC - Alex Betz and a couple others at plant. Proce	ss in plac	e (1	0/4)						
29										
30										
31										
32	Sent 9/28.									
33	Scheduled for October 6&7									
34	B&V email addressed the acceleration of the SCR	install for	мс	2 (9/1	7). LG&E/I	KU replied r	io change ir	n direction a	t this time (9/27).
35	Final issued on 9/24									
36	Set received on 9/22									
37										
38	Scheduled									
39										
40										
41										
42										
43										
44			_							
45										
46			_							
47			_							
48										

	A	В	С	D	E	F	G	Н	J	К	L	М	N
7095													
7096													
7097													
7098													
7099													
7100													
7101													
7102													
7103													
7104													
7105													
7106													
7107													
7108													
7109													
7110													
7111													
7112													
7113													
7114	58												

*********	0	Р	Q	R	S	Т	U	V	W	Х
7095										
7096										
7097										
7098										
7099										
7100										
7101										
7102										
7103										
7104										
7105										
7106										
7107										
7108										
7109										
7110										
7111										
7112										
7113										
7114										

	A	В	С	D
1	LG&E/KU	LG&E and		
2	AB	Alex Betz -	Mill Creek	
3	DS	Dave Smith	n - Ghent	
4	ES	Eileen Sau	nders	
5	GB	Greg Black		
6	GR	Gary Revle	tt	
7	JJ	Jeff Joyce	- Ghent	
8				
9				
10				
11				
12				
13				
14				
15				
16				
17	<u>BV</u>	Black & Ve	atch (B&V)	
18	ТН	Tim Hillma	n	
19	KL	Kyle Lucas		
20	AM	Anand Mar	nabaleshwai	rker
	MK	Mike King		
22	RL	Rick Lausn	nan	
23	MW	M.R. Wehr	ly	
24	МН	Monty Hint	z	
25	JB	Jim Bayles	s	
26	JC	Jonathan C	Crabtree	
27	RF	Ron Fields		

From:	Hillman, Timothy M.
То:	Saunders, Eileen
CC:	Jackson, Audrey; 168908 E.ON-AQC; Wehrly, M. R.; Crabtree, Jonathan D.; Lucas, Kyle J.;
	Mahabaleshwarkar, Anand
Sent:	10/21/2010 10:27:51 AM
Subject:	168908.41.0803 101021 Mill Creek - Comparison Pros/Cons of NID System vs. CDS PowerPoint
Attachments:	CDS vs NIDS.pdf

Eileen,


During the Mill Creek kickoff meeting on September 15th, plant personnel requested a general comparison (pros and cons) of the NID system with a standard circulating dry scrubber (CDS). Therefore, in response to action item #11, please find subject attached for your review and consideration. We can also include this in the November 9th validation presentation if you desire.

Best regards,

Tim Hillman | Project Manager Power Generation - Environmental Services Black & Veatch - Building a World of Difference™ 11401 Lamar Avenue Overband Park, KS 66211 Phone: (913) 458-7928 Email: hillmantm@by.com

BLACK & VEATCH

BUILDING A WORLD OF DIFFERENCE®



Circulating Dry Scrubber (CDS) vs Novel Innovative Desulfurization (NID) General Comparison

Black & Veatch

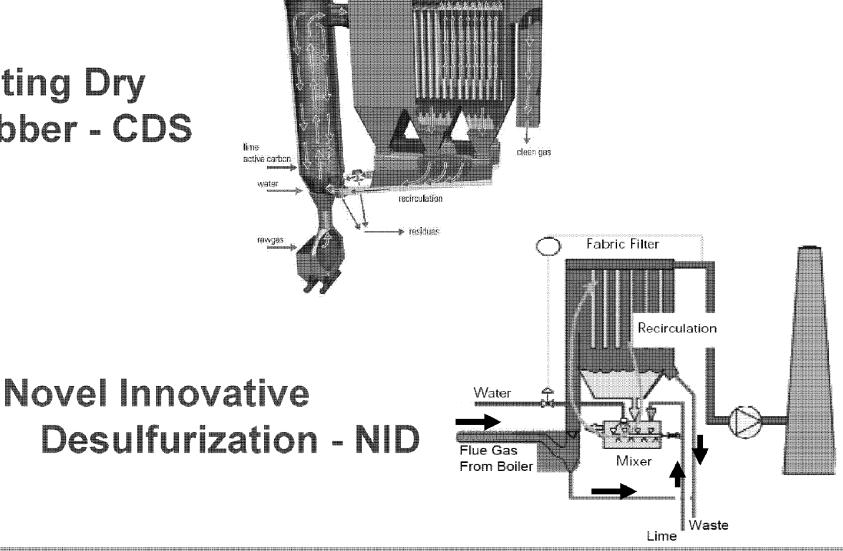
October 19, 2010

LGE-KU-00001668



A Closer look at two dry FGD systems

Circulating Dry Scrubber - CDS

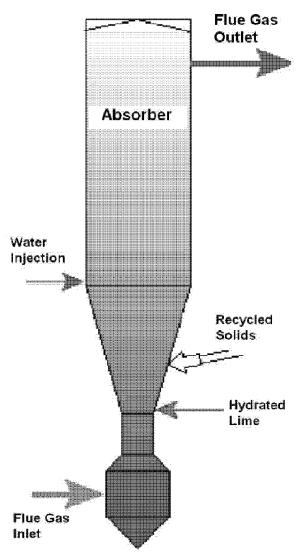


Source: AE&E



Circulating Dry Scrubber (CDS)

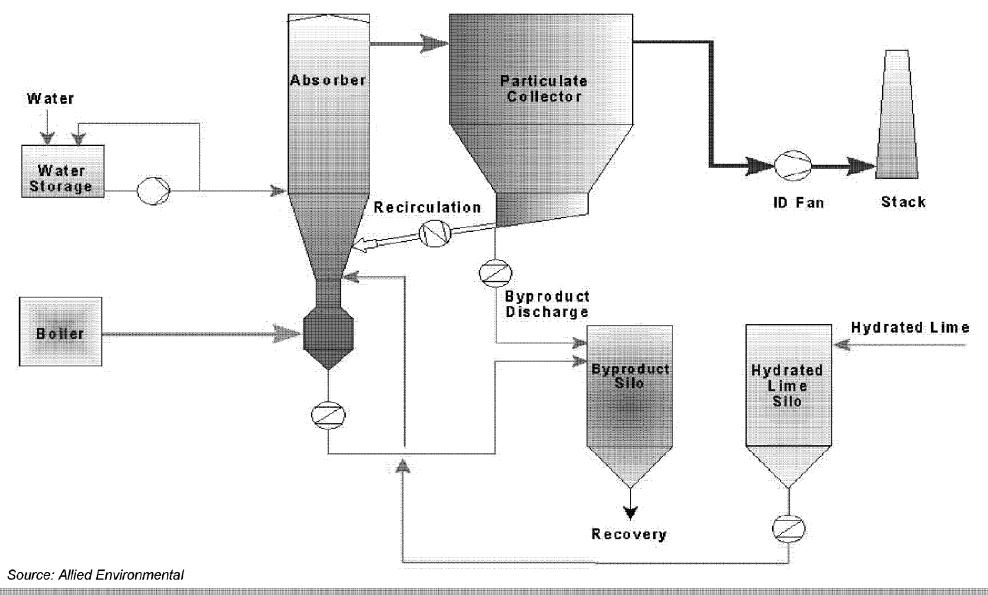
- Dry free flowing powder of Ca(OH)₂ reagent fed into vessel
- Fluid bed of recycled ash/byproduct solids, and fresh reagent
- Water injected separately
- High solids recycle rate



Source: Allied Environmental

BLACK & VEATCH


CDS Process Flow Diagram



LGE-KU-00001671

BLACK & VEATCH

Process Control of CDS scrubber

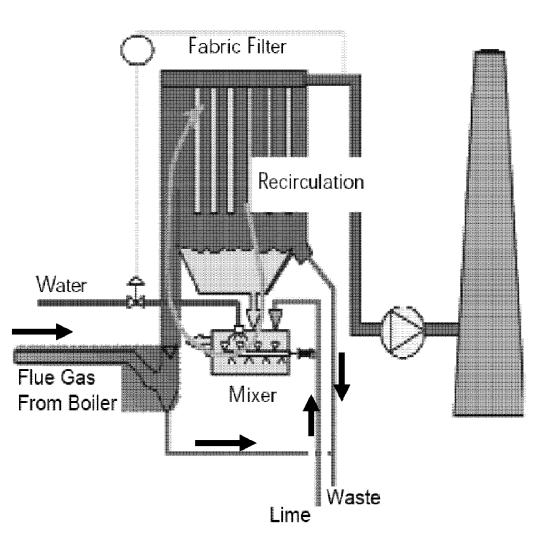


Source: Allied Environmental

BLACK & VEATCH

Novel Innovative Desulfurization (NID) Process

- Ash, byproduct, fresh lime and water recycled to the Jreactor
- Flue gas moves through J-reactor where major SO₂ capture takes place




Source: Alstom

Pade - f

BLACK & VEATCH

New Innovative Device (NID)



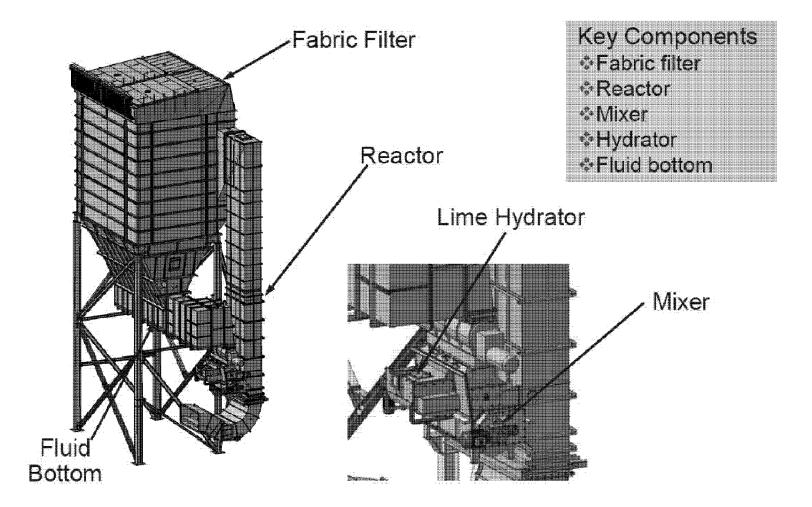
Source: Alstom

Page - 7

LGE-KU-00001674

BLACK & VEATCH

NID Components




Source: Alstom

R,

BLACK & VEATCH

NID Components



Source: Alstom

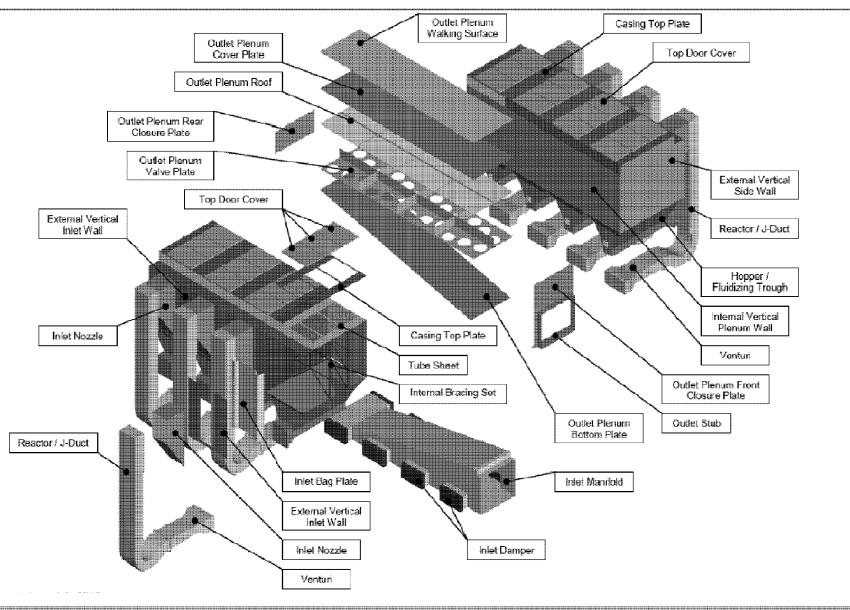
Page - 9

LGE-KU-00001676

Page - 10


BLACK & VEATCH

NID Components Schematic




BLACK & VEATCH

NID Process Control





Footprint comparison





CDS / NID technology comparison

Factor	CDS	NID					
Approach Temperature	30°F	25°F					
Lime Consumption	SR of 1.7 – 1.85	SR of 2.0 – 2.25					
Coal Sulfur Content	All	Low and Medium					
Turndown	Recirculation fan for <50%	Excellent capabilities					
Pluggage Potential	None	Potential at mixer- hydrator assembly					



CDS / NID technology comparison

Factor	CDS	NID					
Standard Lime Size	3/4" x 0"	1/8" x 0"					
Plenum Design	Walk-in	Top Door					
Footprint	Larger	Smaller					
Pressure Drop	High	Less					
Equipment Cost	Less	More					




CDS / NID technology comparison

Factor	CDS	NID					
Maintenance	Low	High					
Corrosion potential	Low	High					
Inlet Temperature Limitations	None	< 350 F					
Auxiliary Power	High	Low					
Water Requirements	Low	High					

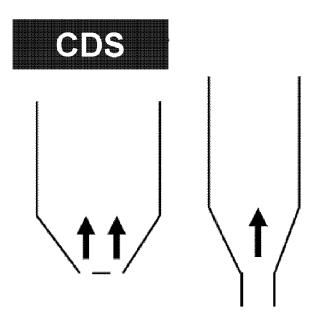


BLACK & VEATCH

Flow Comparison



- •Same flow velocity in whole reactor.
- •Same lifting force all the time
- •Agglomerates are following the flow
- •No water spraying inside reactor/flue gas



Lower velocity in upper part of reactor, acceleration through venturi
Lower lifting force in upper part
Agglomerates are to a higher extend collected in the reactor and can't leave it
Water addition inside reactor

BLACK & VEATCH

NID has 4-8 week savings over CDS

Activity	NID 34-35 months	CDS 36 months				
Engineering/ Procurement	12 months	12 months				
Foundations	6 months	6 months				
Erection	14-15 months (J-tubes shop fabricated in 3 pieces)	16 months (requires welding of reactor plates) 1 month				
Tie-in Outage	1 month					
Start-up	1 month	1 month				

Vendors

NID system

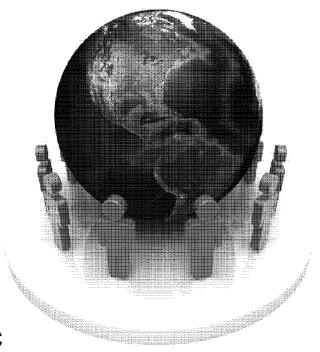
Alstom Power Inc

CDS system

- Allied Environmental Inc
- Austrian Energy & Environmental Inc
- Babcock Power Environmental Inc
- Nooter Eriksen

Black & Veatch has recent experience with all of these vendors







BUILDING A WORLD OF DIFFERENCE®



B&V PC Boiler CDS/NID Experience

- First CDS scrubber in U.S.
 - Black Hills Power & Light
 Wygen Station
 - Started up in 1995
 - 80 MW operating unit in Wyoming
- Currently installing CDS technology on 220 MW Whelan Energy Center #2
- NID on 5 x 5 MW industrial application in 1994





From:	Hillman, Timothy M.
То:	Saunders, Eileen
CC:	Jackson, Audrey; 168908 E.ON-AQC; Wehrly, M. R.; Crabtree, Jonathan D.; Lucas, Kyle J.; Mehta,
	Pratik D.; Mahabaleshwarkar, Anand; Lausman, Rick L.; Goodlet, Roger F.; Ballard, Michael W;
	Hintz, Monty E.
Sent:	10/29/2010 12:38:35 PM
Subject:	168908.41.0803 101029 - Mill Creek U4 Alternative AQC Arrangement Sketches for Nov 1st
	Conference Call (Revised)
Attachments:	Mill Creek U3-U4 NID A.pdf; Mill Creek U3-U4 NID B.pdf; Mill Creek U3-U4 PJFF A.pdf; Mill Creek
	U3-U4 PJFF B.pdf

Eileen,

As part of our validation work, we have made some refinements to the Mill Creek U4 arrangement sketches that I sent you on Wednesday. Please consider the attached revised sketches for our Monday conference call.

Best regards,

Tim Hillman | Project Manager Power Generation - Environmental Services Black & Veatch - Building a World of Difference™ 11401 Lamar Avenue Overland Park, KS 66211 Phone: (913) 458-7928 Ernal: hillmantm@by.com

From: Hillman, Timothy M. Sent: Wednesday, October 27, 2010 2:20 PM

To: 'Saunders, Eleen'

Cc: Jackson, Audrey; 168908 E.ON-AQC; Wehrly, M. R.; Crabtree, Jonathan D.; Lucas, Kyle J.; Mehta, Pratik D.; Mahabaleshwarkar, Anand; Lausman, Rick L.; Goodlet, Roger F.; Ballard, Michael W; Hintz, Monty E.

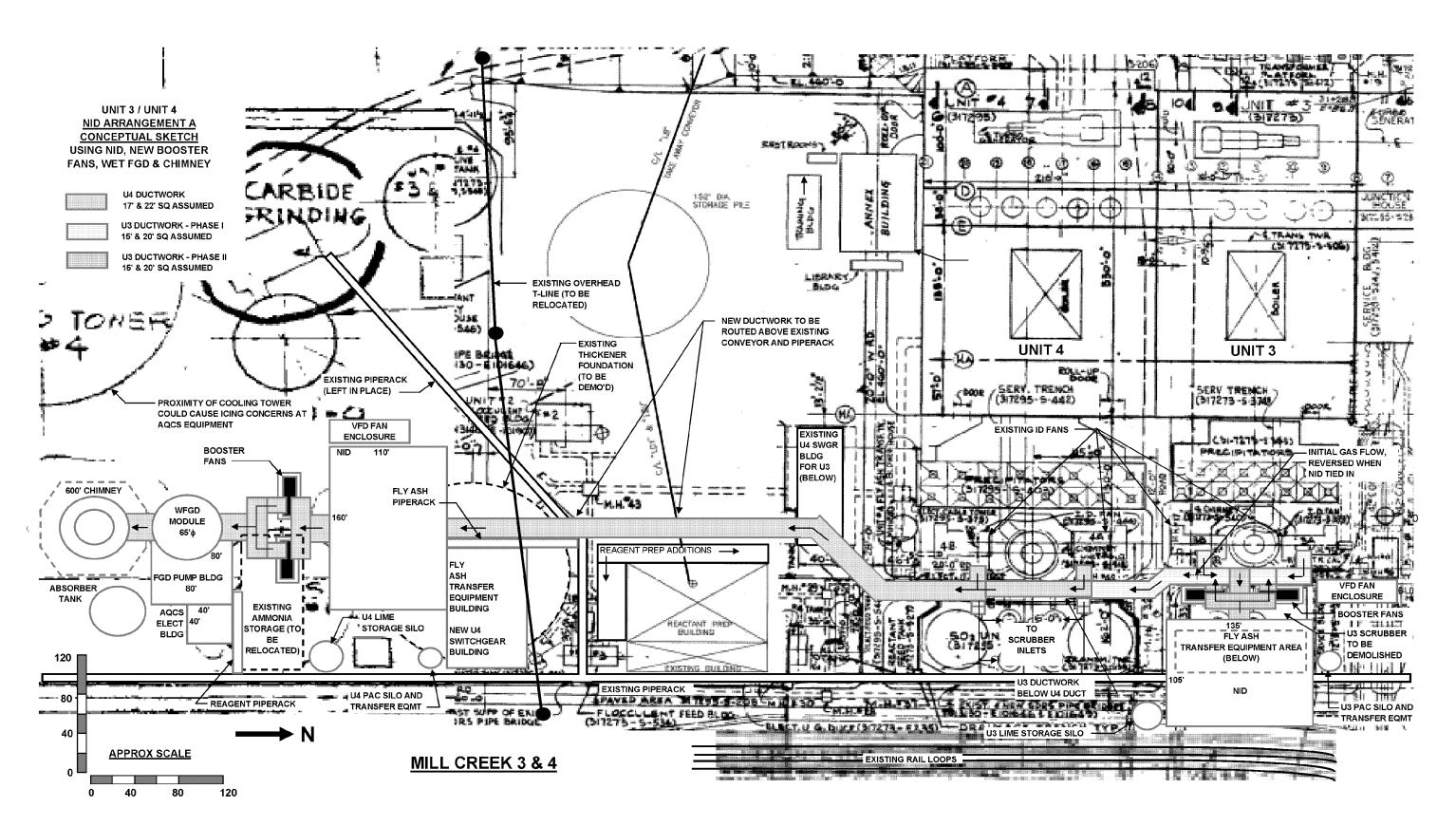
Subject: 168908.41.0803 101027 - Mil Creek U4 Alternative AQC Arrangement Sketches for Nov 1st Conference Call

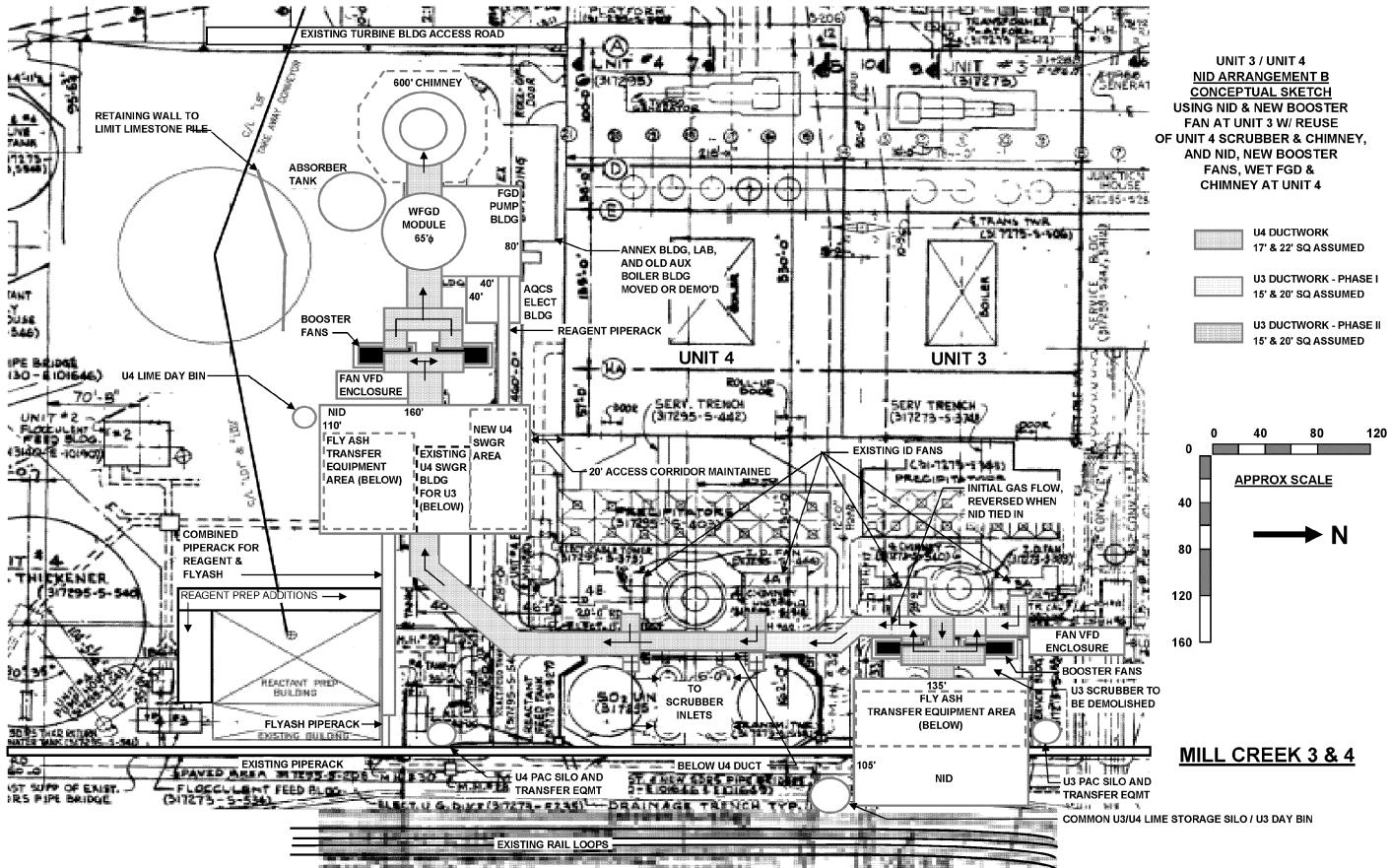
Eileen,

In preparation for our Nov 1st conference call, please find attached sketches of the potential Mill Creek U4 AQC arrangements. The sketches include both NID and PJFF versions of an east-west configuration along the south side of U4, and a north-south configuration in the old thickener area.

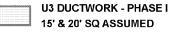
<< File: MC U3-U4 NID Sketch.pdf >> << File: MC U3-U4 NID Sketch Alt.pdf >> << File: MC U3-U4 PJFF Sketch.pdf >> << File: MC U3-U4 PJFF Sketch Alt.pdf >> Best regards,

Tim Hillman | Project Manager Power Generation - Environmental Services Black & Veatch - Building a World of Difference™ 11401 Lamar Avenue Overland Park, KS 66211 Phone: (913) 458-7928 Ernait hillmantm@bv.com

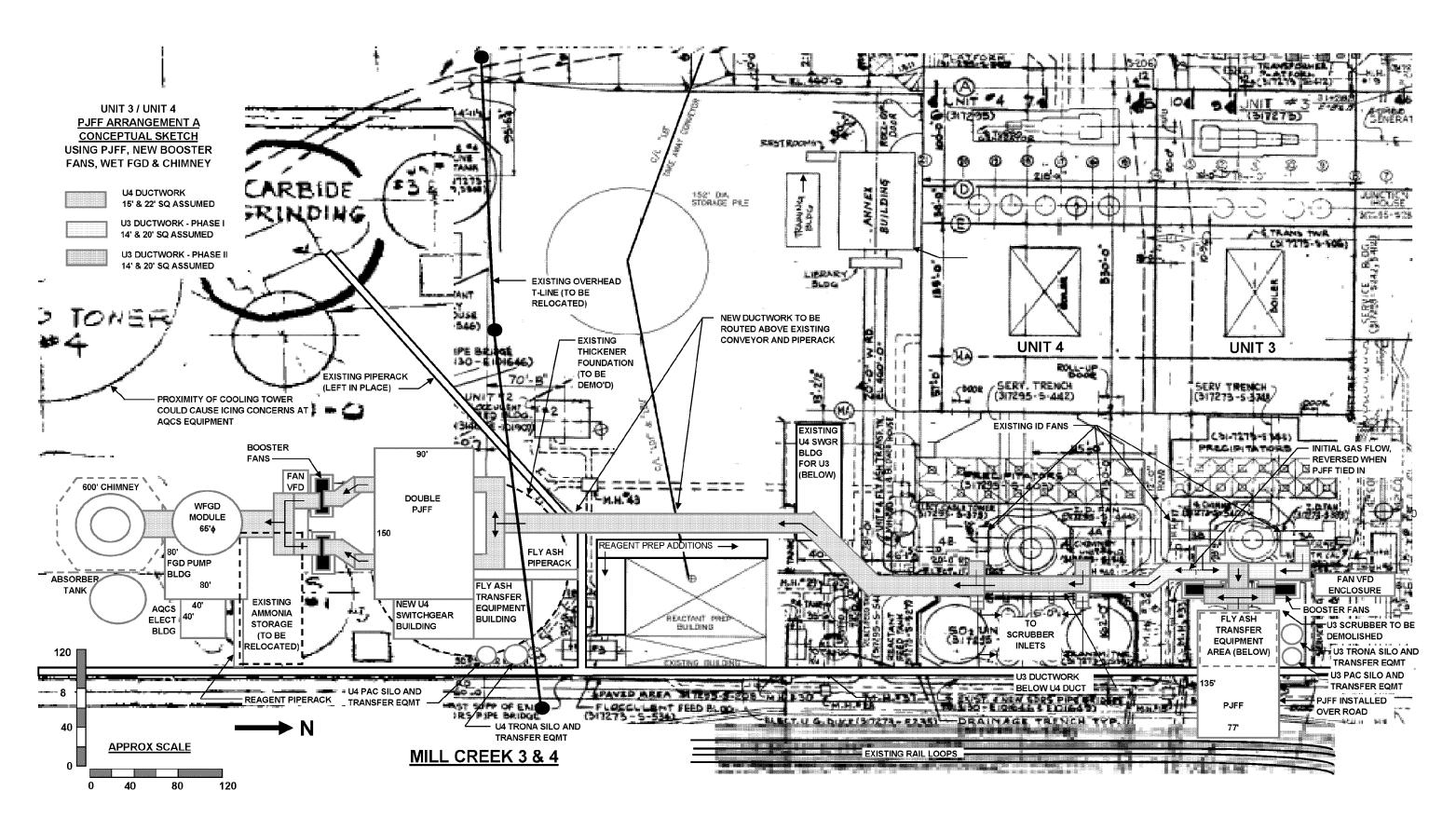


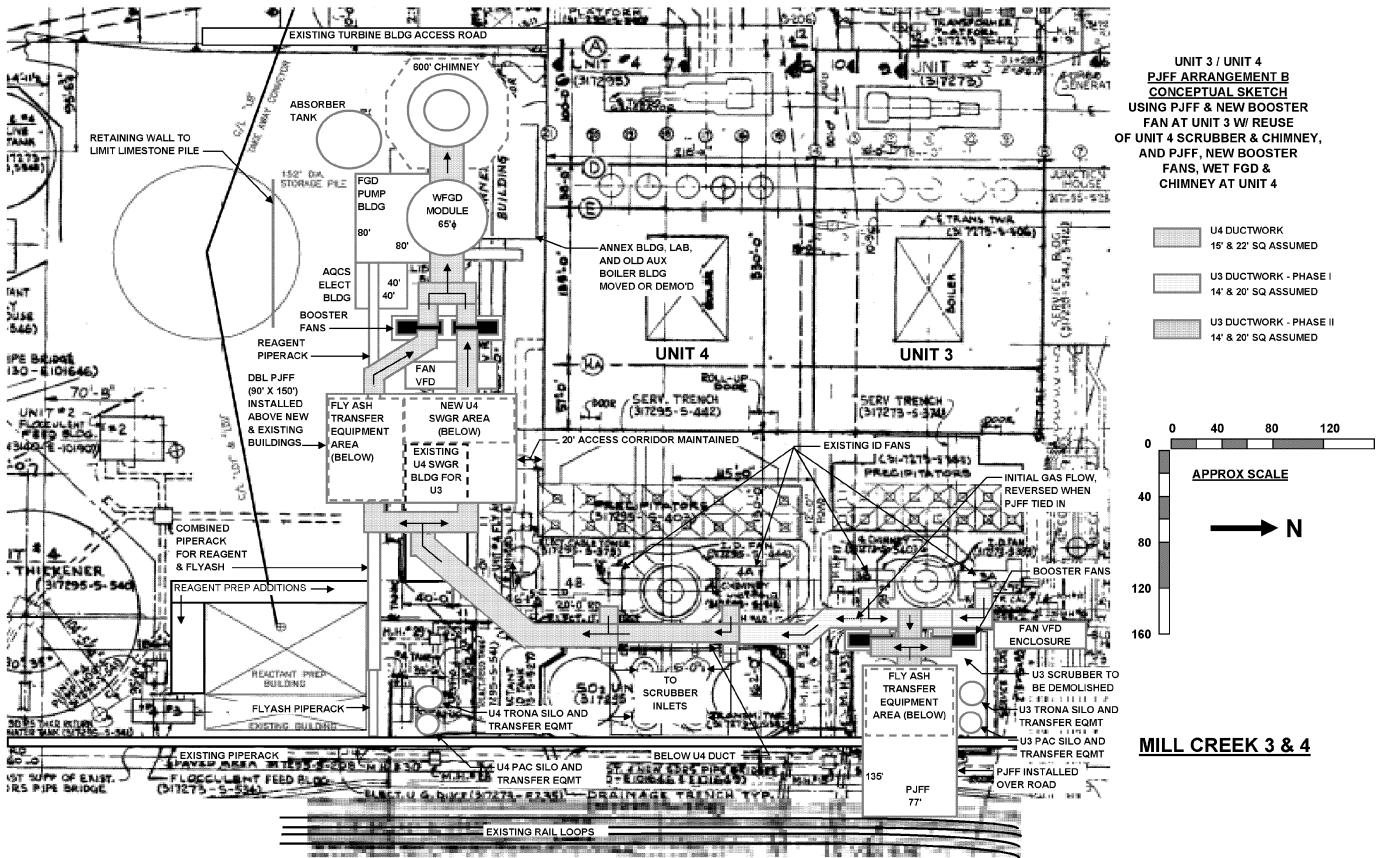






U3 DUCTWORK - PHASE I
15' & 20' SQ ASSUMED





LGE-KU-00001691

From:	Saunders, Eileen
То:	Straight, Scott
CC:	HillmanTM@bv.com
Sent:	10/29/2010 1:03:22 PM
Subject:	FW: 168908.41.0803 101029 - Mill Creek U4 Alternative AQC Arrangement Sketches for Nov 1st
	Conference Call (Revised)
Attachments:	Mill Creek U3-U4 NID A.pdf; Mill Creek U3-U4 NID B.pdf; Mill Creek U3-U4 PJFF A.pdf; Mill Creek
	U3-U4 PJFF B.pdf

Scott,

Here are updated sketches to use when we talk to B&V Monday at 2 pm.

Thanks,

Eileen

From: Hillman, Timothy M. [mailto:HillmanTM@bv.com]
Sent: Friday, October 29, 2010 12:39 PM
To: Saunders, Eileen
Cc: Jackson, Audrey; 168908 E.ON-AQC; Wehrly, M. R.; Crabtree, Jonathan D.; Lucas, Kyle J.; Mehta, Pratik D.; Mahabaleshwarkar, Anand; Lausman, Rick L.; Goodlet, Roger F.; Ballard, Michael W; Hintz, Monty E.
Subject: 168908.41.0803 101029 - Mill Creek U4 Alternative AQC Arrangement Sketches for Nov 1st Conference Call (Revised)
Importance: High

Eileen,

As part of our validation work, we have made some refinements to the Mill Creek U4 arrangement sketches that I sent you on Wednesday. Please consider the attached revised sketches for our Monday conference call.

Best regards,

Tim Hillman | Project Manager Power Generation - Environmental Services Black & Veatch - Building a World of Difference™ 11401 Lamar Avenue Overland Park, KS 66211 Phone: (913) 458-7928 Email: hillmantm@bv.com

nothy M.

October 27, 2010 2:20 PM

en'

ey; 168908 E.ON-AQC; Wehrly, M. R.; Crabtree, Jonathan D.; Lucas, Kyle J.; Mehta, Pratik D.; Mahabaleshwarkar, Anand; Lausman, Rick L.; Goodlet, Roger F.; Ballard, Michael W; Hintz, Monty E.

8.41.0803 101027 - Mill Creek U4 Alternative AQC Arrangement Sketches for Nov 1st Conference Call

Eileen,


In preparation for our Nov 1st conference call, please find attached sketches of the potential Mill Creek U4 AQC arrangements. The sketches include both NID and PJFF versions of an east-west configuration along the south side of U4, and a north-south configuration in the old thickener area.


<< File: MC U3-U4 NID Sketch.pdf >> << File: MC U3-U4 NID Sketch Alt.pdf >> << File: MC U3-U4 PJFF Sketch.pdf >> << File: MC U3-U4 PJFF Sketch Alt.pdf >> Best regards,

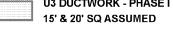
Tim Hillman | Project Manager Power Generation - Environmental Services Black & Veatch - Building a World of Difference™

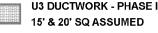
Response to KU AG 1-2, 1-5 and LGE AG 1-2, 1-6

11401 Lamar Avenue Overland Park, KS 66211 Phone: **(913) 458-7928** Email: **hillmantm@bv.com**











LGE-KU-00001695





LGE-KU-00001697

From: To:	Hillman, Timothy M. Saunders, Eileen
CC:	168908 E.ON-AQC; Jackson, Audrey; Crabtree, Jonathan D.; Mahabaleshwarkar, Anand; Wehrly, M. R.; Hintz, Monty E.; Goodlet, Roger F.; Betz, Alex; Lucas, Kyle J.; Smith, Dave; Mehta, Pratik D.; Greenwell. Sarah
Sent:	12/20/2010 12:25:39 PM
Subject:	168908.28.3000 101220 - Action Item List
Attachments:	168908 LG&E AND KU ACTION ITEM LIST.xls

Eileen,

Attached is the action item list for our weekly Monday conference call.

Regards,

TIM HILLMAN | Project Manager, Energy

Black & Veatch Corporation | 11401 Lamar Ave., Overland Park, KS 66211 + 1 913-458-7928 p |HillmanTM@BV.com Building a World of Difference.®

Please consider the environment before printing my e-mail Please note that the information and attachments in this email are intended for the exclusive use of the addressee and may contain confidential or privileged information. If you are not the intended recipient, please do not forward, copy or print the message or its attachments. Notify me at the above address, and delete this message and any attachments. Thank you

	А	В	С	D	E	F	G	Н	J	K	L	М
**********	ITEM #	SOURC	CE	DESCRIPTION	FILE NO.	FACILITY	RESPON	ISIBILITY	ÞATE ADDEI	IG DUE DA	RR DUE D/	OMPL DAT
1												i I
2		DOC/MTNG	DATE				CO.	INITIAL				
		GENERAL				n	A					
3		GENERAL				11	l^					
	27	Conf Call 10102	10/25/10	Prepare letter spec for Fabric Filter workshop.	41.0806	n	B&V	AM/RL	10/19/10	TBD		
4												
		MILL CREEK				Mill Creek	A					
5												
	46	Conf Call 10120	12/7/10	Develop high level cost comparison between the installa	14.1000	Mill Creek	B&V	тн	12/13/10	TBD		
6		F 11 44 0000 4	44 540		11.0000		0.005	50	11/00/10	11/10/10	10/10/10	
7	32	Email 41.0803 1	11/5/10	Provide comments and direction on Mill Creek Validation	41.0803	Mill Creek	LG&E/KU	ES	11/08/10	11/16/10	12/13/10	
_		GHENT				Ghent	A					
8		GHENT				Griefit	l^					
	56	Ghent Val Mtg M	12/7/10	Provide a gualitative comparison between unit sorbent in	14.1000	Ghent	B&V	АМ	12/13/10	12/17/10	12/22/10	
9		.										1
	51	Ghent Val Mtg M	12/7/10	Provide suggestions to balance/bias the flows downstrea	14.1000	Ghent	B&V	MW	12/13/10	01/07/11		
10												
	52	Ghent Val Mtg M	12/7/10	Include demolition costs in the project cost estimate as	14.1000	Ghent	B&V	RF	12/13/10	st estimate)		
11												
10	54	Ghent Val Mtg M	12/7/10	Review and provide comments on the Ghent Validation	14.1000	Ghent	LG&E/KU	Ghent Tea	12/13/10	12/14/10	12/20/10	
12	58	Email 14.1000 1	12/10/10	Provide comments on Ghent Validation Meeting Minutes	111000	Ghent	LG&E/KU	EC	12/13/10	12/17/10	12/20/10	
13	56	Email 14.1000 1	12/10/10	Provide comments on Grienit validation meeting minutes	14.1000	Gnerit		E9	12/13/10		12/20/10	
-13	47	Ghent Val Mtg M	12/7/10	Review requirements for fire protection on PJFFs.	14.1000	Ghent	LG&E/KU	ES	12/13/10	12/30/10		
14	-17		12.7.10		14.1000			20	12,10,10	12,00,10		
	49	Ghent Val Mtg M	12/7/10	Inform professionals involved in the Ghent ash handling	14.1000	Ghent	LG&E/KU	ES⊡MW	12/13/10	12/17/10	12/20/10	
15		_										1
		E.W. BROWN				Brown	A					
16												
	41	Brown KO Mtg N	11/15/10	Review U3 SCR arrgmnts & comment on potential PJFf	14.1000	Brown	B&V	тн/ мн	11/16/10	12/10/10	12/22/10	
17			14/45/40		444000		DOV(T U	14/45/10	04/40/44		
18	38	Brown KO Mtg N	11/15/10	Prepare Unit 1 and 2 sketches with and without SCR	14.1000	Brown	B&V	тн	11/15/10	01/10/11		
	59	Email 22.1000 1	12/14/10	Incorporate LG&E/KU comments to Brown PDM and iss	22 1000	Brown	B&V	MW/JC	12/16/10	01/17/11		
19	53	2.1000 1	12/14/10			DIOWIT		10100100	12/10/10			
	42	Email 14.1000 1	11/16/10	Provide LG&E/KU comments on Brown Kick Off Meetin	14.1000	Brown	LG&E/KU	ES	11/16/10	11/22/10	12/20/10	
20												
	44	Conf Call 10112	11/22/10	Establish date for Brown Validation meeting.	41.0803	Brown	LG&E/KU	ES	11/22/10	11/29/10	12/20/10	
21												
	60											i 7
22												<u> </u>
	61											1
23	62											⊢]
24	02											
24						1	I					<u>لــــــــــــــــــــــــــــــــــــ</u>

	N	0	Р	Q	R	S	Т
1	STATUS	NOTES			Fv G^ K^		
2							
3							
4	In Progress	Develop letter spec and send to Eileen for review (12/13)				
5							
6	In Progress	B&V has contacted Alstom & received initial respon	nse (12/1	5)			
7	Complete??	No comments on report. Direction given for U3, U4	la&b, and	d se	e AI #46 for	U1&U2 (12	2/13).
8							
9	Open						
10	Open						
11	Open						
12	Open						
13	Open						
14	Open						
15	Open						
16							
17	In Progress	Received additional drawings 12/10 which require	more rev	iew.			
18	In Progress						
19	Open	Pending tables of information in Info Request.					
20	In Progress	Eileen has no comments. Sent to team for comme	nts. (12/ ⁻	13)			
21	Open	Potentially to be scheduled for the week of January	/17 th . N	leec	to ask Jeff	Fraley(11/2	9)
22							
23							
24							

	Α	В	С	D	E	F	G	Н	J	K	L	М
	63											
25	64											
26	04											
	65											
27												
28	66											
20	67											
29												
	68											
30	69											
31	03											
	70											
32												
33	71											
	72											
34												
35	73											
	74											
36												
37	75											
	76											
38												
39	77											
	78											
40												
41	79											
41	80											
42												
10	81											
43	82											
44												
	83											
45	84											
46	04											
	85											
47												
48	86											
40												

	N	0	Р	Q	R	S	Т
25							
26							
27							
28							
29							
30							
31							
32							
33							
34							
35							
35							
37							
38							
39							
40							
41							
42							
43							
44							
45							
46							
47							
48							

$ \begin{array}{c ccccccccccccccccccccccccccccccccccc$		А	В	С	D	E	F	G	Н	J	K	L	М
$ \begin{array}{c c c c c c c c c c c c c c c c c c c $	49	87											
38 39 1 <t< td=""><td></td><td>88</td><td></td><td></td><td></td><td></td><td></td><td></td><td></td><td></td><td></td><td></td><td></td></t<>		88											
51 $ -$ <th< td=""><td>50</td><td>89</td><td></td><td></td><td></td><td></td><td></td><td></td><td></td><td></td><td></td><td></td><td></td></th<>	50	89											
$ \begin{array}{c c c c c c c c c c c c c c c c c c c $	51												
$ \begin{array}{c c c c c c c c c c c c c c c c c c c $	52	90											
$\begin{array}{c c c c c c c c c c c c c c c c c c c $		91											
$ \begin{array}{c ccccccccccccccccccccccccccccccccccc$	53	92											
$ \begin{array}{c c c c c c c c c c c c c c c c c c c $	54												
$ \begin{array}{c c c c c c c c c c c c c c c c c c c $	55												
$ \begin{array}{c ccccccccccccccccccccccccccccccccccc$		94											
$ \begin{array}{c c c c c c c c c c c c c c c c c c c $		95											
$ \begin{array}{c ccccccccccccccccccccccccccccccccccc$	57												
$ \begin{array}{c ccccccccccccccccccccccccccccccccccc$	58												
$ \begin{array}{c ccccccccccccccccccccccccccccccccccc$	59	97											
$ \begin{array}{c ccccccccccccccccccccccccccccccccccc$		98											
61 100 <td< td=""><td>60</td><td>99</td><td></td><td></td><td></td><td></td><td></td><td></td><td></td><td></td><td></td><td></td><td><u> </u></td></td<>	60	99											<u> </u>
62 101 101 101 101 101 102 102 102 103 103 103 103 103 103 103 103 104 104 105 105 105 105 105 105 106 106 106 107 108 108 108 109 109 109 109 109 109 109 100 <td< td=""><td>61</td><td></td><td></td><td></td><td></td><td></td><td></td><td></td><td></td><td></td><td></td><td></td><td></td></td<>	61												
$ \begin{array}{c ccccccccccccccccccccccccccccccccccc$	62												
$\begin{array}{c c c c c c c c c c c c c c c c c c c $		101											
64 $ -$ <th< td=""><td></td><td>102</td><td></td><td></td><td></td><td></td><td></td><td></td><td></td><td></td><td></td><td></td><td> </td></th<>		102											
$\begin{array}{c ccccccccccccccccccccccccccccccccccc$	64	103											
$ \begin{array}{c ccccccccccccccccccccccccccccccccccc$	65												
$\begin{array}{c c c c c c c c c c c c c c c c c c c $	66	104											
$ \begin{array}{c ccccccccccccccccccccccccccccccccccc$		105											
$\begin{array}{c c c c c c c c c c c c c c c c c c c $	67	106											<u> </u>
69 69 69 69 60 60 60 60 60 70 108 1	68												
70 108	69												
71 109		108											
		109											
	71												<u> </u>
	72	110											

	N	0	Р	Q	R	S	Т
49							
50							
51							
52							
53							
54							
55							
56							
57							
58							
59							
60							
61							
62							
63							
64							
65							
66							
67							
68							
69							
70							
71							
72							

	Α	В	С	D	E	F	G	Н	J	K	L	М
73	111											
74	112											
75	113											
	114											
76	115											
77	116											
78	117											
79												
80	118											
81	119											
82	120											
83	121											
84	122											
	123											
85	124											
86	125											
87	126											
88												
89	127											
90	128											
91	129											
92	130											
93	131											
	132											
94	133											
95	134											
96	,											

	N	0	Р	Q	R	S	Т
73							
74							
75							
76							
77							
78							
79							
80							
81							
82							
83							
84							
85							
86							
87							
88							
89							
90							
91							
92							
93							
94							
95							
96							

	Α	В	С	D	E	F	G	Н	J	K	L	М
97	135											
98	136											
	137											
99	138											
100												
101	139											
102	140											
103	141											
104	142											
105	143											
	144											
106	145											
107	146											
108	147											
109												
110	148											
111	149											
112	150											
113	151											
114	152											
115	153											
	154											
116	155											
117	156											
118	157											
119												
120	158											

	N	0	Р	Q	R	S	Т
97							
98							
99							
100							
101							
102							
103							
104							
105							
106							
107							
108							
109							
110							
111							
112							
113							
114							
115							
116							
117							
118							
119							
120							

	Α	В	С	D	E	F	G	Н	J	K	L	М
121	159											
122	160											
	161											
123	162											
124	163											
125	164											
126												
127	165											
128	166											
129	167											
130	168											
	169											
131	170											
132	171											
133	172											
134												
135	173											
136	174											
137	175											
	176											
138	177											
139	178											
140	179											
141												
142	180											
143	181											7
144	182											
144												

	N	0	Р	Q	R	S	Т
121							
122							
123							
124							
125							
126							
127							
128							
129							
130							
131							
132							
133							
134							
135							
136							
137							
138							
139							
140							
141							
142							
143							
144							

	Α	В	С	D	E	F	G	Н	J	K	L	М
145	183											
145	184											
146												
147	185											
147	186											
148												
140	187											
149	188											
150												
151	189											
131	190											
152												
153	191											
154	192											
	193											
155	194											
156												
157	195											
	196											
158	197											
159												
160	198											
161	199											
	200											
162												
163 164												
165												
165 166												
167												
168												
169 170												
171												
171 172 173												
173 174												
174												
			1		L	1				1		

	N	0	Р	Q	R	s	Т
145							
140							
146							
147							
148							
149							
150							
151							
152							
153							
133							
154							
155							
156							
100							
157							
158							
450							
159							
160							
161							
1 400							
162 163				\vdash			
163							
165							
166							
167							
168							
169 170							
170							
172							
173							
174							
175							

	А	В	С	D	E	F	G	Н	J	K	L	М
7048												
7049												
7050												
7051												
7052												
7053												
7054												
7055												
7056	58											

	Α	В	С	D	E	F	G	Н	J	K	L	М	Ν
	ITEM #	# SOURCE DESCRIPTION		FILE NO.	FACILITY	RESPON	ISIBILITY	ATE ADDE	IG DUE DA	RR DUE D/	OMPL DAT	STATUS	
1						4			-				
2		DOC/MTNG	DATE				CO.	INITIAL					
	40		11/8/10	Incorporate LG&E and KU comments to Ghent PDM an	22 1000	Ghent	B&V	MW/JC	11/15/10	11/30/10	12/20/10	12/17/10	Complete
3			11/0/10		22.1000				11/10/10	11/50/10	12/20/10	12/17/10	Complete
-	55	Ghent Val Mtg I	12/7/10	Provide reference/experience list for plants who inject tro	14.1000	Ghent	B&V	AM	12/13/10	12/17/10		12/16/10	Complete
4		_											
	48	Ghent Val Mtg I	12/7/10	Provide technical information on PJFF to LG&E/KU for I	14.1000	Ghent	B&V	AM	12/13/10	TBD		12/16/10	Complete
5													_
	57	Ghent Val Mtg I	12/7/10	Jeff Joyce from LG&E/KU will investigate what the plant	14.1000	Ghent	LG&E/KU	JJ	12/13/10	12/13/10		12/16/10	Complete
6	45	Email 22 1000		Provide comments on Brown Project Design Memorand	22.1000	Brown	LG&E/KU	E0	11/29/10	12/03/10	12/10/10	12/14/10	Complete
7	40		*****	Provide comments on Brown Project Design Memorand	22.1000	Drown	LG&E/KU	ES	11/29/10	12/03/10	12/10/10	12/14/10	Complete
-	43	Email 14 1000 ·	#######	Provide LG&E/KU comments on Mill Creek validation pr	14 1000	Mill Creek	I G&F/KU	ES	11/16/10	11/22/10	12/13/10	12/13/10	Complete
8													
	50	Ghent Val Mtg I	12/7/10	Confirm if there will be any issues or concerns if the exit	14.1000	Ghent	LG&E/KU	ES	12/13/10	12/17/10		12/13/10	Complete
9		_											-
	53	Ghent Val Mtg I	12/7/10	LG&E/KU to schedule visit PJFF at Trimble County Unit	14.1000	Ghent	LG&E/KU	ES	12/13/10	12/17/10		12/13/10	Removed
10													
	35		11/8/10	Incorporate LG&E and KU comments to Mill Creek PDN	22.1000	Mill Creek	B&V	MW/JC	11/08/10	11/16/10	11/29/10	11/29/10	Complete
11	34		44/0/40	Duanana and issue duaft of Duais of Design Management	00 1000	Dusting	B&V	ТН	44/00/40	11/25/10		44/04/40	Complete
12	34		11/8/10	Prepare and issue draft of Project Design Memorandum	22.1000	Brown	B&A		11/08/10	11/25/10		11/24/10	Complete
12	36	Brown KO Mta	#######	Provide a list of "sacred ground" areas at Brown.	14.1000	Brown	LG&E/KU	ES	11/15/10	11/19/10		11/23/10	Complete
13		Brown ite mitg		rionde a list of sacred ground areas at brown.	14.1000	Brown		20	11/10/10	11/10/10		11/20/10	Complete
	39	Brown KO Mtg	######	Identify a contact person for data collection	14.1000	Brown	LG&E/KU	ES	11/15/10	11/19/10		11/22/10	Complete
14		, v		, ,									
	33		11/8/10	Prepare Data Request for Brown Station.	41.0100	Brown	B&V	TH	11/08/10	11/18/10		11/19/10	Complete
15													
	37	Brown KO Mtg	######	Provide drawings of the Unit 3 SO3 mitigation project	14.1000	Brown	LG&E/KU	ES	11/15/10	11/19/10		11/11/10	Complete
16		E N 80 (800							10/01/10	10/00/10		4.4.100.14.0	<u> </u>
17	25	Email 22.1000	#######	Provide LG&E and KU comments on Ghent Project Des	22.1000	Ghent	LG&E/KU	ES	10/21/10	10/28/10		11/08/10	Complete
17	23	Conf Call 1010	#######	Provide draft of Mill Creek Validation Report for LG&E/K	41 0803	Mill Creek	Bev	TH/MW	10/19/10	11/05/10		11/05/10	Complete
18	25		******	Provide drait of will creek validation Report for EGGE/K	41.0000			11//4/4/4	10/13/10	11/03/10		11/00/10	Complete
	29		######	Provide Brown Kickoff presentation	14.1000	Brown	B&V	ТН	10/29/10	11/05/10		11/03/10	Complete
19				·									
	24	Conf Call 1010 [,]	######	Prepare differences between SCR and SNCR for Browr	14.1000	Brown	B&V	AM/RL	10/19/10	11/09/10		11/03/10	Complete
20													
	28		######	Provide Mill Creek Validation presentation.	41.0803	Mill Creek	B&V	тн	10/29/10	11/05/10		11/03/10	Complete
21									10/07/10	11/00/10		44/04//2	
	31	Email 14.1000 °	######	Provide comments on Brown Kickoff meeting agenda	14.1000	Brown	LG&E/KU	ES	10/27/10	11/02/10		11/01/10	Complete
22	30	Email 14 1000	<i></i>	Provide comments on Mill Creek Validation meeting age	14 1000	Mill Creek		E 0	10/27/10	11/02/10		11/01/10	Complete
23	30		*****	Fromue comments on while Greek validation meeting age	14.1000	Will Creek		1.5	10/27/10	11/02/10		1701/10	Complete
	26		######	Provide sketches of Unit 4 AQC equipment in the thicke	41 0402	Mill Creek	B&V	мн	10/25/10	10/27/10	10/27/10	11/01/10	Complete
24							- <u> </u>		10,20,10				Complete
						1	1						

	0	Р	Q	R	S	Т	U	V	W	Х
1	NOTES									
<u> </u>										
2										
3										
4										
5										
6	Conference Call with Jeff on 12/16.									
7	Comments received and question on section 1.10									
/	No comments.									
8										
9	Gary Revlett and Env. Team say they do not have a									
10	Eileen said she will track this item on her own and									
11										
12	PDM issued for In-House Review (11/18)									
13	Added to Info Request Priority 1									
14										
15										
16										
17										
18										
19										
20	To be included in Brown KO presentation. Also inc									
21	Final sent on 11/5									
22										
23	Confirmed LG&E and KU team is available for the									
24										

	Α	В	С	D	Е	F	G	Н	J	K	L	М	Ν
	22	Email 14.1000	######	Provide LG&E/KU comments on Ghent Site Visit meetil	14.1000	Ghent	LG&E/KU	ES	10/15/10	10/19/10		10/22/10	Complete
25													
26	1 1	KO & MC Site \	9/20/10	Evaluate pros and cons of NID system for November ted	14.1000	n	B&V	AM/□RL	09/21/10	Nov. 2010		10/21/10	Complete
27	21	Ghent Site Visit	######	Prepare Ghent Information Request.	41.0100	Ghent	B&V	ТН	10/11/10	10/15/10		10/18/10	Complete
28	15	KO & MC Site \	9/20/10	Review B&V electrical study conducted in the 1990s	14.1000	Mill Creek	B&V	JB	09/21/10	09/24/10	TBD	10/18/10	Complete
29	18	Email 41.0100	9/29/10	Choose the coal fuel design basis for Mill Creek, Ghent,	41.0100	n	LG&E/KU		09/30/10	10/06/10		10/18/10	Complete
30	4	KO & MC Site \	9/20/10	Use B&V file system to set up LG&E/KU document stora	14.1000	n	LG&E/KU		09/21/10	TBD		10/18/10	Complete
31	12	KO & MC Site \	9/20/10	Schedule vendors for evaluation of existing scrubbers	14.1000	n	LG&E/KU	ES	09/21/10	TBD		10/18/10	Complete
32	1	KO & MC Site \	9/20/10	Determine location for Mill Creek Task 6 Technology Se	14.1000	Mill Creek	LG&E/KU	ES	09/21/10	10/15/10		10/12/10	Complete
33	20	Email 22.1000	10/5/10	Provide comments on the Mill Creek Project Design Me		Mill Creek			10/11/10			10/12/10	Complete
34	13	KO & MC Site \	9/20/10	Provide structural steel study assessments	14.1000	n	LG&E/KU		09/21/10	09/24/10		10/04/10	Complete
35	14	KO & MC Site \	9/20/10	Provide minimum access dimension box	14.1000	n	LG&E/KU	ES	09/21/10	09/24/10	09/30/10	10/04/10	Complete
36	7	KO & MC Site \	9/20/10	Determine personnel assignments for document review	14.1000	n	LG&E/KU	ES	09/21/10	TBD		10/04/10	Complete
37	19	Re: Email 41.0 [°]	9/30/10	B&V to provide schedule/deadlines for Mill Creek inform	41.0100	Mill Creek	B&V	ТН	09/30/10	10/06/10		10/04/10	Complete
38	6	KO & MC Site \	9/20/10	Create IBackup FTP site for large file transfer	14.1000		B&V	KL	09/21/10	09/24/10		09/29/10	Complete
39	10	KO & MC Site \	9/20/10	Prepare data inventory and information request	14.1000	Mill Creek	B&V	MW/□JC	09/21/10	09/24/10		09/29/10	Complete
40	5	KO & MC Site \	9/20/10	Provide engineering cost estimate at end of each month	14.1000	n	B&V	ТΗ	09/21/10	09/30/10		09/28/10	Complete
41				Determine dates for Ghent kick-off meeting	14.1000	Ghent	LG&E/KU		09/21/10	09/23/10		09/27/10	Complete
42				Evaluate the possibility of accelerating the installation of		Mill Creek	LG&E/KU	ES &⊏TH	09/21/10	TBD		09/27/10	Complete
43	17	Email 14.1000	9/20/10	Provide LG&E/KU comments on Kick Off Meeting and N	14.1000		LG&E/KU	ES	09/21/10	09/24/10		09/24/10	Complete
44	3	KO & MC Site \	9/20/10	Provide DVD copy of Phase I Report	14.1000		B&V	тн	09/21/10	09/24/10		09/22/10	Complete
45	9	KO & MC Site \	9/20/10	Update PIM with Eileen's Ghent contact information	14.1000		B&V	MVV	09/21/10	09/24/10		09/21/10	Complete
46	8	KO & MC Site \	9/20/10	Determine if a Monday, 2 pm EST project conference ca	14.1000		B&V	TH/⊓MW	09/21/10	09/23/10		09/21/10	Complete
47													
48													

	0	Р	Q	R	s	Т	U	V	w	X
	Eileen has no comments (10/18). Waiting for com	nents fro	om L	.G&E/KU m	nembers.					
25	Will send powerpoint presentation in the next coup	e of day	s (10	0/18)	1					
26		ie er day	0 (1	or 107.						
27										
	B&V could not locate study. Added to Data Reque	st. Wil⊢ı	I revie	w when LG	L S&E/KU prov	ides study.				
28										
29	Use future coal. (10/11) Chlorine needs to be corre	ected (1L	J/18))						
	Audrey is working on it (10/11). It is set up. Eileen	to reviev	v (1C)/18).						
30	To be scheduled week of 10/25. B&V requested to	be inclu	Ided	in debriefir	l ng w/ each y	endor				
31										
32	MC Technology selection meeting to be held in Lou	uisville or	n 11 .	/9 with Brow	wn KO mtg	on 11/10&1	1.			
52	Eileen's comments provided on 10/12. Sent to Ale	x for furt	her	comments.						
33		-+:11		-						
34	CD received 9/27. Units 1, 2, and 4 on CD. Unit 3	still need	iea.	Email reque	est sent on a	9/28.				
	CD received 9/27. Access Dimension not included. Email request sent 9/28.									
35	MC - Alex Betz and a couple others at plant. Process in place (10/4)									
36										
37										
38			-							
39										
40	Sent 9/28.									
40	Scheduled for October 6&7									
41										
42	B&V email addressed the acceleration of the SCR	install fo	r MC	1&2(9/1	7). LG&E/	KU replied r	io change ii	n direction a	t this time (9/27).
	Final issued on 9/24									
43	Set received on 9/22									
44										
45										
40	Scheduled									
46										
47										
48										

	A	В	С	D	E	н	G	Н	J	K	L	М	N
7120													
7121													
	58												
7122													

	0	Р	Q	R	S	Т	U	V	W	Х
7120										
7121										
7122										

	A	В	С	D				
1	LG&E/KU		LG&E and KU					
2	AB	Alex Betz -	Alex Betz - Mill Creek					
3	DS	Dave Smith	Dave Smith - Ghent					
4	ES	Eileen Sau	nders					
5	GB	Greg Black						
6	GR	Gary Revle	tt					
7	JJ	Jeff Joyce	- Ghent					
8								
9								
10								
11								
12								
13								
14								
15								
16								
17	<u>BV</u>	Black & Ve	atch (B&V)					
18	ТН	Tim Hillma	n					
19	KL	Kyle Lucas						
20	AM	Anand Mar	nabaleshwai	rker				
	MK	Mike King						
22	RL	Rick Lausn	nan					
23	MW	M.R. Wehrly						
24	МН	Monty Hint	z					
25	JB	Jim Bayles	s					
26	JC	Jonathan C	Crabtree					
27	RF	Ron Fields						

From:	Saunders, Eileen
То:	Inman, Da <i>v</i> id
Sent:	11/1/2010 9:10:45 AM
Subject:	FW: 168908.41.0803 101029 - Mill Creek U4 Alternative AQC Arrangement Sketches for Nov 1st
	Conference Call (Revised)
Attachments:	Mill Creek U3-U4 NID A.pdf; Mill Creek U3-U4 NID B.pdf; Mill Creek U3-U4 PJFF A.pdf; Mill Creek
	U3-U4 PJFF B.pdf

David,

Here are the sketches needed for our conference call at 1 pm. Please remind Scott of the call and let him know that I will be calling in from Mill Creek unless he feels I need to come to the BOC. Please let me know if he wants me to come to his office.

Thanks,

Eileen

From: Hillman, Timothy M. [mailto:HillmanTM@bv.com]
Sent: Friday, October 29, 2010 12:39 PM
To: Saunders, Eileen
Cc: Jackson, Audrey; 168908 E.ON-AQC; Wehrly, M. R.; Crabtree, Jonathan D.; Lucas, Kyle J.; Mehta, Pratik D.; Mahabaleshwarkar, Anand; Lausman, Rick L.; Goodlet, Roger F.; Ballard, Michael W; Hintz, Monty E.
Subject: 168908.41.0803 101029 - Mill Creek U4 Alternative AQC Arrangement Sketches for Nov 1st Conference Call (Revised)
Importance: High

Eileen,

As part of our validation work, we have made some refinements to the Mill Creek U4 arrangement sketches that I sent you on Wednesday. Please consider the attached revised sketches for our Monday conference call.

Best regards,

Tim Hillman | Project Manager Power Generation - Environmental Services Black & Veatch - Building a World of Difference ™ 11401 Lamar Avenue Overland Park, KS 66211 Phone: (913) 458-7928 Email: hillmantm@bv.com

nothy M. October 27, 2010 2:20 PM

en'

rey; 168908 E.ON-AQC; Wehrly, M. R.; Crabtree, Jonathan D.; Lucas, Kyle J.; Mehta, Pratik D.; Mahabaleshwarkar, Anand; Lausman, Rick L.; Goodlet, Roger F.; Ballard, Michael W; Hintz, Monty E.


8.41.0803 101027 - Mill Creek U4 Alternative AQC Arrangement Sketches for Nov 1st Conference Call


Eileen,

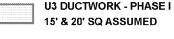
In preparation for our Nov 1st conference call, please find attached sketches of the potential Mill Creek U4 AQC arrangements. The sketches include both NID and PJFF versions of an east-west configuration along the south side of U4, and a north-south configuration in the old thickener area.

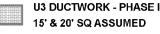
<< File: MC U3-U4 NID Sketch.pdf >> << File: MC U3-U4 NID Sketch Alt.pdf >> << File: MC U3-U4 PJFF Sketch.pdf >> << File: MC U3-U4 PJFF Sketch Alt.pdf >> Best regards,


Tim Hillman | Project Manager Power Generation - Environmental Services Black & Veatch - Building a World of Difference™ 11401 Lamar Avenue Overland Park, KS 66211 Phone: (913) 458-7928 Email: hillmantm@bv.com














LGE-KU-00001726

From:	Saunders, Eileen
То:	Kirkland, Mike; Buckner, Mike; Didelot, Joe; Betz, Alex
CC:	Craigmyle, Kenny; Moehrke, William
Sent:	11/1/2010 9:13:52 AM
Subject:	FW: 168908.14.1000 100924 Mill Creek - Final Kickoff and Site Visit Meeting Minutes
Attachments:	Mill Creek Kickoff and Site Walkdown Meeting Minutes - Final with Attachments.pdf

All,

I know I sent you the initial meeting minutes but I don't think I forwarded the final version to you. Please feel free to issue this information to others who attended our meeting.

Thank you,

Eileen

From: Hillman, Timothy M. [mailto:HillmanTM@bv.com]
Sent: Friday, September 24, 2010 2:17 PM
To: Saunders, Eileen
Cc: 168908 E.ON-AQC; Wehrly, M. R.; Lucas, Kyle J.; Jackson, Audrey; Hillman, Timothy M.
Subject: 168908.14.1000 100924 Mill Creek - Final Kickoff and Site Visit Meeting Minutes

Eileen,

Please find attached the final Mill Creek Kickoff meeting minutes incorporating E.ON's comments. Best regards,

Tim Hillman | Project Manager Power Generation - Environmental Services Black & Veatch - Building a World of Difference™ 11401 Lamar Avenue Overland Park, KS 66211 Phone: (913) 458-7928 Email: hillmantm@bv.com

nothy M. otember 20, 2010 4:09 PM sen'

-AQC; Crabtree, Jonathan D.; Wehrly, M. R.; Lausman, Rick L.; Mahabakeshwarkar, Anand; Hintz, Monty E.; Lucas, Kyke J. 8.14.1000 100920 Mill Creek - Draft Kickoff and Ste Visit Meeting Minutes

Eileen,

Please find attached draft meeting minutes from last week's kickoff and Mill Creek site visit. Please provide E.ON's comments back to me by Friday, 9/24.

<< File: Mill Creek Kickoff and Site Walkdown Meeting Minutes with Attachments - Draft.pdf >> Best regards,

Tim Hillman | Project Manager Power Generation - Environmental Services Black & Veatch - Building a World of Difference™ 11401 Lamar Avenue Overland Park, KS 66211 Phone: (913) 458-7928 Email: hillmantm@bv.com

BLACK & VEATCH CORPORATION CONFERENCE MEMORANDUM

E.ON US Phase II: Air Quality Control Study Project Kick-off and Mill Creek Site Visit B&V Project 168908 B&V File 14.1000 September 24, 2010

A project administrative kick-off meeting and Mill Creek site visit and walk down were held September 14-16th for the Phase II: Air Quality Control Study Project. The administrative kick-off meeting was held at E.ON's Broadway Office Complex in Louisville, while the site visit and walk down were held at the Mill Creek Generating Station.

Recorded by: Tim Hillman

Attending:

Administrative Kick-off Meeting, September 14th.

	- - - - -
Eileen Saunders	E.ON
Mike Mooney	E.ON
Mike King	B&V
Tim Hillman	B&V
M.R. Wehrly	B&V
Kyle Lucas	B&V

Mill Creek Kick-off Meeting, September 15th.

Eileen Saunders	E.ON
Mike Mooney	E.ON
Bill Moehrke	E.ON
Kenny Craigmyle	E.ON
Kevin Siers	E.ON
Michael Stevens	E.ON
Jim Nichols	E.ON
Gary Revlett	E.ON
Joe Didelot	E.ON
Scott Straight	E.ON
Mike Kirkland	LG&E
Mike Buckner	LG&E
Alex Betz	LG&E
Tim Hillman	B&V
M.R. Wehrly	B&V
Anand Mahabaleshwarkar	B&V
Kyle Lucas	B&V
Rick Lausman	B&V
Monty Hintz	B&V

The purpose of the meetings was to 1) provide an administrative kick-off of the project, 2) present the project scope and purpose of the project to Mill Creek personnel, and 3) provide for a site visit and walk down of the Mill Creek facility. The above attendance roster reflects those attending the administrative kick-off meeting in Louisville and the initial kick-off meeting at Mill Creek. The meeting agenda and attendance sign-up sheets are attached herein for reference.

Page 2

E.ON US Project Kick-off and Mill Creek Site Visit B&V Project 168908 September 24, 2010

MEETING DISCUSSION

Day 1, September 14, 2010

As noted in the agenda, the meetings began at 1 pm on September 14th, with an administrative meeting in the Broadway Office Complex and an initial escorted site walk down at Mill Creek with part of the B&V team. The following is an account of the administrative kick-off meeting.

- 1. The meeting began with introductions and distribution of the agenda.
- 2. B&V distributed a copy of the project scope of work contained in the contract and provided a summary of each task along with the associated deliverable.
 - It was noted that a Project Design Memorandum (Task 5) would be developed for each facility.
 - E.ON commented that the Fabric Filter Vendor Workshop scope of work may not start until after the Ghent project has been kicked-off, but likely before the Brown kick-off.
- 3. B&V reviewed the major milestone schedule contained in the scope of work.
 - The possibility of holding the Mill Creek Task 6, AQC Technology Selection Meeting during the second week of November in B&V offices in Kansas City was discussed. E.ON to review and make recommendation. [Action Item #1]
 - E.ON to determine dates for Ghent kick-off meeting. The milestone schedule tentatively has this schedule for the week of October 4th. [Action Item #2]
- 4. E.ON requested B&V provide a DVD of the Phase I report. [Action Item #3]
- 5. B&V distributed a draft copy of the Project Instruction Memorandum (PIM). The communication contacts and project filing system were discussed in some detail.
 - E.ON will investigate setting up a document storage file system to mimic the Documentum system proposed by B&V in the PIM. [Action item #4]
 - B&V to copy Eileen on all correspondence with the plants.
 - Copy <u>Audrey.Jackson@eon-us.com</u> for copy to E.ON file mailbox.
 - B&V will establish and iBackup FTP site to facilitate large file transfer. [Action item #6]
 - E.ON will determine personnel assignments for document review. [Action Item #7]
- 6. B&V distributed a template of a standard monthly report. E.ON approved of the basic format and data of the monthly report template.
 - In addition to the Summary of Engineering Costs contained in the standard monthly report, E.ON requested a financial engineering cost estimate at the end of each month. Copy Mike Rooney on monthly reports. [Action Item #5]
 - Monthly reports will typically be sent during the second week of the following month.
- E.ON requested to use the same weekly telephone conference date of Monday, 2 pm EST. B&V will check for conflicts and advise. [Action item #8]

Page 3

E.ON US Project Kick-off and Mill Creek Site Visit

B&V Project 168908 September 24, 2010

- B&V distributed an example action item list used during the Phase I work. It was agreed to use the same format for Phase II. The action item list will be divided by facility.
- 9. E.ON prefers to provide document review comments in a table log format.
- 10. E.ON is purchasing a trailer for the Mill Creek site that may offer some additional project meeting space.
- 11. Eileen Saunders provided an alternate contact number for her at Ghent (502-347-4023). B&V to update PIM with contact information. [Action Item #9]
- 12. B&V distributed a draft data request and inventory of data/information already in B&V's possession. E.ON asked B&V to carefully scrutinize the information request so as to not request information we may already have. B&V to finalize the initial data request and inventory list and submit it to E.ON as soon as possible. [Action item #10]
- 13. The administrative kick-off meeting concluded at approximately 4:30 pm.

Day 2, September 15, 2010

The second day of kick-off meetings began at 9 am at Mill Creek.

- 14. Eileen began the meeting with introductions and a brief summary of the project scope.
- 15. Gary Revlett provided a presentation of the main regulatory drivers influencing the coalfired fleet. These drivers include the new NOx and SO2 NAAQS standards, Utility MACT for hazardous air pollutants, and the proposed Clean Air Transport Rule (CATR). Gary explained that these current and pending regulations are the drivers for the Phase II work. Gary provided an updated table that can be used as the initial design basis titled "Estimated Limits & Compliance Dates for Future New Air Requirement Mill Creek Station".
- 16. Scott Straight addressed the meeting stating that the current company strategy does not have E.ON self-compliant (as a fleet) with NOx credits until 2016. E.ON would like to be self-compliant by 2013-2014. Scott asked the group to evaluate the possibility of accelerating the installation of SCRs on Mill Creek Units 1 and 2. This is also being considered at Ghent. (Note: Over the course of the next two days, this scenario was given consideration. A separate email correspondence addressing this issue was prepared and sent to E.ON on September 17, 2010, a copy of which is attached herein.) [Action Item #16]
- 17. B&V provided a presentation summary of the results of the August 5th and 6th Mill Creek AQC Screen Workshop. The presentation summarized the workshop purpose and attendees, an overview of the current plant basis, AQC technologies and options considered, and recommendations of the workshop. A copy of the workshop presentation summary slides is attached here in for reference.
 - E.ON requested B&V review the pros and cons of the NID system as part of the technology validation task. Action item #11]
- 18. E.ON advised that Alex Betz would be the Mill Creek plant contact for information requests.
- 19. E.ON will be contacting Hitachi, BPI, Foster Wheeler, and Alstom, and/or others to evaluate the status of the existing scrubbers and determine the extent they can be

Page 4

E.ON US Project Kick-off and Mill Creek Site Visit B&V Project 168908 September 24, 2010

refurbished. E.ON is to lead this effort with support from B&V as requested. [Action item #12] Results of the evaluation will be provided to B&V

- If the new Unit 4 WFGD and stack requires the relocation of the ammonia storage area, it may be possible to consolidate it with the ammonia storage requirements for the new Unit 1 and 2 SCRs.
- 21. It may be possible to reuse Unit 4's fans on Unit 3 should the existing fans become superfluous in the new Unit 4 arrangement. It then may be possible to reuse the Unit 3 fans on Unit 1 and/or unit 2.
- 22. E.ON confirmed there is no "sacred ground" around the existing units, areas reserved for other uses and unavailable for use in the AQCS upgrade. B&V requested if any balance-of-plant upgrades are currently under consideration that should be taken into account in the AQCS work, beyond the plans for an additional ball mill at the limestone prep building.
- Following lunch, E.ON and B&V personnel continue site walk down activities, concluding at approximately 5:30 pm. Some observations from this walk down are identified below.
 - Unit 4 fabric filter likely to be required to be installed above the Unit 4 scrubber electrical building.
 - Unit 3 would be tied into the current Unit 4 scrubber after the new Unit 4 FGD is built. The old Unit 3 scrubber would be torn down to allow new AQC equipment to be potentially located in that area.
 - Unit 3 and 4 structural steel was generally in good shape for lower areas that could be inspected. Higher areas of Unit 3 & 4 could not be assessed due to the large flue gas leaks in the duct that limited access for personal safety reasons.
 - Duct configuration will be complicated, but appears possible, and will depend on the specific fan arrangement and if new ID fans or booster fans will be used.

Day 3, September 16, 2010

The third and final day of meetings began at 9 am at Mill Creek.

- 24. B&V summarized the major findings of the walk downs for Eileen and began preparing white board sketches of the preliminary AQC control configurations discussed over the last two days in preparation for a site de-briefing scheduled for the early afternoon.
- 25. After a break in the morning rain, an additional walk down of Units 1 and 2 was conducted before lunch to review the structural integrity of the Unit 1 and Unit 2 steel for additional AQC equipment.
- 26. At 1:15 pm, B&V presented de-briefing of the site walk down findings and preliminary AQC control configurations. Two sketches were prepared for the meeting. One illustrated the preliminary AQC configuration options for Units 3 and 4, while the second sketch addressed Units 1 and 2 and the possibility of accelerating the SCR schedule. Pictures of the two white board sketches are attached here in for reference.
 - As a result of the workshop discussions, the potential for locating the Unit 4 fabric filter/NIDs unit and new scrubber, plus a new chimney, to the south of Unit 4 was

Page 5

E.ON US Project Kick-off and Mill Creek Site Visit

B&V Project 168908 September 24, 2010

considered. The original location for the new scrubber and chimney considered was in the area of the demolished thickener south of the limestone prep building. This location, however, involved crossing the limestone conveyor with relatively high ductwork, plus moving both an overhead Unit 3 and Unit 4 345kV T-line and the ammonia tanks and electrical building to provide necessary working space for new construction.

- Alternately, it was determined that there is likely sufficient space for the new Unit 4 AQCS train directly south of Unit 4, running more or less straight east to west with the new chimney located opposite of the Unit 4 turbine building. This arrangement, if it fits, has the advantage of relatively short ductwork runs, no impact to the overhead T-line, and no impact to the existing ammonia tank farm. It would, however, require relocation of the existing annex building and lab, plus limit construction access to one side of the train. B&V will continue evaluation of this arrangement as first choice for Unit 4, with the thickener area location used as a fall-back alternate.
- Should either of the above arrangements fit, it appeared that it would be advantageous to upgrade the existing Unit 4 scrubber in place and reuse it for Unit 3. The flue gas from Unit 3 would be rerouted to the Unit 4 scrubber in the short term (Phase I) and the Unit 3 scrubber demo'd. A new Unit 3 fabric filter/NIDs unit could be built in its place and tied into the Unit 3 ductwork as Phase II of a two phase construction sequence at Unit 3.
- Both Unit 1 and Unit 2 offer significant challenges in the addition of an SCR as an immediate modification (refer to Sep 17th email, attached herein for reference). The existing ESP at both units is located within a few feet of the boiler structure, leaving insufficient room to route ductwork to a new SCR overhead of the ESP. The ESP would have to be demolished or extensively modified before the SCR could be constructed, resulting in either an extended outage while the ESP is moved or reconstructed or the installation of a separate new ESP in another location prior to installation of the SCR. In addition, area available for new structures for either Units 1 or 2 is very limited, by the narrow alleyway between Units 1 and 3 for Unit 1 and by the new RO facility north of the powerblock at Unit 2. No obvious arrangement for the AQCS upgrades at Units 1 and 2 were immediately noted, and additional investigation will be required.
- 27. B&V commented on the poor condition of the structural steel at the existing scrubbers, especially at Units 1 and 2. Relatively isolated examples of steel corrosion, most likely due to exposure to flue gas, were noted in the superstructures at the Unit 3 and 4 scrubbers. However, severe corrosion and loss of structural mass was noted in a significant number of areas at Units 1 and 2. The most severe damage noted was in lighter components, such as platform and grating, but instances of chemical attack on the major structural steel members were also noted on Units 1 and 2. E.ON agreed to provide the results of recent studies assessing the structural steel. [Action Item #13]
- New AQC will likely restrict vehicle and maintenance access in some areas of the facility. E.ON agreed to provide the minimum access dimensions for use in the analysis. [Action Item #14]
- 29. E.ON noted that the existing Unit 4 AQCS (ESP and scrubber) were powered by the Unit 4 aux power supply. Should the Unit 4 scrubber be reused for Unit 3, an alternate source of aux power for the refurbished equipment must be included. Otherwise, an outage on Unit 4 would result in the loss of AQCS for Unit 3.

Page 6

E.ON US Project Kick-off and Mill Creek Site Visit B&V Project 168908 September 24, 2010

- 30. E.ON noted that no aux power supply greater than 4160V is currently available in the immediate plant area. However, there are spare cubicles which might be able to be modified to accept feeder breakers as potential sources of medium voltage power for new loads such as fans in the AQCS upgrade. E.ON also noted that B&V Ann Arbor completed a short circuit study for the plant in the 1990's. B&V to review this study. [Action item #15]
- 31. The meeting concluded at approximately 3 pm.

ACTION ITEMS

#	Description	Responsible	Due Date
1	Determine location for Mill Creek Task 6 Technology	E.ON	10/15/10
	Selection meeting during 2 nd wk of November		
2	Determine dates for Ghent kick-off meeting	E.ON	9/23/10
3	Provide DVD copy of Phase Report	B&V	9/24/10
4	Use B&V file system to set up E.ON document storage	E.ON	TBD
5	Provide engineering cost estimate at end of each month and	B&V	End of
	copy Mike Rooney on monthly reports		Month
6	Create IBackup FTP site for large file transfer	B&V	9/24/10
7	Determine personnel assignments for document review	E.ON	TBD
8	Determine if a Monday, 2 pm EST project conference call	B&V	9/23/10
	time will work for B&V project team		
9	Update PIM with Eileen's Ghent contact information	B&V	9/24/10
10	Prepare data inventory and information request	B&V	9/24/10
11	Evaluate pros and cons of NID system for November	B&V	Nov 2010
	technology validation presentation		
12	Schedule vendors for evaluation of existing scrubbers	E.ON	TBD
13	Provide structural steel study assessments	E.ON	9/24/10
14	Provide minimum access dimension box	E.ON	9/24/10
15	Review B&V electrical study conducted in the 1990s	B&V	9/24/10
16	Evaluate the possibility of accelerating the installation of	E.ON and B&V	TBD
	SCRs on Mill Creek Units 1 and 2		

ATTACHMENTS

- Agenda
- Attendance roster
- B&V email of September 17, 2010 addressing the acceleration of the SCR installation schedule for Mill Creek Units 1 and 2.
- August 5th and 6th Mill Creek AQC Workshop Summary Presentation.
- Pictures of the September 16, 2010 white board sketches from the de-brief meeting.

cc: All Attendees File

AGENDA

Phase II Air Quality Control Study – Kickoff Meeting and Site Visit E.ON - Mill Creek Station September 14 - 16, 2010 Location: E.ON Broadway Office Complex and Mill Creek

Day 1, September 14th, Arrive 1 pm (Broadway Office Complex)

- I. Introductions
- II. Review Project Scope
- III. Review Project Schedule
- IV. Review Project Deliverables
- V. Project Administration
 - a. Communication
 - b. File System
 - c. Monthly Reports
 - d. Weekly Conference Calls/Action Item List
 - e. Invoicing
- VI. Project Documentation
- VII. Information Request

Day 2, September 15th, Arrive 8 am (Mill Creek)

- I. Introductions
- II. Environmental Drivers Presentation (E.ON Gary R.)
- III. Aug 5-6th AQC Workshop Results Presentation (B&V Rick L and Anand M.)
- IV. Lunch (on site)
- V. Continue Escorted Site Walk Down and Data Collection

Day 3, September 16th, Arrive 8 am (Mill Creek)

- I. Continue Escorted Site Walk Down and Data Collection
- II. Lunch (off site)
- III. Site Debriefing Meeting
- IV. Depart (no later than 4 pm)

Day 1, September 14th, Arrive 1 pm (Mill Creek)

- I. Arrive on Site and Introductions
- II. Begin Initial Escorted Site Walk Down

Pow ADC Mill Creek 1pm -4:30p. 9/14/10 Admin drick-off Meeting Hyle lucas 913-458-9062_ Myle Lucas 913-958-9062 /4cas Kjebv.com M.R. WEHRLY 913-458-7131 Wehrly Mr. Can Mike Mooney 502-627-3671 Mike. Mooney Con-US. Com Eleen Sauders 502-627-2431 eileen saunders @ eon-US. Con MIKEKING 313618-8657 KINGMLGBV.COM 77m Hillman 913-458-7928 Willmantmebucan.

ON ACC Mill Creek Plant' Kickurr 9/15/10 9am -11:30 Kyle Lucas BEV 913-458-9062 Asst PM/EN MULS Kuaskjew.com Rick LAUSMAN Bil 913 438 7528 AQC Eng LAUSMAN RL& BU.COM Mike. Mooney & EON-VS- 184 507-1027-3671 Mike Mooney Budget Analyst EON WILLING MacAkkz @ GOP-UK Con BILL MOEHRKY 302-627-6269 PRIFECT COMPD. Tim Hillmon BHV 913-458-7928 BTV PM hillmante @ bu.com MONTY HINTZ BEV 913-458-2464 hintzmeeby.com BEV CIVIL/STRUCT M.R. WEHRLY BEV 913-458-7131 webstywselv. Can B&V ENG. Mgr. Keyin Sies EDN-US 502-817-3545 Production Leader Michnel Stevens EON-US 502-933-6518 Production SUPV / Comp. Jun Nichols For 45 502-932-6643 Pear Super. Mike BulkNER LGSE 502-933-6515 Production MANAger Mike Kinkand LC:E 507-973-6565 General MANAger KENNY CRAIGMYLE EON Eileen Sauders EON PROJECT COORDINATOR 502-20627-6366 502 -627-2431 MGR Major Copital Project Gary Revlett FON 502 - 627 - 4621 MGK Environmental Attor JOE DIDELOT EON 502-933-6559 MGR, MAINT. MC Scott STRAICUT 1 . " 627-2701 Director-PE 1/ex Betz LGRE 502-933-6602 Mech. Eng., Mill Cak Anand Mahabaleshwankar B&V 913 4587736 AQC Section Lead

Hillman, Timothy M.

From:	Hillman, Timothy M.
Sent:	Friday, September 17, 2010 12:01 PM
To:	'Saunders, Eileen'
Cc:	Lausman, Rick L.; Lucas, Kyle J.; Mahabaleshwarkar, Anand; Wehrly, M. R.; Hintz, Monty E.
Subject:	168908.14.1000 100917 Mill Creek - Acceleration of MC 1 and 2 SCR Installation

Eileen,

Anand and the rest of the team combined notes in this email to present both a high level and somewhat detailed summary of the issues surrounding Scott's inquiry about accelerating the installation schedule of SCRs at Mill Creek Units 1 and 2. Hopefully this will assist you in the pending management decision process.

Thanks for all you planning and organization this week. I thought the meetings and site walk downs were very helpful and meaningful.

Tim.

<u>Summary</u>

The most direct path of accelerating the installation of SCRs on Units 1 and 2 would be to construct the new SCRs with the existing ESPs in place. Unfortunately, this is hampered by the close proximity of the existing dry ESPs to the boilers. As a result, there is no room to route ductwork to and from the new SCRs. Therefore, any acceleration of Unit 1 and 2's new SCR schedule would likely require the original Phase 1 approach of building a new ESP and/or PJFF/NID *first*, in order that the existing ESP could be demolished to make room for the new SCR and ductwork.

Details and Basis

Available SCR Options for MC 1 & 2:

Option 1. High-dust SCR located above the existing dry ESP

Option 2. High-dust SCR located at new location with new air heater placed directly under the new SCR reactor

Option 3. Tail-end, low-dust SCR located on new ground downstream of existing ESP, with flue gas reheat

Challenges Presented by the Economizer Outlet and the Close Proximity of the Existing Dry ESP:

- For SCR Options 1 and 2, the economizer outlet duct would need to be routed eastwards out of the boiler building through the east boiler building wall to flow the flue gas to the SCR reactor inlet, located either per Option 1 or 2. The arrangement of the existing dry ESP, located to the east and at approximately same elevation as the economizer outlet duct, along with its close proximity to the boiler building wall, are all preventing the routing of new SCR inlet duct towards the east direction. Similarly, due to presence of boiler support steel inside the boiler building, it is nearly impossible to route the ductwork out to either the north or south side.
- Also, for Option 1, the new SCR outlet duct needs to be connected back to the existing air heater, which is located directly underneath the economizer. This creates additional congestion in the same area and presents ductwork support challenges with the current boiler steel. On the other hand, for Option 2, it is possible to install a new air heater underneath the new SCR reactor at another location and connect the flue gas stream to the new dry ESP and/or PJFF/NID. However, the routing of the SCR inlet ductwork out of the boiler building for Option 2 still faces the same challenges as Option 1.
- The tail-end, low-dust SCR (Option 3) will increase the capital and O&M cost due to the need for flue gas reheating
 and another air heater to maintain the SCR operating temperature. Therefore, Option 3 is not considered feasible in
 this preliminary review.

Solutions to above challenges:

• For SCR Options 1 and 2, routing of the new SCR ductwork makes the demolition of the existing dry ESPs inevitable.

Therefore, in order to create room for a new SCR, a new dry ESP and/or PJFF/NID system will need to be installed first, while the units are online. Once the new dry ESP and/or PJFF/NID system is installed and operating, the existing dry ESP can be demolished to create room for the new SCR. The ID fan and or booster fan requirements can also be finalized based on the BOP challenges, including aux power availability.

• Option 3 is believed to be capital and O&M cost intensive, and is therefore not considered feasible in this preliminary review.

Regards,

Tim Hillman | Project Manager Power Generation - Environmental Services Black & Veatch - Building a World of Difference™ 11401 Lamar Avenue Overland Park, KS 66211 Phone: (913) 458-7928 Email: hillmantm@bv.com





Alternative FGD Technology Workshop Review




Black & Veatch

September 2010

Agenda

- Drivers
- Overview workshop
- Current plant basis
- Technologies and options discussed
- Recommendations of workshop







Regulatory drivers – still uncertainty

Program Name	Regulated Pollutants	Forecasted Date for Compliance	
BART	SAM (MC3 Only)	Within 6 months of final Title V	
1-hour NAAQS for NO _x	NO _x	2015 -2017	
1-hour NAAQS for SO ₂	SO ₂	2016	
Clean Air Transport Rule	NO _x SO ₂	Beginning in 2012 Phase in 2014	
New EGU MACT	Mercury Acids (HCI) Metals (PM) Metals (AS) Organics (CO) Dioxin/Furan	Estimated January, 2015; with 1-yr extension - January, 2016	

Workshop attendees

E.ON US

- Scott Straight
- Phillip Imber
- Ronald Gregory
- Gary Revlett
- Mike Kirkland

Black & Veatch

Page - 4

- Tim Hillman
- Mike Ballard
- Anand Mahabaleshwarkar AQCS
- Rick Lausman AQCS



- Sr. Chem. Engineer
- Mgr Major Projects
 - Mgr Air Section & Environmental Affairs
- Mill Creek Plant Manager
- **Project Manager**
- Construction




September 2010

BLACK & VEATCH

Workshop purpose

- Review Phase 1 B&V evaluation
- Review current plant constraints
- Brainstorm potential for lower cost yet effective alternatives



September 2010



Phase 1 B&V evaluation

- Fleet wide review
- Screen technologies
- Conceptual design
- Limited time constraints
- New wet FGD and fabric filters for each Mill Creek unit



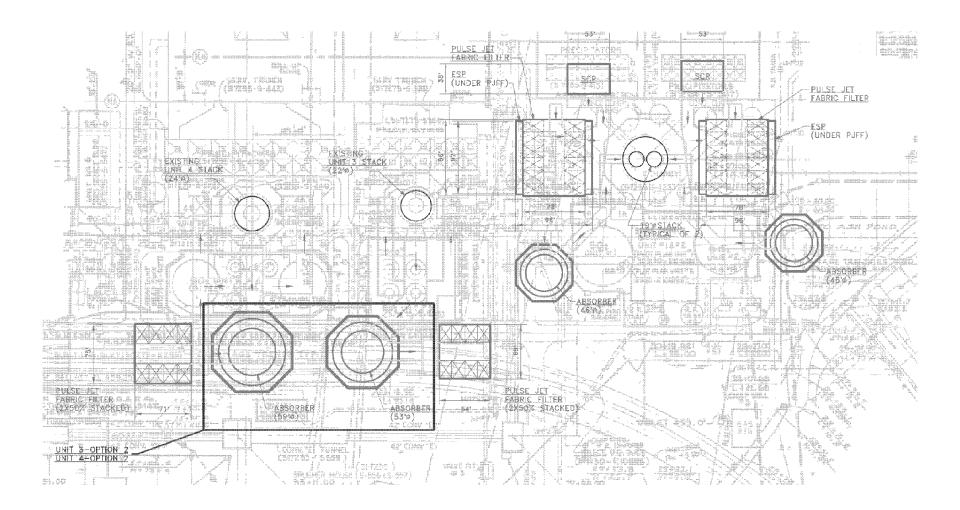
September 2010

E.ON US Coal Fired Fleet Wide Air Quality Control Technology Cost Assessm

BLACK & VEATCH



Mill Creek phase 1 potential layout - example



September 2010



Current conditions and future targets

		Current Emissions	Current Removal	Future Removal
Unit	MW	lb/MBtu	<u>%</u>	<u>%</u>
1	330	0.48	92	96
2	330	0.48	92	96
3	425	0.36	86	96
4	<u>525</u>	0.12	92	98
Plant	1610	0.36		
Plant	Targets	0.25 lb/MBtu		96%

Uncontrolled SO2 Emissions 6.2 lb/MBtu



HAPS Issues

- E.ON.US emissions tests are just being finished
- Hg controls are expected for MC units
- Acid gases are likely acceptable
- Uncertainty if plant-wide averaging for Hg will be available
- Speciated metal emissions are also low at MC units




September 2010

Site specific criteria

- Existing wet FGD
- Condition of FGD and structural steel
- Dewatering system and material handling in place
- Limestone grinding issues
- High sulfur fuel
- Fly ash sale requirement
- Mercury control
- Available space
-Other



September 2010






September 2010

Byproduct Issues

- Mill Creek needs to be able to sell ash due to landfill limitations
- Water emission issues and future limitations may be an issue
- Wastewater stream is currently going to ash ponds





Current FGD conditions

- All scrubbers are basically in a constant rebuilding mode
- Scrubbers are good for another 20 years structurally speaking
- MC1 and MC2 had trays added in 2002 which are now wearing thin
- Top of modules need to be placed
- MC1 and MC2 all duct work has been replaced that wasn't replaced during the wet stack conversion
- Pumps conditions are acceptable with some on MC 1 and MC2 previously replaced

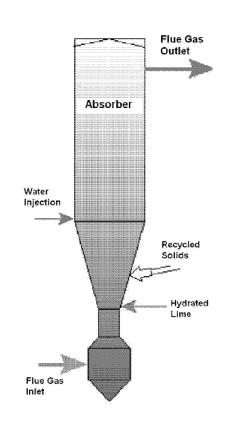


Current FGD conditions - continued

- MC3 and MC4 FGD had trays added in 2000
- MC4 top of modules and duct work needs to be replaced
- MC4 contact trays need replacement
- MC3 scrubber structure is good, although mixing is poor
- MC3 has underground reaction tanks and recycle pumps which cause maintenance and reliability issues.

Technology review

- Semi-dry FGD
 - Provides acid gas control (SO₃)
 - Limits waste water production
 - High sulfur fuel is an issue
 - Reagent costs
 - Different technologies provide different advantages - NIDS vs CDS

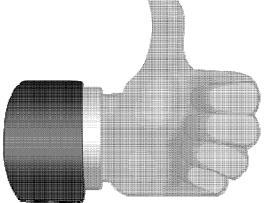


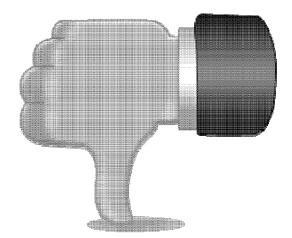
BLACK & VEATCH



Factors for upgrading or abandoning existing FGD

- Expected life of unit
- Improvement level required
- Condition of existing FGD
- Space considerations
- Cost comparison to new FGD
- Technical or physical limitations
- Orphaned components







Preliminary workshop results

- Build a new WFGD for MC4
- Upgrade MC4's existing WFGD and use it for MC3
- Upgrade MC1 and MC2's existing WFGDs
- Add fabric filters to all four units
- Add PAC for Hg control

Page - 16

- Add duct injection systems for SO₃ control.
- As an alternative to the fabric filter, add NID system

Workshop results



	<u>Planned Future</u>		
<u>Unit No.</u>	<u>Technology</u>	<u>Schedule</u> <u>Priority</u>	
1	FGD upgrade	1	
2	FGD upgrade	4	
3	Unit 4 FGD with modification	3	
4	New FGD	2	

R.

BLACK & VEATCH

BUILDING A WORLD OF DIFFERENCE®

Workshop results

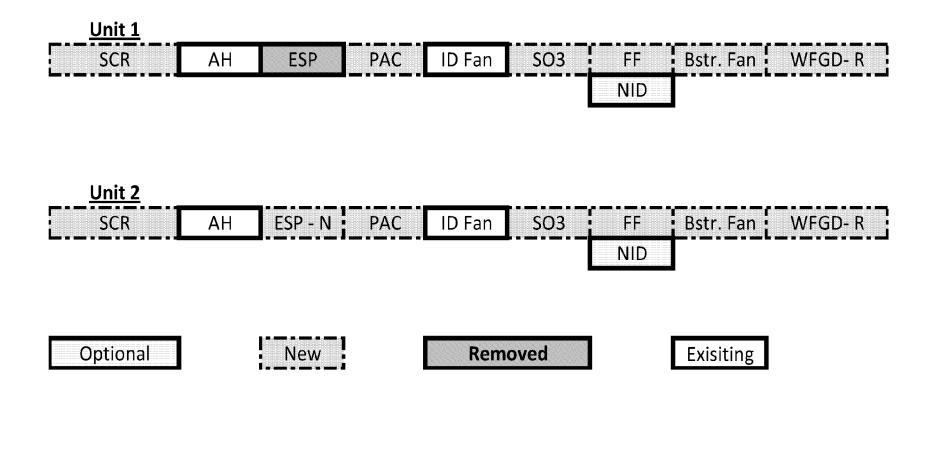
Preliminary Schedule

<u>Unit</u>	<u>FGD</u>	<u>FF</u>	<u>SCR</u>	<u>Fans</u>	<u>Chimney</u>	FF Location
1	2012	2014	2016	2014	Existing	In road
2	2013 or 4th - 2013	2013	2015	2013	Existing	To open area north
3	1st Qtr 2014	Apr 2015		2015	Existing	Road with fans in Unit 3 FGD area
4	4th - 2013	4th - 2013	Relocate NH3	2013	Likely New	South side of plant



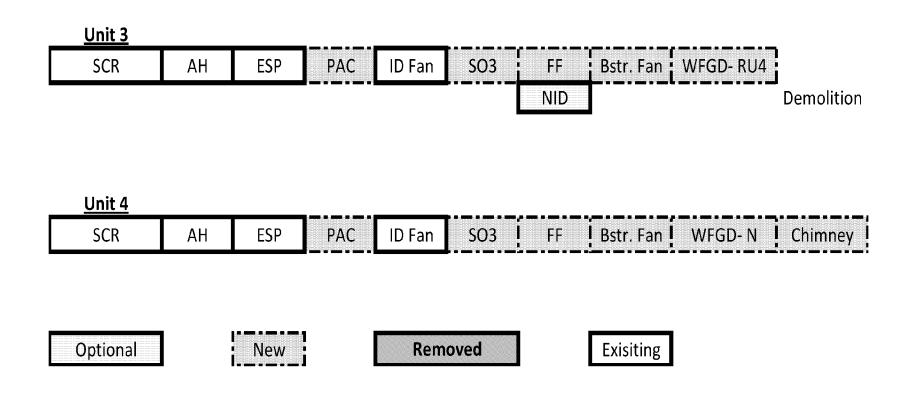
September 2010

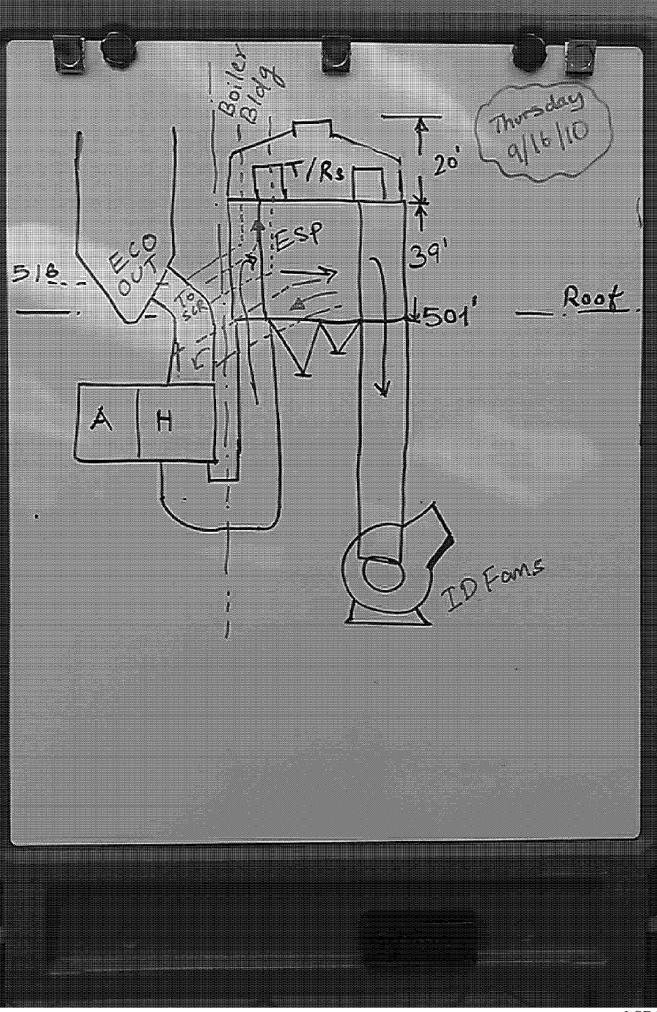
Proposed equipment lineups- Unit 1 & 2



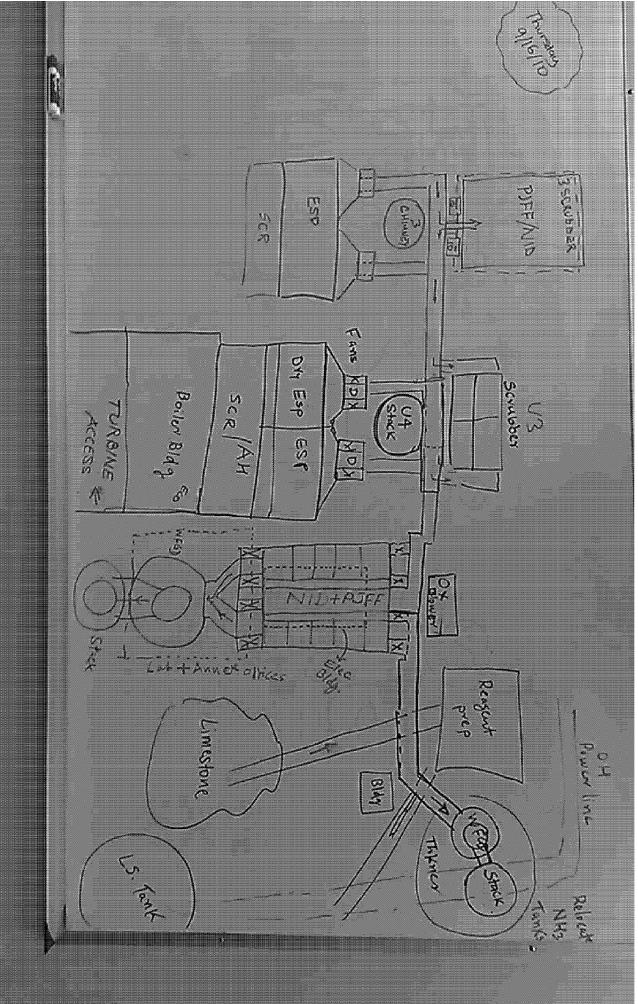


Proposed equipment lineups- Unit 3 & 4





LGE-KU-00001759



From:	Saunders, Eileen
То:	Inman, David
Sent:	11/1/2010 9:14:26 AM
Subject:	FW: 168908.14.1000 100924 Mill Creek - Final Kickoff and Site Visit Meeting Minutes
Attachments:	Mill Creek Kickoff and Site Walkdown Meeting Minutes - Final with Attachments.pdf

David,

You may want to make a color copy of this document as well to give to Scott.

Thanks,

Eileen

From: Hillman, Timothy M. [mailto:HillmanTM@bv.com]
Sent: Friday, September 24, 2010 2:17 PM
To: Saunders, Eileen
Cc: 168908 E.ON-AQC; Wehrly, M. R.; Lucas, Kyle J.; Jackson, Audrey; Hillman, Timothy M.
Subject: 168908.14.1000 100924 Mill Creek - Final Kickoff and Site Visit Meeting Minutes

Eileen,

Please find attached the final Mill Creek Kickoff meeting minutes incorporating E.ON's comments. Best regards,

Tim Hillman | Project Manager Power Generation - Environmental Services Black & Veatch - Building a World of Difference™ 11401 Lamar Avenue Overland Park, KS 66211 Phone: (913) 458-7928 Email: hillmantm@by.com

nothy M. ptember 20, 2010 4:09 PM sen' -AQC; Crabtree, Jonathan D.; Wehrly, M. R.; Lausman, Rick L.; Mahabaleshwarkar, Anand; Hintz, Monty E.; Lucas, Kyle J. 8.14.1000 100920 Mill Creek - Draft Kickoff and Site Visit Meeting Minutes

Eileen,

Please find attached draft meeting minutes from last week's kickoff and Mill Creek site visit. Please provide E.ON's comments back to me by Friday, 9/24.

<< File: Mill Creek Kickoff and Site Walkdown Meeting Minutes with Attachments - Draft.pdf >> Best regards,

Tim Hillman | Project Manager Power Generation - Environmental Services Black & Veatch - Building a World of Difference™ 11401 Lamar Avenue Overland Park, KS 66211 Phone: (913) 458-7928 Email: hillmantm@bv.com

BLACK & VEATCH CORPORATION CONFERENCE MEMORANDUM

E.ON US Phase II: Air Quality Control Study Project Kick-off and Mill Creek Site Visit B&V Project 168908 B&V File 14.1000 September 24, 2010

A project administrative kick-off meeting and Mill Creek site visit and walk down were held September 14-16th for the Phase II: Air Quality Control Study Project. The administrative kick-off meeting was held at E.ON's Broadway Office Complex in Louisville, while the site visit and walk down were held at the Mill Creek Generating Station.

Recorded by: Tim Hillman

Attending:

Administrative Kick-off Meeting, September 14th.

	– 011
Eileen Saunders	E.ON
Mike Mooney	E.ON
Mike King	B&V
Tim Hillman	B&V
M.R. Wehrly	B&V
Kyle Lucas	B&V

Mill Creek Kick-off Meeting, September 15th.

Eileen Saunders	E.ON
Mike Mooney	E.ON
Bill Moehrke	E.ON
Kenny Craigmyle	E.ON
Kevin Siers	E.ON
Michael Stevens	E.ON
Jim Nichols	E.ON
Gary Revlett	E.ON
Joe Didelot	E.ON
Scott Straight	E.ON
Mike Kirkland	LG&E
Mike Buckner	LG&E
Alex Betz	LG&E
Tim Hillman	B&V
M.R. Wehrly	B&V
Anand Mahabaleshwarkar	B&V
Kyle Lucas	B&V
Rick Lausman	B&V
Monty Hintz	B&V

The purpose of the meetings was to 1) provide an administrative kick-off of the project, 2) present the project scope and purpose of the project to Mill Creek personnel, and 3) provide for a site visit and walk down of the Mill Creek facility. The above attendance roster reflects those attending the administrative kick-off meeting in Louisville and the initial kick-off meeting at Mill Creek. The meeting agenda and attendance sign-up sheets are attached herein for reference.

Page 2

E.ON US Project Kick-off and Mill Creek Site Visit B&V Project 168908 September 24, 2010

MEETING DISCUSSION

Day 1, September 14, 2010

As noted in the agenda, the meetings began at 1 pm on September 14th, with an administrative meeting in the Broadway Office Complex and an initial escorted site walk down at Mill Creek with part of the B&V team. The following is an account of the administrative kick-off meeting.

- 1. The meeting began with introductions and distribution of the agenda.
- 2. B&V distributed a copy of the project scope of work contained in the contract and provided a summary of each task along with the associated deliverable.
 - It was noted that a Project Design Memorandum (Task 5) would be developed for each facility.
 - E.ON commented that the Fabric Filter Vendor Workshop scope of work may not start until after the Ghent project has been kicked-off, but likely before the Brown kick-off.
- 3. B&V reviewed the major milestone schedule contained in the scope of work.
 - The possibility of holding the Mill Creek Task 6, AQC Technology Selection Meeting during the second week of November in B&V offices in Kansas City was discussed. E.ON to review and make recommendation. [Action Item #1]
 - E.ON to determine dates for Ghent kick-off meeting. The milestone schedule tentatively has this schedule for the week of October 4th. [Action Item #2]
- 4. E.ON requested B&V provide a DVD of the Phase I report. [Action Item #3]
- 5. B&V distributed a draft copy of the Project Instruction Memorandum (PIM). The communication contacts and project filing system were discussed in some detail.
 - E.ON will investigate setting up a document storage file system to mimic the Documentum system proposed by B&V in the PIM. [Action item #4]
 - B&V to copy Eileen on all correspondence with the plants.
 - Copy <u>Audrey.Jackson@eon-us.com</u> for copy to E.ON file mailbox.
 - B&V will establish and iBackup FTP site to facilitate large file transfer. [Action item #6]
 - E.ON will determine personnel assignments for document review. [Action Item #7]
- 6. B&V distributed a template of a standard monthly report. E.ON approved of the basic format and data of the monthly report template.
 - In addition to the Summary of Engineering Costs contained in the standard monthly report, E.ON requested a financial engineering cost estimate at the end of each month. Copy Mike Rooney on monthly reports. [Action Item #5]
 - Monthly reports will typically be sent during the second week of the following month.
- E.ON requested to use the same weekly telephone conference date of Monday, 2 pm EST. B&V will check for conflicts and advise. [Action item #8]

Page 3

E.ON US Project Kick-off and Mill Creek Site Visit

B&V Project 168908 September 24, 2010

- B&V distributed an example action item list used during the Phase I work. It was agreed to use the same format for Phase II. The action item list will be divided by facility.
- 9. E.ON prefers to provide document review comments in a table log format.
- 10. E.ON is purchasing a trailer for the Mill Creek site that may offer some additional project meeting space.
- 11. Eileen Saunders provided an alternate contact number for her at Ghent (502-347-4023). B&V to update PIM with contact information. [Action Item #9]
- 12. B&V distributed a draft data request and inventory of data/information already in B&V's possession. E.ON asked B&V to carefully scrutinize the information request so as to not request information we may already have. B&V to finalize the initial data request and inventory list and submit it to E.ON as soon as possible. [Action item #10]
- 13. The administrative kick-off meeting concluded at approximately 4:30 pm.

Day 2, September 15, 2010

The second day of kick-off meetings began at 9 am at Mill Creek.

- 14. Eileen began the meeting with introductions and a brief summary of the project scope.
- 15. Gary Revlett provided a presentation of the main regulatory drivers influencing the coalfired fleet. These drivers include the new NOx and SO2 NAAQS standards, Utility MACT for hazardous air pollutants, and the proposed Clean Air Transport Rule (CATR). Gary explained that these current and pending regulations are the drivers for the Phase II work. Gary provided an updated table that can be used as the initial design basis titled "Estimated Limits & Compliance Dates for Future New Air Requirement Mill Creek Station".
- 16. Scott Straight addressed the meeting stating that the current company strategy does not have E.ON self-compliant (as a fleet) with NOx credits until 2016. E.ON would like to be self-compliant by 2013-2014. Scott asked the group to evaluate the possibility of accelerating the installation of SCRs on Mill Creek Units 1 and 2. This is also being considered at Ghent. (Note: Over the course of the next two days, this scenario was given consideration. A separate email correspondence addressing this issue was prepared and sent to E.ON on September 17, 2010, a copy of which is attached herein.) [Action Item #16]
- 17. B&V provided a presentation summary of the results of the August 5th and 6th Mill Creek AQC Screen Workshop. The presentation summarized the workshop purpose and attendees, an overview of the current plant basis, AQC technologies and options considered, and recommendations of the workshop. A copy of the workshop presentation summary slides is attached here in for reference.
 - E.ON requested B&V review the pros and cons of the NID system as part of the technology validation task. Action item #11]
- 18. E.ON advised that Alex Betz would be the Mill Creek plant contact for information requests.
- 19. E.ON will be contacting Hitachi, BPI, Foster Wheeler, and Alstom, and/or others to evaluate the status of the existing scrubbers and determine the extent they can be

Page 4

E.ON US Project Kick-off and Mill Creek Site Visit B&V Project 168908 September 24, 2010

refurbished. E.ON is to lead this effort with support from B&V as requested. [Action item #12] Results of the evaluation will be provided to B&V

- 20. If the new Unit 4 WFGD and stack requires the relocation of the ammonia storage area, it may be possible to consolidate it with the ammonia storage requirements for the new Unit 1 and 2 SCRs.
- 21. It may be possible to reuse Unit 4's fans on Unit 3 should the existing fans become superfluous in the new Unit 4 arrangement. It then may be possible to reuse the Unit 3 fans on Unit 1 and/or unit 2.
- 22. E.ON confirmed there is no "sacred ground" around the existing units, areas reserved for other uses and unavailable for use in the AQCS upgrade. B&V requested if any balance-of-plant upgrades are currently under consideration that should be taken into account in the AQCS work, beyond the plans for an additional ball mill at the limestone prep building.
- Following lunch, E.ON and B&V personnel continue site walk down activities, concluding at approximately 5:30 pm. Some observations from this walk down are identified below.
 - Unit 4 fabric filter likely to be required to be installed above the Unit 4 scrubber electrical building.
 - Unit 3 would be tied into the current Unit 4 scrubber after the new Unit 4 FGD is built. The old Unit 3 scrubber would be torn down to allow new AQC equipment to be potentially located in that area.
 - Unit 3 and 4 structural steel was generally in good shape for lower areas that could be inspected. Higher areas of Unit 3 & 4 could not be assessed due to the large flue gas leaks in the duct that limited access for personal safety reasons.
 - Duct configuration will be complicated, but appears possible, and will depend on the specific fan arrangement and if new ID fans or booster fans will be used.

Day 3, September 16, 2010

The third and final day of meetings began at 9 am at Mill Creek.

- 24. B&V summarized the major findings of the walk downs for Eileen and began preparing white board sketches of the preliminary AQC control configurations discussed over the last two days in preparation for a site de-briefing scheduled for the early afternoon.
- 25. After a break in the morning rain, an additional walk down of Units 1 and 2 was conducted before lunch to review the structural integrity of the Unit 1 and Unit 2 steel for additional AQC equipment.
- 26. At 1:15 pm, B&V presented de-briefing of the site walk down findings and preliminary AQC control configurations. Two sketches were prepared for the meeting. One illustrated the preliminary AQC configuration options for Units 3 and 4, while the second sketch addressed Units 1 and 2 and the possibility of accelerating the SCR schedule. Pictures of the two white board sketches are attached here in for reference.
 - As a result of the workshop discussions, the potential for locating the Unit 4 fabric filter/NIDs unit and new scrubber, plus a new chimney, to the south of Unit 4 was

Page 5

E.ON US Project Kick-off and Mill Creek Site Visit

B&V Project 168908 September 24, 2010

considered. The original location for the new scrubber and chimney considered was in the area of the demolished thickener south of the limestone prep building. This location, however, involved crossing the limestone conveyor with relatively high ductwork, plus moving both an overhead Unit 3 and Unit 4 345kV T-line and the ammonia tanks and electrical building to provide necessary working space for new construction.

- Alternately, it was determined that there is likely sufficient space for the new Unit 4 AQCS train directly south of Unit 4, running more or less straight east to west with the new chimney located opposite of the Unit 4 turbine building. This arrangement, if it fits, has the advantage of relatively short ductwork runs, no impact to the overhead T-line, and no impact to the existing ammonia tank farm. It would, however, require relocation of the existing annex building and lab, plus limit construction access to one side of the train. B&V will continue evaluation of this arrangement as first choice for Unit 4, with the thickener area location used as a fall-back alternate.
- Should either of the above arrangements fit, it appeared that it would be advantageous to upgrade the existing Unit 4 scrubber in place and reuse it for Unit 3. The flue gas from Unit 3 would be rerouted to the Unit 4 scrubber in the short term (Phase I) and the Unit 3 scrubber demo'd. A new Unit 3 fabric filter/NIDs unit could be built in its place and tied into the Unit 3 ductwork as Phase II of a two phase construction sequence at Unit 3.
- Both Unit 1 and Unit 2 offer significant challenges in the addition of an SCR as an immediate modification (refer to Sep 17th email, attached herein for reference). The existing ESP at both units is located within a few feet of the boiler structure, leaving insufficient room to route ductwork to a new SCR overhead of the ESP. The ESP would have to be demolished or extensively modified before the SCR could be constructed, resulting in either an extended outage while the ESP is moved or reconstructed or the installation of a separate new ESP in another location prior to installation of the SCR. In addition, area available for new structures for either Units 1 or 2 is very limited, by the narrow alleyway between Units 1 and 3 for Unit 1 and by the new RO facility north of the powerblock at Unit 2. No obvious arrangement for the AQCS upgrades at Units 1 and 2 were immediately noted, and additional investigation will be required.
- 27. B&V commented on the poor condition of the structural steel at the existing scrubbers, especially at Units 1 and 2. Relatively isolated examples of steel corrosion, most likely due to exposure to flue gas, were noted in the superstructures at the Unit 3 and 4 scrubbers. However, severe corrosion and loss of structural mass was noted in a significant number of areas at Units 1 and 2. The most severe damage noted was in lighter components, such as platform and grating, but instances of chemical attack on the major structural steel members were also noted on Units 1 and 2. E.ON agreed to provide the results of recent studies assessing the structural steel. [Action Item #13]
- New AQC will likely restrict vehicle and maintenance access in some areas of the facility. E.ON agreed to provide the minimum access dimensions for use in the analysis. [Action Item #14]
- 29. E.ON noted that the existing Unit 4 AQCS (ESP and scrubber) were powered by the Unit 4 aux power supply. Should the Unit 4 scrubber be reused for Unit 3, an alternate source of aux power for the refurbished equipment must be included. Otherwise, an outage on Unit 4 would result in the loss of AQCS for Unit 3.

Page 6

E.ON US Project Kick-off and Mill Creek Site Visit B&V Project 168908 September 24, 2010

- 30. E.ON noted that no aux power supply greater than 4160V is currently available in the immediate plant area. However, there are spare cubicles which might be able to be modified to accept feeder breakers as potential sources of medium voltage power for new loads such as fans in the AQCS upgrade. E.ON also noted that B&V Ann Arbor completed a short circuit study for the plant in the 1990's. B&V to review this study. [Action item #15]
- 31. The meeting concluded at approximately 3 pm.

ACTION ITEMS

#	Description	Responsible	Due Date
1	Determine location for Mill Creek Task 6 Technology	E.ON	10/15/10
	Selection meeting during 2 nd wk of November		
2	Determine dates for Ghent kick-off meeting	E.ON	9/23/10
3	Provide DVD copy of Phase Report	B&V	9/24/10
4	Use B&V file system to set up E.ON document storage	E.ON	TBD
5	Provide engineering cost estimate at end of each month and	B&V	End of
	copy Mike Rooney on monthly reports		Month
6	Create IBackup FTP site for large file transfer	B&V	9/24/10
7	Determine personnel assignments for document review	E.ON	TBD
8	Determine if a Monday, 2 pm EST project conference call	B&V	9/23/10
	time will work for B&V project team		
9	Update PIM with Eileen's Ghent contact information	B&V	9/24/10
10	Prepare data inventory and information request	B&V	9/24/10
11	Evaluate pros and cons of NID system for November	B&V	Nov 2010
	technology validation presentation		
12	Schedule vendors for evaluation of existing scrubbers	E.ON	TBD
13	Provide structural steel study assessments	E.ON	9/24/10
14	Provide minimum access dimension box	E.ON	9/24/10
15	Review B&V electrical study conducted in the 1990s	B&V	9/24/10
16	Evaluate the possibility of accelerating the installation of	E.ON and B&V	TBD
	SCRs on Mill Creek Units 1 and 2		

ATTACHMENTS

- Agenda
- Attendance roster
- B&V email of September 17, 2010 addressing the acceleration of the SCR installation schedule for Mill Creek Units 1 and 2.
- August 5th and 6th Mill Creek AQC Workshop Summary Presentation.
- Pictures of the September 16, 2010 white board sketches from the de-brief meeting.

cc: All Attendees File

AGENDA

Phase II Air Quality Control Study – Kickoff Meeting and Site Visit E.ON - Mill Creek Station September 14 - 16, 2010 Location: E.ON Broadway Office Complex and Mill Creek

Day 1, September 14th, Arrive 1 pm (Broadway Office Complex)

- I. Introductions
- II. Review Project Scope
- III. Review Project Schedule
- IV. Review Project Deliverables
- V. Project Administration
 - a. Communication
 - b. File System
 - c. Monthly Reports
 - d. Weekly Conference Calls/Action Item List
 - e. Invoicing
- VI. Project Documentation
- VII. Information Request

Day 2, September 15th, Arrive 8 am (Mill Creek)

- I. Introductions
- II. Environmental Drivers Presentation (E.ON Gary R.)
- III. Aug 5-6th AQC Workshop Results Presentation (B&V Rick L and Anand M.)
- IV. Lunch (on site)
- V. Continue Escorted Site Walk Down and Data Collection

Day 3, September 16th, Arrive 8 am (Mill Creek)

- I. Continue Escorted Site Walk Down and Data Collection
- II. Lunch (off site)
- III. Site Debriefing Meeting
- IV. Depart (no later than 4 pm)

Day 1, September 14th, Arrive 1 pm (Mill Creek)

- I. Arrive on Site and Introductions
- II. Begin Initial Escorted Site Walk Down

Pow ADC Mill Creek 1pm -4:30p. 9/14/10 Admin drick-off Meeting Hyle lucas 913-458-9062_ Myle Lucas 913-958-9062 /4cas Kjebv.com M.R. WEHRLY 913-458-7131 Wehrly Mr. Can Mike Mooney 502-627-3671 Mike. Mooney Con-US. Com Eleen Sauders 502-627-2431 eileen saunders @ eon-US. Con MIKEKING 313618-8657 KINGMLGBV.COM 77m Hillman 913-458-7928 Willmantmebucan.

ON ACC Mill Creek Plant' Kickurr 9/15/10 9am -11:30 Kyle Lucas BEV 913-458-9062 Asst PM/EN MULS Kuaskjew.com Rick LAUSMAN Bil 913 438 7528 AQC Eng LAUSMAN RL& BU.COM Mike. Mooney & EON-VS- 184 507-1027-3671 Mike Mooney Budget Analyst EON WILLing Machkkz @ Gop-UK Con BILL MOEHRKY 302-627-6269 PRIFECT COMPD. Tim Hillmon BHV 913-458-7928 BTV PM hillmante @ bu.com MONTY HINTZ BEV 913-458-2464 hintzmeeby.com BEV CIVIL/STRUCT M.R. WEHRLY BEV 913-458-7131 webstywselv. Can B&V ENG. Mgr. Keyin Sies EDN-US 502-817-3545 Production Leader Michnel Stevens EON-US 502-933-6518 Production SUPV / Comp. Jun Nichols For 45 502-932-6643 Pear Super. Mike BulkNER LGSE 502-933-6515 Production MANAger Mike Kinkand LC:E 507-973-6565 General MANAger KENNY CRAIGMYLE Eile en Sauders EON PROJECT COORDINATOR 502-20627-6366 EON 502 -627-2431 MGR Major Copital Project Gary Revlett FON 502 - 627 - 4621 MGK Environmental Attor JOE DIDELOT EON 502-933-6559 MGR, MAINT. MC Scott STRAICUT 1 . " 627-2701 Director-PE 1/ex Betz LGRE 502-933-6602 Mech. Eng., Mill Cak Anand Mahabaleshwankar B&V 913 4587736 AQC Section Lead

Hillman, Timothy M.

From:	Hillman, Timothy M.
Sent:	Friday, September 17, 2010 12:01 PM
To:	'Saunders, Eileen'
Cc:	Lausman, Rick L.; Lucas, Kyle J.; Mahabaleshwarkar, Anand; Wehrly, M. R.; Hintz, Monty E.
Subject:	168908.14.1000 100917 Mill Creek - Acceleration of MC 1 and 2 SCR Installation

Eileen,

Anand and the rest of the team combined notes in this email to present both a high level and somewhat detailed summary of the issues surrounding Scott's inquiry about accelerating the installation schedule of SCRs at Mill Creek Units 1 and 2. Hopefully this will assist you in the pending management decision process.

Thanks for all you planning and organization this week. I thought the meetings and site walk downs were very helpful and meaningful.

Tim.

<u>Summary</u>

The most direct path of accelerating the installation of SCRs on Units 1 and 2 would be to construct the new SCRs with the existing ESPs in place. Unfortunately, this is hampered by the close proximity of the existing dry ESPs to the boilers. As a result, there is no room to route ductwork to and from the new SCRs. Therefore, any acceleration of Unit 1 and 2's new SCR schedule would likely require the original Phase 1 approach of building a new ESP and/or PJFF/NID *first*, in order that the existing ESP could be demolished to make room for the new SCR and ductwork.

Details and Basis

Available SCR Options for MC 1 & 2:

Option 1. High-dust SCR located above the existing dry ESP

Option 2. High-dust SCR located at new location with new air heater placed directly under the new SCR reactor

Option 3. Tail-end, low-dust SCR located on new ground downstream of existing ESP, with flue gas reheat

Challenges Presented by the Economizer Outlet and the Close Proximity of the Existing Dry ESP:

- For SCR Options 1 and 2, the economizer outlet duct would need to be routed eastwards out of the boiler building through the east boiler building wall to flow the flue gas to the SCR reactor inlet, located either per Option 1 or 2. The arrangement of the existing dry ESP, located to the east and at approximately same elevation as the economizer outlet duct, along with its close proximity to the boiler building wall, are all preventing the routing of new SCR inlet duct towards the east direction. Similarly, due to presence of boiler support steel inside the boiler building, it is nearly impossible to route the ductwork out to either the north or south side.
- Also, for Option 1, the new SCR outlet duct needs to be connected back to the existing air heater, which is located directly underneath the economizer. This creates additional congestion in the same area and presents ductwork support challenges with the current boiler steel. On the other hand, for Option 2, it is possible to install a new air heater underneath the new SCR reactor at another location and connect the flue gas stream to the new dry ESP and/or PJFF/NID. However, the routing of the SCR inlet ductwork out of the boiler building for Option 2 still faces the same challenges as Option 1.
- The tail-end, low-dust SCR (Option 3) will increase the capital and O&M cost due to the need for flue gas reheating
 and another air heater to maintain the SCR operating temperature. Therefore, Option 3 is not considered feasible in
 this preliminary review.

Solutions to above challenges:

• For SCR Options 1 and 2, routing of the new SCR ductwork makes the demolition of the existing dry ESPs inevitable.

Therefore, in order to create room for a new SCR, a new dry ESP and/or PJFF/NID system will need to be installed first, while the units are online. Once the new dry ESP and/or PJFF/NID system is installed and operating, the existing dry ESP can be demolished to create room for the new SCR. The ID fan and or booster fan requirements can also be finalized based on the BOP challenges, including aux power availability.

• Option 3 is believed to be capital and O&M cost intensive, and is therefore not considered feasible in this preliminary review.

Regards,

Tim Hillman | Project Manager Power Generation - Environmental Services Black & Veatch - Building a World of Difference™ 11401 Lamar Avenue Overland Park, KS 66211 Phone: (913) 458-7928 Email: hillmantm@bv.com






Alternative FGD Technology Workshop Review



Black & Veatch

Agenda

- Drivers
- Overview workshop
- Current plant basis
- Technologies and options discussed
- Recommendations of workshop







Regulatory drivers – still uncertainty

Program Name	Regulated Pollutants	Forecasted Date for Compliance
BART	SAM (MC3 Only)	Within 6 months of final Title V
1-hour NAAQS for NO _x	NO _x	2015 -2017
1-hour NAAQS for SO ₂	SO ₂	2016
Clean Air Transport Rule	NO _x SO ₂	Beginning in 2012 Phase in 2014
New EGU MACT	Mercury Acids (HCI) Metals (PM) Metals (AS) Organics (CO) Dioxin/Furan	Estimated January, 2015; with 1-yr extension - January, 2016

Workshop attendees

E.ON US

- Scott Straight
- Phillip Imber
- Ronald Gregory
- Gary Revlett
- Mike Kirkland

Black & Veatch

Page - 4

- Tim Hillman
- Mike Ballard
- Anand Mahabaleshwarkar AQCS
- AQCS **Rick Lausman**




- Sr. Chem. Engineer
- Mgr Major Projects
 - Mgr Air Section & Environmental Affairs
- Mill Creek Plant Manager
- **Project Manager**
- Construction





Workshop purpose

- Review Phase 1 B&V evaluation
- Review current plant constraints
- Brainstorm potential for lower cost yet effective alternatives





Phase 1 B&V evaluation

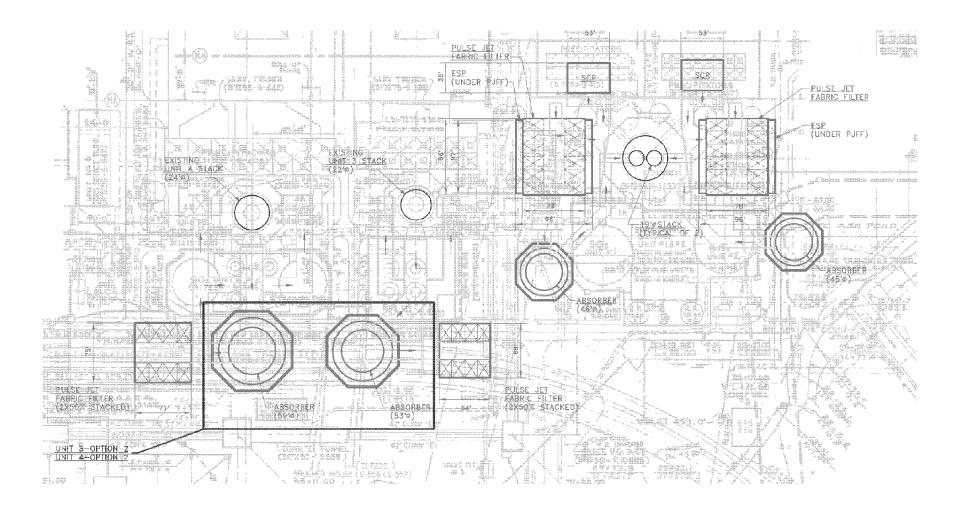
- Fleet wide review
- Screen technologies
- Conceptual design
- Limited time constraints
- New wet FGD and fabric filters for each Mill Creek unit







Mill Creek phase 1 potential layout - example





Current conditions and future targets

		Current Emissions	Current Removal	Future Removal
Unit	<u>MW</u>	lb/MBtu	<u>%</u>	<u>%</u>
1	330	0.48	92	96
2	330	0.48	92	96
3	425	0.36	86	96
4	<u>525</u>	0.12	92	98
Plant	1610	0.36		
Plant	Targets	0.25 lb/MBtu		96%

Uncontrolled SO2 Emissions 6.2 lb/MBtu



HAPS Issues


- E.ON.US emissions tests are just being finished
- Hg controls are expected for MC units
- Acid gases are likely acceptable
- Uncertainty if plant-wide averaging for Hg will be available
- Speciated metal emissions are also low at MC units



Site specific criteria

- Existing wet FGD
- Condition of FGD and structural steel
- Dewatering system and material handling in place
- Limestone grinding issues
- High sulfur fuel
- Fly ash sale requirement
- Mercury control
- Available space
-Other










September 2010

Byproduct Issues

- Mill Creek needs to be able to sell ash due to landfill limitations
- Water emission issues and future limitations may be an issue
- Wastewater stream is currently going to ash ponds





Current FGD conditions

- All scrubbers are basically in a constant rebuilding mode
- Scrubbers are good for another 20 years structurally speaking
- MC1 and MC2 had trays added in 2002 which are now wearing thin
- Top of modules need to be placed
- MC1 and MC2 all duct work has been replaced that wasn't replaced during the wet stack conversion
- Pumps conditions are acceptable with some on MC 1 and MC2 previously replaced



Current FGD conditions - continued

- MC3 and MC4 FGD had trays added in 2000
- MC4 top of modules and duct work needs to be replaced
- MC4 contact trays need replacement
- MC3 scrubber structure is good, although mixing is poor
- MC3 has underground reaction tanks and recycle pumps which cause maintenance and reliability issues.

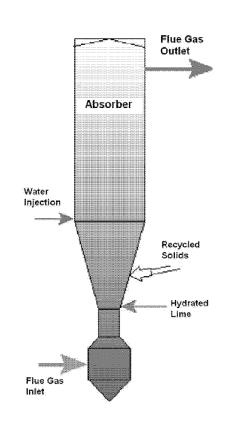
R,

BLACKS VEATCH

BUILDING A WORLD OF DIFFERENCE®

Technology review

- Semi-dry FGD
 - Provides acid gas control (SO₃)
 - Limits waste water production
 - High sulfur fuel is an issue
 - Reagent costs
 - Different technologies provide different advantages - NIDS vs CDS







Factors for upgrading or abandoning existing FGD

- Expected life of unit
- Improvement level required
- Condition of existing FGD
- Space considerations
- Cost comparison to new FGD
- Technical or physical limitations
- Orphaned components

Page - 15





BUILDING A WORLD OF DIFFERENCE®



Preliminary workshop results

- Build a new WFGD for MC4
- Upgrade MC4's existing WFGD and use it for MC3
- Upgrade MC1 and MC2's existing WFGDs
- Add fabric filters to all four units
- Add PAC for Hg control
- Add duct injection systems for SO₃ control.
- As an alternative to the fabric filter, add NID system

Workshop results



	Planned Future	
<u>Jnit No.</u>	<u>Technology</u>	<u>Schedule</u> <u>Priority</u>
1	FGD upgrade	1
2	FGD upgrade	4
3	Unit 4 FGD with modification	3
4	New FGD	2

L

R.

BLACK & VEATCH

BUILDING A WORLD OF DIFFERENCE®

Workshop results

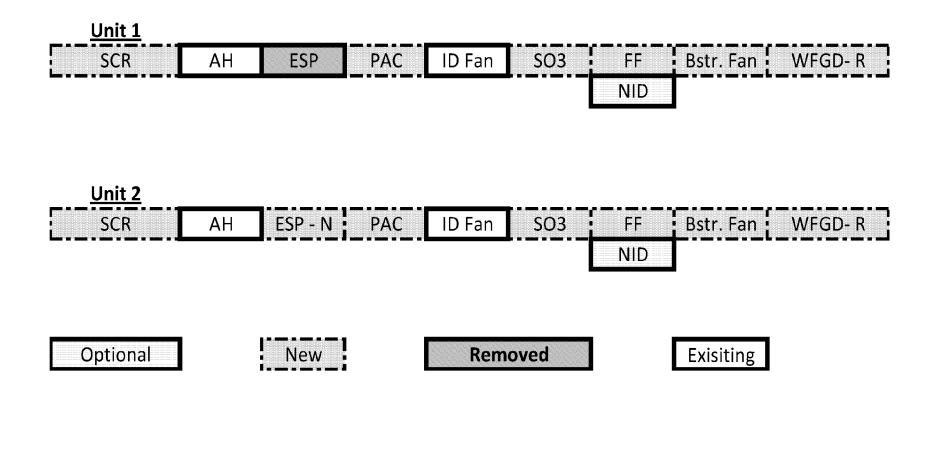
Preliminary Schedule


<u>Unit</u>	<u>FGD</u>	<u>FF</u>	<u>SCR</u>	<u>Fans</u>	<u>Chimney</u>	FF Location
1	2012	2014	2016	2014	Existing	In road
2	2013 or 4th - 2013	2013	2015	2013	Existing	To open area north
3	1st Qtr 2014	Apr 2015		2015	Existing	Road with fans in Unit 3 FGD area
4	4th - 2013	4th - 2013	Relocate NH3	2013	Likely New	South side of plant

BUILDING A WORLD OF DIFFERENCE®



Proposed equipment lineups- Unit 1 & 2

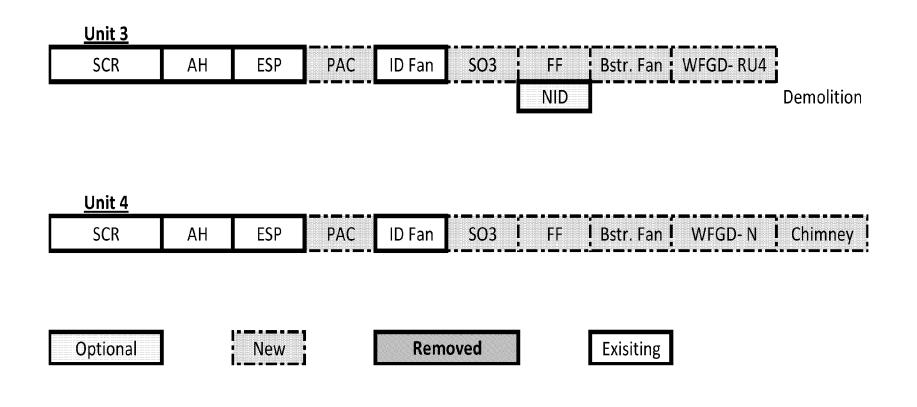





BUILDING A WORLD OF DIFFERENCE®




Proposed equipment lineups- Unit 3 & 4





LGE-KU-00001793



From: To: CC:	Hillman, Timothy M. Saunders, Eileen 168908 E.ON-AQC; Jackson, Audrey; Crabtree, Jonathan D.; Mahabaleshwarkar, Anand; Wehrly, M. R.; Lausman, Rick L.; Hintz, Monty E.; Goodlet, Roger F.; Betz, Alex; Lucas, Kyle J.; Smith, Dave;
Sent:	Mehta, Pratik D. 11/1/2010 11:01:49 AM
Subject: Attachments:	168908.28.3000 101101 - Action Item List 168908 EON ACTION ITEM LIST.xls

Eileen,

Attached is the updated action item list for our weekly Monday conference call following our Mill Creek U4 discussion.

Regards,

Tim Hillman | Project Manager Power Generation - Environmental Services Black & Veatch - Building a World of Difference™ 11401 Lamar Avenue Overland Park, KS 66211 Phone: (913) 458-7928 Emaik hillmantm@bv.com

	Α	В	С	D	E	F	G	Н	J	K	L	М
	ITEM #	SOURC	ЭE	DESCRIPTION	FILE NO.	FACILITY	RESPOR	ISIBILITY	PATE ADDEI	IG DUE DA	RR DUE D/	OMPL DAT
1		DOC/MTNG	DATE				co.	INITIAL	-			
2		DOC/MING	DATE				0.	INITIAL				
-		GENERAL				n	A					
3												
	27	Conf Call 10102	10/25/10	Prepare letter spec for Fabric Filter workshop.	41.0806	n	B&V	AM/RL	10/19/10	TBD		
4												
		MILL CREEK				Mill Creek	A					
5	23	Conf Call 10101	10/10/10	Provide draft of Mill Creek Validation Report for E.ON re	41.0002	Mill Creek		TH/MW	10/19/10	11/05/10		
6	23	Conf Call 10101	10/18/10	Provide draft of Mill Creek validation Report for E.ON re	41.0803	I MIIII Creek	B&V		10/19/10	11/05/10		
	28		10/29/10	Provide Mill Creek Validation presentation.	41.0803	Mill Creek	B&V	тн	10/29/10	11/05/10		
7			10,20,10				2		10/20/10			
	30	Email 14.1000 1	10/27/10	Provide comments on Mill Creek Validation meeting age	14.1000	Mill Creek	E.ON	ES	10/27/10	11/02/10		
8												
		GHENT				Ghent	A					
9		-										
10	25	Email 22.1000 1	10/21/10	Provide E.ON comments on Ghent Project Design Mem	22.1000	Ghent	E.ON	ES	10/21/10	10/28/10		
10		E.W. BROWN				Brown	A					
11		E.W. BROWN				BIOWII	<u>^</u>					
	29		10/29/10	Provide Brown Kickoff presentation .	14.1000	Brown	B&V	тн	10/29/10	11/05/10		
12				· · · · · · · · · · · · · · · · · · ·								
	24	Conf Call 10101	10/18/10	Prepare differences between SCR and SNCR for Brown	14.1000	Brown	B&V	AM/RL	10/19/10	11/09/10		
13												
	31	Email 14.1000 1	10/27/10	Provide comments on Brown Kickoff meeting agenda	14.1000	Brown	E.ON	ES	10/27/10	11/02/10		
14												
15	32											
15	33								-			
16	55											
<u> </u>	34											
17												
	35											
18												
	36											
19	37											└─── ┨
20	31											
	38											
21	55											
	39											
22												
	40											
23												
	41											
24												

	N	0	Р	Q	R	S
1	STATUS	NOTES				
2						
3						
4	Open	Reminder to start this action in the future after furt	her direc	tion	from E.ON	(10/25)
5						
6	In Progress					
7	In Progress					
8	Open					
9						
10	Open					
11						
12	In Progress					
13		To be included in Brown KO presentation. Also inc	lude fabr	ic fil	ter discussi	on. (10/25)
14	Open					
15						
16						
17						
18						
19						
20						
21						
22						
23						
24						

	Α	В	С	D	E	F	G	Н	J	K	L	М
25	42											
	43											
26	44											
27												
28	45											
	46											
29	47											
30	48											
31												
32	49											
33	50											
	51											
34	52											
35												
36	53											
37	54											
38	55											
39	56											
	57											
40	58											
41	59											
42												
43	60											
44	61											
45	62											
46	63											
47	64											
47	65											
40												

	N	0	Р	Q	R	S
25						
26						
27						
28						
29						
30						
31						
32						
33						
34						
35						
36						
37						
38						
39						
40						
41 42						
42						
43						
44						
46						
47						
48						

	Α	В	С	D	E	F	G	Н	J	K	L	М
49	66											
	67											
50												
51	68											
	69											
52	70											
53												
54	71											
55	72											
56	73											
57	74											
58	75											
59	76											
60	77											
61	78											
62	79											
63	80											
64	81											
65	82											
66	83											
67	84											
68	85											
69	86											
70	87											
71	88											
72	89											

	N	0	Р	Q	R	S
49						
50						
51						
52						
53						
54						
55						
56						
57						
58						
59						
60						
61						
62						
63						
64						
65						
66						
67						
68						
69						
70						
71						
72						

	Α	В	С	D	E	F	G	Н	J	K	L	М
73	90											
74	91											
	92											
75	93											
76	94											
77												
78	95											
79	96											
80	97											
	98											
81	99											
82	100											
83												
84	101											
85	102											
86	103											
87	104											
	105											
88	106											
89	107											
90												
91	108											
92	109											
93	110											
	111											
94	112											
95	113											
96												

	N	0	Р	Q	R	S
73						
74						
75						
76						
77						
78						
79						
80						
81						
82						
83						
84						
85						
86						
87						
88						
89						
90						
91						
92						
93						
94						
95						
96						

	Α	В	С	D	E	F	G	Н	J	K	L	М
97	114											
98	115											
	116											
99	117											
100	118											
101	119											
102												
103	120											
104	121											
105	122											
	123											
106	124											
107	125											
108	126											
109												
110	127											
1 11	128											
112	129											
113	130											
	131											
114	132											
115	133											
116												
117	134											
118	135]
119	136											
	137											
120												

	N	0	Р	Q	R	S
97						
98						
99						
100						
101						
102						
103						
104						
105						
106						
107						
108						
109						
110						
111						
112						
113						
114						
115						
116						
117						
118						
119						
120						

	Α	В	С	D	E	F	G	Н	J	K	L	М
121	138											
122	139											
	140											
123	141											
124	142											
125	143											
126												
127	144											
128	145											
129	146											
	147											
130	148											
131	149											
132	150											
133												
134	151											
135	152											
136	153											
137	154											
	155											
138	156											
139	157											
140	158											
141												ļ]
142	159											
143	160											7
144	161											
144			1									

	N	0	Р	Q	R	S
121						
122						
123						
124						
125						
126						
127						
128						
129						
130						
131						
132						
133						
134						
135						
136						
137						
138						
139						
140						
141						
142						
143						
144						

	Α	В	С	D	E	F	G	Н	J	K	L	М
145	162											
146	163											
	164											
147	165											
148	166											
149												
150	167											
151	168											
152	169											
153	170											
	171											
154	172											
155	173											
156	174											
157												
158	175											
159	176											
160	177											
	178											
161	179											
162	180											
163	181											
164												
165	182											
166	183											
167	184											
	185											
168												

	N	0	Р	Q	R	S
145						
146						
147						
148						
149						
149						
151						
152						
153						
154						
155						
156						
157						
158						
159						
160						
161						
162						
163						
164						
165						
166						
167						
168						

	А	В	С	D	E	F	G	Н	J	K	L	М
160	186											
169	187											
170												
	188											
171	100											
172	189											
	190											
173												
174	191											
174	192											
175												
	193											
176	194											
177	154											
	195											
178	100											
179	196											
1/0	197											
180												
181	198											
101	199											
182												
	200											
183 184 185												
185												
186												
187												
188 189												
190												
191												
192												
193 194												
194 195												
196												
197												
198 199												
200												
201												
202												

	N	0	Р	Q	R	S
	<u>.</u>					
169						
470						
170						
171						
172						
173						
174						
174						
175						
176						
177						
177						
178						
179						
180						
180						
181						
182						
100						
183 184						
185						
186						
187						
188						
189				<u> </u>		
190 191				<u> </u>		
191						
193						
194						
195						
196						
197 198						
198						
200						
201						
202						

	А	В	С	D	E	F	G	Н	J	K	L	М
7072												
7073												
7074												
7075												
7076												
7077	58											

******	N	0	Р	Q	R	S
7072						
7073						
7074						
7075						
7076						
7077						

	Α	В	С	D	E	F	G	Н	J	K	L	М	N
	ITEM #	SOURC	E	DESCRIPTION	FILE NO.	FACILITY	RESPON	SIBILITY	ATE ADDE	IG DUE DA	RR DUE D/	OMPL DAT	STATUS
1		DOC/MTNG	DATE				co.	INITIAL					
2		DOC/WITING					00.						
	9	KO & MC Site \	9/20/10	Update PIM with Eileen's Ghent contact information	14.1000		B&V	MW	09/21/10	09/24/10		09/21/10	Complete
3	8		0/20/40	Determine if a Monday, 2 pm EST project conference ca	14.1000		B&V	TH/□MW	09/21/10	09/23/10		09/21/10	Complete
4	0	NO & NO SILE Y	9/20/10	Determine il a Monday, 2 pri EST project correferice ca	14.1000		DQV		09/21/10	09/23/10		09/21/10	Complete
	3	KO & MC Site \	9/20/10	Provide DVD copy of Phase I Report	14.1000		B&V	тн	09/21/10	09/24/10		09/22/10	Complete
5	47	F 1444000	0/00/40		444000		5.01	50	00/01/10	00/04/10		00/04/40	<u> </u>
6	17	Email 14.1000	9/20/10	Provide E.ON comments on Kick Off Meeting and Mill C	14.1000		E.ON	ES	09/21/10	09/24/10		09/24/10	Complete
	2	KO & MC Site \	9/20/10	Determine dates for Ghent kick-off meeting	14.1000	Ghent	E.ON	ES	09/21/10	09/23/10		09/27/10	Complete
7				-									
8	16	KO & MC Site \	9/20/10	Evaluate the possibility of accelerating the installation of	14.1000	Mill Creek	E.ON & B	ES &⊏TH	09/21/10	TBD		09/27/10	Complete
	5	KO & MC Site \	9/20/10	Provide engineering cost estimate at end of each month	14.1000	n	B&V	тн	09/21/10	09/30/10		09/28/10	Complete
9													
10	6	KO & MC Site \	9/20/10	Create IBackup FTP site for large file transfer	14.1000		B&V	KL	09/21/10	09/24/10		09/29/10	Complete
10	10	KO & MC Site \	9/20/10	Prepare data inventory and information request	14 1000	Mill Creek	B&V	MW/□JC	09/21/10	09/24/10		09/29/10	Complete
11			0, 20, 10		1.1.000					00.2		00.20,10	Complete
	13	KO & MC Site \	9/20/10	Provide structural steel study assessments	14.1000	n	E.ON	ES	09/21/10	09/24/10	09/30/10	10/04/10	Complete
12	14		0/20/10	Provide minimum access dimension box	14.1000	n	E.ON	ES	09/21/10	09/24/10	09/30/10	10/04/10	Complete
13	14		9/20/10	Provide minimum access dimension box	14.1000	11	E.ON	L0	09/21/10	09/24/10	09/30/10	10/04/10	Complete
	7	KO & MC Site \	9/20/10	Determine personnel assignments for document review	14.1000	n	E.ON	ES	09/21/10	TBD		10/04/10	Complete
14							501/			10/00/10		10/01/10	
15	19	Re: Email 41.0'	19/30/10	B&V to provide schedule/deadlines for Mill Creek inform	41.0100	Mill Creek	B&V	тн	09/30/10	10/06/10		10/04/10	Complete
	1	KO & MC Site \	9/20/10	Determine location for Mill Creek Task 6 Technology Se	14.1000	Mill Creek	E.ON	ES	09/21/10	10/15/10		10/12/10	Complete
16													
17	20	Email 22.1000	10/5/10	Provide comments on the Mill Creek Project Design Me	22.1000	Mill Creek	E.ON	ES	10/11/10	10/12/10		10/12/10	Complete
	21	Ghent Site Visit	######	Prepare Ghent Information Request.	41.0100	Ghent	B&V	тн	10/11/10	10/15/10		10/18/10	Complete
18													
	15	KO & MC Site \	9/20/10	Review B&V electrical study conducted in the 1990s	14.1000	Mill Creek	B&V	JB	09/21/10	09/24/10	TBD	10/18/10	Complete
19	18	Email 41.0100	9/29/10		41.0100	n	E.ON	ES	09/30/10	10/06/10		10/18/10	Complete
20				Choose the coal fuel design basis for Mill Creek, Ghent,						10,00,10		.0,10,10	Complete
	4	KO & MC Site \	9/20/10	Use B&V file system to set up E.ON document storage	14.1000	n	E.ON	ES	09/21/10	TBD		10/18/10	Complete
21	10		0/20/40	Schedule vendors for evaluation of existing scrubbers	14.1000		E.ON	ES	09/21/10	TBD		10/18/10	Complete
22	12	ING & IVIC SILE V	9/20/10	Schedule vehicles for evaluation of existing scrubbers	14.1000	n		13	09/21/10			10/10/10	Complete
	11	KO & MC Site \	9/20/10	Evaluate pros and cons of NID system for November teo	14.1000	n	B&V	AM/□RL	09/21/10	Nov. 2010		10/21/10	Complete
23							-		10/15/15	10/10/17		10/00// 5	
24	22	Email 14.1000	######	Provide E.ON comments on Ghent Site Visit meeting m	14.1000	Ghent	E.ON	ES	10/15/10	10/19/10		10/22/10	Complete
4		I			I	1	1	I					

	0	Р	Q	R	S	Т	U	V	w	Х
	NOTES									
1										
2										
3	Och - data d									
4	Scheduled									
4	Set received on 9/22									
5										
-	Final issued on 9/24									
6										
	Scheduled for October 6&7									
7										
	B&V email addressed the acceleration of the SCR	install fo	r MC	2 1 & 2 (9/1	7). E.ON r	eplied no ch	nange in dire	ection at this	s time (9/27)).
8								1	1	1
	Sent 9/28.									
9										
10										
11										
<u> </u>	CD received 9/27. Units 1, 2, and 4 on CD. Unit 3	still need	led	Email reque	st sent on §	9/28				
12										
	CD received 9/27. Access Dimension not included	. Email r	eque	est sent 9/28	3.					
13										
	MC - Alex Betz and a couple others at plant. Proce	ess in pla	ce (*	10/4)						
14										
15	Mo Technolom, este diaman estimate ha haldin la			(0			1			
	MC Technology selection meeting to be held in Lo	uisville o	n 11.	9 WITH Brow	vn ko mtg (1.			
1										
16	Eileen's comments provided on 10/12. Sent to Ale					1				
17	Elleen's comments provided on 10/12. Sent to Ale	ax for fur	Iner	comments.						
<u> </u>										
18										
	B&V could not locate study. Added to Data Reque	st. Will	revie	w when E.C	N provides	study.				
19						-				
	Use future coal. (10/11) Chlorine needs to be corre	ected (10	0/18)							
20										
	Audrey is working on it (10/11). It is set up. Eileen	to reviev	v (1C	/18).						
21										
	To be scheduled week of 10/25. B&V requested to	be inclu	uded	ın debriefin	g w/ each v	endor.				
22	Mill and neuropeoint presentation in the rest accord	ام ما ما	. (4)	2/40)		1				
23	Will send powerpoint presentation in the next coup	ne or day	ร (10	J/18).						
<u><u> </u></u>	Eileen has no comments (10/18). Waiting for com	ments fr	om F	ON memb	ers					
24					0.0.					
						1		1	1	1

	Α	В	С	D	E	F	G	Н	J	К	L	М	Ν
25	26		######	Provide sketches of Unit 4 AQC equipment in the thicke	41.0402	Mill Creek	B&V	мн	10/25/10	10/27/10	10/27/10		Complete
26													
27													
28													
29													
30													
31													
32													
33													
34													
35													
36													
37													
38													
39													
40													
41													
42													
43													
44													
45													
46													
47													
48													

	0	Р	Q	R	S	Т	U	V	W	Х
25										
26										
27										
28										
29										
30										
31										
32										
33										
34										
35										
36										
37										
38										
39										
40										
41										
42										
43										
44										
45										
46										
47										
48										

	Α	В	С	D	Е	F	G	Н	J	K	L	М	N
7096													
7097													
7098													
7099													
7100													
7101	58												

	0	Р	Q	R	S	Т	U	V	W	Х
7096										
7097										
7098										
7099										
7100										
7101										

	A	В	С	D	E	
1	E.ON	E.ON U.S.	SERVICES	INC. COM	PANY	
2	AB	Alex Betz -				
3	DS	Dave Smith	n - Ghent			
4	ES	Eileen Sau	nders			
5	GB	Greg Black				
6	GR	Gary Revle	tt			
7						
8						
9						
10						
11						
12						
13						
14						
15						
16						
17	<u>BV</u>		atch (B&V)			
18	ТΗ	Tim Hillma	n			
19		Kyle Lucas				
20	AM	Anand Mał	abaleshwai	ker		
21	MK	Mike King				
22	RL	Rick Lausman				
23	MW	M.R. Wehrly				
24	МН	Monty Hintz				
25	JB	Jim Bayless				
26	JC	Jonathan Crabtree				

From:	Saunders, Eileen
То:	Joyce, Jeff; Wright, Paul; Drake, Michael; Smith, Dave; Ayler, Danny; Bickers, Troy; Yocum, James;
	Scott, Randy
CC:	Straight, Scott; 'Hillman, Timothy M.'
Sent:	11/1/2010 2:41:30 PM
Subject:	FW: 168908.14.1000 101022 Ghent - Final Kickoff and Site Visit Meeting Minutes
Attachments:	Ghent Kickoff and Site Walkdown Meeting Minutes with Attachments - Final 102210.pdf

All,

Here are the final minutes from the discussion at Ghent.

Thanks,

Eileen

From: Hillman, Timothy M. [mailto:HillmanTM@bv.com]
Sent: Friday, October 22, 2010 2:43 PM
To: Saunders, Eileen
Cc: 168908 E.ON-AQC; Jackson, Audrey; Wehrly, M. R.; Lucas, Kyle J.; Mahabaleshwarkar, Anand; Lausman, Rick L.; Hintz, Monty E.; Goodlet, Roger F.; Crabtree, Jonathan D.; Smith, Dave; Mehta, Pratik D.; Bayless, James W. III (Jim); Keltner, Erik J.; King, Michael L. (Mike)
Subject: 168908.14.1000 101022 Ghent - Final Kickoff and Site Visit Meeting Minutes

Eileen,

Please find attached the final Ghent Kickoff meeting minutes. This final version incorporates E.ON's comment below, and picks up a few additional comments/clarifications from B&V team members.

Best regards,

Tim Hillman | Project Manager Power Generation - Environmental Services Black & Veatch - Building a World of Difference™ 11401 Lamar Avenue Overland Park, KS 66211 Phone: (913) 458-7928 Email: hillmantm@bv.com

From: Saunders, Eileen [mailto:Eileen.Saunders@eon-us.com]
Sent: Friday, October 22, 2010 6:36 AM
To: Hillman, Timothy M.
Cc: 168908 E.ON-AQC; Jackson, Audrey; Wehrly, M. R.; Lucas, Kyle J.; Mahabaleshwarkar, Anand; Lausman, Rick L.; Hintz, Monty E.; Goodlet, Roger F.; Crabtree, Jonathan D.
Subject: RE: 168908.14.1000 101012 Ghent - Draft Kickoff and Site Visit Meeting Minutes

Tim,

The notes look fine with one exception: "James Yocun" should read "James Yocum".

Thanks,

Eileen

Sent: Tuesday, October 12, 2010 1:53 PM
To: Saunders, Eileen
Cc: 168908 E.ON-AQC; Jackson, Audrey; Wehrly, M. R.; Lucas, Kyle J.; Mahabaleshwarkar, Anand; Lausman, Rick L.; Hintz, Monty E.; Goodlet, Roger F.; Crabtree, Jonathan D.
Subject: 168908.14.1000 101012 Ghent - Draft Kickoff and Site Visit Meeting Minutes

Eileen,

Please find attached draft meeting minutes from the Ghent kickoff. Please provide E.ON's comments by next Tuesday, 10/19. Thanks,

Tim Hillman | Project Manager Power Generation - Environmental Services Black & Veatch - Building a World of Difference™ 11401 Lamar Avenue Overland Park, KS 66211 Phone: (913) 458-7928 Email: hillmantm@bv.com

The information contained in this transmission is intended only for the person or entity to which it is directly addressed or copied. It may contain material of confidential and/or private nature. Any review, retransmission, dissemination or other use of, or taking of any action in reliance upon, this information by persons or entities other than the intended recipient is not allowed. If you received this message and the information contained therein by error, please contact the sender and delete the material from your/any storage medium.

BLACK & VEATCH CORPORATION CONFERENCE MEMORANDUM

E.ON US Phase II: Air Quality Control Study Ghent Kick-off and Site Visit B&V Project 168908 B&V File 14.1000 October 22, 2010

A kick-off and site walk down meeting was held October 6-7th at the Ghent Generating Station for the Phase II: Air Quality Control Study Project.

Recorded by: Tim Hillman

Attending:

Ghent Kick-off Meeting, October 6th

Eileen Saunders Mike Mooney Gary Revlett James Yocum Randy Scott Greg Jones Jeff Joyce Danny Ayler Troy Bickers Paul Wright Mike Drake Dave Smith Tim Hillman M.R. Wehrly Anand Mahabaleshwarkar Kyle Lucas Rick Lausman Monty Hintz	E.ON E.ON E.ON KU LG&E - KU LG&E - KU KU KU KU KU KU KU B&V B&V B&V B&V B&V B&V B&V B&V B&V B&V
Roger Goodlet	B&V

The purpose of this meeting was to 1) present the project scope and Phase I study results to the Ghent facility personnel, and 2) provide for a site visit and walk down of the Ghent facility. The above attendance list reflects those attending the initial kick-off meeting at Ghent. (Agenda and Attendance Roster attached herein for reference).

MEETING DISCUSSION

Day 1, October 6, 2010

The kick-off meeting began at 9 am at Ghent.

- Eileen began the meeting with introductions and a brief summary of the project scope.
 E.ON requested B&V to prepare a data request with priority dates similar to that developed for Mill Creek. (Action Item #1)
- 2. E.ON (Gary Revlett) provided a review of all the regulations and environmental controls that are driving the capital projects. (Presentation attached herein for reference).
 - NAAQS
 - Clean Air Transport Rule CATR

Page 2

E.ON US Ghent Kick-off and Site Visit B&V Project 168908 October 22, 2010

- Electric Generating Unit Maximum Achievable Control Technology EGU MACT
- The change from annual average to a one (1) hour limit for NAAQS causes the biggest issues; even the diesel fired units may have issues on the site. The impact of one hour limits will be based on monitoring of stack emissions coupled with modeling done for the plume dispersion.
- SO₂ should not be a problem for the Ghent units since the existing FGDs basically achieve +98% removal on the units and the modeling shows that they require 96% removal on a plant average.
- 5. Compliance dates are very short and the industry has commented that insufficient implementation time is included for CATR Phase 1 in 2012 and Phase 2 in 2014.
- 6. CATR is the driving force for Ghent for both SO₂ and NO_x.
- 7. Hg is an issue at Ghent. However, E.ON hopes that with the addition of an SCR on Unit 2, acceptable Hg control may be achieved without additional modifications.
- E.ON provided an updated table that can be used as the initial Ghent design basis titled: Estimated Limits & Compliance Dates for Future New Air Requirements Ghent Station". (Attached herein for reference).
- 9. E.ON believes Ghent will likely meet the new NAAQS standards because of the existing scrubbers and SCRs.
- 10. CATR NOx and SO2 limits are aggressive because allowance modeling for the plant assumed a new SCR on Unit 2. Ghent SO2 allowances for SO2 in 2014 are higher for some reason than the 2012 allowances. This maybe an error in the CATR model.
- B&V provided a presentation of the Ghent Phase I results and an overview of a PJFF. (Power Point Presentation attached herein for reference). The following general characteristics of a pulse jet fabric filter (PJFF) were discussed.
 - Pressure drop can be 6-8 inches through the PJFF. The increased system
 pressure drop will require increased ID fan capacity. Upgrade of the existing ID
 fans, the addition of booster fans, or new replacement ID fans will be required.
 E.ON emphasized that, if possible, the fans should be located downstream of the
 PJFF to minimize erosion and damage by dust loading.
 - PJFF bags are normally made of polyphenylene sulfide (PPS) materials, but materials such as fiberglass with a Teflon membrane have been used in specific applications. Temperature constraints on PPS bags are in the range of 380-400 °F continuous operation. Bags woven of fiberglass material can safely be subjected to 500 °F over the short term. The temperature limits require PJFFs to be installed downstream of the air heater.
 - PJFFs are compartmentalized with isolation between compartments to allow online maintenance of bags and compartment equipment.
 - The differences between PJFFs and reverse gas fabric filters were described and discussed.
 - Bag life for a PJFF is typically 3 years by guarantee. The PJFF is harder on the bags during cleaning than a reverse gas fabric filter due to the high, short-duration air pulse used.

Page 3

E.ON US Ghent Kick-off and Site Visit B&V Project 168908 October 22, 2010

- Dimensions of PJFF vary by manufacturer and are based on gas flow. A "typical" PJFF for a Ghent-sized unit would have an approximately 90 foot x140 foot footprint.
- An advantage of PJFF installation is that its performance is generally independent of the ash type and is based primarily on flue gas volume. A PJFF could allow burning of PRB coal in the future. This flexibility will be considered in the study.
- One question to be considered is whether Ghent needs to keep the hot-side ESPs, either for ash scavenging or because the existing SCRs are the low-dust type.
 B&V noted that a change in catalyst could convert the SCRs to operate in high-dust conditions if the possibility of lower catalyst life is acceptable.
- The area and facilities for dry ash conversion and ash handling need to be considered with this study. E.ON commented that B&V had previously completed an ash handling study and that the AQC study must be coordinated with the plans developed in the ash handling study.
- 12. B&V provided an overview of the Phase I study results. Two additional points were also noted and discussed.
 - B&V may consider designing the Unit 2 SCR as high-dust units from the onset, allowing deletion of the existing ESPs at Unit 2 if warranted by congestion and construction difficulties.
 - B&V asked if E.ON needs to sell fly ash. Saleable fly ash would require "scalping" of the fly ash upstream of PAC injection and require the retention and use of the existing ESPs. E.ON would like to sell fly ash on an opportunistic basis, but is not necessarily tied to the existing ESPs.
- 13. EON made the following general comments.
 - E.ON wants any new axial fans to be downstream of the PJFFs.
 - E.ON asked B&V to investigate a refined layout for Unit 3 PJFF that would reduce the ductwork runs indicated in the Phase I study.
 - The courtyard area between Units 2 and 3 can be used for siting new equipment. The various maintenance shops on the south side of the courtyard could be relocated. There is no "sacred ground" onsite that must be avoided in locating new facilities. However, retention or re-establishment of the ground level breezeway and the overhead skyway between Units 2 and 3 is desirable.
- 14. A plant walk down of Units 1-4 was conducted until approximately 3 pm.
- 15. After the walk down, B&V personnel convened in the Ghent conference room to review preliminary arrangement sketches and begin preparations for the debriefing meeting.
- 16. Day 1 activities adjourned at approximately 6 pm.

Day 2, October 7, 2010

The second day of meetings began at 8 am at Ghent.

- 17. B&V began Day 2 by preparing some initial sketch arrangements for Units 1-4 in preparation for a site de-briefing scheduled later in the afternoon.
- 18. At approximately 10 am, B&V resumed site walk downs, splitting into two groups to ground-verify some assumptions made in the initial arrangement sketches.

Page 4

E.ON US Ghent Kick-off and Site Visit B&V Project 168908 October 22, 2010

- 19. A site debriefing meeting was convened at 1 pm. The following are the general and unit specific discussions that ensued. (Initial arrangement sketches attached herein).
 - General comments:
 - B&V believes it will likely not be feasible to reuse/upgrade the existing ID fans to avoid the addition of new booster or ID fans. Physical constraints on routing duct to and from the existing ID inlet fans is problematic. Locating the PJFFs to protect all of the existing ID fans is not practical in all cases, even for the axial fans at Units 3 and 4. The Unit 3 fans can be incorporated into the revised AQC system, but only in a location that may not be beneficial. B&V fan experts will review this, but new ID fans or booster fans are expected to be required for all units.
 - Unit 1:
 - Sorbent injection will need to be relocated in the duct work to near the inlet of the PJFF. E.ON questioned whether the PJFF vendors would be willing to offer SO3 guarantees based on sorbent injection. B&V noted that if the vendor is awarded both sorbent injection and the PJFF as a single package he will likely offer some guarantees, but the specific level will have to be negotiated.
 - Concern was expressed with the elevated PJFF for Unit 1 being located close to the Unit 2 cooling tower. B&V will investigate and provide opinions on the overall affect of the new structures on cooling tower performance and level of icing that could result.
 - If the impact to performance warrants it, it was discussed that a couple cells could be added to the east end of the tower to increase the overall tower capacity or allow impacted cells to be taken out of service.
 - Alternate arrangements at Unit 1 appear very limited at this time. E.ON asked about relocating Unit 2's cooling tower to make more room for Unit 1 PJFF. The major issue with that approach is where to relocate the cooling tower. The potential of locating the new cooling tower towards the river or to the east of Unit 1's cooling tower was discussed. Any new construction towards the river, either relocating the Unit 2 cooling tower or the plant reagent piperack, would likely trigger permit concerns with the COE. Building a new tower in the "rock pile" area (formerly the limestone storage area east of the plant) was also discussed. Routing of the underground circulating water lines potentially would be a major issue.
 - Unit 2
 - Because of the high level of congestion in the existing arrangement at Unit 2, plus the need to add a PJFF, B&V considered three alternatives for the SCR location at Unit 2. Two alternatives (Alternates 1 & 3) include split SCR's – two separate reactors, one for each ESP train, with the only difference between the alternatives being the location of the west side SCR.
 - Alternate 1 locates the west SCR in the area just west of the west ID fan and the east SCR above the tower support for the Unit 1 SCRs. The area west of the ID fans appears sufficiently open to allow construction of a tower support for the SCR. The advantage of this arrangement is the short runs of ductwork required, and the SCR reactor box location can be

Page 5

E.ON US Ghent Kick-off and Site Visit B&V Project 168908 October 22, 2010

reached by a crane set up in the area located immediately south of the abandoned Unit 2 chimney.

- Alternate 3 locates the west SCR along the west side of the Unit 2 boiler structure and the east SCR in the same location as Alternate 1. The approach suggested in the Phase 1 study of locating both split SCRs on the west side of the boiler structure would be problematic because of the difficulty of routing duct work from east side Unit 2 duct to the courtyard and back.
- Alternate 2 is similar to that used for the Unit 1 SCR, with a combined SCR located above the ESPs. However, the area beneath the SCRs in Alternate 2 is very congested, making foundation design and installation extremely difficult. Moreover, the lack of nearby open area adjacent to the SCR locations will limit crane access and greatly complicate constructability. Assuming sufficient free area is found to accommodate the necessary foundations, Alternate 1 is more favorable to construction and the most likely option.
- Low dust SCRs will be assumed for Unit 2 unless elimination of the existing ESPs is warranted for some other reason.
- E.ON has previous studies which propose locating the SCR modules in the courtyard on the west side of the Unit 2 boiler structure. E.ON offered to provide these studies to B&V. B&V will add these studies to the Ghent Information Request.
- The Unit 2 PJFF is assumed to be located north of the existing ESPs and ductwork. A short temporary bypass ductwork can be installed between the airheater outlet duct and the ductwork to the scrubber inlet. This would allow the large section of ductwork located north of the bypass to be demolished and the PJFF installed in its place while Unit 2 is on line. The completed PJFF would be tied into the system during an outage. The new booster or ID fans for Unit 2 (not shown on the arrangement sketches) would tentatively be located at the west (downstream) end of the new PJFF.
- Unit 3
 - The preliminary arrangement sketches show the PJFF location in the courtyard, requiring relocation of the maintenance shop. E.ON has some ideas where the shop could be relocated. As currently configured, new booster or ID fans could be added south of the PJFF without impacting the existing tanks south of the shop.
 - The skyway connecting Units 2 and 3 would need to be temporarily removed while the PJFF is installed. The skyway would then be modified to route around the south side of the PJFF and reconnect to Unit 3. It may also be possible to modify the skyway to provide access from the turbine buildings to the PJFF. To avoid re-routing of the significant amount of interconnecting pipe located in the ground level breezeway between units, the PJFF would be designed to span over this piping and allow the breezeway structure to remain in place, if practical.
- Unit 4

Page 6

E.ON US Ghent Kick-off and Site Visit B&V Project 168908 October 22, 2010

- The most likely location for the new PJFF is between the existing Unit 4 ESP area and the Unit 3 cooling tower as shown on the sketch. This location avoids the large 96" diameter circulating water pipelines, the water well, and most of the underground utilities in the area.
- The ID fans currently being installed at Unit 4 would be difficult to incorporate into the proposed ductwork configuration running between the existing ductwork tie in and the new PJFF and back, as shown on the arrangement sketches. A more favorable configuration may be accomplished by locating the new ID fans near the PJFF. The new fans would be sized to replace the current ID fans. New ID fans in this location would allow relatively easy connection directly to the ductwork at the FGD inlet.
- E.ON asked about wet fans to be located downstream of the scrubber, similar to those used in Europe. B&V explained some of the disadvantages, including materials of construction, maintenance and reliability.
- E.ON expressed general agreement with the arrangement as discussed for Unit 4. An alternate version of the Unit 4 arrangement sketch was developed to more closely depict the arrangement discussed.
- The debriefing meeting concluded at approximately 2:30.
- 20. Eileen identified Dave Smith as the Ghent information request point of contact. Dave's contact information is as follows: 502-627-4633 and dave.smith@eon-us.com.
- 21. B&V conducted a final walk down to ground-truth some of the comments obtained during the debriefing meeting and review the Unit 1 issues with relocating equipment to allow a more advantageous PJFF location to avoid cooling tower issues.
- 22. Plant personnel provided an electronic of an aerial view of the site.
- 23. B&V departed Ghent at approximately 4 pm.

ACTION ITEMS

#	Description	Responsible	Due Date
1	Prepare Ghent Information Request (complete 10/18/10)	ТМН	10/15/10

ATTACHMENTS

- Agenda
- Attendance roster
- E.ON Environmental Drivers Presentation and Estimated Limits & Compliance Dates for Future New Air Requirements Ghent Station
- Phase | Results and PJFF PowerPoint Presentation
- Initial arrangement sketches presented during the de-brief meeting

cc: All Attendees File

AGENDA

Phase II Air Quality Control Study – Kickoff Meeting and Site Visit E.ON - Ghent October 6 - 7, 2010 Location: Ghent Generating Station

Day 1, October 6th, B&V Arrives 8 am

- I. Introductions (Starts at 9 am)
- II. Project/Scope Description (E.ON Eileen S)
- III. Environmental Drivers Presentation (E.ON Gary R)
- IV. Phase I Study Results/PJFF Overview Presentation (B&V Rick L and Anand M)
- V. Lunch (on site)
- VI. Begin Escorted Site Walk Down and Data Collection

Day 2, October 7th, B&V Arrives 8 am

- I. Continue Escorted Site Walk Down and Data Collection
- II. Lunch (on site)
- III. Site Debriefing Meeting
- IV. Additional Walk Down Time if Required
- V. Depart (no later than 4 pm)

Equ	AOC GHENT A	WT KICKOFF	10/6/2010
9:00			
NAME	COMPOST/POSTION	TELENO.	EMAIL
	1.		
Tim Hillmon	Btv / Proj Mgr	913-458-7928	<u>^</u>
ROGER GOODULT	BIV CONSTRUCT		
M.R. WEHRLY	BEV /ENG MGR	913-458-71	31 Wehrlymr@bv.com 528 LAUSMANRL Obv.com
RICK LAUSMAN	BEV/ARCEng		
MONTY HINTZ Anand Mahabeleshu	BEV/CIVIL-STRUEFE	WCR 913-458-24	7736 mahabaleshwarkora
<u>^</u> .			
Gary Revlett	LGTE - KU	.502 627 - 40	CAN-
JAMES YOCUN	KU	502-347-4157	JAMES. YOLUN LG+KU
Randy Scott	264E-KU	347-4020	
(regiones		347-4031	Greg. Jones ""
Mike Mooney	L6E/KV	627-3671	Mike Mooney & Con-US- QUAN
Eleen Stundeus		347-4023	Erben Sceneters
Jeff Joyce		s <u>397-400/</u>	itt. joyen
DANNY APREN	<i>a</i> '	502-347.4052	DANINT AKER Q reaw-us, com
JROY BILKERS		502-347-4957	TROY. bickers 2 " a 4
aul Wright	<u>ku</u>	502-347-4003	paul. wright@ eow-us.com
Mike Drate	KU	502 347 4002	michaeldrahe @ em -us cu
Dave Swith	KV	(502)627-4633	dove. swith econ-us. com
	·····		
	······		



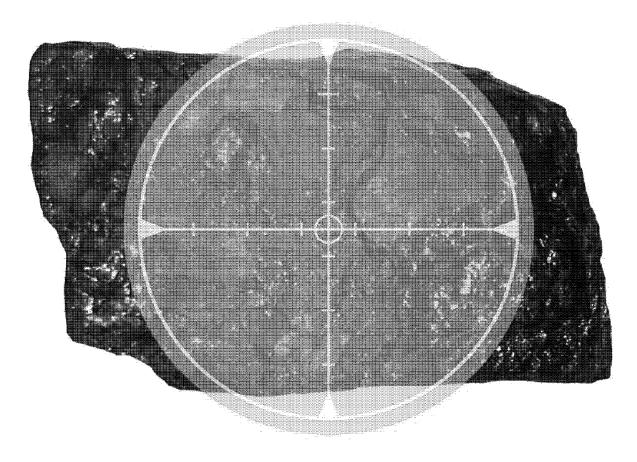
New EPA Air Regulations

Gary Revlett Air Manager, Environmental Affairs

LGE-KU-00001831

e.on U.s.

Coal (Still) in the Crosshairs



Page 2

e-011 U.S.

Upcoming Air Related EPA Regulations

- **1.** Nitrogen Dioxide National Ambient Air Quality Standard: NO_x NAAQS
- 2. Sulfur Dioxide National Ambient Air Quality Standard: SO₂ NAAQS
- 3. Clean Air Interstate Rule (CAIR) Replacement: Clean Air Transport Rule (CATR)
- 4. Clean Air Mercury Rule (CAMR) Replacement: Electric Generating Unit Maximum Achievable Control Technology (EGU MACT)


e.011 U.S.

New Nitrogen Dioxide National Ambient Air Quality Standard

- New 1-hour NO₂ ambient air standard added to the current annual standard.
- The new ambient air standard is added to protect public health from short-term exposures.
- Sources with the greatest impact are power plants and major highways.
- Maximum impact due to short-duration adverse meteorological conditions.
- This new regulation is final and compliance is required by 2016.

Potential Company Impact(s):

- All coal-fired boilers will need tall stacks (> 400 ft.).
 OR
- Any coal-fired unit without a tall stack will need a SCR



e.011 U.S.

New Sulfur Dioxide National Ambient Air Quality Standard


- New 1-hour SO₂ ambient air standard added to the current 24-hour standard.
- The new ambient air standard is added to protect public health from short-term exposures.
- Sources with the greatest impact are coal-fired power plants.
- Maximum impact due to short-duration adverse meteorological conditions.
- This new regulation is final and compliance is required by end of 2016.

Potential Company Impact(s):

 All coal-fired boilers need tall stacks (> 400 ft.) and a FGD with greater than 96% removal efficiency.

OR

• Switch to low sulfur fuels



Page 5

e.on U.S.

CAIR Replacement – Proposed Clean Air Transport Rule (CATR) for SO₂ and NO_x

- Replaces the CAIR cap-and-trade regulations which were vacated in 2008.
- The Acid Rain SO₂ cap-and-trade program will remain in place.
- 100% intrastate trading of SO₂ and NO_x allowances but limited interstate trading
- The new regulations were proposed in July, 2010 and will not be final until June, 2011.
- The proposed implementation dates of Phase 1 in 2012 and Phase 2 in 2014 are unrealistic.

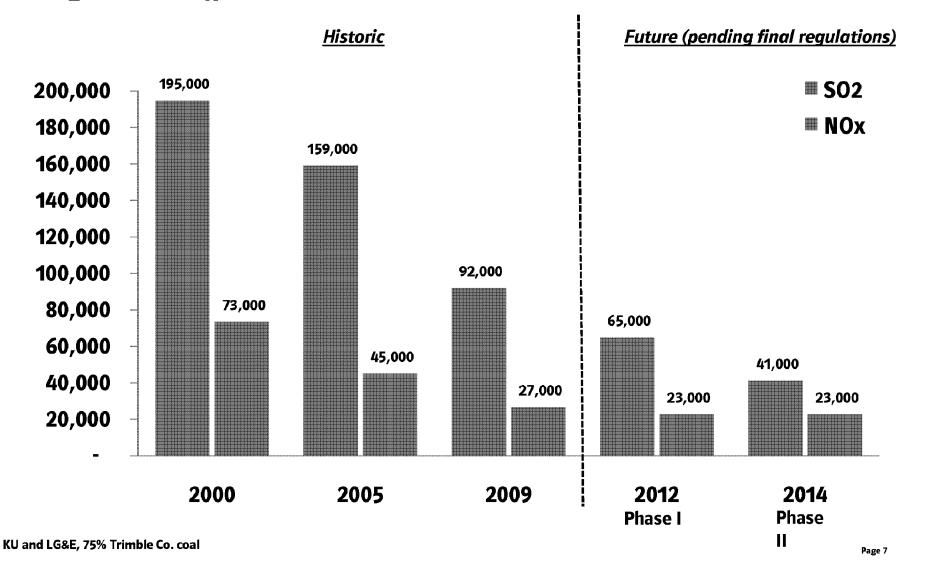
Potential Company Impact(s):

- With less than 10% interstate trading allowed, utilities in Kentucky need to self comply.
- Will require a fleet-wide 20% reduction in NO_x emissions and more than 50% reduction in SO₂ emissions by 2014.

Page 6

e.011 U.S.

SO₂ and NO_x: Historic Emissions and CATR Allocations




e.om U.S.

CAMR Replacement - Electric Utility Maximum Achievable Control Technology (MACT)

- Currently the CAMR replacement has not yet been proposed by EPA.
- EPA plans to propose in the new rules in March 2011 and finalize in November 2011.
- New emissions limits for Hazardous Air Pollutants such as mercury, hydrogen chloride and hydrogen fluoride and other toxic metals.
- No trading of emissions or allowances, each plant must meet the pollutant specific emission limit.
- Expected compliance date will be 2015 with a possible 1-year extension.

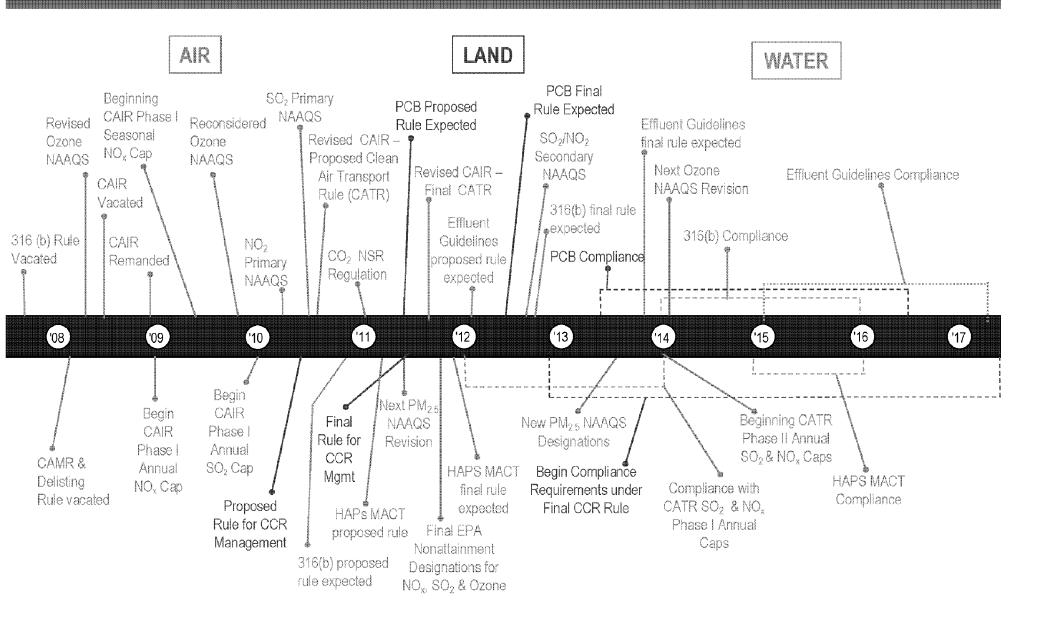
Potential Company Impact(s):

 Most coal-fired units will need to add a baghouse with carbon and lime injection.



Page 8

e.on U.S.




-- adapted from (EPA 2008) Updated August, 2010

e.om U.S.

Summary

- Coal is still, and will continue to be, in the cross-hairs of the EPA.
- We will analyze every EPA proposal to determine the full magnitude of its impact, including the financial and operational implications.
- As with any proposed environmental regulation, we will continue to follow the developments and act accordingly to achieve full compliance once it takes effect.
- It will be necessary for continued coordination between departments and across the lines of business. There will be an increased effort to educate the public and key stakeholders.




Estimated Limits & Compliance Dates For Future New Air Requirements

Ghent Station

Program	Re	gulated Pollutants		Unit/Plant	Current Reg.	Forcasted Date	
Name	Pollutant	Limit Units		Averaging	Required Date	for Compliance	
SAM NSR NOV	H ₂ SO ₄	2 - 10	ppm	Unit	To Be Determined	2012 - 2014	
New 1-hour NAAQS for SO ₂	- SOn		lbs/mmBtu	Based on air quality modeling	June, 2017	June, 2016 to June, 2017	
New 1-hour NAAQS for NO _x		0.47 for plant avg. Ibs/mmBtu Based on air quality modeling January, 2017		January, 2017	No sooner than January, 2017		
	SO ₂	0.186	lbs/mmBtu	Plant, but statewide	Beginning Phase I in 2012;	Beginning Phase I in 2013; Limits in	
CATR	NO _x	0.041	lbs/mmBtu	trading	Limits in Phase II during 2014	Phase II during 2015	
	Mercury	90% or	Removal	Plant	January, 2015, with 1-yr	January, 2016, with 1-yr extension - January, 2017 Potential delay for commitment to shutdown older coal-fired units	
	Mercury	0.012	lbs/GWH	Flain			
	Acids (HCl)	0.002	lbs/mmBtu				
New EGU MACT	Metals (PM) or	0.03	lbs/mmBtu				
	Metals (As)	0.5 x 10 ⁻⁵	lbs/mmBtu	Unit or Plant	extension - January, 2016		
	Organics (CO)	0.10	lbs/mmBtu				
	Dioxin/Furan	15 x 10 ⁻¹⁸	lbs/mmBtu				
PM _{2.5} NAAQS	PM _{2.5} or Condensable PM	To be determined based on modeling	lbs/hours	Plant	After 2017	After 2017	

Page 11



-		2009 Actual Emissions					
Plant	Unit	SO ₂ (tons)	NO _x (tons)	mmBtu (year)	SO ₂ Rate (Ibs/mmBtu)	NO _x Rate (lbs/mmBtu)	
Ghent	1	1,418.1	973.2	31,802,243	0.09	0.06	
Ghent	2	5,044.3	2,664.9	24,783,886	0.41	0.22	
Ghent	3	3,188.6	1,972.3	34,425,557	0.19	0.11	
Ghent	4	1,220.5	802.8	28,668,181	0.09	0.06	
Ghent	Total	10,872	6,413	119,679,867	0.182	0.107	

Evaluation of CATR for Ghent Station

		CA	TR Allocati	on Tons	CATR Alterative lb/mmBtu				
Plant	Unit	SO ₂ for 2012	SO ₂ for 2014	NO, in ≥2012	SO ₂ for 2012	SO_2 for 2014	NO, in ≥2012	SO ₂ 2012 Heat Input	NO _x 2012 Heat Input
Ghent	1	2,221	3,653	794	0.139	0.214	0.050	31,854,467	31,477,413
Ghent	2	2,101	1,813	976	0.180	0.108	0.058	23,378,147	33,536,165
Ghent	3	3,578	3 <i>,</i> 363	483	0.199	0.203	0.030	35,919,897	32,698,639
Ghent	4	1,214	3,359	468	0.079	0.203	0.029	30,683,824	32,663,045
Ghent	Total	9,114	12,188	2,721	0.155	0.186	0.041	121,836,336	130,375,262





Phase II AQC Study Ghent Station Kickoff



Black & Veatch

October 2010

LGE-KU-00001843

BLACK & VEATCH

Agenda

- Regulatory drivers
- PJFF overview
- Overview of phase I results



Regulatory drivers – still uncertainty

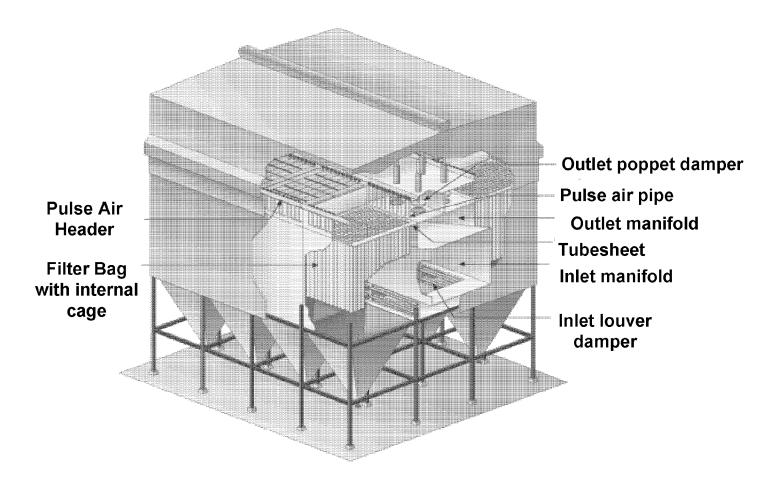
Program Name	Regulated Pollutants	Forecasted Date for Compliance
PSD/NSR	SAM Ghent Units 1- 4	E.ON currently negotiating with EPA
1-hour NAAQS for NO _x	NO _x	2015 - 2017
1-hour NAAQS for SO ₂	SO ₂	2016
Clean Air Transport Rule	NO _x SO ₂	Beginning in 2012 Phase in 2014
New EGU MACT	Mercury Acids (HCI) Metals (PM) Metals (AS) Organics (CO) Dioxin/Furan	Estimated January, 2015; with 1-yr extension - January, 2016



PJFF Overview



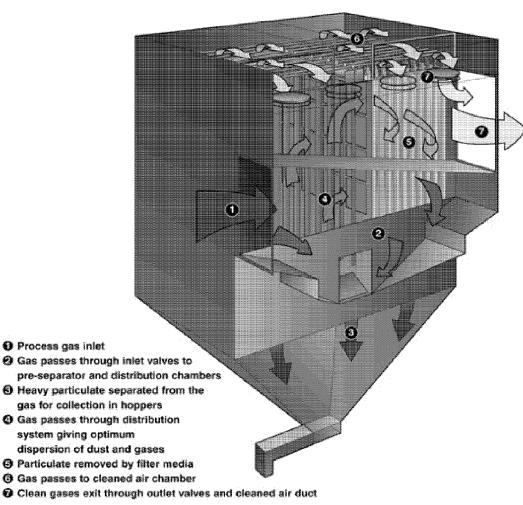
PJFF – overall layout



Courtesy: Babcock & Wilcox



PJFF – flow diagram




R,

BLACK & VEATCH

BUILDING A WORLD OF DIFFERENCE[®]

PJFF advantages vs. DESP

- Fuel flexibility
- High efficiency especially on PM_{2.5}
- Performance is less susceptible to plant operating conditions
- Works well during startups
- Better control of hazardous air pollutants such as heavy metals (Ar, Ni, Pb, etc.)
- Allows reagent injection to work better (Hg or SO₃)





PJFF disadvantages vs. DESP

- Bags damaged by high temperatures
- High pressure drop
- Periodic bag replacement





Overview of Phase I Results

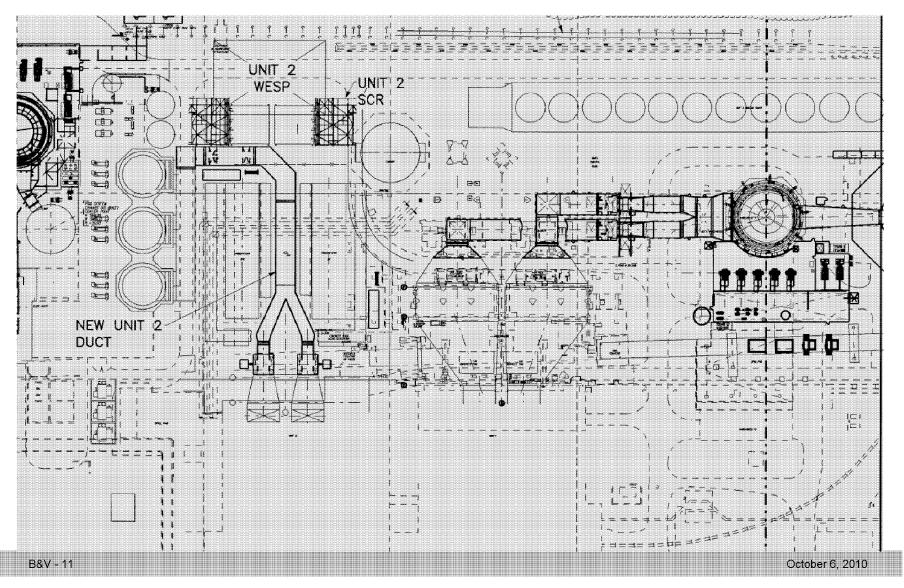


Phase I AQCS results for Ghent Station

- Ghent Unit 1
 - Pulse Jet Fabric Filter (PJFF)
 - Powdered Activated Carbon (PAC) Injection
- Ghent Unit 2
 - Selective Catalytic Reduction (SCR) System
 - Pulse Jet Fabric Filter (PJFF)
 - Lime / Trona Injection
 - Powdered Activated Carbon (PAC) Injection
- Ghent Unit 3
 - Pulse Jet Fabric Filter (PJFF)
 - Powdered Activated Carbon (PAC) Injection
- Ghent Unit 4
 - Pulse Jet Fabric Filter (PJFF)
 - Powdered Activated Carbon (PAC) Injection

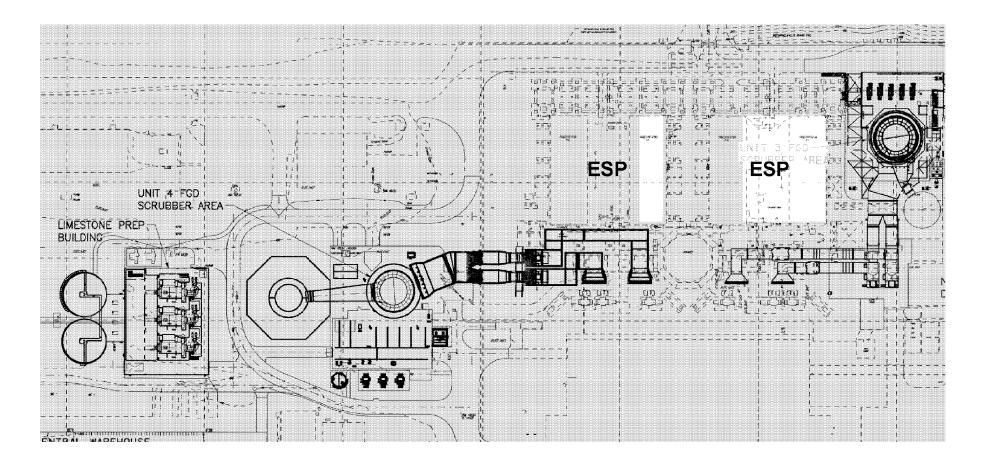


Ghent Unit 1 and Unit 2 space constraints



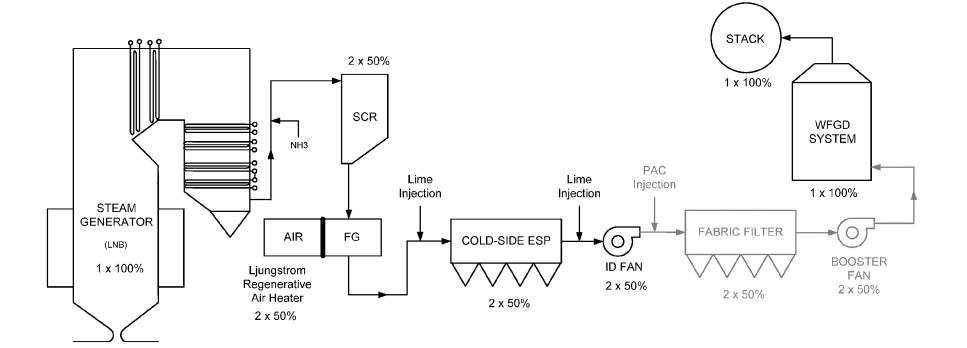


Ghent Unit 3 and Unit 4 space constraints



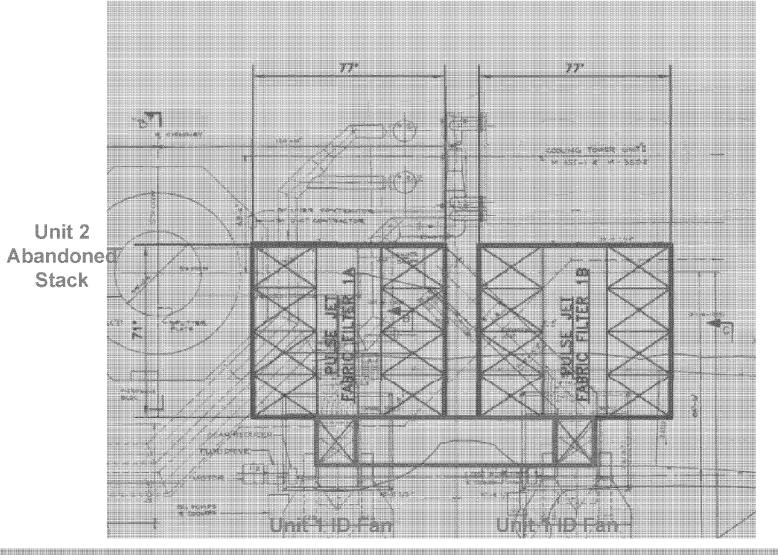








Ghent Unit 1 PJFF layout



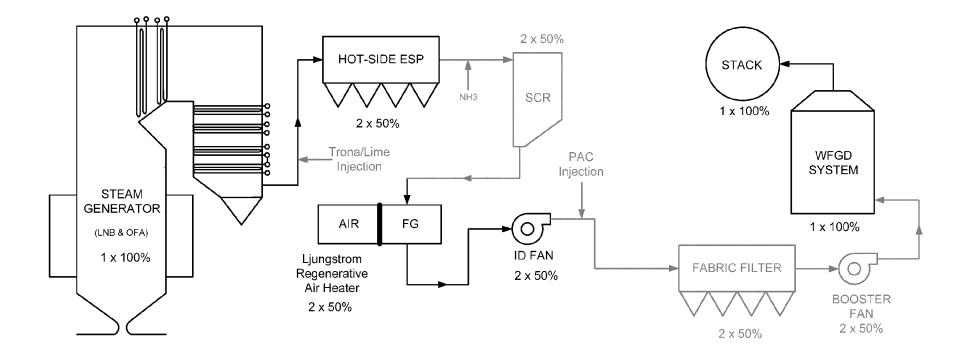


Ghent Unit 1 PJFF challenges

- Elevated PJFF
- Real estate constraints
- Demolition and relocation of pipe racks
- Difficult crane access
- Restricted cooling tower access during project execution
- Lattice boom / crawler crane booms for final assembly

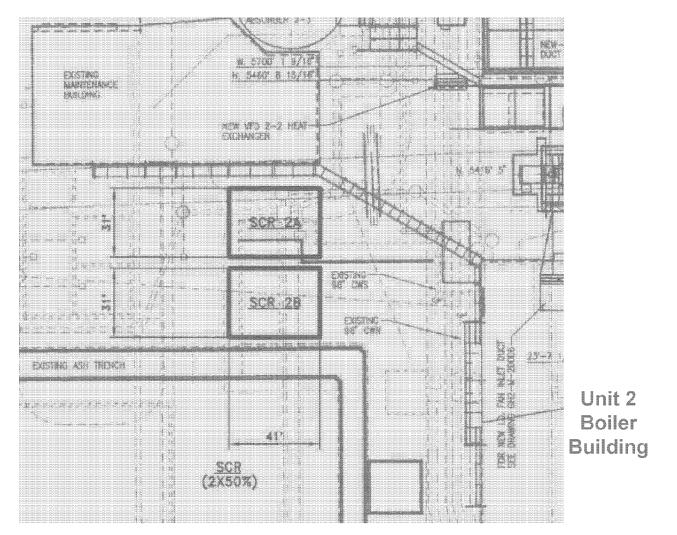


Ghent Unit 2 layout





Ghent Unit 2 SCR layout



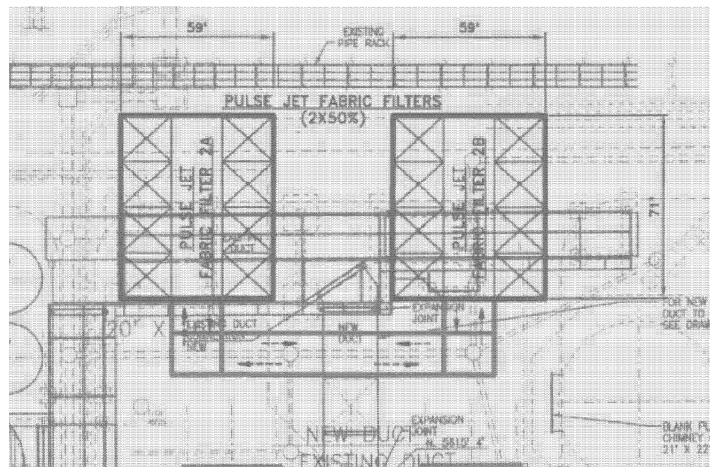


Ghent Unit 2 SCR challenges

- Equipment lifting required over areas of high personnel traffic
- Demolition of overhead walkway between Unit 2 & Unit 3 boiler building
- Demolition and relocation of overhead power lines
- Tower crane for heavy equipment and final assembly of SCR
- Demolition and relocation of pipe-racks



Ghent Unit 2 PJFF layout



Unit 2 ID Fan Outlet Ductwork

B&V - 19

Ghent Unit 2 PJFF challenges

- Elevated PJFF
- Real estate constraints
- Difficult crane access

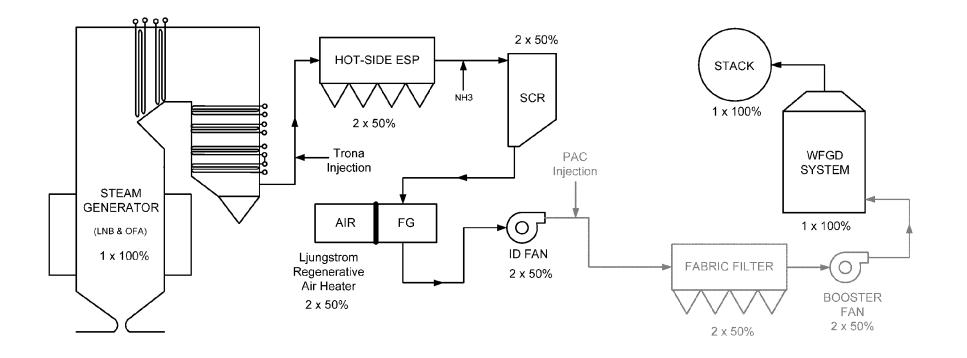
- Demolition and relocation of pipe racks
- Restricted cooling tower access during project execution
- Lattice boom / crawler crane booms for final assembly
- Bypass duct required



BUILDING A WORLD OF DIFFERENCE[®]

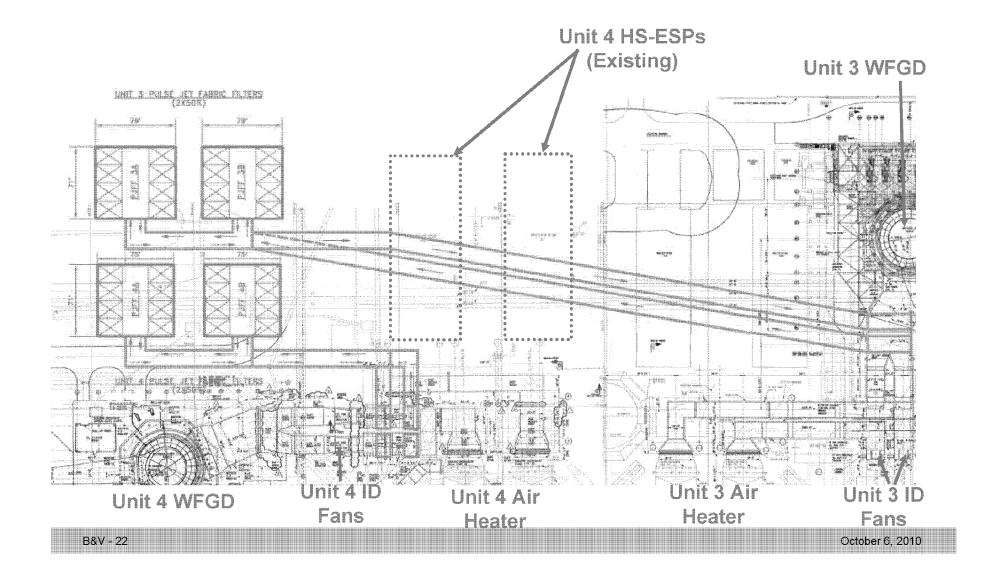


Ghent Unit 3 / Unit 4 layout





Ghent Unit 3 and Unit 4 PJFF layout





Ghent Unit 3 PJFF challenges


- Site constraints
- Long ductwork for Unit 3
- Restricted access around the footprint of Unit 3 ESP – tight space
- Difficult crane access for tie in of Unit 3 fabric filter inlet/outlet ductwork





Ghent Unit 4 PJFF challenges

- Demolish and relocate underground utilities
 - Electrical manholes
 - Water wells
 - Storm sewer boxes and piping
 - Circulating cooling water piping





Typical PJFF schedule

- 32 to 36 months
 - Engineering & procurement 16 months
 - Erect PJFF foundations 6 months
 - Erect PJFF 12 months
 - Tie-in outage 1 month
 - Start-up 1 month


BLACKS VEATCH

BUILDING A WORLD OF DIFFERENCE®

Typical SCR schedule

- 32 to 36 months
 - Engineering & procurement 16 months
 - Erect SCR foundations 4 months
 - Erect SCR support steel 4 months
 - Erect SCR & ductwork 8 months
 - Tie-in outage 1 month
 - Start-up 1 month


B&V - 26

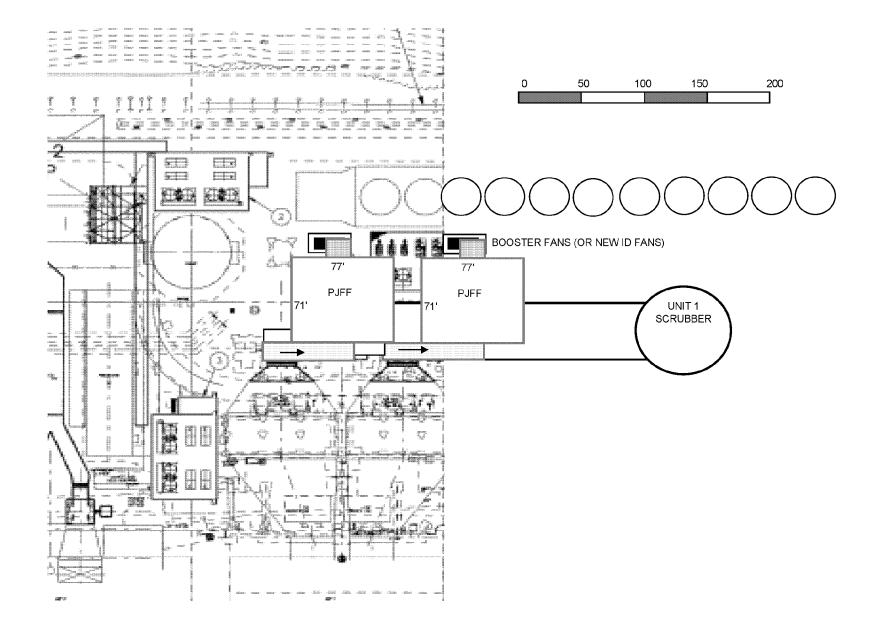






Phase I implementation schedule


- Ghent Unit 1 PJFF 36 months
- Ghent Unit 2 SCR & PJFF 44 months
- Ghent Unit 3 PJFF 32 months
- Ghent Unit 4 PJFF 32 months














From:	Hillman, Timothy M.	
То:	Saunders, Eileen	
CC:	Lucas, Kyle J.; Wehrly, M. R.; Crabtree, Jonathan D.	
Sent:	11/3/2010 10:32:28 AM	
Subject:	Draft Mill Creek Validation and Brown Kickoff Presentations for Review.	
Attachments:	Draft Brown kickoff Presentation 110310.pdf; Draft Mill Creek Validation Presentation 110310.pdf	

Eileen,

Please find attached draft presentations for the Mill Creek validation and Brown kickoff meetings. I'm circulating them to you at the same time as my team for final review.

I believe you'll find the Brown kickoff presentation very similar to the previous ones. We've included slides on PJFF and SCR vs. SNCR as requested.

In the Mill Creek validation presentation, we have included the arrangement sketches for the different options and summarized the major pros and cons of each. These slides should facilitate additional discussions where more detail can be discussed on the attributes of each arrangement. Finally, we have a placeholder in the side deck for the 3-D models of the arrangement alternatives that we are currently working on. I think the 3-D models will be invaluable during are meeting, as a picture speaks a thousand words.

If you could provide a quick review of these and let us know your thoughts by the end of the day, then we will be in a position to finalize them and prepare copies for next week.

Best regards,

Tim Hillman | Project Manager Power Generation - Environmental Services Black & Veatch - Building a World of Difference™ 11401 Lamar Avenue Overland Park, KS 66211 Phone: (913) 458-7928 Email: hillmantm@bv.com





Phase II AQC Study Brown Station Kickoff



PPL companies

Black & Veatch

November 2010

RIACK & VEATCH

Agenda

- Regulatory drivers
- PJFF overview
- SCR vs. SNCR
- Overview of phase I results



Regulatory drivers – still uncertainty

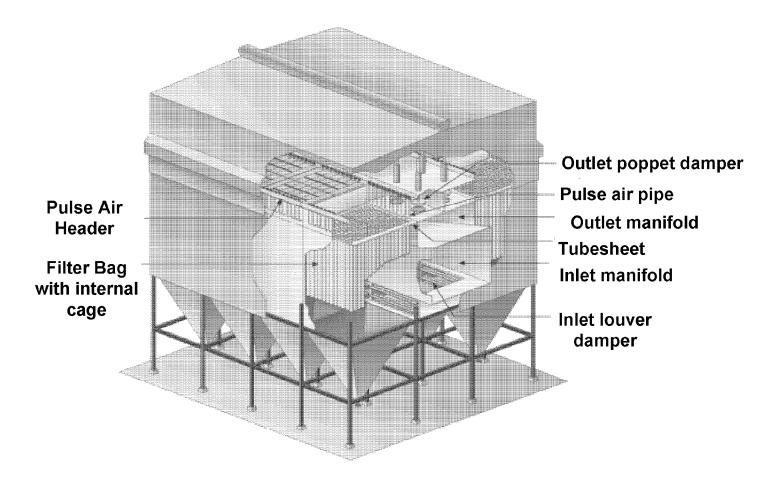
Program Name	Regulated Pollutants	Forecasted Date for Compliance
PSD/NSR	SAM Units 1-3	Draft Permit Limit for SCR Startup
1-hour NAAQS for NO _x	NO _x	January 2017
1-hour NAAQS for SO ₂	SO ₂	June 2017
Clean Air Transport Rule	NO _x SO ₂	Beginning in 2012 Phase in 2014
New EGU MACT	Mercury Acids (HCI) Metals (PM) Metals (AS) Organics (CO) Dioxin/Furan	Estimated January, 2015; with 1-yr extension - January, 2016



PJFF Overview



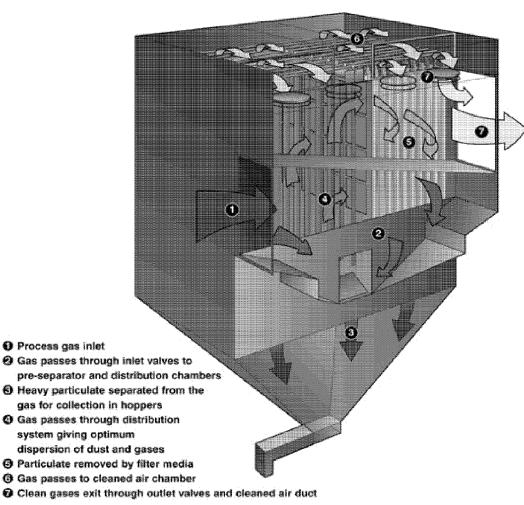
PJFF – overall layout



Courtesy: Babcock & Wilcox



PJFF – flow diagram



R,

BLACK & VEATCH


BUILDING A WORLD OF DIFFERENCE[®]

PJFF advantages vs. DESP

Fuel flexibility

B&V - 7

- High efficiency especially on PM_{2.5}
- Performance is less susceptible to plant operating conditions
- Works well during startups
- Better control of hazardous air pollutants such as heavy metals (Ar, Ni, Pb, etc.)
- Allows reagent injection to work better (Hg or SO₃)





PJFF disadvantages vs. DESP

- Bags damaged by high temperatures
- High pressure drop
- Periodic bag replacement



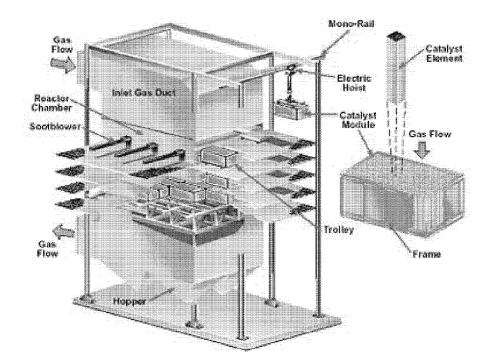
B&V - 9



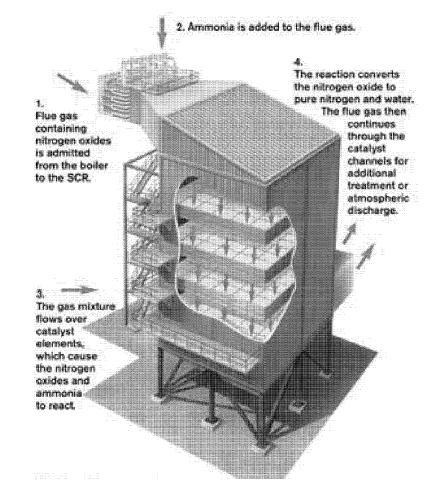
SCR vs. SNCR



SCR – overall layout

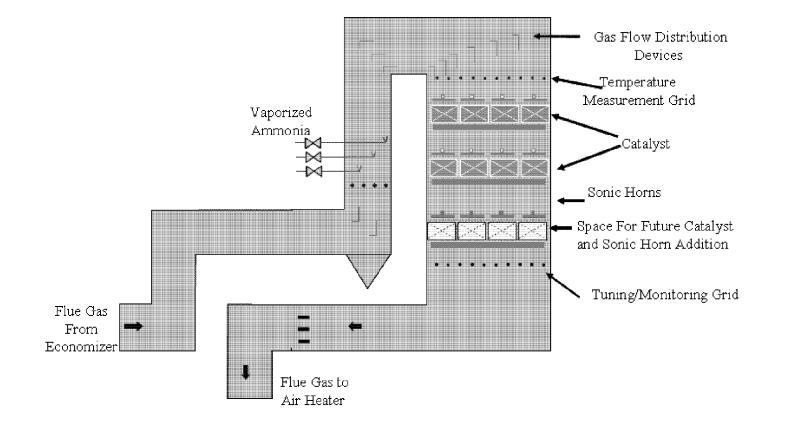


SCR – flow diagram



BLACK & VEATCH

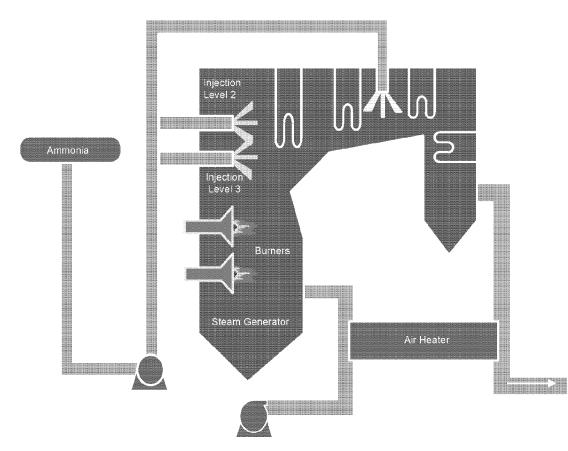
SCR – process





SNCR – overview

R. BLACK & VEATCH





SNCR disadvantages

- High ammonia slip
- Large boilers complicate reagent injection
- High reagent usage
- Not as responsive to load changes

SCR disadvantages

- SCR catalyst oxidizes SO₂ to SO₃
- Requires catalyst
- Potential of plugging, erosion and poisoning of the catalyst
- Catalyst disposal and storage liability





Overview of Phase I Results

BUILDING A WORLD OF DIFFERENCE[®]



Phase I AQCS results for Brown Station

- Brown Unit 1
 - Upgrade Low NOx Burners (LNB)
 - Over-Fire Air (OFA)
 - Pulse Jet Fabric Filter (PJFF)
 - Powdered Activated Carbon (PAC) Injection
- Brown Unit 2
 - Selective Catalytic Reduction (SCR) System
 - Pulse Jet Fabric Filter (PJFF)
 - Sorbent Injection
 - Powdered Activated Carbon (PAC) Injection
- Brown Unit 3

B&V - 17

- Pulse Jet Fabric Filter (PJFF)
- Powdered Activated Carbon (PAC) Injection

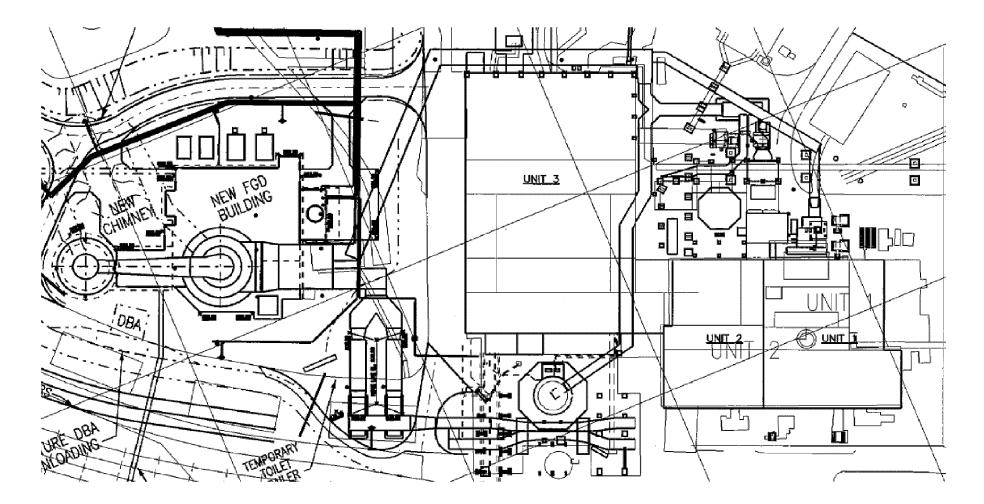


Phase I AQCS results for Brown Station (Options)

- Brown Units 1 & 2
 - Upgrade Low NOx Burners (LNB) for Unit 1
 - Over-Fire Air (OFA) for Unit 1
 - Selective Catalytic Reduction (SCR) for Unit 1
 - Selective Catalytic Reduction (SCR) for Unit 2
 - Common Units 1 and 2 Pulse Jet Fabric Filter (PJFF)
 - Sorbent Injection for Common Units 1 and 2 PJFF
 - Powdered Activated Carbon (PAC) Injection for Common Units 1 and 2 PJFF
- Brown Unit 3
 - Pulse Jet Fabric Filter (PJFF)
 - Powdered Activated Carbon (PAC) Injection



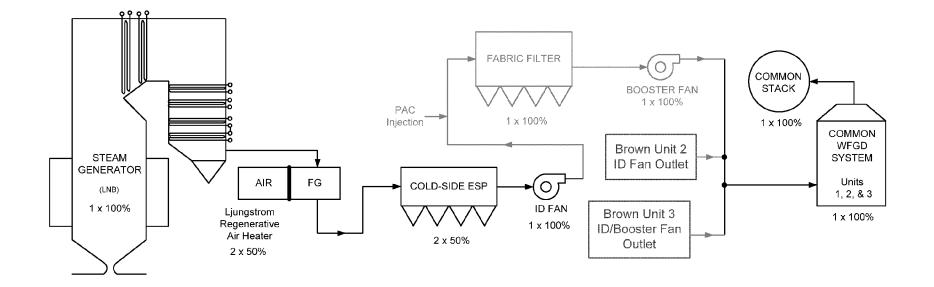
Existing Brown layout



BUILDING A WORLD OF DIFFERENCE[®]

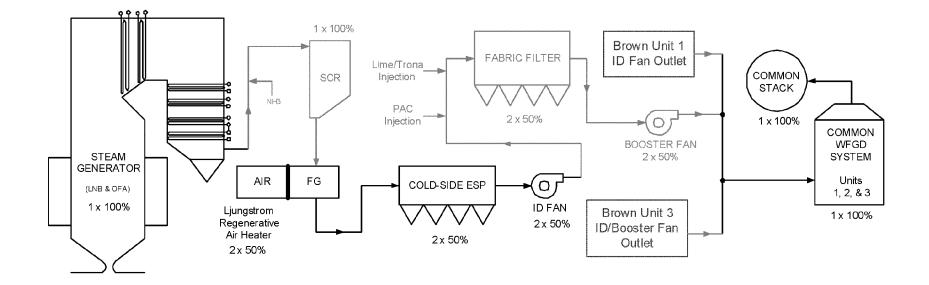


Brown Unit 1 process flow diagram



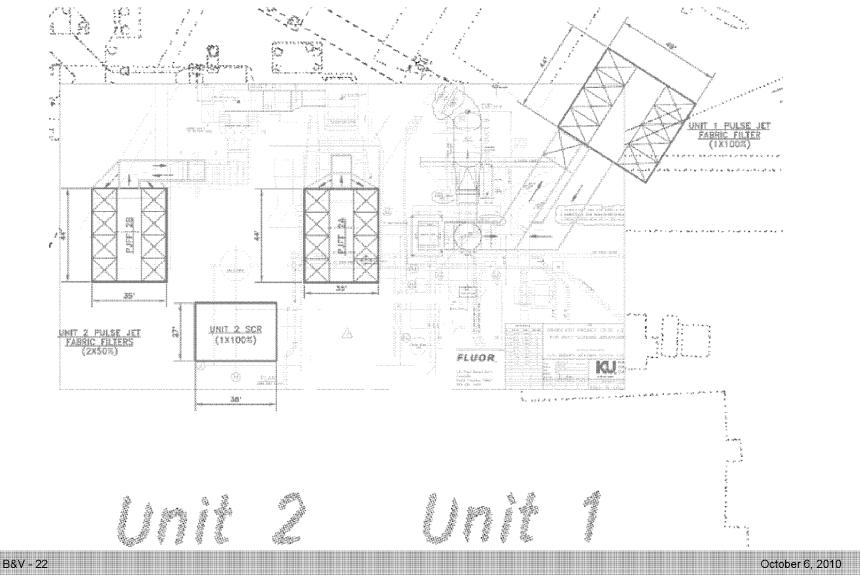


Brown Unit 2 process flow diagram






Brown Unit 1 and Unit 2 layout



Brown Unit 2 SCR challenges

- Real estate constraints
- Difficult crane access
- Demolish existing mechanical dust collector
- Demolish abandoned Unit 2 stack
- Modify boiler building structural steel bracing and girts
- Demolish and relocate field fabricated tank located in base of abandoned Unit 2 chimney shell
- Demolish and relocate Unit 2 auxiliary transformer
- Pick and slide execution method to erect SCR




BLACK B VEATCH

BUILDING A WORLD OF DIFFERENCE®

Brown Unit 2 PJFF challenges

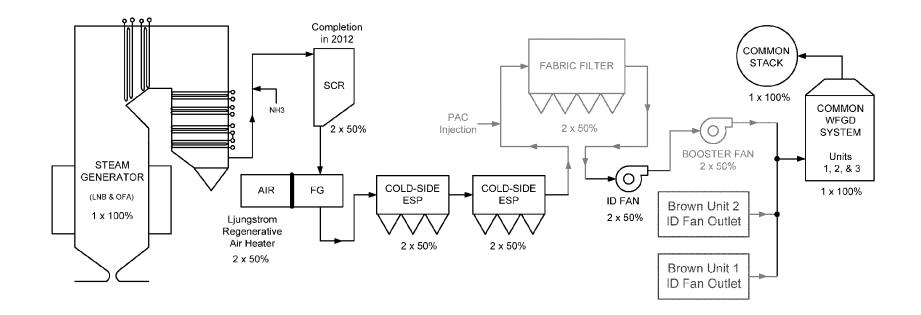
- Elevated PJFF
- Real estate constraints
- Difficult crane access



- Pick and slide execution method to erect fabric filter modules
- Extensive underground investigation required prior to installing new foundations for structural steel support frame
- Heavy foundations required on outer ends
- Difficult to stage construction equipment near ID fans



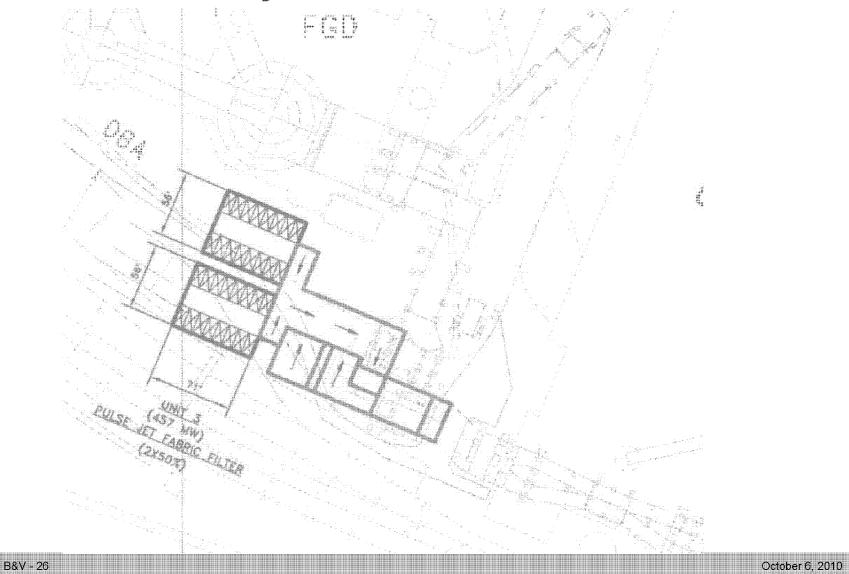
Brown Unit 3 process flow diagram



BLACK & VEATCH

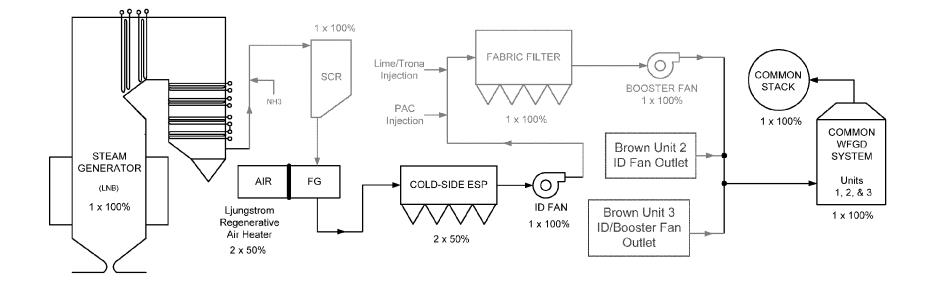
BUILDING A WORLD OF DIFFERENCE®

Brown Unit 3 layout





Brown Unit 1 process flow diagram (option)

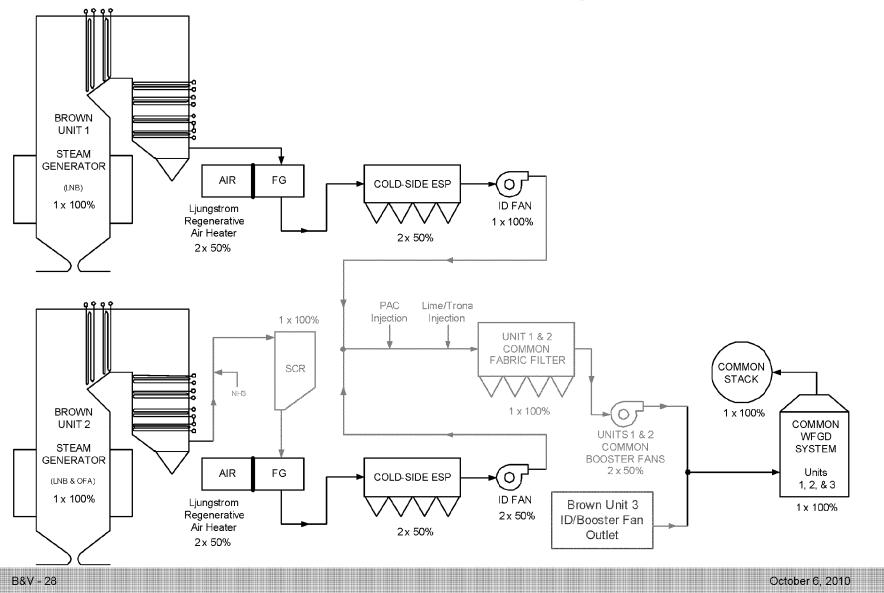


R

BLACK & VEATCH

BUILDING A WORLD OF DIFFERENCE®

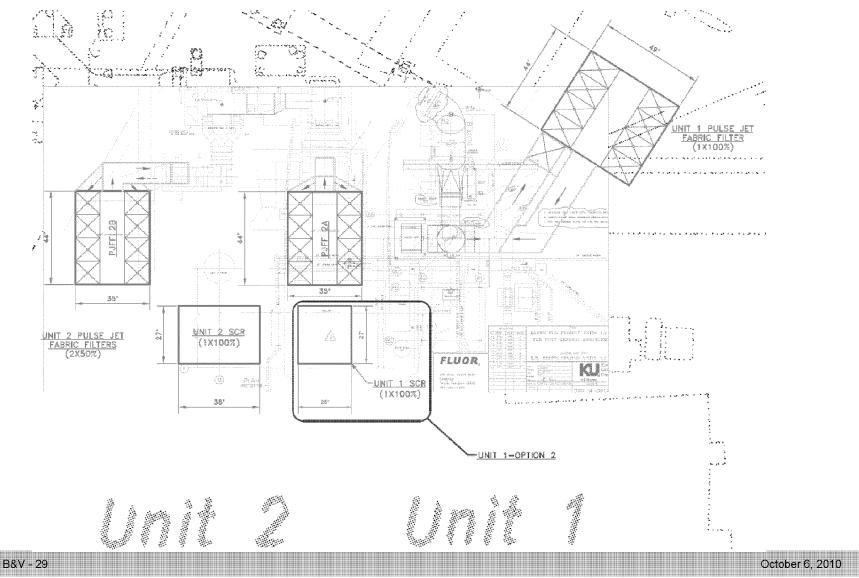
Brown Unit 1 and Unit 2 process flow diagram (option)



LGE-KU-00001903



Brown Unit 1 and Unit 2 layout (option)





Brown Unit 1 SCR challenges (option)

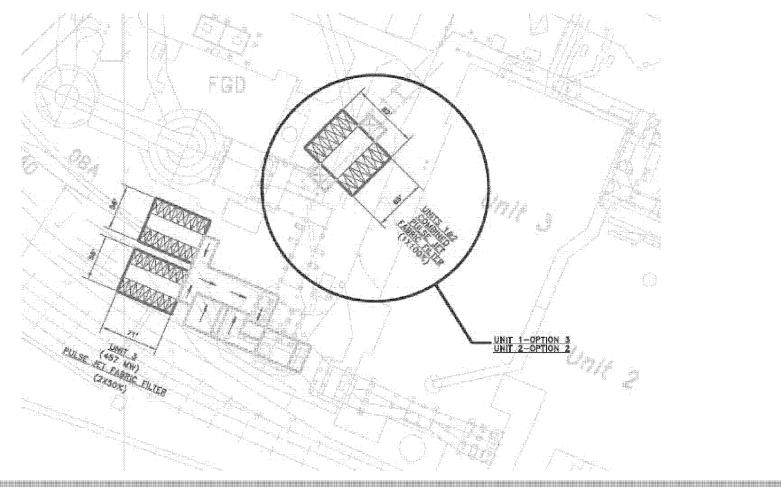
- Real estate constraints
- Extensive relocation of existing plant components
- Rotation of secondary air heater duct
- Modify boiler building structural steel and bracing to accommodate ductwork
- Relocate switchgear in the boiler building

R

BLACK & VEATCH

BUILDING A WORLD OF DIFFERENCE®






October 6, 2010



Brown Units 1 & 2 combined PJFF challenges (option)

- Elevated PJFF
- Demolish and relocate underground utilities
- Modify structural steel frame work
- Fabric filter built on standard frame above existing ductwork






Typical PJFF schedule

- 30 to 36 months
 - Engineering & procurement 12 -16 months
 - Erect PJFF foundations 6 months
 - Erect PJFF 10 -12 months
 - Tie-in outage 1 month
 - Start-up 1 month

Typical SCR schedule

- 32 to 36 months
 - Engineering & procurement 16 months
 - Erect SCR foundations 4 months
 - Erect SCR support steel 4 months
 - Erect SCR & ductwork 8 months
 - Tie-in outage 1 month
 - Start-up 1 month




October 6, 2010



Phase I implementation schedule

- Brown Unit 1 PJFF 32 months
- Brown Unit 2 SCR & PJFF 34 months
- Brown Unit 3 PJFF 30 months
- Option Brown Unit 1 SCR 32 months
- Option Combined Brown Units 1 & 2 PJFF 30 months







Phase II AQC Study Mill Creek Validation



PPL companies

Black & Veatch

November 2010



Agenda

- Units 1, 2, 3 and 4 AQC equipment train
- Unit AQC equipment conceptual layout
- NID vs PJFF comparison
- 3-D Model
- Summary / wrap-up and discussions



AQC Equipment Train Mill Creek Units 1, 2, 3 and 4

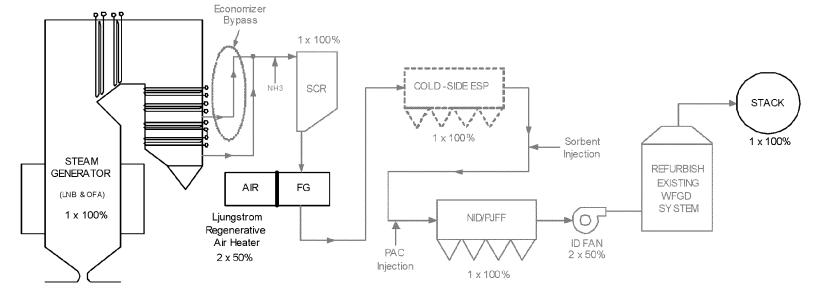
November 9, 2010



Mill Creek Unit 1 AQC process flow diagram

- Add new pre-filter CS-ESP (alternative)
- Demolish existing CS-ESP
- Add new SCR at old CS-ESP

- Add new ID fans
- Add new NID or PJFF/duct injection option
- Upgrade and refurbish existing WFGD system

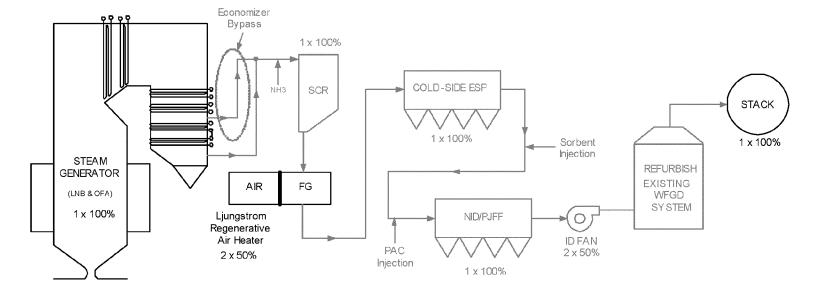




Mill Creek Unit 2 AQC process flow diagram

- Add new CS-ESP (pre-filter)
- Add new ID fans
- Add new NID or PJFF/duct injection option

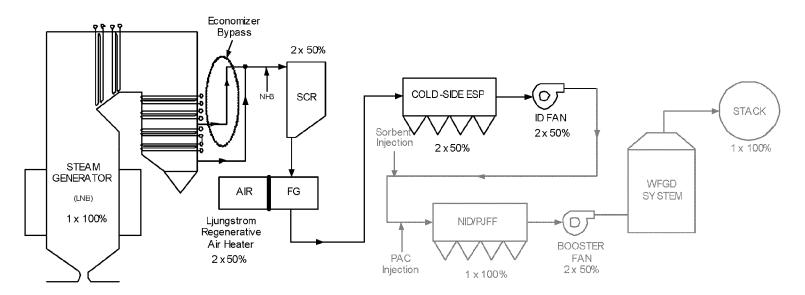
- Demolish existing CS-ESP
- Add new SCR at old CS-ESP
- Upgrade and refurbish existing WFGD system





Mill Creek Unit 4 AQC process flow diagram

- Add new stack
- Add new NID or PJFF/duct injection option
- Add new booster fans
- Add new Unit 4 WFGD

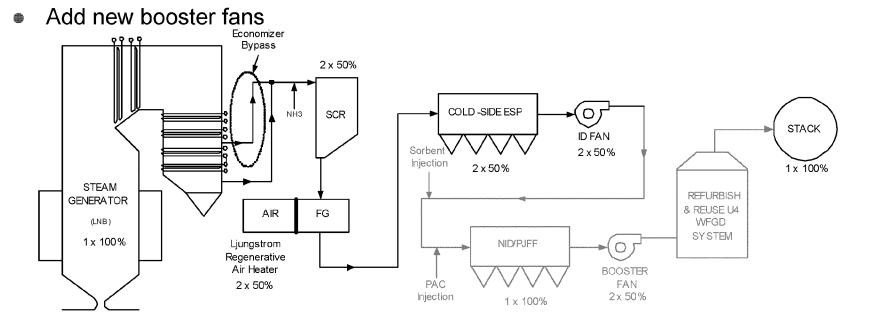


R/

BLACK & VEATCH

Mill Creek Unit 3 AQC process flow diagram

- Upgrade and refurbish existing Unit 4 WFGD to re-use as unit 3 WFGD
- Reuse Unit 4 stack for Unit 3 (following Reuse of Unit 4 WFGD)
- Demolish existing Unit 3 WFGD
- Add new NID or PJFF/duct injection option



November 9, 2010



AQC Conceptual Sketches

November 9, 2010



AQC validation

- Validation report determined no fatal flows for the selected AQC equipment
- AQC equipment can meet identified emission targets
- Two or more arrangements possible for AQC equipment
- Pros and cons identified for each alternative

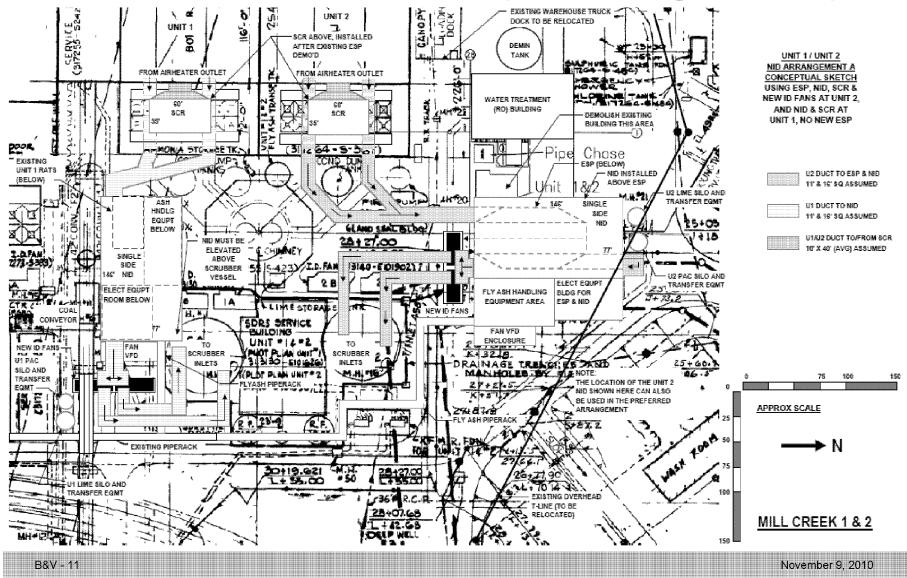


AQC conceptual sketches

- Unit 1 and Unit 2
 - 3 NID alternatives (A, B, and C)
 - 3 PJFF alternatives (A, B, and C)
- Unit 3 and Unit 4
 - 2 NID alternatives (A and B)
 - 2 PJFF alternatives (A and B)

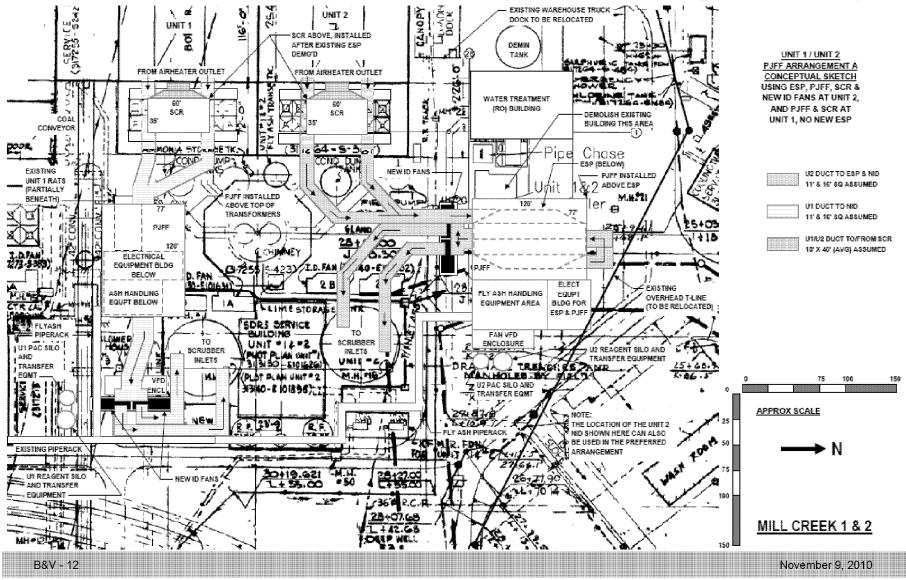


Mill Creek Unit 1 and Unit 2 (NID arrangement A)





Mill Creek Unit 1 and Unit 2 (PJFF arrangement A)



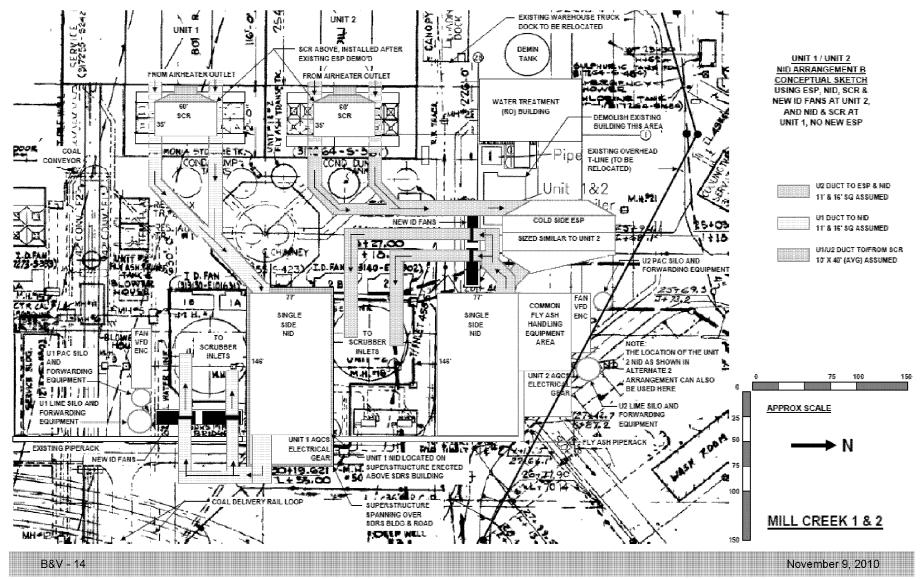


Mill Creek Unit 1 and Unit 2 (arrangement A)

- Pros:
 - Optimized ductwork less capital cost and pressure drop
 - Less ash drop out during low load
- Cons:
 - No pre-filter CS-ESP for Unit 1 only due to space constraints
 - Unit 1 requires ash land-filling capacity
 - Restricted access for Unit 1 SCR construction
 - Elevated structure required for NID or PJFF
 - Unit 1 and Unit 2 auxiliary boiler building requires demolition
 - Relocate overhead transmission lines north of Unit 2

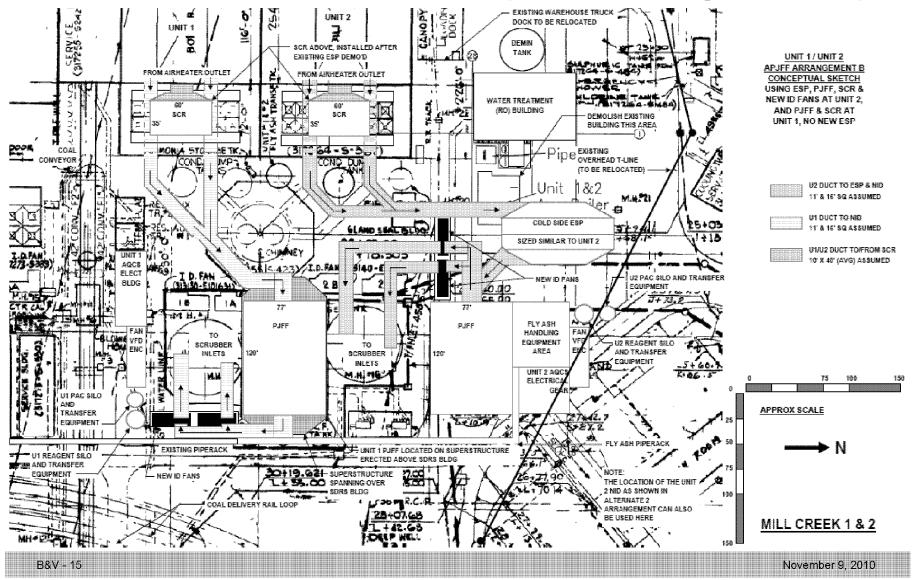


Mill Creek Unit 1 and Unit 2 (NID arrangement B)





Mill Creek Unit 1 and Unit 2 (PJFF arrangement B)





Mill Creek Unit 1 and Unit 2 (arrangement B)

- Pros:
 - Optimized ductwork less capital cost and pressure drop
 - Less ash drop out during low load
- Cons:

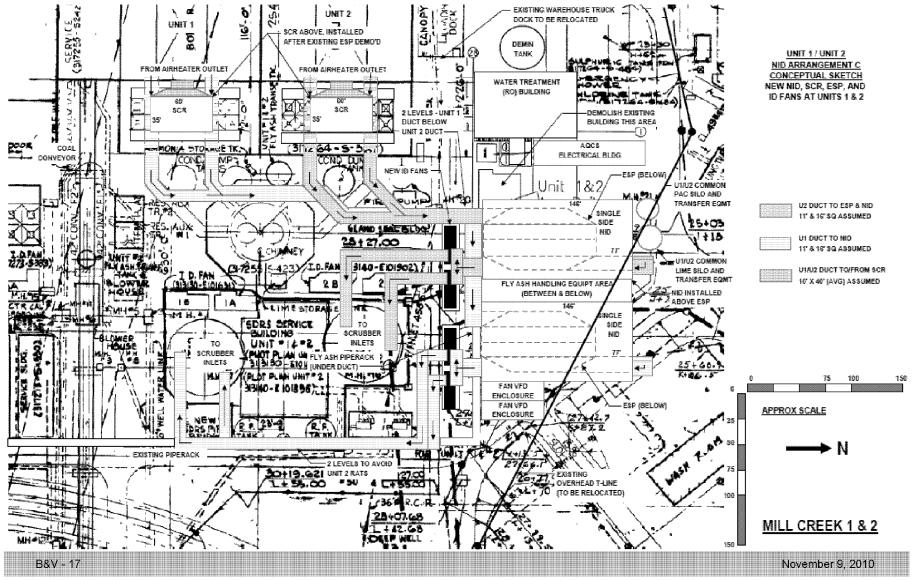
B&V - 16

- No pre-filter CS-ESP for Unit 1 space constraints
- Unit 1 requires ash land-filling capacity
- Elevated structure required for NID or PJFF
- Unit 1 and Unit 2 auxiliary boiler building requires demolition
- Relocate overhead transmission lines north of Unit 2

November 9, 2010

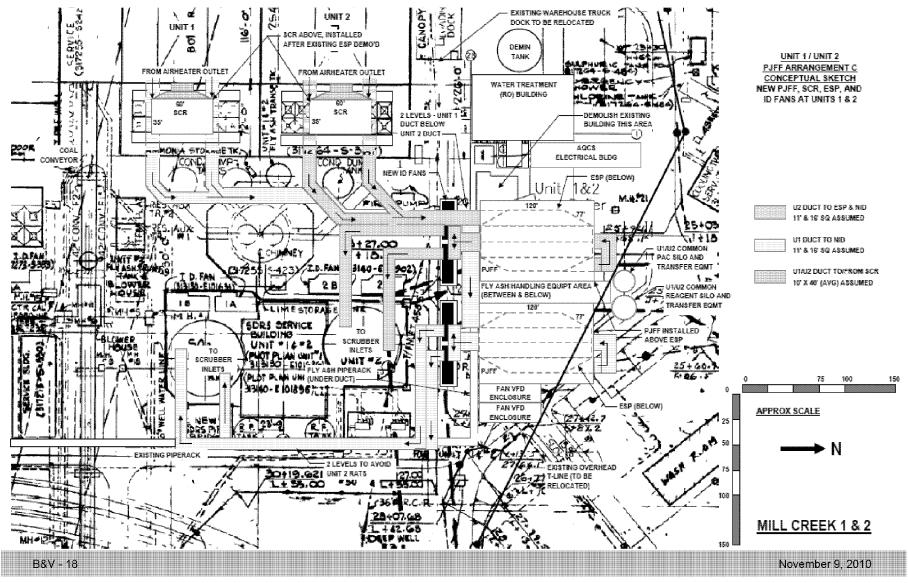


Mill Creek Unit 1 and Unit 2 (NID arrangement C)





Mill Creek Unit 1 and Unit 2 (PJFF arrangement C)





Mill Creek Unit 1 and Unit 2 (arrangement C)

- Pros:
 - New CS-ESP pre-filter for Unit 1 and Unit 2 reduced ash land-fill capacity required
 - Constructability advantage
- Cons:

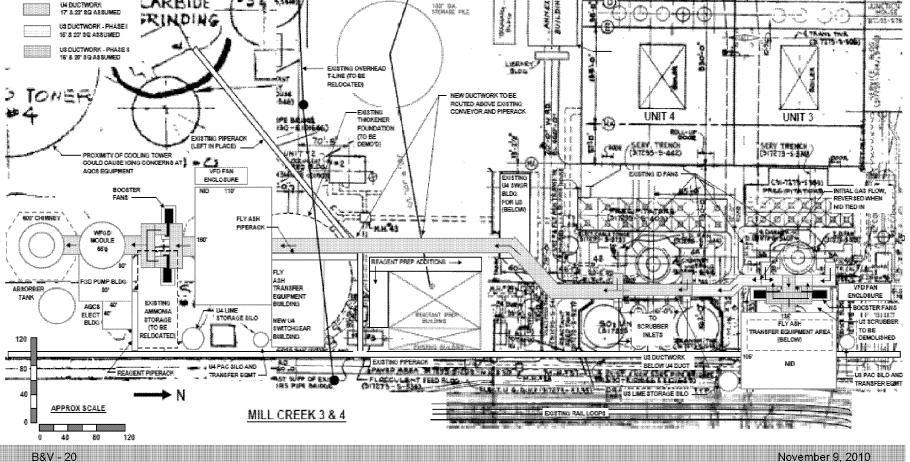
B&V - 19

- Longer ductwork higher capital costs and increased pressure drop
- Higher potential for ash dropout
- Elevated structure required for NID or PJFF
- Unit 1 and Unit 2 auxiliary boiler building requires demolition
- Relocate overhead transmission lines north of Unit 2

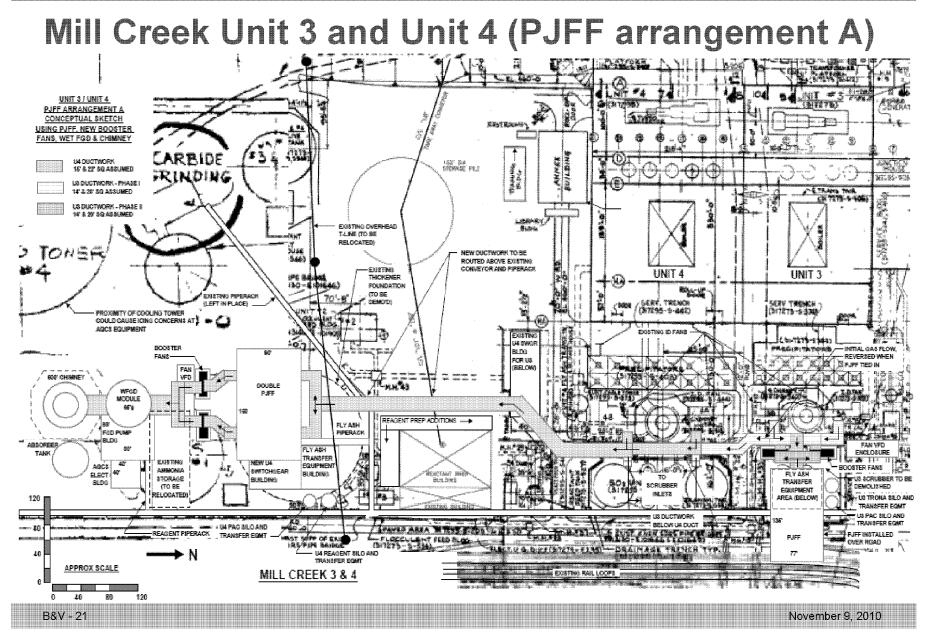
November 9, 2010



Mill Creek Unit 3 and Unit 4 (NID arrangement A) Ø4 UNIT 3 / UNIT 4 SEA RAD HID ARRANGEMENT A CONCEPTUAL SKETCH ESATED. USING NID. NEW BOOSTER FANS, WET FGD & CHIMNEY 恋 $\langle 0 \rangle$ RBIDE 13 NHG THAT U4 DUCTWORK 1869° Kao, Tanàna amin' a 17 & 22' 20 ASSUMED FRINDING US OUCTWORK - PHASEI 1-6 TRAMS TWE 15" 8 20" 3Q ASSUMED S TTTS & 406









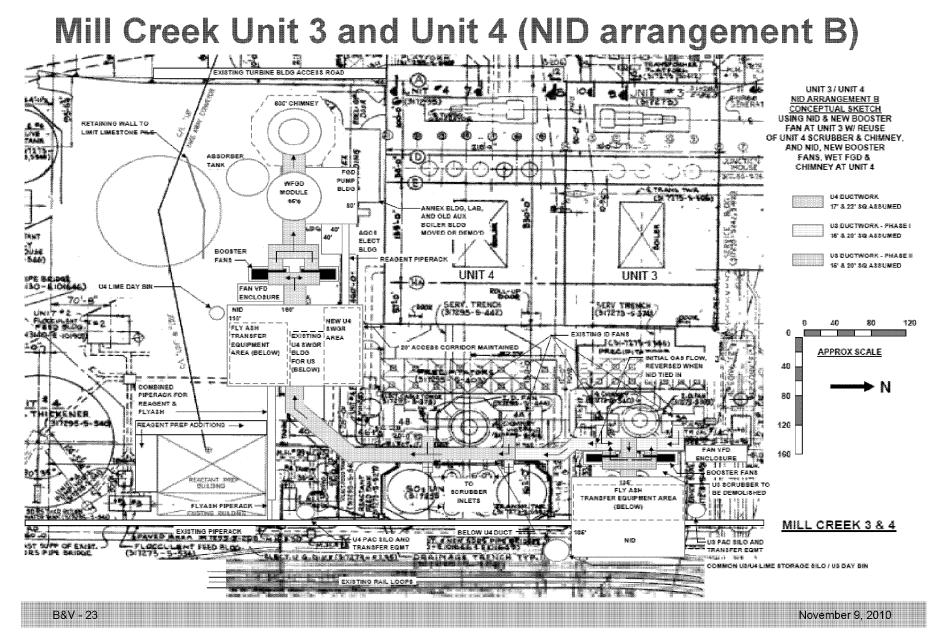
Mill Creek Unit 3 and Unit 4 (arrangement A)

- Pros:
 - Constructability advantage
 - Capital cost savings for Unit 3 by re-using Unit 4 scrubber modules and stack
- Cons:
 - Additional ductwork (above existing limestone conveyor)
 - Demolition of abandoned thickener
 - Relocation of ammonia storage and overhead transmission lines
 - Close proximity with cooling tower icing concerns

November 9, 2010

BUILDING A WORLD OF DIFFERENCE[®]

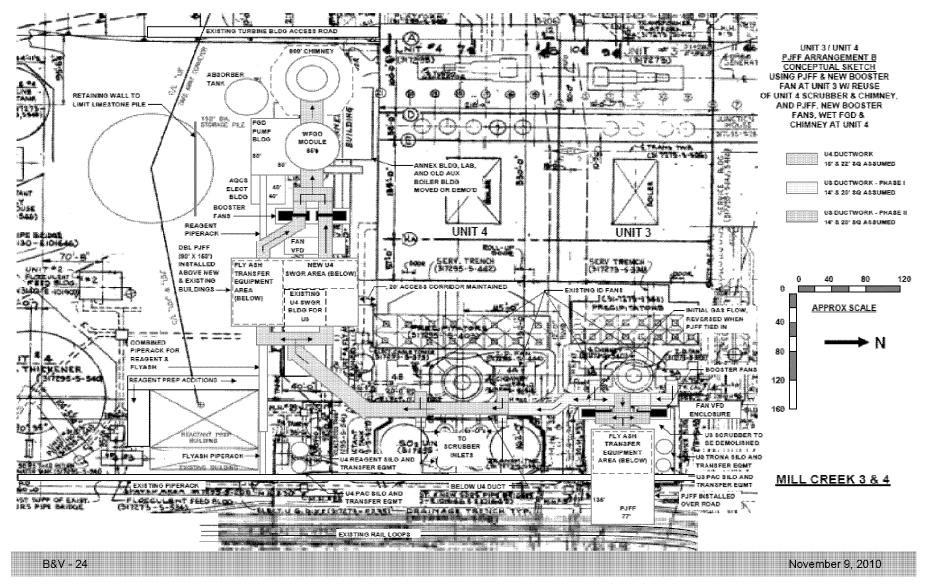




BUILDING A WORLD OF DIFFERENCE[®]



Mill Creek Unit 3 and Unit 4 (PJFF arrangement B)





Mill Creek Unit 3 and Unit 4 (arrangement B)

- Pros:
 - Less ductwork
 - Capital cost savings for Unit 3 by re-using Unit 4 scrubber modules and stack
- Cons:
 - Demolition and relocation of annex building, lab building and old auxiliary boiler building
 - Limited access to Unit 4 boiler



NID vs PJFF with Sorbent Injection

November 9, 2010



PJFF- sorbent inj. / NID technology comparison

Factor	PJFF w/ sorbent injection	NID
Equipment Cost	Lower	Higher
Footprint	Smaller	Larger
Reagent Cost	Higher	Lower
Auxiliary Power	Lower	Higher
Pressure Drop	Lower	Higher



PJFF- sorbent inj. / NID technology comparison

Factor	PJFF w/ sorbent injection	NID
Plugging Potential	N/A	Higher
Recycle	No	Yes
Maintenance	Lower	Higher
Water Injected	No	Yes
Inlet Temperature Limitations	None	< 350 F

h	55					w		n	5	5			
i		0	e	EE	D	е	115	Э	2	U	-	J	



PJFF- sorbent inj. / NID technology comparison

Factor	PJFF w/ sorbent injection	NID
HCI Removal	Lower	Higher
Co-Benefits: Waste Water Reduction	None	Higher
Experience	Good	Limited



3-D Model

November 9, 2010



Summary / Wrap-up and Discussions

November 9, 2010

From:	Saunders, Eileen
То:	Straight, Scott
Sent:	11/4/2010 12:01:00 PM
Subject:	FW: Draft Mill Creek Validation and Brown Kickoff Presentations for Review.
Attachments:	Draft Brown kickoff Presentation 110310.pdf; Draft Mill Creek Validation Presentation 110310.pdf

Scott,

Here are the slides for the Brown and MC presentations next week. I left you a voicemail that I would like you to hear regarding how I told B&V to proceed for the meetings.

Thank you,

Eileen

From: Hillman, Timothy M. [mailto:HillmanTM@bv.com]
Sent: Wednesday, November 03, 2010 10:32 AM
To: Saunders, Eileen
Cc: Lucas, Kyle J.; Wehrly, M. R.; Crabtree, Jonathan D.
Subject: Draft Mill Creek Validation and Brown Kickoff Presentations for Review.
Importance: High

Eileen,

Please find attached draft presentations for the Mill Creek validation and Brown kickoff meetings. I'm circulating them to you at the same time as my team for final review.

I believe you'll find the Brown kickoff presentation very similar to the previous ones. We've included slides on PJFF and SCR vs. SNCR as requested.

In the Mill Creek validation presentation, we have included the arrangement sketches for the different options and summarized the major pros and cons of each. These slides should facilitate additional discussions where more detail can be discussed on the attributes of each arrangement. Finally, we have a placeholder in the side deck for the 3-D models of the arrangement alternatives that we are currently working on. I think the 3-D models will be invaluable during are meeting, as a picture speaks a thousand words.

If you could provide a quick review of these and let us know your thoughts by the end of the day, then we will be in a position to finalize them and prepare copies for next week.

Best regards,

Tim Hillman | Project Manager Power Generation - Environmental Services Black & Veatch - Building a World of Difference™ 11401 Lamar Avenue Overland Park, KS 66211 Phone: (913) 458-7928 Email: hillmantm@by.com





Phase II AQC Study Brown Station Kickoff



PPL companies

Black & Veatch

November 2010

BLACK & VEATCH

Agenda

- Regulatory drivers
- PJFF overview
- SCR vs. SNCR
- Overview of phase I results



Regulatory drivers – still uncertainty


Program Name	Regulated Pollutants	Forecasted Date for Compliance
PSD/NSR	SAM Units 1-3	Draft Permit Limit for SCR Startup
1-hour NAAQS for NO _x	NO _x	January 2017
1-hour NAAQS for SO ₂	SO ₂	June 2017
Clean Air Transport Rule	NO _x SO ₂	Beginning in 2012 Phase in 2014
New EGU MACT	Mercury Acids (HCI) Metals (PM) Metals (AS) Organics (CO) Dioxin/Furan	Estimated January, 2015; with 1-yr extension - January, 2016



PJFF Overview




PJFF – overall layout



Courtesy: Babcock & Wilcox



PJFF – flow diagram




R,

BLACK & VEATCH

BUILDING A WORLD OF DIFFERENCE[®]

PJFF advantages vs. DESP

- Fuel flexibility
- High efficiency especially on PM_{2.5}
- Performance is less susceptible to plant operating conditions
- Works well during startups
- Better control of hazardous air pollutants such as heavy metals (Ar, Ni, Pb, etc.)
- Allows reagent injection to work better (Hg or SO₃)





PJFF disadvantages vs. DESP

- Bags damaged by high temperatures
- High pressure drop
- Periodic bag replacement

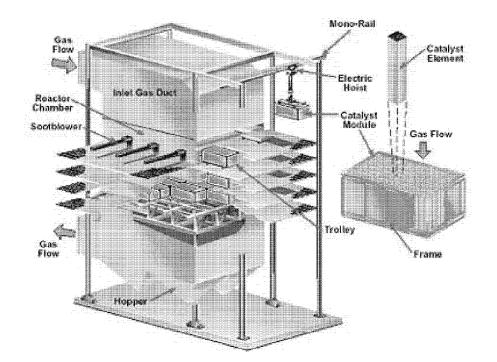




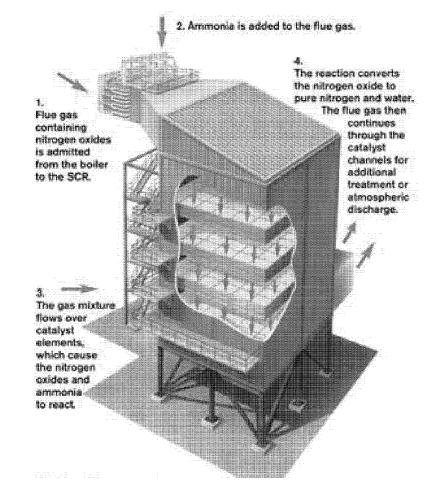
SCR vs. SNCR



SCR – overall layout

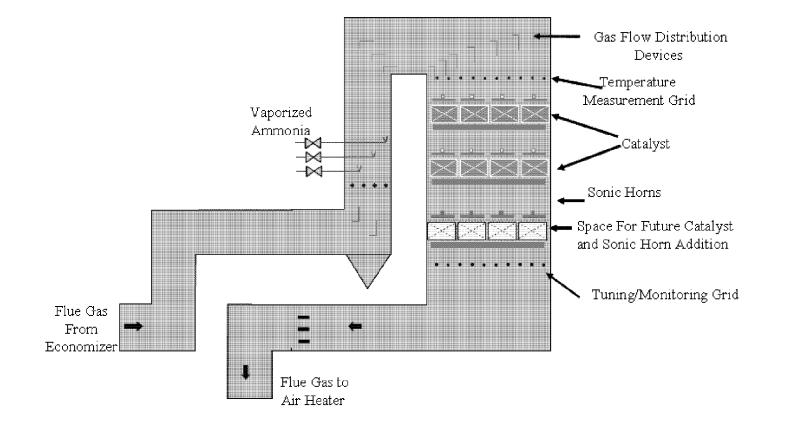


SCR – flow diagram



BLACK & VEATCH

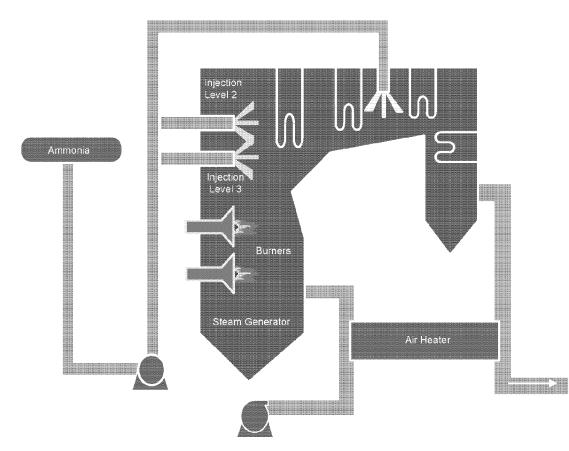
SCR – process





SNCR – overview

R. BLACK & VEATCH





SNCR disadvantages

- High ammonia slip
- Large boilers complicate reagent injection
- High reagent usage
- Not as responsive to load changes

SCR disadvantages

- SCR catalyst oxidizes SO₂ to SO₃
- Requires catalyst
- Potential of plugging, erosion and poisoning of the catalyst
- Catalyst disposal and storage liability





Overview of Phase I Results



Phase I AQCS results for Brown Station

- Brown Unit 1
 - Upgrade Low NOx Burners (LNB)
 - Over-Fire Air (OFA)
 - Pulse Jet Fabric Filter (PJFF)
 - Powdered Activated Carbon (PAC) Injection
- Brown Unit 2
 - Selective Catalytic Reduction (SCR) System
 - Pulse Jet Fabric Filter (PJFF)
 - Sorbent Injection
 - Powdered Activated Carbon (PAC) Injection
- Brown Unit 3

B&V - 17

- Pulse Jet Fabric Filter (PJFF)
- Powdered Activated Carbon (PAC) Injection




Phase I AQCS results for Brown Station (Options)

- Brown Units 1 & 2
 - Upgrade Low NOx Burners (LNB) for Unit 1
 - Over-Fire Air (OFA) for Unit 1
 - Selective Catalytic Reduction (SCR) for Unit 1
 - Selective Catalytic Reduction (SCR) for Unit 2
 - Common Units 1 and 2 Pulse Jet Fabric Filter (PJFF)
 - Sorbent Injection for Common Units 1 and 2 PJFF
 - Powdered Activated Carbon (PAC) Injection for Common Units 1 and 2 PJFF
- Brown Unit 3
 - Pulse Jet Fabric Filter (PJFF)
 - Powdered Activated Carbon (PAC) Injection



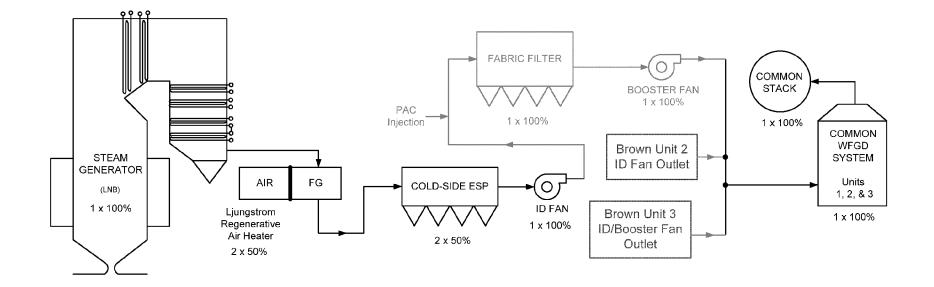
Existing Brown layout



BUILDING A WORLD OF DIFFERENCE[®]




Brown Unit 1 process flow diagram



BUILDING A WORLD OF DIFFERENCE[®]

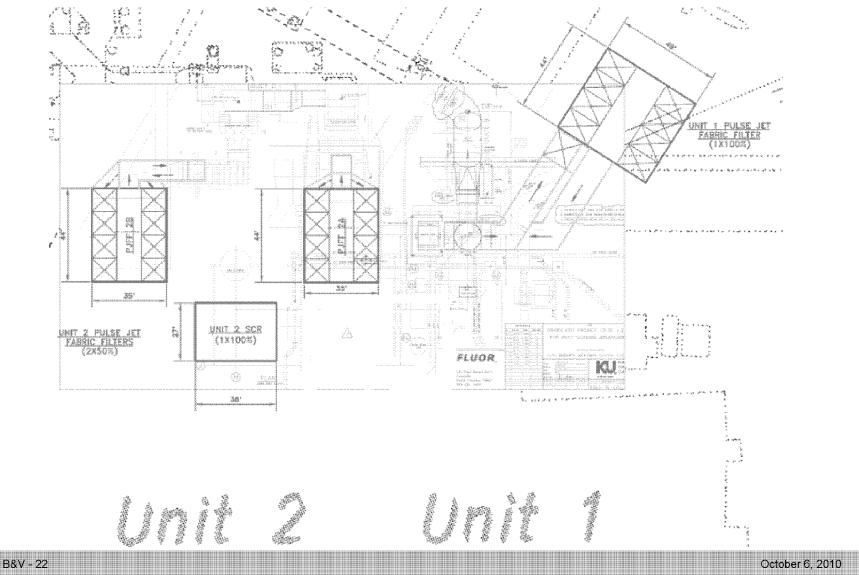


Brown Unit 2 process flow diagram






Brown Unit 1 and Unit 2 layout



BUILDING A WORLD OF DIFFERENCE[®]

Brown Unit 2 SCR challenges

- Real estate constraints
- Difficult crane access
- Demolish existing mechanical dust collector
- Demolish abandoned Unit 2 stack
- Modify boiler building structural steel bracing and girts
- Demolish and relocate field fabricated tank located in base of abandoned Unit 2 chimney shell
- Demolish and relocate Unit 2 auxiliary transformer
- Pick and slide execution method to erect SCR



BLACKS VEATCH

BUILDING A WORLD OF DIFFERENCE®

Brown Unit 2 PJFF challenges

- Elevated PJFF
- Real estate constraints
- Difficult crane access




- Pick and slide execution method to erect fabric filter modules
- Extensive underground investigation required prior to installing new foundations for structural steel support frame
- Heavy foundations required on outer ends
- Difficult to stage construction equipment near ID fans

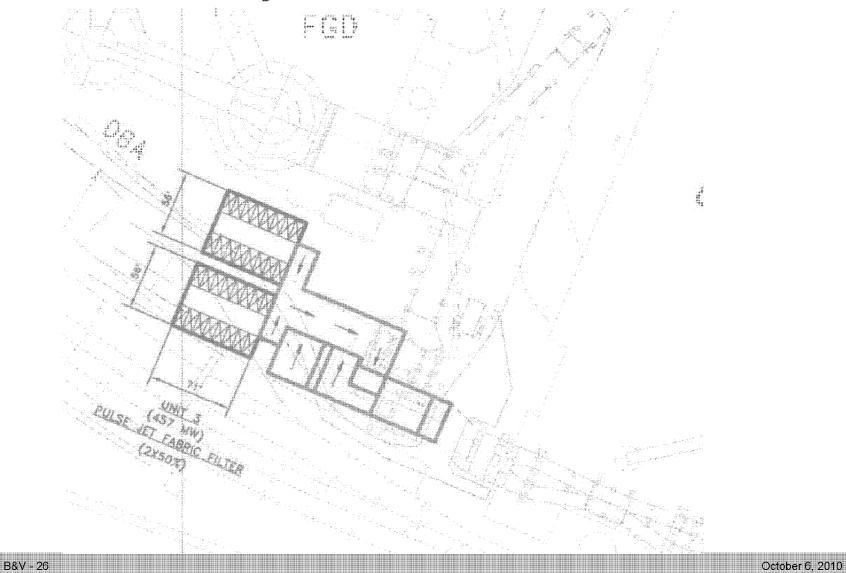
BUILDING A WORLD OF DIFFERENCE[®]



Brown Unit 3 process flow diagram



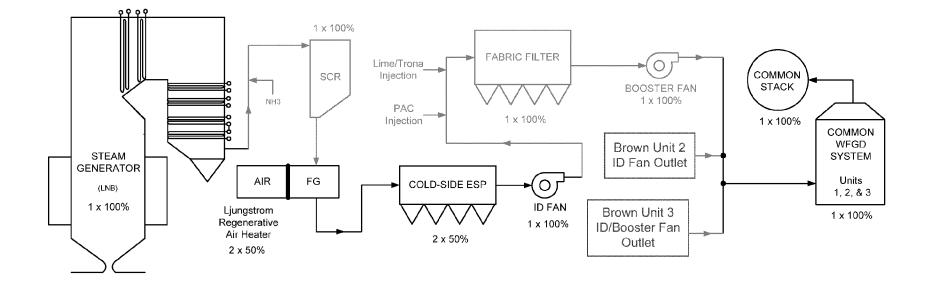
Brown Unit 3 layout







Brown Unit 1 process flow diagram (option)

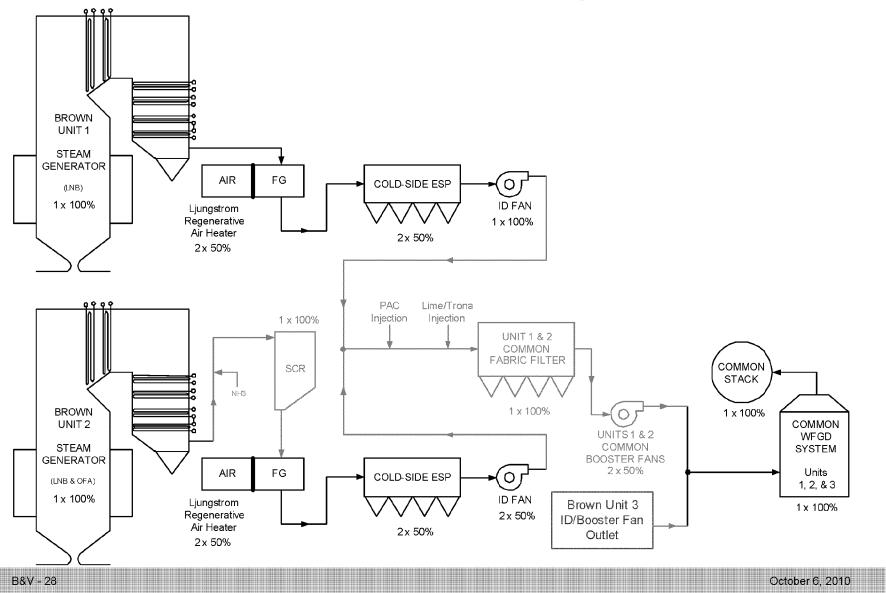


R

BLACK & VEATCH

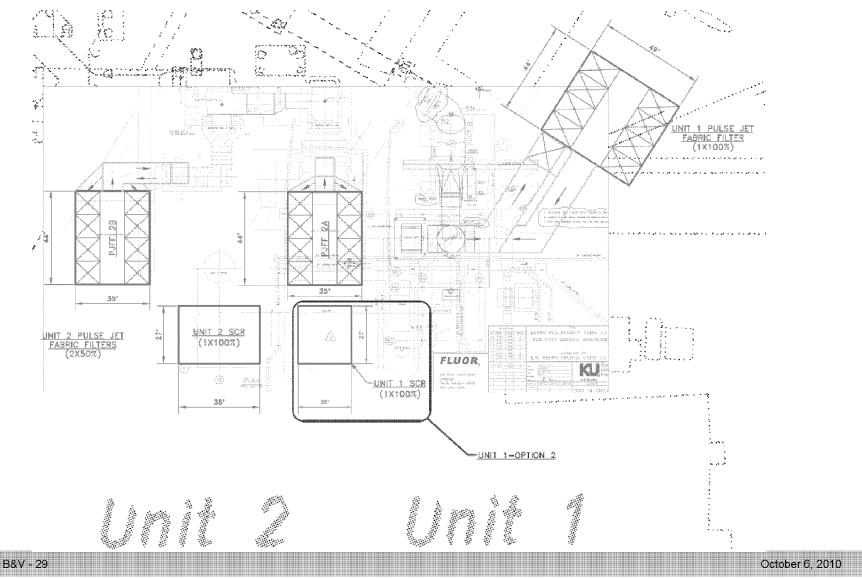
BUILDING A WORLD OF DIFFERENCE®

Brown Unit 1 and Unit 2 process flow diagram (option)





Brown Unit 1 and Unit 2 layout (option)





Brown Unit 1 SCR challenges (option)

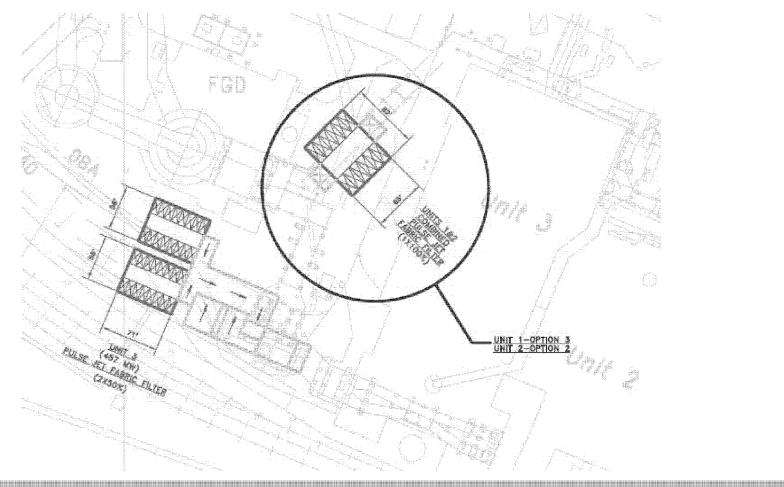
- Real estate constraints
- Extensive relocation of existing plant components
- Rotation of secondary air heater duct
- Modify boiler building structural steel and bracing to accommodate ductwork
- Relocate switchgear in the boiler building

R

BLACK & VEATCH

BUILDING A WORLD OF DIFFERENCE®






October 6, 2010



Brown Units 1 & 2 combined PJFF challenges (option)

- Elevated PJFF
- Demolish and relocate underground utilities
- Modify structural steel frame work
- Fabric filter built on standard frame above existing ductwork





Typical PJFF schedule

- 30 to 36 months
 - Engineering & procurement 12 -16 months
 - Erect PJFF foundations 6 months
 - Erect PJFF 10 -12 months
 - Tie-in outage 1 month
 - Start-up 1 month


RLACKE VEATCH

BUILDING A WORLD OF DIFFERENCE®

Typical SCR schedule

- 32 to 36 months
 - Engineering & procurement 16 months
 - Erect SCR foundations 4 months
 - Erect SCR support steel 4 months
 - Erect SCR & ductwork 8 months
 - Tie-in outage 1 month
 - Start-up 1 month

B&V - 34




October 6, 2010



Phase I implementation schedule

- Brown Unit 1 PJFF 32 months
- Brown Unit 2 SCR & PJFF 34 months
- Brown Unit 3 PJFF 30 months
- Option Brown Unit 1 SCR 32 months
- Option Combined Brown Units 1 & 2 PJFF 30 months







Phase II AQC Study Mill Creek Validation



PPL companies

Black & Veatch

November 2010



Agenda

- Units 1, 2, 3 and 4 AQC equipment train
- Unit AQC equipment conceptual layout
- NID vs PJFF comparison
- 3-D Model
- Summary / wrap-up and discussions



AQC Equipment Train Mill Creek Units 1, 2, 3 and 4

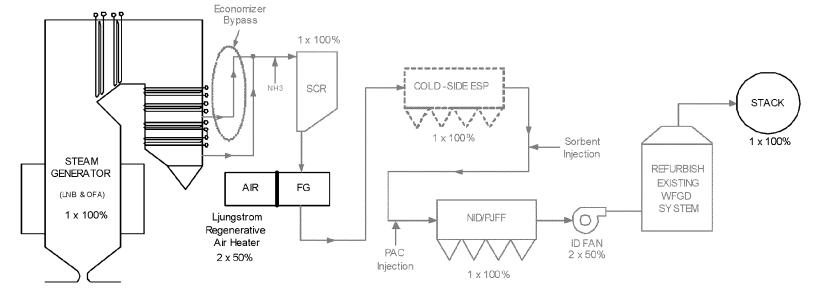
November 9, 2010



Mill Creek Unit 1 AQC process flow diagram

- Add new pre-filter CS-ESP (alternative)
- Demolish existing CS-ESP
- Add new SCR at old CS-ESP

- Add new ID fans
- Add new NID or PJFF/duct injection option
- Upgrade and refurbish existing WFGD system

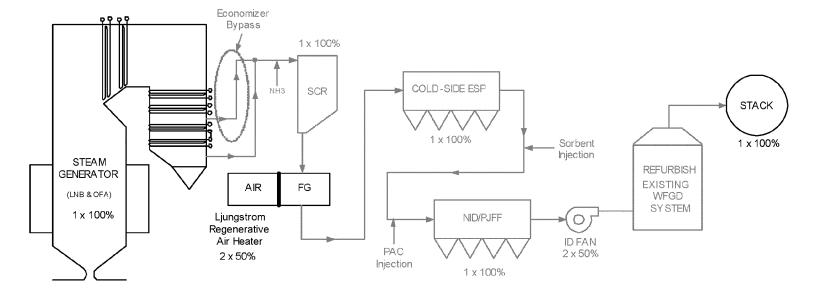




Mill Creek Unit 2 AQC process flow diagram

- Add new CS-ESP (pre-filter)
- Add new ID fans
- Add new NID or PJFF/duct injection option


- Demolish existing CS-ESP
- Add new SCR at old CS-ESP
- Upgrade and refurbish existing WFGD system





Mill Creek Unit 4 AQC process flow diagram

- Add new stack
- Add new NID or PJFF/duct injection option
- Add new booster fans
- Add new Unit 4 WFGD




R/

BLACK & VEATCH

Mill Creek Unit 3 AQC process flow diagram

- Upgrade and refurbish existing Unit 4 WFGD to re-use as unit 3 WFGD
- Reuse Unit 4 stack for Unit 3 (following Reuse of Unit 4 WFGD)
- Demolish existing Unit 3 WFGD
- Add new NID or PJFF/duct injection option



B&V - 8



AQC Conceptual Sketches

November 9, 2010



AQC validation

- Validation report determined no fatal flows for the selected AQC equipment
- AQC equipment can meet identified emission targets
- Two or more arrangements possible for AQC equipment
- Pros and cons identified for each alternative




AQC conceptual sketches

- Unit 1 and Unit 2
 - 3 NID alternatives (A, B, and C)
 - 3 PJFF alternatives (A, B, and C)
- Unit 3 and Unit 4
 - 2 NID alternatives (A and B)
 - 2 PJFF alternatives (A and B)

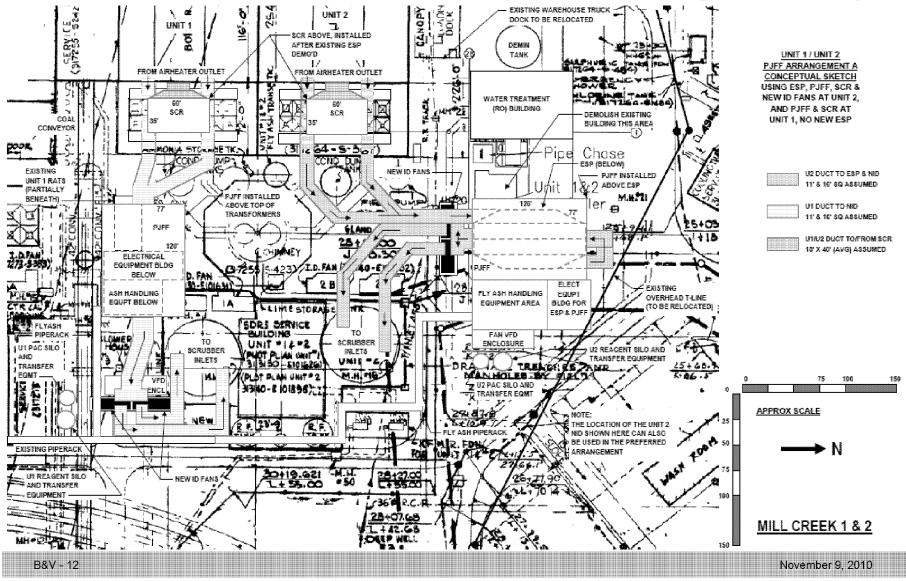


Mill Creek Unit 1 and Unit 2 (NID arrangement A)





Mill Creek Unit 1 and Unit 2 (PJFF arrangement A)






Mill Creek Unit 1 and Unit 2 (arrangement A)

- Pros:
 - Optimized ductwork less capital cost and pressure drop
 - Less ash drop out during low load
- Cons:
 - No pre-filter CS-ESP for Unit 1 only due to space constraints
 - Unit 1 requires ash land-filling capacity
 - Restricted access for Unit 1 SCR construction
 - Elevated structure required for NID or PJFF
 - Unit 1 and Unit 2 auxiliary boiler building requires demolition
 - Relocate overhead transmission lines north of Unit 2

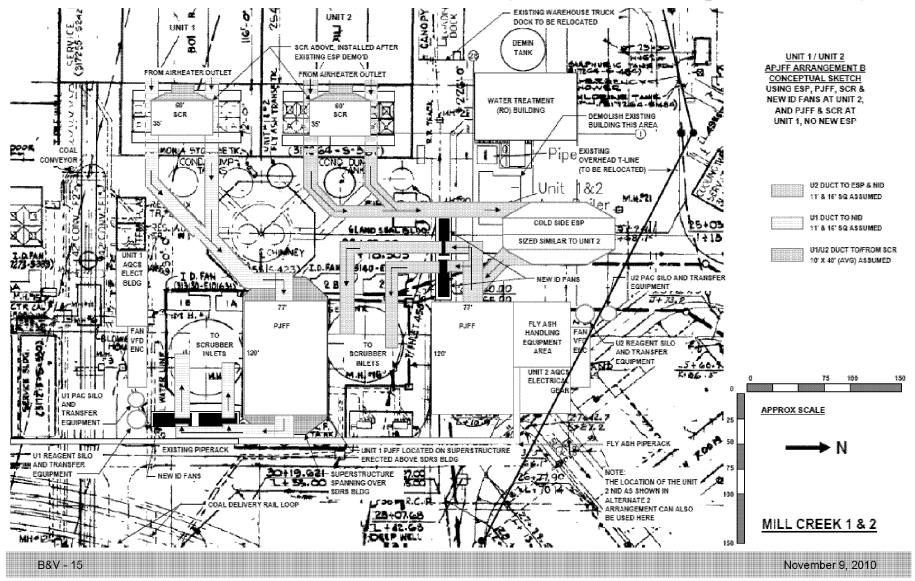


Mill Creek Unit 1 and Unit 2 (NID arrangement B)





Mill Creek Unit 1 and Unit 2 (PJFF arrangement B)





Mill Creek Unit 1 and Unit 2 (arrangement B)

- Pros:
 - Optimized ductwork less capital cost and pressure drop
 - Less ash drop out during low load
- Cons:

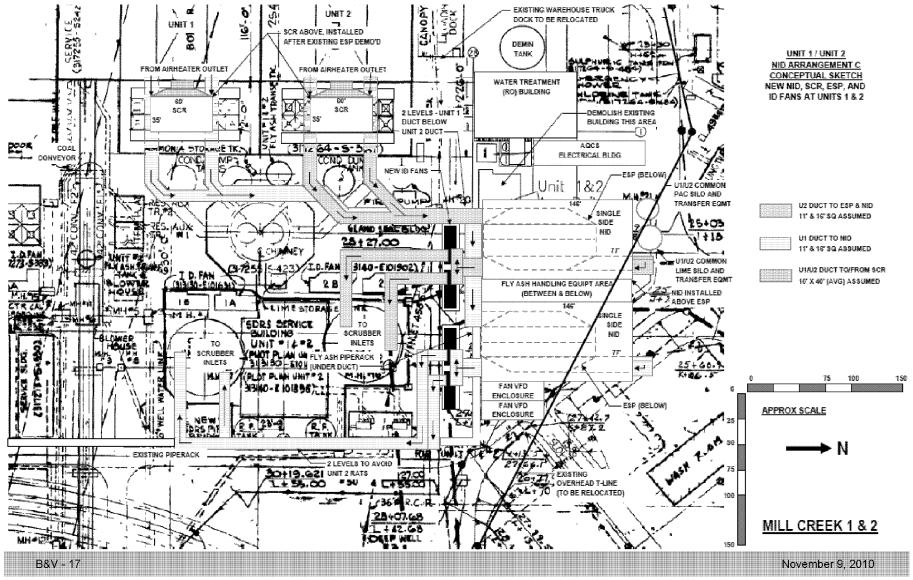
B&V - 16

- No pre-filter CS-ESP for Unit 1 space constraints
- Unit 1 requires ash land-filling capacity
- Elevated structure required for NID or PJFF
- Unit 1 and Unit 2 auxiliary boiler building requires demolition
- Relocate overhead transmission lines north of Unit 2

November 9, 2010




Mill Creek Unit 1 and Unit 2 (NID arrangement C)



LGE-KU-00001994



Mill Creek Unit 1 and Unit 2 (PJFF arrangement C)





Mill Creek Unit 1 and Unit 2 (arrangement C)

- Pros:
 - New CS-ESP pre-filter for Unit 1 and Unit 2 reduced ash land-fill capacity required
 - Constructability advantage
- Cons:

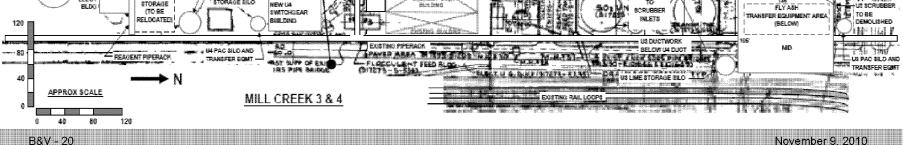
B&V - 19

- Longer ductwork higher capital costs and increased pressure drop
- Higher potential for ash dropout
- Elevated structure required for NID or PJFF
- Unit 1 and Unit 2 auxiliary boiler building requires demolition
- Relocate overhead transmission lines north of Unit 2

November 9, 2010




Mill Creek Unit 3 and Unit 4 (NID arrangement A) Ø4 UNIT 3 / UNIT 4 SEA RAD HID ARRANGEMENT A CONCEPTUAL SKETCH 2841203 USING NID. NEW BOOSTER FANS, WET FGD & CHIMNEY 恋 $\langle 0 \rangle$ RBIDE 13 NHG THAT AND CO U4 DUCTWORK 1869° Kao, Tanàna dia mand 17 & 22' 20 ASSUMED FRINDING **第二册**。常籍 US OUCTWORK - PHASEI 1-6 TRANS TWE 15" 8 20" 3Q ASSUMED S TTTS & 406 US DUCTWORK - PHASE 8 16' & 20' 3/Q A3 SUMEO 上成就各致方 Contraction. EXISTING OVERHEAD T-LINE (TO BE . ANT RELOCATED) TONER 3 5.566 NEW DUCTINORIK TO BE 346 ROUTED ABOVE EXISTING Þ 4 CONVEYOR AND PIPERACK EXECTING UNIT 4 UNIT 3 THICKENER 伊吉 130-6 FOUNDATION CHOICE (TO BE EXISTING PIPERACK 0 SERV. TRENCH (17295-5-442) DEMO/D/ (LEFT IN PLACE) MARY TRENCH / 6008 ROXIMITY OF COOLING TOWER COULD CAUGE KING CONCERNS AT AGCS EQUIPMENT EXISTING ID FANS EXISTING ENCLOSURE CNI-7175-5 9443 U4 SWEEF BOOSTEF NUETS: 410 PRALIMITATION INITIAL GAS FLOW, BLDG FANS: REVERISED WHEN FOR US NID TED IN (BELOW) 600" CHEMNEY FLY ASH ^П.н.н.⁴33 REFERENCE WFGD ÷ 6516 REAGENT PREP ADDITIONS FLY ASH ND FINE BLDG ć, TRANSFER. ABSORBER VEDEAN 272 <u>е</u>., EQUIPMENT ENCLOSURE TANK EXISTING 1 BUILDING AGCS 40 BOCSTERFANS UH LIME AMMACHIA RACTEANT POR ELECT 40 🛊 is minor STORAGE SILO 70 STORAGE NEW U4 +US SCRUBBER ER DES FLY ASH 8CRI IBBEI (TO BE SWITCHCIEAR 787 A.B TOBE



LGE-KU-00001997







Mill Creek Unit 3 and Unit 4 (arrangement A)

- Pros:
 - Constructability advantage
 - Capital cost savings for Unit 3 by re-using Unit 4 scrubber modules and stack
- Cons:
 - Additional ductwork (above existing limestone conveyor)
 - Demolition of abandoned thickener
 - Relocation of ammonia storage and overhead transmission lines
 - Close proximity with cooling tower icing concerns