BELLSOUTH® / CLEC Agreement

Customer Name: Think 12 Corporation dba Hello Depot

Think 12 Corporation dba Hello Depot, ICA	2
Table of Contents	3
General Terms and Conditions	5
Signature Page	25
Att 1 - Resale	26
Att 1 - Resale Discounts & Rates	45
Att 2 - Network Elements & Other Services	54
Att 2 - Exh 1 - GA 271 Requirements	106
Att 2 - Network Element Rates - Exhibit A	112
Att 2 - Network Elements Rates - Exhibit B	215
Att 3 - Network Interconnection	232
Att 3 - Local Interconnection Rates	262
Att 4 - Collocation	280
Att 4 - Collocation Rates - Exhibit B	335
Att 5 - Access to Numbers and Number Portability	380
Att 6 - Ordering	385
Att 7 - Billing	394
Att 8 - Rights of Way	405
Att 9 - Service Quality Measurements	407
Att 10 - Disaster Recovery Plan	409
Att 11 - BFR and NBR Process	418

Interconnection Agreement

Between

BellSouth Telecommunications, Inc.

and

Think 12 Corporation dba Hello Depot

TABLE OF CONTENTS

General Terms and Conditions

\mathbf{r}	Co.		
IJ	efin	111	ons

- 1. CLEC Certification
- 2. Term of the Agreement
- 3. Nondiscriminatory Access
- 4. Court Ordered Requests for Call Detail Records and Other Subscriber Information
- 5. Liability and Indemnification
- 6. Intellectual Property Rights and Indemnification
- 7. Proprietary and Confidential Information
- 8. Resolution of Disputes
- 9. Taxes
- 10. Force Majeure
- 11. Adoption of Agreements
- 12. Modification of Agreement
- 13. Legal Rights
- 14. Indivisibility
- 15. Severability
- 16. Non-Waivers
- 17. Governing Law
- 18. Assignments and Transfers
- 19. Notices
- 20. Rule of Construction
- 21. Headings of No Force or Effect
- 22. Multiple Counterparts
- 23. Filing of Agreement
- 24. Compliance with Law
- 25. Necessary Approvals
- **26.** Good Faith Performance
- 27. Rates
- 28. Rate True-Up
- 29. Survival
- 30. Entire Agreement

Version: 4Q06 Standard ICA

TABLE OF CONTENTS (cont'd)

- **Attachment 1 Resale**
- **Attachment 2 Network Elements and Other Services**
- **Attachment 3 Network Interconnection**
- **Attachment 4 Collocation**
- Attachment 5 Access to Numbers and Number Portability
- Attachment 6 Pre-Ordering, Ordering, Provisioning and Maintenance and Repair
- **Attachment 7 Billing**
- Attachment 8 Rights-of-Way, Conduits and Pole Attachments
- **Attachment 9 Service Quality Measurements**
- Attachment 10 BellSouth Disaster Recovery Plan
- **Attachment 11 Bona Fide Request and New Business Request Process**

Version: 4Q06 Standard ICA

AGREEMENT GENERAL TERMS AND CONDITIONS

THIS AGREEMENT is made by and between BellSouth Telecommunications, Inc., (BellSouth), a Georgia corporation, and Think 12 Corporation dba Hello Depot (Think 12), a Illinois corporation, and shall be effective on the Effective Date, as defined herein. This Agreement may refer to either BellSouth or Think 12 or both as a "Party" or "Parties."

WITNESSETH

WHEREAS, BellSouth is a local exchange telecommunications company authorized to provide Telecommunications Services (as defined below) in the states of Alabama, Florida, Georgia, Kentucky, Louisiana, Mississippi, North Carolina, South Carolina and Tennessee; and

WHEREAS, Think 12 is or seeks to become a CLEC authorized to provide telecommunications services in the states of Alabama, Florida, Georgia, Kentucky, Louisiana, Mississippi, North Carolina, South Carolina, and Tennessee; and

WHEREAS, pursuant to Sections 251 and 252 of the Act; Think 12 wishes to purchase certain services from BellSouth; and

WHEREAS, the Parties wish to interconnect their facilities, exchange traffic, and perform Local Number Portability (LNP) pursuant to Sections 251 and 252 of the Act as set forth herein; and

WHEREAS, Think 12 wishes to purchase and BellSouth wishes to provide other services as described in this Agreement;

NOW THEREFORE, in consideration of the mutual agreements contained herein, BellSouth and Think 12 agree as follows:

Definitions

Affiliate is defined as a person that (directly or indirectly) owns or controls, is owned or controlled by, or is under common ownership or control with, another person. For purposes of this paragraph, the term "own" means to own an equity interest (or equivalent thereof) of more than ten percent (10%).

Commission is defined as the appropriate regulatory agency in each state of BellSouth's nine-state region (Alabama, Florida, Georgia, Kentucky, Louisiana, Mississippi, North Carolina, South Carolina, and Tennessee).

Version: 4Q06 Standard ICA

Competitive Local Exchange Carrier (CLEC) means a telephone company certificated by the Commission to provide local exchange service within BellSouth's franchised area.

Effective Date is defined as the date that the Agreement is effective for purposes of rates, terms and conditions and shall be thirty (30) days after the date of the last signature executing the Agreement. Future amendments for rate changes will also be effective thirty (30) days after the date of the last signature executing the amendment.

FCC means the Federal Communications Commission.

Telecommunications means the transmission, between or among points specified by the user, of information of the user's choosing, without change in the form or content of the information as sent and received.

Telecommunications Service means the offering of telecommunications for a fee directly to the public, or to such classes of users as to be effectively available directly to the public, regardless of the facilities used.

Telecommunications Act of 1996 (Act) means Public Law 104-104 of the United States Congress effective February 8, 1996. The Act amended the Communications Act of 1934 (47 U.S.C. Section 1 et. seq.).

1 CLEC Certification

- 1.1 Think 12 agrees to provide BellSouth in writing Think 12's CLEC certification from the Commission for all states covered by this Agreement except Kentucky prior to BellSouth filing this Agreement with the appropriate Commission for approval. Additionally, Think 12 shall provide to BellSouth an effective certification to do business issued by the secretary of state or equivalent authority in each state covered by this Agreement.
- 1.2 To the extent Think 12 is not certified as a CLEC in each state covered by this Agreement as of the execution hereof, Think 12 may not purchase services hereunder in that state. Think 12 will notify BellSouth in writing and provide CLEC certification from the Commission when it becomes certified to operate in, as well as an effective certification to do business issued by the secretary of state or equivalent authority for, any other state covered by this Agreement. Upon receipt thereof, BellSouth will file this Agreement in that state, and Think 12 may purchase services pursuant to this Agreement in that state, subject to establishing appropriate accounts in the additional state as described in Attachment 7.
- 1.3 Should Think 12's certification in any state be rescinded or otherwise terminated, BellSouth may, at its election, suspend or terminate this Agreement immediately and all monies owed on all outstanding invoices for services provided in that state

Version: 4Q06 Standard ICA

shall become due, or BellSouth may refuse to provide services hereunder in that state until certification is reinstated in that state, provided such notification is made prior to expiration of the term of this Agreement. Think 12 shall provide an effective certification to do business issued by the secretary of state or equivalent authority in each state covered by this Agreement.

2 Term of the Agreement

- 2.1 The initial term of this Agreement shall be five (5) years, beginning on the Effective Date and shall apply to the BellSouth territory in the state(s) of Alabama, Florida, Georgia, Kentucky, Louisiana, Mississippi, North Carolina, South Carolina and Tennessee. Notwithstanding any prior agreement of the Parties, the rates, terms and conditions of this Agreement shall not be applied retroactively prior to the Effective Date.
- The Parties agree that by no earlier than two hundred seventy (270) days and no later than one hundred eighty (180) days prior to the expiration of the initial term of this Agreement, the Parties shall commence negotiations for a new agreement to be effective beginning on the expiration date of this Agreement (Subsequent Agreement). If as of the expiration of the initial term of this Agreement, a Subsequent Agreement has not been executed by the Parties, then except as set forth in Sections 2.3.1 and 2.3.2 below, this Agreement shall continue on a month-to-month basis while a Subsequent Agreement is being negotiated. The Parties' rights and obligations with respect to this Agreement after expiration of the initial term shall be as set forth in Section 2.3 below.
- If, within one hundred thirty-five (135) days of commencing the negotiation referred to in Section 2.2 above, the Parties are unable to negotiate new terms, conditions and prices for a Subsequent Agreement, either Party may petition the Commission to establish appropriate rates, terms and conditions for the Subsequent Agreement pursuant to 47 U.S.C. § 252.
- 2.3.1 Think 12 may request termination of this Agreement only if it is no longer purchasing services pursuant to this Agreement. Except as set forth in Section 2.3.2 below, notwithstanding the foregoing, in the event that as of the date of expiration of the initial term of this Agreement and conversion of this Agreement to a month-to-month term, the Parties have not entered into a Subsequent Agreement and no arbitration proceeding has been filed in accordance with Section 2.3 above, then BellSouth may terminate this Agreement upon sixty (60) days notice to Think 12. In the event that BellSouth terminates this Agreement as provided above, BellSouth shall continue to offer services to Think 12 pursuant to the rates, terms and conditions set forth in BellSouth's then current standard interconnection agreement. In the event that BellSouth's standard interconnection agreement becomes effective between the Parties, the Parties may continue to negotiate a Subsequent Agreement.

Version: 4Q06 Standard ICA

- 2.3.2 Notwithstanding Section 2.2 above, in the event that as of the expiration of the initial term of this Agreement the Parties have not entered into a Subsequent Agreement and no arbitration proceeding has been filed in accordance with Section 2.3 above and BellSouth is not providing any services under this Agreement as of the date of expiration of the initial term of this Agreement, then this Agreement shall not continue on a month-to-month basis but shall be deemed terminated as of the expiration date hereof.
- If, at any time during the term of this Agreement, BellSouth is unable to contact Think 12 pursuant to the Notices provision hereof or any other contact information provided by Think 12 under this Agreement, and there are no active services being provisioned under this Agreement, then BellSouth may, at its discretion, terminate this Agreement, without any liability whatsoever, upon sending of notification to Think 12 pursuant to the Notices section hereof. Furthermore, if after eighteen (18) months following the Effective Date of this Agreement Think 12 has no active services pursuant to this Agreement, BellSouth may terminate this Agreement, without any liability to BellSouth, upon notification to Think 12 pursuant to the Notices section hereof.
- 2.5 In addition to as otherwise set forth in this Agreement, BellSouth reserves the right to suspend access to ordering systems, refuse to process additional or pending applications for service, or terminate service in the event of prohibited, unlawful or improper use of BellSouth's facilities or service, abuse of BellSouth's facilities or any other material breach of this Agreement, and all monies owed on all outstanding invoices shall become due. In such event, Think 12 is solely responsible for notifying its customers of any discontinuance of service.

3 Nondiscriminatory Access

When Think 12 purchases Telecommunications Services from BellSouth pursuant to Attachment 1 of this Agreement for the purposes of resale to customers, such services shall be equal in quality, subject to the same conditions, and provided within the same provisioning time intervals that BellSouth provides to others, including its customers. To the extent technically feasible, the quality of a Network Element, as well as the quality of the access to such Network Element provided by BellSouth to Think 12 shall be at least equal to that which BellSouth provides to itself and shall be the same for all Telecommunications carriers requesting access to that Network Element. The quality of the interconnection between the network of BellSouth and the network of Think 12 shall be at a level that is equal to that which BellSouth provides itself, a subsidiary, an Affiliate, or any other party. The interconnection facilities shall be designed to meet the same technical criteria and service standards that are used within BellSouth's network and shall extend to a consideration of service quality as perceived by BellSouth's customers and service quality as perceived by Think 12.

Version: 4Q06 Standard ICA

4 Court Ordered Requests for Call Detail Records and Other Subscriber Information

- 4.1 Subpoenas Directed to BellSouth. Where BellSouth provides resold services for Think 12, BellSouth shall respond to subpoenas and court ordered requests delivered directly to BellSouth for the purpose of providing call detail records when the targeted telephone numbers belong to Think 12 customers. Billing for such requests will be generated by BellSouth and directed to the law enforcement agency initiating the request. BellSouth shall maintain such information for Think 12 customers for the same length of time it maintains such information for its own customers.
- 4.2 <u>Subpoenas Directed to Think 12.</u> Where BellSouth is providing resold services to Think 12, then Think 12 agrees that in those cases where Think 12 receives subpoenas or court ordered requests regarding targeted telephone numbers belonging to Think 12 customers, and where Think 12 does not have the requested information, Think 12 will advise the law enforcement agency initiating the request to redirect the subpoena or court ordered request to BellSouth for handling in accordance with Section 4.1 above.
- In all other instances, where either Party receives a request for information involving the other Party's customer, the Party receiving the request will advise the law enforcement agency initiating the request to redirect such request to the other Party.

5 Liability and Indemnification

- 5.1 Think 12 Liability. In the event that Think 12 consists of two (2) or more separate entities as set forth in this Agreement and/or any Amendments hereto, or any third party places orders under this Agreement using Think 12's company codes or identifiers, all such entities shall be jointly and severally liable for the obligations of Think 12 under this Agreement.
- 5.2 <u>Liability for Acts or Omissions of Third Parties.</u> BellSouth shall not be liable to Think 12 for any act or omission of another entity providing any services to Think 12.
- Except for any indemnification obligations of the Parties hereunder, each Party's liability to the other for any loss, cost, claim, injury, liability or expense, including reasonable attorneys' fees relating to or arising out of any cause whatsoever, whether based in contract, negligence or other tort, strict liability or otherwise, relating to the performance of this Agreement, shall not exceed a credit for the actual cost of the services or functions not performed or improperly performed. Any amounts paid to Think 12 pursuant to Attachment 9 hereof shall be credited against any damages otherwise payable to Think 12 pursuant to this Agreement.

Version: 4Q06 Standard ICA

- Limitations in Tariffs. A Party may, in its sole discretion, provide in its tariffs and contracts with its customers and third parties that relate to any service, product or function provided or contemplated under this Agreement, that to the maximum extent permitted by Applicable Law, such Party shall not be liable to the customer or third party for (i) any loss relating to or arising out of this Agreement, whether in contract, tort or otherwise, that exceeds the amount such Party would have charged that applicable person for the service, product or function that gave rise to such loss and (ii) consequential damages. To the extent that a Party elects not to place in its tariffs or contracts such limitations of liability, and the other Party incurs a loss as a result thereof, such Party shall, except to the extent caused by the other Party's gross negligence or willful misconduct, indemnify and reimburse the other Party for that portion of the loss that would have been limited had the first Party included in its tariffs and contracts the limitations of liability that such other Party included in its own tariffs at the time of such loss.
- 5.3.2 Neither BellSouth nor Think 12 shall be liable for damages to the other Party's terminal location, equipment or customer premises resulting from the furnishing of a service, including, but not limited to, the installation and removal of equipment or associated wiring, except to the extent caused by a Party's negligence or willful misconduct or by a Party's failure to ground properly a local loop after disconnection.
- 5.3.3 Under no circumstance shall a Party be responsible or liable for indirect, incidental, or consequential damages, including, but not limited to, economic loss or lost business or profits, damages arising from the use or performance of equipment or software, or the loss of use of software or equipment, or accessories attached thereto, delay, error, or loss of data. In connection with this limitation of liability, each Party recognizes that the other Party may, from time to time, provide advice, make recommendations, or supply other analyses related to the services or facilities described in this Agreement, and, while each Party shall use diligent efforts in this regard, the Parties acknowledge and agree that this limitation of liability shall apply to provision of such advice, recommendations, and analyses.
- To the extent any specific provision of this Agreement purports to impose liability, or limitation of liability, on either Party different from or in conflict with the liability or limitation of liability set forth in this Section, then with respect to any facts or circumstances covered by such specific provisions, the liability or limitation of liability contained in such specific provision shall apply.
- Indemnification for Certain Claims. Except as otherwise set forth in this Agreement and except to the extent caused by the indemnified Party's gross negligence or willful misconduct, the Party providing services hereunder, its Affiliates and its parent company, shall be indemnified, defended and held harmless by the Party receiving services hereunder against any claim, loss or damage arising from the receiving Party's use of the services provided under this Agreement pertaining to (1) claims for libel, slander or invasion of privacy arising from the content of the receiving Party's own communications, or (2) any claim, loss or

Version: 4Q06 Standard ICA

damage claimed by any third party (including, but not limited to, a customer of the Party receiving services) arising from the third party's use or reliance on and arising from the Party receiving services use or reliance on the providing Party's services, actions, duties, or obligations arising out of this Agreement.

5.5 <u>Disclaimer.</u> EXCEPT AS SPECIFICALLY PROVIDED TO THE CONTRARY IN THIS AGREEMENT, NEITHER PARTY MAKES ANY REPRESENTATIONS OR WARRANTIES TO THE OTHER PARTY CONCERNING THE SPECIFIC QUALITY OF ANY SERVICES, OR FACILITIES PROVIDED UNDER THIS AGREEMENT. THE PARTIES DISCLAIM, WITHOUT LIMITATION, ANY WARRANTY OR GUARANTEE OF MERCHANTABILITY OR FITNESS FOR A PARTICULAR PURPOSE, ARISING FROM COURSE OF PERFORMANCE, COURSE OF DEALING, OR FROM USAGES OF TRADE.

6 Intellectual Property Rights and Indemnification

No License. Except as expressly set forth in Section 6.2 below, no patent, copyright, trademark or other proprietary right is licensed, granted or otherwise transferred by this Agreement. The Parties are strictly prohibited from any use, including but not limited to, in the selling, marketing, promoting or advertising of telecommunications services, of any name, service mark, logo or trademark (collectively, the "Marks") of the other Party. The Marks include those Marks owned directly by a Party or its Affiliate(s) and those Marks that a Party has a legal and valid license to use. The Parties acknowledge that they are separate and distinct and that each provides a separate and distinct service and agree that neither Party may, expressly or impliedly, state, advertise or market that it is or offers the same service as the other Party or engage in any other activity that may result in a likelihood of confusion between its own service and the service of the other Party.

Version: 4Q06 Standard ICA

6.2 Ownership of Intellectual Property. Any intellectual property that originates from or is developed by a Party shall remain the exclusive property of that Party. Except for a limited, non-assignable, non-exclusive, non-transferable license to use patents or copyrights to the extent necessary for the Parties to use any facilities or equipment (including software) or to receive any service solely as provided under this Agreement, no license in patent, copyright, trademark or trade secret, or other proprietary or intellectual property right, now or hereafter owned, controlled or licensable by a Party, is granted to the other Party. Neither shall it be implied nor arise by estoppel. Any trademark, copyright or other proprietary notices appearing in association with the use of any facilities or equipment (including software) shall remain on the documentation, material, product, service, equipment or software. It is the responsibility of each Party to ensure at no additional cost to the other Party that it has obtained any necessary licenses in relation to intellectual property of third Parties used in its network that may be required to enable the other Party to use any facilities or equipment (including software), to receive any service, or to perform its respective obligations under this Agreement.

6.3 <u>Intellectual Property Remedies</u>

6.3.1 <u>Indemnification.</u> The Party providing a service pursuant to this Agreement will defend the Party receiving such service or data provided as a result of such service against claims of infringement arising solely from the use by the receiving Party of such service in the manner contemplated under this Agreement and will indemnify the receiving Party for any damages awarded based solely on such claims in accordance with Section 5 above.

6.3.2 <u>Claim of Infringement</u>

- 6.3.2.1 In the event that use of any facilities or equipment (including software), becomes, or in the reasonable judgment of the Party who owns the affected network is likely to become, the subject of a claim, action, suit, or proceeding based on intellectual property infringement, then said Party, promptly and at its sole expense and sole option, but subject to the limitations of liability set forth below, shall:
- 6.3.2.2 modify or replace the applicable facilities or equipment (including software) while maintaining form and function, or
- 6.3.2.3 obtain a license sufficient to allow such use to continue.
- In the event Sections 6.3.2.2 or 6.3.2.3 above are commercially unreasonable, then said Party may terminate, upon reasonable notice, this contract with respect to use of, or services provided through use of, the affected facilities or equipment (including software), but solely to the extent required to avoid the infringement claim.
- 6.3.3 <u>Exception to Obligations.</u> Neither Party's obligations under this Section shall apply to the extent the infringement is caused by: (i) modification of the facilities or

Version: 4Q06 Standard ICA

equipment (including software) by the indemnitee; (ii) use by the indemnitee of the facilities or equipment (including software) in combination with equipment or facilities (including software) not provided or authorized by the indemnitor, provided the facilities or equipment (including software) would not be infringing if used alone; (iii) conformance to specifications of the indemnitee which would necessarily result in infringement; or (iv) continued use by the indemnitee of the affected facilities or equipment (including software) after being placed on notice to discontinue use as set forth herein.

- 6.3.4 <u>Exclusive Remedy.</u> The foregoing shall constitute the Parties' sole and exclusive remedies and obligations with respect to a third party claim of intellectual property infringement arising out of the conduct of business under this Agreement.
- 6.3.5 <u>Dispute Resolution.</u> Any claim arising under Sections 6.1 and 6.2 above shall be excluded from the dispute resolution procedures set forth in Section 8 below and shall be brought in a court of competent jurisdiction.

7 Proprietary and Confidential Information

- 7.1 Proprietary and Confidential Information. It may be necessary for BellSouth and Think 12, each as the "Discloser," to provide to the other Party, as "Recipient," certain proprietary and confidential information (including trade secret information) including but not limited to technical, financial, marketing, staffing and business plans and information, strategic information, proposals, request for proposals, specifications, drawings, maps, prices, costs, costing methodologies, procedures, processes, business systems, software programs, techniques, customer account data, call detail records and like information (collectively the "Information"). All such Information conveyed in writing or other tangible form shall be clearly marked with a confidential or proprietary legend. Information conveyed orally by the Discloser to Recipient shall be designated as proprietary and confidential at the time of such oral conveyance, shall be reduced to writing by the Discloser within forty-five (45) days thereafter, and shall be clearly marked with a confidential or proprietary legend.
- Ose and Protection of Information. Recipient agrees to protect such Information of the Discloser provided to Recipient from whatever source from distribution, disclosure or dissemination to anyone except employees consultants, contractors and agents of Recipient or its Affiliates with a need to know such Information solely in conjunction with Recipient's analysis of the Information and for no other purpose except as authorized herein or as otherwise authorized in writing by the Discloser. Recipients may make tangible or electronic copies, notes, summaries or extracts of Information only as necessary for use as authorized herein. All tangible or electronic copies, notes, summaries or extracts must be marked with the same confidential and proprietary notice as appears on the original. Information remains at all times the property of Discloser. Upon Discloser's request, all or any requested portion of the Information (including, but not limited to, tangible and electronic copies, notes, summaries or extracts of any Information)

Version: 4Q06 Standard ICA

will be promptly returned to Discloser or destroyed, and Recipient will provide Discloser with written certification stating that such information has been returned or destroyed.

7.3 <u>Exceptions</u>

- 7.3.1 Recipient will not have an obligation to protect any portion of the Information which:
- 7.3.2 (a) is made publicly available by the Discloser or lawfully by a nonparty to this Agreement; (b) is lawfully obtained by Recipient from any source other than Discloser; (c) is previously known to Recipient without an obligation to keep it confidential; or (d) is released from the terms of this Agreement by Discloser upon written notice to Recipient.
- Recipient agrees to use the Information solely for the purposes of negotiations pursuant to 47 U.S.C. § 251 or in performing its obligations under this Agreement and for no other entity or purpose, except as may be otherwise agreed to in writing by the Parties. Nothing herein shall prohibit Recipient from providing information requested by the FCC or a state regulatory agency with jurisdiction over this matter, or to support a request for arbitration or an allegation of failure to negotiate in good faith.
- 7.5 Recipient agrees not to publish or use the Information for any advertising, sales or marketing promotions, press releases, or publicity matters that refer either directly or indirectly to the Information or to the Discloser or any of its affiliated companies.
- 7.6 The disclosure of Information neither grants nor implies any license to the Recipient under any trademark, patent, copyright, application or other intellectual property right that is now or may hereafter be owned by the Discloser.
- 7.7 <u>Survival of Confidentiality Obligations.</u> The Parties' rights and obligations under this Section 7 shall survive and continue in effect until two (2) years after the expiration or termination date of this Agreement with regard to all Information exchanged during the term of this Agreement. Thereafter, the Parties' rights and obligations hereunder survive and continue in effect with respect to any Information that is a trade secret under applicable law.

8 Resolution of Disputes

Except as otherwise stated in this Agreement, if any dispute arises as to the interpretation of any provision of this Agreement or as to the proper implementation of this Agreement, the aggrieved Party, if it elects to pursue resolution of the dispute, shall petition the Commission for a resolution of the dispute. However, each Party reserves any rights it may have to seek judicial review of any ruling made by the Commission concerning this Agreement.

Version: 4Q06 Standard ICA

9 Taxes

- 9.1 <u>Definition.</u> For purposes of this Section, the terms "taxes" and "fees" shall include but not be limited to federal, state or local sales, use, excise, gross receipts or other taxes or tax-like fees of whatever nature and however designated (including tariff surcharges and any fees, charges or other payments, contractual or otherwise, for the use of public streets or rights of way, whether designated as franchise fees or otherwise) imposed, or sought to be imposed, on or with respect to the services furnished hereunder or measured by the charges or payments therefor, excluding any taxes levied on income.
- 9.2 <u>Taxes and Fees Imposed Directly On Either Providing Party or Purchasing Party</u>
- 9.2.1 Taxes and fees imposed on the providing Party, which are not permitted or required to be passed on by the providing Party to its customer, shall be borne and paid by the providing Party.
- 9.2.2 Taxes and fees imposed on the purchasing Party, which are not required to be collected and/or remitted by the providing Party, shall be borne and paid by the purchasing Party.
- 9.3 <u>Taxes and Fees Imposed on Purchasing Party But Collected And Remitted By Providing Party</u>
- 9.3.1 Taxes and fees imposed on the purchasing Party shall be borne by the purchasing Party, even if the obligation to collect and/or remit such taxes or fees is placed on the providing Party.
- 9.3.2 To the extent permitted by applicable law, any such taxes and/or fees shall be shown on applicable billing documents between the Parties. Notwithstanding the foregoing, the purchasing Party shall remain liable for any such taxes and fees regardless of whether they are actually billed by the providing Party at the time that the respective service is billed.
- 9.3.3 If the purchasing Party determines that in its opinion any such taxes or fees are not applicable, the providing Party shall not bill such taxes or fees to the purchasing Party if the purchasing Party provides written certification, reasonably satisfactory to the providing Party, stating that it is exempt or otherwise not subject to the tax or fee, setting forth the basis therefor, and satisfying any other requirements under applicable law. If any authority seeks to collect any such tax or fee that the purchasing Party has determined and certified not to be applicable, or any such tax or fee that was not billed by the providing Party, the purchasing Party may contest the same in good faith, at its own expense. In any such contest, the purchasing Party shall promptly furnish the providing Party with copies of all fillings in any proceeding, protest, or legal challenge, all rulings issued in connection therewith, and all correspondence between the purchasing Party and the taxing authority.

Version: 4Q06 Standard ICA

- 9.3.4 In the event that all or any portion of an amount sought to be collected must be paid in order to contest the imposition of any such tax or fee, or to avoid the existence of a lien on the assets of the providing Party during the pendency of such contest, the purchasing Party shall be responsible for such payment and shall be entitled to the benefit of any refund or recovery. The purchasing Party shall have the right to contest, at its own expense, any such tax or fee that it believes is not applicable or was paid by it in error. If requested in writing by the purchasing Party, the providing Party shall facilitate such contest either by assigning to the purchasing Party its right to claim a refund of such tax or fee, if such an assignment is permitted under applicable law, or, if an assignment is not permitted, by filing and pursuing a claim for refund on behalf of the purchasing Party but at the purchasing Party's expense.
- 9.3.5 If it is ultimately determined that any additional amount of such a tax or fee is due to the imposing authority, the purchasing Party shall pay such additional amount, including any interest and penalties thereon.
- 9.3.6 Notwithstanding any provision to the contrary, the purchasing Party shall protect, indemnify and hold harmless (and defend at the purchasing Party's expense) the providing Party from and against any such tax or fee, interest or penalties thereon, or other charges or payable expenses (including reasonable attorney fees) with respect thereto, which are incurred by the providing Party in connection with any claim for or contest of any such tax or fee.
- 9.3.7 Each Party shall notify the other Party in writing of any assessment, proposed assessment or other claim for any additional amount of such a tax or fee by a taxing authority; provided, however, that the failure of a Party to provide notice shall not relieve the other Party of any obligations hereunder.
- 9.4 <u>Taxes and Fees Imposed on Providing Party But Passed On To Purchasing Party</u>
- 9.4.1 Taxes and fees imposed on the providing Party, which are permitted or required to be passed on by the providing Party to its customer, shall be borne by the purchasing Party.
- 9.4.2 To the extent permitted by applicable law, any such taxes and/or fees shall be shown on applicable billing documents between the Parties. Notwithstanding the foregoing, the purchasing Party shall remain liable for any such taxes and fees regardless of whether they are actually billed by the providing Party at the time that the respective service is billed.
- 9.4.3 If the purchasing Party disagrees with the providing Party's determination as to the application of or basis for any such tax or fee, the Parties shall consult with respect to the imposition and billing of such tax or fee. Notwithstanding the foregoing, the providing Party shall retain ultimate responsibility for determining whether and to what extent any such taxes or fees are applicable, and the purchasing Party shall abide by such determination and pay such taxes or fees to the providing Party.

Version: 4Q06 Standard ICA

The providing Party shall further retain ultimate responsibility for determining whether and how to contest the imposition of such taxes and fees; provided, however, that any such contest undertaken at the request of the purchasing Party shall be at the purchasing Party's expense.

- 9.4.4 In the event that all or any portion of an amount sought to be collected must be paid in order to contest the imposition of any such tax or fee, or to avoid the existence of a lien on the assets of the providing Party during the pendency of such contest, the purchasing Party shall be responsible for such payment and shall be entitled to the benefit of any refund or recovery. The purchasing Party shall have the right to contest, at its own expense, any such tax or fee that it believes is not applicable or was paid by it in error. If requested in writing by the purchasing Party, the providing Party shall facilitate such contest either by assigning to the purchasing Party its right to claim a refund of such tax or fee, if such an assignment is permitted under applicable law, or, if an assignment is not permitted, by filing and pursuing a claim for refund on behalf of the purchasing Party but at the purchasing Party's expense.
- 9.4.5 If it is ultimately determined that any additional amount of such a tax or fee is due to the imposing authority, the purchasing Party shall pay such additional amount, including any interest and penalties thereon.
- 9.4.6 Notwithstanding any provision to the contrary, the purchasing Party shall protect, indemnify and hold harmless (and defend at the purchasing Party's expense) the providing Party from and against any such tax or fee, interest or penalties thereon, or other charges or payable expenses (including reasonable attorneys' fees) with respect thereto, which are incurred by the providing Party in connection with any claim for or contest of any such tax or fee.
- 9.4.7 Each Party shall notify the other Party in writing of any assessment, proposed assessment or other claim for any additional amount of such a tax or fee by a taxing authority; provided, however, that the failure of a Party to provide notice shall not relieve the other Party of any obligations hereunder.
- 9.5 <u>Additional Provisions Applicable to All Taxes and Fees</u>
- 9.5.1 In any contest of a tax or fee by one Party, the other Party shall cooperate fully by providing records, testimony and such additional information or assistance as may reasonably be necessary to pursue the contest. Further, the other Party shall be reimbursed for any reasonable and necessary out-of-pocket copying and travel expenses incurred in assisting in such contest.
- 9.5.2 Notwithstanding any provision of this Agreement to the contrary, any administrative, judicial, or other proceeding concerning the application or amount of a tax or fee shall be maintained in accordance with the provisions of this Section and any applicable federal, state or local law governing the resolution of such disputed tax or fee; and under no circumstances shall either Party have the right to

Version: 4Q06 Standard ICA

bring a dispute related to the application or amount of a tax or fee before a regulatory authority.

10 Force Majeure

In the event performance of this Agreement, or any obligation hereunder, is either directly or indirectly prevented, restricted, or interfered with by reason of fire, flood, earthquake or like acts of God, wars, revolution, civil commotion, explosion, acts of public enemy, embargo, acts of the government in its sovereign capacity, labor difficulties, including without limitation, strikes, slowdowns, picketing, or boycotts, unavailability of equipment from vendor, changes requested by Think 12, or any other circumstances beyond the reasonable control and without the fault or negligence of the Party affected, the Party affected shall be excused from such performance on a day-to-day basis to the extent of such prevention, restriction, or interference (and the other Party shall likewise be excused from performance of its obligations on a day-to-day basis until the delay, restriction or interference has ceased); provided, however, that the Party so affected shall use diligent efforts to avoid or remove such causes of non-performance and both Parties shall proceed whenever such causes are removed or cease. The Party affected shall provide notice of the Force Majeure event within a reasonable period of time following such an event.

11 Adoption of Agreements

Pursuant to 47 U.S.C. § 252(i) and 47 C.F.R. § 51.809, BellSouth shall make available to Think 12 any entire interconnection agreement filed and approved pursuant to 47 U.S.C. § 252. The adopted agreement shall apply to the same states as the agreement that was adopted, and the term of the adopted agreement shall expire on the same date as set forth in the agreement that was adopted.

12 Modification of Agreement

12.1 If Think 12 changes its name or makes changes to its company structure or identity due to a merger, acquisition, transfer or any other reason, it is the responsibility of Think 12 to notify BellSouth of said change, request that an amendment to this Agreement, if necessary, be executed to reflect said change and notify the Commission of such modification of company structure in accordance with the state rules governing such modification in company structure if applicable. Additionally, Think 12 shall provide BellSouth with any necessary supporting documentation, which may include, but is not limited to, a credit application, Application for Master Account, proof of authority to provide telecommunications services, the appropriate Operating Company Number (OCN) for each state as assigned by National Exchange Carrier Association (NECA), Carrier Identification Code (CIC), Access Customer Name and Abbreviation (ACNA), BellSouth's blanket form letter of authority (LOA), Misdirected Number form and a tax exemption certificate.

Version: 4Q06 Standard ICA

- 12.2 No modification, amendment, supplement to, or waiver of the Agreement or any of its provisions shall be effective and binding upon the Parties unless it is made in writing and duly signed by the Parties.
- In the event that any effective legislative, regulatory, judicial or other legal action materially affects any material terms of this Agreement, or the ability of Think 12 or BellSouth to perform any material terms of this Agreement, Think 12 or BellSouth may, on thirty (30) days' written notice, require that such terms be renegotiated, and the Parties shall renegotiate in good faith such mutually acceptable new terms as may be required. In the event that such new terms are not renegotiated within forty-five (45) days after such notice, and either Party elects to pursue resolution of such amendment such Party shall pursue the dispute resolution process set forth in Section 8 above.

13 Legal Rights

Execution of this Agreement by either Party does not confirm or imply that the executing Party agrees with any decision(s) issued pursuant to the Telecommunications Act of 1996 and the consequences of those decisions on specific language in this Agreement. Neither Party waives its rights to appeal or otherwise challenge any such decision(s) and each Party reserves all of its rights to pursue any and all legal and/or equitable remedies, including appeals of any such decision(s).

14 Indivisibility

Subject to Section 15 below, the Parties intend that this Agreement be indivisible and nonseverable, and each of the Parties acknowledges that it has assented to all of the covenants and promises in this Agreement as a single whole and that all of such covenants and promises, taken as a whole, constitute the essence of the contract. Without limiting the generality of the foregoing, each of the Parties acknowledges that any provision by BellSouth of collocation space under this Agreement is solely for the purpose of facilitating the provision of other services under this Agreement as set forth in Attachment 4. The Parties further acknowledge that this Agreement is intended to constitute a single transaction and that the obligations of the Parties under this Agreement are interdependent.

15 Severability

If any provision of this Agreement, or part thereof, shall be held invalid or unenforceable in any respect, the remainder of the Agreement or provision shall not be affected thereby, provided that the Parties shall negotiate in good faith to reformulate such invalid provision, or part thereof, or related provision, to reflect as closely as possible the original intent of the parties, consistent with applicable law, and to effectuate such portions thereof as may be valid without defeating the intent of such provision. In the event the Parties are unable to mutually negotiate such replacement language, either Party may elect to pursue the dispute resolution process set forth in Section 8 above.

Version: 4Q06 Standard ICA

16 Non-Waivers

A failure or delay of either Party to enforce any of the provisions hereof, to exercise any option which is herein provided, or to require performance of any of the provisions hereof shall in no way be construed to be a waiver of such provisions or options, and each Party, notwithstanding such failure, shall have the right thereafter to insist upon the performance of any and all of the provisions of this Agreement.

17 Governing Law

Where applicable, this Agreement shall be governed by and construed in accordance with federal and state substantive telecommunications law, including rules and regulations of the FCC and appropriate Commission. In all other respects, this Agreement shall be governed by and construed and enforced in accordance with the laws of the State of Georgia without regard to its conflict of laws principles.

18 Assignments and Transfers

- 18.1 Any assignment by either Party to any entity of any right, obligation or duty, or of any other interest hereunder, in whole or in part, without the prior written consent of the other Party shall be void. The assignee must provide evidence of a Commission approved certification to provide Telecommunications Service in each state that Think 12 is entitled to provide Telecommunications Service. After BellSouth's consent, the Parties shall amend this Agreement to reflect such assignments and shall work cooperatively to implement any changes required due to such assignment. All obligations and duties of any Party under this Agreement shall be binding on all successors in interest and assigns of such Party. No assignment or delegation hereof shall relieve the assignor of its obligations under this Agreement in the event that the assignee fails to perform such obligations. Notwithstanding anything to the contrary in this Section, Think 12 shall not be permitted to assign this Agreement in whole or in part to any entity unless either (1) Think 12 pays all bills, past due and current, under this Agreement, or (2) Think 12's assignee expressly assumes liability for payment of such bills.
- In the event that Think 12 desires to transfer any services hereunder to another provider of Telecommunications Service, or Think 12 desires to assume hereunder any services provisioned by BellSouth to another provider of Telecommunications Service, such transfer of services shall be subject to separately negotiated rates, terms and conditions.

19 Notices

19.1 Every notice, consent or approval of a legal nature, required or permitted by this Agreement shall be in writing and shall be delivered either by hand, by overnight courier or by US mail postage prepaid, or email if an email address is listed below, addressed to:

Version: 4Q06 Standard ICA

BellSouth Telecommunications, Inc.

BellSouth Local Contract Manager 600 North 19th Street, 10th floor Birmingham, AL 35203

and

Business Markets Attorney Suite 4300 675 West Peachtree Street Atlanta, GA 30375

Think 12 Corporation dba Hello Depot

James Park 1530 Barclay Boulevard Buffalo Gove, Il 60089 Email: james.park@hellodepot.com

or at such other address as the intended recipient previously shall have designated by written notice to the other Party.

- Unless otherwise provided in this Agreement, notice by mail shall be effective on the date it is officially recorded as delivered by return receipt or equivalent, and in the absence of such record of delivery, it shall be presumed to have been delivered the fifth day, or next business day after the fifth day, after it was deposited in the mails.
- 19.3 Notwithstanding the above, BellSouth will post to BellSouth's Interconnection Web site changes to business processes and policies and shall post to BellSouth's Interconnection Web site or submit through applicable electronic systems, other service and business related notices not requiring an amendment to this Agreement.

20 Rule of Construction

No rule of construction requiring interpretation against the drafting Party hereof shall apply in the interpretation of this Agreement.

21 Headings of No Force or Effect

The headings of Articles and Sections of this Agreement are for convenience of reference only, and shall in no way define, modify or restrict the meaning or interpretation of the terms or provisions of this Agreement.

Version: 4Q06 Standard ICA

Multiple Counterparts

This Agreement may be executed in multiple counterparts, each of which shall be deemed an original, but all of which shall together constitute but one and the same document.

Filing of Agreement

This Agreement, and any amendments hereto, shall be filed with the appropriate state regulatory agency pursuant to the requirements of Section 252 of the Act, or as otherwise required by the state and the Parties shall share equally in any applicable fees. Notwithstanding the foregoing, this Agreement shall not be submitted for approval by the appropriate state regulatory agency unless and until such time as Think 12 is duly certified as a local exchange carrier in such state, except as otherwise required by a Commission.

24 Compliance with Law

The Parties have negotiated their respective rights and obligations pursuant to substantive Federal and State Telecommunications law and this Agreement is intended to memorialize the Parties' mutual agreement with respect to each Party's rights and obligations under the Act and applicable FCC and Commission orders, rules and regulations. Nothing contained herein, nor any reference to applicable rules and orders, is intended to expand on the Parties' rights and obligations as set forth herein. This Agreement also contains certain provisions that were negotiated without regard to the Parties' obligations as set forth Section 251 of the Act. To the extent the provisions of this Agreement differ from the provisions of any Federal or State Telecommunications statute, rule or order in effect as of the execution of this Agreement, this Agreement shall control. Each Party shall comply at its own expense with all other laws of general applicability.

25 Necessary Approvals

Each Party shall be responsible for obtaining and keeping in effect all approvals from, and rights granted by, governmental authorities, building and property owners, other carriers, and any other persons that may be required in connection with the performance of its obligations under this Agreement. Each Party shall reasonably cooperate with the other Party in obtaining and maintaining any required approvals and rights for which such Party is responsible.

26 Good Faith Performance

Each Party shall act in good faith in its performance under this Agreement and, in each case in which a Party's consent or agreement is required or requested hereunder, such Party shall not unreasonably withhold or delay such consent or agreement.

27 Rates

Think 12 shall pay the charges set forth in this Agreement. In the event that BellSouth is unable to bill the applicable rate or no rate is established or included in this Agreement for any services provided pursuant to this Agreement, BellSouth reserves the right to back bill Think 12 for such rate or for the difference between

Version: 4Q06 Standard ICA

the rate actually billed and the rate that should have been billed pursuant to this Agreement; provided, however, that subject to Think 12's agreement to the limitation regarding billing disputes as described in Section 2.2 of Attachment 7 hereof, BellSouth shall not back bill any amounts for services rendered more than twelve (12) months prior to the date that the charges or additional charges for such services are actually billed. Notwithstanding the foregoing, both Parties recognize that situations may exist which could necessitate back billing beyond twelve (12) months. These exceptions are:

- Charges connected with jointly provided services whereby meet point billing guidelines require either Party to rely on records provided by a third party and such records have not been provided in a timely manner;
- Charges incorrectly billed due to erroneous information supplied by the non-billing Party;
- Charges for which a regulatory body has granted, or a regulatory change permits, the billing Party the authority to back bill.
- To the extent a rate element is omitted or no rate is established, BellSouth has the right not to provision such service until the Agreement is amended to include such rate.
- To the extent Think 12 requests services not included in this Agreement, such services shall be provisioned pursuant to the rates, terms and conditions set forth in the applicable tariffs or a separately negotiated Agreement, unless the Parties agree to amend this Agreement to include such service prospectively.

28 Rate True-Up

- 28.1 This section applies to rates that are expressly subject to true-up.
- The rates shall be trued-up, either up or down, based on final prices determined either by further agreement between the Parties, or by a final and effective order of the Commission. The Parties shall implement the true-up by comparing the actual volumes and demand for each item, together with the rates for each item, with the final prices determined for each item. Each Party shall keep its own records upon which the true-up can be based, and any final payment from one Party to the other shall be in an amount agreed upon by the Parties based on such records. In the event of any discrepancy between the records or disagreement between the Parties regarding the amount of such true-up, the dispute shall be subject to the dispute resolution process set forth in this Agreement.
- A final and effective order of the Commission that forms the basis of a true-up shall be based upon cost studies submitted by either or both Parties to the

Version: 4Q06 Standard ICA

Commission and shall be binding upon BellSouth and Think 12 specifically or upon all carriers generally, such as a generic cost proceeding.

29 Survival

The Parties' obligations under this Agreement which by their nature are intended to continue beyond the termination or expiration of this Agreement shall survive the termination or expiration of this Agreement.

30 Entire Agreement

30.1 This Agreement means the General Terms and Conditions, the Attachments hereto and all documents identified therein, as such may be amended from time to time and which are incorporated herein by reference, all of which, when taken together, are intended to constitute one indivisible agreement. This Agreement sets forth the entire understanding and supersedes prior agreements between the Parties relating to the subject matter contained in this Agreement and merges all prior discussions between them. Any orders placed under prior agreements between the Parties shall be governed by the terms of this Agreement and Think 12 acknowledges and agrees that any and all amounts and obligations owed for services provisioned or orders placed under prior agreements between the Parties, related to the subject matter hereof, shall, as of the Effective Date, be due and owing under this Agreement and be governed by the terms and conditions of this Agreement as if such services or orders were provisioned or placed under this Agreement. Neither Party shall be bound by any definition, condition, provision, representation, warranty, covenant or promise other than as expressly stated in this Agreement or as is contemporaneously or subsequently set forth in writing and executed by a duly authorized officer or representative of the Party to be bound thereby.

30.2 Any reference throughout this Agreement to a tariff, industry guideline, BellSouth's technical guideline or reference, BellSouth business rule, guide or other such document containing processes or specifications applicable to the services provided pursuant to this Agreement, shall be construed to refer to only those provisions thereof that are applicable to these services, and shall include any successor or replacement versions thereof, all as they are amended from time to time and all of which are incorporated herein by reference, and may be found at BellSouth's Interconnection Web site at: www.interconnection.bellsouth.com. References to state tariffs throughout this Agreement shall be to the tariff for the state in which the services were provisioned; provided, however, that in any state where certain BellSouth services or tariff provisions have been or become deregulated or detariffed, any reference in this Agreement to a detariffed or deregulated service or provision of such tariff shall be deemed to refer to the service description, price list or other agreement pursuant to which BellSouth provides such services as a result of detariffing or deregulation.

Version: 4Q06 Standard ICA

General Terms and Conditions Signature Page

Date: 01 - 24 - 07

IN WITNESS WHEREOF, the Parties have executed this Agreement the day and year written below.

BellSouth Telecommunications, Inc.	Think 12 Corporation dba Hello Depot	
By: Ginta E Shry	By: / Juff	
Name: Kristen E. Shore	Name: Colin Km	
Title: Director	Title: Director of Operation	

Version: 4Q06 Standard ICA 11/30/06

Attachment 1

Resale

Version: 4Q06 Standard ICA

Table of Contents

1.	Discount Rates	3
2.	Definition of Terms	3
3.	General Provisions	
4	BellSouth's Provision of Services to Think 12	
5.	Maintenance of Services	7
6.	Discontinuance of Service	7
7.	White Pages Listings	
8.	Operator Services (Operator Call Processing and Directory Assistance)	9
9.	Branding for Wholesale OCP and DA	11
10.	LIDB	11
11.	Revenue Accounting Office (RAO) Hosting	12
12.	Optional Daily Usage File (ODUF)	12
13.	Enhanced Optional Daily Usage File (EODUF)	12
Res	sale Restrictions	Exhibit A
Opt	otional Daily Usage File (ODUF)	Exhibit B
Enl	hanced Option Daily Usage File (EODUF)	Exhibit C
Res	sale Discounts and Rates	Exhibit D

Version: 4Q06 Standard ICA

RESALE

1. Discount Rates

- 1.1 The discounts rates applied to Think 12's purchases of BellSouth Telecommunications Services for the purpose of resale shall be as set forth in Exhibit D. Such discounts have been determined by the applicable Commission to reflect the costs avoided by BellSouth when selling a service for wholesale purposes.
- 1.2 The Telecommunications Services available for purchase by Think 12 for the purposes of resale to Think 12's customers shall be available at BellSouth's tariffed rates less the discount reflected in Exhibit D and subject to the exclusions and limitations in Exhibit A.

2. Definition of Terms

For purposes of this Attachment only, the following terms shall have the definitions as set forth below:

- 2.1 Customer of Record means the entity responsible for placing application for service; requesting additions, rearrangements, maintenance or discontinuance of service; payment in full of charges incurred such as nonrecurring, monthly recurring, toll, directory assistance, etc.
- 2.2 End User Customer Location means the physical location of the premises where a customer makes use of the Telecommunications Services.
- 2.3 New Services means functions, features or capabilities that are not currently offered by BellSouth. This includes packaging of existing services or combining a new function, feature or capability with an existing service.
- 2.4 Resale means an activity wherein a certificated CLEC, such as Think 12, subscribes to the retail Telecommunications Services of BellSouth and then offers those retail Telecommunications Services to the public.

3. General Provisions

- 3.1 All of the negotiated rates, terms and conditions set forth in this Attachment pertain to the resale of BellSouth's retail Telecommunications Services and other services specified in this Attachment. Subject to effective and applicable FCC and Commission rules and orders, BellSouth shall make available to Think 12 for resale those Telecommunications Services BellSouth makes available, pursuant to its General Subscriber Services Tariff (GSST) and Private Line Services Tariff, to customers who are not Telecommunications carriers.
- 3.1.1 When Think 12 provides Resale service in a cross boundary area (customer is physically located in a particular state and is served by a central office in an adjoining state) the rates, regulations and discounts for the state in which the serving central office is located will apply. Billing will be from the state in which the customer is located.

Version: 4Q06 Standard ICA

- Think 12 as a reseller of Lifeline and Link-Up Services hereby certifies that it has and will comply with the FCC requirements governing the Lifeline and Link-Up programs as set forth in 47 C.F.R. § 54.417(a) and (b). This includes the requirements set forth in BellSouth's GSST, Sections A3.31 and A4.7.
- 3.2.1 Think 12 shall maintain records to document FCC or applicable state eligibility and verification records to document compliance governing the Lifeline/Link-Up programs for the three (3) full preceding calendar years, and Think 12 shall provide such documentation to the FCC or it's Administrator upon request.
- 3.2.2 In Tennessee, if Think 12 does not resell Lifeline service to any end users, and if Think 12 agrees to order an appropriate Operator Services/Directory Assistance block as set forth in BellSouth's GSST, the discount shall be twenty-one point fifty-six percent (21.56%).
- 3.2.2.1 In the event Think 12 resells Lifeline service to any end user in Tennessee, BellSouth will begin applying the sixteen percent (16%) discount rate to all services. Upon Think 12 and BellSouth's implementation of a billing arrangement whereby a separate Master Account (Q-account) associated with a separate OCN is established for billing of Lifeline service end users, the discount shall be applied as set forth in Section 3.2.2 above for the non-Lifeline affected Master Account (Q-account).
- 3.2.2.2 Think 12 must provide written notification to BellSouth within thirty (30) days prior to either providing its own operator services/directory services or ordering the appropriate operator services/directory assistance blocking, to qualify for the higher discount rate of twenty-one point fifty-six percent (21.56%).
- 3.3 Think 12 may purchase resale services from BellSouth for its own use in operating its business. The resale discount will apply to those services under the following conditions:
- 3.3.1 Think 12 must resell services to other end users.
- 3.3.2 Think 12 cannot be a CLEC for the single purpose of selling to itself.
- 3.3.3 Think 12 will be the Customer of Record for all services purchased from BellSouth. Except as specified herein, BellSouth will take orders from, bill and receive payment from Think 12 for said services.
- 3.4 Think 12 will be BellSouth's single point of contact for all services purchased pursuant to this Agreement. BellSouth shall have no contact with the customer except to the extent provided for herein.
- 3.5 BellSouth will continue to bill the customer for any services that the customer specifies it wishes to receive directly from BellSouth. BellSouth maintains the right to serve directly any customer within the service area of Think 12. BellSouth will continue to market directly its own Telecommunications products and services and in doing so may establish independent relationships with customers of Think 12. Neither Party shall interfere with the right of any person or entity to obtain service directly from the other Party.
- 3.5.1 BellSouth will accept a request from another CLEC for conversion of the

Version: 4Q06 Standard ICA

customer's service from Think 12 to such other CLEC. Upon completion of the conversion BellSouth will notify Think 12 that such conversion has been completed.

- 3.5.2 When a customer of Think 12 or BellSouth elects to change his/her carrier to the other Party, both Parties agree to release the customer's service to the other Party concurrent with the due date of the service order, which shall be established based on the standard interval for the customer's requested service as set forth in the BellSouth Product and Services Interval Guide.
- 3.5.3 BellSouth and Think 12 will refrain from contacting an customer who has placed or whose selected carrier has placed on the customer's behalf an order to change the customer's service provider from BellSouth or Think 12 to the other Party until such time that the order for service has been completed.
- 3.6 Current telephone numbers may normally be retained by the customer and are assigned to the service furnished. However, neither Party nor the customer has a property right to the telephone number or any other call number designation associated with services furnished by BellSouth, and no right to the continuance of service through any particular central office. BellSouth reserves the right to change such numbers, or the central office designation associated with such numbers, or both, whenever BellSouth deems it necessary to do so in the conduct of its business and in accordance with BellSouth practices and procedures on a nondiscriminatory basis.
- 3.7 Service is furnished subject to the condition that it will not be used for any unlawful purpose.
- 3.8 Service will be discontinued if any law enforcement agency advises that the service being used is in violation of the law.
- 3.9 BellSouth can refuse service when it has grounds to believe that service will be used in violation of the law.
- 3.10 If Think 12 or its customers utilize a BellSouth resold Telecommunications Service in a manner other than that for which the service was originally intended as described in BellSouth's retail tariffs Think 12 has the responsibility to notify BellSouth. BellSouth will only provision and maintain said service consistent with the terms and conditions of the tariff describing said service.
- Facilities and/or equipment utilized by BellSouth to provide service to Think 12 remain the property of BellSouth.
- 3.12 Service Ordering and Operations Support Systems (OSS)
- 3.12.1 Think 12 must order services through resale interfaces, i.e., the Local Carrier Service Center (LCSC) and/or appropriate Complex Resale Support Group (CRSG) pursuant to this Agreement. Think 12 may submit a Local Service Request (LSR) electronically as set forth in Attachment 6. Service orders will be in a standard format designated by BellSouth.
- 3.12.2 BellSouth messaging services set forth in BellSouth's Messaging Service Re-Seller Information Package shall be made available for resale without the

Version: 4Q06 Standard ICA

wholesale discount.

- 3.13 BellSouth's Inside Wire Maintenance Service Plan is available for resale at rates, terms and conditions as set forth by BellSouth and without the wholesale discount.
- 3.14 In the event Think 12 acquires a customer whose service is provided pursuant to a BellSouth Special Assembly, BellSouth shall make available to Think 12 that Special Assembly at the wholesale discount at Think 12's option. Think 12 shall be responsible for all terms and conditions of such Special Assembly including but not limited to termination liability if applicable.
- 3.15 BellSouth shall provide 911/E911 for Think 12 customers in the same manner that it is provided to BellSouth customers. BellSouth shall provide and validate Think 12 customer information to the Public Safety Answering Point (PSAP). BellSouth shall use its service order process to update and maintain, on the same schedule that it uses for its customers, the Think 12 customer information in the Automatic Location Identification/Data Management System (ALI/DMS) databases used to support 911/E911 services.
- 3.16 Pursuant to 47 C.F.R. § 51.617, BellSouth shall bill to Think 12, and Think 12 shall pay, the End User Common Line (EUCL) charges identical to the EUCL charges BellSouth bills its customers.

4 BellSouth's Provision of Services to Think 12

- 4.1 Resale of BellSouth services shall be as follows:
- 4.1.1 The resale of Telecommunications Services shall be limited to users and uses conforming to the class of service restrictions.
- 4.1.2 Hotel and Hospital PBX services are the only Telecommunications Services available for resale to Hotel/Motel and Hospital customers, respectively. Similarly, Access Line Service for Customer Provided Coin Telephones is the only local service available for resale to Payphone Service Provider (PSP) customers. Shared Tenant Service customers can only be sold those local exchange access services available in BellSouth's GSST Section A23, Shared Tenant Service Section in the states of Florida, Georgia, North Carolina and South Carolina, and in A27 in the states of Alabama, Kentucky, Louisiana, Mississippi and Tennessee.
- 4.1.3 BellSouth reserves the right to periodically audit services purchased by Think 12 to establish authenticity of use. Such audit shall not occur more than once in a calendar year. Think 12 shall make any and all records and data available to BellSouth or BellSouth's auditors on a reasonable basis. BellSouth shall bear the cost of said audit. Any information provided by Think 12 for purposes of such audit shall be deemed Confidential Information pursuant to the General Terms and Conditions.
- 4.2 Subject to Exhibit A hereto, resold services can only be used in the same manner as specified in BellSouth's Tariffs. Resold services are subject to the same terms and conditions as are specified for such services when furnished to an individual

Version: 4Q06 Standard ICA

- customer of BellSouth in the appropriate section of BellSouth's Tariffs. Specific tariff features (e.g., a usage allowance per month) shall not be aggregated across multiple resold services.
- 4.3 If Think 12 cancels an order for resold services, any costs incurred by BellSouth in conjunction with provisioning of such order will be recovered in accordance with BellSouth's GSST and Private Line Services Tariffs.
- 4.4 Service Jointly Provisioned with an Independent Company or CLEC
- 4.4.1 BellSouth will in some instances provision resold services in accordance with BellSouth's GSST and Private Line Tariffs jointly with an Independent Company (ICO) or other CLEC.
- 4.4.2 When Think 12 assumes responsibility for such service, all terms and conditions defined in the Tariff will apply for services provided within the BellSouth service area only.
- 4.4.3 Service terminating in an ICO or other CLEC area will be provisioned and billed by the ICO or other CLEC directly to Think 12.
- 4.4.4 Think 12 must establish a billing arrangement with the ICO or other CLEC prior to assuming a customer account where such circumstances apply.
- 4.4.5 Specific guidelines regarding such services are available on the BellSouth Interconnection Web site.

5. Maintenance of Services

- 5.1 Services resold pursuant to this Attachment and BellSouth's GSST and Private Line Service Tariff and facilities and equipment provided by BellSouth shall be maintained by BellSouth.
- Think 12 or its customers may not rearrange, move, disconnect, remove or attempt to repair any facilities owned by BellSouth except with the written consent of BellSouth.
- 5.3 Think 12 accepts responsibility to notify BellSouth of situations that arise that may result in a service problem.
- Think 12 will contact the appropriate repair centers in accordance with procedures established by BellSouth.
- For all repair requests, Think 12 shall adhere to BellSouth's prescreening guidelines prior to referring the trouble to BellSouth.
- BellSouth reserves the right to contact Think 12's customers, if deemed necessary, for maintenance purposes.

6. Discontinuance of Service

- 6.1 The procedures for discontinuing service to a customer are as follows:
- 6.1.1 BellSouth will deny service to Think 12's customer on behalf of, and at the request of, Think 12. Upon restoration of the customer's service, restoral charges will apply and will be the responsibility of Think 12.

Version: 4Q06 Standard ICA

- 6.1.2 At the request of Think 12, BellSouth will disconnect a Think 12 customer.
- 6.1.3 All requests by Think 12 for denial or disconnection of a customer for nonpayment must be in writing.
- Think 12 will be made solely responsible for notifying the customer of the proposed disconnection of the service.
- 6.1.5 BellSouth will continue to process calls made to the Annoyance Call Center and will advise Think 12 when it is determined that annoyance calls are originated from one of its customer's locations. BellSouth shall be indemnified, defended and held harmless by Think 12 and/or the customer against any claim, loss or damage arising from providing this information to Think 12. It is the responsibility of Think 12 to take the corrective action necessary with its customer who make annoying calls. (Failure to do so will result in BellSouth's disconnecting the customer's service.)

7. White Pages Listings

- 7.1 BellSouth shall provide Think 12 and its end users access to white pages directory listings under the following terms:
- 7.1.1 <u>Listings.</u> Think 12 shall provide all new, changed and deleted listings on a timely basis and BellSouth or its agent will include Think 12 residential and business customer listings in the appropriate White Pages (residential and business) or alphabetical directories in the geographic areas covered by this Agreement. Directory listings will make no distinction between Think 12 and BellSouth customers. Think 12 shall provide listing information in accordance with the procedures set forth in The BellSouth Business Rules for Local Ordering found at BellSouth's Interconnection Services Web site.
- 7.1.2 <u>Unlisted/Non-Published Customers.</u> Think 12 will be required to provide to BellSouth the names, addresses and telephone numbers of all Think 12 customers who wish to be omitted from directories. Unlisted/Non-Published listings will be subject to the rates as set forth in BellSouth's GSST and shall not be subject to the wholesale discount.
- 7.1.3 <u>Inclusion of Think 12 Customers in Directory Assistance Database.</u> BellSouth will include and maintain Think 12 customer listings in BellSouth's Directory Assistance databases. Think 12 shall provide such Directory Assistance listings to BellSouth at no charge.
- 7.1.4 <u>Listing Information Confidentiality.</u> BellSouth will afford Think 12's directory listing information the same level of confidentiality that BellSouth affords its own directory listing information.
- 7.1.5 Additional and Designer Listings. Additional and designer listings will be offered by BellSouth at tariffed rates as set forth in BellSouth's GSST and shall not be subject to the wholesale discount.
- 7.1.6 Rates. So long as Think 12 provides listing information to BellSouth as set forth in Section 7.1.2 above, BellSouth shall provide to Think 12 one (1) basic White Pages directory listing per Think 12 customer at no charge other than the manual

Version: 4Q06 Standard ICA

service order charge or the electronic service order charge, as appropriate, as described in Attachment 6.

- 7.2 <u>Directories.</u> BellSouth or its agent shall make available White Pages directories to Think 12 customer at no charge or as specified in a separate agreement between Think 12 and BellSouth's agent.
- 7.3 Procedures for submitting Think 12 Subscriber Listing Information (SLI) are found in The BellSouth Business Rules for Local Ordering found at BellSouth's Interconnection Services Web site.
- 7.3.1 Think 12 authorizes BellSouth to release all Think 12 SLI provided to BellSouth by Think 12 to qualifying third parties pursuant to either a license agreement or BellSouth's Directory Publishers Database Service (DPDS) in BellSouth's GSST. Such Think 12 SLI shall be intermingled with BellSouth's own customer listings and listings of any other CLEC that has authorized a similar release of SLI.
- 7.3.2 No compensation shall be paid to Think 12 for BellSouth's receipt of Think 12's SLI, or for the subsequent release to third parties of such SLI. In addition, to the extent BellSouth incurs costs to modify its systems to enable the release of Think 12's SLI, or costs on an ongoing basis to administer the release of Think 12's SLI, Think 12 shall pay to BellSouth its proportionate share of the reasonable costs associated therewith. At any time that costs may be incurred to administer the release of Think 12's SLI, Think 12 will be notified. If Think 12 does not wish to pay its proportionate share of these reasonable costs, Think 12 may instruct BellSouth that it does not wish to release its SLI to independent publishers, and Think 12 shall amend this Agreement accordingly. Think 12 will be liable for all costs incurred until the effective date of the amendment.
- Neither BellSouth nor any agent shall be liable for the content or accuracy of any SLI provided by Think 12 under this Agreement. Think 12 shall indemnify, except to the extent caused by BellSouth's gross negligence or willful misconduct, hold harmless and defend BellSouth and its agents from and against any damages, losses, liabilities, demands, claims, suits, judgments, costs and expenses (including but not limited to reasonable attorneys' fees and expenses) arising from BellSouth's Tariff obligations or otherwise and resulting from or arising out of any third party's claim of inaccurate Think 12 listings or use of the SLI provided pursuant to this Agreement. BellSouth may forward to Think 12 any complaints received by BellSouth relating to the accuracy or quality of Think 12 listings.
- 7.3.4 Listings and subsequent updates will be released consistent with BellSouth system changes and/or update scheduling requirements.

8. Operator Services (Operator Call Processing and Directory Assistance)

8.1 Operator Call Processing (OCP) provides: (1) operator handling for call completion (for example, collect, third number billing, and manual calling-card calls); (2) operator or automated assistance for billing after the customer has dialed the called number (for example, calling card calls); and (3) special services including but not limited to Busy Line Verification and Emergency Line Interrupt

Version: 4Q06 Standard ICA

(ELI), Emergency Agency Call and operator-assisted Directory Assistance (DA). 8.2 Upon request for BellSouth OCP, BellSouth shall: 8.2.1 Process 0+ and 0- dialed local calls. 8.2.2 Process 0+ and 0- intraLATA toll calls. 8.2.3 Process calls that are billed to Think 12 customer's calling card that can be validated by BellSouth. 8.2.4 Process person-to-person calls. 8.2.5 Process collect calls. 8.2.6 Provide the capability for callers to bill a third party and shall also process such 8.2.7 Process station-to-station calls. 8.2.8 Process Busy Line Verify and ELI requests. 8.2.9 Process emergency call trace originated by PSAP. 8.2.10 Process operator-assisted DA calls. 8.2.11 Adhere to equal access requirements, providing Think 12 local customer the same IXC access that BellSouth provides its own operator service (OS). 8.2.12 Exercise at least the same level of fraud control in providing OS to Think 12 that BellSouth provides for its own OS. 8.2.13 Perform Billed Number Screening when handling Collect, Person-to-Person, and Billed-To-Third-Party calls. 8.2.14 Direct customer account and other similar inquiries to the customer service center designated by Think 12. 8.3 Upon Think 12's request BellSouth shall provide call records to Think 12 in accordance with Optional Daily Usage File (ODUF) standards. 8.4 The interface requirements shall conform to the interface specifications for the platform used to provide OS as long as the interface conforms to industry standards. 8.5 **DA Service** 8.5.1 DA Service provides local and non-local customer telephone number listings with the option to complete the call at the caller's direction separate and distinct from local switching. 8.5.2 DA Service shall provide up to two (2) listing requests per call, if available and if requested by Think 12's customer. BellSouth shall provide caller-optional DA call completion service at rates set forth in BellSouth's GSST to one of the provided listings. 8.6 <u>DA Service Updates.</u> BellSouth shall update customer listings changes daily. These changes include:

Version: 4Q06 Standard ICA

- 8.6.1 New customer connections;
- 8.6.2 Customer disconnections;
- 8.6.3 Customer address changes; and
- Non-listed and non-published numbers for use in emergencies.

9. Branding for Wholesale OCP and DA

- 9.1 BellSouth's branding feature provides a definable announcement to Think 12's customers using BellSouth's DA/OCP prior to placing such customers in queue or connecting them to an available operator or automated operator system. This feature allows Think 12 to have its calls custom branded with Think 12's name on whose behalf BellSouth is providing DA and/or OCP. Rates for the branding features are set forth in Exhibit D.
- 9.2 BellSouth offers three (3) branding options to Think 12 when ordering BellSouth's DA and OCP: BellSouth Branding, Unbranding and Custom Branding.
- 9.3 Think 12's order for Custom Branding is considered firm ten (10) business days after BellSouth's receipt of the order. Think 12 may cancel its order more than ten (10) business days after BellSouth's receipt of the order. Think 12 shall notify BellSouth in writing and shall pay all charges per the order. For branding and unbranding via Originating Line Number Screening (OLNS), Think 12 must contact its Local Contract Manager to initiate the order via the OLNS Branding Order form.
- 9.4 <u>Branding via OLNS</u>
- 9.4.1 BellSouth Branding, Unbranding and Custom Branding are also available for DA, OCP or both via OLNS software. When utilizing this method of Unbranding or Custom Branding, Think 12 shall not be required to purchase dedicated trunking.
- 9.4.2 BellSouth Branding is the default branding offering.
- 9.4.3 For BellSouth to provide Unbranding or Custom Branding via OLNS software for OCP or for DA, Think 12 must have its OCN(s) and telephone numbers reside in BellSouth's Line Information Database (LIDB). To implement Unbranding and Custom Branding via OLNS software, Think 12 must submit a manual order form which requires, among other things, Think 12's OCN and a forecast, pursuant to the appropriate BellSouth form provided, for the traffic volume anticipated for each BellSouth Traffic Operator Position System (TOPS) during the peak busy hour. Think 12 shall provide updates to such forecast on a quarterly basis and at any time such forecasted traffic volumes are expected to change significantly. Upon Think 12's purchase of Unbranding or Custom Branding using OLNS software for any particular TOPS, all Think 12 customers served by that TOPS will receive the Unbranded "no announcement" or the Custom Branded announcement.

10. LIDB

10.1 BellSouth LIDB stores current information on working telephone numbers and

Version: 4Q06 Standard ICA

- billing account numbers.
- Where Think 12 is purchasing Resale services BellSouth shall utilize BellSouth's service order generated from Think 12 LSR's to populate LIDB with Think 12's customer information. BellSouth provides access to information in its LIDB, including Think 12 customer information, to its LIDB customers via queries to LIDB.
- 10.2.1 When necessary for fraud control measures, BellSouth may perform additions, updates and deletions of Think 12 data to the LIDB (e.g., calling card deactivation).
- Think 12 will not be charged a fee for LIDB storage services provided by BellSouth to Think 12 pursuant to this Attachment.
- 10.3 <u>Responsibilities of the Parties</u>
- 10.3.1 BellSouth will administer the data provided by Think 12 pursuant to this Agreement in the same manner as BellSouth administers its own data.
- 10.3.2 Think 12 is responsible for completeness and accuracy of the data being provided to BellSouth.
- 10.3.3 BellSouth shall not be responsible to Think 12 for any lost revenue which may result from BellSouth's administration of the LIDB pursuant to its established practices and procedures as they exist and as they may be changed by BellSouth in its sole discretion from time to time.
- 11. Revenue Accounting Office (RAO) Hosting
- 11.2 RAO Hosting is not required for resale in the BellSouth region.
- 12. Optional Daily Usage File (ODUF)
- 12.1 The ODUF Agreement with terms and conditions is included in this Attachment as Exhibit B. Rates for ODUF are as set forth in Exhibit D.
- 12.2 BellSouth will provide ODUF service upon written request.
- 13. Enhanced Optional Daily Usage File (EODUF)
- The EODUF service Agreement with terms and conditions is included in this Attachment as Exhibit C. Rates for EODUF are as set forth in Exhibit D.
- 13.2 BellSouth will provide EODUF service upon written request.

Version: 4Q06 Standard ICA

EXCLUSIONS AND LIMITATIONS ON SERVICES AVAILABLE FOR RESALE (Note 4)

	Type of Couries	1	AL		FL	(GA]	KY]	LA	I	MS	I	NC		SC	,	TN
	Type of Service	Resale	Discount	Resale	Discount	Resale	Discount	Resale	Discount	Resale	Discount	Resale	Discount	Resale	Discount	Resale	Discount	Resale	Discount
1	Grandfathered	Yes	Yes	Yes	Yes	Yes	Yes	Yes	Yes	Yes	Yes	Yes	Yes	Yes	Yes	Yes	Yes	Yes	Yes
	Services (Note 1)	37	37	37	37	37	37	37	37	X 7	37	37	37	37	37	37	37	37	37
	Promotions - > 90 Days(Note 2 &3)	Yes	Yes	Yes	Yes	Yes	Yes	Yes	Yes	Yes	Yes	Yes	Yes	Yes	Yes	Yes	Yes	Yes	Yes
	Promotions - < 90 Days (Note 2 & 3)	No	No	No	No	No	No	No	No	No	No	No	No	No	No	No	No	No	No
	Lifeline/Link Up Services	Yes	Yes	Yes	Yes	Yes	Yes	Yes	Yes	Yes	Yes	Yes	Yes	Yes	Yes	Yes	Yes	Yes	Yes
5	911/E911 Services	Yes	Yes	Yes	Yes	Yes	Yes	Yes	Yes	No	No	Yes	Yes	Yes	Yes	Yes	Yes	Yes	Yes
6	N11 Services (Note 1)	Yes	Yes	Yes	Yes	Yes	Yes	No	No	No	No	Yes	Yes	Yes	Yes	No	No	Yes	Yes
7	MemoryCall [®] Service	Yes	No	Yes	No	Yes	No	Yes	No	Yes	No	Yes	No	Yes	No	Yes	No	Yes	No
8	Mobile Services	Yes	No	Yes	No	Yes	No	Yes	No	Yes	No	Yes	No	Yes	No	Yes	No	Yes	No
	Federal Subscriber Line Charges	Yes	No	Yes	No	Yes	No	Yes	No	Yes	No	Yes	No	Yes	No	Yes	No	Yes	No
	Nonrecurring Charges	Yes	Yes	Yes	Yes	Yes	Yes	Yes	Yes	Yes	Yes	Yes	Yes	Yes	Yes	Yes	Yes	Yes	No
11	EUCL Charge	Yes	No	Yes	No	Yes	No	Yes	No	Yes	No	Yes	No	Yes	No	Yes	No	Yes	No
	Public Telephone Access Svc(PTAS)	Yes	Yes	Yes	Yes	Yes	Yes	Yes	Yes	Yes	Yes	Yes	Yes	Yes	Yes	Yes	No	Yes	Yes
	Inside Wire Maint Service Plan	Yes	No	Yes	No	Yes	No	Yes	No	Yes	No	Yes	No	Yes	No	Yes	No	Yes	No

Applicable Notes:

- 1. **Grandfathered services** can be resold only to existing subscribers of the grandfathered service.
- 2. Where available for resale, **promotions** will be made available only to customers who would have qualified for the promotion had it been provided by BellSouth directly. Promotions shall be available only for the term set forth in the applicable tariff.
- 3. Promotions shall be available only for the term set forth in the applicable tariff.
- 4. Some of BellSouth's local exchange and toll Telecommunications Services are not available in certain central offices and areas.

Version: 4Q06 Standard ICA

Optional Daily Usage File

Upon written request from Think 12, BellSouth will provide the ODUF service to

Think 12 pursuant to the terms and conditions set forth in this section. 2. Think 12 shall furnish all relevant information required by BellSouth for the provision of the ODUF. The ODUF feed provides Think 12 messages that were carried over the BellSouth 3. network and processed by BellSouth for Think 12. Charges for ODUF will appear on Think 12's monthly bills for the previous 4. month's usage in arrears. The charges are as set forth in Exhibit D. 5. The ODUF feed will contain both rated and unrated messages. All messages will be in the standard Alliance for Telecommunications Industry Solutions (ATIS) Exchange Message Interface (EMI) record format. 6. **ODUF Specifications** 6.1 ODUF Message to be Transmitted 6.1.1 The following messages recorded by BellSouth will be transmitted to Think 12: 6.1.1.1 Message recording for per use/per activation type services (examples: Three Way Calling, Verify, Interrupt, Call Return, etc.); 6.1.1.2 Measured local calls: 6.1.1.3 Directory Assistance messages; 6.1.1.4 IntraLATA Toll; 6.1.1.5 WATS and 800 Service; 6.1.1.6 N11; 6.1.1.7 Information Service Provider Messages; 6.1.1.8 OS Messages; 6.1.1.9 OS Message Attempted Calls; 6.1.1.10 Credit/Cancel Records: and 6.1.1.11 Usage for Voice Mail Message Service. 6.1.2 Rated Incollects (messages BellSouth receives from other revenue accounting offices) appear on ODUF. Rated Incollects will be intermingled with BellSouth recorded rated and unrated usage. Rated Incollects will not be packed separately. 6.1.3 BellSouth will perform duplicate record checks on records processed to ODUF.

Version: 4Q06 Standard ICA

duplicate to BellSouth.

11/30/06

6.1.4

1.

Any duplicate messages detected will be deleted and not sent to Think 12.

In the event that Think 12 detects a duplicate on ODUF they receive from BellSouth, Think 12 will drop the duplicate message and will not return the

6.2 <u>ODUF Physical File Characteristics</u>

- ODUF will be distributed to Think 12 via Secure File Transfer Protocol (FTP). The ODUF feed will be a variable block format. The data on the ODUF feed will be in a non-compacted EMI format (one hundred seventy-five (175) byte format plus modules). It will be created on a daily basis Monday through Friday except holidays. Details such as dataset name and delivery schedule will be addressed during negotiations of the distribution medium. There will be a maximum of one (1) dataset per workday per OCN. If BellSouth determines the Secure FTP Mailbox is nearing capacity levels, BellSouth may move the customer to CONNECT:Direct file delivery.
- 6.2.2 If the customer is moved, CONNECT:Direct data circuits (private line or dial-up) will be required between BellSouth and Think 12 for the purpose of data transmission. Where a dedicated line is required, Think 12 will be responsible for ordering the circuit, overseeing its installation and coordinating the installation with BellSouth. Think 12 will also be responsible for any charges associated with this line. Equipment required on the BellSouth end to attach the line to the mainframe computer and to transmit messages successfully on an ongoing basis will be negotiated on an individual case basis. Any costs incurred for such equipment will be Think 12's responsibility. Where a dial-up facility is required, dial circuits will be installed in the BellSouth data center by BellSouth and the associated charges assessed to Think 12. Additionally, all message toll charges associated with the use of the dial circuit by Think 12 will be the responsibility of Think 12. Associated equipment on the BellSouth end, including a modem, will be negotiated on an individual case basis between the Parties. All equipment, including modems and software, that is required on Think 12's end for the purpose of data transmission will be the responsibility of Think 12.
- 6.2.3 If Think 12 utilizes FTP for data file transmission, purchase of the FTP software will be the responsibility of Think 12.

6.3 <u>ODUF Packing Specifications</u>

- 6.3.1 The data will be packed using ATIS EMI records. A pack will contain a minimum of one (1) message record or a maximum of ninety-nine thousand nine hundred and ninety-nine (99,999) message records plus a pack header record and a pack trailer record. One transmission can contain a maximum of ninety-nine (99) packs and a minimum of one (1) pack.
- The OCN, From RAO, and Invoice Number will control the invoice sequencing. The From RAO will be used to identify to Think 12 which BellSouth RAO is sending the message. BellSouth and Think 12 will use the invoice sequencing to control data exchange. BellSouth will be notified of sequence failures identified by Think 12 and resend the data as appropriate.
- 6.4 ODUF Pack Rejection
- 6.4.1 Think 12 will notify BellSouth within one (1) business day of rejected packs (via the mutually agreed medium). Packs could be rejected because of pack sequencing discrepancies or a critical edit failure on the Pack Header or Pack

Version: 4Q06 Standard ICA

Trailer records (e.g., out-of-balance condition on grand totals, invalid data populated). Standard ATIS EMI error codes will be used. Think 12 will not be required to return the actual rejected data to BellSouth. Rejected packs will be corrected and retransmitted to Think 12 by BellSouth.

6.5 ODUF Control Data

6.5.1 Think 12 will send one confirmation record per pack that is received from BellSouth. This confirmation record will indicate Think 12's receipt of the pack and the acceptance or rejection of the pack. Pack Status Code(s) will be populated using standard ATIS EMI error codes for packs that were rejected by Think 12 for reasons stated in the above section.

6.6 <u>ODUF Testing</u>

Upon request from Think 12, BellSouth shall send ODUF test files to Think 12. The Parties agree to review and discuss the ODUF file content and/or format. For testing of usage results, BellSouth shall request that Think 12 set up a production (live) file. The live test may consist of Think 12's employees making test calls for the types of services Think 12 requests on ODUF. These test calls are logged by Think 12, and the logs are provided to BellSouth. These logs will be used to verify the files. Testing will be completed within thirty (30) days from the date on which the initial test file was sent.

Version: 4Q06 Standard ICA

Enhanced Optional Daily Usage File

- 1. Upon written request from Think 12, BellSouth will provide the EODUF service to Think 12 pursuant to the terms and conditions set forth in this section. EODUF will only be sent to existing ODUF subscribers who request the EODUF option.
- 2. Think 12 shall furnish all relevant information required by BellSouth for the provision of the EODUF.
- 3. The EODUF will provide usage data for local calls originating from resold Flat Rate Business and Residential Lines.
- 4. Charges for EODUF will appear on Think 12's monthly bills for the previous month's usage in arrears. The charges are as set forth in Exhibit D.
- 5. All messages will be in the standard ATIS EMI record format.
- 6. Messages that error in the billing system of Think 12 will be the responsibility of Think 12. If, however, Think 12 should encounter significant volumes of errored messages that prevent processing by Think 12 within its systems, BellSouth will work with Think 12 to determine the source of the errors and the appropriate resolution.
- 7. <u>EODUF Specifications</u>
- 7.1 EODUF Usage To Be Transmitted
- 7.1.1 The following messages recorded by BellSouth will be transmitted to Think 12:
- 7.1.1.1 Customer usage data for flat rated local calls originating from Think 12's customer lines (1FB or 1FR). The EODUF record for flat rate messages will include:
- 7.1.1.1.1 Date of Call
- 7.1.1.1.2 From Number
- 7.1.1.1.3 To Number
- 7.1.1.1.4 Connect Time
- 7.1.1.1.5 Conversation Time
- 7.1.1.1.6 Method of Recording
- 7.1.1.1.7 From RAO
- 7.1.1.1.8 Rate Class
- 7.1.1.1.9 Message Type
- 7.1.1.1.10 Billing Indicators
- 7.1.1.1.11 Bill to Number
- 7.1.2 BellSouth will perform duplicate record checks on EODUF records processed to

Version: 4Q06 Standard ICA

ODUF. Any duplicate messages detected will be deleted and not sent to Think 12.

- 7.1.3 In the event that Think 12 detects a duplicate on EODUF they receive from BellSouth, Think 12 will drop the duplicate message and will not return the duplicate to BellSouth.
- 7.2 EODUF Physical File Characteristics
- 7.2.1 EODUF feed will be distributed to Think 12 via FTP. The EODUF messages will be intermingled among Think 12's ODUF messages. The EODUF will be a variable block format. The data on the EODUF will be in a non-compacted EMI format (one hundred seventy-five (175) byte format plus modules). It will be created on a daily basis Monday through Friday except holiday. If BellSouth determines the Secure FTP mailbox is nearing capacity levels, BellSouth may move the customer to CONNECT:Direct file delivery.
- 7.2.2 Data circuits (private line or dial-up) may be required between BellSouth and Think 12 for the purpose of data transmission. Where a dedicated line is required, Think 12 will be responsible for ordering the circuit, overseeing its installation and coordinating the installation with BellSouth. Think 12 will also be responsible for any charges associated with this line. Equipment required on the BellSouth end to attach the line to the mainframe computer and to transmit successfully ongoing will be negotiated on an individual case basis. Where a dialup facility is required, dial circuits will be installed in the BellSouth data center by BellSouth and the associated charges assessed to Think 12. Additionally, all message toll charges associated with the use of the dial circuit by Think 12 will be the responsibility of Think 12. Associated equipment on the BellSouth end, including a modem, will be negotiated on an individual case basis between the Parties. All equipment, including modems and software, that is required on Think 12's end for the purpose of data transmission will be the responsibility of Think 12.
- 7.2.3 If Think 12 utilizes FTP for data file transmission, purchase of the FTP software will be the responsibility of Think 12.
- 7.3 EODUF Packing Specifications
- 7.3.1 The data will be packed using ATIS EMI records. A pack will contain a minimum of one (1) message record or a maximum of ninety-nine thousand nine hundred and ninety-nine (99,999) message records plus a pack header record and a pack trailer record. One transmission can contain a maximum of ninety-nine (99) packs and a minimum of one (1) pack.
- 7.3.2 The OCN, From RAO, and Invoice Number will control the invoice sequencing. The From RAO will be used to identify to Think 12 which BellSouth RAO is sending the message. BellSouth and Think 12 will use the invoice sequencing to control data exchange. BellSouth will be notified of sequence failures identified by Think 12 and resend the data as appropriate.

Version: 4Q06 Standard ICA

Version: 4Q06 Standard ICA 11/30/06

RESALE DISCOUNTS & RATES - Alabama												Att: 1 Exh: D			
CATEGORY RATE ELEMENTS	Interim	Zone	BCS	usoc			RATES(\$)				Svc Order Submitted Manually per LSR	Incremental Charge - Manual Svc Order vs. Electronic- 1st	Incremental Charge - Manual Svc Order vs. Electronic- Add'I	Incremental Charge - Manual Svc Order vs. Electronic- Disc 1st	Incremental Charge - Manual Svc Order vs. Electronic- Disc Add'l
					_ 1	Nonrec	urring	Nonrecurring	Disconnect			oss	Rates(\$)		
					Rec	First	Add'l	First	Add'l	SOMEC	SOMAN	SOMAN	SOMAN	SOMAN	SOMAN
RESALE APPLICABLE DISCOUNTS															
Residence %					16.30										
Business %	<u> </u>				16.30										
CSAs % OPERATIONS SUPPORT SYSTEMS (OSS) - "REGIONAL RATES"					16.30										
NOTE: (1) CLEC should contact its contract negotiator if it prefers the ' the state specific Commission ordered rates for the service ordering of OSS - Electronic Service Order Charge, Per Local Service															
Request (LSR) - Resale Only				SOMEC		3.50	0.00	3.50	0.00						
OSS - Manual Service Order Charge, Per Local Service Request															
(LSR) - Resale Only				SOMAN		19.99	0.00	19.99	0.00						
ODUF/EODUF SERVICES															
OPTIONAL DAILY USAGE FILE (ODUF)	•		•	•	•			•		•		•	•		•
ODUF: Recording, per message					0.000011										
ODUF: Message Processing, per message					0.004101										
ODUF: Message Processing, per Magnetic Tape provisioned					42.67										
ODUF: Data Transmission (CONNECT:DIRECT), per message					0.000094										
ENHANCED OPTIONAL DAILY USAGE FILE (EODUF)															
EODUF: Message Processing, per message					0.22										
SELECTIVE CALL ROUTING USING LINE CLASS CODES (SCR-LCC)															
Selective Routing Per Unique Line Class Code Per Request Per															
Switch						84.70	84.70	14.11	14.11						
DIRECTORY ASSISTANCE CUSTOM BRANDING ANNOUNCEMENT via OLNS	SOFTV	WARE													
Recording of DA Custom Branded Announcement						3,000.00	3,000.00								
Loading of DA Custom Branded Anouncement per Switch per															
OCN						1,170.00	1,170.00								
DIRECTORY ASSISTANCE UNBRANDING via OLNS SOFTWARE															
Loading of DA per OCN (1 OCN per Order)	 	1		-	 	420.00	420.00								
Loading of DA per Switch per OCN	1	1		-	 	16.00	16.00								
OPERATOR ASSISTANCE CUSTOM BRANDING ANNOUNCEMENT via OLNS	SOFTW	VARE		-	 	7 000	7.000								
Recording of Custom Branded OA Announcement				1		7,000.00	7,000.00								
Loading of Custom Branded OA Announcement per shelf/NAV per OCN						500.00	500.00								
Loading of OA Custom Branded Announcement per Switch per OCN						1,170.00	1,170.00								
OPERATOR ASSISTANCE UNBRANDING via OLNS SOFTWARE															
Loading of OA per OCN (Regional)						1,200,00	1,200.00								

RESALE DISCOUNTS & RATES - Florida												Att: 1 Exh: D			
CATEGORY RATE ELEMENTS	Interim	Zone	BCS	usoc			RATES(\$)				Svc Order Submitted Manually per LSR	Incremental Charge - Manual Svc Order vs. Electronic- 1st	Incremental Charge - Manual Svc Order vs. Electronic- Add'I	Incremental Charge - Manual Svc Order vs. Electronic- Disc 1st	Incremental Charge - Manual Svc Order vs. Electronic- Disc Add'l
					_	Nonrec	urrina	Nonrecurring	Disconnect			oss	Rates(\$)		
					Rec	First	Add'l	First	Add'l	SOMEC	SOMAN	SOMAN	SOMAN	SOMAN	SOMAN
RESALE APPLICABLE DISCOUNTS															
	-	-		_	04.00										
Residence %	-	-		_	21.83										
Business % CSAs %	-	-		_	16.81										
OPERATIONS SUPPORT SYSTEMS (OSS) - "REGIONAL RATES"	-	-		_	16.81										├
NOTE: (1) CLEC should contact its contract negotiator if it prefers the the state specific Commission ordered rates for the service ordering cl															
Request (LSR) - Resale Only				SOMEC		3.50	0.00	3.50	0.00						
OSS - Manual Service Order Charge, Per Local Service Request															
(LSR) - Resale Only				SOMAN		19.99	0.00	19.99	0.00						
ODUF/EODUF SERVICES															
OPTIONAL DAILY USAGE FILE (ODUF)				•	, ,			•	•						
ODUF: Recording, per message					0.0000071										<u> </u>
ODUF: Message Processing, per message		<u> </u>			0.002146										
ODUF: Message Processing, per Magnetic Tape provisioned		<u> </u>			35.91										ļ
ODUF: Data Transmission (CONNECT:DIRECT), per message					0.00010375						l .	l .	l .	l .	<u>i </u>
ENHANCED OPTIONAL DAILY USAGE FILE (EODUF)	1		1	1				1	1					1	
EODUF: Message Processing, per message	-	-		1	0.080698										
SELECTIVE CALL ROUTING USING LINE CLASS CODES (SCR-LCC) Selective Routing Per Unique Line Class Code Per Request Per	-	-		_											
Switch						93.55	93.55	12.71	12.71						
DIRECTORY ASSISTANCE CUSTOM BRANDING ANNOUNCEMENT via OLNS	S SOFTV	NARE				00.00	00.00		12						
Recording of DA Custom Branded Announcement	1	T				3,000,00	3,000,00								
Loading of DA Custom Branded Anouncement per Switch per		1				0,000.00	0,000.00								
OCN						1,170.00	1,170.00								
DIRECTORY ASSISTANCE UNBRANDING via OLNS SOFTWARE															
Loading of DA per OCN (1 OCN per Order)						420.00	420.00								
Loading of DA per Switch per OCN						16.00	16.00								
OPERATOR ASSISTANCE CUSTOM BRANDING ANNOUNCEMENT via OLNS	SOFTV	VARE													
Recording of Custom Branded OA Announcement						7,000.00	7,000.00								
Loading of Custom Branded OA Announcement per shelf/NAV per OCN	r					500.00	500.00								
Loading of OA Custom Branded Announcement per Switch per OCN						1,170.00	1,170.00								
OPERATOR ASSISTANCE UNBRANDING via OLNS SOFTWARE				ļ											
Loading of OA per OCN (Regional)	1		İ			1,200.00	1,200.00				l	l		l	1

RESALE DISCOUNTS & RATES - Georgia												Att: 1 Exh: D			
CATEGORY RATE ELEMENTS	Interim	Zone	BCS	usoc			RATES(\$)				Svc Order Submitted Manually per LSR	Incremental Charge - Manual Svc Order vs. Electronic- 1st	Incremental Charge - Manual Svc Order vs. Electronic- Add'I	Incremental Charge - Manual Svc Order vs. Electronic- Disc 1st	Incremental Charge - Manual Svc Order vs. Electronic- Disc Add'l
		1			_	Nonrec	urrina	Nonrecurring	Disconnect			oss	Rates(\$)		
					Rec	First	Add'l	First	Add'l	SOMEC	SOMAN	SOMAN	SOMAN	SOMAN	SOMAN
RESALE APPLICABLE DISCOUNTS															
	1	-			00.00										
Residence %	1	-			20.30										
Business % CSAs %	1	-			17.30										
OPERATIONS SUPPORT SYSTEMS (OSS) - "REGIONAL RATES"	1	-			17.30										
NOTE: (1) CLEC should contact its contract negotiator if it prefers the ' the state specific Commission ordered rates for the service ordering of OSS - Electronic Service Order Charge, Per Local Service															
Request (LSR) - Resale Only				SOMEC		3.50	0.00	3.50	0.00						
OSS - Manual Service Order Charge, Per Local Service Request															
(LSR) - Resale Only				SOMAN		19.99	0.00	19.99	0.00						
ODUF/EODUF SERVICES		<u> </u>													
OPTIONAL DAILY USAGE FILE (ODUF)	1		1	1				1	1						
ODUF: Recording, per message		-			0.000007										
ODUF: Message Processing, per message		-			0.002165										
ODUF: Message Processing, per Magnetic Tape provisioned ODUF: Data Transmission (CONNECT:DIRECT), per message		-			36.02										
	<u> </u>				0.00010888										
ENHANCED OPTIONAL DAILY USAGE FILE (EODUF) EODUF: Message Processing, per message			1	1	0.000077	ı		1	ı	1					
SELECTIVE CALL ROUTING USING LINE CLASS CODES (SCR-LCC)		 			0.229077										
Selective CALL ROUTING USING LINE CLASS CODES (SCR-LCC) Selective Routing Per Unique Line Class Code Per Request Per		-													
Switch						102.19	61.15	12.68	6.34						
DIRECTORY ASSISTANCE CUSTOM BRANDING ANNOUNCEMENT via OLNS	SOFTV	NARE													
Recording of DA Custom Branded Announcement						3,000.00	3,000.00								
Loading of DA Custom Branded Anouncement per Switch per															
OCN						1,170.00	1,170.00								
DIRECTORY ASSISTANCE UNBRANDING via OLNS SOFTWARE															
Loading of DA per OCN (1 OCN per Order)						420.00	420.00								
Loading of DA per Switch per OCN						16.00	16.00								
OPERATOR ASSISTANCE CUSTOM BRANDING ANNOUNCEMENT via OLNS	SOFTW	VARE													
Recording of Custom Branded OA Announcement						7,000.00	7,000.00								
Loading of Custom Branded OA Announcement per shelf/NAV per OCN						500.00	500.00								
Loading of OA Custom Branded Announcement per Switch per OCN						1,170.00	1,170.00								
OPERATOR ASSISTANCE UNBRANDING via OLNS SOFTWARE															
Loading of OA per OCN (Regional)						1,200,00	1,200.00								

RESALE DISCOUNTS & RATES - Kentucky												Att: 1 Exh: D			
CATEGORY RATE ELEMENTS	Interim	Zone	BCS	usoc			RATES(\$)				Svc Order Submitted Manually per LSR	Incremental Charge - Manual Svc Order vs. Electronic- 1st	Incremental Charge - Manual Svc Order vs. Electronic- Add'I	Incremental Charge - Manual Svc Order vs. Electronic- Disc 1st	Incremental Charge - Manual Svc Order vs. Electronic- Disc Add'l
	1				_ 1	Nonrec	urring	Nonrecurring	Disconnect			oss	Rates(\$)		
					Rec	First	Add'l	First	Add'l	SOMEC	SOMAN	SOMAN	SOMAN	SOMAN	SOMAN
RESALE APPLICABLE DISCOUNTS															<u> </u>
	1	1		-	40.70										
Residence %	1	1		-	16.79										
Business % CSAs %	1	1		-	15.54										
OPERATIONS SUPPORT SYSTEMS (OSS) - "REGIONAL RATES"	1	1		-	15.54										
NOTE: (1) CLEC should contact its contract negotiator if it prefers the the state specific Commission ordered rates for the service ordering of OSS - Electronic Service Order Charge, Per Local Service															
Request (LSR) - Resale Only				SOMEC		3.50	0.00	3.50	0.00						
OSS - Manual Service Order Charge, Per Local Service Request															
(LSR) - Resale Only				SOMAN		19.99	0.00	19.99	0.00						
ODUF/EODUF SERVICES															
OPTIONAL DAILY USAGE FILE (ODUF)				•	, ,				•						
ODUF: Recording, per message					0.0000136										
ODUF: Message Processing, per message					0.002506										
ODUF: Message Processing, per Magnetic Tape provisioned					35.90										
ODUF: Data Transmission (CONNECT:DIRECT), per message	<u> </u>	<u> </u>			0.00010372						l				<u> </u>
ENHANCED OPTIONAL DAILY USAGE FILE (EODUF)			ı	1					1						
EODUF: Message Processing, per message					0.235889										
SELECTIVE CALL ROUTING USING LINE CLASS CODES (SCR-LCC)															
Selective Routing Per Unique Line Class Code Per Request Per Switch						93.53	93.53	15.58	15.58						İ
DIRECTORY ASSISTANCE CUSTOM BRANDING ANNOUNCEMENT via OLNS	SOFTV	VARE		1		30.00	30.00	10.00	10.00						
Recording of DA Custom Branded Announcement	1	1				3.000.00	3.000.00								
Loading of DA Custom Branded Anouncement per Switch per	1					0,000.00	0,000.00								
OCN CONTRACTOR OF THE PROPERTY						1,170.00	1.170.00								
DIRECTORY ASSISTANCE UNBRANDING via OLNS SOFTWARE						,	,								
Loading of DA per OCN (1 OCN per Order)						420.00	420.00								
Loading of DA per Switch per OCN						16.00	16.00								
OPERATOR ASSISTANCE CUSTOM BRANDING ANNOUNCEMENT via OLNS	SOFTW	VARE													
Recording of Custom Branded OA Announcement						7,000.00	7,000.00								
Loading of Custom Branded OA Announcement per shelf/NAV per OCN						500.00	500.00								
Loading of OA Custom Branded Announcement per Switch per OCN						1,170.00	1,170.00								
OPERATOR ASSISTANCE UNBRANDING via OLNS SOFTWARE				1											
Loading of OA per OCN (Regional)		1	<u> </u>			1.200.00	1,200.00	1		1	i	l	1	l	1

RESALE DISCOUNTS & RATES - Louisiana												Att: 1 Exh: D			
CATEGORY RATE ELEMENTS	Interim	Zone	BCS	usoc			RATES(\$)				Svc Order Submitted Manually per LSR	Incremental Charge - Manual Svc Order vs. Electronic- 1st	Incremental Charge - Manual Svc Order vs. Electronic- Add'I	Incremental Charge - Manual Svc Order vs. Electronic- Disc 1st	Incrementa Charge - Manual Svo Order vs. Electronic- Disc Add'l
						Nonrec	urrina	Nonrecurring	Disconnect			oss	Rates(\$)		
					Rec	First	Add'l	First	Add'l	SOMEC	SOMAN	SOMAN	SOMAN	SOMAN	SOMAN
RESALE APPLICABLE DISCOUNTS															
Residence %					20.72										
Business %					20.72										
CSAs % OPERATIONS SUPPORT SYSTEMS (OSS) - "REGIONAL RATES"					9.05										
NOTE: (1) CLEC should contact its contract negotiator if it prefers the ' the state specific Commission ordered rates for the service ordering ch OSS - Electronic Service Order Charge, Per Local Service															
Request (LSR) - Resale Only				SOMEC		3.50	0.00	3.50	0.00						
OSS - Manual Service Order Charge, Per Local Service Request															
(LSR) - Resale Only				SOMAN		19.99	0.00	19.99	0.00						
ODUF/EODUF SERVICES															
OPTIONAL DAILY USAGE FILE (ODUF)			1		L L										
ODUF: Recording, per message					0.0000117										
ODUF: Message Processing, per message					0.004641										
ODUF: Message Processing, per Magnetic Tape provisioned					48.45										
ODUF: Data Transmission (CONNECT:DIRECT), per message					0.00010568										
ENHANCED OPTIONAL DAILY USAGE FILE (EODUF)															
EODUF: Message Processing, per message					0.250015										
SELECTIVE CALL ROUTING USING LINE CLASS CODES (SCR-LCC)															
Selective Routing Per Unique Line Class Code Per Request Per															
Switch						82.25	82.25								
DIRECTORY ASSISTANCE CUSTOM BRANDING ANNOUNCEMENT via OLNS	SOFTV	WARE													
Recording of DA Custom Branded Announcement						3,000.00	3,000.00								
Loading of DA Custom Branded Anouncement per Switch per															
OCN	1					1,170.00	1,170.00								
DIRECTORY ASSISTANCE UNBRANDING via OLNS SOFTWARE	1														
Loading of DA per OCN (1 OCN per Order)		1		-	-	420.00	420.00								
Loading of DA per Switch per OCN OPERATOR ASSISTANCE CUSTOM BRANDING ANNOUNCEMENT via OLNS						16.00	16.00								
	SOFTW	VARE		1		7.000.00	7.000.00								
Recording of Custom Branded OA Announcement				1	1	7,000.00	7,000.00								
Loading of Custom Branded OA Announcement per shelf/NAV per OCN						500.00	500.00								
Loading of OA Custom Branded Announcement per Switch per OCN						1,170.00	1,170.00								
OPERATOR ASSISTANCE UNBRANDING via OLNS SOFTWARE															
Loading of OA per OCN (Regional)						1,200,00	1,200.00								

RESALE DISCOUNTS & RATES - Mississippi												Att: 1 Exh: D			
CATEGORY RATE ELEMENTS	Interim	Zone	BCS	usoc			RATES(\$)				Svc Order Submitted Manually per LSR	Incremental Charge - Manual Svc Order vs. Electronic- 1st	Incremental Charge - Manual Svc Order vs. Electronic- Add'I	Incremental Charge - Manual Svc Order vs. Electronic- Disc 1st	Incremental Charge - Manual Svc Order vs. Electronic- Disc Add'l
	1				_	Nonrec	urrina	Nonrecurring	Disconnect			oss	Rates(\$)		
					Rec	First	Add'l	First	Add'l	SOMEC	SOMAN	SOMAN	SOMAN	SOMAN	SOMAN
RESALE APPLICABLE DISCOUNTS															
	1	1		-	45.75										├
Residence %	1	1		-	15.75										
Business % CSAs %	1	1		-	15.75										
OPERATIONS SUPPORT SYSTEMS (OSS) - "REGIONAL RATES"	1	1		-	15.75										├
NOTE: (1) CLEC should contact its contract negotiator if it prefers the the state specific Commission ordered rates for the service ordering cl															
Request (LSR) - Resale Only				SOMEC		3.50	0.00	3.50	0.00						
OSS - Manual Service Order Charge, Per Local Service Request															
(LSR) - Resale Only				SOMAN		19.99	0.00	19.99	0.00						
ODUF/EODUF SERVICES															
OPTIONAL DAILY USAGE FILE (ODUF)															
ODUF: Recording, per message					0.0000063										
ODUF: Message Processing, per message					0.004707										
ODUF: Message Processing, per Magnetic Tape provisioned					49.04										<u> </u>
ODUF: Data Transmission (CONNECT:DIRECT), per message					0.00010669										<u> </u>
ENHANCED OPTIONAL DAILY USAGE FILE (EODUF)	,							•	•						
EODUF: Message Processing, per message					0.250424										
SELECTIVE CALL ROUTING USING LINE CLASS CODES (SCR-LCC)															<u> </u>
Selective Routing Per Unique Line Class Code Per Request Per Switch						85.19	85.19	14.19	14.19						
DIRECTORY ASSISTANCE CUSTOM BRANDING ANNOUNCEMENT via OLNS	SSOETV	NADE		+		00.10	00.10	14.13	14.13						
Recording of DA Custom Branded Announcement	1	TAIL		+		3.000.00	3.000.00								-
Loading of DA Custom Branded Anouncement per Switch per	1	1			+	0,000.00	0,000.00								
OCN						1.170.00	1.170.00								
DIRECTORY ASSISTANCE UNBRANDING via OLNS SOFTWARE						.,	.,								
Loading of DA per OCN (1 OCN per Order)						420.00	420.00								
Loading of DA per Switch per OCN						16.00	16.00								
OPERATOR ASSISTANCE CUSTOM BRANDING ANNOUNCEMENT via OLNS	SOFTW	VARE													
Recording of Custom Branded OA Announcement						7,000.00	7,000.00								
Loading of Custom Branded OA Announcement per shelf/NAV per OCN						500.00	500.00	_							
Loading of OA Custom Branded Announcement per Switch per OCN						1,170.00	1,170.00								
OPERATOR ASSISTANCE UNBRANDING via OLNS SOFTWARE															ļ
Loading of OA per OCN (Regional)		1	ĺ	1		1,200.00	1,200.00				l	l	l	l	1

RESALE DIS	COUNTS & RATES - North Carolina												Att: 1 Exh: D			
											Svc Order	Svc Order	Incremental	Incremental	Incremental	Incremental
											Submitted	Submitted	Charge -	Charge -	Charge -	Charge -
											Elec	Manually	Manual Svc	Manual Svc	Manual Svc	Manual Svc
CATEGORY	RATE ELEMENTS	Interim	Zone	BCS	USOC			RATES(\$)			per LSR		Order vs.	Order vs.	Order vs.	Order vs.
											per Lor	per Lor	Electronic-	Electronic-	Electronic-	Electronic-
													1st	Add'l	Disc 1st	Disc Add'l
													ist	Add I	DISC 1St	DISC Add I
						Rec	Nonrec	urring	Nonrecurring	Disconnect			oss	Rates(\$)	ı	
						Nec	First	Add'l	First	Add'l	SOMEC	SOMAN	SOMAN	SOMAN	SOMAN	SOMAN
DECALE ADDLK	CABLE DISCOUNTS															
			1			04.50										
	Residence %		1			21.50										
	Business % CSAs %					17.60										
						17.60										
OPERATIONS S	SUPPORT SYSTEMS (OSS) - "REGIONAL RATES"															
	1) CLEC should contact its contract negotiator if it prefers the "															
	e specific Commission ordered rates for the service ordering ch OSS - Electronic Service Order Charge, Per Local Service	arges, c	or CLEC	may elect the region	nal service or	dering charge, h	owever, CLEC	can not obtain	n a mixture of the	ie two regardle:	ss if CLEC I	nas a interco	nnection cont	ract establishe	ed in each of th	ne 9 states.
	Request (LSR) - Resale Only				SOMEC		3.50	0.00	3.50	0.00						
					SOMEC		3.50	0.00	3.50	0.00						
	OSS - Manual Service Order Charge, Per Local Service Request						40.00		40.00							
	(LSR) - Resale Only				SOMAN		19.99	0.00	19.99	0.00						
ODUF/EODUF S																
	AL DAILY USAGE FILE (ODUF)				1					1						1
	ODUF: Recording, per message					0.0000174										
	ODUF: Message Processing, per message					0.001647										
	ODUF: Message Processing, per Magnetic Tape provisioned					35.91										
	ODUF: Data Transmission (CONNECT:DIRECT), per message					0.00011029										
	CED OPTIONAL DAILY USAGE FILE (EODUF)															
	EODUF: Message Processing, per message					0.131005										
	LL ROUTING USING LINE CLASS CODES (SCR-LCC)															
	Selective Routing Per Unique Line Class Code Per Request Per															
	Switch						188.59									
	SISTANCE CUSTOM BRANDING ANNOUNCEMENT via OLNS	SOFTV	VARE													
	Recording of DA Custom Branded Announcement						3,000.00	3,000.00								
	Loading of DA Custom Branded Anouncement per Switch per															
	OCN						1,170.00	1,170.00								
DIRECTORY AS	SISTANCE UNBRANDING via OLNS SOFTWARE				1											
	Loading of DA per OCN (1 OCN per Order)						420.00	420.00								
	Loading of DA per Switch per OCN						16.00	16.00								
	SISTANCE CUSTOM BRANDING ANNOUNCEMENT via OLNS	SOFTW	/ARE				, and the second second									
	Recording of Custom Branded OA Announcement						7,000.00	7,000.00								
	Loading of Custom Branded OA Announcement per shelf/NAV per															
	OCN						500.00	500.00		1				l	l	1
	Loading of OA Custom Branded Announcement per Switch per															
									1	1		I		ı	ı	1
	OCN						1,170.00	1,170.00								
l l k							1,170.00	1,170.00								

RESALE DISCOUNTS & RATES - South Carolina												Att: 1 Exh: D			
CATEGORY RATE ELEMENTS	Interim	Zone	BCS	usoc			RATES(\$)				Svc Order Submitted Manually per LSR	Incremental Charge - Manual Svc Order vs. Electronic- 1st	Incremental Charge - Manual Svc Order vs. Electronic- Add'l	Incremental Charge - Manual Svc Order vs. Electronic- Disc 1st	Incremental Charge - Manual Svc Order vs. Electronic- Disc Add'l
	1					Nonrec	urring	Nonrecurring	Disconnect			oss	Rates(\$)		
					Rec	First	Add'l	First	Add'l	SOMEC	SOMAN	SOMAN	SOMAN	SOMAN	SOMAN
RESALE APPLICABLE DISCOUNTS															
	1	1			44.00										
Residence %	1	1			14.80										
Business % CSAs %	1	1			14.80 8.98										
OPERATIONS SUPPORT SYSTEMS (OSS) - "REGIONAL RATES"	1	1			8.98										
NOTE: (1) CLEC should contact its contract negotiator if it prefers the the state specific Commission ordered rates for the service ordering of OSS - Electronic Service Order Charge, Per Local Service															
Request (LSR) - Resale Only				SOMEC		3.50	0.00	3.50	0.00						
OSS - Manual Service Order Charge, Per Local Service Request				SOMAN		40.00	0.00	40.00	0.00						
(LSR) - Resale Only	1	1		SUMAN		19.99	0.00	19.99	0.00						
ODUF/EODUF SERVICES OPTIONAL DAILY USAGE FILE (ODUF)	1	<u> </u>		<u> </u>						<u> </u>	<u> </u>			l	<u> </u>
ODUF: Recording, per message	1	1		1	0.0000216			1		1	1				1
ODUF: Recording, per message ODUF: Message Processing, per message	1				0.0000216										
ODUF: Message Processing, per Magnetic Tape provisioned	 	_		1	48.87										
ODUF: Data Transmission (CONNECT:DIRECT), per message	+	1			0.00010863										
ENHANCED OPTIONAL DAILY USAGE FILE (EODUF)		1		l .	0.00010000	· · ·				l	l			l	
EODUF: Message Processing, per message		1			0.258301					I	I			l	1
SELECTIVE CALL ROUTING USING LINE CLASS CODES (SCR-LCC)					0.200001										
Selective Routing Per Unique Line Class Code Per Request Per															
Switch						84.89	84.89	14.14	14.14						
DIRECTORY ASSISTANCE CUSTOM BRANDING ANNOUNCEMENT via OLNS	SSOFTV	WARE													
Recording of DA Custom Branded Announcement						3,000.00	3,000.00								
Loading of DA Custom Branded Anouncement per Switch per															
OCN						1,170.00	1,170.00								
DIRECTORY ASSISTANCE UNBRANDING via OLNS SOFTWARE															
Loading of DA per OCN (1 OCN per Order)						420.00	420.00								
Loading of DA per Switch per OCN						16.00	16.00								
OPERATOR ASSISTANCE CUSTOM BRANDING ANNOUNCEMENT via OLNS	SOFTW	VARE													
Recording of Custom Branded OA Announcement						7,000.00	7,000.00								
Loading of Custom Branded OA Announcement per shelf/NAV per OCN						500.00	500.00								
Loading of OA Custom Branded Announcement per Switch per OCN						1,170.00	1,170.00								
OPERATOR ASSISTANCE UNBRANDING via OLNS SOFTWARE															
Loading of OA per OCN (Regional)	1		1		1	1.200.00	1,200.00								

RESALE DISCOUNTS & RATES - Tennessee												Att: 1 Exh: D			
CATEGORY RATE ELEMENTS	Interim	Zone	BCS	usoc			RATES(\$)				Svc Order Submitted Manually per LSR	Incremental Charge - Manual Svc Order vs. Electronic- 1st	Incremental Charge - Manual Svc Order vs. Electronic- Add'I	Incremental Charge - Manual Svc Order vs. Electronic- Disc 1st	Incremental Charge - Manual Svc Order vs. Electronic- Disc Add'l
					_	Nonrecurring		Nonrecurring	Disconnect			oss	Rates(\$)		
					Rec	First	Add'l	First	Add'l	SOMEC	SOMAN	SOMAN	SOMAN	SOMAN	SOMAN
															├
RESALE APPLICABLE DISCOUNTS					40.00										+
Residence %	<u> </u>				16.00										
Business % CSAs %	1	1			16.00 16.00										
OPERATIONS SUPPORT SYSTEMS (OSS) - "REGIONAL RATES"	 	-			16.00										⊢
NOTE: (1) CLEC should contact its contract negotiator if it prefers the the state specific Commission ordered rates for the service ordering cl															
Request (LSR) - Resale Only				SOMEC		3.50	0.00	3.50	0.00						L
OSS - Manual Service Order Charge, Per Local Service Request															ĺ
(LSR) - Resale Only				SOMAN		19.99	0.00	19.99	0.00						1
ODUF/EODUF SERVICES															1
OPTIONAL DAILY USAGE FILE (ODUF)			ı					1	1						
ODUF: Recording, per message		1			0.0000044										
ODUF: Message Processing, per message					0.002446										
ODUF: Message Processing, per Magnetic Tape provisioned					35.54										+
ODUF: Data Transmission (CONNECT:DIRECT), per message		1			0.0000339						l .				ı
ENHANCED OPTIONAL DAILY USAGE FILE (EODUF)			1		0.000770			1	1						
EODUF: Message Processing, per message SELECTIVE CALL ROUTING USING LINE CLASS CODES (SCR-LCC)	<u> </u>				0.229779										
Selective CALL ROUTING USING LINE CLASS CODES (SCR-LCC) Selective Routing Per Unique Line Class Code Per Request Per	 	-													
Switch						179.60	179.60								1
DIRECTORY ASSISTANCE CUSTOM BRANDING ANNOUNCEMENT via OLNS	SOFTV	VARE				170.00	170.00								
Recording of DA Custom Branded Announcement						3,000.00									
Loading of DA Custom Branded Anouncement per Switch per															
OCN						1,170.00									l
DIRECTORY ASSISTANCE UNBRANDING via OLNS SOFTWARE															l .
Loading of DA per OCN (1 OCN per Order)						420.00	420.00								1
Loading of DA per Switch per OCN						16.00	16.00								1
OPERATOR ASSISTANCE CUSTOM BRANDING ANNOUNCEMENT via OLNS	SOFTW	VARE													1
Recording of Custom Branded OA Announcement	1	1		1		7,000.00	7,000.00								——
Loading of Custom Branded OA Announcement per shelf/NAV per OCN						500.00	500.00								
Loading of OA Custom Branded Announcement per Switch per OCN						1,170.00	1,170.00								
OPERATOR ASSISTANCE UNBRANDING via OLNS SOFTWARE															
Loading of OA per OCN (Regional)	1	1	1			1.200.00	1,200.00				ĺ	1	1		1

Attachment 2

Network Elements and Other Services

Version: 4Q06 Standard ICA

TABLE OF CONTENTS

1	Introduction	3
2	Loops	
3	Line Splitting	33
4	Unbundled Network Element Combinations	36
5	Dedicated Transport and Dark Fiber Transport	40
6	Automatic Location Identification/Data Management System (ALI/DMS)	47
7	White Pages Listings	50
Rat	tes	Exhibit A
Rat	tes	Exhibit B

Version: 4Q06 Standard ICA

ACCESS TO NETWORK ELEMENTS AND OTHER SERVICES

1 Introduction

- Except as set forth in Exhibit 1 hereto, this Attachment sets forth rates, terms and conditions for unbundled network elements (Network Elements) and combinations of Network Elements (Combinations) that BellSouth offers to Think 12 for Think 12's provision of Telecommunications Services in accordance with its obligations under Section 251(c)(3) of the Act. Additionally, this Attachment sets forth the rates, terms and conditions for other facilities and services BellSouth makes available to Think 12 (Other Services). Additionally, the provision of a particular Network Element or Other Service may require Think 12 to purchase other Network Elements or services. In the event of a conflict between this Attachment and any other section or provision of this Agreement, the provisions of this Attachment shall control.
- 1.2 The rates for Network Elements, Combinations and Other Services are set forth in Exhibits A and B. If no rate is identified in this Agreement, the rate will be as set forth in the applicable BellSouth tariff or as negotiated by the Parties upon request by either Party. If Think 12 purchases service(s) from a tariff, all terms and conditions and rates as set forth in such tariff shall apply. A one-month minimum billing period shall apply to all Network Elements, Combinations and Other Services.
- 1.3 In some cases, Commissions have ordered BellSouth to separate its disconnect costs and its installation costs into two separate nonrecurring charges. Accordingly, unless otherwise noted in this Agreement, the Commission ordered disconnect charges will be applied at the time the disconnect activity is performed by BellSouth, regardless of whether or not a disconnect order is issued by Think 12. Disconnect charges are set forth in the rate exhibit of this Attachment. Think 12 may purchase and use Network Elements and Other Services from BellSouth in accordance with 47 C.F.R § 51.309.
- 1.4 The Parties shall comply with the requirements as set forth in the technical references within this Attachment 2.
- 1.5 Think 12 shall not obtain a Network Element for the exclusive provision of mobile wireless services or interexchange services.
- 1.6 Conversion of Wholesale Services to Network Elements or Network Elements to Wholesale Services. Upon request, BellSouth shall convert a wholesale service, or group of wholesale services, to the equivalent Network Element or Combination that is available to Think 12 pursuant to Section 251 of the Act and under this Agreement or convert a Network Element or Combination that is available to Think 12 pursuant to Section 251 of the Act and under this Agreement to an

Version: 4Q06 Standard ICA

equivalent wholesale service or group of wholesale services offered by BellSouth (collectively "Conversion"). BellSouth shall charge the applicable nonrecurring switch-as-is rates for Conversions to specific Network Elements or Combinations found in Exhibit A. BellSouth shall also charge the same nonrecurring switch-as-is rates when converting from Network Elements or Combinations. Any rate change resulting from the Conversion will be effective as of the next billing cycle following BellSouth's receipt of a complete and accurate Conversion request from Think 12. A Conversion shall be considered termination for purposes of any volume and/or term commitments and/or grandfathered status between Think 12 and BellSouth. Any change from a wholesale service/group of wholesale services to a Network Element/Combination, or from a Network Element/Combination to a wholesale service/group of wholesale services, that requires a physical rearrangement will not be considered to be a Conversion for purposes of this Agreement. BellSouth will not require physical rearrangements if the Conversion can be completed through record changes only. Orders for Conversions will be handled in accordance with the guidelines set forth in the Ordering Guidelines and Processes and CLEC Information Packages as referenced in Sections 1.13.1 and 1.13.2 below.

- 1.7 Except to the extent expressly provided otherwise in this Attachment, in all states, Think 12 may not maintain unbundled network elements or combinations of unbundled network elements, that are no longer offered pursuant to this Agreement (collectively "Arrangements"). In the event BellSouth determines that Think 12 has in place any Arrangements after the Effective Date of this Agreement, BellSouth will identify such Arrangements and provide Think 12 with thirty (30) days written notice to disconnect or convert such Arrangements. For orders submitted by Think 12 within such thirty (30) day period, BellSouth will charge the applicable switch-as-is charge set forth in Exhibit A. If Think 12 fails to submit orders to disconnect or convert such Arrangements within such thirty (30) day period, BellSouth will transition such circuits to the equivalent tariffed BellSouth service(s), and shall charge Think 12 all applicable disconnect charges as set forth in this Agreement and the full nonrecurring charges for installation of the equivalent tariffed BellSouth service as set forth in BellSouth's tariffs. For all transitions pursuant to this Section 1.7 that require a physical rearrangement, BellSouth shall charge any applicable nonrecurring installation charges. To the extent no tariff equivalent service exists, BellSouth shall disconnect such facility or Arrangement. The applicable recurring tariff charge shall apply to each circuit as of the Effective Date of this Agreement.
- 1.7.1 In addition to the foregoing, for the state of Florida, the applicable recurring tariff charges shall apply to each circuit beginning the day following the thirty (30) day notice period.
- 1.7.2 Notwithstanding the foregoing, for the state of Georgia, those circuits for which Think 12 failed to submit a disconnect or conversion order within such thirty (30)

Version: 4Q06 Standard ICA

day period and are subsequently transitioned by BellSouth pursuant to this Section 1.7.2 shall be subject to the applicable switch-as-is charges set forth in Exhibit A. If an equivalent service is set forth in Exhibit 1, BellSouth shall transition to such service. Otherwise, BellSouth shall transition to the equivalent tariff service. To the extent no tariff equivalent service exists and no equivalent service is set forth in Exhibit 1, BellSouth shall disconnect such facility or Arrangement. The applicable recurring 271 rate, resale or tariffed charge shall apply to each circuit as of March 11, 2006.

- 1.7.3 Notwithstanding the foregoing, for the state of North Carolina, those circuits for which Think 12 failed to submit a disconnect or conversion order within such thirty (30) day period and are subsequently transitioned by BellSouth pursuant to this Section 1.7.3 shall be subject to applicable switch-as-is charges.
- 1.7.4 Notwithstanding the foregoing, for the state of Alabama, the written notice provided by BellSouth, as described in Section 1.7, must identify by circuit identification number the specific Arrangements to be converted or disconnected. If Think 12 fails to dispute BellSouth's identified Arrangements or fails to submit orders to disconnect or convert such Arrangements within the established thirty (30) day period, BellSouth will transition such circuits to the equivalent tariffed BellSouth service(s) subject to the Commission-established switch-as-is rate. The full nonrecurring charges for installation of the equivalent tariffed BellSouth service as set forth in BellSouth's tariffs will not apply to such conversions. However, the applicable recurring tariff charges shall apply to each circuit upon conversion.
- 1.7.5 Notwithstanding the foregoing, for the state of Louisiana, BellSouth will provide Think 12 with written notice identifying the specific Arrangements which must be converted or disconnected. Think 12 shall have thirty (30) days from the date of the notice to submit orders to disconnect or convert the Arrangements. Those circuits to be converted to other BellSouth services shall be subject to nonrecurring charges associated with that conversion. If Think 12 disputes BellSouth's identification of Arrangements to be disconnected or converted, Think 12 shall send written notice of its dispute within thirty (30) days of BellSouth's notice. BellSouth shall not disconnect the disputed Arrangements while the dispute is being resolved. If the Parties are unable to reach a voluntary resolution of the dispute, they may petition the Commission for assistance. If Think 12 does not dispute BellSouth's identification of Arrangements and fails to submit orders to disconnect or convert such Arrangements within the established thirty (30) day period, BellSouth will transition such circuits to the equivalent tariffed BellSouth services subject to the full nonrecurring charges for installation of the equivalent tariffed BellSouth services as set forth in BellSouth's tariffs. The applicable recurring tariff charges shall apply to each circuit upon conversion.

Version: 4Q06 Standard ICA

1.8

BellSouth's Master List of Unimpaired Wire Centers as Approved by State Commissions in its Region (Master List of Unimpaired Wire Centers), located on the BellSouth Interconnection Web site designates those wire centers that, in accordance with state Commission orders, met the FCC's established criteria for non-impairment, as of March 11, 2005, where certain high capacity (DS1 and above) Loops and high capacity Dedicated Transport are no longer available as Network Elements. BellSouth's List of Unimpaired Wire Centers in Kentucky and Tennessee (BellSouth's List of Unimpaired Wire Centers), also located on the BellSouth Interconnection Web site, are those wire centers that BellSouth proposed met the FCC's established criteria for non-impairment as of March 11, 2005 but have not yet been approved by these respective Commissions. The Master List of Unimpaired Wire Centers and BellSouth's List of Unimpaired Wire Centers shall be subject to modification and/or the addition of wire centers without amendment to this Agreement upon subsequent orders from state Commissions in the respective generic dockets establishing the wire centers that as of March 11, 2005, were unimpaired. Notification of such modification, addition or deletion of wire centers shall be made via BellSouth's Carrier Notification process on BellSouth's Interconnection Web site. Upon the Effective Date of this Agreement, Think 12 may not place any new orders for high capacity Dedicated Transport or high capacity Loops, as applicable, in those wire centers listed on the Master List of Unimpaired Wire Centers. In those wire centers set forth on BellSouth's List of Unimpaired Wire Centers, Think 12 may place new orders for high capacity Loops and high capacity Dedicated Transport pursuant to Section 1.8.1 (selfcertification) until such wire centers are approved by the Commissions. To the extent Think 12 placed orders after March 10, 2005 for high capacity Loops or high capacity Dedicated Transport in wire centers designated on the Master List of Unimpaired Wire Centers, as amended as specified above, within thirty (30) days after the Effective Date of this Agreement, or in the case of additions to the Master List of Unimpaired Wire Centers, within thirty (30) days after the notice of such addition, Think 12 shall submit an LSR(s) or spreadsheet(s), as applicable, identifying those non-compliant circuits to be disconnected or converted to the equivalent BellSouth tariffed service or, in the state of Georgia, to the equivalent 271 service set forth in Exhibit 1. BellSouth shall bill Think 12 the difference between the UNE recurring rates for such circuits pursuant to this Agreement and the applicable recurring charges for the equivalent BellSouth tariffed service or 271 service in the state of Georgia from the date UNE circuit was installed in the unimpaired wire center to the date the circuit is disconnected or transitioned to the equivalent BellSouth tariffed service. If Think 12 fails to submit an LSR or spreadsheet identifying such de-listed circuits within thirty (30) days as set forth above, BellSouth will identify such circuits and convert them to the equivalent BellSouth tariffed service, and charge Think 12 applicable disconnect charges for the UNE circuit and the difference between the UNE recurring rate billed for such circuit and the full non-recurring and recurring charges for the tariffed service from the date the UNE circuit was installed in the unimpaired wire center to the date the

Version: 4006 Standard ICA

circuit is transitioned to the equivalent BellSouth tariffed service. To the extent there is no equivalent BellSouth tariffed service for the de-listed UNE circuit, BellSouth will disconnect the circuit and bill Think 12 full disconnect charges.

- 1.8.1 Prior to submitting an order pursuant to this Agreement for high capacity Dedicated Transport or high capacity Loops, Think 12 shall undertake a reasonably diligent inquiry to determine whether Think 12 is entitled to unbundled access to such Network Elements in accordance with the terms of this Agreement. By submitting any such order, Think 12 self-certifies that to the best of Think 12's knowledge, the high capacity Dedicated Transport or high capacity Loop requested is available as a Network Element pursuant to this Agreement. Upon receiving such order, except in wire centers set forth on the Master List of Unimpaired Wire Centers, or BellSouth's List of Unimpaired Wire Centers, BellSouth shall process the request in reliance upon Think 12's self-certification. To the extent BellSouth believes that such request does not comply with the terms of this Agreement, BellSouth shall seek dispute resolution in accordance with the General Terms and Conditions of this Agreement. In the event such dispute is resolved in BellSouth's favor, BellSouth shall bill Think 12 the difference between the rates for such circuits pursuant to this Agreement and the applicable nonrecurring and recurring charges for the equivalent tariffed service from the date of installation to the date the circuit is transitioned to the equivalent tariffed service. Within thirty (30) days following a decision finding in BellSouth's favor, Think 12 shall submit an LSR(s) or spreadsheet(s) identifying those non-compliant circuits to be transitioned to tariffed services or disconnected.
- 1.8.2 In the event that (1) BellSouth designated a wire center as unimpaired as set forth on the Master List of Unimpaired Wire Centers on the BellSouth Interconnection Web site, or BellSouth's List of Unimpaired Wire Centers, (2) as a result of such designation, Think 12 converted high capacity Dedicated Transport or high capacity Loops to other services or ordered new services as services other than high capacity Dedicated Transport or high capacity Loop Network Elements subsequent to March 10, 2005, (3) Think 12 otherwise would have been entitled to high capacity Dedicated Transport or high capacity Loops in such wire center at the time such alternative services were provisioned, and (4) BellSouth acknowledges, or a state or federal regulatory body with authority determines, that, at the time BellSouth designated such wire center as unimpaired, such wire center did not meet the FCC's unimpairment criteria, then upon request of Think 12 consistent with the applicable ordering processes as reflected in the Guides located on BellSouth's Interconnection Web site no later than sixty (60) days after BellSouth acknowledges or the state or federal regulatory body issues an order making such a finding, BellSouth shall transition to high capacity Dedicated Transport or high capacity Loops, as appropriate, any alternative services in such wire center that were established after such wire center was designated as unimpaired. In such instances, BellSouth shall refund to Think 12 the difference

Version: 4006 Standard ICA

between the rate paid by Think 12 for such services and the applicable rates set forth herein for high capacity Dedicated Transport or high capacity Loops, including but not limited to any charges associated with the Conversion (as defined in Section 1.6 above) from high capacity Dedicated Transport or high capacity Loops to other wholesale services, if applicable, for the period from the later of March 11, 2005, or the date the circuit became a wholesale service to the date the circuit is transitioned to high capacity Dedicated Transport or high capacity Loop as described in this Section.

- 1.9 Think 12 may utilize Network Elements and Other Services to provide services in accordance with this Agreement, as long as such services are consistent with industry standards and applicable BellSouth Technical References.
- BellSouth will perform Routine Network Modifications (RNM) in accordance with FCC 47 C.F.R. § 51.319 (a)(7) and (e)(4) for Loops and Dedicated Transport provided under this Attachment. If BellSouth has anticipated such RNM and performs them during normal operations and has recovered the costs for performing such modifications through the rates set forth in Exhibit A, then BellSouth shall perform such RNM at no additional charge. RNM shall be performed within the intervals established for the Network Element and subject to the service quality measurements and associated remedies set forth in Attachment 9 to the extent such RNM were anticipated in the setting of such intervals. If BellSouth has not anticipated a requested network modification as being a RNM and has not recovered the costs of such RNM in the rates set forth in Exhibit A, then such request will be handled as a project on an individual case basis. BellSouth will provide a price quote for the request and, upon receipt of payment from Think 12, BellSouth shall perform the RNM.
- 1.10.1 Notwithstanding the foregoing, for the states of Alabama and Georgia, BellSouth shall perform RNM at no additional charge, provided however, for any RNM performed by BellSouth for which costs are not recovered through existing rates, BellSouth can seek resolution from the Commission.

1.11 Commingling of Services

- 1.11.1 Commingling means the connecting, attaching, or otherwise linking of a Network Element, or a Combination, to one or more Telecommunications Services or facilities that Think 12 has obtained at wholesale from BellSouth, or the combining of a Network Element or Combination with one or more such wholesale Telecommunications Services or facilities. Think 12 must comply with all rates, terms or conditions applicable to such wholesale Telecommunications Services or facilities.
- 1.11.2 Subject to the limitations set forth elsewhere in this Attachment, BellSouth shall not deny access to a Network Element or a Combination on the grounds that one

Version: 4Q06 Standard ICA

or more of the elements: (1) is connected to, attached to, linked to, or combined with such a facility or service obtained from BellSouth; or (2) shares part of BellSouth's network with access services or inputs for mobile wireless services and/or interexchange services.

- 1.11.3 Except for the state of Georgia, notwithstanding any other provision of this Agreement, BellSouth shall not be obligated to commingle or combine, pursuant to this Agreement, Network Elements or Combinations with any service, network element or other offering that it is obligated to make available pursuant only to Section 271 of the Act.
- 1.11.4 Unless otherwise agreed to by the Parties, the Network Element portion of a commingled circuit will be billed at the rates set forth in this Agreement and the remainder of the circuit or service will be billed in accordance with BellSouth's tariffed rates, rates set forth in a separate agreement between the Parties, or in the state of Georgia only, in accordance with the rates set forth in Exhibit 1 of this Attachment, as applicable.
- 1.11.5 When multiplexing equipment is attached to a commingled circuit, the multiplexing equipment will be billed from the same agreement or tariff as the higher bandwidth circuit. Central Office Channel Interfaces (COCI) will be billed from the same agreement or tariff as the lower bandwidth circuit.
- 1.11.6 The Commingling process and requirements will be handled in accordance with the guidelines set forth in the Ordering Guidelines and Processes and CLEC Information Packages as referenced in Sections 1.13.1 and 1.13.2 below.
- 1.12 Terms and conditions for order cancellation charges and Service Date Advancement Charges will apply in accordance with Attachment 6 and are incorporated herein by this reference. The charges shall be as set forth in Exhibit A.
- 1.13 Ordering Guidelines and Processes
- 1.13.1 For information regarding Ordering Guidelines and Processes for various Network Elements, Combinations and Other Services, Think 12 should refer to the "Guides" section of the BellSouth Interconnection Web site.
- 1.13.2 Additional information may also be found in the individual CLEC Information Packages, located at the "CLEC UNE Products" on BellSouth's Interconnection Web site.
- 1.13.3 The provisioning of Network Elements, Combinations and Other Services to Think 12's Collocation Space will require cross-connections within the central office to connect the Network Element, Combinations or Other Services to the demarcation

Version: 4Q06 Standard ICA

point associated with Think 12's Collocation Space. These cross-connects are separate components that are not considered a part of the Network Element, Combinations or Other Services and, thus, have a separate charge pursuant to Attachment 4.

1.13.4 <u>Testing/Trouble Reporting</u>

- 1.13.4.1 Think 12 will be responsible for testing and isolating troubles on Network Elements. Think 12 must test and isolate trouble to the BellSouth network before reporting the trouble to the Network Elements Customer Wholesale Interconnection Network Services (CWINS) Center. Upon request from BellSouth at the time of the trouble report, Think 12 will be required to provide the results of the Think 12 test which indicate a problem on the BellSouth network.
- 1.13.4.2 Once Think 12 has isolated a trouble to the BellSouth network, and has issued a trouble report to BellSouth, BellSouth will take the actions necessary to repair the Network Element when trouble is found. BellSouth will repair its network facilities to its wholesale customers in the same time frames that BellSouth repairs similar services to its retail customers.
- 1.13.4.3 If Think 12 reports a trouble on a BellSouth Network Element and no trouble is found in BellSouth's network, BellSouth will charge Think 12 a Maintenance of Service Charge for any dispatching and testing (both inside and outside the CO) required by BellSouth in order to confirm the Network Element's working status. BellSouth will assess the applicable Maintenance of Service rates from BellSouth's FCC No.1 Tariff, Section 13.3.1.
- 1.13.4.4 In the event BellSouth must dispatch to the customer's location more than once due to incorrect or incomplete information provided by Think 12 (e.g., incomplete address, incorrect contact name/number, etc.), BellSouth will bill Think 12 for each additional dispatch required to repair the Network Element due to the incorrect/incomplete information provided. BellSouth will assess the applicable Maintenance of Service rates from BellSouth's FCC No.1 Tariff, Section 13.3.1.

2 Loops

2.1 <u>General.</u> The local loop Network Element is defined as a transmission facility that BellSouth provides pursuant to this Attachment between a distribution frame (or its equivalent) in BellSouth's central office and the loop demarcation point at a customer premises (Loop). Facilities that do not terminate at a demarcation point at a customer premises, including, by way of example, but not limited to, facilities that terminate to another carrier's switch or premises, a cell site, Mobile Switching Center or base station, do not constitute local Loops. The Loop Network Element includes all features, functions, and capabilities of the transmission facilities,

Version: 4Q06 Standard ICA

including the network interface device, and attached electronics (except those used for the provision of advanced services, such as Digital Subscriber Line Access Multiplexers (DSLAMs)), optronics and intermediate devices (including repeaters and load coils) used to establish the transmission path to the customer's premises, including inside wire owned or controlled by BellSouth. Think 12 shall purchase the entire bandwidth of the Loop and, except as required herein or as otherwise agreed to by the Parties, BellSouth shall not subdivide the frequency of the Loop.

- 2.1.1 The Loop does not include any packet switched features, functions or capabilities.
- 2.1.2 Fiber to the Home (FTTH) loops are local loops consisting entirely of fiber optic cable, whether dark or lit, serving a customer's premises or, in the case of predominantly residential multiple dwelling units (MDUs), a fiber optic cable, whether dark or lit, that extends to the MDU minimum point of entry (MPOE). Fiber to the Curb (FTTC) loops are local loops consisting of fiber optic cable connecting to a copper distribution plant that is not more than five hundred (500) feet from the customer's premises or, in the case of predominantly residential MDUs, not more than five hundred (500) feet from the MDU's MPOE. The fiber optic cable in a FTTC loop must connect to a copper distribution plant at a serving area interface from which every other copper distribution subloop also is not more than five hundred (500) feet from the respective customer's premises.
- 2.1.2.1 In new build (Greenfield) areas, where BellSouth has only deployed FTTH/FTTC facilities, BellSouth is under no obligation to provide Loops. FTTH facilities include fiber loops deployed to the MPOE of a MDU that is predominantly residential regardless of the ownership of the inside wiring from the MPOE to each customer in the MDU.
- 2.1.2.2 In FTTH/FTTC overbuild situations where BellSouth also has copper Loops, BellSouth will make those copper Loops available to Think 12 on an unbundled basis, until such time as BellSouth chooses to retire those copper Loops using the FCC's network disclosure requirements. In these cases, BellSouth will offer a sixty-four (64) kilobits per second (kbps) voice grade channel over its FTTH/FTTC facilities.
- 2.1.2.3 Notwithstanding the foregoing, in the states of Alabama and Louisiana, BellSouth shall make available DS1 and DS3 Loops in any wire center where BellSouth is required to provide such Loop facilities. In the states of North Carolina and South Carolina, BellSouth shall make available DS1 Loops in any wire center where BellSouth is required to provide such Loop facilities.
- 2.1.2.4 Furthermore, in FTTH/FTTC overbuild areas where BellSouth has not yet retired copper facilities, BellSouth is not obligated to ensure that such copper Loops in that area are capable of transmitting signals prior to receiving a request for access to such Loops by Think 12. If a request is received by BellSouth for a copper

Version: 4Q06 Standard ICA

Loop, and the copper facilities have not yet been retired, BellSouth will restore the copper Loop to serviceable condition if technically feasible. Except for the state of Georgia, in these instances of Loop orders in an FTTH/FTTC overbuild area, BellSouth's standard Loop provisioning interval will not apply, and the order will be handled on a project basis by which the Parties will negotiate the applicable provisioning interval. For the state of Georgia, in these instances of Loop orders in an FTTH/FTTC overbuild area, BellSouth's standard Loop provisioning interval will apply.

- A hybrid Loop is a local Loop, composed of both fiber optic cable, usually in the feeder plant, and copper twisted wire or cable, usually in the distribution plant. BellSouth shall provide Think 12 access to hybrid Loops pursuant to the requirements of 47 C.F.R. § 51.319(a)(2). BellSouth is not required to provide access to the packet switched features, functions and capabilities of its hybrid Loops.
- 2.1.3.1 BellSouth shall not engineer the transmission capabilities of its network in a manner, or engage in any policy, practice, or procedure, that disrupts or degrades access to a local Loop or Subloop, including the time division multiplexing-based features, functions and capabilities of a hybrid Loop, for which a requesting telecommunications carrier may obtain or has obtained access pursuant to this Attachment.
- 2.1.4 <u>DS1 and DS3 Loop Requirements</u>
- 2.1.4.1 For purposes of this Section 2, a Business Line is defined in 47 C.F.R. § 51.5.
- 2.1.4.2 For purposes of this Section 2, a "Fiber-Based Collocator" is defined in 47 C.F.R. § 51.5.
- 2.1.4.3 Notwithstanding anything to the contrary in this Agreement, BellSouth shall make available DS1 and DS3 Loops as described in this Agreement, except in any wire center meeting the criteria described below:
- 2.1.4.3.1 DS1 Loops at any location within the service area of a wire center containing sixty thousand (60,000) or more Business Lines and four (4) or more fiber-based collocators.
- 2.1.4.3.2 DS3 Loops at any location within the service area of a wire center containing thirty-eight thousand (38,000) or more Business Lines and four (4) or more fiber-based collocators.
- 2.1.4.4 The Master List of Unimpaired Wire Centers and BellSouth's List of Unimpaired Wire Centers as described in Section 1.8 sets forth the list of wire centers meeting

Version: 4Q06 Standard ICA

the criteria set forth in Sections 2.1.4.3.1 and 2.1.4.3.2 above as of March 11, 2005.

- 2.1.4.5 Once any wire center exceeds both of the thresholds set forth in Section 2.1.4.3.1 above, no future DS1 Loop unbundling will be required in that wire center.
- 2.1.4.6 Once any wire center exceeds both of the thresholds set forth in Section 2.1.4.3.2 above, no future DS3 Loop unbundling will be required in that wire center.
- 2.1.4.7 <u>Modifications and Updates to the Wire Center Lists and Subsequent Transition Periods</u>
- 2.1.4.7.1 In the event BellSouth identifies additional wire centers that meet the criteria set forth in Section 2.1.4.3 above but that were not included in the Master List of Unimpaired Wire Centers and BellSouth's List of Unimpaired Wire Centers, BellSouth shall include such additional wire centers in a carrier notification letter (CNL). Each such list of additional wire centers shall be considered a "Subsequent Wire Center List". BellSouth will follow any notification procedures set forth in applicable Commission orders.
- 2.1.4.7.2 Think 12 shall have thirty (30) business days to dispute the additional wire centers listed on Bellsouth's CNL. Absent such dispute, effective thirty (30) business days after the date of a BellSouth CNL providing a Subsequent Wire Center List, BellSouth shall not be required to unbundle DS1 and/or DS3 Loops, as applicable, in such additional wire center(s), except pursuant to the self-certification process as set forth in Section 1.8 of this Attachment.
- 2.1.4.7.2.1 For purposes of Section 2.1.4.7 above, BellSouth shall make available DS1 and DS3 Loops that were in service for Think 12 in a wire center on the Subsequent Wire Center List as of the thirtieth (30th) business day after the date of BellSouth's CNL identifying the Subsequent Wire Center List (Subsequent Embedded Base) until one hundred eighty (180) days after the thirtieth (30th) business day from the date of BellSouth's CNL identifying the Subsequent Wire Center List (Subsequent Transition Period).
- 2.1.4.7.2.2 The rates set forth in Exhibit B shall apply to the Subsequent Embedded Base during the Subsequent Transition Period.
- 2.1.4.7.2.3 No later than one hundred eighty (180) days from BellSouth's CNL identifying the Subsequent Wire Center List, Think 12 shall submit an LSR(s) or spreadsheet(s) as applicable, identifying the Subsequent Embedded Base of circuits to be disconnected or converted to other BellSouth services.
- 2.1.4.7.2.3.1 In the case of disconnection, the applicable disconnect charges set forth in this Agreement shall apply.

Version: 4Q06 Standard ICA

- 2.1.4.7.2.3.2 If Think 12 fails to submit the LSR(s) or spreadsheet(s) for all of its Subsequent Embedded Base by one hundred eighty (180) days after the date of BellSouth's CNL identifying the Subsequent Wire Center List, BellSouth will identify Think 12's remaining Subsequent Embedded Base, if any, and will transition such circuits to the equivalent tariffed BellSouth service(s), or in the case of Georgia, to the equivalent 271 service(s) set forth in Exhibit 1. In the states of Florida, Mississippi and South Carolina, those circuits identified and transitioned by BellSouth shall be subject to the applicable disconnect charges as set forth in this Agreement and the full nonrecurring charges for installation of the equivalent tariffed BellSouth service as set forth in BellSouth's tariffs. In the states of Alabama, Georgia, and North Carolina, those circuits identified and transitioned by BellSouth shall be subject to the applicable switch-as-is rates set forth in Exhibit A of Attachment 2. In the state of Louisiana, those circuits identified and transitioned by BellSouth shall be subject to the full nonrecurring charges for installation of the equivalent tariffed BellSouth service as set forth in BellSouth's tariffs.
- 2.1.4.7.2.3.3 For Subsequent Embedded Base circuits converted pursuant to Section 2.1.4.7.2.3 above or transitioned pursuant to Section 2.1.4.7.2.3.2 above, the applicable recurring tariff charges shall apply as of the earlier of the date each circuit is converted or transitioned, as applicable, or the first day after the end of the Subsequent Transition Period.
- 2.1.5 Where facilities are available, BellSouth will install Loops in compliance with BellSouth's Products and Services Interval Guide available at BellSouth's Interconnection Web site. For orders of fifteen (15) or more Loops, the installation and any applicable Order Coordination (OC) as described below will be handled on a project basis, and the intervals will be set by the BellSouth project manager for that order. When Loops require a Service Inquiry (SI) prior to issuing the order to determine if facilities are available, the interval for the SI process is separate from the installation interval.
- 2.1.6 The Loop shall be provided to Think 12 in accordance with BellSouth's TR73600 Unbundled Local Loop Technical Specification and applicable industry standard technical references.
- 2.1.7 BellSouth will only provision, maintain and repair the Loops to the standards that are consistent with the type of Loop ordered.
- 2.1.7.1 When a BellSouth technician is required to be dispatched to provision the Loop, BellSouth will tag the Loop with the Circuit ID number and the name of the ordering CLEC. When a dispatch is not required to provision the Loop, BellSouth will tag the Loop on the next required visit to the customer's location. If Think 12 wants to ensure the Loop is tagged during the provisioning process for Loops that may not require a dispatch (e.g., UVL-SL1, UVL-SL2, and UCL-ND), Think 12 may order Loop Tagging. Rates for Loop Tagging are as set forth in Exhibit A.

Version: 4Q06 Standard ICA

- 2.1.7.2 For voice grade Loop orders (or orders for Loops intended to provide voice grade services), Think 12 shall have dial-tone available for that Loop forty-eight (48) hours prior to the Loop order completion due date. This applies to all conversions from one provider to another provider as well as Service Rearrangements as set forth in Section 2.1.12. Where Think 12 dial-tone is not available on the conversion date the Loop will not be cut over and the Loop order will be returned to Think 12 for rescheduling.
- 2.1.8 OC and Order Coordination-Time Specific (OC-TS)
- 2.1.8.1 OC allows BellSouth and Think 12 to coordinate the installation of the SL2 Loops, Unbundled Digital Loops (UDL) and other Loops where OC may be purchased as an option, to Think 12's facilities to limit customer service outage. OC is available when the Loop is provisioned over an existing circuit that is currently providing service to the customer. OC for physical conversions will be scheduled at BellSouth's discretion during normal working hours on the committed due date. OC shall be provided in accordance with the chart set forth below.
- 2.1.8.2 OC-TS allows Think 12 to order a specific time for OC to take place. BellSouth will make commercially reasonable efforts to accommodate Think 12's specific conversion time request. However, BellSouth reserves the right to negotiate with Think 12 a conversion time based on load and appointment control when necessary. This OC-TS is a chargeable option for all Loops except Unbundled Copper Loops (UCL) and is billed in addition to the OC charge. Think 12 may specify a time between 9:00 a.m. and 4:00 p.m. (location time) Monday through Friday (excluding holidays). If Think 12 specifies a time outside this window, or selects a time or quantity of Loops that requires BellSouth technicians to work outside normal work hours, overtime charges will apply in addition to the OC and OC-TS charges. Overtime charges will be applied based on the amount of overtime worked and in accordance with the rates established in BellSouth's intrastate Access Services Tariff, Section E13.2, for each state. The OC-TS charges for an order due on the same day at the same location will be applied on a per LSR basis.

Version: 4Q06 Standard ICA

2.1.9

	Order Coordination (OC)	Order Coordination - Time Specific (OC-TS)	Test Points	DLR	Charge for Dispatch and Testing if No Trouble Found
SL-1 (Non- Designed)	Chargeable Option	Chargeable Option	Not available	Chargeable Option – ordered as Engineering Information Document	Charged for Dispatch inside and outside Central Office
UCL-ND (Non- Designed)	Chargeable Option	Not Available	Not Available	Chargeable Option – ordered as Engineering Information Document	Charged for Dispatch inside and outside Central Office
Unbundled Voice Loops - SL-2 (including 2- and 4-wire UVL) (Designed)	Included	Chargeable Option	Included	Included	Charged for Dispatch outside Central Office
Unbundled Digital Loop (Designed)	Included	Chargeable Option	Included (where appropriate)	Included	Charged for Dispatch outside Central Office
Unbundled Copper Loop (Designed)	Chargeable in accordance with Section 2	Not available	Included	Included	Charged for Dispatch outside Central Office

For UVL-SL1 and UCLs, Think 12 must order and will be billed for both OC and OC-TS if requesting OC-TS.

2.1.10 <u>CLEC to CLEC Conversions for Unbundled Loops</u>

2.1.10.1 The CLEC to CLEC conversion process for Loops may be used by Think 12 when converting an existing Loop from another CLEC for the same customer. The Loop type being converted must be included in Think 12's Agreement before requesting a conversion.

Version: 4Q06 Standard ICA

- 2.1.10.2 To utilize the CLEC to CLEC conversion process, the Loop being converted must be the same Loop type with no requested changes to the Loop, must serve the same customer location from the same serving wire center, and must not require an outside dispatch to provision.
- 2.1.10.3 The Loops converted to Think 12 pursuant to the CLEC to CLEC conversion process shall be provisioned in the same manner and with the same functionality and options as described in this Agreement for the specific Loop type.

2.1.11 Bulk Migration

- 2.1.11.1 BellSouth will make available to Think 12 a Bulk Migration process pursuant to which Think 12 may request to migrate port/loop combinations, provisioned pursuant to a separate agreement between the parties, to Loops (UNE-L). The Bulk Migration process may be used if such loop/port combinations are (1) associated with two (2) or more Existing Account Telephone Numbers (EATNs); and (2) located in the same Central Office. The terms and conditions for use of the Bulk Migration process are described in the BellSouth CLEC Information Package. The CLEC Information Package is located on BellSouth's Interconnection Web site. The rates for the Bulk Migration process shall be the nonrecurring rates associated with the Loop type being requested on the Bulk Migration, as set forth in Exhibit A. Additionally, OSS charges will also apply. Loops connected to Integrated Digital Loop Carrier (IDLC) systems will be migrated pursuant to Section 2.6 below.
- 2.1.11.2 Should Think 12 request migration for two (2) or more EATNs containing fifteen (15) or more circuits, Think 12 must use the Bulk Migration process referenced in 2.1.11.1 above.
- 2.1.12 Unbundled Loop (DS1 and below) Service Rearrangements
- 2.1.12.1 The Unbundled Loop Service Rearrangement processes will allow changes to be made to a working Loop facility assignment within the same end-user serving wire center. Service Rearrangements will result in service outages to the customer during the time the Loop is being moved.
- 2.1.12.2 An Unbundled Loop Service Rearrangement connecting facility change (CFC) allows Think 12 to change its installed Loop from one working facility assignment to another facility assignment. CFC includes Connecting Facility Assignment (CFA) and Cable ID & Pair changes within same collocation arrangement or from collocation to collocation. CFA changes are allowed within the same multiplexer or from one multiplexer to another multiplexer. For a CFC, the Loop class of service, Loop type and the customer must remain the same.

Version: 4Q06 Standard ICA

- 2.1.12.3 An Unbundled Loop Service Rearrangement connecting facility move (CFM) allows Think 12 to move the Loop facility assignment from a collocation arrangement to a multiplexer or from a multiplexer to a collocation arrangement. CFMs require a change to the Loop basic class of service. The Loop type and the customer must remain the same.
- 2.1.12.4 For Unbundled Loop Service Rearrangements, BellSouth shall charge the applicable "Service Rearrangement change in Loop facility" rate found in Exhibit A.
- 2.1.12.5 The Unbundled Loop Service Rearrangement process and requirements will be handled in accordance with the guidelines set forth in the Ordering Guidelines and CLEC Information Packages as referenced in Sections 1.13.1 and 1.13.2 above.
- 2.1.13 <u>EEL to Loop Retermination</u>
- 2.1.13.1 Think 12 may utilize the EEL to Loop Retermination process to disconnect an EEL circuit and reterminate the Loop portion of the former EEL circuit to a collocation arrangement in the end-user's Serving Wire Center (EU SWC).
- 2.1.13.2 This process is available when the existing Loop portion of the EEL will be reused and the resulting Loop will be subject to the rates, terms and conditions for that particular Loop as set forth in this Attachment. This process will apply only to EELs that include as a part of its combination a DS1 Loop, UVL-SL2 Loop, 4-Wire UDL Loop (64, 56 kbs) and a 2-Wire ISDN Loop.
- 2.1.13.3 BellSouth shall charge the applicable EEL to Loop Retermination rates found in Exhibit A. Think 12 shall also be charged applicable manual service order, collocation cross-connect and EEL (including the Transport and Loop portions of the EEL) disconnect charges as set forth in Exhibit A of this Attachment.
- 2.1.13.4 The EEL to Loop Retermination process is not available when a dispatch outside the serving wire center where the Loop terminates is required. If an outside dispatch is required, or if the Loop portion of the EEL is not one of the Loop types referenced in Section 2.1.13.2 above, or if Think 12 elects not to utilize the EEL to Loop Retermination process, Think 12 must submit an LSR to disconnect the entire EEL circuit, and must submit a separate LSR for the requested standalone Loop. In such cases, Think 12 will be charged the EEL disconnect charges and the full nonrecurring rates for installation of a new Loop, as set forth in Exhibit A.
- 2.1.13.5 The EEL to Loop Retermination process and requirements will be handled in accordance with the guidelines set forth in the Ordering Guidelines and CLEC Information Packages as referenced in Sections 1.13.1 and 1.13.2 above.

Version: 4006 Standard ICA

- 2.2 <u>Unbundled Voice Loops (UVLs)</u>
- 2.2.1 BellSouth shall make available the following UVLs:
- 2.2.1.1 2-wire Analog Voice Grade Loop SL1 (Non-Designed);
- 2.2.1.2 2-wire Analog Voice Grade Loop SL2 (Designed); or
- 2.2.1.3 4-wire Analog Voice Grade Loop (Designed).
- 2.2.2 UVL may be provisioned using any type of facility that will support voice grade services. This may include loaded copper, non-loaded copper, digital loop carrier systems, fiber/copper combination (hybrid loop) or a combination of any of these facilities. BellSouth, in the normal course of maintaining, repairing, and configuring its network, may also change the facilities that are used to provide any given voice grade circuit. This change may occur at any time. In these situations, BellSouth will only ensure that the newly provided facility will support voice grade services. BellSouth will not guarantee that Think 12 will be able to continue to provide any advanced services over the new facility. BellSouth will offer UVL in two different service levels Service Level One (SL1) and Service Level Two (SL2).
- 2.2.3 <u>Unbundled Voice Loop SL1 (UVL-SL1).</u> Loops are 2-wire loop start circuits, will be non-designed, and will not have remote access test points. OC will be offered as a chargeable option on SL1 Loops when reuse of existing facilities has been requested by Think 12, however, OC is always required on UCLs that involve the reuse of facilities that are currently providing service. Think 12 may also order OC-TS when a specified conversion time is requested. OC-TS is a chargeable option for any coordinated order and is billed in addition to the OC charge. An Engineering Information (EI) document can be ordered as a chargeable option. The EI document provides Loop Make-Up information which is similar to the information normally provided in a Design Layout Record (DLR). Upon issuance of a non-coordinated order in the service order system, SL1 Loops will be activated on the due date in the same manner and time frames that BellSouth normally activates POTS-type Loops for its customers.
- 2.2.4 For an additional charge BellSouth will make available Loop Testing so that Think 12 may request further testing on new UVL-SL1 Loops. Rates for Loop Testing are as set forth in Exhibit A.
- 2.2.5 <u>Unbundled Voice Loop SL2 (UVL-SL2).</u> Loops may be 2-wire or 4-wire circuits, shall have remote access test points, and will be designed with a DLR provided to Think 12. SL2 circuits can be provisioned with loop start, ground start or reverse battery signaling. OC is provided as a standard feature on SL2 Loops. The OC feature will allow Think 12 to coordinate the installation of the

Version: 4Q06 Standard ICA

Loop with the disconnect of an existing customer's service and/or number portability service. In these cases, BellSouth will perform the order conversion with standard order coordination at its discretion during normal work hours.

2.3 <u>Unbundled Digital Loops</u>

- 2.3.1 BellSouth will offer UDLs. UDLs are service specific, will be designed, will be provisioned with test points (where appropriate), and will come standard with OC and a DLR. The various UDLs are intended to support a specific digital transmission scheme or service.
- 2.3.2 BellSouth shall make available the following UDLs, subject to restrictions set forth herein:
- 2.3.2.1 2-wire Unbundled ISDN Digital Loop;
- 2.3.2.2 2-wire Unbundled ADSL Compatible Loop;
- 2.3.2.3 2-wire Unbundled HDSL Compatible Loop;
- 2.3.2.4 4-wire Unbundled HDSL Compatible Loop;
- 2.3.2.5 4-wire Unbundled DS1 Digital Loop;
- 2.3.2.6 4-wire Unbundled Digital Loop/DS0 64 kbps, 56 kbps and below;
- 2.3.2.7 DS3 Loop; or
- 2.3.2.8 STS-1 Loop.
- 2.3.3 <u>2-wire Unbundled ISDN Digital Loops.</u> These will be provisioned according to industry standards for 2-Wire Basic Rate ISDN services and will come standard with a test point, OC, and a DLR. Think 12 will be responsible for providing BellSouth with a Service Profile Identifier (SPID) associated with a particular ISDN-capable Loop and customer. With the SPID, BellSouth will be able to adequately test the circuit and ensure that it properly supports ISDN service.
- 2.3.4 <u>2-wire ADSL-Compatible Loop.</u> This is a designed Loop that is provisioned according to Revised Resistance Design (RRD) criteria and may be up to eighteen thousand (18,000) feet long and may have up to six thousand (6,000) feet of bridged tap (inclusive of Loop length). The Loop is a 2-wire circuit and will come standard with a test point, OC, and a DLR.
- 2.3.5 <u>2-wire or 4-wire HDSL-Compatible Loop.</u> This is a designed Loop that meets Carrier Serving Area (CSA) specifications, may be up to twelve thousand (12,000) feet long and may have up to twenty-five hundred (2,500) feet of bridged tap

Version: 4Q06 Standard ICA

(inclusive of Loop length). It may be a 2-wire or 4-wire circuit and will come standard with a test point, OC, and a DLR.

- 2.3.6 <u>4-wire Unbundled DS1 Digital Loop.</u>
- 2.3.6.1 This is a designed 4-wire Loop that is provisioned according to industry standards for DS1 or Primary Rate ISDN services and will come standard with a test point, OC, and a DLR. A DS1 Loop may be provisioned over a variety of loop transmission technologies including copper, HDSL-based technology or fiber optic transport systems. It will include a 4-wire DS1 Network Interface at the customer's location. For the purposes of BellSouth's unbundling obligations pursuant to this Agreement, for the states of Alabama, Florida, Georgia, Mississippi and South Carolina, DS1 Loops include 2-wire and 4-wire copper Loops capable of providing high-bit rate digital subscriber line services, such as 2-wire and 4-wire HDSL Compatible Loops. For the state of Louisiana, DS1 Loops include 2-wire and 4-wire HDSL-Compatible Loops to which the necessary electronics have been added to provide service speeds of 1.544 megabytes per second.
- 2.3.6.2 BellSouth shall not provide more than ten (10) unbundled DS1 Loops to Think 12 at any single building in which DS1 Loops are available as unbundled Loops.
- 2.3.7 4-wire Unbundled Digital/DS0 Loop. These are designed 4-wire Loops that may be configured as sixty-four (64)kbps, fifty-six (56)kbps, nineteen (19)kbps, and other sub-rate speeds associated with digital data services and will come standard with a test point, OC, and a DLR.
- 2.3.8 <u>DS3 Loop.</u> DS3 Loop is a two-point digital transmission path which provides for simultaneous two-way transmission of serial, bipolar, return-to-zero isochronous digital electrical signals at a transmission rate of forty-four point seven thirty-six (44.736) megabits per second (Mbps) that is dedicated to the use of the ordering CLEC. It may provide transport for twenty-eight (28) DS1 channels, each of which provides the digital equivalent of twenty-four (24) analog voice grade channels. The interface to unbundled dedicated DS3 transport is a metallic-based electrical interface. For the purpose of BellSouth's unbundling obligations pursuant to this Agreement, DS3 Loops include STS-1 Loops.
- 2.3.9 <u>STS-1 Loop.</u> STS-1 Loop is a high-capacity digital transmission path with SONET VT1.5 mapping that is dedicated for the use of the ordering customer. It is a two-point digital transmission path which provides for simultaneous two-way transmission of serial bipolar return-to-zero synchronous digital electrical signals at a transmission rate of fifty-one point eighty-four (51.84) Mbps. It may provide transport for twenty-eight (28) DS1 channels, each of which provides the digital equivalent of twenty-four (24) analog voice grade channels. The interface to unbundled dedicated STS-1 transport is a metallic-based electrical interface.

Version: 4Q06 Standard ICA

- 2.3.10 Both DS3 Loop and STS-1 Loop require a SI in order to ascertain availability.
- 2.3.11 DS3 services come with a test point and a DLR. Mileage is airline miles, rounded up and a minimum of one (1) mile applies. BellSouth's TR73501

 LightGate® Service Interface and Performance Specifications, Issue D, June 1995 applies to DS3 services.
- 2.3.12 Think 12 may obtain a maximum of a single Unbundled DS3 Loop to any single building in which DS3 Loops are available as Unbundled Loops.
- 2.4 Unbundled Copper Loops (UCL).
- 2.4.1 BellSouth shall make available UCLs. The UCL is a copper twisted pair Loop that is unencumbered by any intervening equipment (e.g., filters, load coils, range extenders, digital loop carrier, or repeaters) and is not intended to support any particular telecommunications service. The UCL will be offered in two (2) types Designed and Non-Designed.
- 2.4.2 <u>Unbundled Copper Loop Designed (UCL-D)</u>
- 2.4.2.1 The UCL-D will be provisioned as a dry copper twisted pair (2-wire or 4-wire) Loop that is unencumbered by any intervening equipment (e.g., filters, load coils, range extenders, digital loop carrier, or repeaters).
- 2.4.2.2 A UCL-D will be eighteen thousand (18,000) feet or less in length and is provisioned according to Resistance Design parameters, may have up to six thousand (6,000) feet of bridged tap and will have up to thirteen hundred (1300) Ohms of resistance.
- 2.4.2.3 The UCL-D is a designed circuit, is provisioned with a test point, and comes standard with a DLR. OC is a chargeable option for a UCL-D; however, OC is always required on UCLs where a reuse of existing facilities has been requested by Think 12.
- 2.4.2.4 These Loops are not intended to support any particular services and may be utilized by Think 12 to provide a wide-range of telecommunications services as long as those services do not adversely affect BellSouth's network. This facility will include a Network Interface Device (NID) at the customer's location for the purpose of connecting the Loop to the customer's inside wire.
- 2.4.3 <u>Unbundled Copper Loop Non-Designed (UCL-ND)</u>
- 2.4.3.1 The UCL–ND is provisioned as a dedicated 2-wire metallic transmission facility from BellSouth's Main Distribution Frame (MDF) to a customer's premises (including the NID). The UCL-ND will be a "dry copper" facility in that it will not

Version: 4Q06 Standard ICA

have any intervening equipment such as load coils, repeaters, or digital access main lines (DAMLs), and may have up to six thousand (6,000) feet of bridged tap between the customer's premises and the serving wire center. The UCL-ND typically will be thirteen hundred (1300) Ohms resistance and in most cases will not exceed eighteen thousand (18,000) feet in length, although the UCL-ND will not have a specific length limitation. For Loops less than eighteen thousand (18,000) feet and with less than thirteen hundred (1300) Ohms resistance, the Loop will provide a voice grade transmission channel suitable for loop start signaling and the transport of analog voice grade signals. The UCL-ND will not be designed and will not be provisioned with either a DLR or a test point.

- 2.4.3.2 The UCL-ND facilities may be mechanically assigned using BellSouth's assignment systems. Therefore, the Loop Makeup (LMU) process is not required to order and provision the UCL-ND. However, Think 12 can request LMU for which additional charges would apply.
- 2.4.3.3 For an additional charge, BellSouth also will make available Loop Testing so that Think 12 may request further testing on the UCL-ND. Rates for Loop Testing are as set forth in Exhibit A.
- 2.4.3.4 UCL-ND Loops are not intended to support any particular service and may be utilized by Think 12 to provide a wide-range of telecommunications services as long as those services do not adversely affect BellSouth's network. The UCL-ND will include a NID at the customer's location for the purpose of connecting the Loop to the customer's inside wire.
- 2.4.3.5 OC will be provided as a chargeable option and may be utilized when the UCL-ND provisioning is associated with the reuse of BellSouth facilities. OC-TS does not apply to this product.
- 2.4.3.6 Think 12 may use BellSouth's Unbundled Loop Modification (ULM) offering to remove excessive bridged taps and/or load coils from any copper Loop within the BellSouth network. Therefore, some Loops that would not qualify as UCL-ND could be transformed into Loops that do qualify, using the ULM process.
- 2.5 <u>Unbundled Loop Modifications (Line Conditioning)</u>
- 2.5.1 Line Conditioning is defined as routine network modification that BellSouth regularly undertakes to provide xDSL services to its own customers. This may include the removal of any device, from a copper Loop or copper Subloop that may diminish the capability of the Loop or Subloop to deliver high-speed switched wireline telecommunications capability, including xDSL service. Such devices include, load coils, excessive bridged taps, low pass filters, and range extenders. Excessive bridged taps are bridged taps that serves no network design purpose and that are beyond the limits set according to industry standards and/or the

Version: 4Q06 Standard ICA

BellSouth's TR 73600 Unbundled Local Loop Technical Specification. BellSouth shall provide Line Conditioning on Loops, as requested by Think 12, even in instances where BellSouth does not provide advanced services to the end user on that Loop.

- 2.5.2 BellSouth will remove load coils only on copper Loops that are equal to or less than eighteen thousand (18,000) feet in length. BellSouth will remove load coils on copper Subloops where the total loop distance (feeder plus distribution) from the BellSouth central office to the end user is equal to or less than 18,000 feet or, if there is no copper feeder, the distance from the remote terminal (RT) to the end user is equal to or less than 18,000 feet.
- 2.5.3 For any copper loop being ordered by Think 12 which has over six thousand (6,000) feet of combined bridged tap will be modified, upon request from Think 12, so that the loop will have a maximum of six thousand (6,000) feet of bridged tap. This modification will be performed at no additional charge to Think 12. Loop conditioning orders that require the removal of bridged tap that serves no network design purpose on a copper Loop that will result in a combined total of bridged tap between two thousand five hundred (2,500) and six thousand (6,000) feet will be performed at the rates set forth in Exhibit A.
- 2.5.4 Think 12 may request removal of any unnecessary and non-excessive bridged tap (bridged tap between zero (0) and two thousand five hundred (2,500) feet which serves no network design purpose), at rates pursuant to BellSouth's SC Process as mutually agreed to by the Parties.
- 2.5.5 Rates for ULM are as set forth in Exhibit A.
- 2.5.6 BellSouth will not modify a Loop in such a way that it no longer meets the technical parameters of the original Loop type (e.g., voice grade, ADSL, etc.) being ordered.
- 2.5.7 If Think 12 requests ULM on a reserved facility for a new Loop order, BellSouth may perform a pair change and provision a different Loop facility in lieu of the reserved facility with ULM if feasible. The Loop provisioned will meet or exceed specifications of the requested Loop facility as modified. Think 12 will not be charged for ULM if a different Loop is provisioned. For Loops that require a DLR or its equivalent, BellSouth will provide LMU detail of the Loop provisioned.
- 2.5.8 Think 12 shall request Loop make up information pursuant to this Attachment prior to submitting a service inquiry and/or a LSR for the Loop type that Think 12 desires BellSouth to condition.

Version: 4Q06 Standard ICA

2.5.9 When requesting ULM for a Loop that BellSouth has previously provisioned for Think 12, Think 12 will submit a SI to BellSouth. If a spare Loop facility that meets the Loop modification specifications requested by Think 12 is available at the location for which the ULM was requested, Think 12 will have the option to change the Loop facility to the qualifying spare facility rather than to provide ULM. In the event that BellSouth changes the Loop facility in lieu of providing ULM, Think 12 will not be charged for ULM but will only be charged the service order charges for submitting an order.

2.6 <u>Loop Provisioning Involving IDLC</u>

- 2.6.1 Where Think 12 has requested an Unbundled Loop and BellSouth uses IDLC systems to provide the local service to the customer and BellSouth has a suitable alternate facility available, BellSouth will make such alternative facilities available to Think 12. If a suitable alternative facility is not available, then to the extent it is technically feasible, BellSouth will implement one of the following alternative arrangements for Think 12 (e.g., hairpinning):
 - 1. Roll the circuit(s) from the IDLC to any spare copper that exists to the customer premises.
 - 2. Roll the circuit(s) from the IDLC to an existing DLC that is not integrated.
 - 3. If capacity exists, provide "side-door" porting through the switch.
 - 4. If capacity exists, provide "Digital Access Cross-Connect System (DACS)-door" porting (if the IDLC routes through a DACS prior to integration into the switch).
- 2.6.2 Arrangements 3 and 4 above require the use of a designed circuit. Therefore, non-designed Loops such as the SL1 voice grade and UCL-ND may not be ordered in these cases.
- 2.6.2.1 If no alternate facility is available, and upon request from Think 12, and if agreed to by both Parties, BellSouth may utilize its SC process to determine the additional costs required to provision facilities. Think 12 will then have the option of paying the one-time SC rates to place the Loop.

2.7 Network Interface Device

2.7.1 The NID is defined as any means of interconnection of the customer's customer premises wiring to BellSouth's distribution plant, such as a cross-connect device used for that purpose. The NID is a single line termination device or that portion of a multiple line termination device required to terminate a single line or circuit at the premises. The NID features two (2) independent chambers or divisions that separate the service provider's network from the customer's premises wiring. Each chamber or division contains the appropriate connection points or posts to which the service provider and the customer each make their connections. The

Version: 4006 Standard ICA

NID provides a protective ground connection and is capable of terminating cables such as twisted pair cable.

2.7.2 BellSouth shall permit Think 12 to connect Think 12's Loop facilities to the customer's customer premises wiring through the BellSouth NID or at any other technically feasible point.

2.7.3 Access to NID

- 2.7.3.1 Think 12 may access the customer's premises wiring by any of the following means and Think 12 shall not disturb the existing form of electrical protection and shall maintain the physical integrity of the NID:
- 2.7.3.1.1 BellSouth shall allow Think 12 to connect its Loops directly to BellSouth's multiline residential NID enclosures that have additional space and are not used by BellSouth or any other telecommunications carriers to provide service to the premises;
- 2.7.3.1.2 Where an adequate length of the customer's customer premises wiring is present and environmental conditions permit, either Party may remove the customer premises wiring from the other Party's NID and connect such wiring to that Party's own NID;
- 2.7.3.1.3 Either Party may enter the subscriber access chamber or dual chamber NID enclosures for the purpose of extending a cross-connect or spliced jumper wire from the customer premises wiring through a suitable "punch-out" hole of such NID enclosures; or
- 2.7.3.1.4 Think 12 may request BellSouth to make other rearrangements to the customer premises wiring terminations or terminal enclosure on a time and materials cost basis.
- 2.7.3.2 In no case shall either Party remove or disconnect the other Party's loop facilities from either Party's NIDs, enclosures, or protectors unless the applicable Commission has expressly permitted the same and the disconnecting Party provides prior notice to the other Party. In such cases, it shall be the responsibility of the Party disconnecting loop facilities to leave undisturbed the existing form of electrical protection and to maintain the physical integrity of the NID. It will be Think 12's responsibility to ensure there is no safety hazard, and Think 12 will hold BellSouth harmless for any liability associated with the removal of the BellSouth Loop from the BellSouth NID. Furthermore, it shall be the responsibility of the disconnecting Party, once the other Party's loop has been disconnected from the NID, to reconnect the disconnected loop to a nationally recognized testing laboratory listed station protector, which has been grounded as per Article 800 of the National Electrical Code. If no spare station protector exists

Version: 4Q06 Standard ICA

in the NID, the disconnected loop must be appropriately cleared, capped and stored.

- 2.7.3.3 Think 12 shall not remove or disconnect ground wires from BellSouth's NIDs, enclosures, or protectors.
- 2.7.3.4 Think 12 shall not remove or disconnect NID modules, protectors, or terminals from BellSouth's NID enclosures.
- 2.7.3.5 Due to the wide variety of NID enclosures and outside plant environments, BellSouth will work with Think 12 to develop specific procedures to establish the most effective means of implementing this section if the procedures set forth herein do not apply to the NID in question.
- 2.7.4 <u>Technical Requirements</u>
- 2.7.4.1 The NID shall provide an accessible point of interconnection and shall maintain a connection to ground.
- 2.7.4.2 If an existing NID is accessed, it shall be capable of transferring electrical analog or digital signals between the customer's customer premises and the distribution media and/or cross-connect to Think 12's NID.
- 2.7.4.3 Existing BellSouth NIDs will be operational and provided in "as is" condition. Think 12 may request BellSouth to do additional work to the NID on a time and material basis. When Think 12 deploys its own local loops in a multiple-line termination device, Think 12 shall specify the quantity of NID connections that it requires within such device.
- 2.8 <u>Subloop Distribution Elements.</u>
- 2.8.1 Where facilities permit, BellSouth shall offer access to its Unbundled Subloop Distribution (USLD) elements in accordance with 47 C.F.R. § 51.319(b) as specified herein.
- 2.8.2 <u>Unbundled Subloop Distribution</u>
- 2.8.2.1 The USLD facility is a dedicated transmission facility that BellSouth provides from a customer's point of demarcation to a BellSouth cross-connect device. The BellSouth cross-connect device may be located within a remote terminal (RT) or a stand-alone cross-box in the field or in the equipment room of a building. The USLD media is a copper twisted pair that can be provisioned as a 2-wire or 4-wire facility. BellSouth will make available the following subloop distribution offerings where facilities exist:

USLD – Voice Grade (USLD-VG)

Version: 4Q06 Standard ICA

Unbundled Copper Subloop (UCSL)
USLD – Intrabuilding Network Cable (USLD-INC (aka riser cable))

- 2.8.2.2 USLD-VG is a copper subloop facility from the cross-box in the field up to and including the point of demarcation at the customer's premises and may have load coils.
- 2.8.2.3 UCSL is a copper facility eighteen thousand (18,000) feet or less in length provided from the cross-box in the field up to and including the customer's point of demarcation. If available, this facility will not have any intervening equipment such as load coils between the customer and the cross-box.
- 2.8.2.3.1 If Think 12 requests a UCSL and it is not available, Think 12 may request the copper Subloop facility be modified pursuant to the ULM process to remove load coils and/or excessive bridged taps. If load coils and/or excessive bridged taps are removed, the facility will be classified as a UCSL.
- 2.8.2.4 USLD-INC is the distribution facility owned or controlled by BellSouth inside a building or between buildings on the same property that is not separated by a public street or road. USLD-INC includes the facility from the cross-connect device in the building equipment room up to and including the point of demarcation at the customer's premises.
- 2.8.2.4.1 Upon request for USLD-INC from Think 12, BellSouth will install a cross-connect panel in the building equipment room for the purpose of accessing USLD-INC pairs from a building equipment room. The cross-connect panel will function as a single point of interconnection (SPOI) for USLD-INC and will be accessible by multiple carriers as space permits. BellSouth will place cross-connect blocks in twenty five (25) pair increments for Think 12's use on this cross-connect panel. Think 12 will be responsible for connecting its facilities to the twenty five (25) pair cross-connect block(s).
- 2.8.2.5 For access to Voice Grade USLD and UCSL, Think 12 shall install a cable to the BellSouth cross-box pursuant to the terms and conditions for physical collocation for remote sites set forth in Attachment 4. This cable would be connected by a BellSouth technician within the BellSouth cross-box during the set-up process. Think 12's cable pairs can then be connected to BellSouth's USL within the BellSouth cross-box by the BellSouth technician.
- 2.8.2.6 Through the SI process, BellSouth will determine whether access to USLs at the location requested by Think 12 is technically feasible and whether sufficient capacity exists in the cross-box. If existing capacity is sufficient to meet Think 12's request, then BellSouth will perform the site set-up as described in the CLEC Information Package, located at BellSouth's Interconnection Web site.

Version: 4006 Standard ICA

- 2.8.2.7 The site set-up must be completed before Think 12 can order Subloop pairs. For the site set-up in a BellSouth cross-connect box in the field, BellSouth will perform the necessary work to splice Think 12's cable into the cross-connect box. For the site set-up inside a building equipment room, BellSouth will perform the necessary work to install the cross-connect panel and the connecting block(s) that will be used to provide access to the requested USLs.
- 2.8.2.8 Once the site set-up is complete, Think 12 will request Subloop pairs through submission of a LSR form to the LCSC. OC is required with USL pair provisioning when Think 12 requests reuse of an existing facility, and the OC charge shall be billed in addition to the USL pair rate. For expedite requests by Think 12 for Subloop pairs, expedite charges will apply for intervals less than five (5) days.
- 2.8.2.9 USLs will be provided in accordance with BellSouth's TR 73600 Unbundled Local Loop Technical Specifications.
- 2.8.3 <u>Unbundled Network Terminating Wire (UNTW)</u>
- 2.8.3.1 UNTW is unshielded twisted copper wiring that is used to extend circuits from an intra-building network cable terminal or from a building entrance terminal to an individual customer's point of demarcation. It is the final portion of the Loop that in multi-subscriber configurations represents the point at which the network branches out to serve individual subscribers.
- 2.8.3.2 This element will be provided in MDUs and/or Multi-Tenants Units (MTUs) where either Party owns wiring all the way to the customer's premises. Neither Party will provide this element in locations where the property owner provides its own wiring to the customer's premises, where a third party owns the wiring to the customer's premises.
- 2.8.3.3 Requirements
- 2.8.3.3.1 On a multi-unit premises, upon request of the other Party (Requesting Party), the Party owning the network terminating wire (Provisioning Party) will provide access to UNTW pairs on an Access Terminal that is suitable for use by multiple carriers at each Garden Terminal or Wiring Closet.
- 2.8.3.3.2 The Provisioning Party shall not be required to install new or additional NTW beyond existing NTW to provision the services of the Requesting Party.
- 2.8.3.3.3 In existing MDUs and/or MTUs in which BellSouth does not own or control wiring (INC/NTW) to the customers premises, and Think 12 does own or control such wiring, Think 12 will install UNTW Access Terminals for BellSouth under

Version: 4Q06 Standard ICA

the same terms and conditions as BellSouth provides UNTW Access Terminals to Think 12.

- 2.8.3.3.4 In situations in which BellSouth activates a UNTW pair, BellSouth will compensate Think 12 for each pair activated commensurate to the price specified in Think 12's Agreement.
- 2.8.3.3.5 Upon receipt of the UNTW SI requesting access to the Provisioning Party's UNTW pairs at a multi-unit premises, representatives of both Parties will participate in a meeting at the site of the requested access. The purpose of the site visit will include discussion of the procedures for installation and location of the Access Terminals. By request of the Requesting Party, an Access Terminal will be installed either adjacent to each of the Provisioning Party's Garden Terminal or inside each Wiring Closet. The Requesting Party will deliver and connect its central office facilities to the UNTW pairs within the Access Terminal. The Requesting Party may access any available pair on an Access Terminal. A pair is available when a pair is not being utilized to provide service or where the customer has requested a change in its local service provider to the Requesting Party. Prior to connecting the Requesting Party's service on a pair previously used by the Provisioning Party, the Requesting Party is responsible for ensuring the customer is no longer using the Provisioning Party's service or another CLEC's service before accessing UNTW pairs.
- 2.8.3.3.6 Access Terminal installation intervals will be established on an individual case basis.
- 2.8.3.3.7 The Requesting Party is responsible for obtaining the property owner's permission for the Provisioning Party to install an Access Terminal(s) on behalf of the Requesting Party. The submission of the SI by the Requesting Party will serve as certification by the Requesting Party that such permission has been obtained. If the property owner objects to Access Terminal installations that are in progress or within thirty (30) days after completion and demands removal of Access Terminals, the Requesting Party will be responsible for costs associated with removing Access Terminals and restoring the property to its original state prior to Access Terminals being installed.
- 2.8.3.3.8 The Requesting Party shall indemnify and hold harmless the Provisioning Party against any claims of any kind that may arise out of the Requesting Party's failure to obtain the property owner's permission. The Requesting Party will be billed for nonrecurring and recurring charges for accessing UNTW pairs at the time the Requesting Party activates the pair(s). The Requesting Party will notify the Provisioning Party within five (5) business days of activating UNTW pairs using the LSR form.

Version: 4Q06 Standard ICA

- 2.8.3.3.9 If a trouble exists on a UNTW pair, the Requesting Party may use an alternate spare pair that serves that customer if a spare pair is available. In such cases, the Requesting Party will re-terminate its existing jumper from the defective pair to the spare pair. Alternatively, the Requesting Party will isolate and report troubles in the manner specified by the Provisioning Party. The Requesting Party must tag the UNTW pair that requires repair. If the Provisioning Party dispatches a technician on a reported trouble call and no UNTW trouble is found, the Provisioning Party will charge Requesting Party for time spent on the dispatch and testing the UNTW pair(s).
- 2.8.3.3.10 If the Requesting Party initiates the Access Terminal installation and the Requesting Party has not activated at least ten percent (10%) of the capacity of the Access Terminal installed pursuant to the Requesting Party's request for an Access Terminal within six (6) months of installation of the Access Terminal, the Provisioning Party will bill the Requesting Party a nonrecurring charge equal to the actual cost of provisioning the Access Terminal.
- 2.8.3.3.11 If the Provisioning Party determines that the Requesting Party is using the UNTW pairs without reporting the activation of the pairs, the Requesting Party will be billed for the use of that pair back to the date the customer began receiving service from the Requesting Party at that location. Upon request, the Requesting Party will provide copies of its billing record to substantiate such date. If the Requesting Party fails to provide such records, then the Provisioning Party will bill the Requesting Party back to the date of the Access Terminal installation.

2.9 <u>Loop Makeup</u>

2.9.1 Description of Service

- 2.9.1.1 BellSouth shall make available to Think 12 LMU information with respect to Loops that are required to be unbundled under this Agreement so that Think 12 can make an independent judgment about whether the Loop is capable of supporting the advanced services equipment Think 12 intends to install and the services Think 12 wishes to provide. LMU is a preordering transaction, distinct from Think 12 ordering any other service(s). Loop Makeup Service Inquiries (LMUSI) and mechanized LMU queries for preordering LMU are likewise unique from other preordering functions with associated SIs as described in this Agreement.
- 2.9.1.2 BellSouth will provide Think 12 LMU information consisting of the composition of the Loop material (copper/fiber); the existence, location and type of equipment on the Loop, including but not limited to digital loop carrier or other remote concentration devices, feeder/distribution interfaces, bridged taps, load coils, pairgain devices; the Loop length; the wire gauge and electrical parameters.

Version: 4Q06 Standard ICA

- 2.9.1.3 BellSouth's LMU information is provided to Think 12 as it exists either in BellSouth's databases or in its hard copy facility records. BellSouth does not guarantee accuracy or reliability of the LMU information provided.
- 2.9.1.4 BellSouth's provisioning of LMU information to the requesting CLEC for facilities is contingent upon either BellSouth or the requesting CLEC controlling the Loop(s) that serve the service location for which LMU information has been requested by the CLEC. The requesting CLEC is not authorized to receive LMU information on a facility used or controlled by another CLEC unless BellSouth receives a LOA from the voice CLEC (owner) or its authorized agent on the LMUSI submitted by the requesting CLEC.
- 2.9.1.5 Think 12 may choose to use equipment that it deems will enable it to provide a certain type and level of service over a particular BellSouth Loop as long as that equipment does not disrupt other services on the BellSouth network. The determination shall be made solely by Think 12 and BellSouth shall not be liable in any way for the performance of the advanced data services provisioned over said Loop. The specific Loop type (e.g., ADSL, HDSL, or otherwise) ordered on the LSR must match the LMU of the Loop reserved taking into consideration any requisite line conditioning. The LMU data is provided for informational purposes only and does not guarantee Think 12's ability to provide advanced data services over the ordered Loop type. Furthermore, the LMU information for Loops other than copper-only Loops (e.g., ADSL, UCL-ND, etc.) that support xDSL services, is subject to change at any time due to modifications and/or upgrades to BellSouth's network. Except as set forth in Section 2.9.1.6 below, copper-only Loops will not be subject to change due to modification and/or upgrades to BellSouth's network and will remain on copper facilities until the Loop is disconnected by Think 12 or the customer, or until BellSouth retires the copper facilities via the FCC's and any applicable Commission's requirements. Think 12 is fully responsible for any of its service configurations that may differ from BellSouth's technical standard for the Loop type ordered.
- 2.9.1.6 If BellSouth retires its copper facilities using 47 C.F.R § 51.325(a) requirements; or is required by a governmental agency or regulatory body to move or replace copper facilities as a maintenance procedure, BellSouth will notify Think 12, according to the applicable network disclosure requirements. It will be Think 12's responsibility to move any service it may provide over such facilities to alternative facilities. If Think 12 fails to move the service to alternative facilities by the date in the network disclosure notice, BellSouth may terminate the service to complete the network change.

2.9.2 <u>Submitting LMUSI</u>

2.9.2.1 Think 12 may obtain LMU information and reserve facilities by submitting a mechanized LMU query or a manual LMUSI according to the terms and

Version: 4Q06 Standard ICA

conditions as described in the LMU CLEC Information Package, incorporated herein by reference as it may be amended from time to time. The CLEC Information Package is located at the "CLEC UNE Product" on BellSouth's Interconnection Web site. After obtaining the Loop information from the mechanized LMU process, if Think 12 needs further Loop information in order to determine Loop service capability, Think 12 may initiate a separate Manual SI for a separate nonrecurring charge as set forth in Exhibit A.

- 2.9.2.2 All LSRs issued for reserved facilities shall reference the facility reservation number as provided by BellSouth. Think 12 will not be billed any additional LMU charges for the Loop ordered on such LSR. If, however, Think 12 does not reserve facilities upon an initial LMUSI, Think 12's placement of an order for an advanced data service type facility will incur the appropriate billing charges to include SI and reservation per Exhibit A.
- 2.9.2.3 Where Think 12 has reserved multiple Loop facilities on a single reservation, Think 12 may not specify which facility shall be provisioned when submitting the LSR. For those occasions, BellSouth will assign to Think 12, subject to availability, a facility that meets the BellSouth technical standards of the BellSouth type Loop as ordered by Think 12.
- 2.9.2.4 Charges for preordering manual LMUSI or mechanized LMU are separate from any charges associated with ordering other services from BellSouth.

3 Line Splitting

- Line splitting shall mean that a provider of data services (a Data LEC) and a provider of voice services (a Voice CLEC) to deliver voice and data service to customers over the same Loop. The Voice CLEC and Data LEC may be the same or different carriers. BellSouth will provide Line Splitting over a Loop (UNE-L) purchased by Think 12 pursuant to this Agreement.
- 3.2 <u>Line Splitting UNE-L.</u> In the event Think 12 provides its own switching or obtains switching from a third party, Think 12 may engage in line splitting arrangements with another CLEC using a splitter, provided by Think 12, in a Collocation Space at the central office where the loop terminates into a distribution frame or its equivalent.
- 3.3 BellSouth must make all necessary network modifications, including providing nondiscriminatory access to OSS necessary for pre-ordering, ordering, provisioning, maintenance and repair, and billing for Loops used in line splitting arrangements. The Parties may use the Change Control Process to address necessary OSS modifications.
- 3.4 <u>Provisioning Line Splitting UNE-L</u>

Version: 4Q06 Standard ICA

- 3.4.1 The Voice CLEC provides the splitter when providing Line Splitting with UNE-L. When Think 12 owns the splitter, Line Splitting requires the following: a loop from NID at the customer's location to the serving wire center and terminating into a distribution frame or its equivalent.
- 3.4.2 An unloaded 2-wire copper Loop must serve the customer. The meet point for the Voice CLEC and the Data LEC is the point of termination on the MDF for the Data LEC's cable and pairs.
- 3.4.3 To order Line Splitting utilizing UNE-L on a particular Loop, Think 12 must have a DSLAM collocated in the central office that serves the customer of such Loop.
- 3.4.4 Think 12 may purchase, install and maintain central office POTS splitters in its collocation arrangements. Think 12 may use such splitters for access to its customers and to provide digital line subscriber services to its customers using the high frequency spectrum of the UNE-L. Existing Collocation rules and procedures and the terms and conditions relating to Collocation set forth in Attachment 4-Central Office shall apply.
- 3.5 <u>Maintenance Line Splitting UNE-L</u>
- 3.5.1 BellSouth will be responsible for repairing voice troubles and the troubles with the physical loop between the NID at the customer's premises and the termination point.
- 3.5.2 Think 12 shall indemnify, defend and hold harmless BellSouth from and against any claims, losses, actions, causes of action, suits, demands, damages, injury, and costs including reasonable attorney fees, which arise out of actions related to the other service provider, except to the extent caused by BellSouth's gross negligence or willful misconduct.
- For the state of Alabama, the following rights are in addition to the general indemnification rights set forth above:
- 3.5.3.1 PROVIDED, HOWEVER, that all amounts advanced in respect of such claims, losses and costs shall be repaid to Think 12 by BellSouth if it shall ultimately be determined in a final judgment without further appeal by a court of appropriate jurisdiction that BellSouth is not entitled to be indemnified for such claims, losses and costs because the Claims, Losses and Costs arose as a result of BellSouth's gross negligence or willful misconduct.
- 3.5.3.2 BellSouth will indemnify, defend and hold harmless Think 12 from and against any Claims, Losses and Costs which arise out of actions related to the other service provider (i.e. CLEC party to the line splitting arrangement who is not Think 12 brought against Think 12 to the extent such Claim alleges that the cause of Claim,

Version: 4Q06 Standard ICA

Loss and Cost was found to be the result of BellSouth's gross negligence or willful misconduct.

- 3.5.3.3 PROVIDED, HOWEVER, that BellSouth shall have no obligation to indemnify Think 12 under this section unless Think 12 provides BellSouth with prompt written notice of any such Claim; Think 12 permits BellSouth to assume and control the defense to such action, with counsel chosen by BellSouth; and BellSouth does not enter into any settlement or compromise of such Claim.
- 3.5.3.4 PROVIDED, HOWEVER, that all amounts advanced in respect of such Claims, Losses and Costs shall be repaid to BellSouth by Think 12 if it shall ultimately be determined in a final judgment without further appeal by a court of appropriate jurisdiction that Think 12 is not entitled to be indemnified for such Claims, Losses and Costs because the Claims, Losses and Costs did not arises as a result of BellSouth's gross negligence or willful misconduct.
- 3.5.3.5 Definitions:
- 3.5.3.5.1 "Claim" means any threatened, pending or completed action, suit or proceeding, or any inquiry or investigation that BellSouth or Think 12 in good faith believes might lead to the institution of any such action, suit or proceeding.
- 3.5.3.5.2 "Loss" means any and all damages, injuries, judgments, fines penalties, amounts paid or payable in settlement, deficiencies, and expenses (including all interest, assessments, and other charges paid or payable in connection with or respect of such Losses) incurred in connection with the Claim.
- 3.5.3.5.3 "Costs" means all reasonable attorney's fees and all other reasonable fees, expenses and obligations paid or incurred in connection with the Claim or related matters, including without limitation, investigating, defending, or participating (as a party, witness or otherwise) in (including on appeal), or preparing to defend or participate in any Claim.
- 3.6 <u>Line Splitting Loop and Port for the states of Georgia and North Carolina only</u>
- 3.6.1 To the extent Think 12 is using a commingled arrangement that consists of a Loop purchased pursuant to this Agreement and Local Switching provided by BellSouth pursuant to Section 271, BellSouth will permit Think 12 to utilize Line Splitting. BellSouth shall charge the applicable line splitting rates set forth in Exhibit A of this Agreement.
- 3.6.2 Think 12 shall provide BellSouth with a signed LOA between it and the third party CLEC (Data CLEC or Voice CLEC) with which it desires to provision Line Splitting services, where Think 12 will not provide voice and data services.

Version: 4Q06 Standard ICA

3.6.3 <u>Provisioning Line Splitting and Splitter Space – Loop and Port</u>

- 3.6.3.1 The Data LEC, Voice CLEC, or a third party may provide the splitter. When Think 12 or its authorized agent owns the splitter, Line Splitting requires the following: a non-designed analog Loop from the serving wire center to the NID at the customer's location; a collocation cross-connection connecting the Loop to the collocation space; and a second collocation cross-connection from the collocation space connected to a voice port.
- 3.6.3.2 An unloaded 2-wire copper Loop must serve the customer. The meet point for the Voice CLEC and the Data CLEC is the point of termination on the MDF for the Data CLEC's cable and pairs.

3.6.4 <u>CLEC Provided Splitter – Line Splitting – Loop and Port</u>

- 3.6.4.1 Think 12 or its authorized agent may purchase, install and maintain central office line splitters in its collocation arrangements. Think 12 or its authorized agent may use such splitters for access to its customers and to provide digital line subscriber services to its customers using the High Frequency Spectrum. Existing collocation rules and procedures and the terms and conditions relating to collocation set forth in Attachment 4-Central Office shall apply.
- 3.6.4.2 Any splitters installed by Think 12 or its authorized agent in its collocation arrangement shall comply with ANSI T1.413, Annex E, or any future ANSI splitter standards. Think 12 or its authorized agent may install any splitters that BellSouth deploys or permits to be deployed for itself or any BellSouth affiliate.

3.6.5 <u>Maintenance – Line Splitting – Loop and Port</u>

3.6.5.1 BellSouth will be responsible for repairing troubles with the physical Loop between the NID at the customer's premises and the termination point.

4 Unbundled Network Element Combinations

4.1 For purposes of this Section, references to "Currently Combined" Network Elements shall mean that the particular Network Elements requested by Think 12 are in fact already combined by BellSouth in the BellSouth network. References to "Ordinarily Combined" Network Elements shall mean that the particular Network Elements requested by Think 12 are not already combined by BellSouth in the location requested by Think 12 but are elements that are typically combined in BellSouth's network. References to "Not Typically Combined" Network Elements shall mean that the particular Network Elements requested by Think 12 are not elements that BellSouth combines for its use in its network.

Version: 4Q06 Standard ICA

- 4.1.1 Except as otherwise set forth in this Agreement, upon request, BellSouth shall perform the functions necessary to combine Network Elements that BellSouth is required to provide under this Agreement in any manner, even if those elements are not ordinarily combined in BellSouth's network, provided that such Combination is technically feasible and will not undermine the ability of other carriers to obtain access to Network Elements or to interconnect with BellSouth's network.
- 4.1.2 To the extent Think 12 requests a Combination for which BellSouth does not have methods and procedures in place to provide such Combination, rates and/or methods or procedures for such Combination will be developed pursuant to the BFR process.

4.2 Rates

- 4.2.1 The rates for the Currently Combined Network Elements specifically set forth in Exhibit A shall be the rates associated with such Combinations. Where a Currently Combined Combination is not specifically set forth in Exhibit A, the rate for such Currently Combined Combination shall be the sum of the recurring rates for those individual Network Elements as set forth in Exhibit A and/or Exhibit B in addition to the applicable nonrecurring switch-as-is charge set forth in Exhibit A.
- 4.2.2 The rates for the Ordinarily Combined Network Elements specifically set forth in Exhibit A shall be the nonrecurring and recurring charges for those Combinations. Where an Ordinarily Combined Combination is not specifically set forth in Exhibit A, the rate for such Ordinarily Combined Combination shall be the sum of the recurring rates for those individual Network Elements as set forth in Exhibit A and/or Exhibit B and nonrecurring rates for those individual Network Elements as set forth in Exhibit A.
- 4.2.3 The rates for Not Typically Combined Combinations shall be developed pursuant to the BFR process upon request of Think 12.

4.3 Enhanced Extended Links (EELs)

- 4.3.1 EELs are combinations of Loops and Dedicated Transport as defined in this Attachment, together with any facilities, equipment, or functions necessary to combine those Network Elements. BellSouth shall provide Think 12 with EELs where the underlying Network Element are available and are required to be provided pursuant to this Agreement and in all instances where the requesting carrier meets the eligibility requirements, if applicable.
- 4.3.2 High-capacity EELs are (1) combinations of Loop and Dedicated Transport, (2) Dedicated Transport commingled with a wholesale loop, or (3) a loop commingled

Version: 4006 Standard ICA

with wholesale transport at the DS1 and/or DS3 level as described in 47 C.F.R. § 51.318(b).

- 4.3.3 By placing an order for a high-capacity EEL, Think 12 thereby certifies that the service eligibility criteria set forth herein are met for access to a converted high-capacity EEL, a new high-capacity EEL, or part of a high-capacity commingled EEL as a Network Element. BellSouth shall have the right to audit Think 12's high-capacity EELs as specified below.
- 4.3.4 <u>Service Eligibility Criteria</u>
- 4.3.4.1 High capacity EELs must comply with the following service eligibility requirements. Think 12 must certify for each high-capacity EEL that all of the following service eligibility criteria are met:
- 4.3.4.1.1 Think 12 has received state certification to provide local voice service in the area being served;
- 4.3.4.2 For each combined circuit, including each DS1 circuit, each DS1 EEL, and each DS1-equivalent circuit on a DS3 EEL:
- 4.3.4.2.1 1) Each circuit to be provided to each customer will be assigned a local number prior to the provision of service over that circuit;
- 4.3.4.2.2 2) Each DS1-equivalent circuit on a DS3 EEL must have its own local number assignment so that each DS3 must have at least twenty-eight (28) local voice numbers assigned to it;
- 4.3.4.2.3 3) Each circuit to be provided to each customer will have 911 or E911 capability prior to provision of service over that circuit;
- 4.3.4.2.4 4) Each circuit to be provided to each customer will terminate in a collocation arrangement that meets the requirements of 47 C.F.R. § 51.318(c);
- 4.3.4.2.5 5) Each circuit to be provided to each customer will be served by an interconnection trunk over which Think 12 will transmit the calling party's number in connection with calls exchanged over the trunk;
- 4.3.4.2.6 6) For each twenty-four (24) DS1 EELs or other facilities having equivalent capacity, Think 12 will have at least one (1) active DS1 local service interconnection trunk over which Think 12 will transmit the calling party's number in connection with calls exchanged over the trunk; and
- 4.3.4.2.7 7) Each circuit to be provided to each customer will be served by a switch capable of switching local voice traffic.

Version: 4Q06 Standard ICA

- 4.3.4.3 BellSouth may, on an annual basis, audit Think 12's records in order to verify compliance with the qualifying service eligibility criteria. To invoke the audit, BellSouth will send a Notice of Audit to Think 12. Such Notice of Audit will be delivered to Think 12 no less than thirty (30) days prior to the date upon which BellSouth seeks to commence an audit.
- 4.3.4.3.1 Such Notice of Audit to Think 12 shall state BellSouth's concern that Think 12 is not complying with the service eligibility requirements as set forth above and a concise statement of the reasons therefor. BellSouth is not required to provide documentation, as distinct from a statement of concern, to support its basis for an audit, or seek the concurrence of the requesting carrier before selecting the location of the audit. BellSouth may select the independent auditor without the prior approval of Think 12 or the Commission. Challenges to the independence of the auditor may be filed with the Commission only after the audit has been concluded.
- 4.3.4.3.2 For the state of Alabama, Think 12 may, however, challenge the legal qualifications of the auditor selected by filing an objection to that effect with the Commission within 10 days of receiving BellSouth's Notice of Audit.
- 4.3.4.3.3 For the state of Louisiana, BellSouth's notice to Think 12 shall include a listing of the circuits for which BellSouth alleges noncompliance, including all supporting documentation and a list of three auditors from which Think 12 may choose one to conduct the audit.
- 4.3.4.4 The audit shall be conducted by a third party independent auditor, and the audit must be performed in accordance with the standards established by the American Institute for Certified Public Accountants (AICPA) which will require the auditor to perform an "examination engagement" and issue a report regarding Think 12's compliance with the high capacity EEL eligibility criteria. AICPA standards and other AICPA requirements will be used to determine the independence of an auditor. The independent auditor's report will conclude whether Think 12 complied in all material respects with the applicable service eligibility criteria. Consistent with standard auditing practices, such audits require compliance testing designed by the independent auditor.
- 4.3.4.5 To the extent the independent auditor's report concludes that Think 12 failed to comply with the service eligibility criteria, Think 12 must true-up any difference in payments, convert all noncompliant circuits to the appropriate service, and make the correct payments on a going-forward basis. In the event the auditor's report concludes that Think 12 did not comply in any material respect with the service eligibility criteria, Think 12 shall reimburse BellSouth for the cost of the independent auditor. To the extent the auditor's report concludes that Think 12 did comply in all material respects with the service eligibility criteria, BellSouth will reimburse Think 12 for its reasonable and demonstrable costs associated with

Version: 4Q06 Standard ICA

the audit. Think 12 will maintain appropriate documentation to support its certifications. The Parties shall provide such reimbursement within thirty (30) days of receipt of a statement of such costs.

- 4.3.4.5.1 For the state of Alabama, Think 12 will maintain appropriate documentation to support its certifications and may dispute any portion of the findings of an audit by petitioning the Commission for a review within twenty (20) days of receiving the reported findings of the auditor.
- 4.3.4.6 In the event Think 12 converts special access services to Network Elements, Think 12 shall be subject to the termination liability provisions in the applicable special access tariffs, if any.

5 Dedicated Transport and Dark Fiber Transport

- Dedicated Transport. Dedicated Transport is defined as BellSouth's transmission facilities between wire centers or switches owned by BellSouth, or between wire centers or switches owned by BellSouth and switches owned by Think 12, including but not limited to DS1, DS3 and OCn level services, as well as dark fiber, dedicated to Think 12. BellSouth shall not be required to provide access to OCn level Dedicated Transport under any circumstances pursuant to this Agreement.
- 5.2 <u>DS1 and DS3 Dedicated Transport Requirements</u>
- 5.2.1 For purposes of this Section 5.2, a Business Line is as defined in 47 C.F.R. § 51.5.
- 5.2.2 Notwithstanding anything to the contrary in this Agreement, BellSouth shall make available Dedicated Transport as described in this Agreement, except in any wire center meeting the criteria described below:
- 5.2.2.1 DS1 Dedicated Transport where both wire centers at the end points of the route contain thirty-eight thousand (38,000) or more Business Lines or four (4) or more fiber-based collocators.
- 5.2.2.2 DS3 Dedicated Transport where both wire centers at the end points of the route contain twenty-four thousand (24,000) or more Business Lines or three (3) or more fiber-based collocators.
- The Master List of Unimpaired Wire Centers and BellSouth's List of Unimpaired Wire Centers, as described in Section 1.8, sets forth the list of wire centers meeting the criteria set forth in Sections 5.2.2.1 and 5.2.2.2 above as of March 11, 2005.
- 5.2.2.4 Once a wire center meets or exceeds either of the thresholds set forth in Section 5.2.2.1 above, no future DS1 Dedicated Transport unbundling will be required

Version: 4Q06 Standard ICA

between that wire center and any other wire center exceeding these same thresholds

- 5.2.2.5 Once a wire center meets or exceeds either of the thresholds set forth in Section 5.2.2.2 above, no future DS3 Dedicated Transport will be required between that wire center and any other wire center meeting or exceeding these same thresholds.
- 5.2.2.6 <u>Modifications and Updates to the Wire Center List and Subsequent Transition</u>
 Periods
- 5.2.2.6.1 In the event BellSouth identifies additional wire centers that meet the criteria set forth in Sections 5.2.2.1 or 5.2.2.2 above, but that were not included in the Master List of Unimpaired Wire Centers or BellSouth's List of Unimpaired Wire Centers, BellSouth shall include such additional wire centers in a CNL. Each such list of additional wire centers shall be considered a Subsequent Wire Center List. BellSouth will follow any notification procedures set forth in applicable Commission orders.
- Think 12 shall have thirty (30) business days to dispute the additional wire centers listed on BellSouth's CNL. Absent such dispute, effective thirty (30) business days after the date of a BellSouth CNL providing a Subsequent Wire Center List, BellSouth shall not be required to provide DS1 and DS3 Dedicated Transport, as applicable, in such additional wire center(s), except pursuant to the self-certification process as set forth in Section 1.8 of this Attachment.
- 5.2.2.6.3 For purposes of Section 5.2.2.6 above, BellSouth shall make available DS1 and DS3 Dedicated Transport that were in service for Think 12 in a wire center on the Subsequent Wire Center List as of the thirtieth (30th) business day after the date of BellSouth's CNL identifying the Subsequent Wire Center List (Subsequent Embedded Base) until one hundred eighty (180) days after the thirtieth (30th) business day from the date of BellSouth's CNL identifying the Subsequent Wire Center List (Subsequent Transition Period).
- 5.2.2.6.4 The rates set forth in Exhibit B shall apply to the Subsequent Embedded Base during the Subsequent Transition Period.
- 5.2.2.6.5 No later than one hundred eighty (180) days from BellSouth's CNL identifying the Subsequent Wire Center List, Think 12 shall submit an LSR(s) or spreadsheet(s) as applicable, identifying the Subsequent Embedded Base of circuits to be disconnected or converted to other BellSouth services.
- 5.2.2.6.6 In the case of disconnection, the applicable disconnect charges set forth in this Agreement shall apply.

Version: 4Q06 Standard ICA

- 5.2.2.6.6.1 If Think 12 fails to submit the LSR(s) or spreadsheet(s) for all of its Subsequent Embedded Base by one hundred eighty (180) days after the date of BellSouth's CNL identifying the Subsequent Wire Center List, BellSouth will identify Think 12's remaining Subsequent Embedded Base, if any, and will transition such circuits to the equivalent tariffed BellSouth service(s), or in the case of Georgia, to the equivalent 271 service(s) set forth in Exhibit 1. In the states of Florida, Mississippi and South Carolina, those circuits identified and transitioned by BellSouth shall be subject to the applicable disconnect charges as set forth in this Agreement and the full nonrecurring charges for installation of the equivalent tariffed BellSouth service as set forth in BellSouth's tariffs. In the states of Alabama, Georgia and North Carolina, those circuits identified and transitioned by BellSouth shall be subject to the applicable switch-as-is rates set forth in Exhibit A of Attachment 2. For the state of Louisiana, those circuits identified and transitioned by BellSouth shall be subject to the applicable switch-as-is rates set forth in BellSouth's tariffs.
- 5.2.2.6.7 For Subsequent Embedded Base circuits converted pursuant to Section 5.2.2.6.5 above or transitioned pursuant to Section 5.2.2.6.6.1 above, the applicable recurring tariff charges shall apply as of the earlier of the date each circuit is converted or transitioned, as applicable, or the first day after the end of the Subsequent Transition Period.
- 5.2.3 BellSouth shall:
- 5.2.4 Provide Think 12 exclusive use of Dedicated Transport to a particular customer or carrier;
- 5.2.5 Provide all technically feasible features, functions, and capabilities of Dedicated Transport as outlined within the technical requirements of this section;
- 5.2.6 Permit, to the extent technically feasible, Think 12 to connect Dedicated Transport to equipment designated by Think 12, including but not limited to, Think 12's collocated facilities; and
- 5.2.7 Permit, to the extent technically feasible, Think 12 to obtain the functionality provided by BellSouth's digital cross-connect systems.
- 5.3 BellSouth shall offer Dedicated Transport:
- 5.3.1 As capacity on a shared facility; and
- 5.3.2 As a circuit (i.e., DS0, DS1, DS3, STS-1) dedicated to Think 12.
- Dedicated Transport may be provided over facilities such as optical fiber, copper twisted pair, and coaxial cable, and shall include transmission equipment such as line terminating equipment, amplifiers, and regenerators.

Version: 4Q06 Standard ICA

Think 12 may obtain a maximum of twelve (12) unbundled DS3 Dedicated Transport circuits on each Route where DS3 Dedicated Transport is available as a Network Element, and a maximum of ten (10) unbundled DS1 Dedicated Transport circuits on each Route where there is no 251(c)(3) unbundling obligation for DS3 Dedicated Transport, but for which impairment exists for DS1 Dedicated Transport. For purposes of this Section 5, a "Route" is defined in 47 C.F.R. § 51.319 (e) as a transmission path between one of an incumbent LEC's wire centers or switches and another of the incumbent LECs wire centers or switches. A route between two (2) points (e.g. wire center or switch "A" and wire center or switch "Z") may pass through one or more intermediate wire centers or switches (e.g. wire center or switch "X"). Transmission paths between the same end points (e.g. wire center or switch "A" and wire center or switch "Z") are the same "route", irrespective of whether they pass through the same intermediate wire centers or switches, if any.

5.6 <u>Technical Requirements</u>

- 5.6.1 BellSouth shall offer DS0 equivalent interface transmission rates for DS0 or voice grade Dedicated Transport. For DS1 or DS3 circuits, Dedicated Transport shall at a minimum meet the performance, availability, jitter, and delay requirements specified for Customer Interface to Central Office (CI to CO) connections in the applicable industry standards.
- 5.6.2 BellSouth shall offer the following interface transmission rates for Dedicated Transport:
- 5.6.2.1 DS0 Equivalent;
- 5.6.2.2 DS1;
- 5.6.2.3 DS3;
- 5.6.2.4 STS-1: and
- 5.6.2.5 SDH (Synchronous Digital Hierarchy) Standard interface rates are in accordance with International Telecommunications Union (ITU) Recommendation G.707 and Plesiochronous Digital Hierarchy (PDH) rates per ITU Recommendation G.704.
- 5.6.3 BellSouth shall design Dedicated Transport according to its network infrastructure. Think 12 shall specify the termination points for Dedicated Transport.
- 5.6.4 At a minimum, Dedicated Transport shall meet each of the requirements set forth in the applicable industry technical references and BellSouth Technical References;

Version: 4Q06 Standard ICA

- 5.6.4.1 Telcordia TR-TSY-000191 Alarm Indication Signals Requirements and Objectives, Issue 1, May 1986.
- 5.6.4.2 BellSouth's TR73501 LightGate®Service Interface and Performance Specifications, Issue D, June 1995.
- 5.6.4.3 BellSouth's TR73525 MegaLink®Service, MegaLink Channel Service and MegaLink Plus Service Interface and Performance Specifications, Issue C, May 1996.
- 5.7 <u>Unbundled Channelization (Multiplexing)</u>
- 5.7.1 To the extent Think 12 is purchasing DS1 or DS3 or STS-1 Dedicated Transport pursuant to this Agreement, Unbundled Channelization (UC) provides the optional multiplexing capability that will allow a DS1 (1.544 Mbps) or DS3 (44.736 Mbps) or STS-1 (51.84 Mbps) Network Elements to be multiplexed or channelized at a BellSouth central office. Channelization can be accomplished through the use of a multiplexer or a digital cross-connect system at the discretion of BellSouth. Once UC has been installed, Think 12 may request channel activation on a channelized facility and BellSouth shall connect the requested facilities via COCIs. The COCI must be compatible with the lower capacity facility and ordered with the lower capacity facility. This service is available as defined in NECA 4.
- 5.7.2 BellSouth shall make available the following channelization systems and interfaces:
- 5.7.2.1 DS1 Channelization System: channelizes a DS1 signal into a maximum of twenty-four (24) DS0s. The following COCI are available: Voice Grade, Digital Data and ISDN.
- 5.7.2.2 DS3 Channelization System: channelizes a DS3 signal into a maximum of twenty-eight (28) DS1s. A DS1 COCI is available with this system.
- 5.7.2.3 STS-1 Channelization System: channelizes a STS-1 signal into a maximum of twenty-eight (28) DS1s. A DS1 COCI is available with this system.
- 5.7.3 <u>Technical Requirements.</u> In order to assure proper operation with BellSouth provided central office multiplexing functionality, Think 12's channelization equipment must adhere strictly to form and protocol standards. Think 12 must also adhere to such applicable industry standards for the multiplex channel bank, for voice frequency encoding, for various signaling schemes, and for sub rate digital access.
- 5.8 <u>Dark Fiber Transport.</u> Dark Fiber Transport is defined as Dedicated Transport that consists of unactivated optical interoffice transmission facilities without attached signal regeneration, multiplexing, aggregation or other electronics.

Version: 4006 Standard ICA

- 5.8.1 <u>Dark Fiber Transport Requirements</u>
- 5.8.1.1 For purposes of this Section 5.8, a Business Line is as defined in 47 C.F.R. § 51.5.
- 5.8.1.2 Notwithstanding anything to the contrary in this Agreement, BellSouth shall make available Dark Fiber Transport as described in this Agreement, except in any wire center meeting the criteria described below:
- 5.8.1.2.1 Dark Fiber Transport where both wire centers at the end points of the route contain twenty-four thousand (24,000) or more Business Lines or three (3) or more fiber-based collocators.
- 5.8.1.3 The Master List of Unimpaired Wire Centers or BellSouth's List of Unimpaired Wire Centers, as described in Section 1.8, sets forth the list of wire centers meeting the criteria set forth in Section 5.8.1.2.1 above as of March 11, 2005.
- 5.8.1.4 Once any wire center exceeds either of the thresholds set forth in Section 5.8.1.2.1 above, no future Dark Fiber Transport unbundling will be required in that wire center.
- 5.8.1.5 <u>Modifications and Updates to the Wire Center List and Subsequent Transition Periods</u>
- 5.8.1.5.1 In the event BellSouth identifies additional wire centers that meet the criteria set forth in Section 5.8.1.2.1 above, but that were not included in the Master List of Unimpaired Wire Centers or BellSouth's List of Unimpaired Wire Centers, BellSouth shall include such additional wire centers in a CNL. Each such list of additional wire centers shall be considered a "Subsequent Wire Center List". BellSouth will follow any notification procedures in applicable Commission orders.
- 5.8.1.5.2 Think 12 shall have thirty (30) business days to dispute the additional wire centers listed on BellSouth's CNL. Absent such dispute, effective thirty (30) business days after the date of a BellSouth CNL providing a Subsequent Wire Center List, BellSouth shall not be required to provide unbundled access to Dark Fiber Transport, as applicable, in such additional wire center(s), except pursuant to the self-certification process as set forth in Section 1.8 of this Attachment.
- 5.8.1.5.3 For purposes of Section 5.8.1.5 above, BellSouth shall make available Dark Fiber Transport that was in service for Think 12 in a wire center on the Subsequent Wire Center List as of the thirtieth (30) business day after the date of BellSouth's CNL identifying the Subsequent Wire Center List (Subsequent Embedded Base) until one hundred eighty (180) days after the thirtieth (30th) business day from the date of BellSouth's CNL identifying the Subsequent Wire Center List (Subsequent Transition Period).

Version: 4006 Standard ICA

- 5.8.1.5.4 The rates set forth in Exhibit B shall apply to the Subsequent Embedded Base during the Subsequent Transition Period.
- 5.8.1.5.5 No later than one hundred eighty (180) days from BellSouth's CNL identifying the Subsequent Wire Center List, Think 12 shall submit an LSR(s) or spreadsheet(s) as applicable, identifying the Subsequent Embedded Base of circuits to be disconnected or converted to other BellSouth services.
- 5.8.1.5.6 In the case of disconnection, the applicable disconnect charges set forth in this Agreement shall apply.
- 5.8.1.5.6.1 If Think 12 fails to submit the LSR(s) or spreadsheet(s) for all of its Subsequent Embedded Base by one hundred eighty (180) days after the date of BellSouth's CNL identifying the Subsequent Wire Center List, BellSouth will identify Think 12's remaining Subsequent Embedded Base, if any, and will transition such circuits to the equivalent tariffed BellSouth service(s), or in the case of Georgia, to the equivalent 271 service set forth in Exhibit 1.
- 5.8.1.5.6.2 In the states of Florida, Mississippi and South Carolina, those circuits identified and transitioned by BellSouth shall be subject to the applicable disconnect charges as set forth in this Agreement and the full nonrecurring charges for installation of the equivalent tariffed BellSouth service as set forth in BellSouth's tariffs. In the states of Alabama, Georgia and South Carolina, those circuits identified and transitioned by BellSouth shall be subject to the applicable switch-as-is rates set forth in Exhibit A of Attachment 2. In the state of Louisiana, those circuits identified and transitioned by BellSouth shall be subject to the full nonrecurring charges for installation of the equivalent tariffed BellSouth service as set forth in BellSouth's tariffs.
- 5.8.1.5.6.3 For Subsequent Embedded Base circuits converted pursuant to Section 5.8.1.5.5 above or transitioned pursuant to Section 5.8.1.5.6.1 above, the applicable recurring tariff charges shall apply as of the earlier of the date each circuit is converted or transitioned, as applicable, or the first day after the end of the Subsequent Transition Period.

5.9 <u>Rearrangements</u>

- A request to move a working Think 12 Dedicated Transport circuit or a Combination including Dedicated Transport from one connecting facility assignment (CFA) to another CFA in the same BellSouth Central Office (Change in CFA), shall not constitute the establishment of new service. The applicable Rearrangement rates for the Change in CFA are set forth in Exhibit A.
- 5.9.2 A request to reterminate one end of a Dedicated Transport facility that is not a Change in CFA and thus results in retermination in a different BellSouth Central

Version: 4Q06 Standard ICA

Office (Retermination) shall constitute disconnection of existing service and the establishment of new service. Disconnect charges and full nonrecurring charges for establishment of service, as set forth in Exhibit A, shall apply.

- Upon request of Think 12, BellSouth shall project manage the Change in CFA or Retermination of Dedicated Transport and Combinations that include Dedicated Transport as described in Sections 5.9.1 and 5.9.2 above and Think 12 may request OC-TS for such orders.
- 5.9.4 BellSouth shall accept a LOA between Think 12 and another carrier that will allow Think 12, in connection with a Change in CFA or Retermination, to connect Dedicated Transport or a Combination that includes Dedicated Transport, via a CFA, to the other carrier's collocation space or to another carrier's Multiplexer.
- 6 Automatic Location Identification/Data Management System (ALI/DMS)
- 6.1 911 and E911 Databases
- 6.1.1 BellSouth shall provide Think 12 with nondiscriminatory access to 911 and E911 databases on an unbundled basis, in accordance with 47 C.F.R. § 51.319 (f).
- The ALI/DMS database contains end user information (including name, address, telephone information, and sometimes special information from the local service provider or end user) used to determine to which PSAP to route the call. The ALI/DMS database is used to provide enhanced routing flexibility for E911. Think 12 will be required to provide the BellSouth 911 database vendor daily service order updates to E911 database in accordance with Section 6.2.1 below.
- 6.2 <u>Technical Requirements</u>
- BellSouth's 911 database vendor shall provide Think 12 the capability of providing updates to the ALI/DMS database through a specified electronic interface. Think 12 shall contact BellSouth's 911 database vendor directly to request interface. Think 12 shall provide updates directly to BellSouth's 911 database vendor on a daily basis. Updates shall be the responsibility of Think 12 and BellSouth shall not be liable for the transactions between Think 12 and BellSouth's 911 database vendor.
- 6.2.2 It is Think 12's responsibility to retrieve and confirm statistical data and to correct errors obtained from BellSouth's 911 database vendor on a daily basis. All errors will be assigned a unique error code and the description of the error and the corrective action is described in the CLEC Users Guide for Facility Based Providers that is found on the BellSouth Interconnection Web site.

Version: 4Q06 Standard ICA

- 6.2.3 Think 12 shall conform to the BellSouth standards as described in the CLEC Users Guide to E911 for Facilities Based Providers that is located on the BellSouth Interconnection Web site.
- 6.2.4 Stranded Unlocks are defined as end user records in BellSouth's ALI/DMS database that have not been migrated for over ninety (90) days to Think 12, as a new provider of local service to the end user. Stranded Unlocks are those end user records that have been "unlocked" by the previous local exchange carrier that provided service to the end user and are open for Think 12 to assume responsibility for such records.
- 6.2.4.1 Based upon end user record ownership information available in the NPAC database, BellSouth shall provide a Stranded Unlock annual report to Think 12 that reflects all Stranded Unlocks that remain in the ALI/DMS database for over ninety (90) days. Think 12 shall review the Stranded Unlock report, identify its end user records and request to either delete such records or migrate the records to Think 12 within two (2) months following the date of the Stranded Unlock report provided by BellSouth. Think 12 shall reimburse BellSouth for any charges BellSouth's database vendor imposes on BellSouth for the deletion of Think 12's records.
- 6.3 <u>911 PBX Locate Service®</u>. 911 PBX Locate Service is comprised of a database capability and a separate transport component.
- 6.3.1 <u>Description of Product.</u> The transport component provides a dedicated trunk path from a Private Branch Exchange (PBX) switch to the appropriate BellSouth 911 tandem.
- 6.3.1.1 The database capability allows Think 12 to offer an E911 service to its PBX end users that identifies to the PSAP the physical location of the Think 12 PBX 911 end user station telephone number for the 911 call that is placed by the end user.
- 6.3.2 Think 12 may order either the database capability or the transport component as desired or Think 12 may order both components of the service.
- 6.3.3 <u>911 PBX Locate Database Capability.</u> Think 12's end user or Think 12's end user's database management agent (DMA) must provide the end user PBX station telephone numbers and corresponding address and location data to BellSouth's 911 database vendor. The data will be loaded and maintained in BellSouth's ALI database.
- 6.3.4 Ordering, provisioning, testing and maintenance shall be provided by Think 12 pursuant to the 911 PBX Locate Marketing Service Description (MSD) that is located on the BellSouth Interconnection Web site.

Version: 4Q06 Standard ICA

- 6.3.5 Think 12's end user, or Think 12's end user DMA must provide ongoing updates to BellSouth's 911 database vendor within a commercially reasonable timeframe of all PBX station telephone number adds, moves and deletions. It will be the responsibility of Think 12 to ensure that the end user or DMA maintain the data pertaining to each end user's extension managed by the 911 PBX Locate Service product. Think 12 should not submit telephone number updates for specific PBX station telephone numbers that are submitted by Think 12's end user, or Think 12's end user DMA under the terms of 911 PBX Locate product.
- 6.3.5.1 Think 12 must provision all PBX station numbers in the same LATA as the E911 tandem.
- 6.3.6 Think 12 agrees to release, indemnify, defend and hold harmless BellSouth from any and all loss, claims, demands, suits, or other action, or any liability whatsoever, whether suffered, made, instituted or asserted by Think 12's end user or by any other party or person, for any personal injury to or death of any person or persons, or for any loss, damage or destruction of any property, whether owned by Think 12 or others, or for any infringement or invasion of the right of privacy of any person or persons, caused or claimed to have been caused, directly or indirectly, by the installation, operation, failure to operate, maintenance, removal, presence, condition, location or use of PBX Locate Service features or by any services which are or may be furnished by BellSouth in connection therewith, including but not limited to the identification of the telephone number, address or name associated with the telephone used by the party or parties accessing 911 services using 911 PBX Locate Service hereunder, except to the extent caused by BellSouth's gross negligence or wilful misconduct. Think 12 is responsible for assuring that its authorized end users comply with the provisions of these terms and that unauthorized persons do not gain access to or use the 911 PBX Locate Service through user names, passwords, or other identifiers assigned to Think 12's end user or DMA pursuant to these terms. Specifically, Think 12's end user or DMA must keep and protect from use by any unauthorized individual identifiers, passwords, and any other security token(s) and devices that are provided for access to this product.
- 6.3.7 Think 12 may only use BellSouth PBX Locate Service solely for the purpose of validating and correcting 911 related data for Think 12's end users' telephone numbers for which it has direct management authority.
- 6.3.8 <u>911 PBX Locate Transport Component.</u> The 911 PBX Locate Service transport component requires Think 12 to order a CAMA type dedicated trunk from Think 12's end user premise to the appropriate BellSouth 911 tandem pursuant to the following provisions.
- 6.3.8.1 Except as otherwise set forth below, a minimum of two (2) end user specific, dedicated 911 trunks are required between the Think 12's end user premise and

Version: 4Q06 Standard ICA

the BellSouth 911 tandem as described in BellSouth's TR 73576 and in accordance with the 911 PBX Locate Marketing Service Description located on the BellSouth Interconnection Web site. Think 12 is responsible for connectivity between the end user's PBX and Think 12's switch or POP location. Think 12 will then order 911 trunks from their switch or POP location to the BellSouth 911 tandem. The dedicated trunks shall be, at a minimum, DS0 level trunks configured as part of a digital interface (delivered over a Think 12 purchased DS1 facility that hands off at a DS1 or higher level digital or optical interface). Think 12 is responsible for ensuring that the PBX switch is capable of sending the calling station's Direct Inward Dial (DID) telephone number to the BellSouth 911 tandem in a specified Multi-frequency (MF) Address Signaling Protocol. If the PBX switch supports Primary Rate ISDN (PRI) and the calling stations are DID numbers, then the 911 call can be transmitted using PRI, and there will be no requirement for the PBX Locate Transport component.

- 6.3.9 Ordering and Provisioning. Think 12 will submit an Access Service Request (ASR) to BellSouth to order a minimum of two (2) end user specific 911 trunks from its switch or POP location to the BellSouth 911 tandem.
- 6.3.9.1 Testing and maintenance shall be provided by Think 12 pursuant to the 911 PBX Locate Marketing Service description that is located on the BellSouth Interconnection Web site.
- 6.3.10 Rates. Rates for the 911 PBX Locate Service database component are set forth in Exhibit A. Trunks and facilities for 911 PBX Locate transport component may be ordered by Think 12 pursuant to the terms and conditions set forth in Attachment 3.

7 White Pages Listings

- 7.1 BellSouth shall provide Think 12 and its customers access to white pages directory listings under the following terms:
- 7.1.1 Listings. Think 12 shall provide all new, changed and deleted listings on a timely basis and BellSouth or its agent will include Think 12 residential and business customer listings in the appropriate White Pages (residential and business) or alphabetical directories in the geographic areas covered by this Agreement. Directory listings will make no distinction between Think 12 and BellSouth customers. Think 12 shall provide listing information in accordance with the procedures set forth in The BellSouth Business Rules for Local Ordering found at BellSouth's Interconnection Services Web site.
- 7.1.2 <u>Unlisted/Non-Published Customers.</u> Think 12 will be required to provide to BellSouth the names, addresses and telephone numbers of all Think 12 customers who wish to be omitted from directories. Unlisted/Non-Published listings will be

Version: 4006 Standard ICA

subject to the rates as set forth in BellSouth's GSST and shall not be subject to wholesale discount.

- 7.1.3 <u>Inclusion of Think 12 Customers in Directory Assistance Database.</u> BellSouth will include and maintain Think 12 customer listings in BellSouth's DA databases. Think 12 shall provide such Directory Assistance listings to BellSouth at no charge.
- 7.1.4 <u>Listing Information Confidentiality.</u> BellSouth will afford Think 12's directory listing information the same level of confidentiality that BellSouth affords its own directory listing information.
- 7.1.5 Additional and Designer Listings. Additional and designer listings will be offered by BellSouth at tariffed rates as set forth in BellSouth's GSST and shall not be subject to the wholesale discount.
- 7.1.6 Rates. So long as Think 12 provides listing information to BellSouth as set forth in Section 7.1.2 above, BellSouth shall provide to Think 12 one (1) basic White Pages directory listing per Think 12 customer at no charge other than applicable service order charges as set forth in BellSouth's tariffs. Except in the case of a LSR submitted solely to port a number from BellSouth, if such listing is requested on the initial LSR associated with the request for services, a single manual service order charge or electronic service order charge, as appropriate, as described in Attachment 6, will apply to both the request for service and the request for the directory listing. Where a subsequent LSR is placed solely to request a directory listing, or is placed to port a number and request a directory listing, separate service order charges as set forth in BellSouth's tariffs shall apply, as well as the manual service order charge or the electronic service order charge, as appropriate, as described in Attachment 6.
- 7.2 <u>Directories.</u> BellSouth or its agent shall make available White Pages directories to Think 12 customer at no charge or as specified in a separate agreement between Think 12 and BellSouth's agent.
- 7.3 Procedures for submitting Think 12 Subscriber Listing Information (SLI) are found in The BellSouth Business Rules for Local Ordering found at BellSouth's Interconnection Services Web site.
- 7.3.1 Think 12 authorizes BellSouth to release all Think 12 SLI provided to BellSouth by Think 12 to qualifying third parties. Such Think 12 SLI shall be intermingled with BellSouth's own customer listings and listings of any other CLEC that has authorized a similar release of SLI.
- 7.3.2 No compensation shall be paid to Think 12 for BellSouth's receipt of Think 12 SLI, or for the subsequent release to third parties of such SLI. In addition, to the

Version: 4Q06 Standard ICA

extent BellSouth incurs costs to modify its systems to enable the release of Think 12's SLI, or costs on an ongoing basis to administer the release of Think 12 SLI, Think 12 shall pay to BellSouth its proportionate share of the reasonable costs associated therewith. At any time that costs may be incurred to administer the release of Think 12's SLI, Think 12 will be notified. If Think 12 does not wish to pay its proportionate share of these reasonable costs, Think 12 may instruct BellSouth that it does not wish to release its SLI to independent publishers, and Think 12 shall amend this Agreement accordingly. Think 12 will be liable for all costs incurred until the effective date of the agreement.

- 7.3.3 Neither BellSouth nor any agent shall be liable for the content or accuracy of any SLI provided by Think 12 under this Agreement. Think 12 shall indemnify, except to the extent caused by BellSouth's gross negligence or willful misconduct, hold harmless and defend BellSouth and its agents from and against any damages, losses, liabilities, demands, claims, suits, judgments, costs and expenses (including but not limited to reasonable attorneys' fees and expenses) arising from BellSouth's tariff obligations or otherwise and resulting from or arising out of any third party's claim of inaccurate Think 12 listings or use of the SLI provided pursuant to this Agreement. BellSouth may forward to Think 12 any complaints received by BellSouth relating to the accuracy or quality of Think 12 listings.
- 7.3.4 Listings and subsequent updates will be released consistent with BellSouth system changes and/or update scheduling requirements.

Version: 4Q06 Standard ICA

Georgia 271 Requirements

- 1. This Exhibit sets forth terms and conditions for de-listed network elements that BellSouth is required to offer pursuant to the Georgia Public Service Commission's Order in Docket No. 19341-U ("Order") to Think 12 for Think 12's provision of Telecommunications Services in accordance with its obligations under Section 271 of the Act ("271").
- 1.1 To the extent DS1 and/or DS3 Loops, DS1 and/or DS3 Dedicated Transport and Multiplexing are unavailable as a UNE pursuant to this Agreement, these services will be made available by BellSouth pursuant to Section 271 of the Act on the same terms and conditions set forth elsewhere in the Agreement, except as otherwise provided in this Exhibit 1, and at the rates set forth in Exhibit B to this Agreement. Notwithstanding the foregoing, the Parties agree that those provisions applicable to DS1 and DS3 Loops or DS1 and DS3 transport provided pursuant to Section 251 of the Act relating to transition of Embedded Base circuits, limitations on the number of circuits available at a particular location or Building, and limitations relating to use for mobile and long distance service shall not apply to the equivalent services available pursuant to this Exhibit 1.
- 1.2 For information regarding Ordering Guidelines and Processes for 271 elements in the state of Georgia, Think 12 should refer to the Guides section of BellSouth's Interconnection Web site.
- 2. 271 Dark Fiber Loops, 271 DS1 and DS3 Entrance Facilities, and 271 Dark Fiber Transport Facilities are unavailable pursuant to this Agreement and, but are available at the rates, terms, and conditions set forth in the applicable BellSouth tariff.
- 2.1 Under no circumstance shall BellSouth be required to (1) combine 271 elements with other 271 elements offered pursuant to this Exhibit, or (2) 271 elements combined with tariffed services or other wholesale services provided by BellSouth. Additionally, BellSouth shall not be required to commingle or combine 271 elements offered pursuant to this Exhibit with tariffed services. Further, under no circumstance shall BellSouth be required to convert 271 elements offered pursuant to this Agreement to equivalent tariffed services, or to convert tariffed services to 271 elements offered pursuant to this Agreement.

Version: 4Q06 Standard ICA

3. <u>Line Sharing</u>

- General. Line Sharing is defined as the process by which Think 12 provides digital subscriber line service ("xDSL") over the same copper Loop that BellSouth uses to provide retail voice service, with BellSouth using the low frequency portion of the Loop and Think 12 using the high frequency spectrum (as defined below) of the Loop.
- 3.2 Line Sharing arrangements in service as of October 1, 2003 will be billed at the rates set forth in the Parties' Amendment to the Agreement to implement the Georgia Public Service Commission's Letter Order dated March 2, 2006 in Docket No. 14361-U.
- 3.3 For Line Sharing arrangements placed in service between October 2, 2003, and October 1, 2004 the rates will be as set forth in the Parties' Amendment to the Agreement to implement the Georgia Public Service Commission's Letter Order dated March 2, 2006 in Docket No. 14361-U.
- 3.4 For Line Sharing arrangements placed on or after October 2, 2004 (whether under this Agreement only, or under this Agreement and a prior Agreement), the rates will be the full copper loop rate as set forth in the Parties' Amendment to the Agreement to implement the Georgia Public Service Commission's Letter Order dated March 2, 2006 in Docket No. 14361-U.
- 3.5 As of October 2, 2006, the rates for Line Sharing arrangements shall be as set forth in Exhibit B to this Amendment.
- The High Frequency Spectrum is defined as the frequency range above the voiceband on a copper Loop facility carrying analog circuit-switched voiceband transmissions. Access to the High Frequency Spectrum is intended to allow Think 12 the ability to provide xDSL data services to the End User for which BellSouth provides voice services.
- 3.7 The High Frequency Spectrum shall be available for any version of xDSL complying with Spectrum Management Class 5 of ANSI TI.417, American National Standard for Telecommunications, Spectrum Management for Loop Transmission Systems. BellSouth will continue to have access to the low frequency portion of the Loop spectrum (from 300 Hertz to at least 3000 Hertz, and potentially up to 3400 Hertz, depending on equipment and facilities) for the purposes of providing voice service. Think 12 shall only use xDSL technology that is within the PSD mask for Spectrum Management Class 5 as found in the abovementioned document.

Version: 4Q06 Standard ICA

Attachment 2 Exhibit 1 Georgia 271 Requirements Page 3 of 6

- 3.8 Access to the High Frequency Spectrum requires an unloaded, 2-wire copper Loop. An unloaded Loop is a copper Loop with no load coils, lowpass filters, range extenders, DAMLs, or similar devices and minimal bridged taps consistent with ANSI T1.413 and TI .601.
- 3.9 BellSouth will provide Loop Modification to Think 12 on an existing Loop for Line Sharing in accordance with procedures as specified in Attachment 2 of this Agreement. BellSouth is not required to modify a Loop for access to the High Frequency spectrum if modification of that Loop significantly degrades BellSouth's voice service. If Think 12 requests that BellSouth modify a Loop and such modification significantly degrades the voice services on the Loop, Think 12 shall pay for the Loop to be restored to its original state.
- 3.10 Line Sharing shall only be available on Loops on which BellSouth is also providing, and continues to provide, analog voice service directly to the End User. In the event the End User terminates its BellSouth provided voice service for any reason, or in the event BellSouth disconnects the End User's voice service pursuant to its tariffs or applicable law, and Think 12 desires to continue providing xDSL service on such Loop, Think 12 or the new voice provider, or both, shall be required to purchase a full standalone Loop. In those cases in which BellSouth no longer provides voice service to the End User and Think 12 purchases the full stand-alone Loop, Think 12 may elect the type of Loop it will purchase. Think 12 will pay the appropriate recurring and nonrecurring rates for such Loop as set forth in the Parties' Amendment to the Agreement to implement the Georgia Public Service Commission's Letter Order dated March 2, 2006 in Docket No. 14361-U. In the event Think 12 purchases a voice grade Loop, Think 12 acknowledges that such Loop may not remain xDSL compatible.
- Only one CLEC shall be permitted access to the High Frequency Spectrum of any particular Loop.
- 3.12 <u>Provisioning of Line Sharing and Splitter Space.</u> BellSouth will provide Think 12 with access to the High Frequency Spectrum as follows:
- 3.12.1 To order High Frequency Spectrum on a particular Loop, Think 12 must have a Digital Subscriber Line Access Multiplexer (DSLAM) collocated in the central office that serves the End User of such Loop.
- 3.12.2 Think 12 may provide its own splitters or may order splitters in a central office once it has installed its DSLAM in that central office. BellSouth will install splitters within thirty-six (36) calendar days of Think 12's submission of an error free Line Splitter Ordering Document (LSOD) to the BellSouth Complex Resale Support Group.

Version: 4Q06 Standard ICA

Attachment 2 Exhibit 1 Georgia 271 Requirements Page 4 of 6

- 3.12.3 Once a splitter is installed on behalf of Think 12 in a central office in which Think 12 is located, Think 12 shall be entitled to order the High Frequency Spectrum on lines served out of that central office. BellSouth will bill and Think 12 shall pay the electronic or manual ordering charges, as set forth in Exhibit A of Attachment 2 of the Agreement, as applicable when Think 12 orders High Frequency Spectrum for End User service.
- 3.12.4 Once BellSouth has placed cross-connects on behalf of Think 12 to provide Think 12 access to the High Frequency Spectrum and chooses to rearrange its splitter or CLEC pairs, Think 12 may order the rearrangement of its splitter or cable pairs via "Subsequent Activity". Subsequent Activity is any rearrangement of Think 12's cable pairs or splitter ports after BellSouth has placed cross-connection to provide Think 12 access to the High Frequency Spectrum. BellSouth shall bill and Think 12 shall pay the Subsequent Activity charges as set forth in Exhibit B of this Amendment.
- 3.13 BellSouth Provided Splitter Line Sharing. BellSouth will select, purchase, install, and maintain a central office POTS splitter and provide Think 12 access to data ports on the splitter. The splitter will route the High Frequency Spectrum on the circuit to Think 12's xDSL equipment in Think 12's collocation space. At least thirty (30) calendar days before making a change in splitter suppliers, BellSouth will provide Think 12 with a carrier notification letter, informing Think 12 of change. Think 12 shall purchase ports on the splitter in increments of eight (8), twenty-four (24), or ninety-six (96) ports.
- 3.14 BellSouth will install the splitter in (i) a common area close to Think 12's collocation area, if possible; or (ii) in a BellSouth relay rack as close to Think 12's DS0 termination point as possible. For purposes of this section, a common area is defined as an area in the central office in which both Parties have access to a common test access point. A Termination Point is defined as the point of termination for Think 12 on the main distributing frame in the central office and is not the demarcation point set forth in Attachment 4 of this Agreement. BellSouth will cross-connect the splitter data ports to a specified Think 12 DS0 at such time that a Think 12 End User's service is established.
- 3.15 <u>CLEC Provided Splitter Line Sharing.</u> Think 12 may at its option purchase, install and maintain central office POTS splitters in its collocation arrangements. Think 12 may use such splitters to provide xDSL services to its End Users using the High Frequency Spectrum. Existing Collocation rules and procedures and the terms and conditions relating to Collocation set forth in Attachment 4-Central Office shall apply.

Version: 4Q06 Standard ICA

11/30/06

Attachment 2 Exhibit 1 Georgia 271 Requirements Page 5 of 6

- Any splitters installed by Think 12 in its collocation arrangement shall comply with ANSI T1.413, Annex E, or any future ANSI splitter Standards. Think 12 may install any splitters that BellSouth deploys or permits to be deployed for itself or any BellSouth affiliate.
- 3.17 <u>Ordering Line Sharing.</u> Think 12 shall use BellSouth's LSOD to order splitters from BellSouth and to activate and deactivate DS0 Collocation Connecting Facility Assignments (CFA) for use with High Frequency Spectrum.
- 3.18 BellSouth's Local Ordering Handbook (LOH) will provide Think 12 the LSR format to be used when ordering disconnections of the High Frequency Spectrum or Subsequent Activity.
- 3.19 BellSouth will provision High Frequency Spectrum in compliance with BellSouth's Products and Services Interval Guide available at BellSouth's Interconnection Web site.
- 3.20 BellSouth shall test the data portion of the Loop to ensure the continuity of the wiring for Think 12's data.
- 3.21 BellSouth will provide Think 12 access to Preordering LMU in accordance with the terms of this Agreement. BellSouth shall bill and Think 12 shall pay the rates for such services, as described in Exhibit B of this Amendment.
- Maintenance and Repair Line Sharing. Think 12 shall have access for repair and maintenance purposes to any Loop for which it has access to the High Frequency Spectrum. Think 12 may test from the collocation space, the Termination Point, or the NID. BellSouth will be responsible for repairing voice services and the physical line between the NID at the End User's premises and the Termination Point. Think 12 will be responsible for repairing its data services. Each Party will be responsible for maintaining its own equipment.
- Think 12 shall inform its End Users to direct data problems to Think 12, unless both voice and data services are impaired, in which event Think 12 should direct the End Users to contact BellSouth. Once a Party has isolated a trouble to the other Party's portion of the Loop, the Party isolating the trouble shall notify the End User that the trouble is on the other Party's portion of the Loop.
- 3.24 If Think 12 reports a trouble on the High Frequency Spectrum of a Loop and no trouble actually exists on the BellSouth portion, or BellSouth isolates the trouble to the physical collocation arrangement belonging to

Version: 4Q06 Standard ICA

11/30/06

Attachment 2 Exhibit 1 Georgia 271 Requirements Page 6 of 6

Think 12, BellSouth will charge Think 12 for any dispatching and testing (both inside and outside the CO) required by BellSouth in order to confirm the working status. The rates charged for no trouble found (NTF) shall be as set forth in Exhibit B of this Amendment.

Version: 4Q06 Standard ICA

11/30/06

)LFI	NETWORK ELEMENTS - Alabama												Att: 2 Exh: A			
21420140	, <u> L</u>	ALL HOME ELLINER O - Alabama										Svc Order	Svc Order	Incremental	Incremental	Incremental	Incremental
	l			l			I					Submitted		Charge -	Charge -	Charge -	Charge -
												Elec	Manually	Manual Svc	Manual Svc	Manual Svc	Manual Svc
CATEGORY	Υ	RATE ELEMENTS	Interim	Zone	BCS	USOC	I		RATES(\$)			per LSR	per LSR	Order vs.	Order vs.	Order vs.	Order vs.
												l [*]	'	Electronic-	Electronic-	Electronic-	Electronic-
														1st	Add'l	Disc 1st	Disc Add'l
<u> </u>																	
\vdash							Rec	Nonred First	curring Add'l	Nonrecurring First	Add'l	SOMEC	SOMAN	SOMAN	Rates(\$) SOMAN	SOMAN	SOMAN
\vdash								riist	Add I	First	Add I	SUMEC	SUMAN	SUMAN	SUMAN	SUMAN	SUMAN
Thr	9 "ZOI	ne" shown in the sections for stand-alone loops or loops as par	t of a co	mhina	tion refers to Geograp	hically Deav	eraged LINE 7o	nes To view C	Seographically I	Deaveraged LIN	F Zone Design	ations by Co	entral Office	refer to intern	not Wohsito		
		ww.interconnection.bellsouth.com/become a clec/html/interco			don refers to Geograp	ornouny Deav	cragea one zo	iles. To tien e	ocograpmeany i	Deaveragea on	L Lone Design	utions by oc	Jilliai Oilloo,	reier to interi	ici Website.		
		UPPORT SYSTEMS (OSS) - "REGIONAL RATES"															
		()								ı				ı	ı		l .
		1) CLEC should contact its contract negotiator if it prefers the "															
		specific Commission ordered rates for the service ordering ch															
		2) Any element that can be ordered electronically will be billed a															
		electronically at present per the LOH, the listed SOMEC rate in t	this cate	gory re	eflects the charge that	t would be b	illed to a CLEC	once electronic	ordering capat	oilities come on	line for that ele	ment. Othe	rwise, the m	nanual ordering	g charge, SON	IAN, will be ap	plied to a
CLE		bill when it submits an LSR to BellSouth.								1							1
		OSS - Electronic Service Order Charge, Per Local Service Request (LSR) - UNE Only				SOMEC		3.50	0.00	3.50	0.00						
\vdash		OSS - Manual Service Order Charge, Per Local Service Request				JOIVIEU	 	3.30	0.00	3.30	0.00		 				
		(LSR) - UNE Only				SOMAN		15.66	0.00	1.97	0.00						
UNE SERV		DATE ADVANCEMENT CHARGE						.0.50	5.50		5.50						
NO	TE:	The Expedite charge will be maintained commensurate with Be	IISouth'	s FCC		as applicable	е.										
					UAL, UEANL, UCL,												
	l			l	UEF, UDF, UEQ,								1				
	l			l	UDL, UENTW, UDN,								1				
					UEA, UHL, ULC, USL, U1T12, U1T48,												
					USL, 01112, 01148, U1TD1, U1TD3,												
					U1TDX, U1TO3,												
					U1TS1, U1TVX,												
					UC1BC, UC1BL,												
					UC1CC, UC1CL,												
					UC1DC, UC1DL,												
					UC1EC, UC1EL,												
					UC1FC, UC1FL,												
					UC1GC, UC1GL, UC1HC, UC1HL,												
					UDL12, UDL48,												
					UDLO3, UDLSX.												
					UE3, ULD12,												
					ULD48, ULDD1,												
					ULDD3, ULDDX,												
					ULDO3, ULDS1,												
					ULDVX, UNC1X,												
					UNC3X, UNCDX,												
	l			l	UNCNX, UNCSX,								1				
	l			l	UNCVX, UNLD1, UNLD3, UXTD1,		[]						1				
				l	UXTD3, UXTS1,								1				
	l			l	U1TUC, U1TUD,		[]						1				
	l			l	U1TUB, U1TUA,		[]						1				
	į.	UNE Expedite Charge per Circuit or Line Assignable USOC, per			NTCVG, NTCUD,												
		Day			NTCD1	SDASP		200.00									
ORDER MO		CATION CHARGE															
\vdash		Order Modification Charge (OMC)					1	35.13	0.00	0.00	0.00			-	-		
HINBHINDLE		Order Modification Additional Dispatch Charge (OMCAD) XCHANGE ACCESS LOOP					 	150.00	0.00	0.00	0.00	 	-				
		ANALOG VOICE GRADE LOOP	1				l			l		1	l	l	L		l
12-44		2-Wire Analog Voice Grade Loop - Service Level 1- Zone 1		1	UEANL	UEAL2	12.58	37.81	17.56	23.49	5.30						
		2-Wire Analog Voice Grade Loop - Service Level 1- Zone 2		2	UEANL	UEAL2	21.05	37.81	17.56	23.49	5.30						
		2-Wire Analog Voice Grade Loop - Service Level 1- Zone 3		3	UEANL	UEAL2	34.34	37.81	17.56	23.49	5.30						
	- 2	2-Wire Analog Voice Grade Loop - Service Level 1- Zone 1		1	UEANL	UEASL	12.58	37.81	17.56	23.49	5.30						
		2-Wire Analog Voice Grade Loop - Service Level 1- Zone 2		2	UEANL	UEASL	21.05	37.81	17.56	23.49	5.30						
\vdash	;	2-Wire Analog Voice Grade Loop - Service Level 1- Zone 3		3	UEANL	UEASL	34.34	37.81	17.56	23.49	5.30						
\vdash		Tag Loop at End User Premise			UEANL	URETL	1	8.93	0.88	1							
\vdash		Loop Testing - Basic 1st Half Hour Loop Testing - Basic Additional Half Hour			UEANL UEANL	URET1 URETA	 	34.16 19.85	0.00 19.85			 	-				
\vdash		Manual Order Coordination for UVL-SL1s (per loop)			UEANL	UEAMC	1	8.15	8.15	1							
\vdash		Order Coordination for Specified Conversion Time for UVL-SL1			0 = / 11 * L	2 E7 11410		0.10	0.10			1	 	1			
i 1			l .	1	UEANL	OCOSL		18.09	l	ı	l	I	ı	1	i	ı	l

Version: 4Q06 Std ICA 01/05/07

	D NETWORK ELEMENTS - Alabama												Att: 2 Exh: A			
CATEGORY	RATE ELEMENTS	Interim	Zone	BCS	usoc			RATES(\$)			Svc Order Submitted Elec per LSR		Incremental Charge - Manual Svc Order vs. Electronic- 1st	Incremental Charge - Manual Svc Order vs. Electronic- Add'I	Incremental Charge - Manual Svc Order vs. Electronic- Disc 1st	Charge -
			<u> </u>		_	Rec	Nonrec		Nonrecurring					Rates(\$)		
	Habitan Had Nam Basim Valor Laura Billion for BOT		<u> </u>	1	+		First	Add'l	First	Add'l	SOMEC	SOMAN	SOMAN	SOMAN	SOMAN	SOMAN
	Unbundled Non-Design Voice Loop, billing for BST providing make			UEANL	UEANM		13.44									
+-	up (Engineering Information - E.I.)		<u> </u>	UEANL	UEANM		13.44									
	Unbundled Loop Service Rearrangement, change in loop facility, per circuit			UEANL	UREWO		15.78	8.94	23,49	5.30						
	Bulk Migration, per 2 Wire Voice Loop-SL1			UEANL	UREPN		37.81	17.56	23.49	5.30						
-+-	Bulk Migration Order Coordination, per 2 Wire Voice Loop-SL1			UEANL	UREPM		8.15	8.15	25.45	5.50						
2-WIRE	Unbundled COPPER LOOP			OL/WL	OIKEI W		0.10	0.10							l	
	2-Wire Unbundled Copper Loop - Non-Designed Zone 1		1	UEQ	UEQ2X	11.20	34.14	15.10	21.25	4.15						
	2 Wire Unbundled Copper Loop - Non-Designed - Zone 2		2	UEQ	UEQ2X	13.27	34.14	15.10	21.25	4.15						
	2 Wire Unbundled Copper Loop - Non-Designed - Zone 3		3	UEQ	UEQ2X	15.07	34.14	15.10	21.25	4.15						1
	Tag Loop at End User Premise			UEQ	URETL		8.93	0.88								1
	Loop Testing - Basic 1st Half Hour			UEQ	URET1		34.16	0.00								
	Loop Testing - Basic Additional Half Hour			UEQ	URETA		19.85	19.85								
	Manual Order Coordination 2 Wire Unbundled Copper Loop - Non-		1												1	
	Designed (per loop)		<u> </u>	UEQ	USBMC		8.15	8.15								↓
1	Unbundled Copper Loop - Non-Designed, billing for BST providing															
	make-up (Engineering Information - E.I.)			UEQ	UEQMU		13.44									
	Unbundled Loop Service Rearrangement, change in loop facility,						44.07	= 40	04.05							
	per circuit		ļ	UEQ	UREWO		14.27	7.43	21.25	4.15						
	Bulk Migration, per 2 Wire UCL-ND		ļ	UEQ	UREPN UREPM		34.14	15.10	21.25	4.15						
INDUNDUED.	Bulk Migration Order Coordination, per 2 Wire UCL-ND EXCHANGE ACCESS LOOP		<u> </u>	UEQ	UKEPM		8.15	8.15								
	E ANALOG VOICE GRADE LOOP			l											l	ь
Z-WIKE	2-Wire Analog Voice Grade Loop - Service Level 2 w/Loop or															
	Ground Start Signaling - Zone 1		1	UEA	UEAL2	14.38	88.00	55.00	47.24	7.44						
-+-	2-Wire Analog Voice Grade Loop - Service Level 2 w/Loop or		-	OLA	OLALZ	14.30	00.00	33.00	47.24	7.44						+
	Ground Start Signaling - Zone 2		2	UEA	UEAL2	22.85	88.00	55.00	47.24	7.44						
_	2-Wire Analog Voice Grade Loop - Service Level 2 w/Loop or		<u> </u>	02/1	O E / KEE	22.00	00.00	00.00								
	Ground Start Signaling - Zone 3		3	UEA	UEAL2	36.14	88.00	55.00	47.24	7.44						
	2-Wire Analog Voice Grade Loop - Service Level 2 w/Reverse															
	Battery Signaling - Zone 1		1	UEA	UEAR2	14.38	88.00	55.00	47.24	7.44						
	2-Wire Analog Voice Grade Loop - Service Level 2 w/Reverse															
	Battery Signaling - Zone 2		2	UEA	UEAR2	22.85	88.00	55.00	47.24	7.44						
	2-Wire Analog Voice Grade Loop - Service Level 2 w/Reverse															
	Battery Signaling - Zone 3		3	UEA	UEAR2	36.14	88.00	55.00	47.24	7.44						
	Switch-As-Is Conversion rate per UNE Loop, Single LSR, (per															
	DS0)			UEA	URESL		5.59	5.59								<u> </u>
	Switch-As-Is Conversion rate per UNE Loop, Spreadsheet (per															
	DS0)		<u> </u>	UEA	URESP		5.59	5.59								<u> </u>
	Unbundled Loop Service Rearrangement, change in loop facility,						07.70									
+-	per circuit Loop Tagging - Service Level 2 (SL2)		<u> </u>	UEA UEA	UREWO URETL		87.72 11.21	36.36 1.10								
	Bulk Migration, per 2 Wire Voice Loop-SL2			UEA	UREPN		88.00	55.00								
-+	Bulk Migration Order Coordination, per 2 Wire Voice Loop-SL2			UEA	UREPM		0.00	0.00								+
4-WIRI	E ANALOG VOICE GRADE LOOP		l	OLA	TOIKET IVI	L	0.00	0.00							I.	<u> </u>
7 1111	4-Wire Analog Voice Grade Loop - Zone 1		1	UEA	UEAL4	25.34	131.97	94.51	59.14	14.50						1
_	4-Wire Analog Voice Grade Loop - Zone 2			UEA	UEAL4	38.58	131.97	94.51	59.14	14.50						
	4-Wire Analog Voice Grade Loop - Zone 3			UEA	UEAL4	60.02	131.97	94.51	59.14	14.50						
	Switch-As-Is Conversion rate per UNE Loop, Single LSR, (per															
	DS0)			UEA	URESL		5.59	5.59								
	Switch-As-Is Conversion rate per UNE Loop, Spreadsheet, (per				1											1
L_	DS0)	L		UEA	URESP		5.59	5.59							<u> </u>	<u></u>
	Unbundled Loop Service Rearrangement, change in loop facility,															
	per circuit			UEA	UREWO		87.72	36.36								<u> </u>
2-WIRE	ISDN DIGITAL GRADE LOOP			Luna	luare:									1		
	2-Wire ISDN Digital Grade Loop - Zone 1			UDN	U1L2X	21.88	117.24	79.77	52.88	10.54						↓
	2-Wire ISDN Digital Grade Loop - Zone 2			UDN	U1L2X	32.85	117.24	79.77	52.88	10.54						Ь——
+-	2-Wire ISDN Digital Grade Loop - Zone 3		3	UDN	U1L2X	48.55	117.24	79.77	52.88	10.54					-	
1	Unbundled Loop Service Rearrangement, change in loop facility,			UDN	UREWO		91.63	44.16								
	per circuit ASYMMETRICAL DIGITAL SUBSCRIBER LINE (ADSL) COMPA	TIRIEI	OCP	אוטטן	UKEWU		91.63	44.16					1		l	ь
2 WILL		IDLEL	JUUP													
2-WIRE	2 Wire Unbundled ADSL Loop including manual service inquiry &															

UNBUNDLE	D NETWORK ELEMENTS - Alabama												Att: 2 Exh: A			
CATEGORY	RATE ELEMENTS	Interim	Zone	BCS	USOC			RATES(\$)			Svc Order Submitted Elec per LSR		Incremental Charge - Manual Svc Order vs. Electronic- 1st	Incremental Charge - Manual Svc Order vs. Electronic- Add'l	Incremental Charge - Manual Svc Order vs. Electronic- Disc 1st	Increments Charge - Manual Sv Order vs. Electronic Disc Add
		<u> </u>				Rec	Nonrec		Nonrecurring		00150			Rates(\$)		T 0011111
	2 Wire Unbundled ADSL Loop including manual service inquiry &				+		First	Add'l	First	Add'l	SOMEC	SOMAN	SOMAN	SOMAN	SOMAN	SOMAN
	facility reservation - Zone 2		2	UAL	UAL2X	12.73	110.00	68.00	47.24	7.44						
	2 Wire Unbundled ADSL Loop including manual service inquiry &			0712	CALLA	12.10	110.00	00.00								
	facility reservation - Zone 3		3	UAL	UAL2X	14.30	110.00	68.00	47.24	7.44						
	2 Wire Unbundled ADSL Loop without manual service inquiry &		1					== 00								
	facility reservaton - Zone 1 2 Wire Unbundled ADSL Loop without manual service inquiry &		1	UAL	UAL2W	11.01	90.00	57.00	47.24	7.44						-
	facility reservaton - Zone 2		2	UAL	UAL2W	12.73	90.00	57.00	47.24	7.44						
	2 Wire Unbundled ADSL Loop without manual service inquiry &															1
	facility reservaton - Zone 3		3	UAL	UAL2W	14.30	90.00	57.00	47.24	7.44						
	Unbundled Loop Service Rearrangement, change in loop facility, per circuit			UAL	UREWO		86.20	40.40								
2-WIRI	E HIGH BIT RATE DIGITAL SUBSCRIBER LINE (HDSL) COMPA	TIBLE LO	OOP	UAL	UKEWO		80.20	40.40	l	l	l	l			l	
	2 Wire Unbundled HDSL Loop including manual service inquiry &															
	facility reservation - Zone 1		1	UHL	UHL2X	8.74	110.00	68.00	47.24	7.44						
	2 Wire Unbundled HDSL Loop including manual service inquiry &		2			40.47	440.00									
-	facility reservation - Zone 2 2 Wire Unbundled HDSL Loop including manual service inquiry &		2	UHL	UHL2X	10.17	110.00	68.00	47.24	7.44						
	facility reservation - Zone 3		3	UHL	UHL2X	11.44	110.00	68.00	47.24	7.44						
	2 Wire Unbundled HDSL Loop without manual service inquiry and															
	facility reservation - Zone 1		1	UHL	UHL2W	8.74	90.00	57.00	47.24	7.44						
	2 Wire Unbundled HDSL Loop without manual service inquiry and		2			40.47		== 00								
	facility reservation - Zone 2 2 Wire Unbundled HDSL Loop without manual service inquiry and	<u> </u>	2	UHL	UHL2W	10.17	90.00	57.00	47.24	7.44						
	facility reservation - Zone 3		3	UHL	UHL2W	11.44	90.00	57.00	47.24	7.44						
	Unbundled Loop Service Rearrangement, change in loop facility,															
	per circuit			UHL	UREWO		86.14	40.40								
4-WIRI	HIGH BIT RATE DIGITAL SUBSCRIBER LINE (HDSL) COMPA	FIBLE LO	OOP	1	1				1	1			1	1		_
	4 Wire Unbundled HDSL Loop including manual service inquiry and facility reservation - Zone 1		1	UHL	UHL4X	13.95	148.36	68.00	51.70	9.73						
	4-Wire Unbundled HDSL Loop including manual service inquiry and			OFIL	UNL4A	13.93	140.30	66.00	51.70	9.73						
	facility reservation - Zone 2		2	UHL	UHL4X	15.56	148.36	68.00	51.70	9.73						
	4-Wire Unbundled HDSL Loop including manual service inquiry and															
	facility reservation - Zone 3		3	UHL	UHL4X	15.25	148.36	68.00	51.70	9.73						
	4-Wire Unbundled HDSL Loop without manual service inquiry and facility reservation - Zone 1		1	UHL	UHL4W	13.95	94.00	57.00	51.70	9.73						
	4-Wire Unbundled HDSL Loop without manual service inquiry and		Ė	OTIL	OTILATO	10.55	34.00	07.00	31.70	5.76						
	facility reservation - Zone 2		2	UHL	UHL4W	15.56	94.00	57.00	51.70	9.73						
	4-Wire Unbundled HDSL Loop without manual service inquiry and		_													
	facility reservation - Zone 3 Unbundled Loop Service Rearrangement, change in loop facility,		3	UHL	UHL4W	15.25	94.00	57.00	51.70	9.73						
	per circuit			UHL	UREWO		86.14	40.40								
4-WIRI	DS1 DIGITAL LOOP			1 -												
	4-Wire DS1 Digital Loop - Zone 1			USL	USLXX	82.55	252.47	157.54	44.70	11.71						
	4-Wire DS1 Digital Loop - Zone 2			USL	USLXX	154.18	252.47	157.54	44.70	11.71						
	4-Wire DS1 Digital Loop - Zone 3 Switch-As-Is Conversion rate per UNE Loop, single LSR, (per		3	USL	USLXX	314.52	252.47	157.54	44.70	11.71						
	DS1)			USL	URESL		5.59	5.59								
	Switch-As-Is Conversion rate per UNE Loop, Spreadsheet, (per						5.55	0.00								
	DS1)			USL	URESP		5.59	5.59								
	Unbundled Loop Service Rearrangement, change in loop facility,				LIDEING											
4 18/101	per circuit E 19.2, 56 OR 64 KBPS DIGITAL GRADE LOOP	<u> </u>	<u> </u>	USL	UREWO		101.09	43.05	l	l	l	l				<u> </u>
4-44171	4 Wire Unbundled Digital Loop 2.4 Kbps - Zone 1		1	UDL	UDL2X	26.09	126.27	88.80	59.14	14.50					1	1
	4 Wire Unbundled Digital Loop 2.4 Kbps - Zone 2			UDL	UDL2X	35.95	126.27	88.80	59.14	14.50						
	4 Wire Unbundled Digital Loop 2.4 Kbps - Zone 3			UDL	UDL2X	37.88	126.27	88.80	59.14	14.50						
	4 Wire Unbundled Digital Loop 4.8 Kbps - Zone 1		1	UDL	UDL4X	26.09	126.27	88.80	59.14	14.50						
 	4 Wire Unbundled Digital Loop 4.8 Kbps - Zone 2 4 Wire Unbundled Digital Loop 4.8 Kbps - Zone 3	<u> </u>	2	UDL	UDL4X	35.95	126.27	88.80	59.14	14.50						
	4 Wire Unbundled Digital Loop 4.8 Kbps - Zone 3 4 Wire Unbundled Digital Loop 9.6 Kbps - Zone 1	1	3	UDL UDL	UDL4X UDL9X	37.88 26.09	126.27 126.27	88.80 88.80	59.14 59.14	14.50 14.50						├
 	4 Wire Unbundled Digital Loop 9.6 Kbps - Zone 2		2	UDL	UDL9X	35.95	126.27	88.80	59.14	14.50						<u> </u>
	4 Wire Unbundled Digital Loop 9.6 Kbps - Zone 3		3	UDL	UDL9X	37.88	126.27	88.80	59.14	14.50						
	4 Wire Unbundled Digital 19.2 Kbps - Zone 1		1	UDL	UDL19	26.09	126.27	88.80	59.14	14.50						
	4 Wire Unbundled Digital 19.2 Kbps - Zone 2		2	UDL	UDL19	35.95	126.27	88.80	59.14	14.50			I	l	ı	1

UNBUND	DLED NETWORK ELEMENTS - Alabama												Att: 2 Exh: A			
CATEGORY		Interim	Zone	BCS	usoc			RATES(\$)			Svc Order Submitted Elec per LSR	Svc Order Submitted Manually per LSR	Incremental Charge - Manual Svc Order vs. Electronic- 1st	Incremental Charge - Manual Svc Order vs. Electronic- Add'I	Incremental Charge - Manual Svc Order vs. Electronic- Disc 1st	Incrementa Charge - Manual Svo Order vs. Electronic- Disc Add'l
						Rec	Nonreci		Nonrecurring					Rates(\$)		
							First	Add'l	First	Add'l	SOMEC	SOMAN	SOMAN	SOMAN	SOMAN	SOMAN
$oxed{oxed}$	4 Wire Unbundled Digital 19.2 Kbps - Zone 3			UDL	UDL19	37.88	126.27	88.80	59.14	14.50						
$oxed{oxed}$	4 Wire Unbundled Digital Loop 56 Kbps - Zone 1			UDL	UDL56	26.09	126.27	88.80	59.14	14.50						
$\vdash \vdash$	4 Wire Unbundled Digital Loop 56 Kbps - Zone 2			UDL	UDL56	35.95	126.27	88.80	59.14	14.50						
\vdash	4 Wire Unbundled Digital Loop 56 Kbps - Zone 3		1	UDL	UDL56	37.88	126.27	88.80	59.14 59.14	14.50 14.50						
	4 Wire Unbundled Digital Loop 64 Kbps - Zone 1 4 Wire Unbundled Digital Loop 64 Kbps - Zone 2	1		UDL UDL	UDL64 UDL64	26.09 35.95	126.27 126.27	88.80 88.80	59.14	14.50						
	4 Wire Unbundled Digital Loop 64 Kbps - Zone 3	1	3	UDL	UDL64	37.88	126.27	88.80	59.14	14.50						
\vdash	Switch-As-Is Conversion rate per UNE Loop, single LSR, (per			ODL	ODL04	37.00	120.21	00.00	33.14	14.50						
	DS0)			UDL	URESL		5.59	5.59								
 	Switch-As-Is Conversion rate per UNE Loop, Spreadsheet, (per			ODL	OIKEGE	+	0.00	0.00								
	DS0)			UDL	URESP		5.59	5.59								
	Unbundled Loop Service Rearrangement, change in loop facility,			002	0.1201		0.00	0.00								
	per circuit			UDL	UREWO		102.13	49.75								
2-W	WIRE Unbundled COPPER LOOP				10				1						1	
	2-Wire Unbundled Copper Loop-Designed including manual															
	service inquiry & facility reservation - Zone 1		1	UCL	UCLPB	11.01	112.46	65.30	47.24	7.44						
	2-Wire Unbundled Copper Loop-Designed including manual															
	service inquiry & facility reservation - Zone 2		2	UCL	UCLPB	12.73	112.46	65.30	47.24	7.44						
	2 Wire Unbundled Copper Loop-Designed including manual service	е														ĺ
	inquiry & facility reservation - Zone 3		3	UCL	UCLPB	14.30	112.46	65.30	47.24	7.44						
	2-Wire Unbundled Copper Loop-Designed without manual service															
	inquiry and facility reservation - Zone 1		1	UCL	UCLPW	11.01	91.46	54.30	47.24	7.44						
	2-Wire Unbundled Copper Loop-Designed without manual service															
<u> </u>	inquiry and facility reservation - Zone 2		2	UCL	UCLPW	12.73	91.46	54.30	47.24	7.44						<u> </u>
	2-Wire Unbundled Copper Loop-Designed without manual service															
\vdash	inquiry and facility reservation - Zone 3		3	UCL	UCLPW	14.30	91.46	54.30	47.24	7.44						
\vdash	Order Coordination for Unbundled Copper Loops (per loop)			UCL	UCLMC		8.15	8.15								
	Unbundled Loop Service Rearrangement, change in loop facility,															
4.10	per circuit		l	UCL	UREWO		97.23	42.48								
4-VV	WIRE COPPER LOOP		1	1	_								1		1	
	4-Wire Copper Loop-Designed including manual service inquiry and facility reservation - Zone 1		4	UCL	UCL4S	17.36	135.21	88.05	51.70	9.73						
\vdash	4-Wire Copper Loop-Designed including manual service inquiry	+		UCL	UCL43	17.30	133.21	00.00	31.70	9.13						+
	and facility reservation - Zone 2		2	UCL	UCL4S	20.76	135.21	88.05	51.70	9.73						
\vdash	4-Wire Copper Loop-Designed including manual service inquiry			UCL	00140	20.70	100.21	00.00	31.70	5.75						†
	and facility reservation - Zone 3		3	UCL	UCL4S	28.21	135.21	88.05	51.70	9.73						
 	4-Wire Copper Loop-Designed without manual service inquiry and		Ŭ	OOL	00240	20.21	100.21	00.00	01.70	5.76						+
	facility reservation - Zone 1		1	UCL	UCL4W	17.36	114.21	67.05	51.70	9.73						
	4-Wire Copper Loop-Designed without manual service inquiry and		<u> </u>	002	002	17.00		01.00	010	0.70						
	facility reservation - Zone 2		2	UCL	UCL4W	20.76	114.21	67.05	51.70	9.73						
	4-Wire Copper Loop-Designed without manual service inquiry and															1
	facility reservation - Zone 3		3	UCL	UCL4W	28.21	114.21	67.05	51.70	9.73						
	Order Coordination for Unbundled Copper Loops (per loop)			UCL	UCLMC		8.15	8.15								
	Unbundled Loop Service Rearrangement, change in loop facility,															ĺ
	per circuit			UCL	UREWO		97.23	42.48								
				UEA, UDN, UAL,												
	Order Coordination for Specified Conversion Time (per LSR)			UHL, UDL, USL	OCOSL		18.90									
Rea	arrangements															-
	EEL to UNE-L Retermination, per 2 Wire Unbundled Voice Loop-															
	SL2			UEA	UREEL		87.72	36.36								↓
\vdash	EEL to UNE-L Retermination, per 4 Wire Unbundled Voice Loop			UEA	UREEL		87.72	36.36								
\vdash	EEL to UNE-L Retermination, per 2 Wire ISDN Loop	1	1	UDN	UREEL	 	91.63	44.16							 	
	EEL to LINE I. Potarmination, new A.Wire Hebundled District		1	UDL	UREEL		100.40	49.75							l	
\vdash	EEL to UNE-L Retermination, per 4 Wire Unbundled Digital Loop	1	1	USL	UREEL	 	102.13 101.09	49.75								
LINE LOCE	EEL to UNE-L Retermination, per 4 Wire Unbundled DS1 Loop COMMINGLING	+	-	USL	UKEEL	+	101.09	43.05							 	
	VIRE ANALOG VOICE GRADE LOOP - COMMINGLING	1	<u> </u>	l .		1 1									·	
Z-VV	2-Wire Analog Voice Grade Loop - CommingLing 2-Wire Analog Voice Grade Loop - Service Level 2 w/Loop or		1	I	1	1	1								I	T
1 1	Ground Start Signaling - Zone 1		1	NTCVG	UEAL2	14.38	88.00	55.00	47.24	7.44					l	
		+	-	111000	JLALZ	14.30	00.00	33.00	41.24	7.44					 	
 -	I2-Wire Analog Voice Grade Loop - Service Level 2 w/Loop or															1
\vdash	2-Wire Analog Voice Grade Loop - Service Level 2 w/Loop or Ground Start Signaling - Zone 2		2	NTCVG	UEAL2	22.85	88.00	55.00	47.24	7.44						
	2-Wire Analog Voice Grade Loop - Service Level 2 w/Loop or Ground Start Signaling - Zone 2 2-Wire Analog Voice Grade Loop - Service Level 2 w/Loop or		2	NTCVG	UEAL2	22.85	88.00	55.00	47.24	7.44						

UNBUNDL	ED NETWORK ELEMENTS - Alabama												Att: 2 Exh: A			
CATEGORY	RATE ELEMENTS	Interim	Zone	BCS	USOC			RATES(\$)			Svc Order Submitted Elec per LSR	Svc Order Submitted Manually per LSR	Incremental Charge - Manual Svc Order vs. Electronic- 1st	Incremental Charge - Manual Svc Order vs. Electronic- Add'I	Incremental Charge - Manual Svc Order vs. Electronic- Disc 1st	Incrementa Charge - Manual Svo Order vs. Electronic- Disc Add'l
						Rec	Nonrec		Nonrecurring		001450	001111		Rates(\$)	0011411	001441
	2-Wire Analog Voice Grade Loop - Service Level 2 w/Reverse	-	<u> </u>				First	Add'l	First	Add'l	SOMEC	SOMAN	SOMAN	SOMAN	SOMAN	SOMAN
	Battery Signaling - Zone 1		1	NTCVG	UEAR2	14.38	88.00	55.00	47.24	7.44						
+	2-Wire Analog Voice Grade Loop - Service Level 2 w/Reverse	-	-	NICVG	UEARZ	14.30	00.00	55.00	41.24	7.44				-		-
	Battery Signaling - Zone 2		2	NTCVG	UEAR2	22.85	88.00	55.00	47.24	7.44						
	2-Wire Analog Voice Grade Loop - Service Level 2 w/Reverse			IVIOVO	CETTICE	22.00	00.00	00.00	77.27	7.44						
	Battery Signaling - Zone 3		3	NTCVG	UEAR2	36.14	88.00	55.00	47.24	7.44						
	Switch-As-Is Conversion rate per UNE Loop, Single LSR, (per															
	DS0)			NTCVG	URESL		5.59	5.59								
	Switch-As-Is Conversion rate per UNE Loop, Spreadsheet (per															
	DS0)			NTCVG	URESP		5.59	5.59								
	Unbundled Loop Service Rearrangement, change in loop facility,			LITOLIO												
	per circuit	<u> </u>	<u> </u>	NTCVG	UREWO		87.72	36.36					1	-	.	
4 1400	Loop Tagging - Service Level 2 (SL2) E ANALOG VOICE GRADE LOOP - COMMINGLING	i	<u> </u>	NTCVG	URETL		11.21	1.10	l		l	l	l	1	l	1
4-WIR	4-Wire Analog Voice Grade Loop - Zone 1	1	1	NTCVG	UEAL4	25.34	131.97	94.51	59.14	14.50	1	1	ı		1	
-	4-Wire Analog Voice Grade Loop - Zone 1 4-Wire Analog Voice Grade Loop - Zone 2	1	2	NTCVG	UEAL4	25.34 38.58	131.97	94.51	59.14 59.14	14.50				1	 	
	4-Wire Analog Voice Grade Loop - Zone 3		3	NTCVG	UEAL4	60.02	131.97	94.51	59.14	14.50						
	Switch-As-Is Conversion rate per UNE Loop, Single LSR, (per								991.11							
	DS0)			NTCVG	URESL		5.59	5.59								
	Switch-As-Is Conversion rate per UNE Loop, Spreadsheet, (per															
	DS0)			NTCVG	URESP		5.59	5.59								
	Unbundled Loop Service Rearrangement, change in loop facility,															
	per circuit			NTCVG	UREWO		87.72	36.36								
4-WIR	E DS1 DIGITAL LOOP - COMMINGLING														•	
	4-Wire DS1 Digital Loop - Zone 1		1	NTCD1	USLXX	82.55	252.47	157.54	44.70	11.71						
	4-Wire DS1 Digital Loop - Zone 2 4-Wire DS1 Digital Loop - Zone 3		3	NTCD1 NTCD1	USLXX	154.18 314.52	252.47 252.47	157.54 157.54	44.70 44.70	11.71 11.71						
	Switch-As-Is Conversion rate per UNE Loop, single LSR, (per		3	NICDI	USLXX	314.52	252.47	157.54	44.70	11.71						
	DS1)			NTCD1	URESL		5.59	5.59								
	Switch-As-Is Conversion rate per UNE Loop, Spreadsheet, (per			IVIODI	ONLOL		0.00	0.00								
	DS1)			NTCD1	URESP		5.59	5.59								
	Unbundled Loop Service Rearrangement, change in loop facility,															
	per circuit			NTCD1	UREWO		101.09	43.05								
4-WIR	E 19.2, 56 OR 64 KBPS DIGITAL GRADE LOOP - COMMINGLING	;														
	4 Wire Unbundled Digital Loop 2.4 Kbps - Zone 1		1	NTCUD	UDL2X	26.09	126.27	88.80	59.14	14.50						
	4 Wire Unbundled Digital Loop 2.4 Kbps - Zone 2		2	NTCUD	UDL2X	35.95	126.27	88.80	59.14	14.50						
	4 Wire Unbundled Digital Loop 2.4 Kbps - Zone 3		3	NTCUD	UDL2X	37.88	126.27	88.80	59.14	14.50						
	4 Wire Unbundled Digital Loop 4.8 Kbps - Zone 1		1	NTCUD	UDL4X	26.09	126.27	88.80	59.14	14.50						
	4 Wire Unbundled Digital Loop 4.8 Kbps - Zone 2		2	NTCUD	UDL4X	35.95	126.27	88.80	59.14	14.50						
	4 Wire Unbundled Digital Loop 4.8 Kbps - Zone 3		3	NTCUD NTCUD	UDL4X UDL9X	37.88 26.09	126.27 126.27	88.80 88.80	59.14 59.14	14.50 14.50						
	4 Wire Unbundled Digital Loop 9.6 Kbps - Zone 1 4 Wire Unbundled Digital Loop 9.6 Kbps - Zone 2		2	NTCUD	UDL9X	35.95	126.27	88.80	59.14	14.50						
	4 Wire Unbundled Digital Loop 9.6 Kbps - Zone 3		3	NTCUD	UDL9X	37.88	126.27	88.80	59.14	14.50						
	4 Wire Unbundled Digital 19.2 Kbps - Zone 1		1	NTCUD	UDL19	26.09	126.27	88.80	59.14	14.50						
	4 Wire Unbundled Digital 19.2 Kbps - Zone 2		2	NTCUD	UDL19	35.95	126.27	88.80	59.14	14.50						
	4 Wire Unbundled Digital 19.2 Kbps - Zone 3		3	NTCUD	UDL19	37.88	126.27	88.80	59.14	14.50						
	4 Wire Unbundled Digital Loop 56 Kbps - Zone 1		1	NTCUD	UDL56	26.09	126.27	88.80	59.14	14.50						
	4 Wire Unbundled Digital Loop 56 Kbps - Zone 2		2	NTCUD	UDL56	35.95	126.27	88.80	59.14	14.50						
	4 Wire Unbundled Digital Loop 56 Kbps - Zone 3		3	NTCUD	UDL56	37.88	126.27	88.80	59.14	14.50						
	4 Wire Unbundled Digital Loop 64 Kbps - Zone 1			NTCUD	UDL64	26.09	126.27	88.80	59.14	14.50						
 	4 Wire Unbundled Digital Loop 64 Kbps - Zone 2	ļ	2	NTCUD	UDL64	35.95	126.27	88.80	59.14	14.50					ļ	
L	4 Wire Unbundled Digital Loop 64 Kbps - Zone 3	1	3	NTCUD	UDL64	37.88	126.27	88.80	59.14	14.50						
	Switch-As-Is Conversion rate per UNE Loop, single LSR, (per			NTCUD	LIDEC		F F0	F F0								
 	DS0) Switch-As-Is Conversion rate per UNE Loop, Spreadsheet, (per	1	-	NTCUD	URESL		5.59	5.59					-	-	-	
	DS0)			NTCUD	URESP		5.59	5.59								
 	Unbundled Loop Service Rearrangement, change in loop facility,	1	†	111000	UNLOF		0.08	5.59					 	t		
	per circuit			NTCUD	UREWO		102.13	49.75			1	1	1	I		
	· · · · ·			NTCVG, NTCUD,			.020							1		
	Order Coordination for Specified Conversion Time (per LSR)			NTCD1	OCOSL		18.90									
	E OF SERVICE															

UNBU	INDLE	D NETWORK ELEMENTS - Alabama												Att: 2 Exh: A			
CATEG	iORY	RATE ELEMENTS	Interim	Zone	BCS	USOC			RATES(\$)			Svc Order Submitted Elec per LSR	Svc Order Submitted Manually per LSR	Incremental Charge - Manual Svc Order vs. Electronic- 1st	Incremental Charge - Manual Svc Order vs. Electronic- Add'l	Incremental Charge - Manual Svc Order vs. Electronic- Disc 1st	Incremental Charge - Manual Svc Order vs. Electronic- Disc Add'l
							Rec	Nonrec	urring	Nonrecurring				OSS	Rates(\$)		
-	 		1	-	UDC, UEA, UDL,			First	Add'l	First	Add'l	SOMEC	SOMAN	SOMAN	SOMAN	SOMAN	SOMAN
		Maintenance of Service Charge, Basic Time, per half hour			UDN, USL, UAL, UHL, UCL, NTCVG, NTCUJ, NTCD1, UTD1, U1TD1, U1TD1, U1TD1, U1TD1, U1TVX, UDF, UDFCX, ULDX, ULDD3, ULDDX, ULDD3, ULDVX, UNCDX, UNCDX, UNCSX, UNCSX, UNCCX, ULS	MVVBT		80.00	55.00								
					UDC, UEA, UDL, UDN, USL, UAL, UHL, UCL, NTCVG, NTCUD, NTCD1, U1TD1, U1TD3, U1TDX, UTS1, U1TVX, UDF, UDFCX, UDLSX, UE3, ULDD1, ULDD3, ULDDX, ULDS1, ULDVX, UNC1X, UNC3X, UNCDX, UNCSX,												
		Maintenance of Service Charge, Overtime, per half hour Maintenance of Service Charge, Premium, per half hour			UNCVX, ULS UDC, UEA, UDL, UDN, USE, UAL, UHL, UCL, NTCVG, NTCUD, NTCD1, U1TD1, U1TD3, U1TDX, U1TS1, U1TVX, UDF, UDFCX, UDLSX, UE3, ULDD1, ULDD3, ULDD1, ULDS1, ULDVX, UNC1X, UNC3X, UNCDX, UNCSX, UNCVX, ULS	MVVPT		90.00	65.00 75.00								
LOOP N	MODIFIC	ATION															
		Unbundled Loop Modification, Removal of Load Coils - 2 Wire pair less than or equal to 18k ft. per Unbundled Loop			UAL, UHL, UCL, UEQ, UEA, UEANL, UEPSR, UEPSB	ULM2L		0.00	0.00								
		Unbundled Loop Modification Removal of Load Coils - 4 Wire less than or equal to 18K ft, per Unbundled Loop	`[UHL, UCL, UEA	ULM4L		0.00	0.00								
ens i	OP?	Unbundled Loop Modification Removal of Bridged Tap Removal, per unbundled loop			UAL, UHL, UCL, UEQ, UEA, UEANL, UEPSR, UEPSB	ULMBT		32.41	32.41								
SUB-LC		l op Distribution	1	I	l		I	1 1		1	1	1			l		
	Sub-LO	Sub-Loop - Per Cross Box Location - CLEC Feeder Facility Set- Up			UEANL, UEF	USBSA		244.42									
		Sub-Loop - Per Cross Box Location - Per 25 Pair Panel Set-Up Sub-Loop - Per Building Equipment Room - CLEC Feeder Facility			UEANL, UEF	USBSB		22.64									
		Set-Up Sub-Loop - Per Building Equipment Room - Per 25 Pair Panel Set-	-		UEANL	USBSC		177.45									
		Up			UEANL	USBSD	l	55.15		l	l				l		

UNBUNDLE	D NETWORK ELEMENTS - Alabama						<u> </u>						Att: 2 Exh: A			-
CATEGORY		Interim	Zone	BCS	usoc			RATES(\$)			Svc Order Submitted Elec per LSR		Incremental Charge - Manual Svc Order vs. Electronic- 1st	Incremental Charge - Manual Svc Order vs. Electronic- Add'I	Incremental Charge - Manual Svc Order vs. Electronic- Disc 1st	Incrementa Charge - Manual Svo Order vs. Electronic- Disc Add'l
						Rec	Nonre		Nonrecurring					Rates(\$)		
						Nec	First	Add'l	First	Add'l	SOMEC	SOMAN	SOMAN	SOMAN	SOMAN	SOMAN
	Sub-Loop Distribution Per 2-Wire Analog Voice Grade Loop - Zone 1		1	UEANL	USBN2	11.21	65.80	30.96	45.25	6.70						
	Sub-Loop Distribution Per 2-Wire Analog Voice Grade Loop - Zone 2		2	UEANL	USBN2	11.94	65.80	30.96	45.25	6.70						
	Sub-Loop Distribution Per 2-Wire Analog Voice Grade Loop - Zone 3		3	UEANL	USBN2	16.86	65.80	30.96	45.25	6.70						
	Order Coordination for Unbundled Sub-Loops, per sub-loop pair			UEANL	USBMC		8.15	8.15								
	Sub-Loop Distribution Per 4-Wire Analog Voice Grade Loop - Zone 1		1	UEANL	USBN4	8.46	79.03	44.19	49.71	9.07						
	Sub-Loop Distribution Per 4-Wire Analog Voice Grade Loop - Zone 2		2	UEANL	USBN4	16.67	79.03	44.19	49.71	9.07						
	Sub-Loop Distribution Per 4-Wire Analog Voice Grade Loop - Zone 3		3	UEANL	USBN4	32.57	79.03	44.19	49.71	9.07						
	Order Coordination for Unbundled Sub-Loops, per sub-loop pair			UEANL	USBMC		8.15	8.15								
	Sub-Loop 2-Wire Intrabuilding Network Cable (INC)			UEANL	USBR2	2.27	53.01	18.17	45.25	6.70						
	Order Coordination for Unbundled Sub-Loops, per sub-loop pair			UEANL	USBMC		8.15	8.15								
	Sub-Loop 4-Wire Intrabuilding Network Cable (INC)			UEANL	USBR4	5.16	59.25	24.41	49.71	9.07						
	Order Coordination for Unbundled Sub-Loops, per sub-loop pair			UEANL	USBMC		8.15	8.15								
-	Loop Testing - Basic 1st Half Hour			UEANL	URET1		34.16	0.00								
	Loop Testing - Basic Additional Half Hour			UEANL	URETA		19.85	19.85								1
	2 Wire Copper Unbundled Sub-Loop Distribution - Zone 1		1	UEF	UCS2X	6.22	65.80	30.96	45.25	6.70						
	2 Wire Copper Unbundled Sub-Loop Distribution - Zone 2		2	UEF	UCS2X	8.76	65.80	30.96	45.25	6.70						
	2 Wire Copper Unbundled Sub-Loop Distribution - Zone 3		3	UEF	UCS2X	11.27	65.80	30.96	45.25	6.70						
	Order Coordination for Unbundled Sub-Loops, per sub-loop pair			UEF	USBMC		8.15	8.15								
 	4 Wire Copper Unbundled Sub-Loop Distribution - Zone 1		1	UEF	UCS4X	6.11	79.03	44.19	49.71	9.07						1
h	4 Wire Copper Unbundled Sub-Loop Distribution - Zone 2		2	UEF	UCS4X	12.61	79.03	44.19		9.07	-					
	4 Wire Copper Unbundled Sub-Loop Distribution - Zone 3			UEF	UCS4X	15.36	79.03	44.19		9.07						
	Order Coordination for Unbundled Sub-Loops, per sub-loop pair			UEF	USBMC		8.15	8.15								
	Loop Tagging Service Level 1, Unbundled Copper Loop, Non-															
	Designed and Distribution Subloops			UEF, UEANL	URETL		8.93	0.88								
	Loop Testing - Basic 1st Half Hour			UEF	URET1		34.16	0.00								
Habine	Loop Testing - Basic Additional Half Hour			UEF	URETA		19.85	19.85								
Unbund	dled Sub-Loop Modification Unbundled Sub-Loop Modification - 2-W Copper Dist Load		1	1									ı	ı		1
	Coil/Equip Removal per 2-W PR Unbundled Sub-loop Modification - 4-W Copper Dist Load			UEF	ULM2X		175.78	5.10								
	Coil/Equip Removal per 4-W PR Unbundled Loop Modification, Removal of Bridge Tap, per			UEF	ULM4X		175.78	5.10								
Unbund	unbundled loop dled Network Terminating Wire (UNTW)			UEF	ULMBT		278.20	6.11								
	Unbundled Network Terminating Wire (UNTW) per Pair			UENTW	UENPP	0.40	30.01									
Networ	k Interface Device (NID)									•					_	
	Network Interface Device (NID) - 1-2 lines			UENTW	UND12	ļ	43.23	28.38	ļ							
	Network Interface Device (NID) - 1-6 lines		<u> </u>	UENTW	UND16		63.97	49.11								
\vdash	Network Interface Device Cross Connect - 2 W	-	1	UENTW UENTW	UNDC2 UNDC4	 	5.87 5.87	5.87 5.87			-					
	Network Interface Device Cross Connect - 4W PROVISIONING ONLY - NO RATE		1	O LIVI VV	UNDU4	 	5.67	5.67	 							1
				UAL, UCL, UDC, UDL, UDN, UEA, UHL, UEANL, UEF, UEQ, UENTW, NTCVG, NTCUD, NTCD1, USL	UNECN	0.00	0.00									
\vdash	Unbundled Contact Name, Provisioning Only - no rate Unbundled DS1 Loop - Superframe Format Option - no rate	-	1	USL, NTCD1	CCOSF	0.00	0.00		 		-	 				
1 1	Unbundled DS1 Loop - Superframe Format Option - no rate Unbundled DS1 Loop - Expanded Superframe Format option - no		 	USE, NTODT	CCOSF		0.00				 					
				USL, NTCD1	CCOFF		0.00									
	rate NID - Dispatch and Service Order for NID installation			USL, NTCD1 UENTW	CCOEF UNDBX	0.00	0.00									

CATEGORY RATE BLEMENTS Boards Zone BCS USO RATES(S) Web Charge C	UNBUNDLE	D NETWORK ELEMENTS - Alabama												Att: 2 Exh: A			
Column C			Interim	Zone	BCS	USOC			RATES(\$)			Submitted Elec	Submitted Manually	Incremental Charge - Manual Svc Order vs. Electronic-	Charge - Manual Svc Order vs. Electronic-	Charge - Manual Svc Order vs. Electronic-	Incremental Charge - Manual Svc Order vs. Electronic- Disc Add'l
COP MARKED							Rec	Nonred								L	
Loco Market - Proceedings of Recentation per senting of Section (Local Market) Local Market - Local Market							Rec	First	Add'l	First	Add'l	SOMEC	SOMAN	SOMAN	SOMAN	SOMAN	SOMAN
	LOOP MAKE-U																├
Coop Marked - Proceedings With Receivable, per space footby UMAK					LIME	LIMIZIA		20.00	20.00								i
Long Malange-Writer Virtual Researctions per secret gris space UMA		Loop Makeup - Preordering With Reservation, per spare facility															
NAME NAME	+				UIVIK	UWIKLP	+ +	21.00	21.00								
SED USER ONDERING-CENTRAL OFFICE SAME USERS USER		facility queried (Mechanized)			UMK	UMKMQ		0.59	0.59								
Line Spring: per the excination CAEC connect appliers UEPSR UEPSR URCSD O.61 37.07 2.118 20.02 6.55																	<u> </u>
Les Spilling: per les actionin \$57 owner - lybrocal LIEPSR LEPSB UREBY 0.61 37.01 21.19 20.02 9.83	END U			1	HEDED HEDED	LIDEOS	0.61	- 1		1			1		1	ı	F
Line Spitting: path activation RST counted - value Line Spitting Line Sp	—							37.01	21 19	20.02	9.83						
BEDUSER ORDERNO-RENOTE BIT LINE SPITTING																	
2	END U																-
2 Wise Anatory Voice Grade Loop-Service Level 1-Line Spitting- 2 Wise Anatory Voice Grade Loop-Service Level 1-Line Spitting- 2 Wise Anatory Voice Grade Loop-Service Level 1-Line Spitting- 2 Wise Anatory Voice Grade Loop-Service Level 1-Line Spitting- 2 Wise Anatory Voice Grade Loop-Service Level 1-Line Spitting- 2 Wise Anatory Voice Grade Loop-Service Level 1-Line Spitting- 2 Wise Anatory Voice Grade Loop-Service Level 1-Line Spitting- 2 Wise Anatory Voice Grade Loop-Service Level 1-Line Spitting- 2 Wise Anatory Voice Grade Loop-Service Level 1-Line Spitting- 2 Wise Anatory Voice Grade Loop-Service Level 1-Line Spitting- 2 Wise Anatory Voice Grade Loop-Service Level 1-Line Spitting- 2 Wise Anatory Voice Grade Loop-Service Level 1-Line Spitting- 2 Wise Anatory Voice Grade Loop-Service Level 1-Line Spitting- 2 Wise Anatory Voice Grade Loop-Service Level 1-Line Spitting- 2 Wise Anatory Voice Grade Loop-Service Level 1-Line Spitting- 2 Wise Anatory Voice Grade Loop-Service Level 1-Line Spitting- 3 Wise Anatory Voice Grade Loop-Service Level 1-Line Spitting- 3 Wise Anatory Voice Grade Loop-Service Level 1-Line Spitting- 3 Wise Anatory Voice Grade Loop-Service Level 1-Line Spitting- 4 Wise Anatory Voice Grade Loop-Service Level 1-Line Spitting- 4 Wise Anatory Voice Grade Loop-Service Level 1-Line Spitting- 5 Wise Anatory Voice Grade Loop-Service Level 1-Line Spitting- 5 Wise Anatory Voice Grade Loop-Service Level 1-Line Spitting- 5 Wise Anatory Voice Grade Loop-Service Level 1-Line Spitting- 6 Wise Anatory Voice Grade Loop-Service Level 1-Line Spitting- 7 Wise Anatory Voice Grade Loop-Service Level 1-Line Spitting- 7 Wise Anatory Voice Grade Loop-Service Level 1-Line Spitting- 7 Wise Anatory Voice Grade Loop-Service Level 1-Line Spitting- 7 Wise Anatory Voice Grade Loop-Service Level 1-Line Spitting- 7 Wise Anatory Voice Grade Loop-Service Level 1-Line Spitting- 7 Wise Anatory Voice Grade Loop-Service Level 1-Line Spitting- 7 Wise Anatory Voice Grade Lo																	
Zone 1	2-WIRE				T	1		1	1	1		1	ı		1	ı	
LEPSR LEPSR LEPSR		Zone 1		1	UEPSR UEPSB	UEALS	12.58	37.81	17.56	23.49	5.30						
Zone 2		Zone 1		1	UEPSR UEPSB	UEABS	12.58	37.81	17.56	23.49	5.30						
Zore 2 2 UFBR UEPSB UEABS 21.05 37.81 17.56 23.49 5.30				2	UEPSR UEPSB	UEALS	21.05	37.81	17.56	23.49	5.30						
Zone 3				2	UEPSR UEPSB	UEABS	21.05	37.81	17.56	23.49	5.30						
Zivine Analog Vicine Create Loop-Service Level 1-Line Spitting- 3 UEPSR UEPSB UEAS 34.34 37.81 17.56 23.49 5.30		2 Wire Analog Voice Grade Loop-Service Level 1-Line Splitting-															
PHYSICAL COLLOCATION				3	UEPSR UEPSB	UEALS	34.34	37.81	17.56	23.49	5.30						
Physicial Colocation-2 Wire Cross Connects (Loop) for Line UEPSR UEPSB PEILS 0.03 12.30 11.80 6.03 5.44				3	UEPSR UEPSB	UEABS	34.34	37.81	17.56	23.49	5.30						<u> </u>
Spitting	PHYSI			1	1	1				1			1	ı	1	1	1
WRTUAL COLLOCATION Write Cross Connects (Loop) for Line Spitting UEPSR UEPSB VE1LS 0.03 12.30 11.80 6.03 5.44 UBUNDLED DEDICATED TRANSPORT					UEPSR UEPSB	PE1LS	0.03	12.30	11.80	6.03	5.44						ĺ
INTEROFFICE CHANNEL DEDICATED TRANSPORT	VIRTU	AL COLLOCATION	•						•			•		•	•	•	
UNBUNDLED DEDICATED TRANSPORT																	ĺ
INTEROFFICE CHANNEL - DEDICATED TRANSPORT	UNDUNDUED.				UEPSR UEPSB	VE1LS	0.03	12.30	11.80	6.03	5.44						+
Interoffice Channel - 2-Wire Voice Grade - per mile				1		l .	1			l .						l	1
Interoffice Charnel - 2-Wire Voice Grade Rev Bat per mile	INTER			1	U1TVX	1L5XX	0.008838								1	1	
Interoffice Channel - 2-Wire Voice Grade Rev Bat per mile								40.54	27.41	16.74	6.90						
Interoffice Channel - 4-Wire Voice Grade - per mile					U1TVX	1L5XX	0.008838										
Interoffice Channel - 4- Wire Voice Grade - Facility Termination		Interoffice Channel - 2-Wire VG Rev Bat Facility Termination			U1TVX		21.13	40.54	27.41	16.74	6.90						
Interoffice Channel - 56 kbps - Facility Termination		Interoffice Channel - 4-Wire Voice Grade - per mile			U1TVX	1L5XX	0.008838										
Interoffice Channel - 56 kbps - Facility Termination		Interoffice Channel - 4- Wire Voice Grade - Facility Termination						40.54	27.41	16.74	6.90						
Interoffice Channel - 64 kbps - Facility Termination								10.51	07.44	40.74							
Interoffice Channel - 64 kbps - Facility Termination		Interoffice Channel - 56 kbps - Facility Termination		1				40.54	27.41	16.74	6.90						
Interoffice Channel - DS1 - per mile	+			1				40 54	27 41	16.74	6.90						-
Interoffice Channel - DS1 - Facility Termination								40.04	27.41	10.74	0.50						
Interoffice Channel - DS3 - Facility Termination		Interoffice Channel - DS1 - Facility Termination			U1TD1	U1TF1	60.16	89.27	81.81	16.35	14.44						
Interoffice Channel - STS-1 - per mile																	
Interoffice Channel - STS-1 - Facility Termination								278.75	162.76	60.20	58.46						
UNBUNDLED DARK FIBER - Stand Alone or in Combination	\vdash			 				070 75	460.70	60.00	E0 40				-		
Dark Fiber - Interoffice Transport, Per Four Fiber Strands, Per Route Mile Or Fraction Thereof UDF, UDFCX 1L5DF 22.34	IINBIII		1	1	101101	לדווטן	/01.3/	2/8./5	162./6	60.20	58.46	1	·		1	l	
Route Mile Or Fraction Thereof UDF, UDFCX 1L5DF 22.34	0.450						T										
Route Mile Or Fraction Thereof UDF, UDFCX UDF14 639.09 137.87 317.06 197.66					UDF, UDFCX	1L5DF	22.34					<u> </u>	<u> </u>				L
HIGH CAPACITY UNBUNDLED LOCAL LOOP																	
DS-3/STS-1 UNBUNDLED LOCAL LOOP - Stand Alone UE3 1L5ND 8.38 UE3PX 308.08 451.52 263.94 119.49 83.58 UE3PX 308.08 451.52 263.94 119.49 83.58 UE3PX 308.08 UE3PX				1	UDF, UDFCX	UDF14		639.09	137.87	317.06	197.66						
DS3 Unbundled Local Loop - per mile				1	<u> </u>	1	11			l .		1			<u> </u>	l	
DS3 Unbundled Local Loop - Facility Termination UE3 UE3PX 308.08 451.52 263.94 119.49 83.58 STS-1Unbundled Local Loop - per mile UDLSX 1L5ND 8.38 119.49 83.58 119.49 <td>D3-3/5</td> <td></td> <td></td> <td></td> <td>UE3</td> <td>11.5ND</td> <td>ର ଏହ</td> <td>1</td> <td>1</td> <td>I</td> <td></td> <td></td> <td></td> <td></td> <td>1</td> <td></td> <td></td>	D3-3/5				UE3	11.5ND	ର ଏହ	1	1	I					1		
STS-1Unbundled Local Loop - per mile UDLSX 1L5ND 8.38								451.52	263.94	119.49	83.58						
						1L5ND									İ		
I be a control of the A control of the Control of t		STS-1 Unbundled Local Loop - Facility Termination			UDLSX	UDLS1	319.83	451.52	263.94	119.49	83.58						

UNBUNDL	ED NETWORK ELEMENTS - Alabama												Att: 2 Exh: A			
CATEGORY	RATE ELEMENTS	Interim	Zone	BCS	usoc			RATES(\$)			Svc Order Submitted Elec per LSR		Incremental Charge - Manual Svc Order vs. Electronic- 1st	Incremental Charge - Manual Svc Order vs. Electronic- Add'l	Incremental Charge - Manual Svc Order vs. Electronic- Disc 1st	Incrementa Charge - Manual Svo Order vs. Electronic Disc Add'l
			1			Rec	Nonrecu		Nonrecurring		00150			Rates(\$)		
			1				First	Add'l	First	Add'l	SOMEC	SOMAN	SOMAN	SOMAN	SOMAN	SOMAN
	EXTENDED LINK (EELs)		<u> </u>													
Netw	ork Elements Used in Combinations															
	2-Wire VG Loop (SL2) in Combination - Zone 1		1	UNCVX	UEAL2	14.38	88.00	55.00	47.24	7.44						
	2-Wire VG Loop (SL2) in Combination - Zone 2		2	UNCVX	UEAL2	22.85	88.00	55.00	47.24	7.44						
	2-Wire VG Loop (SL2) in Combination - Zone 3		3	UNCVX	UEAL2	36.14	88.00	55.00	47.24	7.44						
	4-Wire Analog Voice Grade Loop in Combination - Zone 1		1	UNCVX	UEAL4	25.34	131.97	94.51	59.14	14.50						
	4-Wire Analog Voice Grade Loop in Combination - Zone 2		2	UNCVX	UEAL4	38.58	131.97	94.51	59.14	14.50						
	4-Wire Analog Voice Grade Loop in Combination - Zone 3		3	UNCVX	UEAL4	60.02	131.97	94.51	59.14	14.50						
	2-Wire ISDN Loop in Combination - Zone 1		1	UNCNX	U1L2X	21.88	117.24	79.77	52.88	10.54						
	2-Wire ISDN Loop in Combination - Zone 2		2	UNCNX	U1L2X	32.85	117.24	79.77	52.88	10.54						
	2-Wire ISDN Loop in Combination - Zone 3		3	UNCNX	U1L2X	48.55	117.24	79.77	52.88	10.54						
	4-Wire 56Kbps Digital Grade Loop in Combination - Zone 1	1	1	UNCDX	UDL56	26.09	126,27	88.80	59.14	14.50			1	1	i e	
	4-Wire 56Kbps Digital Grade Loop in Combination - Zone 2		2	UNCDX	UDL56	35.95	126.27	88.80	59.14	14.50						
 	4-Wire 56Kbps Digital Grade Loop in Combination - Zone 3	1	3	UNCDX	UDL56	37.88	126.27	88.80	59.14	14.50			 	 	 	
 		+	1	UNCDX	UDL64	26.09	126.27	88.80	59.14	14.50						
 	4-Wire 64Kbps Digital Grade Loop in Combination - Zone 1	+	2										1	1	1	+
++-	4-Wire 64Kbps Digital Grade Loop in Combination - Zone 2	1		UNCDX	UDL64	35.95	126.27	88.80	59.14	14.50			-	-	 	
	4-Wire 64Kbps Digital Grade Loop in Combination - Zone 3	-	3	UNCDX	UDL64	37.88	126.27	88.80	59.14	14.50						
	4-Wire DS1 Digital Loop in Combination - Zone 1		1	UNC1X	USLXX	82.55	252.47	157.54	44.70	11.71						
	4-Wire DS1 Digital Loop in Combination - Zone 2			UNC1X	USLXX	154.18	252.47	157.54	44.70	11.71						
	4-Wire DS1 Digital Loop in Combination - Zone 3		3	UNC1X	USLXX	314.52	252.47	157.54	44.70	11.71						
	DS3 Local Loop in combination - per mile			UNC3X	1L5ND	8.38										
	DS3 Local Loop in combination - Facility Termination			UNC3X	UE3PX	308.08	451.52	263.94	119.49	83.58						
	STS-1 Local Loop in combination - per mile			UNCSX	1L5ND	8.38										
	STS-1 Local Loop in combination - Facility Termination			UNCSX	UDLS1	319.83	451.52	263.94	119.49	83.58						
	Interoffice Channel in combination - 2-wire VG - per mile			UNCVX	1L5XX	0.008838										
	Interoffice Channel in combination - 2-wire VG - Facility															
İ	Termination			UNCVX	U1TV2	21.13	40.54	27.41	16.74	6.90						
1	Interoffice Channel in combination - 4-wire VG - per mile		1	UNCVX	1L5XX	0.008838	10.01	2	10.7 1	0.00						
	Interoffice Channel in combination - 4-wire VG - Facility		1	ONCVA	ILJAA	0.000030										
	Termination			UNCVX	U1TV4	18.73	40.54	27.41	16.74	6.90						
\vdash	Interoffice Channel in combination - 4-wire 56 kbps - per mile	-	1	UNCDX	1L5XX	0.008838	40.54	27.41	10.74	0.90						
		-	1	UNCDX	ILOAA	0.000030										
İ	Interoffice Channel in combination - 4-wire 56 kbps - Facility			. INCORV		45.40	40.54		40.74							
 	Termination		1	UNCDX	U1TD5	15.12	40.54	27.41	16.74	6.90						
	Interoffice Channel in combination - 4-wire 64 kbps - per mile			UNCDX	1L5XX	0.008838										
	Interoffice Channel in combination - 4-wire 64 kbps - Facility															
	Termination			UNCDX	U1TD6	15.12	40.54	27.41	16.74	6.90						
	Interoffice Channel in combination - DS1 - per mile			UNC1X	1L5XX	0.18										
	Interoffice Channel in combination - DS1 Facility Termination			UNC1X	U1TF1	60.16	89.27	81.81	16.35	14.44						
	Interoffice Channel in combination - DS3 - per mile			UNC3X	1L5XX	4.09										
	Interoffice Channel in combination - DS3 - Facility Termination			UNC3X	U1TF3	703.52	278.75	162.76	60.20	58.46						
	Interoffice Channel in combination - STS-1 - per mile			UNCSX	1L5XX	4.09										
	Interoffice Channel in combination - STS-1 Facility Termination			UNCSX	U1TFS	701.37	278.75	162.76	60.20	58.46						
ADDITIONAL	NETWORK ELEMENTS															
Optic	onal Features & Functions:			•	•						•				•	•
1				U1TD1,												
	Clear Channel Capability Extended Frame Option - per DS1	1		ULDD1,UNC1X	CCOEF		0.00									
		T .	1	U1TD1,	1	 	0.00						1	1	i e	
i l	Clear Channel Capability Super FrameOption - per DS1	1	1	ULDD1,UNC1X	CCOSF		0.00								1	
\vdash	Clear Channel Capability (SF/ESF) Option - Subsequent Activity -	+-	1	ULDD1, U1TD1,	CCCGF	 	0.00						1	1	1	-
İ	per DS1			UNC1X, USL	NDCCC		184.85	22.04	1.99	0.7741						
	pei DO I	+-	+		NRCCC	+	104.00	23.81	1.99	0.7741			}	-	 	-
	Chit Posity Online Cybenmunt A-thity DOC		1	U1TD3, ULDD3,	NDCCC		240.40	7.07	0.7055	0.00					1	
	C-bit Parity Option - Subsequent Activity - per DS3		 	UE3, UNC3X	NRCC3	4077.1	219.13	7.67	0.7355	0.00	ļ					
	DS1/DS0 Channel System		1	UNC1X	MQ1	107.19	91.04	62.57	10.54	9.79						
		1	1	UNC3X, UNCSX	MQ3	176.20	178.14	93.97	33.26	31.83			 	 	ļ	
	DS3/DS1Channel System	_			1D1VG	0.56	6.58	4.72								
	DS3/DS1Channel System Voice Grade COCI in combination			UNCVX					1		i					1
	Voice Grade COCI in combination															
	Voice Grade COCI in combination Voice Grade COCI - for 2W-SL2 & 4W Voice Grade Local Loop			UEA	1D1VG	0.56	6.58	4.72								
	Voice Grade COCI in combination				1D1VG	0.56	6.58	4.72								
	Voice Grade COCI in combination Voice Grade COCI - for 2W-SL2 & 4W Voice Grade Local Loop				1D1VG 1D1VG	0.56 0.56	6.58 6.58	4.72 4.72								
	Voice Grade COCI in combination Voice Grade COCI - for 2W-SL2 & 4W Voice Grade Local Loop Voice Grade COCI - for connection to a channelized DS1 Local			UEA												
	Voice Grade COCI in combination Voice Grade COCI - for 2W-SL2 & 4W Voice Grade Local Loop Voice Grade COCI - for connection to a channelized DS1 Local Channel in the same SWC as collocation OCU-DP COCI (2.4-64kbs) in combination			UEA U1TUC UNCDX	1D1VG 1D1DD	0.56 2.41	6.58 6.58	4.72 4.72								
	Voice Grade COCI in combination Voice Grade COCI - for 2W-SL2 & 4W Voice Grade Local Loop Voice Grade COCI - for connection to a channelized DS1 Local Channel in the same SWC as collocation OCU-DP COCI (2.4-64kbs) in combination OCU-DP COCI (2.4-64kbs) - for Unbundled Digital Loop			UEA U1TUC	1D1VG	0.56	6.58	4.72								
	Voice Grade COCI in combination Voice Grade COCI - for 2W-SL2 & 4W Voice Grade Local Loop Voice Grade COCI - for connection to a channelized DS1 Local Channel in the same SWC as collocation OCU-DP COCI (2.4-64kbs) in combination			UEA U1TUC UNCDX	1D1VG 1D1DD	0.56 2.41	6.58 6.58	4.72 4.72								

CIADOIA	IDLE	D NETWORK ELEMENTS - Alabama						-					Į.	Att: 2 Exh: A			
CATEGO		RATE ELEMENTS	Interim	Zone	BCS	USOC			RATES(\$)			Svc Order Submitted Elec per LSR		Incremental Charge - Manual Svc Order vs. Electronic- 1st	Incremental Charge - Manual Svc Order vs. Electronic- Add'I	Incremental Charge - Manual Svc Order vs. Electronic- Disc 1st	Incrementa Charge - Manual Svo Order vs. Electronic- Disc Add'l
							Rec	Nonrec		Nonrecurring					Rates(\$)		
								First	Add'l	First	Add'l	SOMEC	SOMAN	SOMAN	SOMAN	SOMAN	SOMAN
		2-wire ISDN COCI (BRITE) - for a Local Loop			UDN	UC1CA	1.19	6.58	4.72								
		2-wire ISDN COCI (BRITE) - for connection to a channelized DS1															
		Local Channel in the same SWC as collocation			U1TUB	UC1CA	1.19	6.58	4.72								
		DS1 COCI in combination			UNC1X	UC1D1	13.47	6.58	4.72								
		DS1 COCI - for Stand Alone Local Channel			ULDD1	UC1D1	13.47	6.58	4.72								
		DS1 COCI - for Stand Alone Interoffice Channel			U1TD1	UC1D1	13.47	6.58	4.72								
		DS1 COCI - for DS1 Local Loop			USL, NTCD1	UC1D1	13.47	6.58	4.72								
		DS1 COCI - for connection to a channelized DS1 Local Channel in			COL, INTODI	COIDI	10.47	0.00	7.72								
			'		LIATUA	UC1D1	40.47	0.50	4.72								
		the same SWC as collocation			U1TUA	UCTDT	13.47	6.58	4.72								
		Wholesale - UNE, Switch-As-Is Conversion Charge			UNCVX, UNCDX, UNC1X, UNC3X, UNCSX, UDFCX, XDH1X, HFQC6, XDD2X, XDV6X, XDDFX, XDD4X, HFRST, UNCNX	UNCCC		5.59	5.59								
		Wholesale - ONE, Switch-As-is Conversion Charge			U1TVX, U1TDX,	UNCCC	-	5.55	3.33								
		Unburndled Mice Date Florent CNF CAL Cingle Naturals Florent			U1TD1, U1TD3,												
		Unbundled Misc Rate Element, SNE SAI, Single Network Element	1 .			LIDEOL		5.50	F F0								
		Switch As Is Non-recurring Charge, per circuit (LSR)	<u> </u>	ļ	U1TS1, UDF, UE3	URESL		5.59	5.59								
		Unbundled Misc Rate Element, SNE SAI, Single Network Element	-		U1TVX, U1TDX,												
		Switch As Is Non-recurring Charge, incremental charge per circuit			U1TD1, U1TD3,												
		on a spreadsheet	i		U1TS1, UDF, UE3	URESP		5.59	5.59								
Α	ccess	to DCS - Customer Reconfiguration (FlexServ)															
		Customer Reconfiguration Establishment						1.48		1.84							
		DS1 DCS Termination with DS0 Switching					29.46	25.55	19.66	16.63	13.38						
		DS1 DCS Termination with DS1 Switching					9,94	18.47	12.58	12.21	8.96						
		DS3 DCS Termination with DS1 Switching					105.16	25.55	19.66	16.63	13.38						
N																	
IN.	-4- 10		•	•		•											
		SynchroNet)		· I	LINODY	LUNIONIT	45.77								I I		
		Node per month			UNCDX	UNCNT	15.77										
S	ervice				U1TVX, U1TDX, U1TUC, U1TUD, U1TUB, ULDVX, ULDDX, UNCVX, UNCDX, UNC1X	UNCNT	15.77	101.09	43.05								
S	ervice	Node per month Rearrangements NRC - Change in Facility Assignment per circuit Service Rearrangement NRC - Change in Facility Assignment per circuit Project Management (added to CFA per circuit if project managed)			U1TVX, U1TDX, U1TUB, ULDVX, ULDDX, UNCVX, UNCDX, UNCYX, UNCDX, UNC1X U1TVX, U1TDX, U1TUB, ULDVX, U1DDX, UNCVX, UNCDX, UNCVX, UNCDX, UNCYX	URETD	15.77	3.16	3.16								
	ervice	Node per month Rearrangements NRC - Change in Facility Assignment per circuit Service Rearrangement NRC - Change in Facility Assignment per circuit Project MAnagement (added to CFA per circuit if project managed) NRC - Order Coordination Specific Time - Dedicated Transport			U1TVX, U1TDX, U1TUC, U1TUD, U1TUB, ULDVX, ULDDX, UNCVX, UNCDX, UNC1X U1TVX, U1TDX, U1TUC, U1TUD, U1TUB, ULDVX, ULDDX, UNCVX,	URETD	15.77										
COMMING	GLING	Node per month Rearrangements NRC - Change in Facility Assignment per circuit Service Rearrangement NRC - Change in Facility Assignment per circuit Project Management (added to CFA per circuit if project managed) NRC - Order Coordination Specific Time - Dedicated Transport Commingling Authorization	1		U1TVX, U1TDX, U1TUB, ULDVX, ULDDX, UNCVX, UNCDX, UNCYX, UNCDX, UNC1X U1TVX, U1TDX, U1TUB, ULDVX, U1DDX, UNCVX, UNCDX, UNCVX, UNCDX, UNCYX	URETD	15.77	3.16	3.16	0.00	0.00						
COMMING	GLING	Node per month Rearrangements NRC - Change in Facility Assignment per circuit Service Rearrangement NRC - Change in Facility Assignment per circuit Project Management (added to CFA per circuit if project managed) NRC - Order Coordination Specific Time - Dedicated Transport Commingling Authorization ngled (UNE part of single bandwidth circuit)	1		U1TVX, U1TDX, U1TUC, U1TUB, ULDVX, U1TUB, ULDVX, UNCDX, UNCX, UNCDX, UNTTUB, U1TUB, U1TUB, ULDVX, ULDDX, UNCDX, UTDA, U1TDA, U1TDA, U1TDA, U1TDA, U1TDA, ULD	URETD URETB OCOSR	0.00	3.16 18.93	3.16 18.93		0.00						
COMMING	GLING	Node per month Rearrangements NRC - Change in Facility Assignment per circuit Service Rearrangement NRC - Change in Facility Assignment per circuit Project Management (added to CFA per circuit if project managed) NRC - Order Coordination Specific Time - Dedicated Transport Commingling Authorization ngled (UNE part of single bandwidth circuit) Commingled VG COCI	1		U1TVX, U1TDX, U1TUC, U1TUB, ULDVX, U1TUB, ULDVX, ULDDX, UNCVX, UNCDX, UNCYX, U1TVX, U1TDX, U1TVX, U1TDX, U1TUB, ULDVX, ULDDX, UNCYX, UNCDX, UNCYX, UNCOX, UNCOX, UNCOX, UNCOX, UNCOX, UNCOX, UNCOX, UNCOX, UNCOX, UNCOX, UNCOX, UNCOX, UNCOX, UNCOX, UNCOX, U1TUB, U1TD3, U1TD1, U1TD3, U1TD1, U1TD3, U1TD1, U1TD3, U1TUB, ULDVX, U1TUB, ULDVX, U1DD1, ULDD3, ULDD1, ULDD3, ULDS1	URETD URETB OCOSR CMGAU	0.00	3.16 18.93 0.00	3.16 18.93 0.00		0.00						
COMMING	GLING	Node per month Rearrangements NRC - Change in Facility Assignment per circuit Service Rearrangement NRC - Change in Facility Assignment per circuit Project Management (added to CFA per circuit if project managed) NRC - Order Coordination Specific Time - Dedicated Transport Commingling Authorization ngled (UNE part of single bandwidth circuit) Commingled VIG COCI Commingled Digital COCI			U1TVX, U1TDX, U1TUC, U1TUD, U1TUB, ULDVX, ULDDX, UNCVX, UNCDX, UNCTX, U1TVX, U1TDX, U1TVX, U1TDX, U1TUD, U1TUB, ULDVX, UNCDX, UNCYX, UNCDX, UNCYX, UNCOX, UNCOX, UNCOX, UNCOX, UNCOX, UNCOX, U1TD1, U1TD3, U1TD1, U1TD3, U1TD1, U1TD3, U1TDX, U1TDX, U1TDX, U1TDX, U1TDX, U1TDX, U1TDX, U1TDX, U1TDX, U1TDX, U1TDX, U1TDX, U1DD3, ULDD1, ULDD3, ULDS1	URETD URETB OCOSR CMGAU 1D1VG 101DD	0.00 0.56 1.19	3.16 18.93 0.00 6.58 6.58	3.16 18.93 0.00 4.72 4.72		0.00						
COMMING	GLING	Node per month Rearrangements NRC - Change in Facility Assignment per circuit Service Rearrangement NRC - Change in Facility Assignment per circuit Project Management (added to CFA per circuit if project managed) NRC - Order Coordination Specific Time - Dedicated Transport Commingling Authorization ngled (UNE part of single bandwidth circuit) Commingled VG COCI Commingled VG COCI Commingled ISDN COCI			U1TVX, U1TDX, U1TUC, U1TUD, U1TUB, ULDVX, ULDDX, UNCVX, UNCDX, UNCX, U1TUD, U1TUB, ULDVX, U1TUD, U1TUB, ULDVX, ULDDX, UNCDX, UNCDX, UNCDX, UNCDX, UNCDX, UNCDX, UNCDX, UNCDX, UNCDX, UNCDX, UNCDX, UNCDX, UNCDX, UNCDX, UNCDX, UNCDX, UNCDX, UNCDX, UTD1, U1TD3, U1TD1, U1TD3, U1TD1, U1TD1, U1TD1, U1TD1, U1TD1, ULDVX, U1DD1, ULDD1, ULDD1, ULDD3, ULDD1, ULDD3, ULDS1	URETD URETB OCOSR CMGAU 1D1VG 1D1DD 1UC1CA	0.00 0.56 1.19 2.41	3.16 18.93 0.00 6.58 6.58 6.58	3.16 18.93 0.00 4.72 4.72 4.72	0.00							
COMMING	GLING	Node per month Rearrangements NRC - Change in Facility Assignment per circuit Service Rearrangement NRC - Change in Facility Assignment per circuit Project Management (added to CFA per circuit if project managed) NRC - Order Coordination Specific Time - Dedicated Transport Commingling Authorization ngled (UNE part of single bandwidth circuit) Commingled VIG COCI Commingled Digital COCI	1		U1TVX, U1TDX, U1TUC, U1TUD, U1TUB, ULDVX, ULDDX, UNCVX, UNCDX, UNCTX, U1TVX, U1TDX, U1TVX, U1TDX, U1TUD, U1TUB, ULDVX, UNCDX, UNCYX, UNCDX, UNCYX, UNCOX, UNCOX, UNCOX, UNCOX, UNCOX, UNCOX, U1TD1, U1TD3, U1TD1, U1TD3, U1TD1, U1TD3, U1TDX, U1TDX, U1TDX, U1TDX, U1TDX, U1TDX, U1TDX, U1TDX, U1TDX, U1TDX, U1TDX, U1TDX, U1DD3, ULDD1, ULDD3, ULDS1	URETD URETB OCOSR CMGAU 1D1VG 101DD	0.00 0.56 1.19	3.16 18.93 0.00 6.58 6.58	3.16 18.93 0.00 4.72 4.72		0.00						
COMMING	GLING	Node per month Rearrangements NRC - Change in Facility Assignment per circuit Service Rearrangement NRC - Change in Facility Assignment per circuit Project Rearrangement NRC - Change in Facility Assignment per circuit Project Management (added to CFA per circuit if project managed) NRC - Order Coordination Specific Time - Dedicated Transport Commingling Authorization ngled (UNE part of single bandwidth circuit) Commingled VG COCI Commingled Digital COCI Commingled 2-wire VG Interoffice Channel	1		U1TVX, U1TDX, U1TUC, U1TUB, ULDVX, U1TUB, ULDVX, UNCVX, UNCDX, UNCYX, U1TUD, U1TUB, U1TUB, U1TUB, U1TUB, U1TUB, U1TUB, U1TUB, UNCYX, UNCDX, UNCYX, UNCDX, UNCYX, UNCOX, UNCOX, UNCOX, UNCOX, UNCOX, UNCOX, UNCOX, UNCOX, UNCOX, UNCOX, UNCOX, UNCOX, U1TUB, U1TD3, U1TD1, U1TD3, U1TD1, U1TD3, U1TUB, ULDVX, U1TUB, ULDVX, U1TUB, ULDVX, U1DD1, ULDD3, ULDS1	URETD URETB OCOSR CMGAU 1D1VG 1D1DD UC1CA U1TV2	0.00 0.56 1.19 2.41 21.13	3.16 18.93 0.00 6.58 6.58 6.58 40.54	3.16 18.93 0.00 4.72 4.72 4.72 27.41	0.00	6.90						
COMMING	GLING	Node per month Rearrangements NRC - Change in Facility Assignment per circuit Service Rearrangement NRC - Change in Facility Assignment per circuit Project Rearrangement NRC - Change in Facility Assignment per circuit Project Management (added to CFA per circuit if project managed) NRC - Order Coordination Specific Time - Dedicated Transport Commingling Authorization ngled (UNE part of single bandwidth circuit) Commingled VG COCI Commingled 10jital COCI Commingled 15DN COCI Commingled 2-wire VG Interoffice Channel Commingled 4-wire VG Interoffice Channel	1		U1TVX, U1TDX, U1TUC, U1TUD, U1TUB, ULDVX, ULDDX, UNCVX, UNCDX, UNCYX, U1TUD, U1TVX, U1TDX, U1TUD, U1TUB, ULDDX, UNCYX, UNCDX, UNCYX, UNCDX, UNCYX, UNCOX, UNCYX, UNCOX, UNCOX, UNCOX, UNCOX, UNCOX, UNCOX, UNCOX, UNCOX, UNCOX, UNCOX, UNCOX, U1TD1, U1TD3, U1TTS1, U1TD3, U1TTYX, U1TUB, ULDVX, U1TUB, ULDVX, ULDD1, ULDD3, ULDS1 XDV2X XDV2X XDV6X XDV2X XDV6X XDV2X XDV6X XDV2X XDV6X	URETD URETB OCOSR CMGAU 1D1VG 101DD UC1CA U1TV2 U1TV4	0.00 0.56 1.19 2.41 21.13 18.73	0.00 6.58 6.58 40.54	3.16 18.93 0.00 4.72 4.72 4.72 27.41 27.41	0.00 16.74 16.74	6.90 6.90						
COMMING	ervice GLING	Node per month Rearrangements NRC - Change in Facility Assignment per circuit Service Rearrangement NRC - Change in Facility Assignment per circuit Project Rearrangement NRC - Change in Facility Assignment per circuit Project Management (added to CFA per circuit if project managed) NRC - Order Coordination Specific Time - Dedicated Transport Commingling Authorization Regled (UNE part of single bandwidth circuit) Commingled VG COCI Commingled VG COCI Commingled Spittal COCI Commingled 1SDN COCI Commingled 2-wire VG Interoffice Channel Commingled 4-wire VG Interoffice Channel Commingled 56kbps Interoffice Channel Commingled 56kbps Interoffice Channel	1		U1TVX, U1TDX, U1TUC, U1TUD, U1TUB, ULDVX, UNCDX, UNCYX, UNCDX, UNCYX, U1TUD, U1TUB, ULDVX, U1TUD, U1TUB, ULDVX, ULDDX, UNCDX, UNCDX, UNCDX, UNCDX, UNCDX, UNCDX, UNCDX, UNC1X, UNC3X, UNC3X, UNC3X, UNC3X, UNC3X, U1TD1, U1TD3, U1TS1, UE3, UDLSX, U1TVX, U1TDX, U1TD3, U1TD1, U1TD3, ULDVX, ULDD1, ULDD1, ULDD3, ULDS1 XDV2X XDV2X XDV6X XDV2X XDV6X	URETD URETB OCOSR CMGAU 1D1VG 1D1DD UC1CA U1TV2 U1TV4 U1TV4 U1TD5	0.00 0.56 1.19 2.41 21.13 18.73 15.12	3.16 18.93 0.00 6.58 6.58 40.54 40.54	3.16 18.93 0.00 4.72 4.72 4.72 27.41 27.41 27.41	0.00 16.74 16.74	6.90 6.90 6.90						
COMMING	ervice GLING	Node per month Rearrangements NRC - Change in Facility Assignment per circuit Service Rearrangement NRC - Change in Facility Assignment per circuit Project Rearrangement NRC - Change in Facility Assignment per circuit Project Management (added to CFA per circuit if project managed) NRC - Order Coordination Specific Time - Dedicated Transport Commingling Authorization ngled (UNE part of single bandwidth circuit) Commingled VG COCI Commingled 10jital COCI Commingled 15DN COCI Commingled 2-wire VG Interoffice Channel Commingled 4-wire VG Interoffice Channel	1		U1TVX, U1TDX, U1TUC, U1TUD, U1TUB, ULDVX, ULDDX, UNCVX, UNCDX, UNCYX, U1TUD, U1TVX, U1TDX, U1TVX, U1TDX, U1TUD, U1TUB, U1TUB, U1TUB, UNCYX, UNCDX, UNCYX, UNCOX, UNCOX, UNCOX, UNCOX, UNCOX, UNCOX, UNCOX, UNCOX, UNCOX, UNCOX, UNCOX, UNCOX, UNCOX, UNCOX, U1TUD, U1TD3, U1TD1, U1TD3, U1TD1, U1TD3, U1TD1, U1DD3, U1DD1, ULDD1, ULDD3, ULDD1, ULDD3, ULDD1, ULDD3, ULDD1, UNCX, U1TVX, U1TVX, U1TVX, U1TVX, U1TVX, U1TVX, U1TVX, U1TVX, U1TVX, U1TVX, U1TVX, U1TVX, UNCD1, ULDD1, ULDD3, ULDD1, ULDD3, ULDD1, UNCX, UN	URETD URETB OCOSR CMGAU 1D1VG 101DD UC1CA U1TV2 U1TV4	0.00 0.56 1.19 2.41 21.13 18.73	0.00 6.58 6.58 40.54	3.16 18.93 0.00 4.72 4.72 4.72 27.41 27.41	0.00 16.74 16.74	6.90 6.90						
COMMING	ervice GLING	Node per month Rearrangements NRC - Change in Facility Assignment per circuit Service Rearrangement NRC - Change in Facility Assignment per circuit Project Rearrangement NRC - Change in Facility Assignment per circuit Project Management (added to CFA per circuit if project managed) NRC - Order Coordination Specific Time - Dedicated Transport Commingling Authorization ngled (UNE part of single bandwidth circuit) Commingled VG COCI Commingled ISDN COCI Commingled ISDN COCI Commingled 4-wire VG Interoffice Channel Commingled 56kbps Interoffice Channel Commingled 64kbps Interoffice Channel Commingled 64kbps Interoffice Channel			U1TVX, U1TDX, U1TUC, U1TUD, U1TUB, ULDVX, ULDDX, UNCVX, UNCDX, UNCYX, U1TUC, U1TUD, U1TUB, ULDVX, U1TUC, U1TUD, U1TUB, ULDVX, ULDDX, UNCYX, UNCDX, UNCYX, UNCDX, UNCYX, UNCDX, UNCYX, UNCDX, UNCYX, UNCDX, U1TD3, U1TD3, U1TD3, U1TD3, U1TD3, U1TD3, U1TD3, U1TD4, U1TUB, U1DVX, U1CD1, U1CD3, U1	URETD URETB OCOSR CMGAU 1D1VG 1D1DD UC1CA U1TV2 U1TV4 U1TD5 U1TD6	0.00 0.66 1.19 2.41 21.13 18.73 15.12 15.12	3.16 18.93 0.00 6.58 6.58 40.54 40.54	3.16 18.93 0.00 4.72 4.72 4.72 27.41 27.41 27.41	0.00 16.74 16.74	6.90 6.90 6.90						
COMMING	ervice GLING	Node per month Rearrangements NRC - Change in Facility Assignment per circuit Service Rearrangement NRC - Change in Facility Assignment per circuit Project Rearrangement NRC - Change in Facility Assignment per circuit Project Management (added to CFA per circuit if project managed) NRC - Order Coordination Specific Time - Dedicated Transport Commingling Authorization Regled (UNE part of single bandwidth circuit) Commingled VG COCI Commingled VG COCI Commingled Spital COCI Commingled 1SDN COCI Commingled 1SDN COCI Commingled 4-wire VG Interoffice Channel Commingled 4-wire VG Interoffice Channel Commingled 64kbps Interoffice Channel Commingled 64kbps Interoffice Channel Commingled VG/DS0 Interoffice Channel			U1TVX, U1TDX, U1TUC, U1TUD, U1TUB, ULDVX, UNCDX, UNC1X, UNCDX, UNC1X, U1TUD, U1TUB, ULDVX, U1TUD, U1TUB, ULDVX, U1TUD, U1TUB, ULDVX, UNCDX, UNCDX, UNCDX, UNC1X, UNC3X, UNC3X, UNC3X, UNC3X, UNC3X, UNC3X, UNC3X, U1TD1, U1TD3, U1TS1, UE3, UDLSX, U1TVX, U1TDX, U1TD3, U1D3, ULDD1, ULDD1, ULDD3, ULDD1, ULDD3, ULDD3, ULDD1, UDD3, ULDD1, UDD3, ULDD1, UDD3, ULDD1, UDD3, ULDD1, UDD3, ULDD1, UDD3, ULDD1, UDD3,	URETD URETB OCOSR CMGAU 1D1VG 1D1DD UC1CA U1TV2 U1TV4 U1TV4 U1TD6 1L5XX	0.00 0.56 1.19 2.41 21.13 18.73 15.12 0.008838	3.16 18.93 0.00 6.58 6.58 40.54 40.54 40.54	3.16 18.93 0.00 4.72 4.72 27.41 27.41 27.41 27.41	0.00 16.74 16.74 16.74	6.90 6.90 6.90 6.90						
COMMING	ervice GLING	Node per month Rearrangements NRC - Change in Facility Assignment per circuit Service Rearrangement NRC - Change in Facility Assignment per circuit Project Rearrangement NRC - Change in Facility Assignment per circuit Project Management (added to CFA per circuit if project managed) NRC - Order Coordination Specific Time - Dedicated Transport Commingling Authorization Regled (UNE part of single bandwidth circuit) Commingled VG COCI Commingled US COCI Commingled 2-wire VG Interoffice Channel Commingled 4-wire VG Interoffice Channel Commingled 4-wire VG Interoffice Channel Commingled 64kbps Interoffice Channel Commingled VG/DS0 Interoffice Channel Commingled VG/DS0 Interoffice Channel Commingled VG/DS0 Interoffice Channel Commingled VG/DS0 Interoffice Channel Commingled VG/DS0 Interoffice Channel Mileage Commingled 2-wire Local Loop Zone 1		1	U1TVX, U1TDX, U1TUC, U1TUD, U1TUB, ULDVX, U1DDX, UNCVX, UNCDX, UNCYX, U1TUD, U1TUB, U1TVX, U1TDX, U1TUC, U1TUD, U1TUB, ULDVX, ULDDX, UNCYX, UNCDX, UNCYX, UNCDX, UNCYX, UNCOX, UNCOX, UNCOX, UNCOX, UNCOX, UNCOX, UNCOX, UNCOX, UNCOX, UNCOX, UNCOX, U1TUD, U1TD3, U1TD1, U1TD3, U1TD1, U1TD3, U1TUB, ULDVX, U1TUB, ULDVX, U1TUB, ULDVX, U1TUB, ULDVX, U1DD1, ULDD3, ULDS1 XDV2X XDV2X XDV6X XDV2X XDV6X XDV2X XDV6X XDD4X	URETD URETB OCOSR CMGAU 1D1VG 1D1DD UC1CA U1TV2 U1TV4 U1TD5 U1TD6 1L5XX UEAL2	0.00 0.66 1.19 2.41 21.13 18.73 15.12 15.12 0.008838 14.38	3.16 18.93 0.00 6.58 6.58 6.58 40.54 40.54 40.54 88.00	3.16 18.93 0.00 4.72 4.72 4.72 27.41 27.41 27.41 27.41	0.00 16.74 16.74 16.74 16.74	6.90 6.90 6.90 6.90						
COMMING	ommin	Node per month Rearrangements NRC - Change in Facility Assignment per circuit Service Rearrangement NRC - Change in Facility Assignment per circuit Project Rearrangement NRC - Change in Facility Assignment per circuit Project Management (added to CFA per circuit if project managed) NRC - Order Coordination Specific Time - Dedicated Transport Commingling Authorization Regled (UNE part of single bandwidth circuit) Commingled VG COCI Commingled VG COCI Commingled Spital COCI Commingled 1SDN COCI Commingled 1SDN COCI Commingled 4-wire VG Interoffice Channel Commingled 4-wire VG Interoffice Channel Commingled 64kbps Interoffice Channel Commingled 64kbps Interoffice Channel Commingled VG/DS0 Interoffice Channel		1 2 2 3	U1TVX, U1TDX, U1TUC, U1TUD, U1TUB, ULDVX, UNCDX, UNC1X, UNCDX, UNC1X, U1TUD, U1TUB, ULDVX, U1TUD, U1TUB, ULDVX, U1TUD, U1TUB, ULDVX, UNCDX, UNCDX, UNCDX, UNC1X, UNC3X, UNC3X, UNC3X, UNC3X, UNC3X, UNC3X, UNC3X, U1TD1, U1TD3, U1TS1, UE3, UDLSX, U1TVX, U1TDX, U1TD3, U1D3, ULDD1, ULDD1, ULDD3, ULDD1, ULDD3, ULDD3, ULDD1, UDD3, ULDD1, UDD3, ULDD1, UDD3, ULDD1, UDD3, ULDD1, UDD3, ULDD1, UDD3, ULDD1, UDD3,	URETD URETB OCOSR CMGAU 1D1VG 1D1DD UC1CA U1TV2 U1TV4 U1TV4 U1TD6 1L5XX	0.00 0.56 1.19 2.41 21.13 18.73 15.12 0.008838	3.16 18.93 0.00 6.58 6.58 40.54 40.54 40.54	3.16 18.93 0.00 4.72 4.72 27.41 27.41 27.41 27.41	0.00 16.74 16.74 16.74	6.90 6.90 6.90 6.90						

UNBUNDLE	D NETWORK ELEMENTS - Alabama												Att: 2 Exh: A			
											Svc Order	Svc Order	Incremental	Incremental	Incremental	Incremental
											Submitted	Submitted	Charge -	Charge -	Charge -	Charge -
											Elec	Manually	Manual Svc	Manual Svc	Manual Svc	
CATEGORY	RATE ELEMENTS	Interim	Zone	BCS	USOC			RATES(\$)			per LSR		Order vs.	Order vs.	Order vs.	Order vs.
											per Lor	per Lor	Electronic-	Electronic-	Electronic-	Electronic-
														Add'l		l l
													1st	Add I	Disc 1st	Disc Add'l
		+			-	i I	Nonrec	urring	Nonrecurring	Disconnect		I	088	Rates(\$)	I	ь
-		+			-	Rec	First	Add'l	First	Add'I	SOMEC	SOMAN	SOMAN	SOMAN	SOMAN	SOMAN
	Commingled 4-wire Local Loop Zone 1	+	1	XDV6X	UEAL4	25.34	131.97	94.51	59.14	14.50	SOME	JOINAIN	JONAN	JOINAIN	JOINAIN	JOINAIN
	Commingled 4-wire Local Loop Zone 2	+	2	XDV6X	UEAL4	38.58	131.97	94.51	59.14	14.50	 	 				
	Commingled 4-wire Local Loop Zone 2 Commingled 4-wire Local Loop Zone 3		3	XDV6X	UEAL4	60.02	131.97	94.51	59.14	14.50	-					
		+	1	XDD4X	UDL56	26.09			59.14	14.50	 	 				-
	Commingled 56kbps Local Loop Zone 1 Commingled 56kbps Local Loop Zone 2	+	2	XDD4X	UDL56	35.95	126.27 126.27	88.80 88.80	59.14	14.50	 	 				-
				XDD4X XDD4X	UDL56	37.88					-					
	Commingled 56kbps Local Loop Zone 3	-	3				126.27	88.80	59.14	14.50						
	Commingled 64kbps Local Loop Zone 1	_	1	XDD4X	UDL64	26.09	126.27	88.80	59.14	14.50						ļ
	Commingled 64kbps Local Loop Zone 2	_	2	XDD4X	UDL64	35.95	126.27	88.80	59.14	14.50	ļ	ļ				
	Commingled 64kbps Local Loop Zone 3	+	3	XDD4X	UDL64	37.88	126.27	88.80	59.14	14.50	<u> </u>	<u> </u>	ļ		ļ	
	Commingled ISDN Local Loop Zone 1	1	1	XDD4X	U1L2X	21.88	117.24	79.77	52.88	10.54					ļ	
	Commingled ISDN Local Loop Zone 2		2	XDD4X	U1L2X	32.85	117.24	79.77	52.88	10.54						<u> </u>
	Commingled ISDN Local Loop Zone 3		3	XDD4X	U1L2X	48.55	117.24	79.77	52.88	10.54						
	Commingled DS1 COCI			XDH1X	UC1D1	13.47	6.58	4.72								
	Commingled DS1 Interoffice Channel			XDH1X	U1TF1	60.16	89.27	81.81	16.35	14.44						
	Commingled DS1 Interoffice Channel Mileage			XDH1X	1L5XX	0.18										
	Commingled DS1/DS0 Channel System			XDH1X	MQ1	107.19	91.04	62.57	10.54	9.79						
	Commingled DS1 Local Loop Zone 1		1	XDH1X	USLXX	82.55	252.47	157.54	44.70	11.71						
	Commingled DS1 Local Loop Zone 2		2	XDH1X	USLXX	154.18	252.47	157.54	44.70	11.71						
	Commingled DS1 Local Loop Zone 3		3	XDH1X	USLXX	314.52	252.47	157.54	44.70	11.71						
	Commingled DS3 Local Loop			HFQC6	UE3PX	308.08	451.52	263.94	119.49	83.58						
	Commingled DS3/STS-1 Local Loop Mileage			HFQC6, HFRST	1L5ND	8.38										
	Commingled STS-1 Local Loop			HFRST	UDLS1	319.83	451.52	263.94	119.49	83.58						
	Commingled DS3/DS1 Channel System			HFQC6	MQ3	176.20	178.14	93.97	33.26	31.83						
	Commingled DS3 Interoffice Channel			HFQC6	U1TF3	703.52	278.75	162.76	60.20	58.46						
	Commingled DS3 Interoffice Channel Mileage			HFQC6	1L5XX	4.09	Î									1
	Commingled STS-1Interoffice Channel			HFRST	U1TFS	701.37	278.75	162.76	60.20	58.46						İ
	Commingled STS-1Interoffice Channel Mileage			HFRST	1L5XX	4.09										1
	Commingled Dark Fiber - Interoffice Transport, Per Four Fiber															
	Strands, Per Route Mile Or Fraction Thereof			HEQDL	1L5DF	22.34										
	Commingled Dark Fiber - Interoffice Transport, Per Four Fiber			112452	12001	EE.O.										
	Strands, Per Route Mile Or Fraction Thereof			HEQDL	UDF14		639.09	137.87	317.06	197.66						
	UNE to Commingled Conversion Tracking			XDH1X, HFQC6	CMGUN	0.00	0.00	0.00	0.00	0.00						
	SPA to Commingled Conversion Tracking			XDH1X, HFQC6	CMGSP	0.00	0.00	0.00	0.00	0.00						
LNP Query Ser				ADITIA, TII QOO	CIVICOI	0.00	0.00	0.00	0.00	0.00						
Livi Query our	LNP Charge Per query					0.000757										
	LNP Service Establishment Manual					0.000707	12.52		11.51							
	LNP Service Provisioning with Point Code Establishment	+					593.49	303.20	268.93	197.74						
911 PBX LOCA		+			1		393.49	303.20	200.93	197.74	1	1		1		-
	X LOCATE DATABASE CAPABILITY				1	l l				l	l .	l .	l	l	l	<u>. </u>
91176	Service Establishment per CLEC per End User Account	1		9PBDC	9PBEU	1	1.813.00			ı	ı	ı		1	1	т
		+									 	 		-		
	Changes to TN Range or Customer Profile Per Telephone Number (Monthly)	+	-	9PBDC 9PBDC	9PBTN 9PBMM	0.07	181.44		-	-	-	-	-	-	-	
		+	 			0.07	F22.00			 		 			 	├
	Change Company (Service Provider) ID	+		9PBDC	9PBPC	101.00	532.60		 				!	-	 	
	PBX Locate Service Support per CLEC (Monthlt)	1	-	9PBDC	9PBMR	181.33	15.00		1	-	1	1	1	1	1	
	Service Order Charge	1		9PBDC	9PBSC	1	15.66		1	l	L	<u> </u>	l	1	l	J
	X LOCATE TRANSPORT COMPONENT															
See At	3			ı	1	, ,				1					ı	т
					ļ							ļ				ļ
Note: F	tates displaying an "I" in Interim column are interim as a result o	of a Comi	nissior	order.					1		1				1	<u> </u>

UNBU	NDLE	D NETWORK ELEMENTS - Florida												Att: 2 Exh: A			
CATEG		RATE ELEMENTS	Interim	Zone	BCS	USOC			RATES(\$)			Svc Order Submitted Elec per LSR	Svc Order Submitted Manually per LSR	Incremental Charge - Manual Svc Order vs. Electronic- 1st	Incremental Charge - Manual Svc Order vs. Electronic- Add'I	Incremental Charge - Manual Svc Order vs. Electronic- Disc 1st	Incrementa Charge - Manual Svo Order vs. Electronic- Disc Add'l
							_	Nonrec	urring	Nonrecurring	Disconnect			oss	Rates(\$)		
							Rec	First	Add'l	First	Add'I	SOMEC	SOMAN	SOMAN	SOMAN	SOMAN	SOMAN
	The "Zo	one" shown in the sections for stand-alone loops or loops as pa	rt of a co	ombina	tion refers to Geogra	phically Deav	eraged UNE Zo	nes. To view G	eographically I	Deaveraged UN	E Zone Design	ations by Ce	entral Office,	refer to intern	et Website:		
		ww.interconnection.bellsouth.com/become_a_clec/html/interco	nnection	n.htm													
OPERA	TIONS S	SUPPORT SYSTEMS (OSS) - "REGIONAL RATES"															
	NOTE:	(1) CLEC should contact its contract negotiator if it prefers the	"ototo on	ooifio"	OSS oborgoo os ordo	arad by the C	tata Cammissia	no The OSS o	haraac aurrant	ly contained in	hic rate exhibit	are the Bell	South "roaic	nal" carvias e	rdoring oborg	oc CLEC ma	v alast aithar
	the stat	e specific Commission ordered rates for the service ordering ch	siale sp narges, d	r CLEC	C may elect the region	al service or	dering charge. h	nowever. CLEC	can not obtain	a mixture of th	e two regardles	ss if CLEC h	as a interco	nnection cont	ract establishe	es. CLEC IIIa	he 9 states.
	NOTE:	(2) Any element that can be ordered electronically will be billed	accordir	ng to th	e SOMEC rate listed i	in this catego	ry. Please refer	to BellSouth's	Local Ordering	Handbook (LC	H) to determine	e if a produc	t can be ord	ered electroni	cally. For thos	se elements th	nat cannot be
		l electronically at present per the LOH, the listed SOMEC rate in	this cate	gory re	eflects the charge tha	t would be b	illed to a CLEC of	once electronic	ordering capab	ilities come on	line for that ele	ment. Othe	rwise, the m	anual ordering	g charge, SON	IAN, will be ap	oplied to a
	CLECs	bill when it submits an LSR to BellSouth.			ı	1										ı	1
		OSS - Electronic Service Order Charge, Per Local Service Request (LSR) - UNE Only				SOMEC		3.50	0.00	3.50	0.00						
		OSS - Manual Service Order Charge, Per Local Service Request	1	 		JOINEU		3.50	0.00	3.50	0.00						1
		(LSR) - UNE Only				SOMAN		11.90	0.00	1.83	0.00	1					
		DATE ADVANCEMENT CHARGE															
	NOTE:	The Expedite charge will be maintained commensurate with Be	ellSouth'	s FCC		as applicable	9.						_				
					UAL, UEANL, UCL, UEF, UDF, UEQ, UDL, UENTW, UDN, UEA, UHL, ULC, USL, UT172, U1748, U17D1, UDLA, ULDA, ULDA, ULDA, ULDA, ULDA, ULDA, ULDA, ULDA, UNCAY, UNLDAY, UNTAY, UNTAY, UTTUC, U1TUD, U1TUC, U1TUD, U1TUC, U1TU												
		UNE Expedite Charge per Circuit or Line Assignable USOC, per Day			U1TUA,NTCVG, NTCUD, NTCD1	SDASP		200.00									
ORDER	MODIF	ICATION CHARGE	<u> </u>														
		Order Modification Charge (OMC)						26.21	0.00	0.00	0.00						
IIMPII	DI E5 -	Order Modification Additional Dispatch Charge (OMCAD)	1	-				150.00	0.00	0.00	0.00						
		EXCHANGE ACCESS LOOP ANALOG VOICE GRADE LOOP	1	1	1	ı	1				1	L	l				1
	VVIINE	2-Wire Analog Voice Grade Loop - Service Level 1- Zone 1	1	1	UEANL	UEAL2	10.69	49.57	22.83	25.62	6.57						
		2-Wire Analog Voice Grade Loop - Service Level 1- Zone 2		2	UEANL	UEAL2	15.20	49.57	22.83	25.62	6.57						
		2-Wire Analog Voice Grade Loop - Service Level 1- Zone 3		3	UEANL	UEAL2	26.97	49.57	22.83	25.62	6.57						
		2-Wire Analog Voice Grade Loop - Service Level 1- Zone 1		1	UEANL	UEASL	10.69	49.57	22.83	25.62	6.57						
		2-Wire Analog Voice Grade Loop - Service Level 1- Zone 2	1	2	UEANL	UEASL	15.20	49.57	22.83	25.62	6.57						
		2-Wire Analog Voice Grade Loop - Service Level 1- Zone 3	1	3	UEANL	UEASL	26.97	49.57	22.83	25.62	6.57						1
		Tag Loop at End User Premise Loop Testing - Basic 1st Half Hour	+	-	UEANL UEANL	URETL URET1	-	8.93 77.09	0.88			-					
		Loop Testing - Basic 1st Hair Hour Loop Testing - Basic Additional Half Hour	1		UEANL	URETA		33.12	33.12								
		Manual Order Coordination for UVL-SL1s (per loop)	1		UEANL	UEAMC		9.00	9.00								1
		Order Coordination for Specified Conversion Time for UVL-SL1	1	1	· · · · ·			2.00	2.00								

Version: 4Q06 Std ICA 01/05/07

UNBUNDLI	ED NETWORK ELEMENTS - Florida												Att: 2 Exh: A			
CATEGORY	RATE ELEMENTS	Interim	Zone	BCS	USOC			RATES(\$)			Svc Order Submitted Elec per LSR	Svc Order Submitted Manually per LSR	Incremental Charge - Manual Svc Order vs. Electronic- 1st	Incremental Charge - Manual Svc Order vs. Electronic- Add'l	Incremental Charge - Manual Svc Order vs. Electronic- Disc 1st	Incrementa Charge - Manual Svo Order vs. Electronic- Disc Add'l
						Rec	Nonrec		Nonrecurring					Rates(\$)		
							First	Add'l	First	Add'l	SOMEC	SOMAN	SOMAN	SOMAN	SOMAN	SOMAN
	Unbundled Non-Design Voice Loop, billing for BST providing make up (Engineering Information - E.I.)			UEANL	UEANM		13.49									
	Unbundled Loop Service Rearrangement, change in loop facility, per circuit			UEANL	UREWO		15.78	8.94	25.62	6.57						
	Bulk Migration, per 2 Wire Voice Loop-SL1			UEANL	UREPN		49.57	22.83	25.62	6.57						
	Bulk Migration Order Coordination, per 2 Wire Voice Loop-SL1			UEANL	UREPM		9.00	9.00								
2-WIR	E Unbundled COPPER LOOP				•											
	2-Wire Unbundled Copper Loop - Non-Designed Zone 1		1	UEQ	UEQ2X	7.69	44.98	20.90	24.88	6.45						
	2 Wire Unbundled Copper Loop - Non-Designed - Zone 2		2	UEQ	UEQ2X	10.92	44.98	20.90	24.88	6.45						
	2 Wire Unbundled Copper Loop - Non-Designed - Zone 3		3	UEQ	UEQ2X	19.38	44.98	20.90	24.88	6.45						
	Tag Loop at End User Premise			UEQ	URETL		8.93	0.88								
	Loop Testing - Basic 1st Half Hour			UEQ	URET1		48.65	0.00								
	Loop Testing - Basic Additional Half Hour			UEQ	URETA		23.95	23.95								
	Manual Order Coordination 2 Wire Unbundled Copper Loop - Non-															
	Designed (per loop)	<u> </u>	<u></u>	UEQ	USBMC	<u> </u>	9.00	9.00								<u></u>
	Unbundled Copper Loop - Non-Design, billing for BST providing															
	make-up (Engineering Information - E.I.)			UEQ	UEQMU		13.49									
	Unbundled Loop Service Rearrangement, change in loop facility,															
	per circuit			UEQ	UREWO		14.27	7.43	24.88	6.45						
	Bulk Migration, per 2 Wire UCL-ND			UEQ	UREPN		44.98	20.90	24.88	6.45						
	Bulk Migration Order Coordination, per 2 Wire UCL-ND			UEQ	UREPM		9.00	9.00								
	EXCHANGE ACCESS LOOP															
2-WIR	E ANALOG VOICE GRADE LOOP															
	2-Wire Analog Voice Grade Loop - Service Level 2 w/Loop or Ground Start Signaling - Zone 1		1	UEA	UEAL2	12.24	135.75	82.47	63.53	12.01						
	2-Wire Analog Voice Grade Loop - Service Level 2 w/Loop or Ground Start Signaling - Zone 2		2	UEA	UEAL2	17.40	135.75	82.47	63.53	12.01						
	2-Wire Analog Voice Grade Loop - Service Level 2 w/Loop or															
	Ground Start Signaling - Zone 3 2-Wire Analog Voice Grade Loop - Service Level 2 w/Reverse		3	UEA	UEAL2	30.87	135.75	82.47	63.53	12.01						
	Battery Signaling - Zone 1		1	UEA	UEAR2	12.24	135.75	82.47	63.53	12.01						
	2-Wire Analog Voice Grade Loop - Service Level 2 w/Reverse Battery Signaling - Zone 2		2	UEA	UEAR2	17.40	135.75	82.47	63.53	12.01						
	2-Wire Analog Voice Grade Loop - Service Level 2 w/Reverse Battery Signaling - Zone 3		3	UEA	UEAR2	30.87	135.75	82.47	63.53	12.01						
	Switch-As-Is Conversion rate per UNE Loop, Single LSR, (per															
	DS0) Switch-As-Is Conversion rate per UNE Loop, Spreadsheet, (per			UEA	URESL		8.98	8.98								
	DS0)			UEA	URESP		8.98	8.98								
	Unbundled Loop Service Rearrangement, change in loop facility,															
	per circuit			UEA	UREWO		87.71	36.35								
	Loop Tagging - Service Level 2 (SL2)			UEA	URETL		11.21	1.10								
	Bulk Migration, per 2 Wire Voice Loop-SL2			UEA	UREPN		135.75	82.47								
	Bulk Migration Order Coordination, per 2 Wire Voice Loop-SL2			UEA	UREPM		0.00	0.00								
4-WIR	E ANALOG VOICE GRADE LOOP				1									1		
	4-Wire Analog Voice Grade Loop - Zone 1		1	UEA	UEAL4	18.89	167.86	115.15	67.08	15.56						
ļ	4-Wire Analog Voice Grade Loop - Zone 2		2	UEA	UEAL4	26.84	167.86	115.15	67.08	15.56						
	4-Wire Analog Voice Grade Loop - Zone 3		3	UEA	UEAL4	47.62	167.86	115.15	67.08	15.56						
	Switch-As-Is Conversion rate per UNE Loop, Single LSR, (per DS0)			UEA	URESL		8.98	8.98								
	Switch-As-Is Conversion rate per UNE Loop, Spreadsheet, (per DS0)			UEA	URESP		8.98	8.98								
	Unbundled Loop Service Rearrangement, change in loop facility,			UEA	UREWO		87.71	36.35								
2-WID	per circuit E ISDN DIGITAL GRADE LOOP	·	l	ULA	IONEWO	1	01.11	30.35		1			1			
Z-VVIR	2-Wire ISDN Digital Grade Loop - Zone 1		1	UDN	U1L2X	19.28	147.69	94.41	62.23	10.71						
- 1	2-Wire ISDN Digital Grade Loop - Zone 1 2-Wire ISDN Digital Grade Loop - Zone 2	l -	2	UDN	U1L2X	27.40	147.69	94.41	62.23	10.71						
1	2-Wire ISDN Digital Grade Loop - Zone 2 2-Wire ISDN Digital Grade Loop - Zone 3	 	3	UDN	U1L2X	48.62	147.69	94.41	62.23	10.71						
	Unbundled Loop Service Rearrangement, change in loop facility,		3			40.02			02.23	10.71						
2-WIR	per circuit E ASYMMETRICAL DIGITAL SUBSCRIBER LINE (ADSL) COMPA	I TIBLE L	.OOP	UDN	UREWO	1	91.61	44.15								l .
	2 Wire Unbundled ADSL Loop including manual service inquiry &						I									
	facility reservation - Zone 1		1	UAL	UAL2X	8.30	149.53	103.85	75.05	15.63						

RATE ELEMENTS INNER BOOK 100 100 100 100 100 100 100 100 100 10	UNBUNDLE	D NETWORK ELEMENTS - Florida												Att: 2 Exh: A			
No. Unique Company	CATEGORY	RATE ELEMENTS	Interim	Zone	BCS	USOC						Submitted Elec	Submitted Manually	Charge - Manual Svc Order vs. Electronic- 1st	Charge - Manual Svc Order vs. Electronic- Add'l	Charge - Manual Svc Order vs. Electronic-	Incrementa Charge - Manual Svo Order vs. Electronic- Disc Add'l
West Business Action West Service West Servic							Rec								Rates(\$)		
Descript measuration, 2002 2 10.1 10.12 10.15 10.1								First	Add'l	First	Add'l	SOMEC	SOMAN	SOMAN	SOMAN	SOMAN	SOMAN
Inside transmission 2		facility reservation - Zone 2		2	UAL	UAL2X	11.80	149.53	103.85	75.05	15.63						
South generation 2-20° 1		facility reservation - Zone 3		3	UAL	UAL2X	20.94	149.53	103.85	75.05	15.63						
2 Vive Unknowled College Control Process Services (1997) 2 UAL				1	UAL	UAL2W	8.30	124.83	71.12	60.64	9.12						
2 Vivio Unkanderfold DSL, Looy without manual service requiry 6 1 DAL DA				2	UAL	UAL2W	11.80	124.83	71.12	60.64	9.12						
Uncarded Loop Service Resemprement, drawn in Notice National Service (Loop Service Resemprement, Charge in Notice (Loop Service Resemplance) National Service (Loop Service Resemble) National Service (Loop Service Resemble) National Service (Loop Service Resemble) National Service (Loop Service Resemble) National Service (Loop Service Resemble) National Service (Loop Service Resemble) National Service (Loop Service		2 Wire Unbundled ADSL Loop without manual service inquiry &		3	UAL	UAL2W											
2 West Franches		Unbundled Loop Service Rearrangement, change in loop facility,															
2 Vive Unrounded HOLL Loop including manual service registy & 1 UHL	2-WIDE		TIRLEI	OOP	UAL	UKEWU		00.19	40.39					l		l	
Series reservation, Zone 1 1 UHL	Z-WIKE		I IBLE L	JOF	l	1				1			1	I	1	I	
Finally reservation - Zone 2		facility reservation - Zone 1		1	UHL	UHL2X	7.22	159.09	113.41	75.05	15.63						
Section Sect		facility reservation - Zone 2		2	UHL	UHL2X	10.26	159.09	113.41	75.05	15.63						
Section Recording Recording Control of Indianal service inquiry and facility recorded HSSL Loop without manual service inquiry and facility recording HSSL Loop without manual service inquiry and facility recorded HSSL Loop without manual service inquiry and recording HSSL Record				3	UHL	UHL2X	18.21	159.09	113.41	75.05	15.63						
Tacity reservation - Zone 2 2 UHL				1	UHL	UHL2W	7.22	134.40	80.69	60.64	9.12						
Inably reservation - Zone 3				2	UHL	UHL2W	10.26	134.40	80.69	60.64	9.12						
Districted Loop Service Rearrangement, change in loop facility, UHL, UREWO 86.12 40.39				2		1111 211	10 21	124.40	90.60	60.64	0.12						
### With United High ST ALL Sup including manual service inquiry and facility reservation - Zone 1		Unbundled Loop Service Rearrangement, change in loop facility,		3			10.21			00.04	9.12						
A Wire Urbunded HOSL Loop including manual service inquiry and facility reservation - 2 core 1	4 14/195		TIDI E I A	200	UHL	UREWO		86.12	40.39								<u> </u>
Facility reservation - Zone 1	4-WIRE		I IBLE LO	JOP		1				1				1	1	1	
Facility reservation - Zone 2		facility reservation - Zone 1		1	UHL	UHL4X	10.86	193.31	138.98	77.15	12.61						
Facility reservation - Zone 3		facility reservation - Zone 2		2	UHL	UHL4X	15.44	193.31	138.98	77.15	12.61						
Sacilty reservation - Zone 1			i	3	UHL	UHL4X	27.39	193.31	138.98	77.15	12.61						
A-Wire Urbunded HDSL Loop without manual service inquiry and facility reservation. Zone 2 UHL UHLAW 15.44 188.62 115.47 62.74 11.22				1	HHI	LIHLAW	10.86	168 62	115 47	62.74	11 22						
4-Wire DST Digital Loop - Zone 1		4-Wire Unbundled HDSL Loop without manual service inquiry and															
Unbundled Loop Service Rearrangement, change in loop facility, per circuit		4-Wire Unbundled HDSL Loop without manual service inquiry and															
Der circuit				3	UHL	UHL4W	27.39	168.62	115.47	62.74	11.22						
4-Wire DS1 Digital Loop - Zone 1		per circuit			UHL	UREWO		86.12	40.39								
4-Wire DS1 Digital Loop - Zone 2	4-WIRE				I									1		1	
4-Wire DS1 Digital Loop - Zone 3 3 USL																	
Switch-As-Is Conversion rate per UNE Loop, Single LSR, (per DS1)	\vdash																
Switch-As-Is Conversion rate per UNE Loop, Spreadsheet, (per DS1)		Switch-As-Is Conversion rate per UNE Loop, Single LSR, (per		3			176.39			01.22	13.33						
Unbundled Loop Service Rearrangement, change in loop facility, per circuit 4-WIRE 192, 56 OR 64 KBPS DIGITAL GRADE LOOP 4-WIRE 192, 56 OR 64 KBPS DIGITAL GRADE LOOP 4-WIRE 192, 56 OR 64 KBPS DIGITAL GRADE LOOP 4-WIRE Unbundled Digital Loop 2.4 Kbps - Zone 1 1 UDL UDL2X 2.2.0 161.56 108.85 67.08 15.56		Switch-As-Is Conversion rate per UNE Loop, Spreadsheet, (per															
4-Wire Unbundled Digital Loop 2.4 Kbps - Zone 1		Unbundled Loop Service Rearrangement, change in loop facility,									1						
4 Wire Unbundled Digital Loop 2.4 Kbps - Zone 1 1 UDL UDL2X 22.20 161.56 108.85 67.08 15.56	4 14000		1	<u> </u>	USL	UREWO		101.07	43.04	l	I	l	l	L	l	L	
A Wire Unbundled Digital Loop 2.4 Kbps - Zone 2	4-WIRE		1	1	lubi	LIDL 3V	22.20	161 EG	100.05	67.00	15.56			ı	1	ı	
4 Wire Unbundled Digital Loop 2.4 Kbps - Zone 3 3 UDL UDL2X 55.99 161.56 108.85 67.08 15.56	r i		1														
4 Wire Unbundled Digital Loop 4.8 Kbps - Zone 1 1 UDL UDL4X 22.20 161.56 108.85 67.08 15.56 4 Wire Unbundled Digital Loop 4.8 Kbps - Zone 2 2 UDL UDL4X 31.56 161.56 108.85 67.08 15.56 5 5 5 5 5 5 5 5 5 5 5 5 5 5 5 5 5 5			1														
4 Wire Unbundled Digital Loop 4.8 Kbps - Zone 2 2 UDL UDL4X 31.56 161.56 108.85 67.08 15.56 4 Wire Unbundled Digital Loop 9.6 Kbps - Zone 3 3 UDL UDL4X 55.99 161.56 108.85 67.08 15.56 5 4 Wire Unbundled Digital Loop 9.6 Kbps - Zone 1 1 UDL UDL9X 22.20 161.56 108.85 67.08 15.56 5 5 5 5 5 5 5 5 5 5 5 5 5 5 5 5 5 5															1		
4 Wire Unbundled Digital Loop 9.6 Kbps - Zone 3 3 UDL UDL4X 55.99 161.56 108.85 67.08 15.56 56.08 56.0		4 Wire Unbundled Digital Loop 4.8 Kbps - Zone 2					31.56								<u> </u>		
4 Wire Unbundled Digital Loop 9.6 Kbps - Zone 2 2 UDL UDL9X 31.56 161.56 108.85 67.08 15.56 4 Wire Unbundled Digital Loop 9.6 Kbps - Zone 3 3 UDL UDL9X 55.99 161.56 108.85 67.08 15.56 4 Wire Unbundled Digital 19.2 Kbps - Zone 1 1 UDL UDL19 22.20 161.56 108.85 67.08 15.56		4 Wire Unbundled Digital Loop 4.8 Kbps - Zone 3															
4 Wire Unbundled Digital Loop 9.6 Kbps - Zone 3 3 UDL UDL9X 55.99 161.56 108.85 67.08 15.56 5.09 4 Wire Unbundled Digital 19.2 Kbps - Zone 1 1 UDL UDL19 22.20 161.56 108.85 67.08 15.56	ullet																
4 Wire Unbundled Digital 19.2 Kbps - Zone 1 1 UDL UDL19 22.20 161.56 108.85 67.08 15.56	$\vdash\!\!\!\vdash\!\!\!\!\vdash$		1														
			1												 		
		4 Wire Unbundled Digital 19.2 Kbps - Zone 1 4 Wire Unbundled Digital 19.2 Kbps - Zone 2	1			UDL19 UDL19	22.20 31.56	161.56 161.56	108.85	67.08 67.08	15.56 15.56			-	 	-	

CATEGORY RATE ELEMENTS Medicin Zoes BCS USC RATE Security S	INBUNDLE	D NETWORK ELEMENTS - Florida												Att: 2 Exh: A			
CATEGORY RATE ELEMENTS Note: Description Descrip	NEGNELL	D NETWORK ELEMENTO - Florida										Svc Order	Svc Order		Incremental	Incremental	Incremental
### DESCRIPTION OF THE ELEMENTS Member Done Doc Doc																Charge -	Charge -
CAPTERIONY RATE ELEMENTS March Zone Each Line Capter Line Capter Line Capter Line Capter Line																Manual Svc	Manual Svc
Part Part	ATEGORY	DATE ELEMENTS	Interim	Zone	BCS	LISOC			DATES(\$)								
No. Part Note N	ALEGORI	RATE ELEMENTS	interim	Zone	ВСЗ	0300			KAI ES(\$)			per LSR	per LSR			Order vs.	Order vs.
A Visio Librarish Digital 192 5000 - Zining 3																Electronic-	Electronic-
Comparison Com														1st	Add'l	Disc 1st	Disc Add'l
Note Print April April																	
Average Comparison Compar							Rec		urring	Nonrecurring	Disconnect						
A Viver Description of the Color 2 Color 1							1100	First	Add'l	First	Add'l	SOMEC	SOMAN	SOMAN	SOMAN	SOMAN	SOMAN
A Vivo Unburshed Date Long of Refer. 2009 2 2 USE. U		4 Wire Unbundled Digital 19.2 Kbps - Zone 3		3	UDL	UDL19	55.99	161.56	108.85	67.08	15.56						
A Vive Linearched Date Large & Rope, 2, 200 2 2, 001				1	UDL	UDL56	22.20	161.56	108.85	67.08	15.56						
A. William Unknowled Digital (2009 6) Rights 2, 20m 3 2 100																	
A.YWIN Librarded Digital Long 64 Kapes 2, 2016 10,000																	
A Vivo Unbanded Digital Loop of Kings 2, 200																	
A Vivo Unburshed Digital Long 64 Motors - 20m 3 3 U/D. U/D.																	
Satist-Arish Convention rate per UNE Loop, Spread USR, (see UDL UNE SP 8.68																	
DSB			_	3	UDL	UDL04	33.99	101.50	100.00	07.00	15.50						
Solitary-Acide Convention rate per LINE Loop, Synandrined, per 1000, 1																	
DSD Universitied Loop Services Realizarragement, charge in borp facility. UDL UNIVERNO 102.11 49.74					UDL	URESL		8.98	8.98								
Urbunded Loop Service Rearrangement, clarge in loop facility Urbunded Loop																	
Decirated Depth Decirated Decirate					UDL	URESP		8.98	8.98								
Decirated Depth Decirated Decirate		Unbundled Loop Service Rearrangement, change in loop facility,															
2-Wite Urbanded Copper Loop-Designed including manual exercise required and the procession - Zone 1 UCL UCLPB 8.30 148.50 102.82 75.05 15.63			1		UDL	UREWO		102.11	49.74	1	1				1		
2-Wite Urbanded Copper Loop-Designed including manual exercise required and the procession - Zone 1 UCL UCLPB 8.30 148.50 102.82 75.05 15.63																	
Service Incignity A Stadility reservation - Zone 1 1 UCL UCLPB 8.30 148.50 102.82 75.05 15.63																	
SAVINE Unbruided Copper Loop-Designed including manual service 2 UCL			1	1	UCL	UCLPB	8.30	148 50	102.82	75.05	15.63				1		
Service incigits y \$ facility intervation - Zone 2 2 UCL UCLPB 11.80 148.50 102.82 75.05 15.63			1		OOL	OOLI D	0.00	140.00	102.02	70.00	10.00						
2 Vivor Unbruided Copper Loop-Designed including manual service 1 UCL				2	LICI	LICLER	11 00	149 EO	102.92	75.05	15.62						
Implijity & Raility reservation. Zone 3 3 UCL UCLPB 20.94 148.60 102.82 75.05 15.63					UCL	UCLFB	11.00	146.50	102.02	75.05	15.05						
2-Wire Unbrachled Copper Loop-Designed without manual service inquiry and facility reservation Zone 1 UCL UCLPW 8.30 123.81 70.09 60.64 9.12			*					4 40 50		75.05	45.00						
Including the environment of the process of the p				3	UCL	UCLPB	20.94	148.50	102.82	75.05	15.63						
2.Wife Unbrundled Copper Loop-Designed without manual service inquiry and facility reservation—Zone 2 2 UCL UCLPW 11.80 123.81 70.09 60.64 9.12 1.23.81 70.09 70.																	
Inquiry and facility reservation - Zone 2 2 UCL UCLPW 11.80 123.81 70.09 60.64 9.12				1	UCL	UCLPW	8.30	123.81	70.09	60.64	9.12						
2.Wire Unknutded Copper Loop-Designed without manual service injury and facility reservation - Zone 1 UCL UCLMC																	
Inquiry and facility reservation - Zone 3		inquiry and facility reservation - Zone 2		2	UCL	UCLPW	11.80	123.81	70.09	60.64	9.12						
Image Imag		2-Wire Unbundled Copper Loop-Designed without manual service															
CLEC to CLEC Conversion Charge without outside dispatch (UCL Oes) DCL UCL UCL UCL UCL UCL UCL UCL UCL UCL U				3	UCL	UCLPW	20.94	123.81	70.09	60.64	9.12						
Desp																	
Uct					uci	UREWO		97 21	42 47								
Market Copper Loop Designed including manual service inquiry and facility reservation - Zone 1 UCL UCL4S 11.83 177.87 132.76 77.15 17.73					002	OIKEVVO		57.21	72.71								
A-Wire Copper Loop-Designed including manual service inquiry 1 UCL UCL4S 11.83 177.87 132.76 77.15 17.73					LICI	LICLMC		0.00	0.00								
4-Wire Copper Loop-Designed including manual service inquiry and facility reservation. Zone 1 1 UCL UCL4S 11.83 117.87 132.76 77.15 17.73 17.73 17.75 17.73 17.75			1		UUL	OCLIVIC	l l	3.00	3.00								
and facility reservation - Zone 1			1	1						1	1				1		
A-Wire Copper Loop-Designed including manual service inquiry and facility reservation - Zane 2					1101	1101.40	44.00	477.07	400.70	77.45	47.70						
and facility reservation - Zone 2	_				UCL	UCL4S	11.83	177.87	132.76	77.15	17.73						
## Affice Copper Loop-Designed including manual service inquiry and facility reservation - Zone 3 ## Affice Copper Loop-Designed without manual service inquiry and facility reservation - Zone 1 ## Affice Copper Loop-Designed without manual service inquiry and facility reservation - Zone 2 ## Affice Copper Loop-Designed without manual service inquiry and facility reservation - Zone 2 ## Affice Copper Loop-Designed without manual service inquiry and facility reservation - Zone 2 ## Affice Copper Loop-Designed without manual service inquiry and facility reservation - Zone 2 ## Affice Copper Loop-Designed without manual service inquiry and facility reservation - Zone 2 ## Affice Copper Loop-Designed without manual service inquiry and facility reservation - Zone 3 ## Order Coordination for Urbundled Copper Loops (per loop) ## Urbundled Loop Service Rearrangement, change in loop facility, per circuit ## URE LOOP Condination for Specified Conversion Time (per LSR) ## URE LOOP COMMINISTIME OF A Wire Urbundled Voice Loop ## URE LOUNE-L. Retermination, per 4 Wire Urbundled Voice Loop ## URE LOUNE-L. Retermination, per 4 Wire Urbundled Voice Loop ## URE LOUNE-L. Retermination, per 4 Wire Urbundled Digital Loop ## URE LOUNE-L. Retermination, per 4 Wire Urbundled Digital Loop ## URE LOUNE-L. Retermination, per 4 Wire Urbundled Digital Loop ## UNE LOOP COMMINISTIME ## URE LOUNE-L. Retermination, per 4 Wire Urbundled Digital Loop ## UNE LOOP COMMINISTIME ## URE LOUNE-L. Retermination, per 4 Wire Urbundled Digital Loop ## UNE LOOP COMMINISTIME ## URE LOUNE-L. Retermination, per 4 Wire Urbundled Digital Loop ## UNE LOOP COMMINISTIME ## URE LOOP COMMINISTIME ## URE LOOP COMMINISTIME ## URE LOOP COMMINISTIME ## URE LOOP COMMINISTIME ## URE LOOP COMMINISTIME ## URE LOOP COMMINISTIME ## URE LOOP COMMINISTIME ## URL LOOP COMMINISTIME ## URL LOOP COMMINISTIME ## URL LOOP COMMINISTIME ## URL LOOP COMMINISTIME ## URL LOOP COMMINISTIME ## URL LOOP COMMINISTIME ## URL LOOP COMMINISTIME ## URL LOOP CO																	
And facility reservation - Zone 3				2	UCL	UCL4S	16.81	177.87	132.76	77.15	17.73						
A-Wire Copper Loop-Designed without manual service inquiry and facility reservation - Zone 1																	
Interest Interest		and facility reservation - Zone 3		3	UCL	UCL4S	29.82	177.87	132.76	77.15	17.73						
4-Wire Copper Loop-Designed without manual service inquiry and facility reservation - Zone 2 UCL UCL4W 16.81 153.18 100.03 62.74 11.22		4-Wire Copper Loop-Designed without manual service inquiry and															
Ifacility reservation - Zone 2		facility reservation - Zone 1		1	UCL	UCL4W	11.83	153.18	100.03	62.74	11.22						
Ifacility reservation - Zone 2		4-Wire Copper Loop-Designed without manual service inquiry and															
A-Wire Copper Loop-Designed without manual service inquiry and facility reservation - Zone 3 UCL UCL4W 29.82 153.18 100.03 62.74 11.22				2	UCL	UCL4W	16.81	153.18	100.03	62.74	11.22						
facility reservation - Zone 3 3 UCL UCL4W 29.82 153.18 100.03 62.74 11.22				_													
Order Coordination for Unbundled Copper Loops (per loop)				3	LICI	UCL4W	29.82	153 18	100.03	62 74	11 22						
Unbundled Loop Service Rearrangement, change in loop facility, per circuit UCL UREWO 97.21 42.47 Order Coordination for Specified Conversion Time (per LSR) Rearrangements EEL to UNE-L Retermination, per 2 Wire Unbundled Voice Loop-St.2 EEL to UNE-L Retermination, per 4 Wire Unbundled Voice Loop-UDN UREEL 87.71 36.35 EEL to UNE-L Retermination, per 2 Wire Unbundled Voice Loop-UDN UREEL 91.61 44.15 EEL to UNE-L Retermination, per 4 Wire Unbundled Digital Loop-UDN UREEL 91.61 44.15 EEL to UNE-L Retermination, per 4 Wire Unbundled Digital Loop-UDL UREEL 102.11 49.74 UNE LOOP COMMINGLING 2-WIRE ANALOG VOICE GRADE LOOP - COMMINGLING EWIP Analog Voice Grade Loop - Service Level 2 w/Loop or Ground Start Signaling - Zone 1 1 NTCVG UEAL2 12.24 135.75 82.47 63.53 12.01			1				20.02			02.74	11.22				1		
DCL UREWO 97.21 42.47			1		001	JOLIVIO	 	3.00	3.00								
Order Coordination for Specified Conversion Time (per LSR) Rearrangements EEL to UNE-L Retermination, per 2 Wire Unbundled Voice Loop- St2 EEL to UNE-L Retermination, per 4 Wire Unbundled Voice Loop UEA UREEL 87.71 36.35 EEL to UNE-L Retermination, per 4 Wire Unbundled Voice Loop UEA UREEL 87.71 36.35 EL to UNE-L Retermination, per 2 Wire ISDN Loop UDN UREEL 91.61 44.15 EEL to UNE-L Retermination, per 4 Wire Unbundled Digital Loop UDN UREEL 102.11 49.74 UNEEL UNE-L Retermination, per 4 Wire Unbundled Digital Loop USL UREEL 101.07 43.04 UNE LOOP COMMINGLING 2-WIRE ANALOG VOICE GRADE LOOP - COMMINGLING Ground Start Signaling - Zone 1 1 NTCVG UEAL 1 NTCVG UEAL 1 1 NTCVG UEAL 1 1 1 1 1 1 1 1 1 1 1 1 1 1 1 1 1 1 1					LICI	LIDEMO		07.04	40.47		1				l		
Order Coordination for Specified Conversion Time (per LSR)		per circuit	+	-		UKEWU	 	97.21	42.47	-	-	 			 		
Rearrangements						0005:					1				l		
EEL to UNE-L Retermination, per 2 Wire Unbundled Voice Loop- UEA					UHL, UDL,USL	OCOSL		23.02							l		
SL2	Rearran																•
EEL to UNE-L Retermination, per 4 Wire Unbundled Voice Loop UEA UREEL 87.71 36.35			1	i -	1	1					1				1		
EEL to UNE-L Retermination, per 2 Wire ISDN Loop		SL2	<u> </u>	<u></u>	UEA	UREEL	<u> </u>	87.71	36.35	L	L	L					
EEL to UNE-L Retermination, per 2 Wire ISDN Loop																	
EEL to UNE-L Retermination, per 2 Wire ISDN Loop		EEL to UNE-L Retermination, per 4 Wire Unbundled Voice Loop			UEA	UREEL		87.71	36.35		1				l		
EEL to UNE-L Retermination, per 4 Wire Unbundled Digital Loop UDL UREEL 102.11 49.74							l l										
EEL to UNE-L Retermination, per 4 Wire Unbundled DS1 Loop							j j			İ	İ				İ		
EEL to UNE-L Retermination, per 4 Wire Unbundled DS1 Loop		EEL to UNE-L Retermination, per 4 Wire Unbundled Digital Loop	1		UDL	UREEL		102.11	49.74	1	1				1		
UNE LOOP COMMINGLING			1				† †			1	1	1			l		
2-WIRE ANALOG VOICE GRADE LOOP - COMMINGLING			 			JILLE	 	101.07	70.04								
2-Wire Analog Voice Grade Loop - Service Level 2 w/Loop or Ground Start Signaling - Zone 1 1 NTCVG UEAL2 12.24 135.75 82.47 63.53 12.01			1	1	ı	-1				1	1					1	
Ground Start Signaling - Zone 1 1 NTCVG UEAL2 12.24 135.75 82.47 63.53 12.01				1	1		1			1	1			1	ı — —		
Ground Start Signaling - Zone 1 1 NTCVG UEAL2 12.24 135.75 82.47 63.53 12.01		2-vvire Arialog voice Grade Loop - Service Level 2 w/Loop or	1		NITOVO				~~	20.5-					1		
		Ground Start Signaling - Zone 1	1	1	NICVG	UEAL2	12.24	135.75	82.47	63.53	12.01						
2-Wire Analog Voice Grade Loop - Service Level 2 w/Loop or					l						1				l		
Ground Start Signaling - Zone 2 2 NTCVG UEAL2 17.40 135.75 82.47 63.53 12.01		Ground Start Signaling - Zone 2		2	NTCVG	UEAL2	17.40	135.75	82.47	63.53	12.01						

UNBUNDLE	D NETWORK ELEMENTS - Florida												Att: 2 Exh: A			
CATEGORY	RATE ELEMENTS	Interim	Zone	BCS	USOC			RATES(\$)			Svc Order Submitted Elec per LSR	Svc Order Submitted Manually per LSR	Incremental Charge - Manual Svc Order vs. Electronic- 1st	Incremental Charge - Manual Svc Order vs. Electronic- Add'l	Incremental Charge - Manual Svc Order vs. Electronic- Disc 1st	Incrementa Charge - Manual Svo Order vs. Electronic- Disc Add'l
						Rec	Nonrec		Nonrecurring					Rates(\$)		
							First	Add'l	First	Add'l	SOMEC	SOMAN	SOMAN	SOMAN	SOMAN	SOMAN
	2-Wire Analog Voice Grade Loop - Service Level 2 w/Loop or Ground Start Signaling - Zone 3		3	NTCVG	UEAL2	30.87	135.75	82.47	63.53	12.01						
	2-Wire Analog Voice Grade Loop - Service Level 2 w/Reverse Battery Signaling - Zone 1		1	NTCVG	UEAR2	12.24	135.75	82.47	63.53	12.01						
	2-Wire Analog Voice Grade Loop - Service Level 2 w/Reverse Battery Signaling - Zone 2		2	NTCVG	UEAR2	17.40	135.75	82.47	63.53	12.01						İ
	2-Wire Analog Voice Grade Loop - Service Level 2 w/Reverse Battery Signaling - Zone 3		3	NTCVG	UEAR2	30.87	135.75	82.47	63.53	12.01						
	Switch-As-Is Conversion rate per UNE Loop, Single LSR, (per DS0)			NTCVG	URESL		8.98	8.98								
	Switch-As-Is Conversion rate per UNE Loop, Spreadsheet, (per															
	DS0) Unbundled Loop Service Rearrangement, change in loop facility,			NTCVG	URESP		8.98	8.98								
	per circuit			NTCVG	UREWO		87.71	36.35								
	Loop Tagging - Service Level 2 (SL2)			NTCVG	URETL		11.21	1.10								
4-WIRE	ANALOG VOICE GRADE LOOP - COMMINGLING														•	
	4-Wire Analog Voice Grade Loop - Zone 1			NTCVG	UEAL4	18.89	167.86	115.15	67.08	15.56						
	4-Wire Analog Voice Grade Loop - Zone 2		2	NTCVG	UEAL4	26.84	167.86	115.15	67.08	15.56						
	4-Wire Analog Voice Grade Loop - Zone 3		3	NTCVG	UEAL4	47.62	167.86	115.15	67.08	15.56						-
	Switch-As-Is Conversion rate per UNE Loop, Single LSR, (per DS0)			NTCVG	URESL		8.98	8.98								
	Switch-As-Is Conversion rate per UNE Loop, Spreadsheet, (per DS0)			NTCVG	URESP		8.98	8.98								
	Unbundled Loop Service Rearrangement, change in loop facility, per circuit			NTCVG	UREWO		87.71	36.35								
4-WIRI	DS1 DIGITAL LOOP - COMMINGLING									•						
	4-Wire DS1 Digital Loop - Zone 1		1	NTCD1	USLXX	70.74	313.75	181.48	61.22	13.53						
	4-Wire DS1 Digital Loop - Zone 2		2	NTCD1	USLXX	100.54	313.75	181.48	61.22	13.53						
	4-Wire DS1 Digital Loop - Zone 3		3	NTCD1	USLXX	178.39	313.75	181.48	61.22	13.53						
	Switch-As-Is Conversion rate per UNE Loop, Single LSR, (per DS1)			NTCD1	URESL		8.98	8.98								
	Switch-As-Is Conversion rate per UNE Loop, Spreadsheet, (per DS1)			NTCD1	URESP		8.98	8.98								
	Unbundled Loop Service Rearrangement, change in loop facility, per circuit			NTCD1	UREWO		101.07	43.04								
4-WIRI	19.2, 56 OR 64 KBPS DIGITAL GRADE LOOP - COMMINGLING			MIODI	OKEWO	1	101.07	40.04	l .			l	l .	l .		
	3 Wire Unbundled Digital Loop 2.4 Kbps - Zone 1		1	NTCUD	UDL2X	22.20	161.56	108.85	67.08	15.56						
	4 Wire Unbundled Digital Loop 2.4 Kbps - Zone 2		2	NTCUD	UDL2X	31.56	161.56	108.85	67.08	15.56						
	4 Wire Unbundled Digital Loop 2.4 Kbps - Zone 3		3	NTCUD	UDL2X	55.99	161.56	108.85	67.08	15.56						
	4 Wire Unbundled Digital Loop 4.8 Kbps - Zone 1		1	NTCUD	UDL4X	22.20	161.56	108.85	67.08	15.56						
	4 Wire Unbundled Digital Loop 4.8 Kbps - Zone 2		2	NTCUD	UDL4X	31.56	161.56	108.85	67.08	15.56						
	4 Wire Unbundled Digital Loop 4.8 Kbps - Zone 3		3	NTCUD	UDL4X	55.99	161.56	108.85	67.08	15.56						
	4 Wire Unbundled Digital Loop 9.6 Kbps - Zone 1		1	NTCUD	UDL9X	22.20	161.56	108.85	67.08	15.56						
	4 Wire Unbundled Digital Loop 9.6 Kbps - Zone 2		2	NTCUD	UDL9X	31.56	161.56	108.85	67.08	15.56						
	4 Wire Unbundled Digital Loop 9.6 Kbps - Zone 3		3	NTCUD	UDL9X	55.99	161.56	108.85	67.08	15.56						
	4 Wire Unbundled Digital 19.2 Kbps - Zone 1		1	NTCUD	UDL19	22.20	161.56	108.85	67.08	15.56						
	4 Wire Unbundled Digital 19.2 Kbps - Zone 2		2	NTCUD	UDL19	31.56	161.56	108.85	67.08	15.56						
	4 Wire Unbundled Digital 19.2 Kbps - Zone 3		3	NTCUD	UDL19 UDL56	55.99	161.56	108.85	67.08 67.08	15.56						
	4 Wire Unbundled Digital Loop 56 Kbps - Zone 1			NTCUD NTCUD	UDL56	22.20 31.56	161.56 161.56	108.85	67.08	15.56 15.56	-					
\vdash	4 Wire Unbundled Digital Loop 56 Kbps - Zone 2 4 Wire Unbundled Digital Loop 56 Kbps - Zone 3	1	3	NTCUD	UDL56	55.99	161.56	108.85 108.85	67.08	15.56	1		1	1		1
	4 Wire Unbundled Digital Loop 64 Kbps - Zone 1	1	1	NTCUD	UDL64	22.20	161.56	108.85	67.08	15.56			1	1		
 	4 Wire Unbundled Digital Loop 64 Kbps - Zone 2		2	NTCUD	UDL64	31.56	161.56	108.85	67.08	15.56						
	4 Wire Unbundled Digital Loop 64 Kbps - Zone 3	1		NTCUD	UDL64	55.99	161.56	108.85	67.08	15.56			İ	İ		
	Switch-As-Is Conversion rate per UNE Loop, Single LSR, (per DS0)			NTCUD	URESL		8.98	8.98								
	Switch-As-Is Conversion rate per UNE Loop, Spreadsheet, (per			NTCUD												
	DS0) Unbundled Loop Service Rearrangement, change in loop facility,				URESP		8.98	8.98		1						
	per circuit			NTCUD NTCVG, NTCUD,	UREWO		102.11	49.74		1						
	Order Coordination for Specified Conversion Time (per LSR)	L	L	NTCD1	OCOSL	<u> </u>	23.02		<u> </u>	<u> </u>	L		<u> </u>	<u> </u>		L
MAINTENANC	E OF SERVICE															

UNBUND	DLE	D NETWORK ELEMENTS - Florida												Att: 2 Exh: A			1
CATEGOR		RATE ELEMENTS	Interim	Zone	BCS	USOC			RATES(\$)			Svc Order Submitted Elec per LSR	Svc Order Submitted Manually per LSR	Incremental Charge - Manual Svc Order vs. Electronic- 1st	Incremental Charge - Manual Svc Order vs. Electronic- Add'l	Incremental Charge - Manual Svc Order vs. Electronic- Disc 1st	Incremental Charge - Manual Svc Order vs. Electronic- Disc Add'l
							Rec	Nonrec First	urring Add'l	Nonrecurring First	Add'l	SOMEC	SOMAN	SOMAN	Rates(\$) SOMAN	SOMAN	SOMAN
					UDC, UEA, UDL, UDN, USL, UAL, UHL, UCL, NTCVG, NTCUD, NTCD1, U1TD1, U1TD3, U1TDX, U1TS1, U1TVX, UDF, UDFCX, UDLSX, UE3, ULDD1, ULDD3, ULDDX, ULDD3, ULDDX, ULDD1, ULDVX,												
					UNC1X, UNC3X, UNCDX, UNCSX,												
		Maintenance of Service Charge, Basic Time, per half hour			UNCVX, ULS	MVVBT		80.00	55.00								
		Maintenance of Service Charge, Overtime, per half hour			UDC, UEA, UDL, UDN, USL, UAL, UHL, UCL, NTCVG, NTCUD, NTCD1, U1TD1, U1TD1, U1TD1, U1TD1, U1TD1, U1TD1, USCA, UDES, UDES, UDS, ULDS1, ULDS1, ULDS1, ULDS2, UNCOX, UNCOX, USCA, UNCOX, USCA, UNCOX, USCA, UNCOX, USCA, UNCOX, USCA, UNCOX, USCA, UNCA, UNCA, UNCA, UNCA, UNCA, UNCA, UNCA, UNCA, UNCA, UNCA, UNCA, USTA, UTTDV, UNCA, UNCA, UNCA, UNCA, UNCA, UNCA, UNCA, USTA, UTTDV, UNCA, UNCA, UNCA, UTTDA, UTTD3, UNCA, UNCA, UNCA, UNCA, UNCA, UNCA, UNCA, UNCA, UTTDA, UTTDA, UNCA, UNCA, UNCA, UTTD	MVVOT		90.00	65.00								
		Maintenance of Service Charge, Premium, per half hour			UNCVX, ULS	MVVPT		100.00	75.00								
LOOP MOD		ATION Unbundled Loop Modification, Removal of Load Coils - 2 Wire pair less than or equal to 18k ft, per Unbundled Loop			UAL, UHL, UCL, UEQ, ULS, UEA, UEANL, UEPSR, UEPSB	ULM2L		0.00	0.00								
		Unbundled Loop Modification Removal of Load Coils - 4 Wire less than or equal to 18K ft, per Unbundled Loop			UHL, UCL, UEA	ULM4L		0.00	0.00								
		than or equal to 18K ft, per Unbundled Loop Unbundled Loop Modification Removal of Bridged Tap Removal, per unbundled loop			UAL, UCL, UEA UAL, UHL, UCL, UEQ, ULS, UEA, UEANL, UEPSR, UEPSB	ULMBT		10.52	10.52								
SUB-LOOP	S	an Distribution	<u> </u>							l							Ц
Sul	n-ro	op Distribution Sub-Loop - Per Cross Box Location - CLEC Feeder Facility Set-															
		Up	-		UEANL, UEF	USBSA		487.23									
		Sub-Loop - Per Cross Box Location - Per 25 Pair Panel Set-Up Sub-Loop - Per Building Equipment Room - CLEC Feeder Facility	-		UEANL, UEF	USBSB		6.25									
		Set-Up Sub-Loop - Per Building Equipment Room - CLEC Feeder Facility Sub-Loop - Per Building Equipment Room - Per 25 Pair Panel Set-			UEANL	USBSC		169.25									
		Up			UEANL	USBSD		38.65									

UNBUNDLE	D NETWORK ELEMENTS - Florida												Att: 2 Exh: A			
CATEGORY	RATE ELEMENTS	Interim	Zone	BCS	USOC			RATES(\$)			Svc Order Submitted Elec per LSR	Svc Order Submitted Manually per LSR	Incremental Charge - Manual Svc Order vs. Electronic- 1st	Incremental Charge - Manual Svc Order vs. Electronic- Add'I	Incremental Charge - Manual Svc Order vs. Electronic- Disc 1st	Incrementa Charge - Manual Svo Order vs. Electronic- Disc Add'l
			-			Rec	Nonred First	Add'l	Nonrecurring First	Add'l	SOMEC	SOMAN	SOMAN	Rates(\$)	SOMAN	SOMAN
-	Sub-Loop Distribution Per 2-Wire Analog Voice Grade Loop -						rirst	Add I	rirst	Add I	SUMEC	SUMAN	SUMAN	SUMAN	SUMAN	SUMAN
	Zone 1		1	UEANL	USBN2	6.46	60.19	21.78	47.50	5.26						
	Sub-Loop Distribution Per 2-Wire Analog Voice Grade Loop - Zone 2		2	UEANL	USBN2	9.18	60.19	21.78	47.50	5.26						
	Sub-Loop Distribution Per 2-Wire Analog Voice Grade Loop - Zone 3		3	UEANL	USBN2	16.29	60.19	21.78	47.50	5.26						
	Order Coordination for Unbundled Sub-Loops, per sub-loop pair			UEANL	USBMC		9.00	9.00								
	Sub-Loop Distribution Per 4-Wire Analog Voice Grade Loop - Zone 1		1	UEANL	USBN4	7.37	68.83	30.42	49.71	6.60						
	Sub-Loop Distribution Per 4-Wire Analog Voice Grade Loop - Zone 2		2	UEANL	USBN4	10.47	68.83	30.42	49.71	6.60						
	Sub-Loop Distribution Per 4-Wire Analog Voice Grade Loop -		3	UEANL	USBN4	18.58	68.83	30.42	49.71	6.60						
	Zone 3		3			10.58			49.71	0.00						
	Order Coordination for Unbundled Sub-Loops, per sub-loop pair			UEANL	USBMC		9.00	9.00								
\vdash	Sub-Loop 2-Wire Intrabuilding Network Cable (INC)	 	<u> </u>	UEANL	USBR2	3.96	51.84	13.44	47.50	5.26	1					
	Order Coordination for Unbundled Sub-Loops, per sub-loop pair			UEANL	USBMC		9.00	9.00								
	Sub-Loop 4-Wire Intrabuilding Network Cable (INC)			UEANL	USBR4	9.37	55.91	17.51	49.71	6.60						
																1
	Order Coordination for Unbundled Sub-Loops, per sub-loop pair			UEANL	USBMC		9.00	9.00								
-	Loop Testing - Basic 1st Half Hour Loop Testing - Basic Additional Half Hour			UEANL UEANL	URET1 URETA		77.09 33.12	0.00 33.12								
	2 Wire Copper Unbundled Sub-Loop Distribution - Zone 1		1	UEF	UCS2X	5.15	60.19	21.78	47.50	5.26						
h +	2 Wire Copper Unbundled Sub-Loop Distribution - Zone 2		2	UEF	UCS2X	7.31	60.19	21.78	47.50	5.26						1
	2 Wire Copper Unbundled Sub-Loop Distribution - Zone 3		3	UEF	UCS2X	12.98	60.19	21.78	47.50	5.26						
	·															
	Order Coordination for Unbundled Sub-Loops, per sub-loop pair			UEF	USBMC	5.00	9.00	9.00	10.71							
-	4 Wire Copper Unbundled Sub-Loop Distribution - Zone 1		1	UEF	UCS4X	5.36	68.83	30.42		6.60						
- +	4 Wire Copper Unbundled Sub-Loop Distribution - Zone 2 4 Wire Copper Unbundled Sub-Loop Distribution - Zone 3		3	UEF UEF	UCS4X UCS4X	7.61 13.51	68.83 68.83	30.42 30.42		6.60						
	4 Wife Copper Oribunaled Sub-Loop Distribution - 20ne 3		3	OEF	0034X	13.51	00.03	30.42	49.71	0.00						
	Order Coordination for Unbundled Sub-Loops, per sub-loop pair Loop Tagging Service Level 1, Unbundled Copper Loop, Non-		<u> </u>	UEF	USBMC		9.00	9.00								-
	Designed and Distribution Subloops			UEF, UEANL	URETL		8.93	0.88								
	Loop Testing - Basic 1st Half Hour			UEF	URET1		48.65	0.00								
	Loop Testing - Basic Additional Half Hour			UEF	URETA		23.95	23.95								
Unbund	lled Sub-Loop Modification															
	Unbundled Sub-Loop Modification - 2-W Copper Dist Load			UEF	LILMOV		10.11	10.11								
	Coil/Equip Removal per 2-W PR Unbundled Sub-loop Modification - 4-W Copper Dist Load				ULM2X		10.11	10.11								
	Coil/Equip Removal per 4-W PR Unbundled Loop Modification, Removal of Bridge Tap, per		<u> </u>	UEF	ULM4X		10.11	10.11								
Unkan	unbundled loop Iled Network Terminating Wire (UNTW)			UEF	ULMBT		15.58	15.58								
Unbunc	Unbundled Network Terminating Wire (UNTW) per Pair			UENTW	UENPP	0.4572	18.02			1	I		1	1		
Networ	k Interface Device (NID)	1	1	OLIVIV	OLIVI	0.4072	10.02		1	ı	l.		1	ı		
	Network Interface Device (NID) - 1-2 lines	L	L	UENTW	UND12		71.49	48.87		l	<u> </u>					
	Network Interface Device (NID) - 1-6 lines			UENTW	UND16		113.89	89.07								
	Network Interface Device Cross Connect - 2 W			UENTW	UNDC2	ļ	7.63	7.63	ļ	ļ						1
LINE OTHER S	Network Interface Device Cross Connect - 4W ROVISIONING ONLY - NO RATE	l	1	UENTW	UNDC4	 	7.63	7.63	 	 	-					
ONE OTHER, P	ROVISIONING ONLT - NO RATE			UAL, UCL, UDC, UDL, UDN, UEA, UHL, UEANL, UEF, UEQ, UENTW, NTCVG, NTCUD,												
	Unbundled Contact Name, Provisioning Only - no rate			NTCD1, USL	UNECN	0.00	0.00		1							
	Unbundled DS1 Loop - Superframe Format Option - no rate			USL, NTCD1	CCOSF	1.50	0.00			İ						
	Unbundled DS1 Loop - Expanded Superframe Format option - no rate			USL, NTCD1	CCOEF		0.00									
	NID - Dispatch and Service Order for NID installation			UENTW	UNDBX	0.00	0.00			l						
	UNTW Circuit Establishment, Provisioning Only - No Rate			UENTW	UENCE	0.00	0.00									

UNBUNDI	ED NETWORK ELEMENTS - Florida												Att: 2 Exh: A			
			1		1						Svc Order	Svc Order	Incremental	Incremental	Incremental	Incremental
											Submitted		Charge -	Charge -	Charge -	Charge -
											Elec	Manually	Manual Svc	Manual Svc	Manual Svc	Manual Svc
CATEGORY	RATE ELEMENTS	Interim	Zone	BCS	USOC			RATES(\$)			per LSR	per LSR	Order vs.	Order vs.	Order vs.	Order vs.
												•	Electronic-	Electronic-	Electronic-	Electronic-
													1st	Add'l	Disc 1st	Disc Add'l
						Rec	Nonre		Nonrecurring					Rates(\$)	1	
							First	Add'l	First	Add'l	SOMEC	SOMAN	SOMAN	SOMAN	SOMAN	SOMAN
LOOP MAKE-																
	Loop Makeup - Preordering Without Reservation, per working or			1.18.41.7	1 18 4121 147		50.47	50.47								i
	spare facility queried (Manual).		-	UMK	UMKLW		52.17	52.17								
	Loop Makeup - Preordering With Reservation, per spare facility queried (Manual).			UMK	UMKLP		55.07	55.07								ĺ
	Loop MakeupWith or Without Reservation, per working or spare			UWIK	UNIKLE		55.07	33.07								-
	facility queried (Mechanized)			UMK	UMKMQ		0.6784	0.6784								ĺ
LINE SPLITTI				OWIT	OWNER		0.0704	0.0704								
	USER ORDERING-CENTRAL OFFICE BASED	l	1	I	1	1										-
	Line Splitting - per line activation DLEC owned splitter			UEPSR UEPSB	UREOS	0.61										
	Line Splitting - per line activation BST owned - physical			UEPSR UEPSB	UREBP	0.61	29.68	21.28	19.57	9.61						
	Line Splitting - per line activation BST owned - virtual			UEPSR UEPSB	UREBV	1.134	29.68	21.28	19.57	9.61						1
END!	USER ORDERING - REMOTE SITE LINE SPLITTING			•	•						•				•	•
UNBL	JNDLED EXCHANGE ACCESS LOOP															
	E ANALOG VOICE GRADE LOOP													_		
	2 Wire Analog Voice Grade Loop-Service Level 1-Line Splitting-															ſ
	Zone 1		1	UEPSR UEPSB	UEALS	10.69	49.57	22.83	25.62	6.57						l
	2 Wire Analog Voice Grade Loop-Service Level 1-Line Splitting-						-							1		1
oxdot	Zone 1		1	UEPSR UEPSB	UEABS	10.69	49.57	22.83	25.62	6.57				<u> </u>		
	2 Wire Analog Voice Grade Loop- Service Level 1-Line Splitting-															i
	Zone 2		2	UEPSR UEPSB	UEALS	15.20	49.57	22.83	25.62	6.57						1
	2 Wire Analog Voice Grade Loop- Service Level 1-Line Splitting-															i
	Zone 2		2	UEPSR UEPSB	UEABS	15.20	49.57	22.83	25.62	6.57						
	2 Wire Analog Voice Grade Loop-Service Level 1-Line Splitting-		_													ĺ
	Zone 3		3	UEPSR UEPSB	UEALS	26.97	49.57	22.83	25.62	6.57						
	2 Wire Analog Voice Grade Loop-Service Level 1-Line Splitting-		_			00.07	40.57		05.00							i
DUV	Zone 3		3	UEPSR UEPSB	UEABS	26.97	49.57	22.83	25.62	6.57						
РПТЗ	Physical Collocation-2 Wire Cross Connects (Loop) for Line				1											
	Splitting			UEPSR UEPSB	PE1LS	0.0276	8.22	7.22	5.74	4.58						i
VIRT	JAL COLLOCATION		1	OLI OK OLI OD	I L ILO	0.0270	0.22	1.22	0.74	4.00				l		
	Virtual Collocation-2 Wire Cross Connects (Loop) for Line Splitting			UEPSR UEPSB	VE1LS	0.0502	11.57	11.57	0.00	0.00						i
UNBUNDLED	DEDICATED TRANSPORT															
	ROFFICE CHANNEL - DEDICATED TRANSPORT			L			l l									
	Interoffice Channel - 2-Wire Voice Grade - per mile			U1TVX	1L5XX	0.0091										
	Interoffice Channel - 2-Wire Voice Grade - Facility Termination			U1TVX	U1TV2	25.32	47.35	31.78	18.31	7.03						
	Interoffice Channel - 2-Wire Voice Grade Rev Bat per mile			U1TVX	1L5XX	0.0091										1
	Interoffice Channel - 4-Wire Voice Grade - per mile			U1TVX	1L5XX	0.0091										
	Interoffice Channel - 4- Wire Voice Grade - Facility Termination			U1TVX	U1TV4	22.58	47.35	31.78	18.31	7.03				<u> </u>		<u> </u>
\Box	Interoffice Channel - 56 kbps - per mile			U1TDX	1L5XX	0.0091										
igsquare	Interoffice Channel - 56 kbps - Facility Termination		<u> </u>	U1TDX	U1TD5	18.44	47.35	31.78	18.31	7.03						I
$\sqcup \bot \sqcup$	Interoffice Channel - 64 kbps - per mile		<u> </u>	U1TDX	1L5XX	0.0091										
\vdash	Interoffice Channel - 64 kbps - Facility Termination		<u> </u>	U1TDX	U1TD6	18.44	47.35	31.78	18.31	7.03						
\vdash	Interoffice Channel - DS1 - per mile		<u> </u>	U1TD1	1L5XX	0.1856	105 - :			10				ļ		
\vdash	Interoffice Channel - DS1 - Facility Termination		<u> </u>	U1TD1	U1TF1	88.44	105.54	98.47	21.47	19.05				ļ		
	Interoffice Channel - DS3 - per mile	-	<u> </u>	U1TD3	1L5XX	3.87	205.42	040.00	70.00	70.50				-		
	Interoffice Channel - DS3 - Facility Termination	-	!	U1TD3	U1TF3	1,071.00	335.46	219.28	72.03	70.56						
	Interoffice Channel - STS-1 - per mile	-	<u> </u>	U1TS1	1L5XX U1TFS	3.87	205.42	040.00	70.00	70.50				-		
HND	Interoffice Channel - STS-1 - Facility Termination	L	l	U1TS1	UIIFS	1,056.00	335.46	219.28	72.03	70.56	<u> </u>			I		1
UNBU	JNDLED DARK FIBER - Stand Alone or in Combination Dark Fiber - Interoffice Transport, Per Four Fiber Strands, Per		1	I	1	ı	1		1					ı		<u> </u>
	Route Mile Or Fraction Thereof			UDF, UDFCX	1L5DF	26.85										1
	Dark Fiber - Interoffice Transport, Per Four Fiber Strands, Per		†	0DI , 0DI OA	ILJUF	20.00										t
	Route Mile Or Fraction Thereof			UDF, UDFCX	UDF14		751.34	193.88								1
HIGH CAPAC	ITY UNBUNDLED LOCAL LOOP		 	551, 551 GX	JDI 14	 	131.34	190.00						1		—
	STS-1 UNBUNDLED LOCAL LOOP - Stand Alone			l .	1	1		1		1	1		1	L		
	DS3 Unbundled Local Loop - per mile			UE3	1L5ND	10.92										
	DS3 Unbundled Local Loop - Facility Termination			UE3	UE3PX	386.88	556.37	343.01	139.13	96.84						
	STS-1Unbundled Local Loop - per mile			UDLSX	1L5ND	10.92								İ		
	STS-1 Unbundled Local Loop - Facility Termination			UDLSX	UDLS1	426.60	556.37	343.01	139.13	96.84						
ENHANCED I	EXTENDED LINK (EELs)															
	ork Elements Used in Combinations															
		_														

UNBUNDI	ED NETWORK ELEMENTS - Florida												Att: 2 Exh: A			
ONDONDE	LD NETWORK ELEMENTO - Horida	1	1	1	1	l					Svc Order	Svc Order	Incremental	Incremental	Incremental	Incremental
												Submitted	Charge -	Charge -	Charge -	Charge -
											Elec	Manually	Manual Svc	Manual Svc	Manual Svc	
CATEGORY	RATE ELEMENTS	Interim	Zone	BCS	usoc			RATES(\$)								Order vs.
CALLGON	KAI L LLLIMLINI 3	IIICIIII	Zone	500	0300			INAT LO(ψ)			per LSR	per LSR	Order vs.	Order vs.	Order vs.	
													Electronic-	Electronic-	Electronic-	Electronic-
													1st	Add'l	Disc 1st	Disc Add'l
		+			_	ı	Manua		Managarinia	Discounces			000	Detec(f)		
\vdash			<u> </u>			Rec	Nonrec		Nonrecurring		001450	001111		Rates(\$)	001411	001111
$\overline{}$	0.000 0.000 0.000 0.000		.	1110101		40.04	First	Add'l	First	Add'l	SOMEC	SUMAN	SOMAN	SOMAN	SOMAN	SOMAN
	2-Wire VG Loop (SL2) in Combination - Zone 1		1	UNCVX	UEAL2	12.24	127.59	60.54	48.00	6.31						
\vdash	2-Wire VG Loop (SL2) in Combination - Zone 2		2	UNCVX	UEAL2	17.40	127.59	60.54	48.00	6.31						
\perp	2-Wire VG Loop (SL2) in Combination - Zone 3		3	UNCVX	UEAL2	30.87	127.59	60.54	48.00	6.31						
\perp	4-Wire Analog Voice Grade Loop in Combination - Zone 1		1	UNCVX	UEAL4	18.89	127.59	60.54	48.00	6.31						
	4-Wire Analog Voice Grade Loop in Combination - Zone 2		2	UNCVX	UEAL4	26.84	127.59	60.54	48.00	6.31						
	4-Wire Analog Voice Grade Loop in Combination - Zone 3		3	UNCVX	UEAL4	47.62	127.59	60.54	48.00	6.31						
	2-Wire ISDN Loop in Combination - Zone 1		1	UNCNX	U1L2X	19.28	127.59	60.54	48.00	6.31						
	2-Wire ISDN Loop in Combination - Zone 2		2	UNCNX	U1L2X	27.40	127.59	60.54	48.00	6.31						
	2-Wire ISDN Loop in Combination - Zone 3		3	UNCNX	U1L2X	48.62	127.59	60.54	48.00	6.31						
	4-Wire 56Kbps Digital Grade Loop in Combination - Zone 1		1	UNCDX	UDL56	22.20	127.59	60.54	48.00	6.31						
	4-Wire 56Kbps Digital Grade Loop in Combination - Zone 2		2	UNCDX	UDL56	31.56	127.59	60.54	48.00	6.31						
	4-Wire 56Kbps Digital Grade Loop in Combination - Zone 3		3	UNCDX	UDL56	55.99	127.59	60.54	48.00	6.31						
	4-Wire 64Kbps Digital Grade Loop in Combination - Zone 1		1	UNCDX	UDL64	22.20	127.59	60.54	48.00	6.31						
	4-Wire 64Kbps Digital Grade Loop in Combination - Zone 2		2	UNCDX	UDL64	31.56	127.59	60.54	48.00	6.31						
	4-Wire 64Kbps Digital Grade Loop in Combination - Zone 3		3	UNCDX	UDL64	55.99	127.59	60.54	48.00	6.31						
	4-Wire DS1 Digital Loop in Combination - Zone 1		1	UNC1X	USLXX	70.74	217.75	121.62	51.44	14.45						
	4-Wire DS1 Digital Loop in Combination - Zone 2		2	UNC1X	USLXX	100.54	217.75	121.62	51.44	14.45						
	4-Wire DS1 Digital Loop in Combination - Zone 3		3	UNC1X	USLXX	178.39	217.75	121.62	51.44	14.45						
	DS3 Local Loop in combination - per mile	İ		UNC3X	1L5ND	10.92										
	DS3 Local Loop in combination - Facility Termination			UNC3X	UE3PX	386.88	244.42	154.73	67.10	26.27						
	STS-1 Local Loop in combination - per mile			UNCSX	1L5ND	10.92										
	STS-1 Local Loop in combination - Facility Termination			UNCSX	UDLS1	426.60	244.42	154.73	67.10	26.27						
	Interoffice Channel in combination - 2-wire VG - per mile			UNCVX	1L5XX	0.0091										
	Interoffice Channel in combination - 2-wire VG - Facility					0.000										
	Termination			UNCVX	U1TV2	25.32	94.70	52.59	45.28	18.03						
	Interoffice Channel in combination - 4-wire VG - per mile	+	1	UNCVX	1L5XX	0.0091	34.70	02.00	40.20	10.00						
	Interoffice Channel in combination - 4-wire VG - Facility			ONOVA	ILOXX	0.0001										
	Termination			UNCVX	U1TV4	22.58	94.70	52.59	45.28	18.03						
				UNCDX	1L5XX	0.0091	34.70	32.33	40.20	10.03						
-	Interoffice Channel in combination - 4-wire 56 kbps - per mile Interoffice Channel in combination - 4-wire 56 kbps - Facility			UNCDX	ILSAA	0.0091										
	Termination			UNCDX	U1TD5	18.44	94.70	52.59	45.28	18.03						
\vdash			1	UNCDX	1L5XX	0.0091	94.70	52.59	45.26	16.03						
\vdash	Interoffice Channel in combination - 4-wire 64 kbps - per mile		1	UNCDX	ILOAA	0.0091										
	Interoffice Channel in combination - 4-wire 64 kbps - Facility			LINODY	U1TD6	40.44	04.70	50.50	45.00	40.00						
	Termination	_		UNCDX		18.44	94.70	52.59	45.28	18.03						
	Interoffice Channel in combination - DS1 - per mile		<u> </u>	UNC1X	1L5XX	0.1856										
	Interoffice Channel in combination - DS1 Facility Termination			UNC1X	U1TF1	88.44	174.46	122.46	45.61	17.95						
	Interoffice Channel in combination - DS3 - per mile			UNC3X	1L5XX	3.87										
	Interoffice Channel in combination - DS3 - Facility Termination			UNC3X	U1TF3	1,071.00	320.00	138.20	38.60	18.81						
\vdash	Interoffice Channel in combination - STS-1 - per mile		<u> </u>	UNCSX	1L5XX	3.87										1
	Interoffice Channel in combination - STS-1 Facility Termination			UNCSX	U1TFS	1,056.00	320.00	138.20	38.60	18.81						
	NETWORK ELEMENTS	1	<u> </u>	<u> </u>						<u> </u>						
Option	nal Features & Functions:								1	•						
		1	1	U1TD1,						1						
\Box	Clear Channel Capability Extended Frame Option - per DS1	- 1	1	ULDD1,UNC1X	CCOEF		0.00									
		1	1	U1TD1,				·								
	Clear Channel Capability Super FrameOption - per DS1	- 1	<u></u>	ULDD1,UNC1X	CCOSF		0.00									
	Clear Channel Capability (SF/ESF) Option - Subsequent Activity -			ULDD1, U1TD1,												
	per DS1	1 1	1	UNC1X, USL	NRCCC		184.92	23.82	2.07	0.80						
		İ		U1TD3, ULDD3,		İ										
	C-bit Parity Option - Subsequent Activity - per DS3	i	1	UE3, UNC3X	NRCC3		219.09	7.67	0.773	0.00						
	DS1/DS0 Channel System	1		UNC1X	MQ1	146.77	57.28	14.74	1.50	1.34						
	DS3/DS1Channel System	1		UNC3X, UNCSX	MQ3	211.19	115.60	56.54	12.16	4.26						
	Voice Grade COCI in combination	1		UNCVX	1D1VG	1.38	6.71	4.84	:=:70	1						
		1		1			J 1									
	Voice Grade COCI - for 2W-SL2 & 4W Voice Grade Local Loop	1	1	UEA	1D1VG	1.38	6.71	4.84	0.00	0.00						
	Voice Grade COCI - for connection to a channelized DS1 Local	1	 		1.5.70	1.00	0.71	4.04	0.00	0.00						1
	Channel in the same SWC as collocation	1	1	U1TUC	1D1VG	1.38	6.71	4.84	0.00	0.00						
\vdash	OCU-DP COCI (2.4-64kbs) in combination	+	 	UNCDX	1D1DD	2.10	6.71	4.84	0.00	0.00						1
\vdash	OCU-DP COCI (2.4-64kbs) - for Unbundled Digital Loop	+	 	UDL	1D1DD	2.10	6.71	4.84	0.00	0.00						1
\vdash	OCU-DP COCI (2.4-64kbs) - for connection to a channelized DS1	1	1	ODL	טטוטו	2.10	0.71	4.04	0.00	0.00						
		1	1	U1TUD	1D1DD	2.10	6.71	4.84	0.00	0.00						
\vdash	Local Channel in the same SWC as collocation 2-wire ISDN COCI (BRITE) in combination	+	 	UNCNX	UC1CA	2.10 3.66	6.71	4.84	0.00	0.00						-
				IUNUNA	TULTUA										1	1
 	2-wire ISDN COCI (BRITE) in combination 2-wire ISDN COCI (BRITE) - for a Local Loop		-	UDN	UC1CA	3.66	6.71	4.84	0.00	0.00						

UNBUNDLI	ED NETWORK ELEMENTS - Florida												Att: 2 Exh: A			
CATEGORY	RATE ELEMENTS	Interim	Zone	BCS	usoc			RATES(\$)			Svc Order Submitted Elec per LSR	Svc Order Submitted Manually per LSR	Incremental Charge - Manual Svc Order vs. Electronic- 1st	Incremental Charge - Manual Svc Order vs. Electronic- Add'I	Incremental Charge - Manual Svc Order vs. Electronic- Disc 1st	Incrementa Charge - Manual Sv Order vs. Electronic Disc Add'
						Rec	Nonrecu		Nonrecurring					Rates(\$)		
							First	Add'l	First	Add'l	SOMEC	SOMAN	SOMAN	SOMAN	SOMAN	SOMAN
	2-wire ISDN COCI (BRITE) - for connection to a channelized DS1						0.74									
	Local Channel in the same SWC as collocation			U1TUB	UC1CA	3.66	6.71	4.84	0.00	0.00						
	DS1 COCI in combination			UNC1X	UC1D1	13.76	6.71	4.84	0.00	0.00						
	DS1 COCI - for Stand Alone Local Channel			ULDD1	UC1D1	13.76	6.71	4.84	0.00	0.00						
	DS1 COCI - for Stand Alone Interoffice Channel			U1TD1	UC1D1	13.76	6.71	4.84	0.00	0.00						
	DS1 COCI - for DS1 Local Loop			USL, NTCD1	UC1D1	13.76	6.71	4.84	0.00	0.00						
	DS1 COCI - for connection to a channelized DS1 Local Channel in the same SWC as collocation			U1TUA	UC1D1	13.76	6.71	4.84	0.00	0.00						
				UNCVX, UNCDX, UNC1X, UNC3X, UNCSX, UDFCX, XDH1X, HFQC6, XDD2X, XDV6X, XDDFX, XDD4X,												
	Wholesale - UNE, Switch-As-Is Conversion Charge			HFRST, UNCNX	UNCCC		8.98	8.98								
				U1TVX, U1TDX,												
	Unbundled Misc Rate Element, SNE SAI, Single Network Element			U1TD1, U1TD3,												
	Switch As Is Non-recurring Charge, per circuit (LSR)			U1TS1, UDF, UE3	URESL		8.98	8.98								
	Unbundled Misc Rate Element, SNE SAI, Single Network Element	1		U1TVX, U1TDX,												
	Switch As Is Non-recurring Charge, incremental charge per circuit			U1TD1, U1TD3,												
	on a spreadsheet			U1TS1, UDF, UE3	URESP		8.98	8.98								
Acces	s to DCS - Customer Reconfiguration (FlexServ)															
	Customer Reconfiguration Establishment						1.63		1.63							
	DS1 DCS Termination with DS0 Switching					27.39	32.89	23.58	16.96	12.77						
	DS1 DCS Termination with DS1 Switching					11.70	25.07	15.76	13.05	8.86						
	DS3 DCS Termination with DS1 Switching					146.81	32.89	23.58	16.96	12.77						
Node	(SynchroNet)															
	Node per month			UNCDX	UNCNT	16.35										
Servic	ce Rearrangements			U1TVX, U1TDX,	1											
	NRC - Change in Facility Assignment per circuit Service Rearrangement NRC - Change in Facility Assignment per circuit Project	I		U1TUC, U1TUD, U1TUB, ULDVX, ULDDX, UNCVX, UNCDX, UNC1X U1TVX, U1TDX, U1TUC, U1TUD, U1TUB, ULDVX, ULDDX, UNCVX,	URETD		101.07	43.04								
	Management (added to CFA per circuit if project managed)	- 1		UNCDX, UNC1X	URETB		3.67	3.67								
	NRC - Order Coordination Specific Time - Dedicated Transport	ı		UNC1X, UNC3X	OCOSR		18.90	18.90								
COMMINGLING																
1				UNCVX, UNCDX, UNC1X, UNC3X,												
	Commingling Authorization			UNCSX, U1TD1, U1TD3, U1TS1, UE3, UDLSX, U1TVX, U1TDX, U1TUB, ULDVX, ULDD1, ULDD3, ULDS1	CMGAU	0.00	0.00	0.00	0.00	0.00						
Comm	Commingling Authorization ingled (UNE part of single bandwidth circuit)			U1TD3, U1TS1, UE3, UDLSX, U1TVX, U1TDX, U1TUB, ULDVX, ULDD1, ULDD3, ULDS1	•	0.00	0.00									
Comm				U1TD3, U1TS1, UE3, UDLSX, U1TVX, U1TDX, U1TUB, ULDVX, ULDD1, ULDD3, ULDS1	1D1VG	0.00	0.00	4.84	0.00	0.00						
Comm	ningled (UNE part of single bandwidth circuit) Commingled VG COCI Commingled Digital COCI			U1TD3, U1TS1, UE3, UDLSX, U1TVX, U1TDX, U1TUB, ULDVX, ULDD1, ULDD3, ULDS1 XDV2X XDV6X	1D1VG 1D1DD	1.38 2.10	6.71 6.71	4.84 4.84	0.00	0.00						
Comm	ningled (UNE part of single bandwidth circuit) Commingled VG COCI Commingled Digital COCI Commingled ISDN COCI			U1TD3, U1TS1, UE3, UDLSX, U1TVX, U1TDX, U1TUB, ULDVX, ULDD1, ULDD3, ULDS1 XDV2X XDV6X XDD4X	1D1VG 1D1DD UC1CA	1.38 2.10 3.66	6.71 6.71 6.71	4.84 4.84 4.84	0.00 0.00 0.00	0.00 0.00 0.00						
Comm	ningled (UNE part of single bandwidth circuit) Commingled VG COCI Commingled Digital COCI Commingled ISDN COCI Commingled ISDN COCI Commingled 2-wire VG Interoffice Channel			U1TD3, U1TS1, UE3, UDLSX, U1TVX, U1TDX, U1TVX, U1TDX, ULDD1, ULDD3, ULDS1 XDV2X XDV6X XDV6X XDD4X XDV2X	1D1VG 1D1DD UC1CA U1TV2	1.38 2.10 3.66 25.32	6.71 6.71 6.71 94.70	4.84 4.84 4.84 52.59	0.00 0.00 0.00 45.28	0.00 0.00 0.00 18.03						
Comm	ningled (UNE part of single bandwidth circuit) Commingled VG COCI Commingled Digital COCI Commingled ISDN COCI			U1TD3, U1TS1, UE3, UDLSX, U1TDX, U1TDX, U1TUB, ULDVX, ULDD1, ULDD3, ULDS1 XDV2X XDV6X XDD4X XDV2X XDV6X XDV6X XDV6X XDV6X XDV6X XDV6X	1D1VG 1D1DD UC1CA	1.38 2.10 3.66	6.71 6.71 6.71	4.84 4.84 4.84	0.00 0.00 0.00	0.00 0.00 0.00						
Comm	ningled (UNE part of single bandwidth circuit) Commingled VG COCI Commingled Digital COCI Commingled SDN COCI Commingled 2-wire VG Interoffice Channel Commingled 4-wire VG Interoffice Channel Commingled 56kbps Interoffice Channel			U1TD3, U1TS1, UE3, UDLSX, U1TDX, U1TDX, U1TDX, U1TUB, ULDVX, ULDD1, ULDD3, ULDS1 XDV2X XDV2X XDV2X XDV2X XDD4X XDV2X XDV2X XDV2X XDV2X XDV2X XDV2X XDV6X XDD4X	1D1VG 1D1DD UC1CA U1TV2 U1TV4 U1TD5	1.38 2.10 3.66 25.32 22.58 18.44	6.71 6.71 6.71 94.70 94.70 94.70	4.84 4.84 4.84 52.59 52.59 52.59	0.00 0.00 0.00 45.28 45.28 45.28	0.00 0.00 0.00 18.03 18.03						
Comm	inigled (UNE part of single bandwidth circuit) Commingled VG COCI Commingled Digital COCI Commingled ISDN COCI Commingled 2-wire VG Interoffice Channel Commingled 4-wire VG Interoffice Channel			U1TD3, U1TS1, UE3, UDLSX, U1TVX, U1TDX, U1TVX, U1TDX, U1TUB, ULDVX, ULDD1, ULDD3, ULDS1 XDV2X XDV6X XDV6X XDV2X XDV6X XDV2X XDV6X XDV2X XDV6X XDV2X XDV6X XDV2X XDV6X XDD4X XDD4X	1D1VG 1D1DD UC1CA U1TV2 U1TV4	1.38 2.10 3.66 25.32 22.58	6.71 6.71 6.71 94.70 94.70	4.84 4.84 4.84 52.59 52.59	0.00 0.00 0.00 45.28 45.28	0.00 0.00 0.00 18.03 18.03						
Comm	ningled (UNE part of single bandwidth circuit) Commingled VG COCI Commingled Digital COCI Commingled SDN COCI Commingled 2-wire VG Interoffice Channel Commingled 4-wire VG Interoffice Channel Commingled 56kbps Interoffice Channel			U1TD3, U1TS1, UE3, UDLSX, U1TDX, U1TDX, U1TDX, U1TUB, ULDVX, ULDD1, ULDD3, ULDS1 XDV2X XDV2X XDV2X XDV2X XDD4X XDV2X XDV2X XDV2X XDV2X XDV2X XDV2X XDV6X XDD4X	1D1VG 1D1DD UC1CA U1TV2 U1TV4 U1TD5	1.38 2.10 3.66 25.32 22.58 18.44	6.71 6.71 6.71 94.70 94.70 94.70	4.84 4.84 4.84 52.59 52.59 52.59	0.00 0.00 0.00 45.28 45.28 45.28	0.00 0.00 0.00 18.03 18.03						
Comm	ningled (UNE part of single bandwidth circuit) Commingled VG COCI Commingled Digital COCI Commingled SDN COCI Commingled 2-wire VG Interoffice Channel Commingled 4-wire VG Interoffice Channel Commingled 56kbps Interoffice Channel			U1TD3, U1TS1, UE3, UDLSX, U1TVX, U1TDX, U1TVX, U1TDX, U1TUB, ULDVX, ULDD1, ULDD3, ULDS1 XDV2X XDV6X XDV6X XDV2X XDV6X XDV2X XDV6X XDV2X XDV6X XDV2X XDV6X XDV2X XDV6X XDD4X XDD4X	1D1VG 1D1DD UC1CA U1TV2 U1TV4 U1TD5	1.38 2.10 3.66 25.32 22.58 18.44	6.71 6.71 6.71 94.70 94.70 94.70	4.84 4.84 4.84 52.59 52.59 52.59	0.00 0.00 0.00 45.28 45.28 45.28	0.00 0.00 0.00 18.03 18.03						
Comm	inigled (UNE part of single bandwidth circuit) Commingled VG COCI Commingled Digital COCI Commingled ISDN COCI Commingled 2-wire VG Interoffice Channel Commingled 4-wire VG Interoffice Channel Commingled 56kbps Interoffice Channel Commingled 64kbps Interoffice Channel		1	U1TD3, U1TS1, UE3, UDLSX, U1TDX, U1TDX, U1TUB, ULDVX, ULDD1, ULDD3, ULDS1 XDV2X XDV6X XDD4X XDV2X XDV6X XDD4X XDV2X XDV6X XDD4X XDD4X XDD4X XDD4X XDD4X XDD4X XDD4X XDD4X XDD4X XDD4X XDD4X XDD4X XDD4X XDV2X, XDV6X,	1D1VG 1D1DD UC1CA U1TV2 U1TV4 U1TD5 U1TD6	1.38 2.10 3.66 25.32 22.58 18.44 18.44	6.71 6.71 6.71 94.70 94.70 94.70	4.84 4.84 4.84 52.59 52.59 52.59	0.00 0.00 0.00 45.28 45.28 45.28	0.00 0.00 0.00 18.03 18.03						
Comm	ningled (UNE part of single bandwidth circuit) Commingled VG COCI Commingled Digital COCI Commingled ISDN COCI Commingled 2-wire VG Interoffice Channel Commingled 4-wire VG Interoffice Channel Commingled 56kbps Interoffice Channel Commingled 64kbps Interoffice Channel Commingled 50kbps Interoffice Channel Commingled 50kbps Interoffice Channel		1 2	U1TD3, U1TS1, UE3, UDLSX, U1TDX, U1TDX, U1TDX, U1TUB, ULDVX, ULDD1, ULDD3, ULDS1 XDV2X XDV6X XDD4X XDV2X XDD4X XDV6X XDD4X XDD4X XDD4X XDD4X XDD4X XDD4X XDD4X XDD4X XDD4X XDD4X XDV2X, XDV6X, XDD6X, XDD6X, XDD6X	1D1VG 1D1DD UC1CA U1TV2 U1TV4 U1TD5 U1TD6	1.38 2.10 3.66 25.32 22.58 18.44 18.44	6.71 6.71 6.71 94.70 94.70 94.70 94.70	4.84 4.84 4.84 52.59 52.59 52.59 52.59	0.00 0.00 0.00 45.28 45.28 45.28 45.28	0.00 0.00 0.00 18.03 18.03 18.03						
Comm	ningled (UNE part of single bandwidth circuit) Commingled VG COCI Commingled Digital COCI Commingled ISDN COCI Commingled SDN COCI Commingled 2-wire VG Interoffice Channel Commingled 56kbps Interoffice Channel Commingled 56kbps Interoffice Channel Commingled 64kbps Interoffice Channel Commingled 50kbps Interoffice Channel Commingled 50kbps Interoffice Channel Commingled VG/DS0 Interoffice Channel			U1TD3, U1TS1, U1TVX, U1TVX, U1TVX, U1TVX, U1TVX, U1TVX, U1TVX, U1TVX, U1DD1, ULDD3, ULDS1 XDV2X XDV2X XDV6X XDD4X XDV6X XDD4X XDD4X XDD4X XDD4X XDD4X XDD4X XDD4X XDD4X XDD4X XDD4X XDD4X XDD4X XDD4X XDD4X XDD4X XDD4X XDD4X	1D1VG 1D1DD UC1CA U1TV2 U1TV4 U1TD5 U1TD6 1L5XX UEAL2	1.38 2.10 3.66 25.32 22.58 18.44 18.44 0.0091	6.71 6.71 6.71 94.70 94.70 94.70 94.70	4.84 4.84 4.84 52.59 52.59 52.59 52.59	0.00 0.00 0.00 45.28 45.28 45.28 45.28	0.00 0.00 0.00 18.03 18.03 18.03 6.31						

UNBUNDLE	D NETWORK ELEMENTS - Florida												Att: 2 Exh: A			
			1								Svc Order	Svc Order	Incremental	Incremental	Incremental	Incremental
												Submitted	Charge -	Charge -	Charge -	Charge -
											Elec	Manually	Manual Svc		Manual Svc	Manual Svc
CATEGORY	RATE ELEMENTS	Interim	Zone	BCS	usoc			RATES(\$)								
CALLGON	KATE ELEMENTS	interim	20116	BC3	0300			IVALEO(4)			per LSR	per LSR	Order vs.	Order vs.	Order vs.	Order vs.
													Electronic-	Electronic-	Electronic-	Electronic-
													1st	Add'l	Disc 1st	Disc Add'l
																<u> </u>
						Rec	Nonrecu		Nonrecurring					Rates(\$)		
							First	Add'l	First	Add'l	SOMEC	SOMAN	SOMAN	SOMAN	SOMAN	SOMAN
	Commingled 4-wire Local Loop Zone 2		2	XDV6X	UEAL4	26.84	127.59	60.54	48.00	6.31						
	Commingled 4-wire Local Loop Zone 3		3	XDV6X	UEAL4	47.62	127.59	60.54	48.00	6.31						
	Commingled 56kbps Local Loop Zone 1		1	XDD4X	UDL56	22.20	127.59	60.54	48.00	6.31						
	Commingled 56kbps Local Loop Zone 2		2	XDD4X	UDL56	31.56	127.59	60.54	48.00	6.31						
	Commingled 56kbps Local Loop Zone 3		3	XDD4X	UDL56	55.99	127.59	60.54	48.00	6.31						
	Commingled 64kbps Local Loop Zone 1		1	XDD4X	UDL64	22.20	127.59	60.54	48.00	6.31						
	Commingled 64kbps Local Loop Zone 2		2	XDD4X	UDL64	31.56	127.59	60.54	48.00	6.31		1				
	Commingled 64kbps Local Loop Zone 3		3	XDD4X	UDL64	55.99	127.59	60.54	48.00	6.31						
	Commingled ISDN Local Loop Zone 1		1	XDD4X	U1L2X	19.28	127.59	60.54	48.00	6.31	1					
<u> </u>	Commingled ISDN Local Loop Zone 2		2	XDD4X	U1L2X	27.40	127.59	60.54	48.00	6.31	1	1			1	†
	Commingled ISDN Local Loop Zone 3		3	XDD4X	U1L2X	48.62	127.59	60.54	48.00	6.31	<u> </u>					
	Commingled ISBN Eddal Eddp 261le 3		3	XDH1X	UC1D1	13.76	6.71	4.84	0.00	0.00	1					
	Commingled DS1 COCI Commingled DS1 Interoffice Channel	-		XDH1X	U1TF1	88.44	174.46	122.46	45.61	17.95	 					
			1				174.40	122.40	45.61	17.95	ļ	-	ļ	-		
	Commingled DS1 Interoffice Channel Mileage	-		XDH1X	1L5XX	0.1856	57.00		4.50		ļ					
	Commingled DS1/DS0 Channel System			XDH1X	MQ1	146.77	57.28	14.74	1.50	1.34						
	Commingled DS1 Local Loop Zone 1		1	XDH1X	USLXX	70.74	217.75	121.62	51.44	14.45						
	Commingled DS1 Local Loop Zone 2		2	XDH1X	USLXX	100.54	217.75	121.62	51.44	14.45						
	Commingled DS1 Local Loop Zone 3		3	XDH1X	USLXX	178.39	217.75	121.62	51.44	14.45						
	Commingled DS3 Local Loop			HFQC6	UE3PX	386.88	244.42	154.73	67.10	26.27						
	Commingled DS3/STS-1 Local Loop Mileage			HFQC6, HFRST	1L5ND	10.92										
	Commingled STS-1 Local Loop			HFRST	UDLS1	426.60	244.42	154.73	67.10	26.27						
	Commingled DS3/DS1 Channel System			HFQC6	MQ3	211.19	115.60	56.54	12.16	4.26						
	Commingled DS3 Interoffice Channel			HFQC6	U1TF3	1,071.00	320.00	138.20	38.60	18.81						
	Commingled DS3 Interoffice Channel Mileage			HFQC6	1L5XX	3.87										
	Commingled STS-1Interoffice Channel			HFRST	U1TFS	1,056.00	320.00	138.20	38.60	18.81		1				
	Commingled STS-1Interoffice Channel Mileage			HFRST	1L5XX	3.87										
	Commingled Dark Fiber - Interoffice Transport, Per Four Fiber															
	Strands, Per Route Mile Or Fraction Thereof			HEQDL	1L5DF	26.85										
	Commingled Dark Fiber - Interoffice Transport, Per Four Fiber			TIEQUE	ILODI	20.00					1					1
	Strands, Per Route Mile Or Fraction Thereof			HEQDL	UDF14		751.34	193.88								
	UNE to Commingled Conversion Tracking			XDH1X, HFQC6	CMGUN	0.00	0.00	0.00	0.00	0.00	<u> </u>					
	SPA to Commingled Conversion Tracking	-	-	XDH1X, HFQC6	CMGSP	0.00	0.00	0.00	0.00	0.00	 	1				
LNP Query Ser		+	-	ADHIA, HEQUE	CIVIGOF	0.00	0.00	0.00	0.00	0.00	1	1	1	1	1	
LINE QUELY SEI	LNP Charge Per query	+				0.000852					1					
	LNP Service Establishment Manual	-				0.000652	13.83	13.83	12.71	12.71	 					
		-									ļ					
244 5574 504	LNP Service Provisioning with Point Code Establishment	-					655.50	334.88	297.03	218.40	ļ					
911 PBX LOCA																L
911 PE	X LOCATE DATABASE CAPABILITY			T	1					1			1	1		
\vdash	Service Establishment per CLEC per End User Account	-	ļ	9PBDC	9PBEU		1,820.00				 		ļ	ļ	ļ	!
\vdash	Changes to TN Range or Customer Profile	-	ļ	9PBDC	9PBTN		182.14				 		ļ	ļ	ļ	!
	Per Telephone Number (Monthly)	_		9PBDC	9PBMM	0.07					ļ		ļ	ļ		
	Change Company (Service Provider) ID		<u> </u>	9PBDC	9PBPC	ļl	534.66									
	PBX Locate Service Support per CLEC (Monthlt)		<u> </u>	9PBDC	9PBMR	178.80					ļ	1	1	1		1
	Service Order Charge			9PBDC	9PBSC		11.90									
911 PE	X LOCATE TRANSPORT COMPONENT															
See At	t 3													· · · · · · · · · · · · · · · · · · ·	· · · · · · · · · · · · · · · · · · ·	
Note: F	Rates displaying an "I" in Interim column are interim as a result of	of a Com	nissior	order.												

UNBUI	NDLF	D NETWORK ELEMENTS - Georgia												Att: 2 Exh: A			
3.1501							1					Svc Order	Svc Order	Incremental	Incremental	Incremental	Incrementa
							I					Submitted		Charge -	Charge -	Charge -	Charge -
							I					Elec	Manually	Manual Svc	Manual Svc	Manual Svc	Manual Sv
CATEGO	DRY	RATE ELEMENTS	Interim	Zone	BCS	USOC	I		RATES(\$)			per LSR	per LSR	Order vs.	Order vs.	Order vs.	Order vs.
							I							Electronic-	Electronic-	Electronic-	Electronic-
							1							1st	Add'l	Disc 1st	Disc Add'l
<u> </u>										T.,							
-							Rec	Nonred		Nonrecurring		001450	COMAN		Rates(\$)	001111	SOMAN
				-				First	Add'l	First	Add'l	SOMEC	SOMAN	SOMAN	SOMAN	SOMAN	SUMAN
	The "70	one" shown in the sections for stand-alone loops or loops as par	rt of a c	ombina	tion refers to Geogra	nhically Deav	eraged LINE 7o	nes To view G	Secaraphically	Deaveraged LIN	E Zone Design	ations by Co	antral Office	refer to interr	ot Waheita	l .	
		ww.interconnection.bellsouth.com/become_a_clec/html/interco			lion releis to Geogra	princally Deav	eraged ONL 20	iles. To view C	beograpincally	Deaveraged ON	L Zone Design	ations by Co	entrai Onice,	, reier to interi	iet Website.		
		SUPPORT SYSTEMS (OSS) - "REGIONAL RATES"	Incono	1						1				1	1	1	
		· · · · · · · · · · · · · · · · · · ·			I	l .		l l						ı	ı	ı	l .
		(1) CLEC should contact its contract negotiator if it prefers the "															
t	he state	e specific Commission ordered rates for the service ordering ch	arges, o	or CLEC	may elect the region	nal service or	dering charge, I	nowever, CLEC	can not obtain	a mixture of th	e two regardle	ss if CLEC h	nas a interco	nnection cont	ract establishe	ed in each of th	he 9 states.
		(2) Any element that can be ordered electronically will be billed															
		electronically at present per the LOH, the listed SOMEC rate in	this cate	egory re	eflects the charge tha	t would be b	illed to a CLEC	once electronic	ordering capal	oilities come on-	line for that ele	ment. Othe	rwise, the m	nanual ordering	g charge, SON	IAN, will be ap	pplied to a
<u> </u>		bill when it submits an LSR to BellSouth. OSS - Electronic Service Order Charge, Per Local Service			ı					1							
		Request (LSR) - UNE Only				SOMEC		3.50	0.00	3.50	0.00						
 		OSS - Manual Service Order Charge, Per Local Service Request				SOMEC	t	3.50	0.00	3.50	0.00						
		(LSR) - UNE Only				SOMAN	I	11.71	0.00	6.13	0.00						
		OSS - Electronic Service Order Charge, Per Local Service							2.30	20	2.30						
		Request (LSR) - UNE Only Per First 1000 Orders Per Month			SSOSS	SOMGA	0.00										
		DATE ADVANCEMENT CHARGE			<u> </u>												
!	NOTE:	The Expedite charge will be maintained commensurate with Be	lSouth	's FCC	No.1 Tariff, Section 5	as applicabl	e							1		1	
					LIAL LIEANI LIOL												
					UAL, UEANL, UCL, UEF, UDC, UDF,												
					UEQ. UDL. UENTW.												
					UDN, UEA, UHL,												
					ULC, USL, U1T12,												
					U1T48, U1TD1,												
					U1TD3, U1TDX,												
					U1TO3, U1TS1,												
					U1TVX, UC1BC,												
					UC1BL, UC1CC,												
					UC1CL, UC1DC,												
					UC1DL, UC1EC,												
					UC1EL, UC1FC, UC1FL, UC1GC.												
					UC1GL, UC1HC,												
					UC1HL, UDL12,												
					UDL48, UDLO3,												
					UDLSX, UE3,												
					ULD12, ULD48,												
					ULDD1, ULDD3,												
					ULDDX, ULDO3,		I										
			1		ULDS1, ULDVX,		I										
			1		UNC1X, UNC3X,		I										
					UNCDX, UNCNX,		I										
					UNCSX, UNCVX,		I										
					UNLD1, UNLD3, UXTD1, UXTD3,		I										
					UXTS1, U1TUC,		1										
					U1TUD, U1TUB,		I										
		UNE Expedite Charge per Circuit or Line Assignable USOC, per			U1TUA,NTCVG,		1										
		Day			NTCUD, NTCD1	SDASP	I	200.00									
ORDER		CATION CHARGE															
		Order Modification Charge (OMC)						26.21	0.00	0.00	0.00						
		Order Modification Additional Dispatch Charge (OMCAD)		1			.	150.00	0.00	0.00	0.00						
		XCHANGE ACCESS LOOP		1			I			<u> </u>				<u> </u>	L	L	
 		ANALOG VOICE GRADE LOOP		1 1	UEANL	HEALO	40.00	20.00	0.00	E 04	1.72			1	1	1	
		2-Wire Analog Voice Grade Loop - Service Level 1- Zone 1 2-Wire Analog Voice Grade Loop - Service Level 1- Zone 2		2	UEANL	UEAL2 UEAL2	12.08 17.43	39.98 39.98	9.98 9.98	5.61 5.61	1.72			-	-	-	
\vdash		2-Wire Analog Voice Grade Loop - Service Level 1- Zone 2 2-Wire Analog Voice Grade Loop - Service Level 1- Zone 3	1	3	UEANL	UEAL2	35.09	39.98	9.98	5.61	1.72	1	1		1	1	1
			1				12.08	39.98	9.98	5.61	1.72			 	-	-	
				1	ΠΕΔΝΙ												
		2-Wire Analog Voice Grade Loop - Service Level 1- Zone 1		1 2	UEANL	UEASL											
		2-Wire Analog Voice Grade Loop - Service Level 1- Zone 1 2-Wire Analog Voice Grade Loop - Service Level 1- Zone 2		2	UEANL	UEASL	17.43	39.98	9.98	5.61	1.72						
		2-Wire Analog Voice Grade Loop - Service Level 1- Zone 1 2-Wire Analog Voice Grade Loop - Service Level 1- Zone 2 2-Wire Analog Voice Grade Loop - Service Level 1- Zone 3			UEANL UEANL	UEASL UEASL		39.98 39.98		5.61 5.61							
		2-Wire Analog Voice Grade Loop - Service Level 1- Zone 1 2-Wire Analog Voice Grade Loop - Service Level 1- Zone 2		2	UEANL	UEASL	17.43	39.98	9.98 9.98	5.61 5.61	1.72						

Version: 4Q06 Std ICA 01/05/07

UNBUNDLE	D NETWORK ELEMENTS - Georgia												Att: 2 Exh: A			
CATEGORY	RATE ELEMENTS	Interim	Zone	BCS	USOC			RATES(\$)			Svc Order Submitted Elec per LSR		Incremental Charge - Manual Svc Order vs. Electronic- 1st	Incremental Charge - Manual Svc Order vs. Electronic- Add'l	Incremental Charge - Manual Svc Order vs. Electronic- Disc 1st	Charge -
						Rec	Nonrec		Nonrecurring					Rates(\$)		
							First	Add'l	First	Add'l	SOMEC	SOMAN	SOMAN	SOMAN	SOMAN	SOMAN
	Manual Order Coordiantion for UVL-SL1s (per loop)			UEANL	UEAMC		18.90	18.90	5.61	1.72						
	Order Coordination for Specified Conversion Time for UVL-SL1															
	(per LSR)			UEANL	OCOSL		57.73									
	Unbundled Non-Design Voice Loop, billing for BST providing make up (Engineering Information - E.I.)			UEANL	UEANM		7.29	7.29								
	Unbundled Loop Service Rearrangement, change in loop facility,															
	per circuit			UEANL	UREWO		15.75	8.92	5.61	1.72						
	Bulk Migration, per 2 Wire Voice Loop-SL1			UEANL	UREPN		39.98	9.98	5.61	1.72						
	Bulk Migration Order Coordination, per 2 Wire Voice Loop-SL1			UEANL	UREPM		18.90	18.90	0.01	2						†
2 WIDE	UNBUNDLED COPPER LOOP - NON-DESIGNED		1 1	OLANIE	ORLINI	1	10.50	10.50		l .	l	l		1	1	
Z-WIKE				UEO	LIFONY	44.00	44.00	00.40								
	2 Wire Unbundled Copper Loop Non-Designed- Zone 1		1	UEQ	UEQ2X	11.02	44.69	22.40								
	2 Wire Unbundled Copper Loop Non-Designed- Zone 2		2	UEQ	UEQ2X	12.72	44.69	22.40								
	2 Wire Unbundled Copper Loop Non-Designed-Zone 3		3	UEQ	UEQ2X	20.22	44.69	22.40								
	Tag Loop at End User Premise			UEQ	URETL		8.92	0.88								
	Loop Testing - Basic 1st Half Hour			UEQ	URET1		26.64	0.00								
	Loop Testing - Basic Additional Half Hour			UEQ	URETA		15.15	15.15								
	Manual Order Coordination 2 Wire Unbundled Copper Loop - Non-															
	Designed (per loop)			UEQ	USBMC		18.90	18.90								
	Unbundled Copper Loop - Non-Design, billing for BST providing make-up (Engineering Information - E.I.)			UEQ	UEQMU		7.29	7.29								
	Unbundled Loop Service Rearrangement, change in loop facility,															
	per circuit			UEQ	UREWO		14.25	7.42								<u> </u>
	Bulk Migration, per 2 Wire UCL-ND			UEQ	UREPN		44.69	22.40								
	Bulk Migration Order Coordination, per 2 Wire UCL-ND			UEQ	UREPM		18.90	18.90								
UNBUNDLED E	XCHANGE ACCESS LOOP															
	ANALOG VOICE GRADE LOOP				•						•	•				-
	2-Wire Analog Voice Grade Loop - Service Level 2 w/Loop or				1											T .
	Ground Start Signaling - Zone 1		1	UEA	UEAL2	13.32	79.78	24.62	18.90	7.86						
	2-Wire Analog Voice Grade Loop - Service Level 2 w/Loop or Ground Start Signaling - Zone 2		2	UEA	UEAL2	18.66	79.78	24.62	18.90	7.86						
	2-Wire Analog Voice Grade Loop - Service Level 2 w/Loop or			OEA	UEALZ	10.00	19.10	24.02	10.90	7.00						
	Ground Start Signaling - Zone 3 2-Wire Analog Voice Grade Loop - Service Level 2 w/Reverse		3	UEA	UEAL2	36.33	79.78	24.62	18.90	7.86						<u> </u>
			1	LIEA	LIEADO	12.22	70.70	24.62	40.00	7.00						
	Battery Signaling - Zone 1		' '	UEA	UEAR2	13.32	79.78	24.62	18.90	7.86						
	2-Wire Analog Voice Grade Loop - Service Level 2 w/Reverse		_													
	Battery Signaling - Zone 2		2	UEA	UEAR2	18.66	79.78	24.62	18.90	7.86						
	2-Wire Analog Voice Grade Loop - Service Level 2 w/Reverse Battery Signaling - Zone 3		3	UEA	UEAR2	36.33	79.78	24.62	18.90	7.86						
	Switch-As-Is Conversion rate per UNE Loop, Single LSR, (per							-								
	DS0)			UEA	URESL		6.54	6.54								
	Switch-As-Is Conversion rate per UNE Loop, Spreadsheet, (per															
	DS0)			UEA	URESP		6.54	6.54								
	Unbundled Loop Service Rearrangement, change in loop facility,															
	per circuit			UEA	UREWO		87.72	36.36								
	Loop Tagging - Service Level 2 (SL2)			UEA	URETL		11.19	1.10								
	Bulk Migration, per 2 Wire Voice Loop-SL2			UEA	UREPN		79.78	24.62								
	Bulk Migration Order Coordination, per 2 Wire Voice Loop-SL2			UEA	UREPM		0.00	0.00								
4-WIRE	ANALOG VOICE GRADE LOOP															
	4-Wire Analog Voice Grade Loop - Zone 1		1	UEA	UEAL4	21.04	92.92	28.14	19.50	8.12						
	4-Wire Analog Voice Grade Loop - Zone 2		2	UEA	UEAL4	24.49	92.92	28.14	19.50	8.12						
i i	4-Wire Analog Voice Grade Loop - Zone 3		3	UEA	UEAL4	33.40	92.92	28.14	19.50	8.12	İ	İ		İ	İ	i e
	Switch-As-Is Conversion rate per UNE Loop, Single LSR, (per		<u> </u>			22.10	52.02		: 5.00	3.12	1	1				
	DS0)			UEA	URESL		6.54	6.54								
	Switch-As-Is Conversion rate per UNE Loop, Spreadsheet, (per DS0)			UEA	URESP		6.54	6.54								
	Unbundled Loop Service Rearrangement, change in loop facility,			UEA	UNEOF		0.04	0.04								
	per circuit			UEA	UREWO		87.72	36.36								
2-WIRE	ISDN DIGITAL GRADE LOOP															
	2-Wire ISDN Digital Grade Loop - Zone 1		1	UDN	U1L2X	21.89	180.06	35.25	18.23	6.97						
	2-Wire ISDN Digital Grade Loop - Zone 2		2	UDN	U1L2X	25.27	180.06	35.25	18.23	6.97						
	2-Wire ISDN Digital Grade Loop - Zone 3		3	UDN	U1L2X	40.17	180.06	35.25	18.23	6.97						
			-								i	1				1
	Unbundled Loop Service Rearrangement, change in loop facility.		l J			1										
	Unbundled Loop Service Rearrangement, change in loop facility, per circuit			UDN	UREWO		120.98	33.04								

JNBUNDLE	D NETWORK ELEMENTS - Georgia												Att: 2 Exh: A			
CATEGORY	RATE ELEMENTS	Interim	Zone	BCS	usoc			RATES(\$)	N	Diversi	Svc Order Submitted Elec per LSR	Svc Order Submitted Manually per LSR	Incremental Charge - Manual Svc Order vs. Electronic- 1st	Incremental Charge - Manual Svc Order vs. Electronic- Add'I	Incremental Charge - Manual Svc Order vs. Electronic- Disc 1st	Incrementa Charge - Manual Svo Order vs. Electronic- Disc Add'l
						Rec	Nonrec First	urring Add'l	Nonrecurring First	Add'l	SOMEC	SOMAN	SOMAN	Rates(\$)	SOMAN	SOMAN
	2 Wire Unbundled ADSL Loop including manual service inquiry &				1		FIISt	Add I	riist	Add I	SUMEC	SUMAN	SUMAN	SUMAN	SUMAN	SUMAN
	facility reservation - Zone 1		1	UAL	UAL2X	11.23	44.69	31.55	0.00	0.00						i
	2 Wire Unbundled ADSL Loop including manual service inquiry &								0.00							
	facility reservation - Zone 2		2	UAL	UAL2X	12.97	44.69	31.55	0.00	0.00						<u> </u>
	2 Wire Unbundled ADSL Loop including manual service inquiry &															i
	facility reservation - Zone 3 2 Wire Unbundled ADSL Loop without manual service inquiry &		3	UAL	UAL2X	20.62	44.69	31.55	0.00	0.00						
	facility reservaton - Zone 1		1	UAL	UAL2W	11.23	44.69	31.55	0.00	0.00						1
	2 Wire Unbundled ADSL Loop without manual service inquiry &			UAL	UALZW	11.23	44.03	31.33	0.00	0.00						
	facility reservaton - Zone 2		2	UAL	UAL2W	12.97	44.69	31.55	0.00	0.00						İ
	2 Wire Unbundled ADSL Loop without manual service inquiry &															
	facility reservaton - Zone 3		3	UAL	UAL2W	20.62	44.69	31.55	0.00	0.00						
	Unbundled Loop Service Rearrangement, change in loop facility,			UAL	UREWO		44.69	20.20								İ
2-WIRE	per circuit E HIGH BIT RATE DIGITAL SUBSCRIBER LINE (HDSL) COMPAT	TIBLE 1	OOP	UAL	UKEWU		44.69	29.29	1	I	1			1	l	
2 ****	2 Wire Unbundled HDSL Loop including manual service inquiry &	l L L	<u> </u>													
	facility reservation - Zone 1		1	UHL	UHL2X	7.88	44.69	31.55	0.00	0.00						
	2 Wire Unbundled HDSL Loop including manual service inquiry &															
	facility reservation - Zone 2		2	UHL	UHL2X	9.09	44.69	31.55	0.00	0.00						
	2 Wire Unbundled HDSL Loop including manual service inquiry & facility reservation - Zone 3		3	UHL	UHL2X	14.48	44.69	31.55	0.00	0.00						İ
	2 Wire Unbundled HDSL Loop without manual service inquiry and		3	UNL	UHLZX	14.40	44.09	31.55	0.00	0.00						
	facility reservation - Zone 1		1	UHL	UHL2W	7.88	44.69	31.55	0.00	0.00						İ
	2 Wire Unbundled HDSL Loop without manual service inquiry and					1,100			0.00							
	facility reservation - Zone 2		2	UHL	UHL2W	9.09	44.69	31.55	0.00	0.00						
	2 Wire Unbundled HDSL Loop without manual service inquiry and															İ
	facility reservation - Zone 3		3	UHL	UHL2W	14.48	44.69	31.55	0.00	0.00						1
	Unbundled Loop Service Rearrangement, change in loop facility, per circuit			UHL	UREWO		44.69	31.55								İ
4-WIRE	HIGH BIT RATE DIGITAL SUBSCRIBER LINE (HDSL) COMPAT	TIBLE LO	OOP	OHE	OKEWO		44.00	01.00		ı						
	4 Wire Unbundled HDSL Loop including manual service inquiry and															
	facility reservation - Zone 1		1	UHL	UHL4X	10.39	44.69	31.55	0.00	0.00						
	4-Wire Unbundled HDSL Loop including manual service inquiry and					40.00		0.4 ==								İ
	facility reservation - Zone 2 4-Wire Unbundled HDSL Loop including manual service inquiry and		2	UHL	UHL4X	12.00	44.69	31.55	0.00	0.00						
	facility reservation - Zone 3		3	UHL	UHL4X	19.07	44.69	31.55	0.00	0.00						İ
	4-Wire Unbundled HDSL Loop without manual service inquiry and								0.00							
	facility reservation - Zone 1		1	UHL	UHL4W	10.39	44.69	31.55	0.00	0.00						
	4-Wire Unbundled HDSL Loop without manual service inquiry and		_													İ
	facility reservation - Zone 2 4-Wire Unbundled HDSL Loop without manual service inquiry and	<u> </u>	2	UHL	UHL4W	12.00	44.69	31.55	0.00	0.00						-
	facility reservation - Zone 3		3	UHL	UHL4W	19.07	44.69	31.55	0.00	0.00						i i
	Unbundled Loop Service Rearrangement, change in loop facility,								3.30	5.50						
	per circuit			UHL	UREWO		44.69	31.55								<u> </u>
4-WIRE	DS1 DIGITAL LOOP					1					1					1
	4-Wire DS1 Digital Loop - Zone 1 4-Wire DS1 Digital Loop - Zone 2		1 2	USL	USLXX	49.41 52.55	211.72 211.72	72.42 72.42	38.20 38.20	7.19 7.19						
	4-Wire DS1 Digital Loop - Zone 2		3	USL	USLXX	68.40	211.72	72.42	38.20	7.19						
	Switch-As-Is Conversion rate per UNE Loop, Single LSR, (per		Ŭ	002	CCLACA	00.10	22	, , , , ,	00.20	7.110						
	DS1)			USL	URESL		6.54	6.54								
	Switch-As-Is Conversion rate per UNE Loop, Spreadsheet, (per															
	DS1)			USL	URESP		6.54	6.54								
	Unbundled Loop Service Rearrangement, change in loop facility, per circuit			USL	UREWO		100.91	42.97								1
	271 - 4-Wire DS1 Digital Loop - Zone 1		1	USL	271UC	85.97	211.72	72.42	38.20	7.19						
	271 - 4-Wire DS1 Digital Loop - Zone 2		2	USL	271UC	81.27	211.72	72.42	38.20	7.19						
	271 - 4-Wire DS1 Digital Loop - Zone 3		3	USL	271UC	128.28	211.72	72.42	38.20	7.19						
4-WIRE	E 19.2, 56 OR 64 KBPS DIGITAL GRADE LOOP	1		LIDI	LIDIOY	05.01	400.47	00.00	40.00	7.10	1			1	ı	Г
	4 Wire Unbundled Digital Loop 2.4 Kbps - Zone 1 4 Wire Unbundled Digital Loop 2.4 Kbps - Zone 2		1 2	UDL UDL	UDL2X UDL2X	25.81 31.54	196.47 196.47	36.96 36.96	18.80 18.80	7.19 7.19						
	4 Wire Unbundled Digital Loop 2.4 Kbps - Zone 3	 	3	UDL	UDL2X	42.38	196.47	36.96	18.80	7.19						
	4 Wire Unbundled Digital Loop 4.8 Kbps - Zone 1		1	UDL	UDL4X	25.81	196.47	36.96	18.80	7.19						
	4 Wire Unbundled Digital Loop 4.8 Kbps - Zone 2 4 Wire Unbundled Digital Loop 4.8 Kbps - Zone 3		2	UDL	UDL4X	31.54	196.47	36.96	18.80	7.19						
			3	UDL	UDL4X	42.38	196.47	36.96	18.80	7.19			· · · · · · · · · · · · · · · · · · ·	1		

ONRONDLE	D NETWORK ELEMENTS - Georgia												Att: 2 Exh: A			
CATEGORY	RATE ELEMENTS	Interim	Zone	BCS	USOC			RATES(\$)			Svc Order Submitted Elec per LSR		Incremental Charge - Manual Svc Order vs. Electronic- 1st	Incremental Charge - Manual Svc Order vs. Electronic- Add'I	Incremental Charge - Manual Svc Order vs. Electronic- Disc 1st	Incrementa Charge - Manual Sv Order vs. Electronic Disc Add'
						Rec	Nonrecu	ırring	Nonrecurring	Disconnect			oss	Rates(\$)		
							First	Add'l	First	Add'l	SOMEC	SOMAN	SOMAN	SOMAN	SOMAN	SOMAN
	4 Wire Unbundled Digital Loop 9.6 Kbps - Zone 1		1	UDL	UDL9X	25.81	196.47	36.96	18.80	7.19						
	4 Wire Unbundled Digital Loop 9.6 Kbps - Zone 2		2	UDL	UDL9X	31.54	196.47	36.96	18.80	7.19						
	4 Wire Unbundled Digital Loop 9.6 Kbps - Zone 3		3	UDL	UDL9X	42.38	196.47	36.96	18.80	7.19						
	4 Wire Unbundled Digital 19.2 Kbps - Zone 1		1	UDL	UDL19	25.81	196.47	36.96	18.80	7.19						
	4 Wire Unbundled Digital 19.2 Kbps - Zone 2		2	UDL	UDL19	31.54	196.47	36.96	18.80	7.19						
	4 Wire Unbundled Digital 19.2 Kbps - Zone 3		3	UDL	UDL19	42.38	196.47	36.96	18.80	7.19						
	4 Wire Unbundled Digital Loop 56 Kbps - Zone 1	<u> </u>	1	UDL UDL	UDL56	25.81 31.54	196.47 196.47	36.96	18.80 18.80	7.19 7.19						
	4 Wire Unbundled Digital Loop 56 Kbps - Zone 2		2	UDL	UDL56 UDL56	42.38	196.47	36.96 36.96	18.80	7.19						
	4 Wire Unbundled Digital Loop 56 Kbps - Zone 3 4 Wire Unbundled Digital Loop 64 Kbps - Zone 1		3	UDL	UDL64	25.81	196.47	36.96	18.80	7.19						
	4 Wire Unbundled Digital Loop 64 Kbps - Zone 2		2	UDL	UDL64	31.54	196.47	36.96	18.80	7.19						
	4 Wire Unbundled Digital Loop 64 Kbps - Zone 3		3	UDL	UDL64	42.38	196.47	36.96	18.80	7.19						+
	Switch-As-Is Conversion rate per UNE Loop, Single LSR, (per		3	ODL	ODL04	42.30	130.47	30.90	10.00	7.19						+
	DS0)			UDL	URESL		6.54	6.54								
	Switch-As-Is Conversion rate per UNE Loop, Spreadsheet, (per			052	ONLOC		0.0 1	0.01								
	DS0)			UDL	URESP		6.54	6.54								
	Unbundled Loop Service Rearrangement, change in loop facility,			<u> </u>												
	per circuit			UDL	UREWO		101.95	49.66								
2-WIRE	Unbundled COPPER LOOP		•			•	•								•	*
	2-Wire Unbundled Copper Loop-Designed including manual															
	service inquiry & facility reservation - Zone 1		1	UCL	UCLPB	12.02	44.69	31.55	0.00	0.00						
	2-Wire Unbundled Copper Loop-Designed including manual															
	service inquiry & facility reservation - Zone 2		2	UCL	UCLPB	13.88	44.69	31.55	0.00	0.00						
	2 Wire Unbundled Copper Loop-Designed including manual service															
	inquiry & facility reservation - Zone 3		3	UCL	UCLPB	22.07	44.69	31.55	0.00	0.00						
	2-Wire Unbundled Copper Loop-Designed without manual service															
	inquiry and facility reservation - Zone 1		1	UCL	UCLPW	12.02	44.69	31.55	0.00	0.00						
	2-Wire Unbundled Copper Loop-Designed without manual service															
	inquiry and facility reservation - Zone 2		2	UCL	UCLPW	13.88	44.69	31.55	0.00	0.00						
	2-Wire Unbundled Copper Loop-Designed without manual service		_													
	inquiry and facility reservation - Zone 3		3	UCL	UCLPW	22.07	44.69	31.55	0.00	0.00						
	Order Coordination for Unbundled Copper Loops (per loop)	ļ		UCL	UCLMC		18.90	18.90								
	Unbundled Loop Service Rearrangement, change in loop facility,							04.55								
4.14/10.5	per circuit			UCL	UREWO		44.69	31.55								
	COPPER LOOP		1					-	-			1		1	1	
	4-Wire Copper Loop-Designed including manual service inquiry		4	UCL	1101.40	10.05	44.60	24 55	0.00	0.00						
	and facility reservation - Zone 1	<u> </u>	1	UCL	UCL4S	16.65	44.69	31.55	0.00	0.00						
	4-Wire Copper Loop-Designed including manual service inquiry		2	LICI	1101.46	10.22	44.60	21 55	0.00	0.00						
	and facility reservation - Zone 2			UCL	UCL4S	19.22	44.69	31.55	0.00	0.00						+
	4-Wire Copper Loop-Designed including manual service inquiry and facility reservation - Zone 3		3	UCL	UCL4S	30.55	44.69	31.55	0.00	0.00						
	4-Wire Copper Loop-Designed without manual service inquiry and		3	UCL	UCL43	30.33	44.09	31.00	0.00	0.00						+
	facility reservation - Zone 1		1	UCL	UCL4W	16.65	44.69	31.55	0.00	0.00						
	4-Wire Copper Loop-Designed without manual service inquiry and		<u> </u>	002	002	10.00	11.00	01.00	0.00	0.00						1
	facility reservation - Zone 2		2	UCL	UCL4W	19.22	44.69	31.55	0.00	0.00						
	4-Wire Copper Loop-Designed without manual service inquiry and		-	002	002	10.22	11.00	01.00	0.00	0.00						1
	facility reservation - Zone 3		3	UCL	UCL4W	30.55	44.69	31.55	0.00	0.00						
	Order Coordination for Unbundled Copper Loops (per loop)			UCL	UCLMC		18.90	18.90								
	Unbundled Loop Service Rearrangement, change in loop facility,															1
	per circuit			UCL	UREWO		44.69	31.55								
				UEA, UDN, UAL,		i										
	Order Coordination for Specified Conversion Time (per LSR)	<u></u>		UHL, UDL, USL	OCOSL		57.73									
Rearran	gements															
	EEL to UNE-L Retermination, per 2 Wire Unbundled Voice Loop-	1					1								l	
	SL2	 	1	UEA	UREEL		79.85	24.65							ļ	ļ
	eer mere en eer eer eer eer eer eer eer eer e			ue:											1	
	EEL to UNE-L Retermination, per 4 Wire Unbundled Voice Loop	<u> </u>	1	UEA	UREEL		79.85	24.65						ļ	ļ	
	EEL to UNE-L Retermination, per 2 Wire ISDN Loop			UDN	UREEL		120.98	33.02								├
	EEL to UNE I Determination and AlWins Hambur 11 12: 11: 11	1		LIDI	LIBEEL		404.05	40.00						1	l	1
	EEL to UNE-L Retermination, per 4 Wire Unmbundled Digital Loop EEL to UNE-L Retermination, per 4 Wire Unbundled DS1 Loop	 	1	UDL USL	UREEL UREEL		101.95	49.66 42.97						-		
				USL	UKEEL		100.91	42.97								1
JNE LOOP CO																

UNBUNDLE	ED NETWORK ELEMENTS - Georgia				·			·					Att: 2 Exh: A	·	·	
CATEGORY	RATE ELEMENTS	Interim	Zone	BCS	USOC			RATES(\$)			Svc Order Submitted Elec per LSR		Incremental Charge - Manual Svc Order vs. Electronic- 1st	Incremental Charge - Manual Svc Order vs. Electronic- Add'I	Incremental Charge - Manual Svc Order vs. Electronic- Disc 1st	Incrementa Charge - Manual Svo Order vs. Electronic- Disc Add'l
						Rec	Nonrec		Nonrecurring		001450	SOMAN	SOMAN	Rates(\$) SOMAN	SOMAN	SOMAN
	2-Wire Analog Voice Grade Loop - Service Level 2 w/Loop or				+		First	Add'l	First	Add'l	SOMEC	SOMAN	SOMAN	SUMAN	SUMAN	SUMAN
	Ground Start Signaling - Zone 1		1	NTCVG	UEAL2	13.32	79.78	24.62	18.90	7.86						
	2-Wire Analog Voice Grade Loop - Service Level 2 w/Loop or															
	Ground Start Signaling - Zone 2		2	NTCVG	UEAL2	18.66	79.78	24.62	18.90	7.86						<u> </u>
	2-Wire Analog Voice Grade Loop - Service Level 2 w/Loop or		3	NTCVG	UEAL2	00.00	70.70	24.62	18.90	7.00						
	Ground Start Signaling - Zone 3 2-Wire Analog Voice Grade Loop - Service Level 2 w/Reverse		3	NICVG	UEALZ	36.33	79.78	24.02	16.90	7.86						
	Battery Signaling - Zone 1		1	NTCVG	UEAR2	13.32	79.78	24.62	18.90	7.86						
	2-Wire Analog Voice Grade Loop - Service Level 2 w/Reverse															
	Battery Signaling - Zone 2		2	NTCVG	UEAR2	18.66	79.78	24.62	18.90	7.86						
	2-Wire Analog Voice Grade Loop - Service Level 2 w/Reverse Battery Signaling - Zone 3		3	NTCVG	UEAR2	36.33	79.78	24.62	18.90	7.86						
	Switch-As-Is Conversion rate per UNE Loop, Single LSR, (per		3	NICVO	OLARZ	30.33	79.70	24.02	10.90	7.00						
	DS0)			NTCVG	URESL		6.54	6.54								
	Switch-As-Is Conversion rate per UNE Loop, Spreadsheet, (per															
	DS0)			NTCVG	URESP		6.54	6.54								
	Unbundled Loop Service Rearrangement, change in loop facility, per circuit			NTCVG	UREWO		87.72	36.36								
	Loop Tagging - Service Level 2 (SL2)			NTCVG	URETL		11.19	1.10								
4-WIRI	E ANALOG VOICE GRADE LOOP								l.	l.					l .	
	4-Wire Analog Voice Grade Loop - Zone 1		1	NTCVG	UEAL4	21.04	92.92	28.14	19.50	8.12						
	4-Wire Analog Voice Grade Loop - Zone 2		2	NTCVG	UEAL4	24.49	92.92	28.14	19.50	8.12						
	4-Wire Analog Voice Grade Loop - Zone 3		3	NTCVG	UEAL4	33.40	92.92	28.14	19.50	8.12						
	Switch-As-Is Conversion rate per UNE Loop, Single LSR, (per DS0)			NTCVG	URESL		6.54	6.54								
	Switch-As-Is Conversion rate per UNE Loop, Spreadsheet, (per				OILEGE		0.01	0.01								
	DS0)			NTCVG	URESP		6.54	6.54								
	Unbundled Loop Service Rearrangement, change in loop facility,															
4 WIDI	per circuit E DS1 DIGITAL LOOP - COMMINGLING		l	NTCVG	UREWO		87.72	36.36								
4-44161	4-Wire DS1 Digital Loop - Zone 1		1	NTCD1	USLXX	49.41	211.72	72.42	38.20	7.19					I	T
	4-Wire DS1 Digital Loop - Zone 2		2	NTCD1	USLXX	52.55	211.72	72.42	38.20	7.19						
	4-Wire DS1 Digital Loop - Zone 3		3	NTCD1	USLXX	68.40	211.72	72.42	38.20	7.19						
	Switch-As-Is Conversion rate per UNE Loop, Single LSR, (per															
	DS1)			NTCD1	URESL		6.54	6.54								-
	Switch-As-Is Conversion rate per UNE Loop, Spreadsheet, (per DS1)			NTCD1	URESP		6.54	6.54								
	Unbundled Loop Service Rearrangement, change in loop facility,			NICDI	UKLOI		0.54	0.54								
	per circuit			NTCD1	UREWO		100.91	42.97								
4-WIRI	E 19.2, 56 OR 64 KBPS DIGITAL GRADE LOOP - COMMINGLING	i														
	4 Wire Unbundled Digital Loop 2.4 Kbps - Zone 1		1	NTCUD	UDL2X	25.81	196.47	36.96	18.80	7.19						
	4 Wire Unbundled Digital Loop 2.4 Kbps - Zone 2 4 Wire Unbundled Digital Loop 2.4 Kbps - Zone 3		3	NTCUD NTCUD	UDL2X UDL2X	31.54 42.38	196.47 196.47	36.96 36.96	18.80 18.80	7.19 7.19						
	4 Wire Unbundled Digital Loop 4.8 Kbps - Zone 1		1	NTCUD	UDL4X	25.81	196.47	36.96	18.80	7.19						
	4 Wire Unbundled Digital Loop 4.8 Kbps - Zone 2		2	NTCUD	UDL4X	31.54	196.47	36.96	18.80	7.19						
	4 Wire Unbundled Digital Loop 4.8 Kbps - Zone 3		3	NTCUD	UDL4X	42.38	196.47	36.96	18.80	7.19						
	4 Wire Unbundled Digital Loop 9.6 Kbps - Zone 1		1	NTCUD	UDL9X	25.81	196.47	36.96	18.80	7.19						
-	4 Wire Unbundled Digital Loop 9.6 Kbps - Zone 2 4 Wire Unbundled Digital Loop 9.6 Kbps - Zone 3	-	3	NTCUD NTCUD	UDL9X UDL9X	31.54 42.38	196.47 196.47	36.96 36.96	18.80 18.80	7.19 7.19						
	4 Wire Unbundled Digital 19.2 Kbps - Zone 1		1	NTCUD	UDL19	25.81	196.47	36.96	18.80	7.19						
	4 Wire Unbundled Digital 19.2 Kbps - Zone 2		2	NTCUD	UDL19	31.54	196.47	36.96	18.80	7.19						
	4 Wire Unbundled Digital 19.2 Kbps - Zone 3		3	NTCUD	UDL19	42.38	196.47	36.96	18.80	7.19						
	4 Wire Unbundled Digital Loop 56 Kbps - Zone 1		1	NTCUD	UDL56	25.81	196.47	36.96	18.80	7.19						
	4 Wire Unbundled Digital Loop 56 Kbps - Zone 2		3	NTCUD NTCUD	UDL56 UDL56	31.54 42.38	196.47 196.47	36.96 36.96	18.80 18.80	7.19 7.19						
 	4 Wire Unbundled Digital Loop 56 Kbps - Zone 3 4 Wire Unbundled Digital Loop 64 Kbps - Zone 1	1	1	NTCUD	UDL56	42.38 25.81	196.47	36.96	18.80	7.19						
	4 Wire Unbundled Digital Loop 64 Kbps - Zone 2	†	2	NTCUD	UDL64	31.54	196.47	36.96	18.80	7.19						
	4 Wire Unbundled Digital Loop 64 Kbps - Zone 3	1	3	NTCUD	UDL64	42.38	196.47	36.96	18.80	7.19						
	Switch-As-Is Conversion rate per UNE Loop, Single LSR, (per		T								1	1				
—	DS0) Suitab As la Conversion rate per LINE Lean Spreadchast (per	1		NTCUD	URESL		6.54	6.54								-
	Switch-As-Is Conversion rate per UNE Loop, Spreadsheet, (per DS0)			NTCUD	URESP		6.54	6.54			1	1				
	Unbundled Loop Service Rearrangement, change in loop facility,	1		505	5		0.04	0.04								
1 1	per circuit	1	1	NTCUD	UREWO		101.95	49.66	1	1]	Ì

UNBUNDLE	ED NETWORK ELEMENTS - Georgia												Att: 2 Exh: A			
CATEGORY	RATE ELEMENTS	Interim	Zone	BCS	usoc			RATES(\$)			Svc Order Submitted Elec per LSR	Svc Order Submitted Manually per LSR	Incremental Charge - Manual Svc Order vs. Electronic- 1st	Incremental Charge - Manual Svc Order vs. Electronic- Add'l	Incremental Charge - Manual Svc Order vs. Electronic- Disc 1st	Incremental Charge - Manual Svc Order vs. Electronic- Disc Add'l
						Rec	Nonrec		Nonrecurring					Rates(\$)		
				NITONO NITONO			First	Add'l	First	Add'l	SOMEC	SOMAN	SOMAN	SOMAN	SOMAN	SOMAN
	Order Coordination for Specified Conversion Time (per LSR)			NTCVG, NTCUD, NTCD1	OCOSL		57.73									
End-to-End Te	sting			111051	00002		07.70									
MAINTENANC	E OF SERVICE															
	Maintenance of Service Charge, Basic Time, per half hour			UDC, UEA, UDL, UDN, USL, UAL, UHL, UCL, NTCVG, NTCUD, NTCD1, U1TD1, U1TD3, U1TDX, UTD1, UDD3, ULDD3, ULDD3, ULDD3, ULDDX, UNC1X, UNC3X, UNC1X, UNC3X, UNC1X,	MVVBT		80.00	55.00								
	Maintenance of Service Charge, Overtime, per half hour			ULDD3, ULDDX, ULDS1, ULDVX, UNC1X, UNC3X, UNCDX, UNCSX, UNCVX, ULS UDC, UEA, UDL, UDN, USL, UAL, UHL, UCL, NTCVG,	MVVOT		90.00	65.00								
LOOP MODIFIC	Maintenance of Service Charge, Premium, per half hour			NTCUD, NTCD1, U1TD1, U1TD3, U1TDX, U1TS1, U1TVX, UDF, UDFCX, UDLSX, UE3, ULDD1, ULDD3, ULDDX, ULDS1, ULDVX, ULDS1, ULDVX, UNC1X, UNCSX, UNCDX, UNCSX, UNCVX, ULS	MVVPT		100.00	75.00								
LOCI WODIFIC				UAL, UHL, UCL,												
	Unbundled Loop Modification, Removal of Load Coils - 2 Wire pair less than or equal to 18k ft, per Unbundled Loop			UEQ, ULS, UEA, UEANL, UEPSR, UEPSB	ULM2L		29.97									
	Unbundled Loop Modification Removal of Load Coils - 4 Wire less	;														
	than or equal to 18K ft, per Unbundled Loop Unbundled Loop Modification Removal of Bridged Tap Removal, per Unbundled Loop			UHL, UCL, UEA UAL, UHL, UCL, UEQ, ULS, UEA, UEANL, UEPSR, UEPSB	ULM4L ULMBT		68.11 17.91									
SUB-LOOPS																
Sub-Lo	Sub-Loop - Per Cross Box Location - CLEC Feeder Facility Set-			UEANL, UEF	USBSA		255.51									
	Sub-Loop - Per Cross Box Location - Per 25 Pair Panel Set-Up			UEANL, UEF	USBSB		7.29									

UNBUNDLE	D NETWORK ELEMENTS - Georgia												Att: 2 Exh: A			
CATEGORY	RATE ELEMENTS	Interim	Zone	BCS	usoc			RATES(\$)				Svc Order Submitted Manually per LSR	Incremental Charge - Manual Svc Order vs. Electronic- 1st	Incremental Charge - Manual Svc Order vs. Electronic- Add'I	Incremental Charge - Manual Svc Order vs. Electronic- Disc 1st	Incremental Charge - Manual Svc Order vs. Electronic- Disc Add'l
						Rec	Nonrec		Nonrecurring					Rates(\$)		
	0.505 1.5 33					Neo	First	Add'l	First	Add'l	SOMEC	SOMAN	SOMAN	SOMAN	SOMAN	SOMAN
	Sub-Loop - Per Building Equipment Room - CLEC Feeder Facility Set-Up			UEANL	USBSC		174.92									
h h	Sub-Loop - Per Building Equipment Room - Per 25 Pair Panel Set-			OLANE	00000		174.32									
	Up			UEANL	USBSD		51.56									
	Unbundled Sub-Loops, Riser Cable, 2-Wire per Loop, Working and	i		LIEANI	HODBO	0.74	00.40	0.05	0.00	0.04						
	Spare Loop Activation Unbundled Sub-Loops, Riser Cable, 4-Wire per Loop, Working and		 	UEANL	USBRC	3.71	28.43	3.85	2.20	0.01						
	Spare Loop Activation	1		UEANL	USBRD	7.90	31.04	4.79	2.27	0.01						
	Sub-Loop Distribution Per 2-Wire Analog Voice Grade Loop -															
	Zone 1		1	UEANL	USBN2	7.45	28.43	3.85	2.20	0.01						
	Sub-Loop Distribution Per 2-Wire Analog Voice Grade Loop - Zone 2		2	UEANL	USBN2	11.18	28.43	3.85	2.20	0.01						
	Sub-Loop Distribution Per 2-Wire Analog Voice Grade Loop -			OLIVIE	CODINE	11.10	20.40	0.00	2.20	0.01						
	Zone 3		3	UEANL	USBN2	21.46	28.43	3.85	2.20	0.01						
	Sub-Loop Distribution Per 4-Wire Analog Voice Grade Loop -		1	LIEANI	LIODALA	0.04	04.04	4.70	0.07	0.04						
 	Zone 1 Sub-Loop Distribution Per 4-Wire Analog Voice Grade Loop -		1 1	UEANL	USBN4	6.91	31.04	4.79	2.27	0.01						
	Zone 2		2	UEANL	USBN4	10.98	31.04	4.79	2.27	0.01						
	Sub-Loop Distribution Per 4-Wire Analog Voice Grade Loop -															
	Zone 3		3	UEANL	USBN4	20.32	31.04	4.79	2.27	0.01						
	Order Coordination for Unbundled Sub-Loops, per sub-loop pair			UEANL	USBMC		18.90	18.90								
	Sub-Loop 2-Wire Intrabuilding Network Cable (INC)			UEANL	USBR2	3.71	28.43	3.85	2.20	0.01						
	Order Coordination for Unbundled Sub-Loops, per sub-loop pair			UEANL UEANL	USBMC USBR4	7.90	18.90 31.04	18.90	0.07	0.04						
-	Sub-Loop 4-Wire Intrabuilding Network Cable (INC)		 	UEANL	USBR4	7.90	31.04	4.79	2.27	0.01						
	Order Coordination for Unbundled Sub-Loops, per sub-loop pair			UEANL	USBMC		18.90	18.90								
	Loop Testing - Basic 1st Half Hour			UEANL	URET1		26.64	0.00								
	Loop Testing - Basic Additional Half Hour		1	UEANL	URETA		15.15	15.15		0.04						
-	2 Wire Copper Unbundled Sub-Loop Distribution - Zone 1 2 Wire Copper Unbundled Sub-Loop Distribution - Zone 2		2	UEF UEF	UCS2X UCS2X	6.88 8.32	28.43 28.43	3.85 3.85	2.20 2.20	0.01						
	2 Wire Copper Unbundled Sub-Loop Distribution - Zone 3		3	UEF	UCS2X	10.26	28.43	3.85	2.20	0.01						
	Order Coordination for Unbundled Sub-Loops, per sub-loop pair			UEF	USBMC		18.90	18.90								
	4 Wire Copper Unbundled Sub-Loop Distribution - Zone 1 4 Wire Copper Unbundled Sub-Loop Distribution - Zone 2		1 2	UEF UEF	UCS4X UCS4X	7.55 7.12	31.04 31.04	4.79 4.79	2.27	0.01						
	4 Wire Copper Unburidled Sub-Loop Distribution - Zone 3		3	UEF	UCS4X	10.26	31.04	4.79	2.27	0.01						
										0.0.						
	Order Coordination for Unbundled Sub-Loops, per sub-loop pair			UEF	USBMC		18.90	18.90								
	Loop tagging Service Level 1, Unbundled Copper Loop, Non- Designed and Distribution Subloops			UEF, UEANL	URETL		8.92	0.88								
	Loop Testing - Basic 1st Half Hour		h	UEF	URET1		26.64	0.00								
	Loop Testing - Basic Additional Half Hour			UEF	URETA		15.15	15.15								
Unbun	dled Sub-Loop Modification															
	Unbundled Sub-Loop Modification - 2-W Copper Dist Load			UEF	ULM2X		0.00	0.00	1							
-	Coil/Equip Removal per 2-W PR Unbundled Sub-loop Modification - 4-W Copper Dist Load	1	\vdash	UEF	ULIVIZX		0.00	0.00	+		1					
	Coil/Equip Removal per 4-W PR			UEF	ULM4X		0.00	0.00	1							
	Unbundled Loop Modification, Removal of bridge Tap, per															
11-2	unbundled loop	1		UEF	ULMBT		0.00	0.00	L					<u> </u>		
Unbun	dled Network Terminating Wire (UNTW) Unbundled Network Terminating Wire (UNTW) per Pair	ı	, , ,	UENTW	UENPP	0.5325	25.10	12.27								
Netwo	rk Interface Device (NID)			OLI41 VV	OLIVII	0.0020	20.10	12.21			1		l	1	l	ı
	Network Interface Device (NID) - 1-2 lines			UENTW	UND12		32.82	20.67								
	Network Interface Device (NID) - 1-6 lines			UENTW	UND16		55.97	43.82								
	Network Interface Device Cross Connect - 2 W Network Interface Device Cross Connect - 4W	-	\vdash	UENTW UENTW	UNDC2 UNDC4		2.45 2.45	2.45 2.45	-							
UNE OTHER. I	PROVISIONING ONLY - NO RATE	1		OLIVIV	OINDO4		2.40	2.40	—							
						I										

UNBUNDLE	D NETWORK ELEMENTS - Georgia												Att: 2 Exh: A			
CATEGORY	RATE ELEMENTS	Interim	Zone	BCS	USOC		Names	RATES(\$)	Nonrecurring	Discounces	Svc Order Submitted Elec per LSR		Incremental Charge - Manual Svc Order vs. Electronic- 1st	Incremental Charge - Manual Svc Order vs. Electronic- Add'I	Incremental Charge - Manual Svc Order vs. Electronic- Disc 1st	Charge -
						Rec	Nonrec First	Add'l	First	Add'l	SOMEC	SOMAN	SOMAN	Rates(\$) SOMAN	SOMAN	SOMAN
				UAL, UCL, UDC, UDL, UDN, UEA, UHL, UEANL, UEF, UEQ, UENTW, NTCVG, NTCUD,				Addi	FIISL	Auu	SOWIEC	SUMAN	SOMAN	SOMAN	SOMAN	SOWAN
\vdash	Unbundled Contact Name, Provisioning Only - no rate		-	NTCD1, USL, USL, NTCD1	UNECN	0.00	0.00									
\vdash	Unbundled DS1 Loop - Superframe Format Option - no rate Unbundled DS1 Loop - Expanded Superframe Format option - no			USL, NICDI	CCOSF	<u> </u>	0.00									-
	rate			USL, NTCD1	CCOEF		0.00									
	NID - Dispatch and Service Order for NID installation			UENTW	UNDBX	0.00	0.00									
	UNTW Circuit Establishment, Provisioning Only - No Rate			UENTW	UENCE	0.00	0.00									
LOOP MAKE-U	P Loop Makeup - Preordering Without Reservation, per working or spare facility queried (Manual). Loop Makeup - Preordering With Reservation, per spare facility			UMK	UMKLW		15.18	15.18								
	queried (Manual). Loop MakeupWith or Without Reservation, per working or spare			UMK	UMKLP		19.83	19.83								
	facility queried (Mechanized)			UMK	UMKMQ		0.823	0.823								
LINE SPLITTIN																
END US	SER ORDERING-CENTRAL OFFICE BASED			UEPSR UEPSB	UREOS	0.61					1	1	1	1	1	
\vdash	Line Splitting - per line activation DLEC owned splitter Line Splitting - per line activation BST owned - physical			UEPSR UEPSB	UREOS	0.0197	34.43	22.35	10.38	7.34						
	Line Splitting - per line activation BST owned - physical			UEPSR UEPSB	UREBV	0.0188	34.43	22.35	10.38	7.34						
END U	SER ORDERING - REMOTE SITE LINE SPLITTING	l		02. 01. 02. 02	ONEDY	0.0100	0 11 10	22.00	10.00	7.01	l .	l .				
	Remote Site Shared Loop Line Activation for End Users - CLEC Owned Splitter			UEPSR UEPSB	URERS	0.61	57.13	23.12	7.11	7.11						
	Remote Site Shared Loop - Subsequent Activity - CLEC Owned Splitter			UEPSR UEPSB	URERA		54.10	21.46								
	IDLED EXCHANGE ACCESS LOOP															
2-WIRE	ANALOG VOICE GRADE LOOP				1						1	1	1	ı	1	_
	Remote Site 2 Wire Analog Voice Grade Loop -Service Level 1- Line Splitting - CLEC Owned Splitter - Zone 1 Remote Site 2 Wire Analog Voice Grade Loop -Service Level 1-		1	UEPSR UEPSB	UEARS	6.52	28.46	3.85	2.20	0.01						
	Line Splitting - CLEC Owned Splitter - Zone 2 Remote Site 2 Wire Analog Voice Grade Loop -Service Level 1-		2	UEPSR UEPSB	UEARS	10.18	28.46	3.85	2.20	0.01						
	Line Splitting - CLEC Owned Splitter - Zone 3		3	UEPSR UEPSB	UEARS	19.51	28.46	3.85	2.20	0.01						
UNE Lo	pop Rates for Line Splitting (In Ga. PSC ordered the line splitting			natch the lower port-												
$\vdash \vdash \vdash$	2-Wire Voice Grade Loop (SL1) for Line Splitting - Zone 1		1	UEPSR UEPSB	UEALS	10.98	10.04	7.35	1.37	1.28						├
 	2-Wire Voice Grade Loop (SL1) for Line Splitting - Zone 1 2-Wire Voice Grade Loop (SL1) for Line Splitting - Zone 2		2	UEPSR UEPSB UEPSR UEPSB	UEABS UEALS	10.98 16.30	10.04 10.04	7.35 7.35	1.37 1.37	1.28 1.28	-	-				
 	2-Wire Voice Grade Loop (SL1) for Line Splitting - Zone 2 2-Wire Voice Grade Loop (SL1) for Line Splitting - Zone 2		2	UEPSR UEPSB	UEABS	16.30	10.04	7.35	1.37	1.28					1	†
	2-Wire Voice Grade Loop (SL1) for Line Splitting - Zone 3	i	3	UEPSR UEPSB	UEALS	34.73	10.04	7.35	1.37	1.28						
PHYSK	2-Wire Voice Grade Loop (SL1)for Line Splitting - Zone 3 CAL COLLOCATION	ı	3	UEPSR UEPSB	UEABS	34.73	10.04	7.35	1.37	1.28						
	Physical Collocation-2 Wire Cross Connects (Loop) for Line Splitting			UEPSR UEPSB	PE1LS	0.0202	0.00	0.00								
VIRTUA	AL COLLOCATION Virtual Collocation-2 Wire Cross Connects (Loop) for Line Splitting			UEPSR UEPSB	VE1LS	0.0192	0.00	0.00	0.00	0.00						
	HARING						0.00	0.00	0.00	0.00	l	l	I	1	I	
	The Line Sharing monthly recurring rates for all installations co ERS-CENTRAL OFFICE BASED	mpleted	on or a			•	1				<u> </u>	<u> </u>		1		
+	Line Sharing Splitter, per System 96 Line Capacity		1	ULS	ULSDA	117.18	243.66	0.00	90.11	0.00	 	 				
 	Line Sharing Splitter, per System 24 Line Capacity Line Sharing Splitter, Per System, 8 Line Capacity			ULS ULS	ULSDB ULSD8	29.30 9.77	243.66 243.66	0.00	90.11 90.11	0.00						
	Line Sharing-DLEC Owned Splitter in CO-CFA activaton-deactivation (per LSOD)			ULS	ULSDG	5.11	72.34	0.00	68.76	0.00						
LINE SHARING				020	02020		. 2.04	2.00	55.76	0.00						
	SER ORDERING-CENTRAL OFFICE BASED LINE SHARING															
	Line Sharing - per Line Activation (BST Owned splitter)			ULS	ULSDC	0.61	10.51	7.70	7.00	4.20						
	Line Sharing - per Line Activation (BST Owned splitter)			ULS	ULSDT	6.50	24.53	0.00	12.26	0.00						
	Line Sharing - per Subsequent Activity per Line Rearrangement(BST Owned Splitter			ULS	ULSDS		48.91	17.86	22.87	2.28						

UNBUNDLE	D NETWORK ELEMENTS - Georgia												Att: 2 Exh: A			
CATEGORY	RATE ELEMENTS	Interim	Zone	BCS	usoc		M	RATES(\$)		Di	Svc Order Submitted Elec per LSR		Incremental Charge - Manual Svc Order vs. Electronic- 1st	Incremental Charge - Manual Svc Order vs. Electronic- Add'I	Incremental Charge - Manual Svc Order vs. Electronic- Disc 1st	Incremental Charge - Manual Svc Order vs. Electronic- Disc Add'l
			1			Rec	Nonred First	urring Add'l	Nonrecurring First	Add'l	SOMEC	SOMAN	SOMAN	Rates(\$) SOMAN	SOMAN	SOMAN
—	Line Sharing - per Subsequent Activity per Line						11131	Addi	11131	Auu	SOME	JOINAIN	JONAN	JONAN	JONAN	JOINAIN
	Rearrangement(BST Owned Splitter			ULS	ULSCS		36.23	13.23	16.94	1.69						i
	Line Sharing - per Line Activation (DLEC owned Splitter)			ULS	ULSCC		29.88	16.28	12.08	7.34						
	Line Sharing - per Line Activation (DLEC owned Splitter)			ULS	ULSCT		29.88	16.28	12.08	7.34						
	TE SITE HIGH FREQUENCY SPECTRUM															
SPLITI	TERS-REMOTE SITE		1 1	111.0	LILODD	04.04	00.05		0474	Т	1	1	1	1	1	
	Remote Site Line Share BellSouth Owned Splitter, 24 Port Remote Site Line Share Line Activationfor End User Served at	<u> </u>	+ -	ULS	ULSRB	31.64	90.65		64.74							
	RS, BST Splitter			ULS	ULSRT		43.54	17.28	6.82	3.82						i .
	Remote Site Line Share Cable Pair Activation CLEC Owned at RS			OLO	OLOIVI		45.54	17.20	0.02	3.02						—
	and Deactivation			ULS	ULSTG		75.02		47.17							i
	MAINTENANCE															
	No Trouble Found - per 1/2 hour increments - Basic						80.00	0.00								
	No Trouble Found - per 1/2 hour increments - Overtime						120.00	0.00								
	No Trouble Found - per 1/2 hour increments - Premium						160.00	0.00								
	DEDICATED TRANSPORT	<u> </u>														L
INTER	OFFICE CHANNEL - DEDICATED TRANSPORT Interoffice Channel - 2-Wire Voice Grade - per mile			U1TVX	1L5XX	0.0059	-		1	1				1		
\vdash	Interoffice Channel - 2-Wire Voice Grade - per fille Interoffice Channel - 2-Wire Voice Grade - Facility Termination		1	U1TVX	U1TV2	13.15	48.41	19.46	16.56	4.99						+
 	Interoffice Channel - 2-Wire Voice Grade - Facility Termination Interoffice Channel - 2-Wire Voice Grade Rev Bat per mile	1	+ - 1	U1TVX	1L5XX	0.0059	40.41	19.40	10.50	4.99						
	Interestince Originals 2 wine voice Grade Nev But. per fillie		1 1	OTTVX	TEOXIX	0.0000										
	Interoffice Channel - 2-Wire VG Rev Bat Facility Termination			U1TVX	U1TR2	13.15	48.41	19.46	16.56	4.99						i
	Interoffice Channel - 4-Wire Voice Grade - per mile			U1TVX	1L5XX	0.0059										
	Interoffice Channel - 4- Wire Voice Grade - Facility Termination			U1TVX	U1TV4	11.01	48.41	19.46	16.56	4.99						1
	Interoffice Channel - 56 kbps - per mile			U1TDX	1L5XX	0.0059										1
	Interoffice Channel - 56 kbps - Facility Termination			U1TDX	U1TD5	8.00	48.41	19.46	16.56	4.99						
	Interoffice Channel - 64 kbps - per mile	-	1	U1TDX	1L5XX	0.0059	10.11	10.10	10.50	4.00						+
	Interoffice Channel - 64 kbps - Facility Termination Interoffice Channel - DS1 - per mile		1 -	U1TDX U1TD1	U1TD6 1L5XX	8.00 0.1199	48.41	19.46	16.56	4.99						
 	Interoffice Channel - DS1 - Facility Termination	1	+ - 1	U1TD1	U1TF1	34.93	110.92	80.20	31.33	21.71						
	Interoffice Channel - DS3 - per mile			U1TD3	1L5XX	2.63	110.32	00.20	31.33	21.71						
	Interoffice Channel - DS3 - Facility Termination		1 1	U1TD3	U1TF3	349.42	320.16	86.24	66.71	52.76						
	Interoffice Channel - STS-1 - per mile			U1TS1	1L5XX	2.63			****							
	Interoffice Channel - STS-1 - Facility Termination			U1TS1	U1TFS	366.43	320.16	86.24	66.71	52.76						
UNBU	NDLED DARK FIBER															
	Dark Fiber - Interoffice Transport, Per Four Fiber Strands, Per															ſ
	Route Mile Or Fraction Thereof			UDF, UDFCX	1L5DF	24.17										1
	Dark Fiber - Interoffice Transport, Per Four Fiber Strands, Per															i
LUCULOADAGE	Route Mile Or Fraction Thereof TY UNBUNDLED LOCAL LOOP		+ +	UDF, UDFCX	UDF14	-	1,774.79	89.66	73.57	18.69						+
HIGH CAPACII	TS-1 UNBUNDLED LOCAL LOOP - Stand Alone		1 1		l				l	l		l .	l		l	1
20 0/0	DS3 Unbundled Local Loop - per mile			UE3	1L5ND	11.40										f .
	DS3 Unbundled Local Loop - Facility Termination			UE3	UE3PX	258.44	1,751.51	131.77	112.80	75.81						
	STS-1Unbundled Local Loop - per mile			UDLSX	1L5ND	11.40	,									
	STS-1 Unbundled Local Loop - Facility Termination			UDLSX	UDLS1	349.42	1,751.51	131.77	112.80	75.81						
	XTENDED LINK (EELs)															
Netwo	rk Elements Used in Combinations															
	2-Wire VG Loop (SL2) in Combination - Zone 1		1	UNCVX	UEAL2	13.32	195.75	36.35	18.40	6.86						
	2-Wire VG Loop (SL2) in Combination - Zone 2	-	2	UNCVX	UEAL2 UEAL2	18.66	195.75	36.35	18.40	6.86 6.86						+
	2-Wire VG Loop (SL2) in Combination - Zone 3 4-Wire Analog Voice Grade Loop in Combination - Zone 1		3	UNCVX	UEAL2	36.33 21.04	195.75 195.75	36.35 36.35	18.40 18.40	6.86						
 	4-Wire Analog Voice Grade Loop in Combination - Zone 1	1	2	UNCVX	UEAL4	24.49	195.75	36.35	18.40	6.86						
	4-Wire Analog Voice Grade Loop in Combination - Zone 3		3	UNCVX	UEAL4	33.40	195.75	36.35	18.40	6.86				1		
	2-Wire ISDN Loop in Combination - Zone 1		1	UNCNX	U1L2X	22.73	195.75	36.35	18.40	6.86			İ	İ		
	2-Wire ISDN Loop in Combination - Zone 2	<u>L_</u>	2	UNCNX	U1L2X	29.11	195.75	36.35	18.40	6.86						
	2-Wire ISDN Loop in Combination - Zone 3		3	UNCNX	U1L2X	46.42	195.75	36.35	18.40	6.86						
	4-Wire 56Kbps Digital Grade Loop in Combination - Zone 1		1	UNCDX	UDL56	25.81	195.75	36.35	18.40	6.86						
\vdash	4-Wire 56Kbps Digital Grade Loop in Combination - Zone 2	<u> </u>	2	UNCDX	UDL56	31.54	195.75	36.35	18.40	6.86						
\vdash	4-Wire 56Kbps Digital Grade Loop in Combination - Zone 3	 	3	UNCDX	UDL56	42.38	195.75	36.35	18.40	6.86			ļ	ļ		
\vdash	4-Wire 64Kbps Digital Grade Loop in Combination - Zone 1		1	UNCDX	UDL64	25.81	195.75	36.35	18.40	6.86				 		
\vdash	4-Wire 64Kbps Digital Grade Loop in Combination - Zone 2	1	2	UNCDX	UDL64	31.54	195.75	36.35	18.40	6.86			-		-	
-	4-Wire 64Kbps Digital Grade Loop in Combination - Zone 3	1	3	UNCDX	UDL64	42.38	195.75	36.35	18.40	6.86			-	 	-	
	4-Wire DS1 Digital Loop in Combination - Zone 1	<u> </u>	1 1	UNC1X	USLXX	49.41	209.25	70.37	37.87	6.86		l	l	l .	l	<u> </u>

UNBUNDLE	D NETWORK ELEMENTS - Georgia												Att: 2 Exh: A			
CATEGORY	RATE ELEMENTS	Interim	Zone	BCS	usoc			RATES(\$)			Svc Order Submitted Elec per LSR	Svc Order Submitted Manually per LSR	Incremental Charge - Manual Svc Order vs. Electronic- 1st	Incremental Charge - Manual Svc Order vs. Electronic- Add'I	Incremental Charge - Manual Svc Order vs. Electronic- Disc 1st	Incremental Charge - Manual Svc Order vs. Electronic- Disc Add'l
						Rec	Nonred		Nonrecurring					Rates(\$)		
						1100	First	Add'l	First	Add'l	SOMEC	SOMAN	SOMAN	SOMAN	SOMAN	SOMAN
	4-Wire DS1 Digital Loop in Combination - Zone 2		2	UNC1X	USLXX	52.55	209.25	70.37	37.87	6.86						
	4-Wire DS1 Digital Loop in Combination - Zone 3		3	UNC1X	USLXX	68.40	209.25	70.37	37.87	6.86						
	DS3 Local Loop in combination - per mile	1		UNC3X	1L5ND	11.40										ļ
	DS3 Local Loop in combination - Facility Termination			UNC3X	UE3PX	258.44	1,259.23	628.22	41.49	20.74						
	STS-1 Local Loop in combination - per mile			UNCSX	1L5ND	11.40	4.050.00		44.40	00.74						
	STS-1 Local Loop in combination - Facility Termination Interoffice Channel in combination - 2-wire VG - per mile		-	UNCSX	UDLS1 1L5XX	349.42 0.0059	1,259.23	628.22	41.49	20.74						
	Interoffice Channel in combination - 2-wire VG - per mile Interoffice Channel in combination - 2-wire VG - Facility			UNCVX	1L5XX	0.0059										-
	Termination			UNCVX	U1TV2	13.15	66.47	33.57	43.38	27.57						
	Interoffice Channel in combination - 4-wire VG - per mile	1		UNCVX	1L5XX	0.0059	00.47	33.37	43.30	21.51						
	Interoffice Channel in combination - 4-wire VG - per fille	1		UNCVA	ILSAA	0.0059										
	Termination			UNCVX	U1TV4	10.78	66.47	33.57	43.38	27.57						
	Interoffice Channel in combination - 4-wire 56 kbps - per mile	1	1 -	UNCDX	1L5XX	0.0059	55.47	55.57	45.56	27.57				1		†
	Interoffice Channel in combination - 4-wire 56 kbps - Facility	1		0.102/	120707	0.0000										
] [Termination			UNCDX	U1TD5	8.00	66.47	33.57	43.38	27.57						
	Interoffice Channel in combination - 4-wire 64 kbps - per mile			UNCDX	1L5XX	0.0059										
	Interoffice Channel in combination - 4-wire 64 kbps - Facility															
	Termination			UNCDX	U1TD6	8.00	66.47	33.57	43.38	27.57						
	Interoffice Channel in combination - DS1 - per mile			UNC1X	1L5XX	0.1199										
	Interoffice Channel in combination - DS1 Facility Termination			UNC1X	U1TF1	34.93	87.67	45.69	43.76	27.95						
	Interoffice Channel in combination - DS3 - per mile			UNC3X	1L5XX	2.63										
	Interoffice Channel in combination - DS3 - Facility Termination			UNC3X	U1TF3	349.42	325.59	76.99	49.51	32.85						
	Interoffice Channel in combination - STS-1 - per mile			UNCSX	1L5XX	2.63										
	Interoffice Channel in combination - STS-1 Facility Termination			UNCSX	U1TFS	366.43	325.59	76.99	49.51	32.85						ļ
	ETWORK ELEMENTS															
Optiona	al Features & Functions:	,				1							1		1	т
	Clear Channel Capability Extended Frame Option - per DS1			U1TD1, ULDD1.UNC1X	CCOEF		0.00									
 	Clear Charmer Capability Extended Frame Option - per DS1	+		U1TD1.	CCOEF		0.00									
	Clear Channel Capability Super FrameOption - per DS1			ULDD1,UNC1X	CCOSF		0.00									
	Clear Channel Capability (SF/ESF) Option - Subsequent Activity -			ULDD1, U1TD1.	00001		0.00				-					†
	per DS1	1		UNC1X, USL	NRCCC		184.62	23.78	2.03	0.79						
	56.501			U1TD3, ULDD3,	1111000		101.02	20.70	2.00	0.70						
	C-bit Parity Option - Subsequent Activity - per DS3	i		UE3, UNC3X	NRCC3		218.74	7.66	0.7591	0.00						
	DS1/DS0 Channel System			UNC1X	MQ1	71.23	86.01	0.00	0.00	0.00						
	DS3/DS1Channel System			UNC3X, UNCSX	MQ3	124.39	0.00	0.00	0.00	0.00						1
	Voice Grade COCI in combination			UNCVX	1D1VG	0.479	27.30	2.90	16.85	1.04						
	Voice Grade COCI - for 2W-SL2 & 4W Voice Grade Local Loop			UEA	1D1VG	0.479	27.30	2.90	16.85	1.04						
	Voice Grade COCI - for connection to a channelized DS1 Local															
	Channel in the same SWC as collocation			U1TUC	1D1VG	0.479	27.30	2.90	16.85	1.04						ļ
	OCU-DP COCI (2.4-64kbs) in combination	1		UNCDX	1D1DD	1.02	27.30	2.90		1.04						ļ
\vdash	OCU-DP COCI (2.4-64kbs) - for Unbundled Digital Loop	-		UDL	1D1DD	1.02	27.30	2.90	16.85	1.04						├
]	OCU-DP COCI (2.4-64kbs) - for connection to a channelized DS1			LIATUD	1D1DD	1.02	07.00	2.90	10.0=	4.0.						
	Local Channel in the same SWC as collocation	1		U1TUD		1.02	27.30	2.90	16.85	1.04						
	2-wire ISDN COCI (BRITE) in combination 2-wire ISDN COCI (BRITE) - for a Local Loop		-	UNCNX	UC1CA UC1CA	1.70	27.30 27.30	2.90	16.85 16.85	1.04 1.04						
-	2-wire ISDN COCI (BRITE) - for connection to a channelized DS1	1		UDIN	UCICA	1.70	27.30	2.90	10.00	1.04	 					-
	Local Channel in the same SWC as collocation			U1TUB	UC1CA	1.70	27.30	2.90	16.85	1.04						
	DS1 COCI in combination	1		UNC1X	UC1D1	7.50	27.30	2.90	16.85	1.04						+
	DS1 COCI - for Stand Alone Local Channel	 		ULDD1	UC1D1	7.50	27.30	2.90	16.85	1.04	†			 		†
	DS1 COCI - for Stand Alone Interoffice Channel	1		U1TD1	UC1D1	7.50	27.30	2.90	16.85	1.04						
	DS1 COCI - for DS1 Local Loop			USL, NTCD1	UC1D1	7.50	27.30	2.90	16.85	1.04				İ		
	DS1 COCI - for connection to a channelized DS1 Local Channel in			-, -												
	the same SWC as collocation	<u> </u>		U1TUA	UC1D1	7.50	27.30	2.90	16.85	1.04	<u> </u>			<u> </u>		
				UNCVX, UNCDX, UNC1X, UNC3X, UNCSX, UDFCX, XDH1X, HFQC6,												
	Wholesale - UNE, Switch-As-Is Conversion Charge			XDD2X, XDV6X, XDDFX, XDD4X, HFRST, UNCNX	UNCCC		5.69	5.69	6.60	6.60						

l	ED NETWORK ELEMENTS - Georgia												Att: 2 Exh: A			
CATEGORY	RATE ELEMENTS	Interim	Zone	BCS	usoc		Names	RATES(\$)	Nonrecurring	Diagonat	Svc Order Submitted Elec per LSR	Svc Order Submitted Manually per LSR	Incremental Charge - Manual Svc Order vs. Electronic- 1st	Incremental Charge - Manual Svc Order vs. Electronic- Add'I	Incremental Charge - Manual Svc Order vs. Electronic- Disc 1st	Incremental Charge - Manual Svc Order vs. Electronic- Disc Add'l
— —					-	Rec	Nonrec First	Add'l	First	Add'l	SOMEC	SOMAN	SOMAN	Rates(\$)	SOMAN	SOMAN
	Unbundled Misc Rate Element, SNE SAI, Single Network Element - Switch As Is Non-recurring Charge, per circuit (LSR)			U1TVX, U1TDX, U1TD1, U1TD3, U1TS1, UDF, UE3	URESL		5.69	5.69	6.60	6.60	SOWIEC	SOWAN	SOMAN	SOMAN	SOMAN	SOWAN
	Unbundled Misc Rate Element, SNE SAI, Single Network Element - Switch As Is Non-recurring Charge, incremental charge per circuit			U1TVX, U1TDX, U1TD1, U1TD3,	UKESL		5.09	5.09	6.60	6.60						
	on a spreadsheet	i		U1TS1, UDF, UE3	URESP		5.69	5.69	6.60	6.60						
Acces	ss to DCS - Customer Reconfiguration (FlexServ)															
	Customer Reconfiguration Establishment						1.40		1.63							
	DS1 DCS Termination with DS0 Switching					20.08	24.87	18.91	15.02	11.94						
	DS1 DCS Termination with DS1 Switching					7.24	18.16	12.19	11.13	8.05						
	DS3 DCS Termination with DS1 Switching					128.34	24.87	18.91	15.02	11.94						
Node	(SynchroNet)													1	1	
<u> </u>	Node per month			UNCDX	UNCNT	13.98										
Servic	ce Rearrangements		1											1	1	
	NRC - Change in Facility Assignment per circuit Service Rearrangement	I		U1TVX, U1TDX, U1TUC, U1TUD, U1TUB, ULDVX, ULDDX, UNCVX, UNCDX, UNC1X U1TVX, U1TDX,	URETD		100.91	42.97								
	NRC - Change in Facility Assignment per circuit Project Management (added to CFA per circuit if project managed)			U1TUC, U1TUD, U1TUB, ULDVX, ULDDX, UNCVX, UNCDX, UNC1X	URETB		3.68	3.68								
	NRC - Order Coordination Specific Time - Dedicated Transport			UNC1X, UNC3X	OCOSR		18.89	18.89								
COMMINGLIN	IG			·												
				UNC1X, UNC3X, UNCSX, U1TD1, U1TD3, U1TS1, UE3, UDLSX, U1TVX, U1TDX, U1TUB, ULDVX,												
	Commingling Authorization			ULDD1, ULDD3, ULDS1	CMGAU	0.00	0.00	0.00	0.00	0.00						
Comm	Commingling Authorization mingled (UNE part of single bandwidth circuit and interfaces)			ULDD1, ULDD3, ULDS1	CMGAU	0.00	0.00	0.00	0.00	0.00						
Comm	mingled (UNE part of single bandwidth circuit and interfaces)			ULDS1										<u> </u>		
Comn	mingled (UNE part of single bandwidth circuit and interfaces) Commingled VG COCI				CMGAU 1D1VG 1D1DD	0.00 0.479 1.02	27.30 27.30	0.00 2.90 2.90	0.00 16.85 16.85	1.04 1.04						
Comn	mingled (UNE part of single bandwidth circuit and interfaces)			ULDS1 XDV2X XDV6X XDD4X	1D1VG 1D1DD UC1CA	0.479	27.30	2.90 2.90 2.90	16.85	1.04 1.04 1.04						
Comn	mingled (UNE part of single bandwidth circuit and interfaces) Commingled VG COCI Commingled Digital COCI Commingled ISDN COCI Commingled ISDN COCI Commingled 2-wire VG Interoffice Channel			XDV2X XDV6X XDD4X XDV2X	1D1VG 1D1DD UC1CA U1TV2	0.479 1.02 1.70 13.15	27.30 27.30 27.30 66.47	2.90 2.90 2.90 33.57	16.85 16.85 16.85 43.38	1.04 1.04 1.04 27.57						
Comm	mingled (UNE part of single bandwidth circuit and interfaces) Commingled VG COCI Commingled Digital COCI Commingled ISDN COCI Commingled ISDN COCI Commingled 4-wire VG Interoffice Channel Commingled 4-wire VG Interoffice Channel			XDV2X XDV6X XDD4X XDD4X XDV2X XDV6X	1D1VG 1D1DD UC1CA U1TV2 U1TV4	0.479 1.02 1.70 13.15 10.78	27.30 27.30 27.30 66.47 66.47	2.90 2.90 2.90 33.57 33.57	16.85 16.85 16.85 43.38 43.38	1.04 1.04 1.04 27.57 27.57						
Comm	mingled (UNE part of single bandwidth circuit and interfaces) Commingled VG COCI Commingled Digital COCI Commingled ISDN COCI Commingled 2-wire VG Interoffice Channel Commingled 4-wire VG Interoffice Channel Commingled 56kbps Interoffice Channel			ULDS1 XDV2X XDV6X XDD4X XDV2X XDV6X XDV6X XDD4X	1D1VG 1D1DD UC1CA U1TV2 U1TV4 U1TD5	0.479 1.02 1.70 13.15 10.78 8.00	27.30 27.30 27.30 66.47 66.47 66.47	2.90 2.90 2.90 33.57 33.57 33.57	16.85 16.85 16.85 43.38 43.38 43.38	1.04 1.04 1.04 27.57 27.57 27.57						
Comn	mingled (UNE part of single bandwidth circuit and interfaces) Commingled VG COCI Commingled Digital COCI Commingled ISDN COCI Commingled ISDN COCI Commingled 4-wire VG Interoffice Channel Commingled 4-wire VG Interoffice Channel			ULDS1 XDV2X XDV6X XDD4X XDV2X XDV6X XDV6X XDD4X XDD4X XDD4X	1D1VG 1D1DD UC1CA U1TV2 U1TV4	0.479 1.02 1.70 13.15 10.78	27.30 27.30 27.30 66.47 66.47	2.90 2.90 2.90 33.57 33.57	16.85 16.85 16.85 43.38 43.38	1.04 1.04 1.04 27.57 27.57						
Comn	mingled (UNE part of single bandwidth circuit and interfaces) Commingled VG COCI Commingled Digital COCI Commingled ISDN COCI Commingled 2-wire VG Interoffice Channel Commingled 4-wire VG Interoffice Channel Commingled 56kbps Interoffice Channel Commingled 64kbps Interoffice Channel			ULDS1 XDV2X XDV6X XDD4X XDV2X XDV6X XDV6X XDD4X XDD4X XDD4X XDD4X XDV2X, XDV6X,	1D1VG 1D1DD UC1CA U1TV2 U1TV4 U1TD5 U1TD6	0.479 1.02 1.70 13.15 10.78 8.00 8.00	27.30 27.30 27.30 66.47 66.47 66.47	2.90 2.90 2.90 33.57 33.57 33.57	16.85 16.85 16.85 43.38 43.38 43.38	1.04 1.04 1.04 27.57 27.57 27.57						
Com	mingled (UNE part of single bandwidth circuit and interfaces) Commingled VG COCI Commingled Digital COCI Commingled ISDN COCI Commingled S-wire VG Interoffice Channel Commingled 4-wire VG Interoffice Channel Commingled 56kbps Interoffice Channel Commingled 64kbps Interoffice Channel Commingled Of Society Interoffice Channel Commingled Of Society Interoffice Channel Commingled Of Society Interoffice Channel Commingled VG/DSO Interoffice Channel			ULDS1 XDV2X XDV6X XDD4X XDD4X XDV2X XDV6X XDD4X XDD4X XDD4X XDD4X XDD4X XDD4X XDD4X	1D1VG 1D1DD UC1CA U1TV2 U1TV4 U1TD5 U1TD6	0.479 1.02 1.70 13.15 10.78 8.00 8.00	27.30 27.30 27.30 66.47 66.47 66.47 66.47	2.90 2.90 2.90 33.57 33.57 33.57	16.85 16.85 16.85 43.38 43.38 43.38 43.38	1.04 1.04 1.04 27.57 27.57 27.57						
Comn	mingled (UNE part of single bandwidth circuit and interfaces) Commingled VG COCI Commingled Digital COCI Commingled ISDN COCI Commingled 2-wire VG Interoffice Channel Commingled 4-wire VG Interoffice Channel Commingled 56kbps Interoffice Channel Commingled 64kbps Interoffice Channel		1 2	ULDS1 XDV2X XDV6X XDD4X XDV2X XDV6X XDV6X XDD4X XDD4X XDD4X XDD4X XDV2X, XDV6X,	1D1VG 1D1DD UC1CA U1TV2 U1TV4 U1TD5 U1TD6	0.479 1.02 1.70 13.15 10.78 8.00 8.00	27.30 27.30 27.30 66.47 66.47 66.47	2.90 2.90 2.90 33.57 33.57 33.57	16.85 16.85 16.85 43.38 43.38 43.38	1.04 1.04 1.04 27.57 27.57 27.57						
Comm	mingled (UNE part of single bandwidth circuit and interfaces) Commingled VG COCI Commingled Digital COCI Commingled ISDN COCI Commingled 2-wire VG Interoffice Channel Commingled 4-wire VG Interoffice Channel Commingled 56kbps Interoffice Channel Commingled 64kbps Interoffice Channel Commingled VG/DS0 Interoffice Channel Commingled 2-wire Local Loop Zone 1			ULDS1 XDV2X XDV6X XDD4X XDD4X XDV2X XDV6X XDD4X XDD4X XDD4X XDD4X XDV2X, XDV6X, XDD4X XDV2X	1D1VG 1D1DD UC1CA U1TV2 U1TV4 U1TD5 U1TD6	0.479 1.02 1.70 13.15 10.78 8.00 8.00 0.0059 13.32	27.30 27.30 27.30 66.47 66.47 66.47 66.47	2.90 2.90 2.90 33.57 33.57 33.57 33.57	16.85 16.85 16.85 43.38 43.38 43.38 43.38	1.04 1.04 1.04 27.57 27.57 27.57 27.57						
Comn	mingled (UNE part of single bandwidth circuit and interfaces) Commingled VG COCI Commingled Digital COCI Commingled ISDN COCI Commingled 1-Wire VG Interoffice Channel Commingled 4-wire VG Interoffice Channel Commingled 4-wire VG Interoffice Channel Commingled 56kbps Interoffice Channel Commingled 56kbps Interoffice Channel Commingled VG/DS0 Interoffice Channel Commingled VG/DS0 Interoffice Channel Mileage Commingled 2-wire Local Loop Zone 1 Commingled 2-wire Local Loop Zone 2		2	ULDS1 XDV2X XDV6X XDD4X XDD4X XDV2X XDV6X XDD4X XDD4X XDD4X XDV2X, XDV6X, XDD4X XDV2X XDV2X XDV2X XDV2X XDV2X XDV2X XDV2X XDV2X XDV2X XDV6X	1D1VG 1D1DD UC1CA U1TV2 U1TV4 U1TD5 U1TD6 1L5XX UEAL2 UEAL2 UEAL2 UEAL2	0.479 1.02 1.70 13.15 10.78 8.00 8.00 0.0059 13.32 18.66 36.33 21.04	27.30 27.30 27.30 27.30 66.47 66.47 66.47 66.47 195.75	2.90 2.90 2.90 33.57 33.57 33.57 36.35 36.35 36.35 36.35	16.85 16.85 16.85 43.38 43.38 43.38 43.38 43.38 43.38	1.04 1.04 1.04 27.57 27.57 27.57 27.57 6.86 6.86 6.86 6.86						
Comn	mingled (UNE part of single bandwidth circuit and interfaces) Commingled VG COCI Commingled Digital COCI Commingled ISDN COCI Commingled Servier VG Interoffice Channel Commingled 4-wire VG Interoffice Channel Commingled 4-wire VG Interoffice Channel Commingled 56kbps Interoffice Channel Commingled 56kbps Interoffice Channel Commingled VG/DS0 Interoffice Channel Commingled VG/DS0 Interoffice Channel Mileage Commingled 2-wire Local Loop Zone 1 Commingled 2-wire Local Loop Zone 2 Commingled 2-wire Local Loop Zone 3 Commingled 4-wire Local Loop Zone 1 Commingled 4-wire Local Loop Zone 2 Commingled 4-wire Local Loop Zone 2		2 3 1 2	ULDS1 XDV2X XDV6X XDD4X XDD4X XDV2X XDD4X XDD4X XDD4X XDV2X XDV2X XDV2X XDV2X XDV2X XDV2X XDV2X XDV2X XDV2X XDV2X XDV6X XDV6X XDV6X	1D1VG 1D1DD UC1CA U1TV2 U1TV4 U1TD5 U1TD6 1L5XX UEAL2 UEAL2 UEAL2 UEAL4 UEAL4	0.479 1.02 1.70 13.15 10.78 8.00 8.00 0.0059 13.32 18.66 36.33 21.04	27.30 27.30 27.30 66.47 66.47 66.47 66.47 195.75 195.75 195.75 195.75	2.90 2.90 2.90 33.57 33.57 33.57 36.35 36.35 36.35 36.35 36.35	16.85 16.85 16.85 43.38 43.38 43.38 43.38 43.38 43.38	1.04 1.04 1.04 27.57 27.57 27.57 27.57 6.86 6.86 6.86 6.86 6.86 6.86						
Comn	mingled (UNE part of single bandwidth circuit and interfaces) Commingled VG COCI Commingled Digital COCI Commingled ISDN COCI Commingled Servie VG Interoffice Channel Commingled 4-wire VG Interoffice Channel Commingled 4-wire VG Interoffice Channel Commingled 56kbps Interoffice Channel Commingled 56kbps Interoffice Channel Commingled 64kbps Interoffice Channel Commingled VG/DS0 Interoffice Channel Mileage Commingled 2-wire Local Loop Zone 1 Commingled 2-wire Local Loop Zone 2 Commingled 4-wire Local Loop Zone 3 Commingled 4-wire Local Loop Zone 1 Commingled 4-wire Local Loop Zone 2 Commingled 4-wire Local Loop Zone 2 Commingled 4-wire Local Loop Zone 2		3 1 2 3	ULDS1 XDV2X XDV6X XDV6X XDD4X XDV2X XDV6X XDD4X XDD4X XDD4X XDV6X XDD4X XDV2X XDV2X XDV2X XDV2X XDV2X XDV2X XDV2X XDV2X XDV2X XDV6X XDV6X XDV6X XDV6X XDV6X	1D1VG 1D1DD UC1CA U1TV2 U1TV4 U1TD5 U1TD6 1L5XX UEAL2 UEAL2 UEAL2 UEAL4 UEAL4 UEAL4	0.479 1.02 1.70 13.15 10.78 8.00 8.00 0.0059 13.32 18.66 36.33 21.04 24.49 33.40	27.30 27.30 27.30 66.47 66.47 66.47 66.47 195.75 195.75 195.75 195.75	2.90 2.90 2.90 33.57 33.57 33.57 36.35 36.35 36.35 36.35 36.35 36.35	16.85 16.85 43.38 43.38 43.38 43.38 43.38 18.40 18.40 18.40 18.40	1.04 1.04 1.04 27.57 27.57 27.57 27.57 6.86 6.86 6.86 6.86 6.86 6.86						
Comm	mingled (UNE part of single bandwidth circuit and interfaces) Commingled VG COCI Commingled Digital COCI Commingled SIDN COCI Commingled 2-wire VG Interoffice Channel Commingled 4-wire VG Interoffice Channel Commingled 5-kbps Interoffice Channel Commingled 64kbps Interoffice Channel Commingled 50 Commingled 64kbps Interoffice Channel Commingled 50 Co		2 3 1 2 3 1	ULDS1 XDV2X XDV6X XDD4X XDD4X XDV2X XDV6X XDD4X XDD4X XDV2X, XDV6X, XDD4X XDV2X XDV2X XDV2X XDV2X XDV2X XDV2X XDV2X XDV6X XDV6X XDV6X XDV6X XDV6X XDV6X XDV6X XDV6X XDV6X XDV6X XDV6X XDV6X XDV6X XDV6X XDD4X	1D1VG 1D1DD UC1CA U1TV2 U1TV4 U1TD5 U1TD6 1L5XX UEAL2 UEAL2 UEAL2 UEAL4 UEAL4 UEAL4 UEAL4	0.479 1.02 1.70 13.15 10.78 8.00 8.00 0.0059 13.32 18.66 36.33 21.04 24.49 33.40 25.81	27.30 27.30 27.30 66.47 66.47 66.47 66.47 195.75 195.75 195.75 195.75 195.75	2.90 2.90 2.90 33.57 33.57 33.57 36.35 36.35 36.35 36.35 36.35 36.35	16.85 16.85 16.85 43.38 43.38 43.38 43.38 18.40 18.40 18.40 18.40 18.40	1.04 1.04 27.57 27.57 27.57 27.57 27.57						
Comn	mingled (UNE part of single bandwidth circuit and interfaces) Commingled VG COCI Commingled Digital COCI Commingled ISDN COCI Commingled Selvier VG Interoffice Channel Commingled 4-wire VG Interoffice Channel Commingled 56kbps Interoffice Channel Commingled 56kbps Interoffice Channel Commingled 4-wire Local Loop Zone 1 Commingled 2-wire Local Loop Zone 1 Commingled 2-wire Local Loop Zone 3 Commingled 4-wire Local Loop Zone 1 Commingled 4-wire Local Loop Zone 2 Commingled 4-wire Local Loop Zone 2 Commingled 4-wire Local Loop Zone 2 Commingled 4-wire Local Loop Zone 2 Commingled 4-wire Local Loop Zone 2 Commingled 4-wire Local Loop Zone 2 Commingled 56kbps Local Loop Zone 2 Commingled 56kbps Local Loop Zone 1 Commingled 56kbps Local Loop Zone 1 Commingled 56kbps Local Loop Zone 2		2 3 1 2 3 1 2	ULDS1 XDV2X XDV6X XDD4X XDD4X XDD4X XDD4X XDD4X XDV2X XDV2X XDV2X XDV2X XDV2X XDV2X XDV2X XDV2X XDV2X XDV2X XDV6X XDV6X XDV6X XDV6X XDV6X XDV6X XDV6X XDV6X XDV6X XDD4X	1D1VG 1D1DD UC1CA U1TV2 U1TV4 U1TD5 U1TD6 1L5XX UEAL2 UEAL2 UEAL2 UEAL4 UEAL4 UEAL4 UEAL4 UDL56	0.479 1.02 1.70 13.15 10.78 8.00 8.00 0.0059 13.32 18.66 36.33 21.04 24.49 33.40 25.81 31.54	27.30 27.30 27.30 66.47 66.47 66.47 66.47 195.75 195.75 195.75 195.75 195.75 195.75	2.90 2.90 2.90 33.57 33.57 33.57 33.57 36.35 36.35 36.35 36.35 36.35 36.35 36.35	16.85 16.85 16.85 43.38 43.38 43.38 43.38 43.38 43.38 18.40 18.40 18.40 18.40 18.40	1.04 1.04 27.57 27.57 27.57 27.57 6.86 6.86 6.86 6.86 6.86 6.86 6.86						
Comn	mingled (UNE part of single bandwidth circuit and interfaces) Commingled VG COCI Commingled Digital COCI Commingled ISDN COCI Commingled Selvie VG Interoffice Channel Commingled 4-wire VG Interoffice Channel Commingled 4-wire VG Interoffice Channel Commingled 56kbps Interoffice Channel Commingled 64kbps Interoffice Channel Commingled 64kbps Interoffice Channel Commingled 1-wire Local Loop Zone 1 Commingled 2-wire Local Loop Zone 2 Commingled 2-wire Local Loop Zone 2 Commingled 4-wire Local Loop Zone 3 Commingled 4-wire Local Loop Zone 1 Commingled 4-wire Local Loop Zone 2 Commingled 4-wire Local Loop Zone 3 Commingled 4-wire Local Loop Zone 3 Commingled 56kbps Local Loop Zone 1 Commingled 56kbps Local Loop Zone 1 Commingled 56kbps Local Loop Zone 2 Commingled 56kbps Local Loop Zone 2 Commingled 56kbps Local Loop Zone 2 Commingled 56kbps Local Loop Zone 2		2 3 1 2 3 1 2 3	ULDS1 XDV2X XDV6X XDV6X XDD4X XDV2X XDV6X XDD4X XDD4X XDD4X XDV2X XDV6X XDV2X XDV2X XDV2X XDV2X XDV2X XDV2X XDV2X XDV2X XDV2X XDV6X XDV6X XDV6X XDV6X XDV6X XDV6X XDV6X XDV6X XDV6X XDV6X XDV6X XDV6X XDV6X XDV6X XDD4X XDD4X	1D1VG 1D1DD UC1CA U1TV2 U1TV4 U1TD5 U1TD6 1L5XX UEAL2 UEAL2 UEAL2 UEAL4 UEAL4 UEAL4 UDL56 UDL56	0.479 1.02 1.70 13.15 10.78 8.00 8.00 0.0059 13.32 18.66 36.33 21.04 24.49 33.40 25.81 31.54 42.38	27.30 27.30 27.30 66.47 66.47 66.47 66.47 195.75 195.75 195.75 195.75 195.75 195.75 195.75	2.90 2.90 2.90 33.57 33.57 33.57 36.35 36.35 36.35 36.35 36.35 36.35 36.35 36.35 36.35	16.85 16.85 16.85 43.38 43.38 43.38 43.38 43.38 18.40 18.40 18.40 18.40 18.40 18.40	1.04 1.04 1.04 27.57 27.57 27.57 27.57 6.86 6.86 6.86 6.86 6.86 6.86 6.86 6.8						
Comr	mingled (UNE part of single bandwidth circuit and interfaces) Commingled VG COCI Commingled Digital COCI Commingled SibN COCI Commingled 2-wire VG Interoffice Channel Commingled 4-wire VG Interoffice Channel Commingled 5-wire VG Interoffice Channel Commingled 5-wire Local Local Complete Commingled 5-wire Local Local Local Local Commingled 2-wire Local Local Local Local Commingled 2-wire Local Local Local Local Commingled 2-wire Local Local Local Local Commingled 2-wire Local Local Local Local Commingled 4-wire Local Local Local Commingled 4-wire Local Local Local Commingled 4-wire Local Local Local Commingled 5-wire Local Local Local Commingled 5-wire Local Local Local Commingled 5-wire Local Local Local Commingled 5-wire Local Local Local Commingled 5-wire Local Local Local Commingled 5-wire Local Local Local Local Commingled 5-wire Local Local Local Local Commingled 5-wire Local Local Local Local Commingled 5-wire Local Local Local Local Commingled 5-wire Local Local Local Local Commingled 5-wire Local Local Local Local Commingled 5-wire Local Local Local Commingled 5-wire Local Local Local Commingled 5-wire Local Local Local Commingled 5-wire Local Local Local Commingled 5-wire Local Local Local Commingled 5-wire Local Local Commingled 5-wire Local Local Commingled 5-wire Local Local Commingled 5-wire Local Local Commingled 5-wire Local Commingled 5		2 3 1 2 3 1 2 3 1	ULDS1 XDV2X XDV6X XDD4X XDV2X XDV2X XDV6X XDD4X XDD4X XDV2X XDV2X XDV2X XDV2X XDV2X XDV2X XDV2X XDV2X XDV2X XDV2X XDV2X XDV6X XDV6X XDV6X XDV6X XDV6X XDV6X XDV6X XDV6X XDD4X XDD4X XDD4X XDD4X	1D1VG 1D1DD UC1CA U1TV4 U1TD5 U1TD6 1L5XX UEAL2 UEAL2 UEAL2 UEAL4 UEAL4 UEAL4 UEAL4 UDL56 UDL56 UDL56 UDL56	0.479 1.02 1.70 13.15 10.78 8.00 8.00 0.0059 13.32 18.66 36.33 21.04 24.49 33.40 25.81 31.54	27.30 27.30 27.30 66.47 66.47 66.47 66.47 195.75 195.75 195.75 195.75 195.75 195.75 195.75 195.75	2.90 2.90 2.90 33.57 33.57 36.35 36.35 36.35 36.35 36.35 36.35 36.35 36.35 36.35	16.85 16.85 43.38 43.38 43.38 43.38 43.38 18.40 18.40 18.40 18.40 18.40 18.40 18.40	1.04 1.04 27.57 27.57 27.57 27.57 27.57 6.86 6.86 6.86 6.86 6.86 6.86 6.86 6.8						
Comr	mingled (UNE part of single bandwidth circuit and interfaces) Commingled VG COCI Commingled Digital COCI Commingled ISDN COCI Commingled SDN COCI Commingled 4-wire VG Interoffice Channel Commingled 4-wire VG Interoffice Channel Commingled 56kbps Interoffice Channel Commingled 56kbps Interoffice Channel Commingled VG/DSO Interoffice Channel Commingled VG/DSO Interoffice Channel Mileage Commingled 2-wire Local Loop Zone 1 Commingled 2-wire Local Loop Zone 2 Commingled 2-wire Local Loop Zone 3 Commingled 4-wire Local Loop Zone 1 Commingled 4-wire Local Loop Zone 2 Commingled 4-wire Local Loop Zone 2 Commingled 56kbps Local Loop Zone 2 Commingled 56kbps Local Loop Zone 2 Commingled 56kbps Local Loop Zone 2 Commingled 56kbps Local Loop Zone 2 Commingled 56kbps Local Loop Zone 2 Commingled 56kbps Local Loop Zone 2 Commingled 56kbps Local Loop Zone 3 Commingled 66kbps Local Loop Zone 3 Commingled 66kbps Local Loop Zone 3 Commingled 64kbps Local Loop Zone 3 Commingled 64kbps Local Loop Zone 3 Commingled 64kbps Local Loop Zone 1 Commingled 64kbps Local Loop Zone 2		2 3 1 2 3 1 2 3 1 2	ULDS1 XDV2X XDV6X XDD4X XDV6X XDD4X XDD4X XDD4X XDV2X XDV2X XDV2X XDV2X XDV2X XDV2X XDV2X XDV2X XDV2X XDV2X XDV2X XDV2X XDV2X XDV2X XDV2X XDV2X XDV2X XDV2X XDV6X XDV6X XDV6X XDD4X XDD4X XDD4X XDD4X XDD4X XDD4X	1D1VG 1D1DD UC1CA U1TV2 U1TV4 U1TD5 U1TD6 1L5XX UEAL2 UEAL2 UEAL2 UEAL4 UEAL4 UEAL4 UEAL4 UDL56 UDL56 UDL56 UDL64	0.479 1.02 1.70 13.15 10.78 8.00 8.00 0.0059 13.32 18.66 36.33 21.04 24.49 33.40 25.81 31.54	27.30 27.30 27.30 66.47 66.47 66.47 66.47 195.75 195.75 195.75 195.75 195.75 195.75 195.75 195.75	2.90 2.90 2.90 33.57 33.57 33.57 33.57 36.35 36.35 36.35 36.35 36.35 36.35 36.35 36.35 36.35 36.35	16.85 16.85 16.85 43.38 43.38 43.38 43.38 43.38 43.38 18.40 18.40 18.40 18.40 18.40 18.40 18.40	1.04 1.04 27.57 27.57 27.57 27.57 27.57 6.86 6.86 6.86 6.86 6.86 6.86 6.86 6.8						
Comr	mingled (UNE part of single bandwidth circuit and interfaces) Commingled VG COCI Commingled Digital COCI Commingled ISDN COCI Commingled Sidne of Interoffice Channel Commingled 4-wire VG Interoffice Channel Commingled 4-wire VG Interoffice Channel Commingled 56kbps Interoffice Channel Commingled 64kbps Interoffice Channel Commingled Cawire Local Loop Zone 1 Commingled 2-wire Local Loop Zone 2 Commingled 2-wire Local Loop Zone 2 Commingled 2-wire Local Loop Zone 3 Commingled 4-wire Local Loop Zone 1 Commingled 4-wire Local Loop Zone 2 Commingled 4-wire Local Loop Zone 2 Commingled 4-wire Local Loop Zone 3 Commingled 4-wire Local Loop Zone 3 Commingled 56kbps Local Loop Zone 2 Commingled 56kbps Local Loop Zone 3 Commingled 56kbps Local Loop Zone 2 Commingled 56kbps Local Loop Zone 3 Commingled 56kbps Local Loop Zone 3 Commingled 64kbps Local Loop Zone 1 Commingled 64kbps Local Loop Zone 1 Commingled 64kbps Local Loop Zone 2 Commingled 64kbps Local Loop Zone 2 Commingled 64kbps Local Loop Zone 2 Commingled 64kbps Local Loop Zone 2 Commingled 64kbps Local Loop Zone 2 Commingled 64kbps Local Loop Zone 2		2 3 1 2 3 1 2 3 1 2 3 1 2 3 1 2 3 3	ULDS1 XDV2X XDV6X XDV6X XDD4X XDV2X XDV6X XDD4X XDD4X XDD4X XDD4X XDV2X XDV2X XDV2X XDV2X XDV2X XDV2X XDV2X XDV2X XDV2X XDV2X XDV2X XDV6X XDV6X XDV6X XDV6X XDV6X XDV6X XDV6X XDV6X XDV6X XDV6X XDD4X XDD4X XDD4X XDD4X XDD4X XDD4X XDD4X	1D1VG 1D1DD UC1CA U1TV2 U1TV4 U1TD5 U1TD6 1L5XX UEAL2 UEAL2 UEAL2 UEAL4 UEAL4 UDL56 UDL56 UDL56 UDL64 UDL64	0.479 1.02 1.70 13.15 10.78 8.00 8.00 0.0059 13.32 18.66 36.33 21.04 24.49 33.40 25.81 31.54 42.38 25.81 31.54 42.38	27.30 27.30 27.30 66.47 66.47 66.47 66.47 195.75 195.75 195.75 195.75 195.75 195.75 195.75 195.75	2.90 2.90 2.90 33.57 33.57 33.57 36.35 36.35 36.35 36.35 36.35 36.35 36.35 36.35 36.35 36.35	16.85 16.85 43.38 43.38 43.38 43.38 43.38 43.38 18.40 18.40 18.40 18.40 18.40 18.40 18.40 18.40	1.04 1.04 27.57 27.57 27.57 27.57 27.57 6.86 6.86 6.86 6.86 6.86 6.86 6.86 6.8						
Comr	mingled (UNE part of single bandwidth circuit and interfaces) Commingled VG COCI Commingled Digital COCI Commingled SibN COCI Commingled 2-wire VG Interoffice Channel Commingled 4-wire VG Interoffice Channel Commingled 4-wire VG Interoffice Channel Commingled 56kbps Interoffice Channel Commingled 56kbps Interoffice Channel Commingled VG/DS0 Interoffice Channel Commingled 2-wire Local Loop Zone 1 Commingled 2-wire Local Loop Zone 2 Commingled 2-wire Local Loop Zone 3 Commingled 4-wire Local Loop Zone 3 Commingled 4-wire Local Loop Zone 1 Commingled 4-wire Local Loop Zone 2 Commingled 4-wire Local Loop Zone 1 Commingled 56kbps Local Loop Zone 2 Commingled 56kbps Local Loop Zone 2 Commingled 56kbps Local Loop Zone 2 Commingled 56kbps Local Loop Zone 3 Commingled 56kbps Local Loop Zone 3 Commingled 64kbps Local Loop Zone 1 Commingled 64kbps Local Loop Zone 1 Commingled 64kbps Local Loop Zone 1 Commingled 64kbps Local Loop Zone 2 Commingled 64kbps Local Loop Zone 2 Commingled 56kbps Local Loop Zone 3 Commingled 56kbps Local Loop Zone 3 Commingled 56kbps Local Loop Zone 3 Commingled 56kbps Local Loop Zone 3 Commingled 56kbps Local Loop Zone 3 Commingled 56kbps Local Loop Zone 3 Commingled 56kbps Local Loop Zone 1		2 3 1 2 3 1 2 3 1 2 3 1 2 3 1 2 3	ULDS1 XDV2X XDV6X XDD4X XDD4X XDD4X XDD4X XDD4X XDV2X XDV2X XDV2X XDV2X XDV2X XDV2X XDV2X XDV2X XDV2X XDV2X XDV2X XDV2X XDV2X XDV6X XDV6X XDV6X XDV6X XDV6X XDD4X XDD4X XDD4X XDD4X XDD4X XDD4X XDD4X XDD4X XDD4X XDD4X XDD4X XDD4X XDD4X XDD4X	1D1VG 1D1DD UC1CA U1TV2 U1TV4 U1TD5 U1TD6 1L5XX UEAL2 UEAL2 UEAL2 UEAL4 UEAL4 UEAL4 UEAL4 UDL56 UDL56 UDL56 UDL64 UDL64 UDL64 UDL64 UDL64 UDL64	0.479 1.02 1.70 13.15 10.78 8.00 8.00 0.0059 13.32 18.66 36.33 21.04 24.49 33.40 24.49 33.40 25.81 31.54 42.38 25.81 31.54	27.30 27.30 27.30 66.47 66.47 66.47 66.47 195.75 195.75 195.75 195.75 195.75 195.75 195.75 195.75 195.75	2.90 2.90 2.90 33.57 33.57 33.57 36.35 36.35 36.35 36.35 36.35 36.35 36.35 36.35 36.35 36.35 36.35	16.85 16.85 43.38 43.38 43.38 43.38 43.38 18.40 18.40 18.40 18.40 18.40 18.40 18.40 18.40	1.04 1.04 27.57 27.57 27.57 27.57 27.57 6.86 6.86 6.86 6.86 6.86 6.86 6.86 6.8						
Comr	mingled (UNE part of single bandwidth circuit and interfaces) Commingled VG COCI Commingled Digital COCI Commingled ISDN COCI Commingled Sibn COCI Commingled Sibn COCI Commingled Sibn COCI Commingled Sibn CoCI Commingled Sibn CoCI Commingled Sibn Interoffice Channel Commingled Sibn Interoffice Channel Commingled Sibn Interoffice Channel Commingled Sibn Interoffice Channel Commingled Sibn Interoffice Channel Commingled Sibn Interoffice Channel Commingled Sibn Sibn Interoffice Channel Commingled Sibn Interoffice Channel Commingled Sibn Local Loop Zone 2 Commingled Sibn Local Loop Zone 3 Commingled Sibn Local Loop Zone 1 Commingled Sibn Local Loop Zone 2 Commingled Sibn Local Loop Zone 3 Commingled Sibn Local Loop Zone 2 Commingled Sibn Local Loop Zone 1 Commingled Sibn Local Loop Zone 2 Commingled Sibn Local Loop Zone 2 Commingled Sibn Local Loop Zone 3 Commingled Sibn Local Loop Zone 2 Commingled Sibn Local Loop Zone 3 Commingled Sibn Local Loop Zone 3 Commingled Sibn Local Loop Zone 2 Commingled Sibn Local Loop Zone 2 Commingled Sibn Local Loop Zone 3 Commingled Sibn Local Loop Zone 2 Commingled Sibn Local Loop Zone 3 Commingled Sibn Local Loop Zone 2 Commingled Sibn Local Loop Zone 2 Commingled Sibn Local Loop Zone 2 Commingled Sibn Local Loop Zone 2		2 3 1 2 3 1 2 3 1 2 3 1 2 3 1 2 3 1 2	ULDS1 XDV2X XDV6X XDD4X XDV6X XDD4X XDD4X XDD4X XDV2X XDV2X XDV2X XDV2X XDV2X XDV2X XDV2X XDV2X XDV2X XDV2X XDV2X XDV2X XDV2X XDV2X XDV2X XDV6X XDV6X XDV6X XDV6X XDD4X	1D1VG 1D1DD UC1CA U1TV2 U1TV4 U1TD5 U1TD6 1L5XX UEAL2 UEAL2 UEAL4 UEAL4 UEAL4 UDL56 UDL56 UDL64 UD	0.479 1.02 1.70 13.15 10.78 8.00 8.00 0.0059 13.32 18.66 36.33 21.04 24.49 33.40 25.81 42.38 42.38 42.38 42.38 42.38	27.30 27.30 27.30 66.47 66.47 66.47 66.47 195.75 195.75 195.75 195.75 195.75 195.75 195.75 195.75 195.75 195.75	2.90 2.90 2.90 33.57 33.57 33.57 33.57 36.35 36.35 36.35 36.35 36.35 36.35 36.35 36.35 36.35 36.35 36.35 36.35 36.35	16.85 16.85 16.85 43.38 43.38 43.38 43.38 43.38 43.38 18.40 18.40 18.40 18.40 18.40 18.40 18.40 18.40	1.04 1.04 27.57 27.57 27.57 27.57 27.57 6.86 6.86 6.86 6.86 6.86 6.86 6.86 6.8						
Comr	mingled (UNE part of single bandwidth circuit and interfaces) Commingled VG COCI Commingled Digital COCI Commingled ISDN COCI Commingled ISDN COCI Commingled Selvie VG Interoffice Channel Commingled 4-wire VG Interoffice Channel Commingled 4-wire VG Interoffice Channel Commingled Selvie Interoffice Channel Commingled Selvie Interoffice Channel Commingled Selvie Interoffice Channel Commingled Selvie Interoffice Channel Mileage Commingled Selvie Interoffice Channel Mileage Commingled Selvie Interoffice Channel Mileage Commingled Selvie Interoffice Channel Mileage Commingled Selvie Interoffice Channel Mileage Commingled Selvie Interoffice Channel Mileage Commingled Selvie Interoffice Channel Mileage Commingled Selvie Interoffice Channel Mileage Commingled Selvie Interoffice Channel Commingled Selvie Interoffice Channel Interoffice Interoffice Channel Intero		2 3 1 2 3 1 2 3 1 2 3 1 2 3 1 2 3	ULDS1 XDV2X XDV6X XDV6X XDD4X XDV2X XDV6X XDD4X XDD4X XDD4X XDV2X XDV2X XDV2X XDV2X XDV2X XDV2X XDV2X XDV2X XDV2X XDV2X XDV2X XDV6X XDV6X XDV6X XDV6X XDV6X XDV6X XDV6X XDV6X XDV6X XDD4X	1D1VG 1D1DD UC1CA U1TV2 U1TV4 U1TD5 U1TD6 1L5XX UEAL2 UEAL2 UEAL2 UEAL4 UEAL4 UDL56 UDL56 UDL64 UDL64 UDL64 UDL64 UDL64 UDL64 UDL64 UDL64 UDL64 UDL64 UDL64 UDL64 UDL2X UL	0.479 1.02 1.70 13.15 10.78 8.00 8.00 0.0059 13.32 18.66 36.33 21.04 24.49 33.40 25.81 31.54 42.38 22.73 29.11 46.62	27.30 27.30 27.30 66.47 66.47 66.47 66.47 195.75 195.75 195.75 195.75 195.75 195.75 195.75 195.75 195.75 195.75	2.90 2.90 2.90 33.57 33.57 33.57 36.35 36.35 36.35 36.35 36.35 36.35 36.35 36.35 36.35 36.35 36.35 36.35 36.35	16.85 16.85 43.38 43.38 43.38 43.38 43.38 18.40 18.40 18.40 18.40 18.40 18.40 18.40 18.40 18.40	1.04 1.04 27.57 27.57 27.57 27.57 27.57 27.57 6.86 6.86 6.86 6.86 6.86 6.86 6.86 6.8						
Comr	mingled (UNE part of single bandwidth circuit and interfaces) Commingled VG COCI Commingled Digital COCI Commingled SibN COCI Commingled 2-wire VG Interoffice Channel Commingled 4-wire VG Interoffice Channel Commingled 56kbps Interoffice Channel Commingled 56kbps Interoffice Channel Commingled 56kbps Interoffice Channel Commingled 2-wire Local Loop Zone 1 Commingled 2-wire Local Loop Zone 1 Commingled 2-wire Local Loop Zone 2 Commingled 2-wire Local Loop Zone 3 Commingled 4-wire Local Loop Zone 3 Commingled 4-wire Local Loop Zone 1 Commingled 4-wire Local Loop Zone 2 Commingled 56kbps Local Loop Zone 3 Commingled 56kbps Local Loop Zone 1 Commingled 56kbps Local Loop Zone 1 Commingled 56kbps Local Loop Zone 1 Commingled 56kbps Local Loop Zone 2 Commingled 64kbps Local Loop Zone 3 Commingled 64kbps Local Loop Zone 1 Commingled 64kbps Local Loop Zone 2 Commingled 64kbps Local Loop Zone 1 Commingled 64kbps Local Loop Zone 2 Commingled 55bN Local Loop Zone 1 Commingled 55bN Local Loop Zone 1 Commingled 55bN Local Loop Zone 1 Commingled 55bN Local Loop Zone 1 Commingled 15bN Local Loop Zone 1 Commingled 15bN Local Loop Zone 2 Commingled 15bN Local Loop Zone 2 Commingled 15bN Local Loop Zone 3 Commingled 15bN Local Loop Zone 3 Commingled 15bN Local Loop Zone 3 Commingled 15bN Local Loop Zone 3 Commingled 15bN Local Loop Zone 3 Commingled 15bN Local Loop Zone 3 Commingled 15bN Local Loop Zone 3 Commingled 15bN Local Loop Zone 3 Commingled 15bN Local Loop Zone 3 Commingled 15bN Local Loop Zone 3 Commingled 15bN Local Loop Zone 3 Commingled 15bN Local Loop Zone 3 Commingled 15bN Local Loop Zone 3 Commingled 15bN Local Loop Zone 3 Commingled 15bN Local Loop Zone 3 Commingled 15bN Local Loop Zone 3 Commingled 15bN Local Loop Zone 3		2 3 1 2 3 1 2 3 1 2 3 1 2 3 1 2 3 1 2	ULDS1 XDV2X XDV6X XDD4X XDD4X XDD4X XDD4X XDD4X XDV2X XDV2X XDV2X XDV2X XDV2X XDV2X XDV2X XDV2X XDV2X XDV2X XDV2X XDV2X XDV2X XDV6X XDV6X XDV6X XDV6X XDV6X XDV6X XDD4X	1D1VG 1D1DD UC1CA U1TV2 U1TV4 U1TD5 U1TD6 1L5XX UEAL2 UEAL2 UEAL2 UEAL4 UEAL4 UEAL4 UEAL4 UDL56 UDL56 UDL56 UDL64	0.479 1.02 1.70 13.15 10.78 8.00 8.00 0.0059 13.32 18.66 36.33 21.04 24.49 33.40 25.81 31.54 42.38 25.81 31.54 42.38 22.73 29.11 46.42 7.50	27.30 27.30 27.30 66.47 66.47 66.47 66.47 195.75 195.75 195.75 195.75 195.75 195.75 195.75 195.75 195.75 195.75 195.75 195.75	2.90 2.90 2.90 33.57 33.57 33.57 36.35 36.35 36.35 36.35 36.35 36.35 36.35 36.35 36.35 36.35 36.35 36.35	16.85 16.85 16.85 43.38 43.38 43.38 43.38 43.38 18.40	1.04 1.04 27.57 27.57 27.57 27.57 27.57 27.57 6.86 6.86 6.86 6.86 6.86 6.86 6.86 6.8						
Comr	mingled (UNE part of single bandwidth circuit and interfaces) Commingled VG COCI Commingled Digital COCI Commingled ISDN COCI Commingled ISDN COCI Commingled Selvie VG Interoffice Channel Commingled 4-wire VG Interoffice Channel Commingled 4-wire VG Interoffice Channel Commingled Selvie Interoffice Channel Commingled Selvie Interoffice Channel Commingled Selvie Interoffice Channel Commingled Selvie Interoffice Channel Mileage Commingled Selvie Interoffice Channel Mileage Commingled Selvie Interoffice Channel Mileage Commingled Selvie Interoffice Channel Mileage Commingled Selvie Interoffice Channel Mileage Commingled Selvie Interoffice Channel Mileage Commingled Selvie Interoffice Channel Mileage Commingled Selvie Interoffice Channel Mileage Commingled Selvie Interoffice Channel Commingled Selvie Interoffice Channel Interoffice Interoffice Channel Intero		2 3 1 2 3 1 2 3 1 2 3 1 2 3 1 2 3 1 2	ULDS1 XDV2X XDV6X XDV6X XDD4X XDV2X XDV6X XDD4X XDD4X XDD4X XDV2X XDV2X XDV2X XDV2X XDV2X XDV2X XDV2X XDV2X XDV2X XDV2X XDV2X XDV6X XDV6X XDV6X XDV6X XDV6X XDV6X XDV6X XDV6X XDV6X XDD4X	1D1VG 1D1DD UC1CA U1TV2 U1TV4 U1TD5 U1TD6 1L5XX UEAL2 UEAL2 UEAL2 UEAL4 UEAL4 UDL56 UDL56 UDL64 UDL64 UDL64 UDL64 UDL64 UDL64 UDL64 UDL64 UDL64 UDL64 UDL64 UDL64 UDL2X UL	0.479 1.02 1.70 13.15 10.78 8.00 8.00 0.0059 13.32 18.66 36.33 21.04 24.49 33.40 25.81 31.54 42.38 22.73 29.11 46.62	27.30 27.30 27.30 66.47 66.47 66.47 66.47 195.75 195.75 195.75 195.75 195.75 195.75 195.75 195.75 195.75 195.75	2.90 2.90 2.90 33.57 33.57 33.57 36.35 36.35 36.35 36.35 36.35 36.35 36.35 36.35 36.35 36.35 36.35 36.35 36.35	16.85 16.85 43.38 43.38 43.38 43.38 43.38 18.40 18.40 18.40 18.40 18.40 18.40 18.40 18.40 18.40	1.04 1.04 27.57 27.57 27.57 27.57 27.57 27.57 6.86 6.86 6.86 6.86 6.86 6.86 6.86 6.8						

CATEGORY RATE ELEMENTS Interim Zone BCS USOC RATES(\$) Sv C Order Submitted Submitted Elec Manually per LSR Per LSR Order Submitted Charge - Manually per LSR Order vs. Flectronic-1st Add'I Disc 1st Dis	UNBUNDI	ED NETWORK ELEMENTS - Georgia												Att: 2 Exh: A			
ATECONY BATE ELEMENTS Name Section Secti	CINDONDE		1				l					Svc Order	Svc Order		Incremental	Incremental	Incremental
APPLICATE Part Pa																	Charge -
AFFECRATE AMERITS Series Description D																	
	CATECORY	DATE ELEMENTS	Interior	7	DCC	HEOC			DATEC(\$)								Manual Svc
1	CALEGORY	RATE ELEMENTS	interim	Zone	ВСЭ	USUC			KAI ES(\$)			per LSR	per LSR				Order vs.
Commission Com																	Electronic-
Commission Discrete Commission Discrete														1st	Add'l	Disc 1st	Disc Add'l
Commission Discrete Commission Discrete			-					Manage		_ N	Discount	1		000	D-1(ft)		
CommodeD Color Loop Zero 1			-				Rec										
Committed St. Local Loop Bone 2 2 X011 X USAX 2528 20.25 70.27 72.77 6.66		0 : 1 1 1 1 1 1 7 1			VBILLIV		10.11					SOMEC	SOMAN	SOMAN	SOMAN	SOMAN	SOMAN
Commission (Statistical Conference of Conf																	
Commanged Cision Local Local Michago 1670.00 10.007																	
Commission 15% Local L				3													
Commissed Contenting								1,751.51	131.77	112.80	75.81						
Commission District Course System PECCE MG2 134.78 20.00 2									101 ==	440.00	75.04						
Communique Dis Streetine, Contreal Mode 1970CB 11172 346.42 35.50 76.98 46.51 35.65																	
Commissing STS- Internotific Characteristics Commissing STS- Internotific Characteristics Commissing STS- Internotific Characteristics Commissing Characteristics Commission Charact																	
Committed STS Interestics Cherred IFRST UTTS 360.43 325.99 70.99 69.51 32.88								325.59	76.99	49.51	32.85						
Committed Dist Plant - Information Course Missings MPRST 1,555.7 2,24 7																	
Commission Clark Filer - Insertifice Treason, Fire Four Filter HEQU, LLDP 24.17 17.74.79 88.66 73.67 18.69								325.59	76.99	49.51	32.85						
Strace, 2r Rount Mile Of Fraction Tresport, Per Four Floor HEGOL 11,00° 24,177 15,00° 15,00° 10,0					HFRST	1L5XX	2.63										
Commission Filter - Internation Tearring			1							İ		1			I		
Strands, Per Route Mile Of Feation Tenders HEOQU. UDF14 1,772.79 89.68 73.57 18.69			1		HEQDL	1L5DF	24.17]	1]		
MURE to Commissiple Conversion Tracking			1								1	1			1		
SPA to Commended Conversion Tracking																	
Author Del Distrita LOOP - COMMINGLING			1														
A-Wee DS Digital Loop - Common					XDH1X, HFQC6	CMGSP	0.00	0.00	0.00	0.00	0.00						
H-Wire DS 1 Digital Logo - Zone 1																	
A-Wise DS 1 Digital Logo - Zone 2	4-WIR																
H-Wire DST Digital Loop - Zone 3 3 271CX 271UK 9.50 27.730 2.50 1.685 1.04		4-Wire DS1 Digital Loop - Zone 1		1	271CX	271UC	85.97	211.72	72.42	38.20	7.19						
H-Wire DST Digital Loop - Zone 3 3 271CX 271UK 9.50 27.730 2.50 1.685 1.04		4-Wire DS1 Digital Loop - Zone 2		2	271CX	271UC	81.27	211.72	72.42	38.20	7.19						
Central Office Interface Charmet 271CX 271UK 9.50 27.30 2.90 16.88 1.04					271CX	271UC	128.28	211.72	72.42	38.20	7.19						
Switch As is convenion: Spreadwise 271CX URESP 6.54 6.54					271CX	271UK	9.50	27.30	2.90	16.85	1.04						
Switch As is convenion: Spreadwise 271CX URESP 6.54 6.54							6.54				-						
Estended Superfarme					271CX	URESP	6.54	6.54									
Contact Name					271CX	CCOEF		0.00									
Contact Name		Superframe			271CX	CCOSE		0.00									
LPR Ouery Service		Order Coordination Time Specific			271CX	OCOSL	25.00										
LINP Crising Per quary		Contact Name			271CX	UNECN		0.00									
LINP Charge Per query	LNP Query Se																
I.NP Service Establishment Manual 12,48 11.09							0.0008034										
INP Service Provisioning with Point Code Establishment								12.49		11.09							
Service Establishment per CLEC per End User Account 9PBDC 9PBEU 1,825.00									293.68		184.91						
911 PBX LOCATE DATABASE CAPABILITY	911 PBX LOC																
Service Establishment per CLEC per End User Account											ı						
Changes to TN Range or Customer Profile 9PBDC 9PBTN 182.67					9PBDC	9PBEU		1.825.00				1					
Per Telephone Number (Monthly)			1														
Change Company (Service Provider) ID			1				0,07					İ			i		
PBX Locate Service Support per CLEC (Monthit)			1				5.57	536.23		1					1		
Service Order Charge 9PBDC 9PBDC 11.73			1				176.96	300.20		 		1			1		
See Att 3 See			1				170.00	11 73		1					1		
See Att 3 DS1 Interoffice Channel Facility Termination (271 standalone)	911 P	BX LOCATE TRANSPORT COMPONENT	-1		J. 550	J. 200		11.75		•							
DS1 Interoffice Channel Facility Termination (271 standalone)																	
DS1 Interoffice Channel Facility Termination (271 standalone)																	
DS1 Interoffice Channel per mile (271 standalone)		DS1 Interoffice Channel Facility Termination (271 standalone)	1		U1TD1	271UA	44 04	110.92	80.20	31 33	21 71	1			1		
DS3 Interoffice Channel Facility Termination (271 standalone)	 		1					110.92	55.20	01.00	21.71	1					
DS3 Interoffice Channel per mile (271 standalone)	 		+	1				320.16	86.34	66 71	52.76	 			 		
DS3 Local Loop Facility Termination (271 standalone)	H		+					320.10	00.24	00.71	52.76	1			1		
DS3 Local Loop per mile (271 standalone)	 		+	-				1 751 54	404 77	440.00	75.04	1			-		
DS1 Interoffice Channel Facility Termination (271 part combination) UNC1X 271UA 44.04 110.92 80.20 31.33 21.71	 		+	1				1,751.51	131.77	112.80	75.81	1			-		
Combination Combination	 		+	1	UES	ILONG	13.47			-	-	1			-		
DS1 Interoffice Channel per mile (271 part in combination)			1		LINICAV	271114	44.04	440.00	00.00	24.00	24.74	1					
DS3 Interoffice Channel Facility Termination (271 part in combination)	 		+	1				110.92	60.20	31.33	21./1	1			-		
Combination UNC3X 271NA 440.53 320.16 86.24 66.71 52.76	 		+	1	UNUTA	ILOUB	0.1417			-	-	1			-		
DS3 Interoffice Channel per mile (271 part in combination)			1		LINICOV	271114	440.50	220.40	06.04	66.74	E0.70	1					
DS3/DS1 Channel System (271 part in combination)	 		+	1				320.16	00.24	00.71	52.76	1			-		
DS3 Local Loop Facility Termination (271 part in combination)			+					0.00	0.00	0.00	0.00	 					
DS3 Local Loop per mile (271 part in combination)			1														
DS1 Local Loop in combination (271 part in combination) 1 UNC1X 271UC 85.97 209.25 70.37 37.87 6.86			1					1,/51.51	131.77	112.80	/5.81	 					
DS1 Local Loop in combination (271 part in combination) 2 UNC1X 271UC 81.27 209.25 70.37 37.87 6.86			1					000 0-	=0.5-			 					
DS1 Local Loop in combination (271 part in combination) 3 UNC1X 271UC 128.28 209.25 70.37 37.87 6.86	L														 		
	L														 		
US1 CUCI (2/1 part in combination)	 		1												ļ		
		DS1 COCI (271 part in combination)	_		UNC1X	271UK	9.50	27.30	2.90	16.85	1.04	ļ					
				<u> </u>													L

UNBUNDLE	D NETWORK ELEMENTS - Georgia												Att: 2 Exh: A			
											Svc Order	Svc Order	Incremental	Incremental	Incremental	Incremental
											Submitted	Submitted	Charge -	Charge -	Charge -	Charge -
					USOC						Elec	Manually	Manual Svc	Manual Svc	Manual Svc	Manual Svc
CATEGORY	EGORY RATE ELEMENTS Interim Zone BCS							RATES(\$)			per LSR	per LSR	Order vs.	Order vs.	Order vs.	Order vs.
													Electronic-	Electronic-	Electronic-	Electronic-
													1st	Add'l	Disc 1st	Disc Add'l
						Rec	Nonre	curring	Nonrecurring	Disconnect			oss	Rates(\$)		
				Nec	First	Add'l	First	Add'l	SOMEC	SOMAN	SOMAN	SOMAN	SOMAN	SOMAN		
Note: R	ates displaying an "I" in Interim column are interim as a result of	order.														

UNBU	NDLE	D NETWORK ELEMENTS - Kentucky												Att: 2 Exh: A			
220				$\overline{}$								Svc Order		Incremental	Incremental	Incremental	Incrementa
l				1								Submitted	Submitted	Charge -	Charge -	Charge -	Charge -
												Elec	Manually	Manual Svc	Manual Svc	Manual Svc	Manual Svo
CATEG	ORY	RATE ELEMENTS	Interim	Zone	BCS	USOC			RATES(\$)			per LSR	per LSR	Order vs.	Order vs.	Order vs.	Order vs.
														Electronic-	Electronic-	Electronic-	Electronic-
													İ '	1st	Add'l	Disc 1st	Disc Add'l
				<u> </u>									<u> </u>				L
				<u> </u>			Rec	Nonre		Nonrecurring					Rates(\$)		
				<u> </u>				First	Add'l	First	Add'l	SOMEC	SOMAN	SOMAN	SOMAN	SOMAN	SOMAN
			<u> </u>	'ـــــــــــــــــــــــــــــــــــــ													<u> </u>
		one" shown in the sections for stand-alone loops or loops as par			tion refers to Geograp	onically Deav	eraged UNE Zo	nes. To view C	eographically i	Deaveraged UN	IE Zone Design	ations by Ce	entral Office,	refer to interr	et Website:		
ODEDA		ww.interconnection.bellsouth.com/become_a_clec/html/interco	nnectio	1.ntm						ı	ı						
OPERA	TIONS S	SUPPORT SYSTEMS (USS) - "REGIONAL RATES"	l	Щ.									L	l	L		ь
	NOTE:	(1) CLEC should contact its contract negotiator if it prefers the "	state sr	necific"	OSS charges as orde	red by the S	tate Commissio	ns The OSS o	harges current	ly contained in	this rate exhibit	t are the Rell	South "regi	nnal" service (ordering charg	es CIFC ma	v elect either
	the state	e specific Commission ordered rates for the service ordering ch	arges o	or CI F(may elect the region	al service or	dering charge I	nowever CI FC	can not obtain	a mixture of th	e two regardle	ss if CI FC h	as a interco	nnection cont	ract establishe	ed in each of the	he 9 states
	NOTE: ((2) Any element that can be ordered electronically will be billed a	accordi	na to th	e SOMEC rate listed i	n this catego	rv. Please refe	to BellSouth's	Local Ordering	Handbook (LC	OH) to determin	e if a produc	t can be orc	lered electroni	cally. For tho	se elements th	nat cannot be
		electronically at present per the LOH, the listed SOMEC rate in															
		bill when it submits an LSR to BellSouth.			•				٠.								•
		OSS - Electronic Service Order Charge, Per Local Service											,			1	
		Request (LSR) - UNE Only		<u> </u>		SOMEC		3.50	0.00	3.50	0.00				<u> </u>		
		OSS - Manual Service Order Charge, Per Local Service Request												1	1	1	
		(LSR) - UNE Only	 			SOMAN	.	7.86	0.00	0.99	0.00			ļ	├		ļ
		DATE ADVANCEMENT CHARGE											<u> </u>		L		
<u> </u>	NOTE:	The Expedite charge will be maintained commensurate with Be	IISouth'			as applicable	e			1	1			1			
			l	1 '	UAL, UEANL, UCL, UEF, UDF, UEQ,		I			Ì	Ì		1		1	1 '	
					UDL, UENTW, UDN,								İ '		i		
				1	UEA, UHL, ULC,								İ '		1		
					USL, U1T12, U1T48,								İ '		i		
					U1TD1, U1TD3,								İ '		i		
					U1TDX, U1TO3,								İ '		i		
					U1TS1, U1TVX,								İ '		i		
					UC1BC, UC1BL,								İ '		i		
					UC1CC, UC1CL,								İ '		i		
					UC1DC, UC1DL,								İ '		i		
					UC1EC, UC1EL,								İ '		i		
					UC1FC, UC1FL,								İ '		i		
					UC1GC, UC1GL,								İ '		i		
					UC1HC, UC1HL,								İ '		i		
				1	UDL12, UDL48,								İ '		ı		
					UDLO3, UDLSX,								İ '		i		
					UE3, ULD12,								İ '		i		
					ULD48, ULDD1,								İ '		i		
					ULDD3, ULDDX,								İ '		i		
					ULDO3, ULDS1, ULDVX, UNC1X,								İ '		i		
				1	UNC3X, UNCDX,								İ '		ı		
			l	1	UNCNX, UNCSX,		I			Ì	Ì		1	l	1	1 '	
				1	UNCVX, UNLD1,		1						İ '		1	1 '	
				1 '	UNLD3, UXTD1,								İ '		1	1 '	
			l	1	UXTD3, UXTS1,		I			Ì	Ì		1	l	1	1 '	
			l	1	U1TUC, U1TUD,		I			Ì	Ì		1	l	1	1 '	
				1 '	U1TUB,								İ '		1	1 '	
		UNE Expedite Charge per Circuit or Line Assignable USOC, per	l	1	U1TUA,NTCVG,		I			Ì	Ì		1	l	1	1 '	
		Day		L'	NTCUD, NTCD1	SDASP		200.00									
ORDER	MODIFI	CATION CHARGE															
		Order Modification Charge (OMC)						33.37	0.00	0.00	0.00						
		Order Modification Additional Dispatch Charge (OMCAD)	 	 '			.	150.00	0.00	0.00	0.00	ļ	L	ļ	└		ļ
UNBUN		XCHANGE ACCESS LOOP	<u> </u>				1			1	1			l			
\vdash	∠-WIRE	ANALOG VOICE GRADE LOOP		1	UEANL	UEAL2	10.56	46.66	22.57	26.65	7.65			ı			
—		2-Wire Analog Voice Grade Loop - Service Level 1- Zone 1 2-Wire Analog Voice Grade Loop - Service Level 1- Zone 2	-	2	UEANL	UEAL2 UEAL2	10.56	46.66	22.57	26.65	7.65	-		-			
		2-Wire Analog Voice Grade Loop - Service Level 1- Zone 2 2-Wire Analog Voice Grade Loop - Service Level 1- Zone 3	1	3	UEANL	UEAL2 UEAL2	31.11	46.66	22.57	26.65	7.65	 	 	1			
\vdash		2-Wire Analog Voice Grade Loop - Service Level 1- Zone 3 2-Wire Analog Voice Grade Loop - Service Level 1- Zone 1	1	1	UEANL	UEASL	10.56	46.66	22.57	26.65	7.65			-			
		2-Wire Analog Voice Grade Loop - Service Level 1- Zone 1 2-Wire Analog Voice Grade Loop - Service Level 1- Zone 2	-	2	UEANL	UEASL	15.34	46.66	22.57	26.65	7.65		<u> </u>		 		
		2-Wire Analog Voice Grade Loop - Service Level 1- Zone 2 2-Wire Analog Voice Grade Loop - Service Level 1- Zone 3	<u> </u>	3	UEANL	UEASL	31.11	46.66	22.57	26.65	7.65		 				
		Tag Loop at End User Premise	1	Ť	UEANL	URETL	51.71	8.93	0.88	20.00	7.55			1			
\vdash		Loop Testing - Basic 1st Half Hour			UEANL	URET1	t	46.88	0.00	1	1			l			
		Loop Testing - Basic Additional Half Hour			UEANL	URETA	t	24.16	24.16		1			l			
			_	+		UEAMC	t e	9.00	9.00			1		i			1
		Manual Order Coordination for UVL-SL1s (per loop)			UEANL	UEAIVIC		9.00	9.00						•		
		Manual Order Coordination for UVL-SL1s (per loop) Order Coordination for Specified Conversion Time for UVL-SL1		 	UEANL	OCOSL		9.00	23.01						 		

Version: 4Q06 Std ICA 01/05/07

UNBUNDLE	ED NETWORK ELEMENTS - Kentucky												Att: 2 Exh: A			
CATEGORY	RATE ELEMENTS	Interim	Zone	BCS	USOC			RATES(\$)			Svc Order Submitted Elec per LSR	Svc Order Submitted Manually per LSR	Incremental Charge - Manual Svc Order vs. Electronic- 1st	Incremental Charge - Manual Svc Order vs. Electronic- Add'I	Incremental Charge - Manual Svc Order vs. Electronic- Disc 1st	Charge -
						Rec	Nonrec		Nonrecurring					Rates(\$)		
							First	Add'l	First	Add'l	SOMEC	SOMAN	SOMAN	SOMAN	SOMAN	SOMAN
	Unbundled Non-Design Voice Loop, billing for BST providing make up (Engineering Information - E.I.)			UEANL	UEANM		13.49	13.49								
	Unbundled Loop Service Rearrangement, change in loop facility, per circuit			UEANL	UREWO		15.78	8.94	26.65	7.65						
	Bulk Migration, per 2 Wire Voice Loop-SL1			UEANL	UREPN		46.66	22.57	26.65	7.65						
	Bulk Migration Order Coordination, per 2 Wire Voice Loop-SL1			UEANL	UREPM		9.00	9.00								
2-WIRE	E Unbundled COPPER LOOP															
	2-Wire Unbundled Copper Loop - Non-Designed Zone 1		1	UEQ	UEQ2X	10.58	44.97	20.89	25.64	6.65						
	2 Wire Unbundled Copper Loop - Non-Designed - Zone 2		2	UEQ	UEQ2X	11.51	44.97	20.89	25.64	6.65						
	2 Wire Unbundled Copper Loop - Non-Designed - Zone 3			UEQ	UEQ2X	13.19	44.97	20.89	25.64	6.65						
	Tag Loop at End User Premise			UEQ	URETL		8.93	0.88								
	Loop Testing - Basic 1st Half Hour			UEQ	URET1		46.88	0.00								
	Loop Testing - Basic Additional Half Hour			UEQ	URETA		24.16	24.16								
- 	Manual Order Coordination 2 Wire Unbundled Copper Loop - Non-				1		1								İ	
ı İ	Designed (per loop)			UEQ	USBMC	1	9.00	9.00						1	İ	1
- 1	Unbundled Copper Loop - Non-Design, billing for BST providing															
	make-up (Engineering Information - E.I.) Unbundled Loop Service Rearrangement, change in loop facility,			UEQ	UEQMU		13.49	13.49								
ı I	per circuit			UEQ	UREWO		14.27	7.43	25.64	6.65						
	Bulk Migration, per 2 Wire UCL-ND		-	UEQ	UREPN	+	44.97	20.89	25.64	6.65						-
	Bulk Migration Order Coordination, per 2 Wire UCL-ND		-	UEQ	UREPM	+	9.00	9.00	25.04	0.00						-
UNBUNDI ED	EXCHANGE ACCESS LOOP			UEQ	UKEPIVI		9.00	9.00								
	EXCHANGE ACCESS LOOP													l		<u> </u>
Z-WIKE	E ANALOG VOICE GRADE LOOP	1		1			ı							ı		т
	Wire Analog Voice Grade Loop - Service Level 2 w/Loop or Ground Start Signaling - Zone 1		1	UEA	UEAL2	12.67	134.89	81.87	73.65	14.88						
	2-Wire Analog Voice Grade Loop - Service Level 2 w/Loop or Ground Start Signaling - Zone 2		2	UEA	UEAL2	17.45	134.89	81.87	73.65	14.88						
	2-Wire Analog Voice Grade Loop - Service Level 2 w/Loop or Ground Start Signaling - Zone 3		3	UEA	UEAL2	33.22	134.89	81.87	73.65	14.88						
	2-Wire Analog Voice Grade Loop - Service Level 2 w/Reverse															
	Battery Signaling - Zone 1 2-Wire Analog Voice Grade Loop - Service Level 2 w/Reverse		1	UEA	UEAR2	12.67	134.89	81.87	73.65	14.88						
\vdash	Battery Signaling - Zone 2 2-Wire Analog Voice Grade Loop - Service Level 2 w/Reverse		2	UEA	UEAR2	17.45	134.89	81.87	73.65	14.88						
$\vdash \vdash$	Battery Signaling - Zone 3		3	UEA	UEAR2	33.22	134.89	81.87	73.65	14.88						
	Switch-As-Is Conversion rate per UNE Loop, Single LSR, (per DS0)			UEA	URESL		24.96	3.52								
	Switch-As-Is Conversion rate per UNE Loop, Spreadsheet, (per DS0)			UEA	URESP		26.44	5.01								
	Unbundled Loop Service Rearrangement, change in loop facility,															1
1	per circuit			UEA	UREWO		87.72	36.36								
í I	Loop Tagging - Service Level 2 (SL2)			UEA	URETL		11.21	1.10								
	Bulk Migration, per 2 Wire Voice Loop-SL2			UEA	UREPN		134.89	81.87								
	Bulk Migration Order Coordination, per 2 Wire Voice Loop-SL2			UEA	UREPM		0.00	0.00								
4-WIRE	E ANALOG VOICE GRADE LOOP															
\Box	4-Wire Analog Voice Grade Loop - Zone 1		1	UEA	UEAL4	29.26	164.11	112.36	78.91	18.66						
	4-Wire Analog Voice Grade Loop - Zone 2		2	UEA	UEAL4	34.25	164.11	112.36	78.91	18.66						
	4-Wire Analog Voice Grade Loop - Zone 3		3	UEA	UEAL4	85.06	164.11	112.36	78.91	18.66						
	Switch-As-Is Conversion rate per UNE Loop, Single LSR, (per DS0)			UEA	URESL		24.96	3.52								
	Switch-As-Is Conversion rate per UNE Loop, Spreadsheet, (per															
- -	DS0) Unbundled Loop Service Rearrangement, change in loop facility,			UEA	URESP		26.44	5.01								
	per circuit			UEA	UREWO	<u> </u>	87.72	36.36						l		<u> </u>
2-WIRE	E ISDN DIGITAL GRADE LOOP			lunu	luu e:								1	1	1	
	2-Wire ISDN Digital Grade Loop - Zone 1			UDN	U1L2X	18.44	146.77	95.02	71.38	13.83						
	2-Wire ISDN Digital Grade Loop - Zone 2		2	UDN	U1L2X	25.08	146.77	95.02	71.38	13.83				ļ	ļ	
\longleftarrow	2-Wire ISDN Digital Grade Loop - Zone 3		3	UDN	U1L2X	42.87	146.77	95.02	71.38	13.83						<u> </u>
	Unbundled Loop Service Rearrangement, change in loop facility, per circuit			UDN	UREWO		91.63	44.16								
2-WIRI	E ASYMMETRICAL DIGITAL SUBSCRIBER LINE (ADSL) COMPA	TIBLE L	.00P													
	2 Wire Unbundled ADSL Loop including manual service inquiry &															
1]	facility reservation - Zone 1		1	UAL	UAL2X	10.82	141.98	79.73	69.02	11.47						

UNBUNDLE	D NETWORK ELEMENTS - Kentucky												Att: 2 Exh: A			
CATEGORY	RATE ELEMENTS	Interim	Zone	BCS	USOC			RATES(\$)			Svc Order Submitted Elec per LSR		Incremental Charge - Manual Svc Order vs. Electronic- 1st	Incremental Charge - Manual Svc Order vs. Electronic- Add'l	Incremental Charge - Manual Svc Order vs. Electronic- Disc 1st	Incrementa Charge - Manual Svo Order vs. Electronic- Disc Add'l
L						Rec	Nonred		Nonrecurring		001150			Rates(\$)		
	0.000						First	Add'I	First	Add'l	SOMEC	SOMAN	SOMAN	SOMAN	SOMAN	SOMAN
	2 Wire Unbundled ADSL Loop including manual service inquiry & facility reservation - Zone 2		2	UAL	UAL2X	11.79	141.98	79.73	69.02	11.47						
	2 Wire Unbundled ADSL Loop including manual service inquiry & facility reservation - Zone 3		3	UAL	UAL2X	12.87	141.98	79.73	69.02	11.47						
	2 Wire Unbundled ADSL Loop without manual service inquiry & facility reservaton - Zone 1		1	UAL	UAL2W	10.82	121.18	69.00	69.09	11.54						
	2 Wire Unbundled ADSL Loop without manual service inquiry & facility reservaton - Zone 2		2	UAL	UAL2W	11.79	121.18	69.00	69.09	11.54						
	2 Wire Unbundled ADSL Loop without manual service inquiry & facility reservaton - Zone 3		3	UAL	UAL2W	12.87	121.18	69.00	69.09	11.54						
	Unbundled Loop Service Rearrangement, change in loop facility, per circuit			UAL	UREWO		86.20	40.40								
2-WIDE	IDENTIFY OF THE REPORT OF THE PROPERTY OF TH	I I I I I I I	OOD	UAL	UKEWU		00.20	40.40	l	l	l .			l		
Z-VVIKE	2 Wire Unbundled HDSL Loop including manual service inquiry &					I										
	facility reservation - Zone 1		1	UHL	UHL2X	8.75	151.54	89.29	69.09	11.54						
	2 Wire Unbundled HDSL Loop including manual service inquiry & facility reservation - Zone 2		2	UHL	UHL2X	9.56	151.54	89.29	69.09	11.54						
	2 Wire Unbundled HDSL Loop including manual service inquiry & facility reservation - Zone 3		3	UHL	UHL2X	10.61	151.54	89.29	69.09	11.54						
	2 Wire Unbundled HDSL Loop without manual service inquiry and facility reservation - Zone 1		1	UHL	UHL2W	8.75	130.74	78.56	69.09	11.54						
	2 Wire Unbundled HDSL Loop without manual service inquiry and facility reservation - Zone 2		2	UHL	UHL2W	9.56	130.74	78.56	69.09	11.54						
	2 Wire Unbundled HDSL Loop without manual service inquiry and facility reservation - Zone 3		3	UHL	UHL2W	10.61	130.74	78.56	69.09	11.54						
	Unbundled Loop Service Rearrangement, change in loop facility,		3			10.61			69.09	11.34						
4 14/19	per circuit			UHL	UREWO		86.14	40.40								
4-WIRE	HIGH BIT RATE DIGITAL SUBSCRIBER LINE (HDSL) COMPAT	I IBLE LO	JOP	ı	1				ı	ı	1	1		ı		
	4 Wire Unbundled HDSL Loop including manual service inquiry and facility reservation - Zone 1		1	UHL	UHL4X	13.95	185.75	123.50	74.95	14.69						
	4-Wire Unbundled HDSL Loop including manual service inquiry and facility reservation - Zone 2		2	UHL	UHL4X	15.68	185.75	123.50	74.95	14.69						
	4-Wire Unbundled HDSL Loop including manual service inquiry and facility reservation - Zone 3	i	3	UHL	UHL4X	16.98	185.75	123.50	74.95	14.69						
	4-Wire Unbundled HDSL Loop without manual service inquiry and facility reservation - Zone 1		1	UHL	UHL4W	13.95	164.95	114.04	77.32	15.80						
	4-Wire Unbundled HDSL Loop without manual service inquiry and		-													
	facility reservation - Zone 2 4-Wire Unbundled HDSL Loop without manual service inquiry and		2	UHL	UHL4W	15.68	164.95	114.04	77.32	15.80						
	facility reservation - Zone 3 Unbundled Loop Service Rearrangement, change in loop facility,		3	UHL	UHL4W	16.98	164.95	114.04	77.32	15.80						
4.14	per circuit E DS1 DIGITAL LOOP			UHL	UREWO		86.14	40.40								
4-WIRE	4-Wire DS1 Digital Loop - Zone 1	1	1	USL	USLXX	86.47	306.69	174.44	65.83	14.55	ı	ı		ı		
 	4-Wire DS1 Digital Loop - Zone 1		2	USL	USLXX	114.10	306.69	174.44	65.83	14.55						
	4-Wire DS1 Digital Loop - Zone 3			USL	USLXX	297.76	306.69	174.44	65.83	14.55						
	Switch-As-Is Conversion rate per UNE Loop, Single LSR, (per DS1)			USL	URESL		24.96	3.52								
	Switch-As-Is Conversion rate per UNE Loop, Spreadsheet, (per DS1)			USL	URESP		26.44	5.01								
	Unbundled Loop Service Rearrangement, change in loop facility, per circuit			USL	UREWO		101.09	43.04								
4-WIRE	19.2, 56 OR 64 KBPS DIGITAL GRADE LOOP			1	3	ı L	101.09	70.04	1	1						
	4 Wire Unbundled Digital Loop 2.4 Kbps - Zone 1		1	UDL	UDL2X	27.59	157.81	106.06	78.91	18.66						
	4 Wire Unbundled Digital Loop 2.4 Kbps - Zone 2			UDL	UDL2X	32.48	157.81	106.06	78.91	18.66						
	4 Wire Unbundled Digital Loop 2.4 Kbps - Zone 3			UDL	UDL2X	36.37	157.81	106.06	78.91	18.66						
 	4 Wire Unbundled Digital Loop 4.8 Kbps - Zone 1	l		UDL	UDL4X	27.59	157.81	106.06	78.91	18.66						
 	4 Wire Unbundled Digital Loop 4.8 Kbps - Zone 2 4 Wire Unbundled Digital Loop 4.8 Kbps - Zone 3	1		UDL UDL	UDL4X UDL4X	32.48 36.37	157.81 157.81	106.06 106.06	78.91 78.91	18.66 18.66	-			-		1
 	4 Wire Unbundled Digital Loop 9.6 Kbps - Zone 1	!		UDL	UDL9X	27.59	157.81	106.06	78.91	18.66	 					
	4 Wire Unbundled Digital Loop 9.6 Kbps - Zone 2	1		UDL	UDL9X	32.48	157.81	106.06	78.91	18.66						
	4 Wire Unbundled Digital Loop 9.6 Kbps - Zone 3			UDL	UDL9X	36.37	157.81	106.06	78.91	18.66						
	4 Wire Unbundled Digital 19.2 Kbps - Zone 1			UDL	UDL19	27.59	157.81	106.06	78.91	18.66						
	4 Wire Unbundled Digital 19.2 Kbps - Zone 2			UDL	UDL19	32.48	157.81	106.06	78.91	18.66						

UNBUN	IDLE	D NETWORK ELEMENTS - Kentucky												Att: 2 Exh: A			
O.V.D.O.V		HETWORK ELEMENTO Remarkly				1						Svc Order	Svc Order	Incremental	Incremental	Incremental	Incremental
												Submitted	Submitted	Charge -	Charge -	Charge -	Charge -
												Elec	Manually	Manual Svc	Manual Svc	Manual Svc	Manual Svc
CATEGO	RY	RATE ELEMENTS	Interim	Zone	BCS	usoc			RATES(\$)					Order vs.	Order vs.	Order vs.	Order vs.
OA! LOO		KATE ELEMENTO	ii ito iiii	Lonc	500	0000			ικαι Ευ(ψ)			per LSR	per LSR				
														Electronic-	Electronic-	Electronic-	Electronic-
														1st	Add'l	Disc 1st	Disc Add'l
							ı	Nonrec	urring	Nonrecurring	Disconnect			000	Rates(\$)		
_							Rec	First	Add'l	First	Add'l	SOMEC	SOMAN	SOMAN	SOMAN	SOMAN	SOMAN
-		4 Wire Unbundled Digital 19.2 Kbps - Zone 3	-	3	UDL	UDL19	36.37	157.81	106.06	78.91	18.66	SOIVIEC	SOWAN	JUNAN	SOWAN	JUMAN	JOWAN
		4 Wire Unbundled Digital Loop 56 Kbps - Zone 1	-	1	UDL	UDL19	27.59	157.81	106.06	78.91	18.66						
			-		UDL					78.91							
		4 Wire Unbundled Digital Loop 56 Kbps - Zone 2	1			UDL56	32.48	157.81	106.06		18.66						
-		4 Wire Unbundled Digital Loop 56 Kbps - Zone 3			UDL	UDL56	36.37	157.81	106.06	78.91	18.66						
-		4 Wire Unbundled Digital Loop 64 Kbps - Zone 1		1	UDL	UDL64	27.59	157.81	106.06	78.91	18.66						
		4 Wire Unbundled Digital Loop 64 Kbps - Zone 2			UDL	UDL64	32.48	157.81	106.06	78.91	18.66						
		4 Wire Unbundled Digital Loop 64 Kbps - Zone 3		3	UDL	UDL64	36.37	157.81	106.06	78.91	18.66						
		Switch-As-Is Conversion rate per UNE Loop, Single LSR, (per															
		DS0)			UDL	URESL		24.96	3.52								
		Switch-As-Is Conversion rate per UNE Loop, Spreadsheet, (per															
		DS0)			UDL	URESP		26.44	5.01								
		Unbundled Loop Service Rearrangement, change in loop facility,	1	1		1					1						
		per circuit			UDL	UREWO		102.13	49.75								
2	-WIRE	Unbundled COPPER LOOP															
		2-Wire Unbundled Copper Loop-Designed including manual									1						
		service inquiry & facility reservation - Zone 1	<u></u>	1	UCL	UCLPB	10.82	140.95	78.70	69.09	11.54						
		2-Wire Unbundled Copper Loop-Designed including manual															
		service inquiry & facility reservation - Zone 2	<u> </u>	2	UCL	UCLPB	11.79	140.95	78.70	69.09	11.54						L
		2 Wire Unbundled Copper Loop-Designed including manual service	9														
		inquiry & facility reservation - Zone 3		3	UCL	UCLPB	12.87	140.95	78.70	69.09	11.54						
		2-Wire Unbundled Copper Loop-Designed without manual service									-						
		inquiry and facility reservation - Zone 1		1	UCL	UCLPW	10.82	120.15	67.97	69.09	11.54						
		2-Wire Unbundled Copper Loop-Designed without manual service															
		inquiry and facility reservation - Zone 2		2	UCL	UCLPW	11.79	120.15	67.97	69.09	11.54						
-		2-Wire Unbundled Copper Loop-Designed without manual service			OOL	OOLI W	11.75	120.10	01.01	05.05	11.04						
		inquiry and facility reservation - Zone 3		3	UCL	UCLPW	12.87	120.15	67.97	69.09	11.54						
-+		Order Coordination for Unbundled Copper Loops (per loop)		3	UCL	UCLMC	12.07	9.00	9.00	05.05	11.54						
-		CLEC to CLEC Conversion Charge without outside dispatch (UCL-			OCL	OCLIVIC		9.00	3.00								
		Des)			UCL	UREWO		97.23	42.48								
1		COPPER LOOP	1	l	UCL	UKEWO	I	31.23	42.40		l .	l .					
H		4-Wire Copper Loop-Designed including manual service inquiry	1	T		1	1				l	1					
		and facility reservation - Zone 1		4	UCL	UCL4S	16.92	170.31	108.06	74.95	14.69						
-		4-Wire Copper Loop-Designed including manual service inquiry	-		UCL	UCL43	10.92	170.31	100.00	74.93	14.09						
				2	UCL	1101.40	17.00	470.04	100.00	74.05	14.00						
		and facility reservation - Zone 2	1		UCL	UCL4S	17.36	170.31	108.06	74.95	14.69						
		4-Wire Copper Loop-Designed including manual service inquiry					20.40	470.04		74.05							
		and facility reservation - Zone 3		3	UCL	UCL4S	28.10	170.31	108.06	74.95	14.69						
		4-Wire Copper Loop-Designed without manual service inquiry and															
		facility reservation - Zone 1		1	UCL	UCL4W	16.92	149.52	97.33	74.95	14.69						
		4-Wire Copper Loop-Designed without manual service inquiry and															
		facility reservation - Zone 2	1	2	UCL	UCL4W	17.36	149.52	97.33	74.95	14.69						
1 1		4-Wire Copper Loop-Designed without manual service inquiry and	1	1		1					1						
		facility reservation - Zone 3		3	UCL	UCL4W	28.10	149.52	97.33	74.95	14.69						
		Order Coordination for Unbundled Copper Loops (per loop)			UCL	UCLMC		9.00	9.00]						
		Unbundled Loop Service Rearrangement, change in loop facility,															
		per circuit			UCL	UREWO		97.23	42.48								
1 T					UEA, UDN, UAL,												
		Order Coordination for Specified Conversion Time (per LSR)	<u> </u>	<u> </u>	UHL, UDL, USL	OCOSL		23.01			<u> </u>						
R	Rearrar	gements															
		EEL to UNE-L Retermination, per 2 Wire Unbundled Voice Loop-															
		SL2			UEA	UREEL		87.72	36.36								
		EEL to UNE-L Retermination, per 4 Wire Unbundled Voice Loop	1	1	UEA	UREEL		87.72	36.36		1						
		EEL to UNE-L Retermination, per 2 Wire ISDN Loop	1		UDN	UREEL	†	91.63	44.16								
			1		-	1	†	200									
		EEL to UNE-L Retermination, per 4 Wire Unbundled Digital Loop	1	1	UDL	UREEL		102.13	49.75		1						
		EEL to UNE-L Retermination, per 4 Wire Unbundled DS1 Loop			USL	UREEL	1	101.09	43.04		1						
UNE LOC		MMINGLING	1			J.,	†	101.00	40.04								
		ANALOG VOICE GRADE LOOP - COMMINGLING	1		l						L	l				i	1
 	*****	2-Wire Analog Voice Grade Loop - Service Level 2 w/Loop or				1	1				ı		ı				
				4	NTCVG	LIEALS	12.67	134.89	81.87	72 65	14.88						
+		Ground Start Signaling - Zone 1	1	-	NICVG	UEAL2	12.67	134.89	01.87	73.65	14.88						
		2-Wire Analog Voice Grade Loop - Service Level 2 w/Loop or	1	2	NITOVO	LIEALO	47.45	404.00	04.07	70.05	14.00						
+		Ground Start Signaling - Zone 2	1		NTCVG	UEAL2	17.45	134.89	81.87	73.65	14.88						
		2-Wire Analog Voice Grade Loop - Service Level 2 w/Loop or	1		NITOVO	LIEALO	00.00	404.00	04.07	70.05	44.00						
		Ground Start Signaling - Zone 3	1	3	NTCVG	UEAL2	33.22	134.89	81.87	73.65	14.88						

UNBUNDL	ED NETWORK ELEMENTS - Kentucky												Att: 2 Exh: A			
CATEGORY	RATE ELEMENTS	Interim	Zone	BCS	USOC		M	RATES(\$)		Diagonal	Svc Order Submitted Elec per LSR	Svc Order Submitted Manually per LSR	Incremental Charge - Manual Svc Order vs. Electronic- 1st	Incremental Charge - Manual Svc Order vs. Electronic- Add'l	Incremental Charge - Manual Svc Order vs. Electronic- Disc 1st	Incremental Charge - Manual Svc Order vs. Electronic- Disc Add'l
		1		-		Rec	Nonrec		Nonrecurring		001450	001111		Rates(\$)	001111	0011411
	2-Wire Analog Voice Grade Loop - Service Level 2 w/Reverse	<u> </u>	-				First	Add'l	First	Add'l	SOMEC	SOMAN	SOMAN	SOMAN	SOMAN	SOMAN
	Battery Signaling - Zone 1		1	NTCVG	UEAR2	12.67	134.89	81.87	73.65	14.88						
	2-Wire Analog Voice Grade Loop - Service Level 2 w/Reverse	1	- ' -	NICVG	UEARZ	12.07	134.09	01.07	73.00	14.00						
	Battery Signaling - Zone 2		2	NTCVG	UEAR2	17.45	134.89	81.87	73.65	14.88						
	2-Wire Analog Voice Grade Loop - Service Level 2 w/Reverse			111010	OLMIZ	17.40	104.00	01.07	70.00	14.00						
	Battery Signaling - Zone 3		3	NTCVG	UEAR2	33.22	134.89	81.87	73.65	14.88						
	Switch-As-Is Conversion rate per UNE Loop, Single LSR, (per															
	DS0)			NTCVG	URESL		24.96	3.52								
	Switch-As-Is Conversion rate per UNE Loop, Spreadsheet, (per															
	DS0)			NTCVG	URESP		26.44	5.01								
	Unbundled Loop Service Rearrangement, change in loop facility,															
	per circuit	1	-	NTCVG	UREWO		87.72	36.36					-			
4 1400	Loop Tagging - Service Level 2 (SL2) E ANALOG VOICE GRADE LOOP - COMMINGLING	1	<u> </u>	NTCVG	URETL		11.21	1.10	l		l	l	l	l		l
4-VVIR	4-Wire Analog Voice Grade Loop - Zone 1	1	1	NTCVG	UEAL4	29.26	164.11	112.36	78.91	18.66	1	1	ı	1		ı
	4-Wire Analog Voice Grade Loop - Zone 1 4-Wire Analog Voice Grade Loop - Zone 2	+	2	NTCVG	UEAL4	34.25	164.11	112.36	78.91 78.91	18.66			 	 		
	4-Wire Analog Voice Grade Loop - Zone 3		3	NTCVG	UEAL4	85.06	164.11	112.36	78.91	18.66						
	Switch-As-Is Conversion rate per UNE Loop, Single LSR, (per															
	DS0)			NTCVG	URESL		24.96	3.52								
	Switch-As-Is Conversion rate per UNE Loop, Spreadsheet, (per															
	DS0)			NTCVG	URESP		26.44	5.01								
	Unbundled Loop Service Rearrangement, change in loop facility,															
	per circuit			NTCVG	UREWO		87.72	36.36								
4-WIR	E DS1 DIGITAL LOOP - COMMINGLING	,												•	•	
	4-Wire DS1 Digital Loop - Zone 1		1	NTCD1	USLXX	86.47	306.69	174.44	65.83	14.55						
	4-Wire DS1 Digital Loop - Zone 2 4-Wire DS1 Digital Loop - Zone 3		3	NTCD1 NTCD1	USLXX	114.10 297.76	306.69 306.69	174.44 174.44	65.83 65.83	14.55 14.55						
	Switch-As-Is Conversion rate per UNE Loop, Single LSR, (per		3	NICDI	USLXX	297.76	306.69	174.44	65.83	14.55						
	DS1)			NTCD1	URESL		24.96	3.52								
	Switch-As-Is Conversion rate per UNE Loop, Spreadsheet, (per			111001	OREGE		24.50	0.02								
	DS1)			NTCD1	URESP		26.44	5.01								
	Unbundled Loop Service Rearrangement, change in loop facility,															
	per circuit			NTCD1	UREWO		101.09	43.04								
4-WIR	E 19.2, 56 OR 64 KBPS DIGITAL GRADE LOOP - COMMINGLING	;														
	4 Wire Unbundled Digital Loop 2.4 Kbps - Zone 1		1	NTCUD	UDL2X	27.59	157.81	106.06	78.91	18.66						
	4 Wire Unbundled Digital Loop 2.4 Kbps - Zone 2		2	NTCUD	UDL2X	32.48	157.81	106.06	78.91	18.66						
	4 Wire Unbundled Digital Loop 2.4 Kbps - Zone 3	1	3	NTCUD	UDL2X	36.37	157.81	106.06	78.91	18.66						
	4 Wire Unbundled Digital Loop 4.8 Kbps - Zone 1	 	1	NTCUD	UDL4X	27.59	157.81	106.06	78.91	18.66				ļ		
	4 Wire Unbundled Digital Loop 4.8 Kbps - Zone 2	+	3	NTCUD NTCUD	UDL4X UDL4X	32.48 36.37	157.81 157.81	106.06 106.06	78.91 78.91	18.66 18.66						
 	4 Wire Unbundled Digital Loop 4.8 Kbps - Zone 3 4 Wire Unbundled Digital Loop 9.6 Kbps - Zone 1	+	1	NTCUD	UDL4X UDL9X	27.59	157.81	106.06	78.91	18.66			l	 		
 	4 Wire Unbundled Digital Loop 9.6 Kbps - Zone 2	1	2	NTCUD	UDL9X	32.48	157.81	106.06	78.91	18.66						
	4 Wire Unbundled Digital Loop 9.6 Kbps - Zone 3	†	3	NTCUD	UDL9X	36.37	157.81	106.06	78.91	18.66				1		
	4 Wire Unbundled Digital 19.2 Kbps - Zone 1		1	NTCUD	UDL19	27.59	157.81	106.06	78.91	18.66						
	4 Wire Unbundled Digital 19.2 Kbps - Zone 2		2	NTCUD	UDL19	32.48	157.81	106.06	78.91	18.66						
	4 Wire Unbundled Digital 19.2 Kbps - Zone 3		3	NTCUD	UDL19	36.37	157.81	106.06	78.91	18.66						
	4 Wire Unbundled Digital Loop 56 Kbps - Zone 1		1	NTCUD	UDL56	27.59	157.81	106.06	78.91	18.66						
	4 Wire Unbundled Digital Loop 56 Kbps - Zone 2		2	NTCUD	UDL56	32.48	157.81	106.06	78.91	18.66						
	4 Wire Unbundled Digital Loop 56 Kbps - Zone 3	1	3		UDL56	36.37	157.81	106.06	78.91	18.66						
$\vdash \vdash$	4 Wire Unbundled Digital Loop 64 Kbps - Zone 1	<u> </u>		NTCUD	UDL64	27.59	157.81	106.06	78.91	18.66						
 	4 Wire Unbundled Digital Loop 64 Kbps - Zone 2	+	2	NTCUD	UDL64	32.48	157.81	106.06	78.91	18.66	 	 		 		
 	4 Wire Unbundled Digital Loop 64 Kbps - Zone 3 Switch-As-Is Conversion rate per UNE Loop, Single LSR, (per	+	3	NTCUD	UDL64	36.37	157.81	106.06	78.91	18.66			 	 		
1 1	DS0)	1	1	NTCUD	URESL		24.96	3.52						l		1
	Switch-As-Is Conversion rate per UNE Loop, Spreadsheet, (per	1	 	117000	UILOL	-	24.90	3.32					1			
	DS0)			NTCUD	URESP		26.44	5.01								
	Unbundled Loop Service Rearrangement, change in loop facility,	1	i –					5.51						İ		
	per circuit	<u> </u>		NTCUD	UREWO		102.13	49.75		1	L	L	<u> </u>	<u> </u>		<u></u>
				NTCVG, NTCUD,												
	Order Coordination for Specified Conversion Time (per LSR)			NTCD1	OCOSL		23.01									
INCAMPLE CALABIC	CE OF SERVICE		1								i	i	l		· · · · ·	l

UNB	JNDL F	D NETWORK ELEMENTS - Kentucky												Att: 2 Exh: A			
		Tomasi,										Svc Order	Svc Order	Incremental	Incremental	Incremental	Incremental
												Submitted	Submitted	Charge -	Charge -	Charge -	Charge -
				_								Elec	Manually	Manual Svc	Manual Svc	Manual Svc	Manual Svc
CATE	SORY	RATE ELEMENTS	Interim	Zone	BCS	USOC			RATES(\$)			per LSR	per LSR	Order vs.	Order vs.	Order vs.	Order vs.
														Electronic-	Electronic-	Electronic-	Electronic-
														1st	Add'l	Disc 1st	Disc Add'l
							_ 1	Nonrec	urring	Nonrecurring	Disconnect			oss	Rates(\$)		l
							Rec	First	Add'l	First	Add'l	SOMEC	SOMAN	SOMAN	SOMAN	SOMAN	SOMAN
					UDC, UEA, UDL,												
					UDN, USL, UAL,												
					UHL, UCL, NTCVG,												
					NTCUD, NTCD1,												
					U1TD1, U1TD3,												
					U1TDX, U1TS1,												
					U1TVX, UDF, UDFCX, UDLSX,												
					UE3, ULDD1,												
					ULDD3, ULDDX,												
					ULDS1, ULDVX,												
					UNC1X, UNC3X,												
					UNCDX, UNCSX,												
		Maintenance of Service Charge, Basic Time, per half hour			UNCVX, ULS	MVVBT		80.00	55.00								
					UDC, UEA, UDL,												
					UDN, USL, UAL, UHL, UCL, NTCVG,												
					NTCUD, NTCD1,												
					U1TD1, U1TD3,												
					U1TDX, U1TS1,												
					U1TVX, UDF,												
					UDFCX, UDLSX,												
					UE3, ULDD1,												
					ULDD3, ULDDX,												
					ULDS1, ULDVX,												
					UNC1X, UNC3X,												
		Maintenance of Service Charge, Overtime, per half hour			UNCDX, UNCSX, UNCVX. ULS	MVVOT		90.00	65.00								
		ivaliterance of Service Charge, Svertine, per hair noul			UDC, UEA, UDL,	IVIVVOI		30.00	03.00								
					UDN, USL, UAL,												
					UHL, UCL, NTCVG,												
					NTCUD, NTCD1,												
					U1TD1, U1TD3,												
					U1TDX, U1TS1,												
					U1TVX, UDF,												
					UDFCX, UDLSX, UE3, ULDD1,												
					ULDD3, ULDDX,												
					ULDS1, ULDVX,												
					UNC1X, UNC3X,												
1			1		UNCDX, UNCSX,					1	1						
L		Maintenance of Service Charge, Premium, per half hour			UNCVX, ULS	MVVPT		100.00	75.00]		ļ					
LOOP	MODIFIC	CATION										ļ					
1			1		UAL, UHL, UCL, UEQ, ULS, UEA,					1	1						[
1		Unbundled Loop Modification, Removal of Load Coils - 2 Wire			UEQ, ULS, UEA, UEANL, UEPSR,												
1		pair less than or equal to 18k ft, per Unbundled Loop			UEPSB	ULM2L		9.24	9.24								
	1	Unbundled Loop Modification Removal of Load Coils - 4 Wire less	1		05			5.24	5.24	1	1						
L	<u> </u>	than or equal to 18K ft, per Unbundled Loop	<u>L</u>		UHL, UCL, UEA	ULM4L	<u> </u>	9.24	9.24	<u></u>	<u> </u>	<u></u>					[l
					UAL, UHL, UCL,												
1					UEQ, ULS, UEA,												
1		Unbundled Loop Modification Removal of Bridged Tap Removal,	1		UEANL, UEPSR,	LUMBT				1	1						[
CIID '	OOPS	per unbundled loop	 	-	UEPSB	ULMBT		10.47	10.47	-	-						
SUB-L		Loop Distribution	<u> </u>	1	1		<u> </u>			<u> </u>	<u> </u>	<u> </u>					ı
	Jun 20	Sub-Loop - Per Cross Box Location - CLEC Feeder Facility Set-					1	I									
	ļ	Up			UEANL, UEF	USBSA		207.91	207.91								
<u> </u>		Sub-Loop - Per Cross Box Location - Per 25 Pair Panel Set-Up			UEANL, UEF	USBSB		12.50	12.50								
		Sub-Loop - Per Building Equipment Room - CLEC Feeder Facility Set-Up			UEANL	USBSC		80.87	80.87								
		Sub-Loop - Per Building Equipment Room - Per 25 Pair Panel Set-															
		Up			UEANL	USBSD		45.04	45.04			1					1

UNBUNDLE	D NETWORK ELEMENTS - Kentucky												Att: 2 Exh: A			
CATEGORY	RATE ELEMENTS	Interim	Zone	BCS	usoc			RATES(\$)			Svc Order Submitted Elec per LSR		Incremental Charge - Manual Svc Order vs. Electronic- 1st	Incremental Charge - Manual Svc Order vs. Electronic- Add'l	Incremental Charge - Manual Svc Order vs. Electronic- Disc 1st	Incrementa Charge - Manual Svo Order vs. Electronic- Disc Add'l
L						Rec		curring	Nonrecurring					Rates(\$)		
	Data Birii ii Baarii Aaa Wii Gala		<u> </u>				First	Add'l	First	Add'l	SOMEC	SOMAN	SOMAN	SOMAN	SOMAN	SOMAN
	Sub-Loop Distribution Per 2-Wire Analog Voice Grade Loop - Zone 1		1	UEANL	USBN2	6.34	85.03	39.05	59.81	7.90						
	Sub-Loop Distribution Per 2-Wire Analog Voice Grade Loop - Zone 2		2	UEANL	USBN2	9.06	85.03	39.05	59.81	7.90						
	Sub-Loop Distribution Per 2-Wire Analog Voice Grade Loop - Zone 3		3	UEANL	USBN2	14.82	85.03	39.05	59.81	7.90						
	Order Coordination for Unbundled Sub-Loops, per sub-loop pair			UEANL	USBMC		9.00	9.00								
	Sub-Loop Distribution Per 4-Wire Analog Voice Grade Loop - Zone 1		1	UEANL	USBN4	8.14	102.31	56.32	65.24	10.88						
	Sub-Loop Distribution Per 4-Wire Analog Voice Grade Loop -						102.01	00.02	00:21	10.00						
	Zone 2 Sub-Loop Distribution Per 4-Wire Analog Voice Grade Loop -		2	UEANL	USBN4	8.63	102.31	56.32	65.24	10.88						
	Zone 3		3	UEANL	USBN4	25.60	102.31	56.32	65.24	10.88						-
	Order Coordination for Unbundled Sub-Loops, per sub-loop pair			UEANL	USBMC		9.00	9.00]						<u> </u>
	Sub-Loop 2-Wire Intrabuilding Network Cable (INC)			UEANL	USBR2	2.57	68.35	22.36	59.81	7.90						
	Order Coordination for Unbundled Sub-Loops, per sub-loop pair			UEANL	USBMC		9.00	9.00								
	Sub-Loop 4-Wire Intrabuilding Network Cable (INC)		-	UEANL	USBR4	4.98	76.49	30.51	65.24	10.88						-
						50										
	Order Coordination for Unbundled Sub-Loops, per sub-loop pair			UEANL	USBMC		9.00	9.00								
	Loop Testing - Basic 1st Half Hour Loop Testing - Basic Additional Half Hour			UEANL UEANL	URET1 URETA		46.88 24.16	0.00 24.16								
	2 Wire Copper Unbundled Sub-Loop Distribution - Zone 1		1	UEF	UCS2X	5.45	85.03	39.05	59.81	7.90						
+	2 Wire Copper Unbundled Sub-Loop Distribution - Zone 2			UEF	UCS2X	7.06	85.03	39.05	59.81	7.90						
	2 Wire Copper Unbundled Sub-Loop Distribution - Zone 3		3	UEF	UCS2X	9.67	85.03	39.05	59.81	7.90						
	Order Coordination for Unbundled Sub-Loops, per sub-loop pair			UEF	USBMC		9.00	9.00								
	4 Wire Copper Unbundled Sub-Loop Distribution - Zone 1		1	UEF	UCS4X	7.09	102.31	56.32	65.24	10.88						
+	4 Wire Copper Unbundled Sub-Loop Distribution - Zone 2		2	UEF	UCS4X	8.66	102.31	56.32		10.88						
	4 Wire Copper Unbundled Sub-Loop Distribution - Zone 3			UEF	UCS4X	19.40	102.31	56.32		10.88						
	Order Coordination for Unbundled Sub-Loops, per sub-loop pair			UEF	USBMC		9.00	9.00								
	Loop Tagging Service Level 1, Unbundled Copper Loop, Non-															
	Designed and Distribution Subloops			UEF, UEANL	URETL		8.93	0.88								
	Loop Testing - Basic 1st Half Hour Loop Testing - Basic Additional Half Hour			UEF UEF	URET1 URETA		46.88 24.16	0.00 24.16								
Unbung	dled Sub-Loop Modification		<u> </u>	UEF	UKETA		24.10	24.10	1		l		l			
Olibalia	Unbundled Sub-Loop Modification - 2-W Copper Dist Load															
	Coil/Equip Removal per 2-W PR Unbundled Sub-loop Modification - 4-W Copper Dist Load			UEF	ULM2X		5.23	5.23				-				-
	Coil/Equip Removal per 4-W PR Unbundled Loop Modification, Removal of Bridge Tap, per			UEF	ULM4X		5.23	5.23								
	unbundled loop			UEF	ULMBT		7.97	7.97								
	Iled Network Terminating Wire (UNTW) Unbundled Network Terminating Wire (UNTW) per Pair		1	UENTW	UENPP	0.53	23.51	23.51		1	1		ı	1		
	k Interface Device (NID)		<u> </u>	OFIALAA	DENTY	0.53	23.51	23.51	1	l	1	1	L			1
1.5.401	Network Interface Device (NID) - 1-2 lines			UENTW	UND12		73.53	49.47								
	Network Interface Device (NID) - 1-6 lines			UENTW	UND16		115.96	91.91								
	Network Interface Device Cross Connect - 2 W			UENTW	UNDC2		8.56	8.56								
	Network Interface Device Cross Connect - 4W		<u> </u>	UENTW	UNDC4		8.56	8.56	1							
ONE OTHER, P	PROVISIONING ONLY - NO RATE			UAL, UCL, UDC, UDL, UDN, UEA, UHL, UEANL, UEF, UEQ, UENTW, NTCVG, NTCUD,	INIEGY		2.2-									
	Unbundled Contact Name, Provisioning Only - no rate		 	NTCD1, USL USL, NTCD1	UNECN CCOSF	0.00	0.00	1	!	1	1	ļ				ļ
—				DUST NEGDT	IUUUSE	1	0.00	1	1	1	1	1	1	1		1
	Unbundled DS1 Loop - Superframe Format Option - no rate Unbundled DS1 Loop - Expanded Superframe Format option - no															
				USL, NTCD1 UENTW	CCOEF UNDBX	0.00	0.00									

ATTEMPT RATE LEMENTS Note in the control of the con	UNBUNDLE	D NETWORK ELEMENTS - Kentucky												Att: 2 Exh: A			
Company Comp			Interim	Zone	BCS	USOC		M-m		Name	Discourse	Submitted Elec	Submitted Manually	Incremental Charge - Manual Svc Order vs. Electronic- 1st	Charge - Manual Svc Order vs. Electronic- Add'l	Charge - Manual Svc Order vs. Electronic-	Incremental Charge - Manual Svc Order vs. Electronic- Disc Add'l
Logo Marked Processing with second content of the second of the seco	-					+	Rec					SOMEC	SOMAN			SOMAN	SOMAN
Loop Massace - Presenting William Secretarian, par specimen or particular p	LOOP MAKE-U	 				+		FIISL	Auu i	FIISL	Auu i	SOIVIEC	JOWAN	SOWAN	SOWAN	SOWAN	SOWAN
Search Excitic quanted blazings Search (Section Section of Part Part Part Part Part Part Part Part						1											
Secret Bittered					UMK	UMKLW		23.40	23.40								<u> </u>
March Color Colo					UMK	UMKLP		24.85	24.85								
No. USER OCCENO.CENTRAL OFFICE ASSETS NO.																	ĺ
BAD URRA OF CREATED AND THE ADMINISTRATION OF CREATED AND THE ADMINISTRATION OF THE AD	I INIE ODI ITTINI				UMK	UMKMQ		0.67	0.67								+
Lis Spitting - pet the actions DEC covered spitter UFPS UFPS UFPS UFPS UFPS						1	1									l	L
Line Setting partie exclusion SQ corect - Invalidation	END 0				LIEPSR LIEPSR	URFOS	0.61						1		1	I	
Line Spitting: part by excention SST covered: virtual UEPSR UEPSR USEEN 2.01 3.702 2.120 2.13 9.87								37.02	21.20	21.10	9.87						
Remote Site Presed Loop Law Activation for full busins. CLEC Owner Site Presed Loop - State Superint Activity. CLEC Owner Site Presed Loop - State Superint Activity. CLEC Owner Site Presed Loop - State Superint Activity. CLEC Owner Site Presed Loop - State Superint Activity. CLEC Owner Site Presed Loop - State Superint Activity. CLEC Owner Site Presed Loop - State Superint Activity. CLEC Owner Site Presed Loop - State Superint Activity. CLEC Owner Site Presed Loop - State Superint Activity. Clear Site Superint Activity. Clear Site Superint Activity. Clear Site Superint Activity. Clear Site Superint Activity. Clear Site Superint Activity. Clear Site Superint Activity. Clear Site Superint Activity. Clear Site Superint Activity. Clear Site Superint Activity. Clear Site Superint Activity. Clear Site Superint Activity. Clear Site Superint Activity. Clear Site Superint Activity. Clear Site Superint Activity. Clear Site Superint Activity. Clear Site Superint Activity. Clear Site Superint Activity. Clear Site Site Superint Activity. Clear Site Site Site Superint Activity. Clear Site Site Site Site Site Site Site Site		Line Splitting - per line activation BST owned - virtual			UEPSR UEPSB	UREBV	0.61	37.02	21.20		9.87						
Ower States Ower States	END U																
Remote Site Standard Loop - Subsequent Anniely - CLEC Owned UEPSR UEPSR UPRRA S.3.7 2.1.3																	i
Spatial Spat					UEPSR UEPSB	URERS	0.61	56.73	22.96	7.20	7.20						
UNBUNDLED EXCHANGE ACCESS LOOP 2-WIRE ANALO VOICE GRADE LO					HEPSR HEPSR	IIRERA		53.73	21 31								i
2 Wire Analog Votice Grade Loop Service Level 1*Line Splitting 2 to UPERR UEPSB UEALS 10.56 46.66 22.57 26.66 7.66	UNBUN				OLI SIX OLI SB	OKLKA	L	33.73	21.51			1	l .			l	
2 Wire Analog Voice Grade Loop-Service Level 1-Line Spitting- 2 UsePSR UEPSR UEPSR UEARS 9.50 9.50 9.51 7.90 Wire Spitting-CLEC Owned Spitter 2-Zone 3 3 UEPSR UEPSR UEPSR UEARS 9.50 9.50 9.51 7.90 WIRE Analog Voice Grade Loop-Service Level 1-Line Spitting- 2 UEPSR UEPSR UEPSR VEILS 0.0000 9.50 9.81 7.90 WIRE Analog Voice Grade Loop-Service Level 1-Line Spitting- 3 UEPSR UEPSR VEILS 0.0000 9.50 9.81 7.90 WIRE Analog Voice Grade Loop-Service Level 1-Line Spitting- 4 UEPSR UEPSR VEIPSR UEPSR 0.0000 9.50 9.81 7.90 WIRE Analog Voice Grade Loop-Service																	
2 Wise Analog Voice Grade Loop-Service Level 1-Line Spitting- 2 Wise Analog Voice Grade Loop-Service Level 1-Line Spitting- 2 Wise Analog Voice Grade Loop-Service Level 1-Line Spitting- 2 Wise Analog Voice Grade Loop-Service Level 1-Line Spitting- 2 Wise Analog Voice Grade Loop-Service Level 1-Line Spitting- 2 Wise Analog Voice Grade Loop-Service Level 1-Line Spitting- 2 Wise Analog Voice Grade Loop-Service Level 1-Line Spitting- 2 Wise Analog Voice Grade Loop-Service Level 1-Line Spitting- 2 Wise Analog Voice Grade Loop-Service Level 1-Line Spitting- 2 Wise Analog Voice Grade Loop-Service Level 1-Line Spitting- 2 Wise Analog Voice Grade Loop-Service Level 1-Line Spitting- 3 WEPSR WISESS UEASS 31.11 46.66 22.57 26.65 7.65 2 Wise Analog Voice Grade Loop-Service Level 1-Line Spitting- 2 Wise Analog Voice Grade Loop-Service Level 1-Line Spitting- 2 Wise Analog Voice Grade Loop-Service Level 1-Line Spitting- 2 Wise Analog Voice Grade Loop-Service Level 1-Line Spitting- 2 Wise Analog Voice Grade Loop-Service Level 1-Line Spitting- 2 Wise Analog Voice Grade Loop-Service Level 1-Line Spitting- 2 Wise Analog Voice Grade Loop-Service Level 1-Line Spitting- 2 Wise Analog Voice Grade Loop-Service Level 1-Line Spitting- 2 Wise Analog Voice Grade Loop-Service Level 1-Line Spitting- 2 Wise Analog Voice Grade Loop-Service Level 1-Line Spitting- 2 Wise Analog Voice Grade Loop-Service Level 1-Line Spitting- 2 Wise Analog Voice Grade Loop-Service Level 1-Line Spitting- 2 Wise Analog Voice Grade Loop-Service Level 1-Line Spitting- 3 Wise Analog Voice Grade Roop-Service Level 1-Line Spitting- 4 Wise Analog Voice Grade Roop-Service Level 1-Line Spitting- 4 Wise Analog Voice Grade Roop-Service Level 1-Line Spitting- 4 Wise Analog Voice Grade Roop-Service Level 1-Line Spitting- 4 Wise Analog Voice Grade Roop-Service Level 1-Line Spitting- 4 Wise Analog Voice Grade Roop-Service Level 1-Line Spitting- 5 Wise Analog Voice Grade Roop-Service Level 1-Line Spitti																	
Zone 1				1	UEPSR UEPSB	UEALS	10.56	46.66	22.57	26.65	7.65						1
Zone 2		Zone 1		1	UEPSR UEPSB	UEABS	10.56	46.66	22.57	26.65	7.65						
2 Wire Anaby Voice Grade Loop, Service Level 1-Line Spitting- 2 UEPSR UEPSB UEABS 15.34 46.66 22.57 26.65 7.65 2 Wire Anaby Voice Grade Loop, Service Level 1-Line Spitting- 2 2 UEPSR UEPSB UEABS 31.11 46.66 22.57 26.65 7.65 3 UEPSR UEPSB UEABS 31.11 46.66 22.57 26.65 7.65 4 2 2 2 2 2 2 2 2 2																	i
Zone 2 2 UEPSR UEPSB UEABS 15.34 46.66 22.57 26.65 7.65				2	UEPSR UEPSB	UEALS	15.34	46.66	22.57	26.65	7.65						
Zone 3 2 Wire Anabg Voice Grade Loop-Service Level 1-Line Spitting-Zone 3 2 Wire Anabg Voice Grade Loop-Service Level 1-Line Spitting-Zone 3 3 UEPSR UEPSR UEABS 31.11 46.66 22.57 26.65 7.65		Zone 2		2	UEPSR UEPSB	UEABS	15.34	46.66	22.57	26.65	7.65						
Z. Wire Analog Voice Grade Loop-Service Level 1-Line Spitting-Zone 3 JEPSR UEPSB UEABS 31.11 46.66 22.57 26.65 7.65				_	LIEDOD LIEDOD		04.44	40.00	00.57	00.05	7.05						i
Zone 3 Remote Site 2 Wire Analog Voice Grade Loop-Service Level 1- Lien Spitting - CLEC Owned Spitter - Zone 1 1 UEPSR UEPSB UEARS 6.34 85.03 39.06 59.81 7.90				3	UEPSR UEPSB	UEALS	31.11	46.66	22.57	26.65	7.65						
Remote Site 2 Wire Analog Voice Grande Loop - Service Level 1 1 UEPSR UEPSB UEARS 6.34 85.03 39.05 59.81 7.90				3	LIEPSR LIEPSB	LIFARS	31 11	46 66	22 57	26 65	7 65						i
Line Spitting - CLEC Cowned Spitter - Zone 1				Ŭ	OLI OK OLI OD	OLABO	01.11	40.00	22.01	20.00	7.00						
Line Spitting - CLEC Owned Spitter - Zone 2 2 UEPSR UEPSB UEARS 9.06 85.03 39.05 59.81 7.90				1	UEPSR UEPSB	UEARS	6.34	85.03	39.05	59.81	7.90						i
Remote Sile 2 Wire Analog Voice Grade Loop - Service Level 1-																	
Line Splitting - CLEC Owned Splitter - Zone 3 JUEPSR UEPSB UEARS 14.82 85.03 39.05 59.81 7.90				2	UEPSR UEPSB	UEARS	9.06	85.03	39.05	59.81	7.90						I
PHYSICAL COLLOCATION							4400	0.5.00		50.04	7.00						i
Physical Collocation-2 Wire Cross Connects (Loop) for Line UEPSR UEPSB PEILS 0.0333 24.68 23.68 12.14 10.95	DUVE			3	UEPSR UEPSB	UEARS	14.82	85.03	39.05	59.81	7.90						1
UFFSR UEPSR PEILS 0.0333 24.68 23.68 12.14 10.95	PHISIC						1								1	1	
Virtual Collocation					UEPSR UEPSB	PE1LS	0.0333	24.68	23.68	12.14	10.95						i
INTEROFFICE CHANNEL - DEDICATED TRANSPORT	VIRTU					•								•	•		•
INTEROFFICE CHANNEL DEDICATED TRANSPORT Interoffice Channel - 2-Wire Voice Grade - per mile U1TVX 1L5XX 0.01 Interoffice Channel - 2-Wire Voice Grade - Facility Termination U1TVX U1TV2 29.11 47.34 31.78 22.77 8.75					UEPSR UEPSB	VE1LS	0.0309	24.68	23.68	12.14	10.95						
Interoffice Channel - 2-Wire Voice Grade - per mile				<u> </u>	l	1	1					l	l		l	L	
Interoffice Channel - 2-Wire Voice Grade - Facility Termination	INTER			1	I I I T V Y	11 5YY	0.01								1	1	
Interoffice Channel - 2-Wire Voice Grade Rev Bat per mile								47.34	31.78	22.77	8.75						
Interoffice Channel - 4-Wire Voice Grade - per mile									00		0.70						
Interoffice Channel - 4-Wire Voice Grade - per mile				1													
Interoffice Channel - 4- Wire Voice Grade - Facility Termination								47.34	31.78	22.77	8.75						
Interoffice Channel - 56 kbps - per mile		Interoffice Channel - 4-Wire Voice Grade - per mile			U1TVX	1L5XX	0.01	<u> </u>							ļ		Ļ
Interoffice Channel - 56 kbps - per mile		Interesting Observed A Wine Vision Oceans Facility T			LIATIVO	LIATVA	05.00	47.04	04 =0	00 ==	0		1		1		1
Interoffice Channel - 56 kbps - Facility Termination				1				47.34	31.78	22.17	8.75		 		1	-	
Interoffice Channel - 64 kbps - per mile				1				47.34	31.78	22.77	8.75		-				
Interoffice Channel - 64 kbps - Facility Termination									50		5.76				1		
Interoffice Channel - DS1 - per mile								47.34	31.78	22.77	8.75				<u> </u>		
Interoffice Channel - DS3 - per mile		Interoffice Channel - DS1 - per mile															
Interoffice Channel - DS3 - Facility Termination								105.52	98.46	23.09	20.49						
Interoffice Channel - STS-1 - per mile																	—
Interoffice Channel - STS-1 - Facility Termination								335.40	219.24	89.57	87.75				 		
				1				335 40	210.24	QΩ 57	Ω7 7E		 		1	-	
I WINDWING ELLIAND FIDED		IDLED DARK FIBER	1	1	01101	01110	1,148.01	JJU.40	213.24	09.07	01.15	1	l		1	·	-

UNBUNDLE	ED NETWORK ELEMENTS - Kentucky												Att: 2 Exh: A			
CATEGORY	RATE ELEMENTS	Interim	Zone	BCS	usoc			RATES(\$)			Svc Order Submitted Elec per LSR	Svc Order Submitted Manually per LSR	Incremental Charge - Manual Svc Order vs. Electronic- 1st	Incremental Charge - Manual Svc Order vs. Electronic- Add'I	Incremental Charge - Manual Svc Order vs. Electronic- Disc 1st	Charge -
						Rec	Nonred		Nonrecurring					Rates(\$)		
						NCC	First	Add'l	First	Add'l	SOMEC	SOMAN	SOMAN	SOMAN	SOMAN	SOMAN
	Dark Fiber - Interoffice Transport, Per Four Fiber Strands, Per															
	Route Mile Or Fraction Thereof			UDF, UDFCX	1L5DF	30.74										
	Dark Fiber - Interoffice Transport, Per Four Fiber Strands, Per Route Mile Or Fraction Thereof			UDF, UDFCX	UDF14		732.53	192.67	377.27	241.67						
HIGH CAPACI	TY UNBUNDLED LOCAL LOOP			ODF, ODFCX	ODF 14		132.33	192.07	311.21	241.07						
	STS-1 UNBUNDLED LOCAL LOOP - Stand Alone					l l				ı						
	DS3 Unbundled Local Loop - per mile			UE3	1L5ND	9.25										
	DS3 Unbundled Local Loop - Facility Termination			UE3	UE3PX	308.31	551.38	338.08	173.00	120.42						<u> </u>
	STS-1Unbundled Local Loop - per mile			UDLSX	1L5ND	9.25										
ENILANGED E	STS-1 Unbundled Local Loop - Facility Termination XTENDED LINK (EELs)			UDLSX	UDLS1	320.51	551.38	338.08	173.00	120.42						_
	XTENDED LINK (EELS) rk Elements Used in Combinations	<u> </u>	<u> </u>													<u> </u>
NetWo	2-Wire VG Loop (SL2) in Combination - Zone 1	1	1 1	UNCVX	UEAL2	12.67	125,22	60.48	59.69	7.84				1		
	2-Wire VG Loop (SL2) in Combination - Zone 2	1		UNCVX	UEAL2	17.45	125.22	60.48	59.69	7.84				 		
	2-Wire VG Loop (SL2) in Combination - Zone 3	T	3	UNCVX	UEAL2	33.22	125.22	60.48	59.69	7.84				1		
	4-Wire Analog Voice Grade Loop in Combination - Zone 1		1	UNCVX	UEAL4	29.26	125.22	60.48	59.69	7.84						
	4-Wire Analog Voice Grade Loop in Combination - Zone 2			UNCVX	UEAL4	34.25	125.22	60.48	59.69	7.84						
	4-Wire Analog Voice Grade Loop in Combination - Zone 3			UNCVX	UEAL4	85.06	125.22	60.48	59.69	7.84				ļ		<u> </u>
	2-Wire ISDN Loop in Combination - Zone 1			UNCNX	U1L2X	18.44	125.22	60.48	59.69	7.84						_
	2-Wire ISDN Loop in Combination - Zone 2			UNCNX	U1L2X	25.08	125.22	60.48	59.69	7.84						
	2-Wire ISDN Loop in Combination - Zone 3			UNCNX UNCDX	U1L2X UDL56	42.87 27.59	125.22 125.22	60.48 60.48	59.69 59.69	7.84 7.84						
-	4-Wire 56Kbps Digital Grade Loop in Combination - Zone 1 4-Wire 56Kbps Digital Grade Loop in Combination - Zone 2			UNCDX	UDL56	32.48	125.22	60.48	59.69	7.84						+
	4-Wire 56Kbps Digital Grade Loop in Combination - Zone 3		3	UNCDX	UDL56	36.37	125.22	60.48	59.69	7.84						t
	4-Wire 64Kbps Digital Grade Loop in Combination - Zone 1		1	UNCDX	UDL64	27.59	125.22	60.48	59.69	7.84						
	4-Wire 64Kbps Digital Grade Loop in Combination - Zone 2		2	UNCDX	UDL64	32.48	125.22	60.48	59.69	7.84						1
	4-Wire 64Kbps Digital Grade Loop in Combination - Zone 3		3	UNCDX	UDL64	36.37	125.22	60.48	59.69	7.84						
	4-Wire DS1 Digital Loop in Combination - Zone 1		1	UNC1X	USLXX	86.47	210.70	114.60	63.96	17.97						
	4-Wire DS1 Digital Loop in Combination - Zone 2	<u> </u>	2	UNC1X	USLXX	114.10	210.70	114.60	63.96	17.97						
	4-Wire DS1 Digital Loop in Combination - Zone 3 DS3 Local Loop in combination - per mile	<u> </u>	3	UNC1X UNC3X	USLXX 1L5ND	297.76 9.25	210.70	114.60	63.96	17.97						
	DS3 Local Loop in combination - per mile DS3 Local Loop in combination - Facility Termination			UNC3X	UE3PX	308.31	237.36	147.69	83.43	32.67						
-	STS-1 Local Loop in combination - per mile			UNCSX	1L5ND	9.25	237.30	147.03	03.43	32.07						
	STS-1 Local Loop in combination - Facility Termination			UNCSX	UDLS1	320.51	237.36	147.69	83.43	32.67						
	Interoffice Channel in combination - 2-wire VG - per mile			UNCVX	1L5XX	0.01										
	Interoffice Channel in combination - 2-wire VG - Facility															1
	Termination			UNCVX	U1TV2	23.95	98.09	53.67	56.31	22.42						
	Interoffice Channel in combination - 4-wire VG - per mile			UNCVX	1L5XX	0.01										
	Interoffice Channel in combination - 4-wire VG - Facility			UNCVX	U1TV4	04.00	00.00	50.07	50.04	00.40						
	Termination Interoffice Channel in combination - 4-wire 56 kbps - per mile		1	UNCDX	1L5XX	21.28 0.01	98.09	53.67	56.31	22.42						+
	Interoffice Channel in combination - 4-wire 56 kbps - Facility			UNCDX	ILSAA	0.01										
	Termination			UNCDX	U1TD5	17.25	98.09	53.67	56.31	22.42						
	Interoffice Channel in combination - 4-wire 64 kbps - per mile			UNCDX	1L5XX	0.01										
	Interoffice Channel in combination - 4-wire 64 kbps - Facility															
	Termination			UNCDX	U1TD6	17.25	98.09	53.67	56.31	22.42						ļ
	Interoffice Channel in combination - DS1 - per mile			UNC1X	1L5XX	0.19			ļ					ļ		<u> </u>
\vdash	Interoffice Channel in combination - DS1 Facility Termination	 	<u> </u>	UNC1X	U1TF1	79.02	181.24	123.53	56.72	22.32				 		
	Interoffice Channel in combination - DS3 - per mile	1	<u> </u>	UNC3X	1L5XX	4.09	250.50	144.50	40.00	22.22					1	├
 	Interoffice Channel in combination - DS3 - Facility Termination Interoffice Channel in combination - STS-1 - per mile	 	1	UNC3X UNCSX	U1TF3 1L5XX	966.89 4.09	350.56	141.58	48.00	23.39				1		
 	Interoffice Channel in combination - S1S-1 - per fille Interoffice Channel in combination - STS-1 Facility Termination	 		UNCSX	U1TFS	945.79	350.56	141.58	48.00	23.39				 		—
ADDITIONAL N	NETWORK ELEMENTS	1		2.100/		340.19	555.56	141.50	40.00	20.09				1		
	al Features & Functions:															
	Clear Channel Capability Extended Frame Option - per DS1	ı		U1TD1, ULDD1,UNC1X	CCOEF		0.00	0.00	0.00	0.00						
	Clear Channel Capability Super FrameOption - per DS1	1		U1TD1, ULDD1,UNC1X	CCOSF		0.00	0.00	0.00	0.00						
	Clear Channel Capability (SF/ESF) Option - Subsequent Activity - per DS1			ULDD1, U1TD1, UNC1X, USL	NRCCC		184.91	23.82	1.99	0.78						
	per DS1 C-bit Parity Option - Subsequent Activity - per DS3			U1TD3, ULDD3, UE3, UNC3X	NRCCC NRCC3		205.70	7.20	0.6924	0.78						
\vdash	DS1/DS0 Channel System			UNC1X	MQ1	113.33	205.70 57.26	14.74	1.86	1.67				1		\vdash
												i e				

UNBUND	ED NETWORK ELEMENTS - Kentucky												Att: 2 Exh: A			
CATEGORY	RATE ELEMENTS	Interim	Zone	BCS	USOC		None	RATES(\$)	Name	Diagon	Svc Order Submitted Elec per LSR	Svc Order Submitted Manually per LSR	Incremental Charge - Manual Svc Order vs. Electronic- 1st	Incremental Charge - Manual Svc Order vs. Electronic- Add'I	Incremental Charge - Manual Svc Order vs. Electronic- Disc 1st	Incremental Charge - Manual Svc Order vs. Electronic- Disc Add'l
\vdash			-			Rec	Nonrec First	urring Add'l	Nonrecurring First	Add'l	SOMEC	SOMAN	SOMAN	Rates(\$) SOMAN	SOMAN	SOMAN
++-	Voice Grade COCI in combination			UNCVX	1D1VG	0.6228	6.71	4.84	FIISt	Addi	SUMEC	SUMAN	SUMAN	SUMAN	SUMAN	SUMAN
———	voice Grade COCI in combination	-		UNCVA	IDIVG	0.0220	0.71	4.04	-							-
	Voice Grade COCI - for 2W-SL2 & 4W Voice Grade Local Loop			UEA	1D1VG	0.6228	6.71	4.84								
	Voice Grade COCI - for connection to a channelized DS1 Local			OLA	IDIVO	0.0220	0.71	4.04								†
	Channel in the same SWC as collocation			U1TUC	1D1VG	0.6228	6.71	4.84								
	OCU-DP COCI (2.4-64kbs) in combination			UNCDX	1D1DD	1.32	6.71	4.84								
	OCU-DP COCI (2.4-64kbs) - for Unbundled Digital Loop			UDL	1D1DD	1.32	6.71	4.84								
	OCU-DP COCI (2.4-64kbs) - for connection to a channelized DS1															
	Local Channel in the same SWC as collocation			U1TUD	1D1DD	1.32	6.71	4.84								ļ
	2-wire ISDN COCI (BRITE) in combination			UNCNX	UC1CA	2.84	6.71	4.84								
	2-wire ISDN COCI (BRITE) - for a Local Loop 2-wire ISDN COCI (BRITE) - for connection to a channelized DS1			UDN	UC1CA	2.84	6.71	4.84			ļ					
	Local Channel in the same SWC as collocation			U1TUB	UC1CA	2.84	6.71	4.84								
 	DS1 COCI in combination	 	<u> </u>	UNC1X	UC1D1	11.80	6.71	4.84	 	 				 		
	DS1 COCI - for Stand Alone Local Channel			ULDD1	UC1D1	11.80	6.71	4.84								•
	DS1 COCI - for Stand Alone Interoffice Channel			U1TD1	UC1D1	11.80	6.71	4.84						İ		
	DS1 COCI - for DS1 Local Loop			USL, NTCD1	UC1D1	11.80	6.71	4.84								
	DS1 COCI - for connection to a channelized DS1 Local Channel in															
	the same SWC as collocation			U1TUA	UC1D1	11.80	6.71	4.84								ļ
				UNCVX, UNCDX, UNC1X, UNC3X, UNCSX, UDFCX, XDH1X, HFQC6, XDD2X, XDV6X, XDDFX, XDD4X.												
	Wholesale - UNE, Switch-As-Is Conversion Charge			HFRST, UNCNX	UNCCC		8.98	8.98								
	Wholesale Citz, Cinterine to Conversion Charge			U1TVX, U1TDX,	0.1000		0.00	0.00								
	Unbundled Misc Rate Element, SNE SAI, Single Network Element -			U1TD1, U1TD3,												
	Switch As Is Non-recurring Charge, per circuit (LSR)	i		U1TS1, UDF, UE3	URESL		36.80	16.10								
	Unbundled Misc Rate Element, SNE SAI, Single Network Element -	i		U1TVX, U1TDX,												
	Switch As Is Non-recurring Charge, incremental charge per circuit			U1TD1, U1TD3,	LIDEOD		4.40	4.40								
100	on a spreadsheet ss to DCS - Customer Reconfiguration (FlexServ)			U1TS1, UDF, UE3	URESP	l l	1.49	1.49			l .					
Acce	Customer Reconfiguration Establishment	1			1	1	1.63		2.03		I					1
	DS1 DCS Termination with DS0 Switching					25.69	32.88	23.58		15.88	İ					
	DS1 DCS Termination with DS1 Switching					12.41	25.07	15.76		11.02						
	DS3 DCS Termination with DS1 Switching					154.20	32.88	23.58	21.09	15.88						
Nod	(SynchroNet)															
	Node per month			UNCDX	UNCNT											<u> </u>
Serv	ice Rearrangements			U1TVX, U1TDX,	1	1 1	ı			1				1		
	NRC - Change in Facility Assignment per circuit Service Rearrangement	ı		U1TUC, U1TUD, U1TUB, ULDVX, ULDDX, UNCVX, UNCDX, UNC1X	URETD		101.09	43.04								
	NRC - Change in Facility Assignment per circuit Project Management (added to CFA per circuit if project managed)	1		U1TVX, U1TDX, U1TUC, U1TUD, U1TUB, ULDVX, ULDDX, UNCVX, UNCDX, UNC1X	URETB		3.67	3.67								
COMMINGLI	NRC - Order Coordination Specific Time - Dedicated Transport	I	<u> </u>	UNC1X, UNC3X	OCOSR		18.87	18.87	 	-	1					
COMMINGLI	Commingling Authorization			UNCVX, UNCDX, UNC1X, UNC3X, UNC5X, U1TD1, U1TD3, U1TS1, UE3, UDLSX, U1TVX, U1TDX, U1TUB, ULDVX, ULDD1, ULDD3, ULDS1	CMGAU	0.00	0.00	0.00	0.00	0.00						
Con	mingled (UNE part of single bandwidth circuit)				12.110/10	2.00	2.00	2.00	2.00	3.00				•	1	
150	Commingled VG COCI			XDV2X	1D1VG	0.6228	6.71	4.84								
	Commingled Digital COCI			XDV6X	1D1DD	1.32	6.71	4.84								

CATEGORY RATE ELEMENTS Section			Att: 2 Exh: A												DLED NETWORK ELEMENTS - Kentucky	INRUNDI F
CATEGORY RATE ELEMENTS Submitted Submitted Charge Char	tal Incremental Incre	Incremental		Svc Order	Svc Order						1	l		1	LED HET WORK ELEMENTO - Rentucky	ONDONDE
ATEONY RATE ELEMENTS WEEN BES BES BUSC RATES(I) RATES(II) RATE SELEMENTS WEEN RATE ELEMENTS RATE ELEMENTS RATE ELEMENTS RATE ELEMENTS RATE ELEMENTS RATE ELEMENTS RATE ELEMENTS RATE ELEMENTS RATE ELEMENTS RATE ELEMENTS RAT																
CATEGORY RATE ELEMENTS Interin Zone BCS USO RATES(S) Dept. 158 Order to Section Dept. 158 Order to Sec																
Secretaria								RATES(\$)			USOC	BCS	Zone	Interim	RY RATE FLEMENTS	CATEGORY
Second Color Seco				perLak	perLSK			IIA I LO(ψ)			0000	500	20110	c.	KATE EEEMENTO	DAILCON
Committed ISPAT COST STATE Committed ISPAT COST Committed ISPAT COST Committed ISPAT COST Committed ISPAT COST Cost Cos																
Committee SCAL COS COS	Disc 1st Dis	Add'I	1St													
Committee SCAL COS COS		Rates(\$)	oss			Disconnect	Nonrecurring I	urring	Nonrec	_						
Commission Com	SOMAN SO			SOMAN	SOMEC					Rec						
Commission de ville Training Charmer Commission de ville Training Charmer Commission de ville Training Charmer Commission de ville Training Charmer Commission de ville Training Charmer Commission Charmer C							1			2.84	UC1CA	XDD4X		1	Commingled ISDN COCI	
Commissed Solders in Proceed Colored Colored Colored Colored Colored Solders in Proceed Colored Colo						22,42	56.31		98.09	23.95	U1TV2	XDV2X				
Commergled Selection Control Control																
Committed Visibility of the Committed Character (Committed September 1) Committed September						22.42	56.31	53.67	98.09	20.97	U1TD5	XDD4X				
Commayed Visigo Enterfilities NOPUX LEXX O.11 NOPUX LE						22.42	56.31	53.67	98.09	17.25	U1TD6	XDD4X			Commingled 64kbps Interoffice Channel	
Committing Settle Local Loop Zone 1																
Committingle 2 viet Local Loop Zone 2		i													Commingled VG/DS0 Interoffice Channel Mileage	
Committingle 2 view Local Loop Zone 3 3 DOVEX DELAL 3322 155.22 60.48 59.09 7.84						7.84	59.69	60.48	125.22	12.67	UEAL2	XDV2X	1		Commingled 2-wire Local Loop Zone 1	
Committing in the first Local Loop Zene 1									125.22				2		Commingled 2-wire Local Loop Zone 2	
Committed 4-view Local Loop Zeroe 2													3			
Comminged Selection Control (1997) Comminged Selection (1997) Commin															Commingled 4-wire Local Loop Zone 1	
Comminged Selbage Local Loop Zone 2		$ldsymbol{\sqcup}$														
Comminged Signey Local Loop Zone 3													_			
Comminged 688pps Local Loop Zone 1		$ldsymbol{\sqcup}$														
Commingled 648pe Local Loop Zone 1		igsquare														
Commingled Skiples Local Loop Zone 3																
Commingled SND Local Loop Zone 1																
Comminged ISDN Local Loop Zone 2																
Comminged ISDN Local Loop Zone 2																
Comminged EDM Local Loop Zone 3 3 XDD4X U1L2X 42.87 125.22 60.48 50.69 7.84																
Comminged DST COCI																
Comminged DSI Interoffice Charnel Mileage						7.84	59.69						3			
Commingled DSI Interoffice Charnel Mileage XDHTX ILSXX 0.19																
Commingled DSI/DSO Charnel System						22.32	56.72	123.53	181.24							
Commingled DSI Local Loop Zone 2		\longleftarrow				4.07	4.00		57.00							
Commingled DS1 Local Loop Zone 2		\longleftarrow														
Comminided DSI Local Loop Zone 3 3 XDH1X USLXX 297.76 29													1 .			
Commingled DSS Local Loop HFCG6 UESPX 308.31		\vdash														
Commingled DS3/STS-1 Local Loop Mileage		\vdash				297.76	297.76	297.76	297.76				3			
Comminged SIS-1 Local Loop		\vdash														
Commingled DS3/DS1 Channel System		\vdash				22.67	02.42	147.60	227.26							
Commingled DS3 Interoffice Channel Mileage		 														
Commingled DS3 Interoffice Channel Mileage	-															-
Commingled STS-Interoffice Channel HFRST U1TFS 945.79 350.56 141.58 48.00 23.39	-					25.55	40.00	141.50	330.30							-
Commingled STS-Interoffice Channel Mileage	+					23.30	48.00	141 59	350.56							-
Commingled Dark Fiber - Interoffice Transport, Per Four Fiber Strands, Per Route Mile Or Fraction Thereof HEQDL 1L5DF 30.74	+	 				20.08	40.00	141.00	550.50							-
Strands, Per Route Mile Or Fraction Thereof HEQDL 1LBDF 30.74	+	 								4.03	/LUXX	1.01				-
Commingled Dark Fiber - Interoffice Transport, Per Four Fiber Strands, Per Route Mile Or Fraction Thereof HEQDL UDF14 732.53 192.67 377.27 241.67		1	.							30.74	11.5DF	HEODI				1
Strands, Per Route Mile Or Fraction Thereof	+	 					 			55.74	1.2021					
UNE to Commingled Conversion Tracking XDH1X, HFQC6 CMGUN 0.00		1 1				241.67	377.27	192.67	732.53		UDF14	HEQDL				1
SPA to Commingled Conversion Tracking XDH1X, HFQC6 CMGSP 0.00	- - - - - - - - - - 									0.00						
LNP Charge Per query 0.0008695 13.82 13.82 12.71 1	- - - - - - - - - - 															
LNP Charge Per query	- - - - - - - - - - 					2.20		2.20			1	,				NP Query Ser
LNP Service Establishment Manual 13.82 13.82 12.71 12.71 12.71 14.00 1							i i			0.0008695	1					1
LNP Service Provisioning with Point Code Establishment 953.27 487.00 431.95 317.61 911 PBX LOCATE 911 PBX LOCATE DATABASE CAPABILITY Service Establishment per CLEC per End User Account 9PBDC 9PBDC 9PBTN 1814.00						12.71	12.71	13.82	13.82							1
911 PBX LOCATE 911 PBX LOCATE DATABASE CAPABILITY 911 PBX LOCATE DATABASE CAPABILITY 9PBDC 9PBEU 1,814.00 9PBDC 9PBTN 181.57 9PBT Telephone Number (Monthly) 9PBDC 9PBTN 9PBDC 9PBNM 0.07 9PBDC 9PBNM 0.07 9PBDC																
Service Establishment per CLEC per End User Account																11 PBX LOCA
Changes to TN Range or Customer Profile															11 PBX LOCATE DATABASE CAPABILITY	911 PE
Per Telephone Number (Monthly)									1,814.00		9PBEU	9PBDC			Service Establishment per CLEC per End User Account	
Change Company (Service Provider) ID									181.57							
PBX Locate Service Support per CLEC (Monthit)										0.07					Per Telephone Number (Monthly)	
Service Order Charge									533.00							
911 PBX LOCATE TRANSPORT COMPONENT See Att 3										179.88						
See Att 3						, and the second			7.86		9PBSC	9PBDC				
No. Data disclaire as Will be basis as best as a static as a sant of Complete and															ee Att 3	See At
Nate: Date: displaying an IIII in Interim calcum are interim as a result of a Commission and a																
proce: races displaying an i in interini countin are interin as a result of a Commission order.											1	order.	nission	f a Comm	ote: Rates displaying an "I" in Interim column are interim as a result of	Note: I

UNBU	NDLE	D NETWORK ELEMENTS - Louisiana												Att: 2 Exh: A			
												Svc Order	Svc Order	Incremental	Incremental	Incremental	Incrementa
ı												Submitted	Submitted	Charge -	Charge -	Charge -	Charge -
1												Elec	Manually	Manual Svc	Manual Svc	Manual Svc	Manual Svo
CATEG	ORY	RATE ELEMENTS	Interim	Zone	BCS	USOC			RATES(\$)			per LSR	per LSR	Order vs.	Order vs.	Order vs.	Order vs.
												-	-	Electronic-	Electronic-	Electronic-	Electronic-
														1st	Add'l	Disc 1st	Disc Add'l
-										_ N	D'			000	D-1(#)		
							Rec	Nonred First	Add'l	Nonrecurring First	Add'l	SOMEC	SOMAN	SOMAN	Rates(\$) SOMAN	SOMAN	SOMAN
								11131	Auu i	11130	Auui	JOIVILO	JOINAIN	JOHAN	JONAN	JOWAN	JOHAN
	The "Zo	ne" shown in the sections for stand-alone loops or loops as par	rt of a co	ombina	tion refers to Geogram	hically Deav	eraged UNE Zo	nes. To view 0	eographically l	Deaveraged UN	E Zone Design	ations by Co	entral Office.	refer to intern	et Website:		1
		ww.interconnection.bellsouth.com/become_a_clec/html/interco				,			,,								
OPERA		SUPPORT SYSTEMS (OSS) - "REGIONAL RATES"															
		· ·					•										
	NOTE: (CLEC should contact its contract negotiator if it prefers the "	state sp	ecific"	OSS charges as orde	red by the S	tate Commissio	ons. The OSS c	harges current	ly contained in	this rate exhibi	t are the Bel	South "region	onal" service o	ordering charg	es. CLEC may	y elect either
	the state	e specific Commission ordered rates for the service ordering ch	arges, c	or CLEC	may elect the region	al service or	dering charge, I	however, CLEC	can not obtain	a mixture of th	e two regardle	ss if CLEC I	as a interco	nnection cont	ract establishe	d in each of th	he 9 states.
		(2) Any element that can be ordered electronically will be billed a electronically at present per the LOH, the listed SOMEC rate in															
		bill when it submits an LSR to BellSouth.	tnis cate	egory re	enects the charge that	would be b	illed to a CLEC	once electronic	ordering capai	ollities come on	-iline for that ele	ement. Othe	rwise, the ii	ianuai ordenn	g charge, SON	iAN, will be ap	pplied to a
		OSS - Electronic Service Order Charge, Per Local Service						1			l	1	1	I			
		Request (LSR) - UNE Only				SOMEC		3.50	0.00	3.50	0.00						
		OSS - Manual Service Order Charge, Per Local Service Request						2.30	2.30	1.30	5.50						
		(LSR) - UNE Only				SOMAN		15.20	0.00	15.20	0.00						
		DATE ADVANCEMENT CHARGE															
	NOTE:	The Expedite charge will be maintained commensurate with Be	IISouth'	s FCC		as applicable	e	T	1		1			1			
					UAL, UEANL, UCL,]		I		1	1				
					UEF, UDF, UEQ, UDL, UENTW, UDN,					1							
					UEA, UHL, ULC,												
					USL, U1T12, U1T48,												
					U1TD1, U1TD3,												
					U1TDX, U1TO3,												
					U1TS1, U1TVX,												
					UC1BC, UC1BL,												
					UC1CC, UC1CL,												
					UC1DC, UC1DL,												
					UC1EC, UC1EL,												
					UC1FC, UC1FL,												
					UC1GC, UC1GL,												
					UC1HC, UC1HL,												
					UDL12, UDL48,												
					UDLO3, UDLSX, UE3, ULD12,												
					ULD48, ULDD1,												
					ULDD3, ULDDX,												
					ULDO3, ULDS1,												
					ULDVX, UNC1X,												
					UNC3X, UNCDX,												
					UNCNX, UNCSX,					1							
					UNCVX, UNLD1,]		I		1		l			
					UNLD3, UXTD1,					1							
					UXTD3, UXTS1,					1							
					U1TUC, U1TUD,]		I		1		l			
		LINE Expedite Charge per Circuit and in Annianable 11000			U1TUB,]		I		1	1				
		UNE Expedite Charge per Circuit or Line Assignable USOC, per			U1TUA,NTCVG, NTCUD, NTCD1	SDASP		200.00		1							
OBDED	MODIE	Day CATION CHARGE		<u> </u>	NICOD, NICDI	SUASP		200.00		+	1	1	-	-			1
OKDER	INCUIFI	Order Modification Charge (OMC)		<u> </u>				26.21	0.00	0.00	0.00	1		l			
		Order Modification Additional Dispatch Charge (OMCAD)					1	150.00	0.00	0.00	0.00		 				1
UNBUN		XCHANGE ACCESS LOOP		1				.55.50	5.50	5.50	3.30						
		ANALOG VOICE GRADE LOOP															
		2-Wire Analog Voice Grade Loop - Service Level 1- Zone 1		1	UEANL	UEAL2	12.90	36.54	16.87								
		2-Wire Analog Voice Grade Loop - Service Level 1- Zone 2		2	UEANL	UEAL2	23.33	36.54	16.87								
		2-Wire Analog Voice Grade Loop - Service Level 1- Zone 3		3	UEANL	UEAL2	48.43	36.54	16.87	ļ		1					
<u> </u>		2-Wire Analog Voice Grade Loop - Service Level 1 - Zone 1		1	UEANL	UEASL	12.90	36.54	16.87	-		<u> </u>					
—		2-Wire Analog Voice Grade Loop - Service Level 1 - Zone 2	-	2	UEANL	UEASL	23.33	36.54	16.87	 	-	 	 	 			
		2-Wire Analog Voice Grade Loop - Service Level 1- Zone 3		3	UEANL UEANL	UEASL URETL	48.43	36.54 8.92	16.87 0.88								
		Tag Loop at End User Premise Loop Testing - Basic 1st Half Hour		<u> </u>	UEANL	URETL URET1		33.17	0.00		1	1	-	-			1
		Loop Testing - Basic 1st Hair Hour Loop Testing - Basic Additional Half Hour	1	!	UEANL	URETA	1	19.28	19.28		1	1		1			1
						UNLIA		19.20	19.20	1	1	1	i	1			
						UEAMC		7.92	7 92								
		Manual Order Coordination for UVL-SL1s (per loop) Order Coordination for Specified Conversion Time for UVL-SL1			UEANL	UEAMC		7.92	7.92								

Version: 4Q06 Std ICA 01/05/07

DINDUNDE	ED NETWORK ELEMENTS - Louisiana											Att: 2 Exh: A			
ATEGORY	RATE ELEMENTS	Interim	Zone	BCS	USOC			RATES(\$)	[n	Svc Order Submitted Elec per LSR	Svc Order	Incremental Charge - Manual Svc Order vs. Electronic- 1st	Incremental Charge - Manual Svc Order vs. Electronic- Add'I	Incremental Charge - Manual Svc Order vs. Electronic- Disc 1st	Incrementa Charge - Manual Svo Order vs. Electronic Disc Add'l
			1			Rec	Nonrec		Nonrecurring Disconnect	22152			Rates(\$)		T 0011111
	Unit and I al Nova Decision Value I and billion for DOT and differential		1				First	Add'l	First Add'l	SOMEC	SOMAN	SOMAN	SOMAN	SOMAN	SOMAN
	Unbundled Non-Design Voice Loop, billing for BST providing make	1		UEANL	UEANM		13.04	13.04							
	up (Engineering Information - E.I.) Unbundled Loop Service Rearrangement, change in loop facility,		1	UEAINL	UEAINIVI	+	13.04	13.04	 	-					
	per circuit			UEANL	UREWO		15.75	8.93							
	Bulk Migration, per 2 Wire Voice Loop-SL1		1	UEANL	UREPN		36.54	16.87							1
	Bulk Migration Order Coordination, per 2 Wire Voice Loop-SL1			UEANL	UREPM		7.92	7.92							
2-WIR	E Unbundled COPPER LOOP	•		•	•					•				•	*
	2-Wire Unbundled Copper Loop - Non-Designed Zone 1		1	UEQ	UEQ2X	12.40	35.27	15.60							
	2 Wire Unbundled Copper Loop - Non-Designed - Zone 2		2	UEQ	UEQ2X	14.32	35.27	15.60							
	2 Wire Unbundled Copper Loop - Non-Designed - Zone 3	- 1	3	UEQ	UEQ2X	16.87	35.27	15.60							
	Unbundled Miscellaneous Rate Element, Tag Loop at End User														
	Premise		1	UEQ	URETL		8.92	0.88							
	Loop Testing - Basic 1st Half Hour			UEQ	URET1		33.17	0.00		_					
-+-	Loop Testing - Basic Additional Half Hour		1	UEQ	URETA	-	19.28	19.28		+					
	Manual Order Coordination 2 Wire Unbundled Copper Loop - Non-			UEQ	USBMC		7.92	7.92							
-+-	Designed (per loop) Unbundled Copper Loop - Non-Design, billing for BST providing	-	 	ULW	USBIVIC	 	1.92	1.92		+					
	make-up (Engineering Information - E.I.)			UEQ	UEQMU		13.04	13.04							
	Unbundled Loop Service Rearrangement, change in loop facility,		1	024	ozao		10.01	10.01							1
	per circuit			UEQ	UREWO		14.25	7.42							
	Bulk Migration, per 2 Wire UCL-ND			UEQ	UREPN		35.27	15.60							
	Bulk Migration Order Coordination, per 2 Wire UCL-ND			UEQ	UREPM		7.92	7.92							1
UNBUNDLED	EXCHANGE ACCESS LOOP														
2-WIR	E ANALOG VOICE GRADE LOOP														
	2-Wire Analog Voice Grade Loop - Service Level 2 w/Loop or														
	Ground Start Signaling - Zone 1		1	UEA	UEAL2	14.93	102.10	65.72							
	2-Wire Analog Voice Grade Loop - Service Level 2 w/Loop or														
	Ground Start Signaling - Zone 2		2	UEA	UEAL2	25.35	102.10	65.72		_					
	2-Wire Analog Voice Grade Loop - Service Level 2 w/Loop or		_		115410	50.40	400.40	05.70							
+-	Ground Start Signaling - Zone 3		3	UEA	UEAL2	50.46	102.10	65.72							
	2-Wire Analog Voice Grade Loop - Service Level 2 w/Reverse Battery Signaling - Zone 1		1	UEA	UEAR2	14.93	102.10	65.72							
	2-Wire Analog Voice Grade Loop - Service Level 2 w/Reverse		+ '-	UEA	UEARZ	14.93	102.10	05.72	 	-					
	Battery Signaling - Zone 2		2	UEA	UEAR2	25.35	102.10	65.72							
	2-Wire Analog Voice Grade Loop - Service Level 2 w/Reverse		+	OL/1	02/1112	20.00	102.10	002							1
	Battery Signaling - Zone 3		3	UEA	UEAR2	50.46	102.10	65.72							
	Switch-As-Is Conversion rate per UNE Loop, Single LSR, (per														
	DS0)			UEA	URESL		24.98	3.52							
	Switch-As-Is Conversion rate per UNE Loop, Spreadsheet, (per														
	DS0)			UEA	URESP		26.47	5.01							
	Unbundled Loop Service Rearrangement, change in loop facility,														
	per circuit			UEA	UREWO		87.59	36.30							
	Loop Tagging - Service Level 2 (SL2)		1	UEA	URETL		11.20	1.10							
	Bulk Migration, per 2 Wire Voice Loop-SL2		1	UEA	UREPN		102.10	65.72							
4 14/15	Bulk Migration Order Coordination, per 2 Wire Voice Loop-SL2		1	UEA	UREPM		0.00	0.00							
4-WIR	E ANALOG VOICE GRADE LOOP 4-Wire Analog Voice Grade Loop - Zone 1		1 1	UEA	UEAL4	30.81	127.40	91.02	Т				ı	1	
\longrightarrow	4-Wire Analog Voice Grade Loop - Zone 1 4-Wire Analog Voice Grade Loop - Zone 2	-	2	UEA	UEAL4	38.32	127.40	91.02	+	+					+
-+	4-Wire Analog Voice Grade Loop - Zone 2 4-Wire Analog Voice Grade Loop - Zone 3			UEA	UEAL4	60.39	127.40	91.02		+					
	Switch-As-Is Conversion rate per UNE Loop, Single LSR, (per			OLA	OL/IL4	00.00	127.40	31.02	+	+					+
	DS0)			UEA	URESL		24.98	3.52							
	Switch-As-Is Conversion rate per UNE Loop, Spreadsheet, (per		1	1		† †	200	0.02		1			l	i	†
	DS0)			UEA	URESP		26.47	5.01							
	Unbundled Loop Service Rearrangement, change in loop facility,														
	per circuit			UEA	UREWO		87.59	36.30							
2-WIR	E ISDN DIGITAL GRADE LOOP									_					
	2-Wire ISDN Digital Grade Loop - Zone 1	 	1	UDN	U1L2X	22.09	113.34	76.96					ļ	ļ	<u> </u>
	2-Wire ISDN Digital Grade Loop - Zone 2	.	2	UDN	U1L2X	35.28	113.34	76.96							
	2-Wire ISDN Digital Grade Loop - Zone 3	-	3	UDN	U1L2X	65.18	113.34	76.96		+			-	-	├
1	Unbundled Loop Service Rearrangement, change in loop facility,	l	1	LIDN	UREWO		04.40	44.09		1				l	1
1	per circuit	TIRIEI	OCP	UDN	UKEWU		91.49	44.09				1	l	<u> </u>	ь
2 18/10															
2-WIR	E ASYMMETRICAL DIGITAL SUBSCRIBER LINE (ADSL) COMPA 2 Wire Unbundled ADSL Loop including manual service inquiry &	I IDEL E	1												

UNBUNDL	ED NETWORK ELEMENTS - Louisiana												Att: 2 Exh: A			
CATEGORY	RATE ELEMENTS	Interim	Zone	BCS	usoc			RATES(\$)			Svc Order Submitted Elec per LSR	Svc Order Submitted Manually per LSR	Incremental Charge - Manual Svc Order vs. Electronic- 1st	Incremental Charge - Manual Svc Order vs. Electronic- Add'l	Incremental Charge - Manual Svc Order vs. Electronic- Disc 1st	Incrementa Charge - Manual Svo Order vs. Electronic Disc Add'l
						Rec	Nonred		Nonrecurring					Rates(\$)		
\vdash	OW/set Hele and A DOL Leave including account and including						First	Add'l	First	Add'l	SOMEC	SOMAN	SOMAN	SOMAN	SOMAN	SOMAN
	2 Wire Unbundled ADSL Loop including manual service inquiry & facility reservation - Zone 2		2	UAL	UAL2X	14.09	117.08	68.36								
	Wire Unbundled ADSL Loop including manual service inquiry & facility reservation - Zone 3 Wire Unbundled ADSL Loop without manual service inquiry &		3	UAL	UAL2X	15.75	117.08	68.36								
İ	facility reservaton - Zone 1		1	UAL	UAL2W	12.29	92.83	56.02								
	2 Wire Unbundled ADSL Loop without manual service inquiry &		<u> </u>	OAL	GALLEVV	12.20	32.00	00.02								
	facility reservaton - Zone 2 2 Wire Unbundled ADSL Loop without manual service inquiry &		2	UAL	UAL2W	14.09	92.83	56.02								
	facility reservation - Zone 3 Unbundled Loop Service Rearrangement, change in loop facility,		3	UAL	UAL2W	15.75	92.83	56.02								
İ	per circuit			UAL	UREWO		86.07	40.34								
2-WIR	E HIGH BIT RATE DIGITAL SUBSCRIBER LINE (HDSL) COMPA	TIBLE LO	OOP	107 KZ	ONENO	1	00.07	10.01			l.	l	<u> </u>			
	2 Wire Unbundled HDSL Loop including manual service inquiry &															
igsquare	facility reservation - Zone 1	<u> </u>	1	UHL	UHL2X	9.79	125.50	76.77		ļ						
İ	2 Wire Unbundled HDSL Loop including manual service inquiry & facility reservation - Zone 2		2	UHL	UHL2X	11.52	125.50	76.77								
	2 Wire Unbundled HDSL Loop including manual service inquiry & facility reservation - Zone 3		3	UHL	UHL2X	12.74	125.50	76.77								
	2 Wire Unbundled HDSL Loop without manual service inquiry and		3	OFIL	UHLZX	12.74	125.50	10.11								
	facility reservation - Zone 1	<u> </u>	1	UHL	UHL2W	9.79	101.24	64.43								
	2 Wire Unbundled HDSL Loop without manual service inquiry and facility reservation - Zone 2		2	UHL	UHL2W	11.52	101.24	64.43								
İ	2 Wire Unbundled HDSL Loop without manual service inquiry and facility reservation - Zone 3		3	UHL	UHL2W	12.74	101.24	64.43								
	Unbundled Loop Service Rearrangement, change in loop facility,		Ŭ			12.7										
4 WID	per circuit E HIGH BIT RATE DIGITAL SUBSCRIBER LINE (HDSL) COMPA	FIDI E I A	200	UHL	UREWO		86.00	40.34								
4-WIRI	4 Wire Unbundled HDSL Loop including manual service inquiry and		JUP	1	1	1						1				
	facility reservation - Zone 1		1	UHL	UHL4X	16.24	153.26	104.54								
	4-Wire Unbundled HDSL Loop including manual service inquiry and facility reservation - Zone 2		2	UHL	UHL4X	16.65	153.26	104.54								
İ	4-Wire Unbundled HDSL Loop including manual service inquiry and facility reservation - Zone 3	i	3	UHL	UHL4X	17.34	153.26	104.54								
	4-Wire Unbundled HDSL Loop without manual service inquiry and		Ŭ													
	facility reservation - Zone 1 4-Wire Unbundled HDSL Loop without manual service inquiry and	<u> </u>	1	UHL	UHL4W	16.24	129.00	92.20			1					
	facility reservation - Zone 2		2	UHL	UHL4W	16.65	129.00	92.20								
	4-Wire Unbundled HDSL Loop without manual service inquiry and facility reservation - Zone 3		3	UHL	UHL4W	17.34	129.00	92.20								
	Unbundled Loop Service Rearrangement, change in loop facility,		3			17.34										
	per circuit			UHL	UREWO		86.00	40.34								
4-WIR	E DS1 DIGITAL LOOP 4-Wire DS1 Digital Loop - Zone 1	1	1 4	lust	USLXX	85.70	245.16	152.98								
 	4-Wire DS1 Digital Loop - Zone 1		2	USL	USLXX	194.96	245.16	152.98								
	4-Wire DS1 Digital Loop - Zone 3			USL	USLXX	491.94	245.16	152.98								
	Switch-As-Is Conversion rate per UNE Loop, Single LSR, (per DS1)			USL	URESL		24.98	3.52								
	Switch-As-Is Conversion rate per UNE Loop, Spreadsheet, (per															
	DS1) Unbundled Loop Service Rearrangement, change in loop facility,			USL	URESP		26.47	5.01								
	per circuit	<u> </u>	<u> </u>	USL	UREWO		100.93	42.98		<u> </u>						<u> </u>
4-WIR	E 19.2, 56 OR 64 KBPS DIGITAL GRADE LOOP	1	- 4	lupi	LIDLAY	20.00	404.00	0F 40	1			1		1		
 	4 Wire Unbundled Digital Loop 2.4 Kbps - Zone 1 4 Wire Unbundled Digital Loop 2.4 Kbps - Zone 2	l -		UDL UDL	UDL2X UDL2X	30.99 36.78	121.86 121.86	85.48 85.48		t	1					
\vdash	4 Wire Unbundled Digital Loop 2.4 Kbps - Zone 2	†		UDL	UDL2X	38.92	121.86	85.48		†	1					1
	4 Wire Unbundled Digital Loop 4.8 Kbps -Zone 1			UDL	UDL4X	30.99	121.86	85.48								
	4 Wire Unbundled Digital Loop 4.8 Kbps - Zone 2			UDL	UDL4X	36.78	121.86	85.48								
	4 Wire Unbundled Digital Loop 4.8 Kbps - Zone 3			UDL	UDL4X	38.92	121.86	85.48								
			4	UDL	UDL9X	30.99	121.86	85.48			1	ı —				
	4 Wire Unbundled Digital Loop 9.6 Kbps - Zone 1					30.33										
	5 Wire Unbundled Digital Loop 9.6 Kbps - Zone 2		2	UDL	UDL9X	36.78	121.86	85.48								
			3			36.78 38.92 30.99										

UNBUN	DLE	D NETWORK ELEMENTS - Louisiana												Att: 2 Exh: A			
CHECK	<u> </u>	THE WORK ELEMENTO LOUISIANA											Svc Order Submitted Manually	Incremental Charge - Manual Svc	Incremental Charge - Manual Svc	Incremental Charge - Manual Svc	Incremental Charge - Manual Svc
CATEGOR	RY	RATE ELEMENTS	Interim	Zone	BCS	USOC			RATES(\$)			per LSR	per LSR	Order vs. Electronic- 1st	Order vs. Electronic- Add'l	Order vs. Electronic- Disc 1st	Order vs. Electronic- Disc Add'l
							Rec	Nonrec		Nonrecurring Di	isconnect	1			Rates(\$)		
								First	Add'l	First	Add'l	SOMEC	SOMAN	SOMAN	SOMAN	SOMAN	SOMAN
		4 Wire Unbundled Digital 19.2 Kbps - Zone 3		3	UDL	UDL19	38.92	121.86	85.48								
		4 Wire Unbundled Digital Loop 56 Kbps - Zone 1		1	UDL UDL	UDL56	30.99	121.86	85.48 85.48								
-		4 Wire Unbundled Digital Loop 56 Kbps - Zone 2 4 Wire Unbundled Digital Loop 56 Kbps - Zone 3			UDL	UDL56 UDL56	36.78 38.92	121.86 121.86	85.48 85.48								
		4 Wire Unbundled Digital Loop 56 Kbps - Zone 3 4 Wire Unbundled Digital Loop 64 Kbps - Zone 1			UDL	UDL64	30.99	121.86	85.48								
		4 Wire Unbundled Digital Loop 64 Kbps - Zone 2			UDL	UDL64	36.78	121.86	85.48								
		4 Wire Unbundled Digital Loop 64 Kbps - Zone 3			UDL	UDL64	38.92	121.86	85.48								í
		Switch-As-Is Conversion rate per UNE Loop, Single LSR, (per															í
		DS0)			UDL	URESL		24.98	3.52								
		Switch-As-Is Conversion rate per UNE Loop, Spreadsheet, (per DS0)			UDL	URESP		26.47	5.01								1
		Unbundled Loop Service Rearrangement, change in loop facility, per circuit			UDL	UREWO		101.97	49.67								
2-1	WIRE	Unbundled COPPER LOOP				•							•				
		2-Wire Unbundled Copper Loop-Designed including manual service inquiry & facility reservation - Zone 1		1	UCL	UCLPB	12.29	116.18	67.46								
		2-Wire Unbundled Copper Loop-Designed including manual service inquiry & facility reservation - Zone 2		2	UCL	UCLPB	14.09	116.18	67.46								
		2 Wire Unbundled Copper Loop-Designed including manual service inquiry & facility reservation - Zone 3	9	3	UCL	UCLPB	15.75	116.18	67.46								
		2-Wire Unbundled Copper Loop-Designed without manual service inquiry and facility reservation - Zone 1		1	UCL	UCLPW	12.29	91.92	55.12								
		2-Wire Unbundled Copper Loop-Designed without manual service		2	UCL	UCLPW	14.09	91.92	55.12								
		inquiry and facility reservation - Zone 2 2-Wire Unbundled Copper Loop-Designed without manual service															
		inquiry and facility reservation - Zone 3 Order Coordination for Unbundled Copper Loops (per loop)		3	UCL UCL	UCLPW UCLMC	15.75	91.92 7.92	55.12 7.92								
		Unbundled Loop Service Rearrangement, change in loop facility, per circuit			UCL	UREWO		91.92	42.47								ł
4-1		COPPER LOOP	1	l	UCL	UKEWU	<u> </u>	91.92	42.41	l l							
		4-Wire Copper Loop-Designed including manual service inquiry															
		and facility reservation - Zone 1 4-Wire Copper Loop-Designed including manual service inquiry		1	UCL	UCL4S	22.27	139.69	90.96								
		and facility reservation - Zone 2		2	UCL	UCL4S	18.95	139.69	90.96								ļ
		Wire Copper Loop-Designed including manual service inquiry and facility reservation - Zone 3		3	UCL	UCL4S	10.99	139.69	90.96								
		4-Wire Copper Loop-Designed without manual service inquiry and facility reservation - Zone 1		1	UCL	UCL4W	22.27	115.43	78.63								
		4-Wire Copper Loop-Designed without manual service inquiry and facility reservation - Zone 2		2	UCL	UCL4W	18.95	115.43	78.63								<u> </u>
		4-Wire Copper Loop-Designed without manual service inquiry and facility reservation - Zone 3		3	UCL	UCL4W	10.99	115.43	78.63								1
		Order Coordination for Unbundled Copper Loops (per loop)		J	UCL	UCLMC	10.55	7.92	7.92								
		Unbundled Loop Service Rearrangement, change in loop facility,															Ī
		per circuit			UCL UEA, UDN, UAL,	UREWO		91.92	42.47								
		Order Coordination for Specified Conversion Time (per LSR)		<u> </u>	UHL, UDL, USL	OCOSL		17.56									
Re	earrar	gements	1		1	1							-			1	
		EEL to UNE-L Retermination, per 2 Wire Unbundled Voice Loop- SL2			UEA	UREEL		87.59	36.30								
		EEL to UNE-L Retermination, per 4 Wire Unbundled Voice Loop			UEA	UREEL		87.59	36.30								<u> </u>
		EEL to UNE-L Retermination, per 2 Wire ISDN Loop			UDN	UREEL		91.49	44.09								
		EEL to UNE-L Retermination, per 4 Wire Unbundled Digital Loop			UDL	UREEL		101.97	49.67								
LINE LOS		EEL to UNE-L Retermination, per 4 Wire Unbundled DS1 Loop	<u> </u>		USL	UREEL	1	100.93	42.98								
		MMINGLING ANALOG VOICE GRADE LOOP - COMMINGLING	1	l		_1	L			LL							
	VVINE	2-Wire Analog Voice Grade Loop - Service Level 2 w/Loop or		1			1	I					1				ſ
		Ground Start Signaling - Zone 1 2-Wire Analog Voice Grade Loop - Service Level 2 w/Loop or	<u> </u>	1	NTCVG	UEAL2	14.93	102.10	65.72								
		2-Wire Analog Voice Grade Loop - Service Level 2 wiLoop of Ground Start Signaling - Zone 2 2-Wire Analog Voice Grade Loop - Service Level 2 w/Loop or		2	NTCVG	UEAL2	25.35	102.10	65.72								
		Ground Start Signaling - Zone 3		3	NTCVG	UEAL2	50.46	102.10	65.72								

JNBUNDL	ED NETWORK ELEMENTS - Louisiana												Att: 2 Exh: A			
CATEGORY	RATE ELEMENTS	Interim	Zone	BCS	USOC		Nonrec	RATES(\$)	Nonrecurring	Discounce	Svc Order Submitted Elec per LSR	Svc Order Submitted Manually per LSR	Incremental Charge - Manual Svc Order vs. Electronic- 1st	Incremental Charge - Manual Svc Order vs. Electronic- Add'I	Incremental Charge - Manual Svc Order vs. Electronic- Disc 1st	Incremental Charge - Manual Svc Order vs. Electronic- Disc Add'l
+-		+			-	Rec	First	Add'l	First	Add'l	SOMEC	SOMAN	SOMAN	SOMAN	SOMAN	SOMAN
	2-Wire Analog Voice Grade Loop - Service Level 2 w/Reverse	+			+ +	+	FIISt	Add I	riist	Add I	SOIVIEC	SUMAN	SUMAN	SUMAN	SUMAN	SUMAN
	Battery Signaling - Zone 1		1	NTCVG	UEAR2	14.93	102.10	65.72								
-+	2-Wire Analog Voice Grade Loop - Service Level 2 w/Reverse		-	NICVO	OLANZ	14.55	102.10	05.72								
	Battery Signaling - Zone 2		2	NTCVG	UEAR2	25.35	102.10	65.72								
	2-Wire Analog Voice Grade Loop - Service Level 2 w/Reverse															
	Battery Signaling - Zone 3		3	NTCVG	UEAR2	50.46	102.10	65.72								
	Switch-As-Is Conversion rate per UNE Loop, Single LSR, (per															
	DS0)			NTCVG	URESL		24.98	3.52								
	Switch-As-Is Conversion rate per UNE Loop, Spreadsheet, (per															
	DS0)			NTCVG	URESP		26.47	5.01								
	Unbundled Loop Service Rearrangement, change in loop facility,															
	per circuit			NTCVG	UREWO		87.59	36.30								
	Loop Tagging - Service Level 2 (SL2)			NTCVG	URETL		11.20	1.10								
4-WIR	E ANALOG VOICE GRADE LOOP		1 1	NTCVG	UEAL4	30.81	127.40	91.02	0.00	0.00						
-+	4-Wire Analog Voice Grade Loop - Zone 1 4-Wire Analog Voice Grade Loop - Zone 2	+	7	NTCVG	UEAL4	38.32	127.40	91.02	0.00	0.00						
	4-Wire Analog Voice Grade Loop - Zone 2 4-Wire Analog Voice Grade Loop - Zone 3	+	3	NTCVG	UEAL4	60.39	127.40	91.02	0.00	0.00						
	Switch-As-Is Conversion rate per UNE Loop, Single LSR, (per	1		111010	OLAL	00.00	127.40	31.02	0.00	0.00						
	DS0)			NTCVG	URESL		24.98	3.52								
	Switch-As-Is Conversion rate per UNE Loop, Spreadsheet, (per															
	DS0)			NTCVG	URESP		26.47	5.01								
	Unbundled Loop Service Rearrangement, change in loop facility,															
	per circuit			NTCVG	UREWO		87.59	36.30								
4-WIR	E DS1 DIGITAL LOOP															
	4-Wire DS1 Digital Loop - Zone 1		1	NTCD1	USLXX	85.70	245.16	152.98								
	4-Wire DS1 Digital Loop - Zone 2		2	NTCD1	USLXX	194.96	245.16	152.98								
	4-Wire DS1 Digital Loop - Zone 3		3	NTCD1	USLXX	491.94	245.16	152.98								
	Switch-As-Is Conversion rate per UNE Loop, Single LSR, (per			NTOD 4			0.4.00	0.50								
$\longrightarrow \longmapsto$	DS1) Switch-As-Is Conversion rate per UNE Loop, Spreadsheet, (per		-	NTCD1	URESL		24.98	3.52								
	DS1)			NTCD1	URESP		26.47	5.01								
	Unbundled Loop Service Rearrangement, change in loop facility,	+		NICDI	UNESF	-	20.47	5.01								
	per circuit			NTCD1	UREWO		100.93	42.98								
4-WIR	E 19.2, 56 OR 64 KBPS DIGITAL GRADE LOOP		1		ONETTO		100.00	12.00	1							
	4 Wire Unbundled Digital Loop 2.4 Kbps - Zone 1	1	1	NTCUD	UDL2X	30.99	121.86	85.48								
	4 Wire Unbundled Digital Loop 2.4 Kbps - Zone 2		2	NTCUD	UDL2X	36.78	121.86	85.48								
	4 Wire Unbundled Digital Loop 2.4 Kbps - Zone3		3	NTCUD	UDL2X	38.92	121.86	85.48								
	4 Wire Unbundled Digital Loop 4.8 Kbps -Zone 1		1	NTCUD	UDL4X	30.99	121.86	85.48					1			
	4 Wire Unbundled Digital Loop 4.8 Kbps - Zone 2		2	NTCUD	UDL4X	36.78	121.86	85.48								
	4 Wire Unbundled Digital Loop 4.8 Kbps - Zone 3		3	NTCUD	UDL4X	38.92	121.86	85.48								
	4 Wire Unbundled Digital Loop 9.6 Kbps - Zone 1	1	1	NTCUD	UDL9X	30.99	121.86	85.48								
	5 Wire Unbundled Digital Loop 9.6 Kbps - Zone 2		2	NTCUD	UDL9X	36.78	121.86	85.48								
	6 Wire Unbundled Digital Loop 9.6 Kbps - Zone 3		3	NTCUD	UDL9X	38.92	121.86	85.48								
	4 Wire Unbundled Digital 19.2 Kbps - Zone 1		1	NTCUD	UDL19	30.99	121.86	85.48								
	4 Wire Unbundled Digital 19.2 Kbps - Zone 2	-	2	NTCUD	UDL19	36.78	121.86	85.48								
	4 Wire Unbundled Digital 19.2 Kbps - Zone 3	-	3	NTCUD NTCUD	UDL19	38.92 30.99	121.86	85.48 85.48								
					UDL56		121.86									
	4 Wire Unbundled Digital Loop 56 Kbps - Zone 1	+	2		LIDLES	26 79							ī			L
	4 Wire Unbundled Digital Loop 56 Kbps - Zone 2		2	NTCUD	UDL56	36.78 38.92	121.86 121.86	85.48 85.48								
	4 Wire Unbundled Digital Loop 56 Kbps - Zone 2 4 Wire Unbundled Digital Loop 56 Kbps - Zone 3		3	NTCUD NTCUD	UDL56	38.92	121.86	85.48								
	4 Wire Unbundled Digital Loop 56 Kbps - Zone 2 4 Wire Unbundled Digital Loop 56 Kbps - Zone 3 4 Wire Unbundled Digital Loop 64 Kbps - Zone 1		3	NTCUD NTCUD NTCUD	UDL56 UDL64	38.92 30.99	121.86 121.86	85.48 85.48								
	4 Wire Unbundled Digital Loop 56 Kbps - Zone 2 4 Wire Unbundled Digital Loop 56 Kbps - Zone 3		3 1 2	NTCUD NTCUD	UDL56	38.92	121.86	85.48								
	4 Wire Unbundled Digital Loop 56 Kbps - Zone 2 4 Wire Unbundled Digital Loop 56 Kbps - Zone 3 4 Wire Unbundled Digital Loop 64 Kbps - Zone 1 4 Wire Unbundled Digital Loop 64 Kbps - Zone 2		3 1 2	NTCUD NTCUD NTCUD NTCUD	UDL56 UDL64 UDL64	38.92 30.99 36.78	121.86 121.86 121.86	85.48 85.48 85.48								
	4 Wire Unbundled Digital Loop 56 Kbps - Zone 2 4 Wire Unbundled Digital Loop 56 Kbps - Zone 3 4 Wire Unbundled Digital Loop 64 Kbps - Zone 1 4 Wire Unbundled Digital Loop 64 Kbps - Zone 2 4 Wire Unbundled Digital Loop 64 Kbps - Zone 3 Switch-As-Is Conversion rate per UNE Loop, Single LSR, (per DSO)		3 1 2	NTCUD NTCUD NTCUD NTCUD	UDL56 UDL64 UDL64	38.92 30.99 36.78	121.86 121.86 121.86	85.48 85.48 85.48								
	4 Wire Unbundled Digital Loop 56 Kbps - Zone 2 4 Wire Unbundled Digital Loop 56 Kbps - Zone 3 4 Wire Unbundled Digital Loop 64 Kbps - Zone 1 4 Wire Unbundled Digital Loop 64 Kbps - Zone 2 4 Wire Unbundled Digital Loop 64 Kbps - Zone 3 Switch-As-Is Conversion rate per UNE Loop, Single LSR, (per DS0) Switch-As-Is Conversion rate per UNE Loop, Spreadsheet, (per		3 1 2	NTCUD NTCUD NTCUD NTCUD NTCUD	UDL56 UDL64 UDL64 UDL64 UDL64 URESL	38.92 30.99 36.78	121.86 121.86 121.86 121.86 121.86	85.48 85.48 85.48 85.48 3.52								
	4 Wire Unbundled Digital Loop 56 Kbps - Zone 2 4 Wire Unbundled Digital Loop 56 Kbps - Zone 3 4 Wire Unbundled Digital Loop 54 Kbps - Zone 1 4 Wire Unbundled Digital Loop 64 Kbps - Zone 2 4 Wire Unbundled Digital Loop 64 Kbps - Zone 2 5 Witch-As-Is Conversion rate per UNE Loop, Single LSR, (per DSO) 5 Witch-As-Is Conversion rate per UNE Loop, Spreadsheet, (per DSO) 5 Witch-As-Is Conversion rate per UNE Loop, Spreadsheet, (per DSO)		3 1 2	NTCUD NTCUD NTCUD NTCUD NTCUD	UDL56 UDL64 UDL64 UDL64	38.92 30.99 36.78	121.86 121.86 121.86 121.86	85.48 85.48 85.48 85.48								
	4 Wire Unbundled Digital Loop 56 Kbps - Zone 2 4 Wire Unbundled Digital Loop 56 Kbps - Zone 3 4 Wire Unbundled Digital Loop 56 Kbps - Zone 1 4 Wire Unbundled Digital Loop 64 Kbps - Zone 2 4 Wire Unbundled Digital Loop 64 Kbps - Zone 2 8 Wirte Unbundled Digital Loop 64 Kbps - Zone 3 8 Witch-As-is Conversion rate per UNE Loop, Single LSR, (per DS0) 8 Witch-As-is Conversion rate per UNE Loop, Spreadsheet, (per DS0) Unbundled Loop Service Rearrangement, change in loop facility,		3 1 2	NTCUD NTCUD NTCUD NTCUD NTCUD NTCUD NTCUD NTCUD NTCUD	UDL56 UDL64 UDL64 UDL64 URESL URESP	38.92 30.99 36.78	121.86 121.86 121.86 121.86 24.98	85.48 85.48 85.48 85.48 3.52 5.01								
	4 Wire Unbundled Digital Loop 56 Kbps - Zone 2 4 Wire Unbundled Digital Loop 56 Kbps - Zone 3 4 Wire Unbundled Digital Loop 54 Kbps - Zone 1 4 Wire Unbundled Digital Loop 64 Kbps - Zone 2 4 Wire Unbundled Digital Loop 64 Kbps - Zone 2 5 Witch-As-Is Conversion rate per UNE Loop, Single LSR, (per DSO) 5 Witch-As-Is Conversion rate per UNE Loop, Spreadsheet, (per DSO) 5 Witch-As-Is Conversion rate per UNE Loop, Spreadsheet, (per DSO)		3 1 2	NTCUD NTCUD NTCUD NTCUD NTCUD NTCUD NTCUD NTCUD NTCUD	UDL56 UDL64 UDL64 UDL64 UDL64 URESL	38.92 30.99 36.78	121.86 121.86 121.86 121.86 121.86	85.48 85.48 85.48 85.48 3.52								
	4 Wire Unbundled Digital Loop 56 Kbps - Zone 2 4 Wire Unbundled Digital Loop 56 Kbps - Zone 3 4 Wire Unbundled Digital Loop 56 Kbps - Zone 1 4 Wire Unbundled Digital Loop 64 Kbps - Zone 2 4 Wire Unbundled Digital Loop 64 Kbps - Zone 2 8 Wirte Unbundled Digital Loop 64 Kbps - Zone 3 8 Witch-As-is Conversion rate per UNE Loop, Single LSR, (per DS0) 8 Witch-As-is Conversion rate per UNE Loop, Spreadsheet, (per DS0) Unbundled Loop Service Rearrangement, change in loop facility,		3 1 2	NTCUD NTCUD NTCUD NTCUD NTCUD NTCUD NTCUD NTCUD NTCUD	UDL56 UDL64 UDL64 UDL64 URESL URESP	38.92 30.99 36.78	121.86 121.86 121.86 121.86 24.98	85.48 85.48 85.48 85.48 3.52 5.01								

UNBUNDL	ED NETWORK ELEMENTS - Louisiana												Att: 2 Exh: A			
CATEGORY	RATE ELEMENTS	Interim	Zone	BCS	USOC			RATES(\$)			Svc Order Submitted Elec per LSR	Svc Order Submitted Manually per LSR	Incremental Charge - Manual Svc Order vs. Electronic- 1st	Incremental Charge - Manual Svc Order vs. Electronic- Add'I	Incremental Charge - Manual Svc Order vs. Electronic- Disc 1st	Incremental Charge - Manual Svc Order vs. Electronic- Disc Add'l
						Rec	Nonrec	urring	Nonrecurring				OSS	Rates(\$)		
		+	-	UDC, UEA, UDL,			First	Add'l	First	Add'l	SOMEC	SOMAN	SOMAN	SOMAN	SOMAN	SOMAN
	Maintenance of Service Charge, Basic Time, per half hour			UDN, USL, UAL, UDN, USL, UAL, UHL, UCL, NTCVG, NTCUD, NTCD1, U1TD1, U1TD3, U1TDX, U1TD1, U1TVX, UDF, UDFCX, UDLSX, UE3, ULDD1, ULDD3, ULDDX, ULDS1, ULDVX, UNC1X, UNC3X, UNCOX, ULS	MVVBT		80.00	55.00								
_	Maintenance of Service Charge, Basic Time, per hall hour			UDC, UEA, UDL,	INIVVDI		80.00	55.00								
				UDN, USL, UAL, UHL, UCL, NTCVG, NTCUD, NTCD1, U1TD1, U1TD3, U1TDX, U1TS1, U1TVX, UDF, UDFCX, UDLSX, UE3, ULDD1, ULDD3, ULDD1, ULDD3, ULDVX, UNC1X, UNC3X, UNCDX, UNCSX,												
	Maintenance of Service Charge, Overtime, per half hour			UNCVX, ULS	MVVOT		90.00	65.00								
LOOP MODIF	Maintenance of Service Charge, Premium, per half hour			UDC, UEA, UDL, UDN, USL, UAL, UHL, UCL, NTCVG, NTCUD, NTCD1, U1TD1, U1TD3, U1TDX, UTTS1, U1TVX, UDF, UDFCX, UDLSX, UE3, ULDD1, ULDD3, ULDDX, ULDS1, ULDVX, UNC1X, UNC3X, UNCDX, UNCSX, UNCX, ULS	MVVPT		100.00	75.00								
LOOP MODIF	TICATION	1		UAL, UHL, UCL,			1		1	-	1			-		
	Unbundled Loop Modification, Removal of Load Coils - 2 Wire pair less than or equal to 18k ft, per Unbundled Loop			UEQ, ULS, UEA, UEANL, UEPSR, UEPSB	ULM2L		0.00	0.00								
	Unbundled Loop Modification Removal of Load Coils - 4 Wire less than or equal to 18K ft, per Unbundled Loop	5		UHL, UCL, UEA	ULM4L		0.00	0.00								
	Unbundled Loop Modification Removal of Bridged Tap Removal, per unbundled loop			UAL, UHL, UCL, UEQ, ULS, UEA, UEANL, UEPSR, UEPSB	ULMBT		12.15	12.15								
SUB-LOOPS		1				I .			l	<u> </u>	1			<u> </u>		
Sub-	Loop Distribution Sub-Loop - Per Cross Box Location - CLEC Feeder Facility Set- Up			UEANL, UEF	USBSA		144.09	144.09								
	Sub-Loop - Per Cross Box Location - Per 25 Pair Panel Set-Up Sub-Loop - Per Building Equipment Room - CLEC Feeder Facility			UEANL, UEF	USBSB		10.99	10.99								
	Sub-Loop - Per Building Equipment Room - CLEC Feeder Facility Set-Up Sub-Loop - Per Building Equipment Room - Per 25 Pair Panel Set-			UEANL	USBSC		86.16	86.16								
	Up Up			UEANL	USBSD		27.13	27.13								

UNBUNDLE	D NETWORK ELEMENTS - Louisiana											Att: 2 Exh: A			
CATEGORY	RATE ELEMENTS	Interim	Zone	BCS	usoc			RATES(\$)		Svc Order Submitted Elec per LSR		Incremental Charge - Manual Svc Order vs. Electronic- 1st	Incremental Charge - Manual Svc Order vs. Electronic- Add'I	Incremental Charge - Manual Svc Order vs. Electronic- Disc 1st	Incrementa Charge - Manual Svo Order vs. Electronic- Disc Add'l
						Rec		curring	Nonrecurring Disconnect				Rates(\$)		
							First	Add'l	First Add'l	SOMEC	SOMAN	SOMAN	SOMAN	SOMAN	SOMAN
	Sub-Loop Distribution Per 2-Wire Analog Voice Grade Loop - Zone 1		1	UEANL	USBN2	7.57	63.89	30.06							
	Sub-Loop Distribution Per 2-Wire Analog Voice Grade Loop - Zone 2		2	UEANL	USBN2	12.75	63.89	30.06							
	Sub-Loop Distribution Per 2-Wire Analog Voice Grade Loop - Zone 3		3	UEANL	USBN2	21.45	63.89	30.06							
	Order Coordination for Unbundled Sub-Loops, per sub-loop pair			UEANL	USBMC		7.92	7.92							
	Sub-Loop Distribution Per 4-Wire Analog Voice Grade Loop - Zone 1		1	UEANL	USBN4	11.76	76.75	42.92							
	Sub-Loop Distribution Per 4-Wire Analog Voice Grade Loop - Zone 2		2	UEANL	USBN4	16.84	76.75	42.92							
	Sub-Loop Distribution Per 4-Wire Analog Voice Grade Loop - Zone 3		3	UEANL	USBN4	19.27	76.75	42.92							
	Order Coordination for Unbundled Sub-Loops, per sub-loop pair			UEANL	USBMC		7.92	7.92							
	Sub-Loop 2-Wire Intrabuilding Network Cable (INC)			UEANL	USBR2	2.91	51.48	17.65							
	Order Coordination for Unbundled Sub-Loops, per sub-loop pair			UEANL	USBMC		7.92	7.92							
	Sub-Loop 4-Wire Intrabuilding Network Cable (INC)			UEANL	USBR4	6.58	57.54	23.71							
	Order Coordination for Unbundled Sub-Loops, per sub-loop pair			UEANL	USBMC		7.92	7.92							
	Loop Testing - Basic 1st Half Hour			UEANL	URET1		33.17 19.28	0.00 19.28		-					
	Loop Testing - Basic Additional Half Hour 2 Wire Copper Unbundled Sub-Loop Distribution - Zone 1		1	UEANL UEF	URETA UCS2X	6.26	63.89	30.06	 	1					
	2 Wire Copper Unbundled Sub-Loop Distribution - Zone 2		2	UEF	UCS2X	10.07	63.89	30.06							
	2 Wire Copper Unbundled Sub-Loop Distribution - Zone 3		3	UEF	UCS2X	12.70	63.89	30.06							
							7.00	7.00							
	Order Coordination for Unbundled Sub-Loops, per sub-loop pair 4 Wire Copper Unbundled Sub-Loop Distribution - Zone 1		1	UEF UEF	USBMC UCS4X	8.03	7.92 76.75	7.92 42.92	 	1					1
	4 Wire Copper Unbundled Sub-Loop Distribution - Zone 2		2	UEF	UCS4X	10.71	76.75	42.92							
	4 Wire Copper Unbundled Sub-Loop Distribution - Zone 3			UEF	UCS4X	6.08	76.75	42.92							
	Order Coordination for Unbundled Sub-Loops, per sub-loop pair			UEF	USBMC		7.92	7.92							
	Loop Tagging Service Level 1, Unbundled Copper Loop, Non-														
	Designed and Distribution Subloops			UEF, UEANL	URETL		8.92	0.88							
	Loop Testing - Basic 1st Half Hour		1	UEF	URET1		33.17	0.00		+					
Unbung	Loop Testing - Basic Additional Half Hour			UEF	URETA		19.28	19.28				l	l		
Olibulio	Unbundled Sub-Loop Modification - 2-W Copper Dist Load					1						1	1		
	Coil/Equip Removal per 2-W PR Unbundled Sub-loop Modification - 4-W Copper Dist Load			UEF	ULM2X		0.00	0.00							-
	Coil/Equip Removal per 4-W PR Unbundled Loop Modification, Removal of Bridge Tap, per			UEF	ULM4X		0.00	0.00							-
Unbund	unbundled loop ded Network Terminating Wire (UNTW)			UEF	ULMBT		224.55	4.29							
	Unbundled Network Terminating Wire (UNTW) per Pair			UENTW	UENPP	0.3454	14.72	14.72							
Networ	k Interface Device (NID)													_	
\vdash	Network Interface Device (NID) - 1-2 lines			UENTW	UND12		42.26	27.83							
	Network Interface Device (NID) - 1-6 lines		1	UENTW	UND16		62.86	48.43		1					
\vdash	Network Interface Device Cross Connect - 2 W Network Interface Device Cross Connect - 4W	-	1	UENTW UENTW	UNDC2 UNDC4	1	5.73 5.73	5.73 5.73		+		-	1		-
	PROVISIONING ONLY - NO RATE			02111111	311204		5.73	5.73		1					
	Unbundled Contact Name, Provisioning Only - no rate			UAL, UCL, UDC, UDL, UDN, UEA, UHL, UEANL, UEF, UEQ, UENTW, NTCVG, NTCUD, NTCD1. USL	UNECN	0.00	0.00								
\vdash	Unbundled Contact Name, Provisioning Only - no rate Unbundled DS1 Loop - Superframe Format Option - no rate	-	1	USL, NTCD1	CCOSF	0.00	0.00			1	 				-
	Unbundled DS1 Loop - Superframe Format Option - no rate Unbundled DS1 Loop - Expanded Superframe Format option - no rate			USL, NTCD1	CCOEF		0.00								
\vdash	NID - Dispatch and Service Order for NID installation		<u> </u>	UENTW	UNDBX	0.00	0.00								

UNBUNDLE	D NETWORK ELEMENTS - Louisiana												Att: 2 Exh: A			
CATEGORY	RATE ELEMENTS	Interim	Zone	BCS	usoc			RATES(\$)			Svc Order Submitted Elec per LSR		Incremental Charge - Manual Svc Order vs. Electronic- 1st	Incremental Charge - Manual Svc Order vs. Electronic- Add'I	Incremental Charge - Manual Svc Order vs. Electronic- Disc 1st	Incremental Charge - Manual Svc Order vs. Electronic- Disc Add'l
						Rec	Nonrec		Nonrecurring					Rates(\$)		
							First	Add'l	First	Add'l	SOMEC	SOMAN	SOMAN	SOMAN	SOMAN	SOMAN
LOOP MAKE-U			1		-											
	Loop Makeup - Preordering Without Reservation, per working or spare facility queried (Manual).			UMK	UMKLW		23.29	23.29								1
	Loop Makeup - Preordering With Reservation, per spare facility			OWIN	OWINE		25.25	25.25								
	queried (Manual).			UMK	UMKLP		24.70	24.70								1
	Loop MakeupWith or Without Reservation, per working or spare															
	facility queried (Mechanized)			UMK	UMKMQ		0.19	0.19								
LINE SPLITTIN																1
ENDU	SER ORDERING-CENTRAL OFFICE BASED Line Splitting - per line activation DLEC owned splitter	ı	1	UEPSR UEPSB	UREOS	0.61			ı	ı				1	ı	r
	Line Splitting - per line activation BST owned - physical			UEPSR UEPSB	UREBP	0.61	17.97	10.29								
	Line Splitting - per line activation BST owned - virtual			UEPSR UEPSB	UREBV	0.61	17.97	10.29								
END U	SER ORDERING - REMOTE SITE LINE SPLITTING															-
	Remote Site Shared Loop Line Activation for End Users - CLEC															1
\vdash	Owned Splitter	<u> </u>	1	UEPSR UEPSB	URERS	0.61	56.83	23.00	7.19	7.19						
	Remote Site Shared Loop - Subsequent Activity - CLEC Owned Splitter			HEDED HEDED	URERA		53.82	21.35								i .
LINBIII	Splitter NDLED EXCHANGE ACCESS LOOP	1	1	UEPSR UEPSB	UKEKA	1	53.82	21.35	l .	l .		l		1	l	
	ANALOG VOICE GRADE LOOP															
	2 Wire Analog Voice Grade Loop-Service Level 1-Line Splitting-															
	Zone 1		1	UEPSR UEPSB	UEALS	12.90	36.54	16.87	0.00	0.00						1
	2 Wire Analog Voice Grade Loop-Service Level 1-Line Splitting-															1
	Zone 1		1	UEPSR UEPSB	UEABS	12.90	36.54	16.87	0.00	0.00						
	2 Wire Analog Voice Grade Loop- Service Level 1-Line Splitting-			LIEDOD LIEDOD	115410	00.00	00.54	40.07	0.00	0.00						ĺ
	Zone 2 2 Wire Analog Voice Grade Loop- Service Level 1-Line Splitting-		2	UEPSR UEPSB	UEALS	23.33	36.54	16.87	0.00	0.00						
	Zone 2		2	UEPSR UEPSB	UEABS	23.33	36.54	16.87	0.00	0.00						ĺ
	2 Wire Analog Voice Grade Loop-Service Level 1-Line Splitting-		 	02. 0 02. 03	027.00	20.00	00.01	10.01	0.00	0.00						
	Zone 3		3	UEPSR UEPSB	UEALS	48.43	36.54	16.87	0.00	0.00						
	2 Wire Analog Voice Grade Loop-Service Level 1-Line Splitting-															
	Zone 3		3	UEPSR UEPSB	UEABS	48.43	36.54	16.87	0.00	0.00						
	Remote Site 2 Wire Analog Voice Grade Loop -Service Level 1-			HEDED HEDED	UEARS	7.57	63.89	20.00	0.00	0.00						ĺ
	Line Splitting - CLEC Owned Splitter - Zone 1 Remote Site 2 Wire Analog Voice Grade Loop -Service Level 1-			UEPSR UEPSB	UEARS	7.57	63.69	30.06	0.00	0.00						-
	Line Splitting - CLEC Owned Splitter - Zone 2		2	UEPSR UEPSB	UEARS	12.75	63.89	30.06	0.00	0.00						i
	Remote Site 2 Wire Analog Voice Grade Loop -Service Level 1-				1		00.00									
	Line Splitting - CLEC Owned Splitter - Zone 3		3	UEPSR UEPSB	UEARS	21.45	63.89	30.06	0.00	0.00						1
PHYSI	CAL COLLOCATION															
	Physical Collocation-2 Wire Cross Connects (Loop) for Line				55416	0.0040		44.40								i
VIDTU	Splitting AL COLLOCATION	<u> </u>	<u> </u>	UEPSR UEPSB	PE1LS	0.0318	11.94	11.46	0.00	0.00						L
VIKTU	AL COLLOCATION	1	T T	1	1	1			l	l		1		1	I	
	Virtual Collocation-2 Wire Cross Connects (Loop) for Line Splitting			UEPSR UEPSB	VE1LS	0.0296	11.94	11.46	0.00	0.00				1		1
	DEDICATED TRANSPORT															
INTER	OFFICE CHANNEL - DEDICATED TRANSPORT										-					
	Interoffice Channel - 2-Wire Voice Grade - per mile			U1TVX	1L5XX	0.013										
 	Interoffice Channel - 2-Wire Voice Grade - Facility Termination Interoffice Channel - 2-Wire Voice Grade Rev Bat per mile	-	1	U1TVX U1TVX	U1TV2 1L5XX	22.60 0.013	39.36	26.62		-				 		
	interonice Channel - 2-vvire voice Grade Rev Bat per mile		1	UIIVA	ILDAX	0.013			1	1				1	-	
	Interoffice Channel - 2-Wire VG Rev Bat Facility Termination			U1TVX	U1TR2	22.60	39.36	26.62								i
	Interoffice Channel - 4-Wire Voice Grade - per mile			U1TVX	1L5XX	0.013	22.00									
	Interoffice Channel - 4- Wire Voice Grade - Facility Termination			U1TVX	U1TV4	19.81	39.36	26.62						ļ		!
	Interoffice Channel - 56 kbps - per mile	<u> </u>	1	U1TDX	1L5XX	0.013	20.00	00.00	-	-						
\vdash	Interoffice Channel - 56 kbps - Facility Termination Interoffice Channel - 64 kbps - per mile	 	1	U1TDX U1TDX	U1TD5 1L5XX	15.61 0.013	39.36	26.62						-		
 	Interoffice Channel - 64 kbps - Facility Termination	1		U1TDX	U1TD6	15.61	39.36	26.62								—
	Interoffice Channel - DS1 - per mile			U1TD1	1L5XX	0.2652	55.56	20.02								
	Interoffice Channel - DS1 - Facility Termination			U1TD1	U1TF1	70.47	86.69	79.44	İ	İ				İ		
	Interoffice Channel - DS3 - per mile			U1TD3	1L5XX	6.04										
	Interoffice Channel - DS3 - Facility Termination		\perp	U1TD3	U1TF3	850.45	270.69	158.05								\vdash
	Interoffice Channel - STS-1 - per mile	<u> </u>	<u> </u>	U1TS1	1L5XX	6.04	0=0.0-	150 5-								 '
LIMBU	Interoffice Channel - STS-1 - Facility Termination NDLED DARK FIBER	<u> </u>	1	U1TS1	U1TFS	830.19	270.69	158.05	<u> </u>	<u> </u>				<u> </u>	l	L
UNBU	ADLED DAKK FIDEK															

UNBUNDL	ED NETWORK ELEMENTS - Louisiana												Att: 2 Exh: A			
CATEGORY	RATE ELEMENTS	Interim	Zone	BCS	usoc			RATES(\$)			Svc Order Submitted Elec per LSR		Incremental Charge - Manual Svc Order vs. Electronic- 1st	Incremental Charge - Manual Svc Order vs. Electronic- Add'I	Incremental Charge - Manual Svc Order vs. Electronic- Disc 1st	Charge -
						Rec	Nonrec		Nonrecurring					Rates(\$)		
							First	Add'l	First	Add'l	SOMEC	SOMAN	SOMAN	SOMAN	SOMAN	SOMAN
	Dark Fiber - Interoffice Transport, Per Four Fiber Strands, Per			LIDE LIDEOV	1L5DF	05.00										
	Route Mile Or Fraction Thereof Dark Fiber - Interoffice Transport, Per Four Fiber Strands, Per	1	1	UDF, UDFCX	ILOUF	25.28					1					+
	Route Mile Or Fraction Thereof			UDF, UDFCX	UDF14		620.60	133.88								
HIGH CAPAC	CITY UNBUNDLED LOCAL LOOP			ODI, ODI OX	ODI 14	†	020.00	100.00								
	STS-1 UNBUNDLED LOCAL LOOP - Stand Alone				•		•		•	•	•			•		
	DS3 Unbundled Local Loop - per mile			UE3	1L5ND	10.04										
	DS3 Unbundled Local Loop - Facility Termination			UE3	UE3PX	362.34	438.46	256.30								
	STS-1Unbundled Local Loop - per mile			UDLSX	1L5ND	10.04	100.10	050.00								
ENHANCED	STS-1 Unbundled Local Loop - Facility Termination EXTENDED LINK (EELs)			UDLSX	UDLS1	374.56	438.46	256.30								
	ork Elements Used in Combinations	1	l		1								l		l	
INELW	2-Wire VG Loop (SL2) in Combination - Zone 1		1 1	UNCVX	UEAL2	14.93	94.21	45.09		1						T
	2-Wire VG Loop (SL2) in Combination - Zone 1	1	2	UNCVX	UEAL2	25.35	94.21	45.09		1						1
	2-Wire VG Loop (SL2) in Combination - Zone 3		3	UNCVX	UEAL2	50.46	94.21	45.09		İ						
	4-Wire Analog Voice Grade Loop in Combination - Zone 1		1	UNCVX	UEAL4	30.81	94.21	45.09								
	4-Wire Analog Voice Grade Loop in Combination - Zone 2		2	UNCVX	UEAL4	38.32	94.21	45.09								
	4-Wire Analog Voice Grade Loop in Combination - Zone 3			UNCVX	UEAL4	60.39	94.21	45.09								
	2-Wire ISDN Loop in Combination - Zone 1			UNCNX	U1L2X	22.09	94.21	45.09								
	2-Wire ISDN Loop in Combination - Zone 2		3	UNCNX	U1L2X U1L2X	35.28 65.18	94.21 94.21	45.09								
	2-Wire ISDN Loop in Combination - Zone 3 4-Wire 56Kbps Digital Grade Loop in Combination - Zone 1	1	1	UNCNX UNCDX	UDL56	30.99	94.21	45.09 45.09			1					
	4-Wire 56Kbps Digital Grade Loop in Combination - Zone 2		2	UNCDX	UDL56	36.78	94.21	45.09								
-	4-Wire 56Kbps Digital Grade Loop in Combination - Zone 3		3	UNCDX	UDL56	38.92	94.21	45.09			1					
	4-Wire 64Kbps Digital Grade Loop in Combination - Zone 1		1	UNCDX	UDL64	30.99	94.21	45.09								†
	4-Wire 64Kbps Digital Grade Loop in Combination - Zone 2		2	UNCDX	UDL64	36.78	94.21	45.09								
	4-Wire 64Kbps Digital Grade Loop in Combination - Zone 3		3	UNCDX	UDL64	38.92	94.21	45.09								
	4-Wire DS1 Digital Loop in Combination - Zone 1		1	UNC1X	USLXX	85.70	169.22	100.89								
	4-Wire DS1 Digital Loop in Combination - Zone 2		2	UNC1X	USLXX	194.96	169.22	100.89								
	4-Wire DS1 Digital Loop in Combination - Zone 3		3	UNC1X	USLXX	491.94	169.22	100.89								
	DS3 Local Loop in combination - per mile DS3 Local Loop in combination - Facility Termination			UNC3X UNC3X	1L5ND UE3PX	10.04 362.34	188.45	125.51								
	STS-1 Local Loop in combination - Pacility Termination STS-1 Local Loop in combination - per mile			UNCSX	1L5ND	10.04	100.40	125.51								
	STS-1 Local Loop in combination - Facility Termination	1		UNCSX	UDLS1	374.56	188.45	125.51								
	Interoffice Channel in combination - 2-wire VG - per mile			UNCVX	1L5XX	0.013	.,,,,,,,,,,,,,,,,,,,,,,,,,,,,,,,,,,,,,,									
	Interoffice Channel in combination - 2-wire VG - Facility															
	Termination			UNCVX	U1TV2	22.60	72.60	41.75								
	Interoffice Channel in combination - 4-wire VG - per mile			UNCVX	1L5XX	0.013										
	Interoffice Channel in combination - 4-wire VG - Facility															
	Termination			UNCVX	U1TV4	19.81	72.60	41.75								
	Interoffice Channel in combination - 4-wire 56 kbps - per mile Interoffice Channel in combination - 4-wire 56 kbps - Facility	1	1	UNCDX	1L5XX	0.013					1					
	Termination			UNCDX	U1TD5	15.61	72.60	41.75								
	Interoffice Channel in combination - 4-wire 64 kbps - per mile			UNCDX	1L5XX	0.013	72.00									†
	Interoffice Channel in combination - 4-wire 64 kbps - Facility															
	Termination			UNCDX	U1TD6	15.61	72.60	41.75								
	Interoffice Channel in combination - DS1 - per mile			UNC1X	1L5XX	0.2652										
	Interoffice Channel in combination - DS1 Facility Termination			UNC1X	U1TF1	70.47	143.58	103.88								
	Interoffice Channel in combination - DS3 - per mile	1	<u> </u>	UNC3X	1L5XX	6.04	600.00			ļ						
	Interoffice Channel in combination - DS3 - Facility Termination	!	1	UNC3X UNCSX	U1TF3 1L5XX	850.45 6.04	296.68	121.16		 	1					
	Interoffice Channel in combination - STS-1 - per mile Interoffice Channel in combination - STS-1 Facility Termination	l -	-	UNCSX	U1TFS	830.19	296.68	121.16		1						
ADDITIONAL	NETWORK ELEMENTS	1		0.400/	01110	330.13	230.00	121.10		 	t				1	
	onal Features & Functions:			•	•	. L	1			•		•		•		•
	Clear Channel Capability Extended Frame Option - per DS1	ı		U1TD1, ULDD1,UNC1X	CCOEF		0.00	0.00	0.00	0.00						
		l . –		U1TD1,												
	Clear Channel Capability Super FrameOption - per DS1		<u> </u>	ULDD1,UNC1X	CCOSF	 	0.00	0.00	0.00	0.00						
	Clear Channel Capability (SF/ESF) Option - Subsequent Activity -	1 .		ULDD1, U1TD1,	NIDOGO		404.05	00.70	4.6=							
	per DS1			UNC1X, USL U1TD3, ULDD3,	NRCCC		184.65	23.79	1.97	0.77						
	C-bit Parity Option - Subsequent Activity - per DS3 DS1/DS0 Channel System	i		UE3, UNC3X UNC1X	MQ1	105.09	218.78 59.97	7.66 12.96	0.7263	0.00						+

UNBUND	DLED NETWORK ELEMENTS - Louisiana												Att: 2 Exh: A			
CATEGOR		Interim	Zone	BCS	usoc		Nacco	RATES(\$)	Nonrecurring	Discounce	Svc Order Submitted Elec per LSR	Svc Order Submitted Manually per LSR	Incremental Charge - Manual Svc Order vs. Electronic- 1st	Incremental Charge - Manual Svc Order vs. Electronic- Add'I	Incremental Charge - Manual Svc Order vs. Electronic- Disc 1st	Incrementa Charge - Manual Svo Order vs. Electronic- Disc Add'l
						Rec	Nonrec First	urring Add'l	First	Add'l	SOMEC	SOMAN	SOMAN	Rates(\$) SOMAN	SOMAN	SOMAN
-	Voice Grade COCI in combination			UNCVX	1D1VG	0.6497	5.91	4.26	riist	Add I	SUMEC	SUMAN	SUMAN	SUMAN	SUWAN	SUMAN
-	voice Grade COCI in combination	-		UNCVA	IDIVG	0.6497	5.91	4.20								
	Voice Grade COCI - for 2W-SL2 & 4W Voice Grade Local Loop			UEA	1D1VG	0.6497	5.91	4.26								
	Voice Grade COCI - for connection to a channelized DS1 Local			OLA	IDIVO	0.0437	5.91	4.20								
	Channel in the same SWC as collocation			U1TUC	1D1VG	0.6497	5.91	4.26								
	OCU-DP COCI (2.4-64kbs) in combination			UNCDX	1D1DD	1.38	5.91	4.26								
	OCU-DP COCI (2.4-64kbs) - for Unbundled Digital Loop			UDL	1D1DD	1.38	5.91	4.26								
	OCU-DP COCI (2.4-64kbs) - for connection to a channelized DS1															
	Local Channel in the same SWC as collocation			U1TUD	1D1DD	1.38	5.91	4.26								
	2-wire ISDN COCI (BRITE) in combination			UNCNX	UC1CA	2.96	6.39	4.58								
-	2-wire ISDN COCI (BRITE) - for a Local Loop			UDN	UC1CA	2.96	6.39	4.58			1					
	2-wire ISDN COCI (BRITE) - for connection to a channelized DS1 Local Channel in the same SWC as collocation	1		U1TUB	UC1CA	2.96	6.39	4.58								1
\vdash	DS1 COCI in combination	-	-	UNC1X	UC1CA UC1D1	2.96	5.91	4.58	 		1					
	DS1 COCI in combination DS1 COCI - for Stand Alone Local Channel	l		ULDD1	UC1D1	11.78	5.91	4.26			1					1
	DS1 COCI - for Stand Alone Interoffice Channel			U1TD1	UC1D1	11.78	5.91	4.26	İ							
	DS1 COCI - for DS1 Local Loop			USL, NTCD1	UC1D1	11.78	5.91	4.26								
	DS1 COCI - for connection to a channelized DS1 Local Channel in															
\vdash	the same SWC as collocation		<u> </u>	U1TUA	UC1D1	11.78	5.91	4.26								
				UNCVX, UNCDX, UNC1X, UNC3X, UNCSX, UDFCX, XDH1X, HFQC6, XDD2X, XDV6X, XDDFX, XDD4X.												
	Wholesale - UNE, Switch-As-Is Conversion Charge			HFRST, UNCNX	UNCCC		5.43	5.43								
	Wholesale Cive, Gwitch 715 is conversion charge			U1TVX, U1TDX,	011000		0.40	0.40								
	Unbundled Misc Rate Element, SNE SAI, Single Network Element -	l		U1TD1, U1TD3,												
	Switch As Is Non-recurring Charge, per circuit (LSR)	- 1		U1TS1, UDF, UE3	URESL		36.83	16.12								
	Unbundled Misc Rate Element, SNE SAI, Single Network Element -			U1TVX, U1TDX,												
	Switch As Is Non-recurring Charge, incremental charge per circuit			U1TD1, U1TD3,												
	on a spreadsheet	i		U1TS1, UDF, UE3	URESP	l l	1.49	1.49								
Acc	cess to DCS - Customer Reconfiguration (FlexServ) Customer Reconfiguration Establishment		1		1	1	1.43		1							
	DS1 DCS Termination with DS0 Switching	-			1	19.58	24.81	19.09								
	DS1 DCS Termination with DS1 Switching					10.95	17.93	12.22								
	DS3 DCS Termination with DS1 Switching					149.41	24.81	19.09								
No	de (SynchroNet)				L									l .		ı
	Node per month			UNCDX	UNCNT	15.43										
Ser	rvice Rearrangements					,										
	NRC - Change in Facility Assignment per circuit Service Rearrangement	I		U1TVX, U1TDX, U1TUC, U1TUD, U1TUB, ULDVX, ULDDX, UNCVX, UNCDX, UNC1X U1TVX, U1TDX,	URETD		100.93	42.98								
	NRC - Change in Facility Assignment per circuit Project Management (added to CFA per circuit if project managed)	1		U1TUC, U1TUD, U1TUB, ULDVX, ULDDX, UNCVX, UNCDX, UNC1X	URETB		3.67	3.67								
COMMINGL	NRC - Order Coordination Specific Time - Dedicated Transport		<u> </u>	UNC1X, UNC3X	OCOSR	 	18.85	18.85						-		
	Commingling Authorization			UNCVX, UNCDX, UNC1X, UNC3X, UNCSX, U1TD1, U1TD3, U1TS1, UE3, UDLSX, U1TVX, U1TDX, U1TUB, ULDVX, ULDD1, ULDD3, ULDS1	CMGAU	0.00	0.00	0.00								
Co	mmingled (UNE part of single bandwidth circuit)															
	Commingled VG COCI			XDV2X	1D1VG	0.6497	5.91	4.26								
	Commingled Digital COCI			XDV6X	1D1DD	1.38	5.91	4.26								

UNBUNDLE	D NETWORK ELEMENTS - Louisiana												Att: 2 Exh: A			
CATEGORY	RATE ELEMENTS	Interim	Zone	BCS	usoc			RATES(\$)			Svc Order Submitted Elec per LSR		Incremental Charge - Manual Svc Order vs. Electronic- 1st	Incremental Charge - Manual Svc Order vs. Electronic- Add'I	Incremental Charge - Manual Svc Order vs. Electronic- Disc 1st	Incrementa Charge - Manual Svo Order vs. Electronic- Disc Add'l
						Rec	Nonreci		Nonrecurring					Rates(\$)	•	
							First	Add'l	First	Add'l	SOMEC	SOMAN	SOMAN	SOMAN	SOMAN	SOMAN
	Commingled ISDN COCI			XDD4X	UC1CA	2.96	6.39	4.58								ļ
	Commingled 2-wire VG Interoffice Channel			XDV2X	U1TV2	22.60	72.60	41.75								ļ
	Commingled 4-wire VG Interoffice Channel			XDV6X	U1TV4	19.81	72.60	41.75								
	Commingled 56kbps Interoffice Channel		-	XDD4X	U1TD5	15.61	72.60	41.75			1					
	Commingled 64kbps Interoffice Channel			XDD4X XDV2X, XDV6X,	U1TD6	15.61	72.60	41.75			-					
	Commingled VG/DS0 Interoffice Channel Mileage			XDD4X	1L5XX	0.013										
	Commingled 2-wire Local Loop Zone 1		-1	XDV2X	UEAL2	14.93	94.21	45.09			+					
	Commingled 2-wire Local Loop Zone 2		2	XDV2X XDV2X	UEAL2	25.35	94.21	45.09								-
	Commingled 2-wire Local Loop Zone 3		3	XDV2X XDV2X	UEAL2	50.46	94.21	45.09								+
	Commingled 4-wire Local Loop Zone 1		1	XDV6X	UEAL4	30.81	94.21	45.09								
	Commingled 4-wire Local Loop Zone 2	+	2	XDV6X	UEAL4	38.32	94.21	45.09			<u> </u>			 	 	
	Commingled 4-wire Local Loop Zone 3	+	3	XDV6X	UEAL4	60.39	94.21	45.09			<u> </u>			 	 	
	Commingled 4-wire Local Loop Zone 3 Commingled 56kbps Local Loop Zone 1	1	1	XDD4X	UDL56	30.99	94.21	45.09			1			l	l	
	Commingled 56kbps Local Loop Zone 2		2	XDD4X	UDL56	36.78	94.21	45.09						i	i	
	Commingled 56kbps Local Loop Zone 3		3	XDD4X	UDL56	38.92	94.21	45.09								1
	Commingled 64kbps Local Loop Zone 1		1	XDD4X	UDL64	30.99	94.21	45.09								1
	Commingled 64kbps Local Loop Zone 2		2	XDD4X	UDL64	36.78	94.21	45.09								
	Commingled 64kbps Local Loop Zone 3		3	XDD4X	UDL64	38.92	94.21	45.09								
	Commingled ISDN Local Loop Zone 1		1	XDD4X	U1L2X	22.09	94.21	45.09								
	Commingled ISDN Local Loop Zone 2		2	XDD4X	U1L2X	35.28	94.21	45.09								
	Commingled ISDN Local Loop Zone 3		3	XDD4X	U1L2X	65.18	94.21	45.09								
	Commingled DS1 COCI			XDH1X	UC1D1	11.78	5.91	4.26								
	Commingled DS1 Interoffice Channel			XDH1X	U1TF1	70.47	143.58	103.88								
	Commingled DS1 Interoffice Channel Mileage			XDH1X	1L5XX	0.2652										
	Commingled DS1/DS0 Channel System			XDH1X	MQ1	105.09	59.97	12.96								
	Commingled DS1 Local Loop Zone 1		1	XDH1X	USLXX	85.70	169.22	100.89								
	Commingled DS1 Local Loop Zone 2		2	XDH1X	USLXX	194.96	169.22	100.89								ļ
	Commingled DS1 Local Loop Zone 3		3	XDH1X	USLXX	491.94	169.22	100.89								ļ
	Commingled DS3 Local Loop			HFQC6	UE3PX	362.34	188.45	125.51								
	Commingled DS3/STS-1 Local Loop Mileage			HFQC6, HFRST	1L5ND	10.04										ļ
	Commingled STS-1 Local Loop			HFRST	UDLS1	374.56	188.45	125.51								
	Commingled DS3/DS1 Channel System		-	HFQC6	MQ3	201.48	107.05	48.07			1					
	Commingled DS3 Interoffice Channel		-	HFQC6 HFQC6	U1TF3 1L5XX	850.45 6.04	296.68	121.16								-
	Commingled DS3 Interoffice Channel Mileage			HFRST	U1TFS	830.19	296.68	121.16								
	Commingled STS-1Interoffice Channel			HFRST	1L5XX	6.04	290.00	121.10								
	Commingled STS-1Interoffice Channel Mileage			ПГКОТ	ILSAA	0.04										-
	Commingled Dark Fiber - Interoffice Transport, Per Four Fiber Strands, Per Route Mile Or Fraction Thereof		1	HEQDL	1L5DF	25.28					1			l	İ	1
 	Commingled Dark Fiber - Interoffice Transport, Per Four Fiber	+	 	IILADL	ILJUI	25.20	+				-			 	 	\vdash
	Strands, Per Route Mile Or Fraction Thereof			HEQDL	UDF14		620.60	133.88								
	UNE to Commingled Conversion Tracking			XDH1X, HFQC6	CMGUN	0.00	0.00	0.00	0.00	0.00	1					
	SPA to Commingled Conversion Tracking			XDH1X, HFQC6	CMGSP	0.00	0.00	0.00	0.00	0.00						1
LNP Query Ser				,		0.00			0.00	0.00						1
	LNP Charge Per query					0.0008559										1
	LNP Service Establishment Manual						12.16									1
	LNP Service Provisioning with Point Code Establishment						576.33	294.43								
911 PBX LOCA	TE															
911 PB	X LOCATE DATABASE CAPABILITY															
	Service Establishment per CLEC per End User Account			9PBDC	9PBEU		1,819.00									
	Changes to TN Range or Customer Profile			9PBDC	9PBTN		181.99									
	Per Telephone Number (Monthly)			9PBDC	9PBMM	0.07										
	Change Company (Service Provider) ID			9PBDC	9PBPC		534.22									
	PBX Locate Service Support per CLEC (MonthIt)			9PBDC	9PBMR	178.58								ļ	ļ	
	Service Order Charge		<u> </u>	9PBDC	9PBSC		15.20							l	l	
	X LOCATE TRANSPORT COMPONENT															
See Att	3			1	· · · · · · · · · · · · · · · · · · ·					1			1	1	1	

UNBII	NDI F	D NETWORK ELEMENTS - Mississippi												Att: 2 Exh: A			
2.400	.,,,,,,,,,,,,,,,,,,,,,,,,,,,,,,,,,,,,,,	2 HET WORK EEFWEITTO - MISSISSIPPI		1			ı					Svc Order	Svc Order	Incremental	Incremental	Incremental	Incrementa
			1]					Submitted	Submitted	Charge -	Charge -	Charge -	Charge -
												Elec	Manually	Manual Svc	Manual Svc	Manual Svc	Manual Svo
CATEG	ORY	RATE ELEMENTS	Interim	Zone	BCS	USOC			RATES(\$)			per LSR	per LSR	Order vs.	Order vs.	Order vs.	Order vs.
									- (.,			per Lore	per Lore	Electronic-	Electronic-	Electronic-	Electronic-
														1st	Add'l	Disc 1st	Disc Add'l
															71441	2.00 .01	2.007.444.
							Rec	Nonred		Nonrecurring					Rates(\$)		
							RCC	First	Add'l	First	Add'l	SOMEC	SOMAN	SOMAN	SOMAN	SOMAN	SOMAN
		one" shown in the sections for stand-alone loops or loops as par			tion refers to Geogra _l	phically Deav	eraged UNE Zo	nes. To view G	eographically	Deaveraged UN	E Zone Design	ations by Ce	entral Office	refer to interr	et Website:		
		ww.interconnection.bellsouth.com/become_a_clec/html/interco	nnectio	n.htm													
OPERA	TIONS S	SUPPORT SYSTEMS (OSS) - "REGIONAL RATES"															
		(1) CLEC should contact its contract negotiator if it prefers the "															
	the state	e specific Commission ordered rates for the service ordering ch (2) Any element that can be ordered electronically will be billed a	arges, c	or CLEC	may elect the region	al service or	dering charge, i	nowever, CLEC	can not obtain	a mixture of th	e two regardle	ss if CLEC n	as a interco	nnection cont	ract establishe	ed in each of the	he 9 states.
		l electronically at present per the LOH, the listed SOMEC rate in															
		bill when it submits an LSR to BellSouth.	tnis cate	gory re	enects the charge tha	would be b	illed to a CLEC	once electronic	ordering capai	onities come on-	line for that ele	ement. Othe	rwise, the ii	ianuai orderin	g charge, SON	IAN, WIII be ap	opiled to a
		OSS - Electronic Service Order Charge, Per Local Service				1				1		ı	1	1		1	1
		Request (LSR) - UNE Only	l			SOMEC]	3.50	0.00	3.50	0.00						
		OSS - Manual Service Order Charge, Per Local Service Request	l -			CONILO	 	3.30	5.00	5.50	0.00	t		1		1	<u> </u>
		(LSR) - UNE Only	l			SOMAN]	15.75	0.00	1.97	0.00						
UNE SE	RVICE	DATE ADVANCEMENT CHARGE					İ		5.50		5.50			İ		İ	
		The Expedite charge will be maintained commensurate with Be	IISouth'	s FCC	No.1 Tariff, Section 5	as applicable	9.							•		•	
					UAL, UEANL, UCL,												
			l		UEF, UDF, UEQ,]							l		l	
			l		UDL, UENTW, UDN,]							l		l	
					UEA, UHL, ULC,												
					USL, U1T12, U1T48,												
					U1TD1, U1TD3,												
					U1TDX, U1TO3,												
					U1TS1, U1TVX,												
					UC1BC, UC1BL,												
					UC1CC, UC1CL,												
					UC1DC, UC1DL,												
					UC1EC, UC1EL, UC1FC, UC1FL,												
					UC1GC, UC1GL,												
					UC1HC, UC1HL,												
					UDL12, UDL48,												
					UDLO3, UDLSX.												
					UE3, ULD12,												
					ULD48, ULDD1,												
					ULDD3, ULDDX,												
					ULDO3, ULDS1,												
					ULDVX, UNC1X,												
					UNC3X, UNCDX,												
			l		UNCNX, UNCSX,		l			1				1		1	
			l		UNCVX, UNLD1,]										
			l		UNLD3, UXTD1,]										
			l		UXTD3, UXTS1,]										
			l		U1TUC, U1TUD,]										
			l		U1TUB,		l			1				1		1	
		UNE Expedite Charge per Circuit or Line Assignable USOC, per	l		U1TUA,NTCVG,	00.46-]										
		Day		<u> </u>	NTCUD, NTCD1	SDASP		200.00									
OKDER	MODIFI	CATION CHARGE	 	-			 	00.01	0.00	0.00	2.22	!	 	 		 	!
-		Order Modification Charge (OMC) Order Modification Additional Dispatch Charge (OMCAD)	 	-			 	26.21 150.00	0.00	0.00	0.00		 	 		 	!
IINDII		EXCHANGE ACCESS LOOP	-	1			-	150.00	0.00	0.00	0.00	1		-		-	1
SHEUN		ANALOG VOICE GRADE LOOP			l .		l]	1	I.		1	·	1		1	1
	- WIIVE	2-Wire Analog Voice Grade Loop - Service Level 1- Zone 1		1	UEANL	UEAL2	12.03	37.92	17.55	23.48	5.25			1		1	
		2-Wire Analog Voice Grade Loop - Service Level 1- Zone 1	1	2	UEANL	UEAL2	16.87	37.92	17.55	23.48	5.25	1		1		1	
		2-Wire Analog Voice Grade Loop - Service Level 1- Zone 3		3	UEANL	UEAL2	25.68	37.92	17.55	23.48	5.25			l		l	
		2-Wire Analog Voice Grade Loop - Service Level 1-Zone 4		4	UEANL	UEAL2	43.85	37.92	17.55	23.48	5.25			l		l	
		2-Wire Analog Voice Grade Loop - Service Level 1- Zone 1		1	UEANL	UEASL	12.03	37.92	17.55	23.48	5.25			İ		İ	
		2-Wire Analog Voice Grade Loop - Service Level 1- Zone 2		2	UEANL	UEASL	16.87	37.92	17.55	23.48	5.25			1		1	
		2-Wire Analog Voice Grade Loop - Service Level 1- Zone 3		3	UEANL	UEASL	25.68	37.92	17.55	23.48	5.25						
		2-Wire Analog Voice Grade Loop - Service Level 1-Zone 4		4	UEANL	UEASL	43.85	37.92	17.55	23.48	5.25						
		Tag Loop at End User Premise			UEANL	URETL		8.92	0.88								
		Loop Testing - Basic 1st Half Hour			UEANL	URET1		34.36	0.00								
		Loop Testing - Basic Additional Half Hour Manual Order Coordination for UVL-SL1s (per loop)			UEANL UEANL	URETA UEAMC		19.97 8.20	19.97 8.20								

Version: 4Q06 Std ICA 01/05/07

UNBUNDL	ED NETWORK ELEMENTS - Mississippi												Att: 2 Exh: A			
CATEGORY	RATE ELEMENTS	Interim	Zone	BCS	USOC			RATES(\$)			Svc Order Submitted Elec per LSR		Incremental Charge - Manual Svc Order vs. Electronic- 1st	Incremental Charge - Manual Svc Order vs. Electronic- Add'I	Incremental Charge - Manual Svc Order vs. Electronic- Disc 1st	Incremental Charge - Manual Svo Order vs. Electronic- Disc Add'l
						Rec	Nonrec		Nonrecurring		001150	001111		Rates(\$)	001111	001441
$\vdash \vdash \vdash$	Order Coordination for Coordinat Companies Time for UV/I CL4		-				First	Add'l	First	Add'l	SOMEC	SOMAN	SOMAN	SOMAN	SOMAN	SOMAN
	Order Coordination for Specified Conversion Time for UVL-SL1 (per LSR)			UEANL	OCOSL		18.19	18.19								
	Unbundled Non-Design Voice Loop, billing for BST providing			UEAINL	OCCOSE	1	10.19	10.19								
	make-up (Engineering Information - E.I.)			UEANL	UEANM		13.51	13.51								
	Unbundled Loop Service Rearrangement, change in loop facility,			0271112	O E / II VIII		10.01	10.01								
	per circuit			UEANL	UREWO		15.75	8.92	23.48	5.25						
	Bulk Migration, per 2 Wire Voice Loop-SL1			UEANL	UREPN		37.92	17.55	23.48	5.25						
	Bulk Migration Order Coordination, per 2 Wire Voice Loop-SL1			UEANL	UREPM		8.20	8.20								
2-WIR	E Unbundled COPPER LOOP			luco	lusony		00.50	10.10					1	1	1	
\longrightarrow	2-Wire Unbundled Copper Loop - Non-Designed Zone 1	-		UEQ	UEQ2X	11.01	36.53	16.16	22.66	4.42						
	2 Wire Unbundled Copper Loop - Non-Designed - Zone 2 2 Wire Unbundled Copper Loop - Non-Designed - Zone 3	-		UEQ UEQ	UEQ2X UEQ2X	11.51 11.57	36.53 36.53	16.16 16.16	22.66 22.66	4.42 4.42						
-	2 Wire Unbundled Copper Loop - Non-Designed - Zone 4	<u> </u>		UEQ	UEQ2X	13.10	36.53	16.16	22.66	4.42						
	Tag Loop at End User Premise	<u> </u>	4	UEQ	URETL	13.10	8.92	0.88	22.00	4.42						
	Loop Testing - Basic 1st Half Hour			UEQ	URET1		34.36	0.00								
	Loop Testing - Basic Additional Half Hour		1	UEQ	URETA		19.97	19.97								
	Manual Order Coordination 2 Wire Unbundled Copper Loop - Non-															
	Designed (per loop)			UEQ	USBMC		8.20	8.20								
	Unbundled Copper Loop - Non-Design, billing for BST providing															
	make-up (Engineering Information - E.I.)			UEQ	UEQMU		13.51	13.51								
	Unbundled Loop Service Rearrangement, change in loop facility,			UEQ	LIDEWO		44.04	7.40	22.66	4.42						
	per circuit Bulk Migration, per 2 Wire UCL-ND			UEQ	UREWO UREPN		14.24 36.53	7.42 16.16	22.66	4.42						
\vdash	Bulk Migration Order Coordination, per 2 Wire UCL-ND	-	1	UEQ	UREPM		8.20	8.20	22.00	4.42						-
LINBUNDI ED	EXCHANGE ACCESS LOOP			ULQ	OKEI W		0.20	0.20								
	E ANALOG VOICE GRADE LOOP	l	1	1	1											
	2-Wire Analog Voice Grade Loop - Service Level 2 w/Loop or															
	Ground Start Signaling - Zone 1		1	UEA	UEAL2	13.89	105.96	68.28	52.82	10.37						
	2-Wire Analog Voice Grade Loop - Service Level 2 w/Loop or															
	Ground Start Signaling - Zone 2		2	UEA	UEAL2	18.75	105.96	68.28	52.82	10.37						
	2-Wire Analog Voice Grade Loop - Service Level 2 w/Loop or		_		l											
\longrightarrow	Ground Start Signaling - Zone 3		3	UEA	UEAL2	27.55	105.96	68.28	52.82	10.37						
	2-Wire Analog Voice Grade Loop - Service Level 2 w/Loop or Ground Start Signaling - Zone 4		4	UEA	UEAL2	45.72	105.96	68.28	52.82	10.37						
-	2-Wire Analog Voice Grade Loop - Service Level 2 w/Reverse		4	UEA	UEALZ	40.72	105.90	06.20	52.62	10.37						
	Battery Signaling - Zone 1		1	UEA	UEAR2	13.89	105.96	68.28	52.82	10.37						
	2-Wire Analog Voice Grade Loop - Service Level 2 w/Reverse			0271	O E / II I E	10.00	100.00	00.20	02.02	10.01						
	Battery Signaling - Zone 2		2	UEA	UEAR2	18.75	105.96	68.28	52.82	10.37						
	2-Wire Analog Voice Grade Loop - Service Level 2 w/Reverse															
	Battery Signaling - Zone 3		3	UEA	UEAR2	27.55	105.96	68.28	52.82	10.37						
	2-Wire Analog Voice Grade Loop - Service Level 2 w/Reverse				l											
\vdash	Battery Signaling - Zone 4		4	UEA	UEAR2	45.72	105.96	68.28	52.82	10.37						
	Switch-As-Is Conversion rate per UNE Loop, Single LSR, (per DS0)			UEA	URESL		25.01	3.53								
	Switch-As-Is Conversion rate per UNE Loop, Spreadsheet, (per			UEA	UNESL	1	25.01	3.33								
	DS0)			UEA	URESP		26.50	5.02								
	Unbundled Loop Service Rearrangement, change in loop facility,			0271	OTTEO!		20.00	0.02								
	per circuit			UEA	UREWO		87.56	36.29								
	Loop Tagging - Service Level 2 (SL2)			UEA	URETL		11.19	1.10								
	Bulk Migration, per 2 Wire Voice Loop-SL2			UEA	UREPN		105.96	68.28								
	Bulk Migration Order Coordination, per 2 Wire Voice Loop-SL2			UEA	UREPM		0.00	0.00								<u> </u>
4-WIR	E ANALOG VOICE GRADE LOOP			l	T											
	4-Wire Analog Voice Grade Loop - Zone 1	-	1	UEA	UEAL4	27.47	132.27	94.59	60.68	14.64						
\vdash	4-Wire Analog Voice Grade Loop - Zone 2	-		UEA	UEAL4	38.26 50.03	132.27 132.27	94.59 94.59	60.68 60.68	14.64 14.64				-	-	
\vdash	4-Wire Analog Voice Grade Loop - Zone 3 4-Wire Analog Voice Grade Loop - Zone 4	1		UEA UEA	UEAL4 UEAL4	50.03	132.27	94.59	60.68	14.64				1	1	
\vdash	Switch-As-Is Conversion rate per UNE Loop, Single LSR, (per	-	+	OL/(OLAL4	30.03	102.21	34.33	00.00	14.04						
	DS0)	l		UEA	URESL		25.01	3.53]					l	l	1
	Switch-As-Is Conversion rate per UNE Loop, Spreadsheet, (per			İ	1	1		2.30	İ					İ	İ	
	DS0)	L		UEA	URESP	<u> </u>	26.50	5.02	<u> </u>		<u></u>			<u> </u>	<u> </u>	<u></u>
	Unbundled Loop Service Rearrangement, change in loop facility,															
	per circuit			UEA	UREWO		87.56	36.29]]	l .	<u> </u>
2-WIR	E ISDN DIGITAL GRADE LOOP			1	In a constant				1							
	2-Wire ISDN Digital Grade Loop - Zone 1		1	UDN	U1L2X	21.01	117.61	79.92	52.82	10.37	l			l	l	

UNB	UNDLE	D NETWORK ELEMENTS - Mississippi												Att: 2 Exh: A			
CATE		RATE ELEMENTS	Interim	Zone	BCS	USOC			RATES(\$)			Svc Order Submitted Elec per LSR	Svc Order Submitted Manually per LSR	Incremental Charge - Manual Svc Order vs. Electronic- 1st	Incremental Charge - Manual Svc Order vs. Electronic- Add'l	Incremental Charge - Manual Svc Order vs. Electronic- Disc 1st	Incremental Charge - Manual Svc Order vs. Electronic- Disc Add'l
-							Rec	Nonrec		Nonrecurring First		SOMEC	SOMAN		Rates(\$) SOMAN	SOMAN	SOMAN
-		2-Wire ISDN Digital Grade Loop - Zone 2		2	UDN	U1L2X	27.59	First 117.61	Add'I 79.92	52.82	Add'I 10.37	SOIVIEC	SUMAN	SOMAN	SUMAN	SUMAN	SUMAN
-		2-Wire ISDN Digital Grade Loop - Zone 2 2-Wire ISDN Digital Grade Loop - Zone 3			UDN	U1L2X	37.34	117.61	79.92	52.82	10.37						
		2-Wire ISDN Digital Grade Loop - Zone 4			UDN	U1L2X	59.18	117.61	79.92	52.82	10.37						
		Unbundled Loop Service Rearrangement, change in loop facility,															
		per circuit			UDN	UREWO		91.46	44.07								
	2-WIRE	ASYMMETRICAL DIGITAL SUBSCRIBER LINE (ADSL) COMPA	TIBLE L	.00P							1			1	1	1	1
		2 Wire Unbundled ADSL Loop including manual service inquiry &			UAL	LIALOV	44.44	101.07	70.04	E0 20	7.02						
	1	facility reservation - Zone 1 2 Wire Unbundled ADSL Loop including manual service inquiry &			UAL	UAL2X	11.11	121.27	70.81	50.38	7.93						
		facility reservation - Zone 2		2	UAL	UAL2X	11.47	121.27	70.81	50.38	7.93						
		2 Wire Unbundled ADSL Loop including manual service inquiry &															
		facility reservation - Zone 3		3	UAL	UAL2X	11.74	121.27	70.81	50.38	7.93						
	1	2 Wire Unbundled ADSL Loop including manual service inquiry &	1	-	· · · ·			,]					
-	1	facility reservation - Zone 4	 	4	UAL	UAL2X	12.69	121.27	70.81	50.38	7.93						
	1	2 Wire Unbundled ADSL Loop without manual service inquiry & facility reservaton - Zone 1		1	UAL	UAL2W	11.11	96.15	58.03	50.38	7.93						
	1	2 Wire Unbundled ADSL Loop without manual service inquiry &	1		O/ IL	UALZVV	11.11	30.13	30.03	50.36	1.93						
L	<u> </u>	facility reservaton - Zone 2	<u></u>	2	UAL	UAL2W	11.47	96.15	58.03	50.38	7.93				<u> </u>	<u> </u>	<u> </u>
		2 Wire Unbundled ADSL Loop without manual service inquiry &															
		facility reservaton - Zone 3		3	UAL	UAL2W	11.74	96.15	58.03	50.38	7.93						
		2 Wire Unbundled ADSL Loop without manual service inquiry &		4			40.00	00.45	E0.00	=0.00	=						
-	-	facility reservaton - Zone 4 Unbundled Loop Service Rearrangement, change in loop facility,		4	UAL	UAL2W	12.69	96.15	58.03	50.38	7.93						
		per circuit			UAL	UREWO		86.04	40.33								
	2-WIRE	HIGH BIT RATE DIGITAL SUBSCRIBER LINE (HDSL) COMPA	TIBLE LO	OOP	OAL	OKEWO	1	00.04	40.00		ı	l .			ı	1	1
		2 Wire Unbundled HDSL Loop including manual service inquiry &															
		facility reservation - Zone 1		1	UHL	UHL2X	8.75	129.98	79.52	50.38	7.93						
		2 Wire Unbundled HDSL Loop including manual service inquiry &															
-	1	facility reservation - Zone 2		2	UHL	UHL2X	9.22	129.98	79.52	50.38	7.93						
		2 Wire Unbundled HDSL Loop including manual service inquiry & facility reservation - Zone 3		3	UHL	UHL2X	9.87	129.98	79.52	50.38	7.93						
		2 Wire Unbundled HDSL Loop including manual service inquiry &			OTIL	OTTLEX	5.67	125.50	70.02	50.50	7.55						
		facility reservation - Zone 4		4	UHL	UHL2X	10.46	129.98	79.52	50.38	7.93						
		2 Wire Unbundled HDSL Loop without manual service inquiry and															
		facility reservation - Zone 1		1	UHL	UHL2W	8.75	104.86	66.74	50.38	7.93						
		2 Wire Unbundled HDSL Loop without manual service inquiry and		2			0.00	404.00	00.74	50.00	7.00						
	-	facility reservation - Zone 2 2 Wire Unbundled HDSL Loop without manual service inquiry and		2	UHL	UHL2W	9.22	104.86	66.74	50.38	7.93						
		facility reservation - Zone 3		3	UHL	UHL2W	9.87	104.86	66.74	50.38	7.93						
	1	2 Wire Unbundled HDSL Loop without manual service inquiry and		Ť			5.57	.000	оо т	55.50	55						
	1	facility reservation - Zone 4		4	UHL	UHL2W	10.46	104.86	66.74	50.38	7.93						
		Unbundled Loop Service Rearrangement, change in loop facility,			l												
<u> </u>	4 MUDE	PER CIRCUIT		200	UHL	UREWO	l	85.98	40.33		l						l
-	4-WIKE	HIGH BIT RATE DIGITAL SUBSCRIBER LINE (HDSL) COMPAT 4 Wire Unbundled HDSL Loop including manual service inquiry and	IBLE LO	701		1	т т			1	I	1			l	l	
	1	facility reservation - Zone 1	1	1	UHL	UHL4X	13.78	158.74	108.28	56.72	10.68						
	1	4-Wire Unbundled HDSL Loop including manual service inquiry and	l	<u> </u>			.55	100.14	.00.20	552							
L	<u> </u>	facility reservation - Zone 2	<u> </u>	2	UHL	UHL4X	13.43	158.74	108.28	56.72	10.68						
		4-Wire Unbundled HDSL Loop including manual service inquiry and															
<u> </u>	1	facility reservation - Zone 3	<u> </u>	3	UHL	UHL4X	15.59	158.74	108.28	56.72	10.68						
1	1	4-Wire Unbundled HDSL Loop including manual service inquiry and	1	4			44.40	450.74	100.00	EC 70	40.00						
-	1	facility reservation - Zone 4 4-Wire Unbundled HDSL Loop without manual service inquiry and	 	4	UHL	UHL4X	14.46	158.74	108.28	56.72	10.68				-	-	
	1	facility reservation - Zone 1		1	UHL	UHL4W	13.78	133.62	95.50	56.72	10.68						
	1	4-Wire Unbundled HDSL Loop without manual service inquiry and		Ė		1		100.02		552	.0.50						
		facility reservation - Zone 2		2	UHL	UHL4W	13.43	133.62	95.50	56.72	10.68						
	1	4-Wire Unbundled HDSL Loop without manual service inquiry and	1														
<u> </u>	 	facility reservation - Zone 3	<u> </u>	3	UHL	UHL4W	15.59	133.62	95.50	56.72	10.68				ļ		
1	1	4-Wire Unbundled HDSL Loop without manual service inquiry and facility reservation - Zone 4	1	4	UHL	UHL4W	14.46	133.62	95.50	56.72	10.68						
—	 	Unbundled Loop Service Rearrangement, change in loop facility,	 	4	OLIC	UHL4VV	14.40	133.02	35.50	50.72	10.00						
1	1	per circuit	1		UHL	UREWO		85.98	40.33								
		DS1 DIGITAL LOOP					<u> </u>										
		4-Wire DS1 Digital Loop - Zone 1		1	USL	USLXX	79.08	253.93	158.45	46.10	12.07						

INBUNDLI	ED NETWORK ELEMENTS - Mississippi												Att: 2 Exh: A			
ATEGORY	RATE ELEMENTS	Interim	Zone	BCS	USOC			RATES(\$)				Svc Order Submitted Manually per LSR	Incremental Charge - Manual Svc Order vs. Electronic- 1st	Incremental Charge - Manual Svc Order vs. Electronic- Add'l	Incremental Charge - Manual Svc Order vs. Electronic- Disc 1st	Incrementa Charge - Manual Svo Order vs. Electronic- Disc Add'l
						Rec	Nonrec		Nonrecurring					Rates(\$)		
							First	Add'l	First	Add'l	SOMEC	SOMAN	SOMAN	SOMAN	SOMAN	SOMAN
	4-Wire DS1 Digital Loop - Zone 2		2	USL	USLXX	129.38	253.93	158.45	46.10	12.07						
	4-Wire DS1 Digital Loop - Zone 3		3	USL	USLXX	206.74	253.93	158.45	46.10	12.07						
	4-Wire DS1 Digital Loop - Zone 4		4	USL	USLXX	458.46	253.93	158.45	46.10	12.07						
	Switch-As-Is Conversion rate per UNE Loop, Single LSR, (per															
	DS1)			USL	URESL		25.01	3.53								
	Switch-As-Is Conversion rate per UNE Loop, Spreadsheet, (per															1
	DS1)			USL	URESP		26.50	5.02								
	Unbundled Loop Service Rearrangement, change in loop facility,															1
	per circuit			USL	UREWO		100.90	42.96								
4-WIR	E 19.2, 56 OR 64 KBPS DIGITAL GRADE LOOP	1		002	ONETTO	1	100.00	12.00	l .	1				l .		
- 7 11110	4 Wire Unbundled Digital Loop 2.4 Kbps-Zone 1	1	1	UDL	UDL2X	27.44	126.53	88.85	60.68	14.64				ı		T T
-+		1		UDL	UDL2X	34.55	126.53	88.85	60.68	14.64						\vdash
$\!\!\!+\!\!\!-$	4 Wire Unbundled Digital Loop 2.4 Kbps - Zone 2	 												-		┼──
	4 Wire Unbundled Digital Loop 2.4 Kbps - Zone 3	+		UDL	UDL2X	40.76	126.53	88.85	60.68	14.64				 		
$-\!\!+\!\!-\!\!\!-$	4 Wire Unbundled Digital Loop 2.4 Kbps - Zone 4	1	4		UDL2X	32.25	126.53	88.85	60.68	14.64				ļ		↓
	4 Wire Unbundled Digital Loop 4.8 Kbps - Zone 1	1		UDL	UDL4X	27.44	126.53	88.85	60.68	14.64						↓
	4 Wire Unbundled Digital Loop 4.8 Kbps - Zone 2	1	2		UDL4X	34.55	126.53	88.85	60.68	14.64						1
	4 Wire Unbundled Digital Loop 4.8 Kbps - Zone 3		3		UDL4X	40.76	126.53	88.85	60.68	14.64						
	4 Wire Unbundled Digital Loop 4.8 Kbps - Zone 4		4	UDL	UDL4X	32.25	126.53	88.85	60.68	14.64						
	4 Wire Unbundled Digital Loop 9.6 Kbps - Zone 1		1	UDL	UDL9X	27.44	126.53	88.85	60.68	14.64						
	5 Wire Unbundled Digital Loop 9.6 Kbps - Zone 2		2	UDL	UDL9X	34.55	126.53	88.85	60.68	14.64						1
	6 Wire Unbundled Digital Loop 9.6 Kbps - Zone 3		3	LIDI	UDL9X	40.76	126.53	88.85	60.68	14.64						
-+	7 Wire Unbundled Digital Loop 9.6 Kbps - Zone 4			UDL	UDL9X	32.25	126.53	88.85	60.68	14.64						
-+-	4 Wire Unbundled Digital 19.2 Kbps - Zone 1			UDL	UDL19	27.44	126.53	88.85	60.68	14.64						
-+-		+				34.55				14.64						
$-\!\!+\!\!-\!\!\!-$	4 Wire Unbundled Digital 19.2 Kbps - Zone 2	1		UDL	UDL19		126.53	88.85	60.68							
	4 Wire Unbundled Digital 19.2 Kbps - Zone 3			UDL	UDL19	40.76	126.53	88.85	60.68	14.64						
	4 Wire Unbundled Digital 19.2 Kbps - Zone 4			UDL	UDL19	32.25	126.53	88.85	60.68	14.64						ļ
	4 Wire Unbundled Digital Loop 56 Kbps - Zone 1		1	UDL	UDL56	27.44	126.53	88.85	60.68	14.64						<u> </u>
	4 Wire Unbundled Digital Loop 56 Kbps - Zone 2			UDL	UDL56	34.55	126.53	88.85	60.68	14.64						ļ
	4 Wire Unbundled Digital Loop 56 Kbps - Zone 3			UDL	UDL56	40.76	126.53	88.85	60.68	14.64						
	4 Wire Unbundled Digital Loop 56 Kbps - Zone 4		4	UDL	UDL56	32.25	126.53	88.85	60.68	14.64						
	4 Wire Unbundled Digital Loop 64 Kbps - Zone 1		1	UDL	UDL64	27.44	126.53	88.85	60.68	14.64						
	4 Wire Unbundled Digital Loop 64 Kbps - Zone 2		2	UDL	UDL64	34.55	126.53	88.85	60.68	14.64						1
	4 Wire Unbundled Digital Loop 64 Kbps - Zone 3		3	UDL	UDL64	40.76	126.53	88.85	60.68	14.64						
	4 Wire Unbundled Digital Loop 64 Kbps - Zone 4		4	UDL	UDL64	32.25	126.53	88.85	60.68	14.64						1
	Switch-As-Is Conversion rate per UNE Loop, Single LSR, (per															1
	DS0)			UDL	URESL		25.01	3.53								
-	Switch-As-Is Conversion rate per UNE Loop, Spreadsheet, (per															1
	DS0)			UDL	URESP		26.50	5.02								
-+-	Unbundled Loop Service Rearrangement, change in loop facility,	1		ODL	UKLSI		20.50	3.02								
				UDL	UREWO		101.04	40.66								
0.14/10	per circuit			UDL	UKEWU	l l	101.94	49.66	l					l		<u>.</u>
Z-WIKI	E Unbundled COPPER LOOP	1	1			1	1		1					1		1
	2-Wire Unbundled Copper Loop-Designed including manual		1	UCL	LIOL DD	44.44	400.04	00.07	50.00	7.00						
	service inquiry & facility reservation - Zone 1		1	UCL	UCLPB	11.11	120.34	69.87	50.38	7.93						
	2-Wire Unbundled Copper Loop-Designed including manual					ll	400.5		E0					l		1
	service inquiry & facility reservation - Zone 2		2	UCL	UCLPB	11.47	120.34	69.87	50.38	7.93						
	2 Wire Unbundled Copper Loop-Designed including manual service	9	1		1]			1	1				1		Ì
L	inquiry & facility reservation - Zone 3	<u> </u>	3	UCL	UCLPB	11.74	120.34	69.87	50.38	7.93						<u> </u>
	2 Wire Unbundled Copper Loop-Designed including manual service	9												1		
	inquiry & facility reservation - Zone 4	1	4	UCL	UCLPB	12.69	120.34	69.87	50.38	7.93				1		Ì
	2-Wire Unbundled Copper Loop-Designed without manual service				İ	1								İ		1
1	inquiry and facility reservation - Zone 1	1	1	UCL	UCLPW	11.11	95.21	57.09	50.38	7.93				1		1
-+	2-Wire Unbundled Copper Loop-Designed without manual service		<u> </u>		1		55.21	000	33.50					1		1
	inquiry and facility reservation - Zone 2	1	2	UCL	UCLPW	11.47	95.21	57.09	50.38	7.93				1		Ì
-+	2-Wire Unbundled Copper Loop-Designed without manual service	1			306 11	11.47	30.21	37.03	55.56	7.33				l		t
	inquiry and facility reservation - Zone 3		3	UCL	UCLPW	11.74	95.21	57.09	50.38	7.93				l		1
-+		1	3	OOL	JOLI W	11.74	30.21	31.09	50.56	1.93						\vdash
	2-Wire Unbundled Copper Loop-Designed without manual service		4	UCL	UCLPW	40.00	05.01	E7.00	50.00	7.00				l		1
1	inquiry and facility reservation - Zone 4	1	4			12.69	95.21	57.09	50.38	7.93				l		
	Order Coordination for Unbundled Copper Loops (per loop)	1	 	UCL	UCLMC		8.20	8.20								↓
		1	i	i	1	1			l	1				l	l	1
	Unbundled Loop Service Rearrangement, change in loop facility,															
	per circuit			UCL	UREWO		95.21	42.40								
4-WIRI	per circuit E COPPER LOOP			UCL	UREWO		95.21	42.40								<u> </u>
4-WIRI	per circuit			UCL	UREWO UCL4S	17.30	95.21	42.40 94.22	56.72	10.68						

UNBUNDLI	D NETWORK ELEMENTS - Mississippi												Att: 2 Exh: A			
CATEGORY	RATE ELEMENTS	Interim	Zone	BCS	USOC			RATES(\$)				Svc Order Submitted Manually per LSR	Incremental Charge - Manual Svc Order vs. Electronic- 1st	Incremental Charge - Manual Svc Order vs. Electronic- Add'l	Incremental Charge - Manual Svc Order vs. Electronic- Disc 1st	Incremental Charge - Manual Svc Order vs. Electronic- Disc Add'l
						Rec	Nonrec		Nonrecurring		001150	SOMAN	SOMAN	Rates(\$)	SOMAN	SOMAN
	A Wine Connection Decimal including according to the				1		First	Add'l	First	Add'l	SOMEC	SOMAN	SOMAN	SOMAN	SOMAN	SOMAN
	4-Wire Copper Loop-Designed including manual service inquiry and facility reservation - Zone 2		2	UCL	UCL4S	18.84	144.68	94.22	56.72	10.68						
	4-Wire Copper Loop-Designed including manual service inquiry and facility reservation - Zone 3		3	UCL	UCL4S	21.33	144.68	94.22	56.72	10.68						
	4-Wire Copper Loop-Designed including manual service inquiry and facility reservation - Zone 4		4	UCL	UCL4S	21.33	144.68	94.22	56.72	10.68						
	4-Wire Copper Loop-Designed without manual service inquiry and facility reservation - Zone 1		1	UCL	UCL4W	17.30	119.56	81.44	56.72	10.68						
	4-Wire Copper Loop-Designed without manual service inquiry and facility reservation - Zone 2		2	UCL	UCL4W	18.84	119.56	81.44	56.72	10.68						
	4-Wire Copper Loop-Designed without manual service inquiry and															
	facility reservation - Zone 3 4-Wire Copper Loop-Designed without manual service inquiry and		3	UCL	UCL4W	21.33	119.56	81.44	56.72	10.68						
	facility reservation - Zone 4		4	UCL	UCL4W	21.33	119.56	81.44	56.72	10.68						
\vdash	Order Coordination for Unbundled Copper Loops (per loop) Unbundled Loop Service Rearrangement, change in loop facility,			UCL	UCLMC	+	8.20	8.20								
	per circuit			UCL UEA, UDN, UAL,	UREWO		95.21	42.40								
Poorre	Order Coordination for Specified Conversion Time (per LSR) ngements			UHL, UDL, USL	OCOSL		18.19									
Realiz	EEL to UNE-L Retermination, per 2 Wire Unbundled Voice Loop- SL2			UEA	UREEL		87.56	36.29								
	EEL to UNIE I Determination nov 4 Wire Link, and ad Vision Loop			UEA	UREEL		87.56	36.29								
	EEL to UNE-L Retermination, per 4 Wire Unbundled Voice Loop EEL to UNE-L Retermination, per 2 Wire ISDN Loop			UDN	UREEL		91.46	44.07								
	EEL to UNE-L Retermination, per 4 Wire Unbundled Digital Loop			UDL	UREEL		101.94	49.66								
	EEL to UNE-L Retermination, per 4 Wire Unbundled DS1 Loop			USL	UREEL		100.90	42.96								
UNE LOOP CO	DMMINGLING															
2-WIR	ANALOG VOICE GRADE LOOP - COMMINGLING			ı	1	1			1	1						1
	2-Wire Analog Voice Grade Loop - Service Level 2 w/Loop or Ground Start Signaling - Zone 1		1	NTCVG	UEAL2	13.89	105.96	68.28	52.82	10.37						
	2-Wire Analog Voice Grade Loop - Service Level 2 w/Loop or Ground Start Signaling - Zone 2		2	NTCVG	UEAL2	18.75	105.96	68.28	52.82	10.37						
	2-Wire Analog Voice Grade Loop - Service Level 2 w/Loop or Ground Start Signaling - Zone 3		3	NTCVG	UEAL2	27.55	105.96	68.28	52.82	10.37						
	2-Wire Analog Voice Grade Loop - Service Level 2 w/Loop or Ground Start Signaling - Zone 4		4	NTCVG	UEAL2	45.72	105.96	68.28	52.82	10.37						
	2-Wire Analog Voice Grade Loop - Service Level 2 w/Reverse		-	NIOVO	OLALL	40.72	100.00	00.20	02.02	10.07						
	Battery Signaling - Zone 1 2-Wire Analog Voice Grade Loop - Service Level 2 w/Reverse		1	NTCVG	UEAR2	13.89	105.96	68.28	52.82	10.37						
	Battery Signaling - Zone 2		2	NTCVG	UEAR2	18.75	105.96	68.28	52.82	10.37						
	2-Wire Analog Voice Grade Loop - Service Level 2 w/Reverse Battery Signaling - Zone 3		3	NTCVG	UEAR2	27.55	105.96	68.28	52.82	10.37						
	2-Wire Analog Voice Grade Loop - Service Level 2 w/Reverse Battery Signaling - Zone 4		4	NTCVG	UEAR2	45.72	105.96	68.28	52.82	10.37						
	Switch-As-Is Conversion rate per UNE Loop, Single LSR, (per DS0)			NTCVG	URESL		25.01	3.53								
	Switch-As-Is Conversion rate per UNE Loop, Spreadsheet, (per DS0)			NTCVG	URESP		26.50	5.02								
	Unbundled Loop Service Rearrangement, change in loop facility, per circuit			NTCVG	UREWO		87.56	36.29								
	Loop Tagging - Service Level 2 (SL2)			NTCVG	URETL		11.19	1.10								
				NTCVG			, and the second									
4-WIR	E ANALOG VOICE GRADE LOOP - COMMINGLING	1	1 4	NTCVG	UEAL4	27.47	132.27	94.59	60.68	14.64	1	1				
\vdash	4-Wire Analog Voice Grade Loop - Zone 1 4-Wire Analog Voice Grade Loop - Zone 2	-	2	NTCVG	UEAL4 UEAL4	38.26	132.27	94.59	60.68	14.64		 				-
	4-Wire Analog Voice Grade Loop - Zone 2 4-Wire Analog Voice Grade Loop - Zone 3		3	NTCVG	UEAL4	50.03	132.27	94.59	60.68	14.64		-				
	4-Wire Analog Voice Grade Loop - Zone 4		4	NTCVG	UEAL4	50.03	132.27	94.59	60.68	14.64						
	Switch-As-Is Conversion rate per UNE Loop, Single LSR, (per DS0)			NTCVG	URESL		25.01	3.53								
	Switch-As-Is Conversion rate per UNE Loop, Spreadsheet, (per DS0)			NTCVG	URESP		26.50	5.02								

HINRHINI	DI E	D NETWORK ELEMENTS - Mississippi												Att: 2 Exh: A			
UNDUNI	DLE	D NET WORK ELEMENTS - MISSISSIPPI	1	ı		1	1					Svc Order	Svc Order	Incremental	Incremental	Incremental	Incremental
												Submitted	Submitted	Charge -	Charge -	Charge -	Charge -
		D	l	_					D			Elec	Manually	Manual Svc	Manual Svc	Manual Svc	Manual Svc
CATEGOR	₹Y	RATE ELEMENTS	Interim	Zone	BCS	USOC			RATES(\$)			per LSR	per LSR	Order vs.	Order vs.	Order vs.	Order vs.
														Electronic-	Electronic-	Electronic-	Electronic-
														1st	Add'l	Disc 1st	Disc Add'l
							Rec	Nonrec	urring	Nonrecurring	Disconnect			oss	Rates(\$)		
							Nec	First	Add'l	First	Add'l	SOMEC	SOMAN	SOMAN	SOMAN	SOMAN	SOMAN
		Unbundled Loop Service Rearrangement, change in loop facility,															
		per circuit			NTCVG	UREWO		87.56	36.29								
4-V	WIRE	DS1 DIGITAL LOOP					l l			L.			l l				
		4-Wire DS1 Digital Loop - Zone 1		1	NTCD1	USLXX	79.08	253.93	158.45	46.10	12.07						
		4-Wire DS1 Digital Loop - Zone 2		2	NTCD1	USLXX	129.38	253.93	158.45	46.10	12.07						
		4-Wire DS1 Digital Loop - Zone 3		3	NTCD1	USLXX	206.74	253.93	158.45	46.10	12.07						
		4-Wire DS1 Digital Loop - Zone 4		4	NTCD1	USLXX	458.46	253.93	158.45	46.10	12.07						
		Switch-As-Is Conversion rate per UNE Loop, Single LSR, (per		<u> </u>		COLOR	100.10	200.00	100.10	10.10	12.07						
		DS1)			NTCD1	URESL		25.01	3.53								
 		Switch-As-Is Conversion rate per UNE Loop, Spreadsheet, (per			NICDI	UNLOL		25.01	5.55								
		DS1)			NTCD1	URESP		26.50	5.02								
\vdash			+	\vdash	MICDI	UNESP	+	∠0.30	5.02	-							
1 1		Unbundled Loop Service Rearrangement, change in loop facility,			NTODA	LIBEWO	1	400.00	40.00								
		per circuit	1		NTCD1	UREWO		100.90	42.96						i .		
4-1		19.2, 56 OR 64 KBPS DIGITAL GRADE LOOP			I	1											ı
		4 Wire Unbundled Digital Loop 2.4 Kbps-Zone 1			NTCUD	UDL2X	27.44	126.53	88.85	60.68	14.64						
\vdash		4 Wire Unbundled Digital Loop 2.4 Kbps - Zone 2		2	NTCUD	UDL2X	34.55	126.53	88.85	60.68	14.64						
		4 Wire Unbundled Digital Loop 2.4 Kbps - Zone 3			NTCUD	UDL2X	40.76	126.53	88.85	60.68	14.64						
		4 Wire Unbundled Digital Loop 2.4 Kbps - Zone 4		4	NTCUD	UDL2X	32.25	126.53	88.85	60.68	14.64						
		4 Wire Unbundled Digital Loop 4.8 Kbps - Zone 1		1	NTCUD	UDL4X	27.44	126.53	88.85	60.68	14.64						
		4 Wire Unbundled Digital Loop 4.8 Kbps - Zone 2		2	NTCUD	UDL4X	34.55	126.53	88.85	60.68	14.64						
		4 Wire Unbundled Digital Loop 4.8 Kbps - Zone 3		3	NTCUD	UDL4X	40.76	126.53	88.85	60.68	14.64						
		4 Wire Unbundled Digital Loop 4.8 Kbps - Zone 4		4		UDL4X	32.25	126.53	88.85	60.68	14.64						
		4 Wire Unbundled Digital Loop 9.6 Kbps - Zone 1		1	NTCUD	UDL9X	27.44	126.53	88.85	60.68	14.64						
		5 Wire Unbundled Digital Loop 9.6 Kbps - Zone 2		2	NTCUD	UDL9X	34.55	126.53	88.85	60.68	14.64						
		6 Wire Unbundled Digital Loop 9.6 Kbps - Zone 3		3	NTCUD	UDL9X	40.76	126.53	88.85	60.68	14.64						
-		7 Wire Unbundled Digital Loop 9.6 Kbps - Zone 4		4	NTCUD	UDL9X	32.25	126.53	88.85	60.68	14.64						
-		4 Wire Unbundled Digital 19.2 Kbps - Zone 1	1	1	NTCUD	UDL19	27.44	126.53	88.85	60.68	14.64						
-		4 Wire Unbundled Digital 19.2 Kbps - Zone 2	1	2	NTCUD	UDL19	34.55	126.53	88.85	60.68	14.64						
			1														
		4 Wire Unbundled Digital 19.2 Kbps - Zone 3	.	3	NTCUD	UDL19	40.76	126.53	88.85	60.68	14.64						
		4 Wire Unbundled Digital 19.2 Kbps - Zone 4		4	NTCUD	UDL19	32.25	126.53	88.85	60.68	14.64						
		4 Wire Unbundled Digital Loop 56 Kbps - Zone 1		1	NTCUD	UDL56	27.44	126.53	88.85	60.68	14.64						
		4 Wire Unbundled Digital Loop 56 Kbps - Zone 2		2	NTCUD	UDL56	34.55	126.53	88.85	60.68	14.64						
		4 Wire Unbundled Digital Loop 56 Kbps - Zone 3		3	NTCUD	UDL56	40.76	126.53	88.85	60.68	14.64						
		4 Wire Unbundled Digital Loop 56 Kbps - Zone 4		4	NTCUD	UDL56	32.25	126.53	88.85	60.68	14.64						
		4 Wire Unbundled Digital Loop 64 Kbps - Zone 1		1	NTCUD	UDL64	27.44	126.53	88.85	60.68	14.64						
		4 Wire Unbundled Digital Loop 64 Kbps - Zone 2		2	NTCUD	UDL64	34.55	126.53	88.85	60.68	14.64						
		4 Wire Unbundled Digital Loop 64 Kbps - Zone 3		3	NTCUD	UDL64	40.76	126.53	88.85	60.68	14.64						
		4 Wire Unbundled Digital Loop 64 Kbps - Zone 4		4	NTCUD	UDL64	32.25	126.53	88.85	60.68	14.64						
		Switch-As-Is Conversion rate per UNE Loop, Single LSR, (per						1									
		DS0)	1	1	NTCUD	URESL		25.01	3.53								
		Switch-As-Is Conversion rate per UNE Loop, Spreadsheet, (per				1			2.30								
1 1		DS0)			NTCUD	URESP	1	26.50	5.02								
		Unbundled Loop Service Rearrangement, change in loop facility,	1		 	1	1	20.00	3.32						1		
1 1		per circuit			NTCUD	UREWO	1	101.94	49.66								
		por orroan	 		NTCVG, NTCUD,	5.KE ***	 	101.34	43.00								
		Order Coordination for Specified Conversion Time (per LSR)	1	1	NTCD1	OCOSL		18.19									
MAINTENA		OF SERVICE	+	1	NIODI	OCOGL	 	10.19		ļ							
WAINTENA	MNUE	OF SERVICE	+	-	LIDC HEA LID!	 	 								 		
					UDC, UEA, UDL,												
					UDN, USL, UAL,												
					UHL, UCL, NTCVG,												
					NTCUD, NTCD1,												
1 1			1	1	U1TD1, U1TD3,	1	1]		
1 1					U1TDX, U1TS1,		1										
1 1			1	1	U1TVX, UDF,	1	1]		
					UDFCX, UDLSX,												
			1	1	UE3, ULDD1,]		
1 1					ULDD3, ULDDX,		1										
			1	1	ULDS1, ULDVX,]		
1 1					UNC1X, UNC3X,		1										
1 1			1	1	UNCDX, UNCSX,	1	1]		
		Maintenance of Service Charge, Basic Time, per half hour			UNCVX, ULS	MVVBT	1	80.00	55.00								
		iviaintenance of Service Charge, basic Time, per half hour	1		UNCVA, ULO	IVIVVDI	11	00.00	55.00						l		L

UNBUNDLE	D NETWORK ELEMENTS - Mississippi												Att: 2 Exh: A			
CATEGORY	RATE ELEMENTS	Interim	Zone	BCS	USOC		Name	RATES(\$)		Diagonal		Svc Order Submitted Manually per LSR	Incremental Charge - Manual Svc Order vs. Electronic- 1st	Incremental Charge - Manual Svc Order vs. Electronic- Add'I	Incremental Charge - Manual Svc Order vs. Electronic- Disc 1st	Incremental Charge - Manual Svc Order vs. Electronic- Disc Add'l
						Rec	Nonrec First	Add'l	Nonrecurring First	Add'l	SOMEC	SOMAN	SOMAN	Rates(\$) SOMAN	SOMAN	SOMAN
				UDC, UEA, UDL, UDN, USL, UAL, UHL, UCL, NTCVG, NTCUD, NTCD1, U1TD1, U1TD3, U1TDX, U1TS1, U1TVX, UDF, UDFCX, UDLSX, UE3, ULDD1, ULDD3, ULDDX, ULDS1, ULDVX, UNC1X, UNCSX, UNCSX, UNCSX,												
	Maintenance of Service Charge, Overtime, per half hour			UNCVX, ULS UDC, UEA, UDL, UDN, USL, UAL, UHL, UCL, NTCVG, NTCUD, NTCD1, U1TD1, U1TD3, U1TDX, U1TS1, U1TVX, UDF, UDFCX, UDLSX, UES, ULDD1, ULDD3, ULDD1, ULDD3, ULDVX, UNC1X, UNC3X, UNCX, UNCSX,	MVVOT		90.00	65.00								
LOOP MODIFIC	Maintenance of Service Charge, Premium, per half hour			UNCVX, ULS	MVVPT		100.00	75.00								
	Unbundled Loop Modification, Removal of Load Coils - 2 Wire pair less than or equal to 18k ft, per Unbundled Loop			UAL, UHL, UCL, UEQ, ULS, UEA, UEANL, UEPSR, UEPSB	ULM2L		32.57	32.57								
	Unbundled Loop Modification Removal of Load Coils - 4 Wire less than or equal to 18K ft, per Unbundled Loop	3		UHL, UCL, UEA	ULM4L		32.57	32.57								
SUB-LOOPS	Unbundled Loop Modification Removal of Bridged Tap Removal, per unbundled loop			UAL, UHL, UCL, UEQ, ULS, UEA, UEANL, UEPSR, UEPSB	ULMBT		32.59	32.59								
	pop Distribution	1				1					lI					I.
	Sub-Loop - Per Cross Box Location - CLEC Feeder Facility Set- Up	ı		UEANL, UEF	USBSA		259.69									
	Sub-Loop - Per Cross Box Location - Per 25 Pair Panel Set-Up	ı		UEANL, UEF	USBSB		22.77									
	Sub-Loop - Per Building Equipment Room - CLEC Feeder Facility Set-Up	ı		UEANL	USBSC		178.47									
	Sub-Loop - Per Building Equipment Room - Per 25 Pair Panel Set- Up	I		UEANL	USBSD		56.39									
	Sub-Loop Distribution Per 2-Wire Analog Voice Grade Loop - Zone 1		1	UEANL	USBN2	7.15	66.18	31.14	45.36	6.71						
	Sub-Loop Distribution Per 2-Wire Analog Voice Grade Loop - Zone 2		2	UEANL	USBN2	9.51	66.18	31.14	45.36	6.71						
	Sub-Loop Distribution Per 2-Wire Analog Voice Grade Loop - Zone 3		3	UEANL	USBN2	12.45	66.18	31.14	45.36	6.71						
	Sub-Loop Distribution Per 2-Wire Analog Voice Grade Loop - Zone 4		4	UEANL	USBN2	18.26	66.18	31.14	45.36	6.71						
	Order Coordination for Unbundled Sub-Loops, per sub-loop pair	L		UEANL	USBMC		8.20	8.20			<u> </u>					
	Sub-Loop Distribution Per 4-Wire Analog Voice Grade Loop - Zone 1		1	UEANL	USBN4	7.30	79.49	44.45	51.27	9.35						
	Sub-Loop Distribution Per 4-Wire Analog Voice Grade Loop - Zone 2		2	UEANL	USBN4	13.92	79.49	44.45	51.27	9.35						

UNBUNDLE	D NETWORK ELEMENTS - Mississippi												Att: 2 Exh: A			
CATEGORY	RATE ELEMENTS	Interim	Zone	BCS	USOC			RATES(\$)			Svc Order Submitted Elec per LSR		Incremental Charge - Manual Svc Order vs. Electronic- 1st	Incremental Charge - Manual Svc Order vs. Electronic- Add'I	Incremental Charge - Manual Svc Order vs. Electronic- Disc 1st	Charge -
		ļ				Rec	Nonred		Nonrecurring					Rates(\$)		T
		1					First	Add'l	First	Add'l	SOMEC	SOMAN	SOMAN	SOMAN	SOMAN	SOMAN
	Sub-Loop Distribution Per 4-Wire Analog Voice Grade Loop - Zone 3		3	UEANL	USBN4	16.73	79.49	44.45	51.27	9.35						
	Sub-Loop Distribution Per 4-Wire Analog Voice Grade Loop - Zone 4		4	UEANL	USBN4	16.73	79.49	44.45	51.27	9.35						
	Order Coordination for Unbundled Sub-Loops, per sub-loop pair			UEANL	USBMC		8.20	8.20								
	Sub-Loop 2-Wire Intrabuilding Network Cable (INC)	1	1	UEANL	USBR2	2.29	53.32	18.28	45.36	6.71						
 	Sub-Loop 2-Wife Intrabuliding Network Cable (INC)			UEAINL	USBKZ	2.29	33.32	10.20	45.50	0.71						
	Order Coordination for Unbundled Sub-Loops, per sub-loop pair			UEANL	USBMC		8.20	8.20								
 	Sub-Loop 4-Wire Intrabuilding Network Cable (INC)			UEANL	USBR4	4.40	59.60	24.55	51.27	9.35						
h	Cub 200p 4 Wile Initiabaliang Network Cable (INC)	1	1	OLIVIE	OODICT	4.40	00.00	24.00	01.27	3.00						†
	Order Coordination for Unbundled Sub-Loops, per sub-loop pair			UEANL	USBMC		8.20	8.20								
	Loop Testing - Basic 1st Half Hour			UEANL	URET1	1	34.36	0.00								
	Loop Testing - Basic Additional Half Hour			UEANL	URETA		19.97	19.97								
	2 Wire Copper Unbundled Sub-Loop Distribution - Zone 1		1	UEF	UCS2X	6.06	66.18	31.14	45.36	6.71						
	2 Wire Copper Unbundled Sub-Loop Distribution - Zone 2			UEF	UCS2X	7.09	66.18	31.14	45.36	6.71						
	2 Wire Copper Unbundled Sub-Loop Distribution - Zone 3			UEF	UCS2X	8.16	66.18	31.14	45.36	6.71						
	2 Wire Copper Unbundled Sub-Loop Distribution - Zone 4		4	UEF	UCS2X	9.90	66.18	31.14	45.36	6.71						
	Order Coordination for Unbundled Sub-Loops, per sub-loop pair			UEF	USBMC		8.20	8.20								
	4 Wire Copper Unbundled Sub-Loop Distribution - Zone 1		1	UEF	UCS4X	5.10	79.49	44.45	51.27	9.35						
	4 Wire Copper Unbundled Sub-Loop Distribution - Zone 2		2	UEF	UCS4X	9.11	79.49	44.45	51.27	9.35						
	4 Wire Copper Unbundled Sub-Loop Distribution - Zone 3		3	UEF	UCS4X	14.00	79.49	44.45	51.27	9.35						
	4 Wire Copper Unbundled Sub-Loop Distribution - Zone 4		4	UEF	UCS4X	14.00	79.49	44.45	51.27	9.35						
	Order Coordination for Unbundled Sub-Loops, per sub-loop pair			UEF	USBMC		8.20	8.20								
	Loop Tagging Service Level 1, Unbundled Copper Loop, Non-															
	Designed and Distribution Subloops	1		UEF, UEANL	URETL		8.92	0.88								ļ
ļ	Loop Testing - Basic 1st Half Hour			UEF	URET1		34.36	0.00								
Umbum	Loop Testing - Basic Additional Half Hour	<u> </u>		UEF	URETA	l i	19.97	19.97				<u> </u>		l		<u> </u>
Unbun	dled Sub-Loop Modification Unbundled Sub-Loop Modification - 2-W Copper Dist Load	1	1		1	1			1		1	1	1	1	1	т
	Coil/Equip Removal per 2-W PR			UEF	ULM2X		176.80	5.13								
	Unbundled Sub-loop Modification - 4-W Copper Dist Load	1	1	UEF	ULIVIZA	1	170.00	5.13								-
	Coil/Equip Removal per 4-W PR			UEF	ULM4X		176.80	5.13								
	Unbundled Loop Modification, Removal of Bridge Tap, per			OLI	OLIVIAX		170.00	3.13								
	unbundled loop			UEF	ULMBT		279.81	6.15								
Unbun	dled Network Terminating Wire (UNTW)	1	1	IOLI	OLIVIDT	l l	270.01	0.10	l		l .	l	l	l	l .	<u> </u>
	Unbundled Network Terminating Wire (UNTW) per Pair			UENTW	UENPP	0.3366	30.55									
	rk Interface Device (NID)	1	1	02.11.11	02	0.0000	00.00									
	Network Interface Device (NID) - 1-2 lines			UENTW	UND12		43.84	28.90								
	Network Interface Device (NID) - 1-6 lines			UENTW	UND16		65.30	50.36								
	Network Interface Device Cross Connect - 2 W			UENTW	UNDC2		5.94	5.94								
	Network Interface Device Cross Connect - 4W			UENTW	UNDC4		5.94	5.94								
UNE OTHER, F	PROVISIONING ONLY - NO RATE															
	Unbundled Contact Name, Provisioning Only - no rate			UAL, UCL, UDC, UDL, UDN, UEA, UHL, UEANL, UEF, UEQ, UENTW, NTCVG, NTCUD, NTCD1, USL	UNECN	0.00	0.00									
	Unbundled DS1 Loop - Superframe Format Option - no rate		1	USL, NTCD1	CCOSF	5.50	0.00		1	1			1	1	i e	1
	Unbundled DS1 Loop - Expanded Superframe Format option - no				1	1	0.00		Ì	1						†
	rate	<u> </u>		USL, NTCD1	CCOEF	<u> </u>	0.00		L				<u> </u>	<u> </u>	<u> </u>	<u> </u>
	NID - Dispatch and Service Order for NID installation			UENTW	UNDBX	0.00	0.00									
	UNTW Circuit Establishment, Provisioning Only - No Rate			UENTW	UENCE	0.00	0.00			ļ						1
LOOP MAKE-U				ļ		ļ				ļ						1
	Loop Makeup - Preordering Without Reservation, per working or spare facility queried (Manual).			UMK	UMKLW		24.12	24.12								
	Loop Makeup - Preordering With Reservation, per spare facility queried (Manual).			UMK	UMKLP		25.58	25.58								
	Loop MakeupWith or Without Reservation, per working or spare			l	l				Ì	I					l	
<u> </u>	facility queried (Mechanized)	ļ	<u> </u>	UMK	UMKMQ	ļ	0.6652	0.6652				ļ			ļ	
LINE SPLITTIN	G	1	1	I	1	1			l	1	1	l	l	l		1

UNB	UNDLE	D NETWORK ELEMENTS - Mississippi												Att: 2 Exh: A			
		- 11_1101(11 =11 =11 =										Svc Order	Svc Order	Incremental	Incremental	Incremental	Incremental
												Submitted	Submitted	Charge -	Charge -	Charge -	Charge -
l				_								Elec	Manually	Manual Svc	Manual Svc	Manual Svc	Manual Svc
CATE	GORY	RATE ELEMENTS	Interim	Zone	BCS	USOC			RATES(\$)			per LSR	per LSR	Order vs.	Order vs.	Order vs.	Order vs.
														Electronic-	Electronic-	Electronic-	Electronic-
														1st	Add'l	Disc 1st	Disc Add'l
						-		Nonrec	urring	Nonrecurring	Disconnect			oss	Rates(\$)		l .
							Rec	First	Add'l	First	Add'l	SOMEC	SOMAN	SOMAN	SOMAN	SOMAN	SOMAN
	END U	SER ORDERING-CENTRAL OFFICE BASED															
		Line Splitting - per line activation DLEC owned splitter			UEPSR UEPSB	UREOS	0.61										
-	_	Line Splitting - per line activation BST owned - physical			UEPSR UEPSB UEPSR UEPSB	UREBP	0.61	18.62	10.66	10.04	4.93						
	ENDII	Line Splitting - per line activation BST owned - virtual SER ORDERING - REMOTE SITE LINE SPLITTING			UEPSR UEPSB	UREBV	0.61	18.62	10.66	10.04	4.93				l		l
	END U	Remote Site Shared Loop Line Activation for End Users - CLEC	1			1	1										I
		Owned Splitter			UEPSR UEPSB	URERS	0.61	56.96	23.05	7.19	7.19						
		Remote Site Shared Loop - Subsequent Activity - CLEC Owned															
		Splitter			UEPSR UEPSB	URERA		53.94	21.40								
		IDLED EXCHANGE ACCESS LOOP															
	2-WIRE	ANALOG VOICE GRADE LOOP			T					1	1					1	
1		2 Wire Analog Voice Grade Loop-Service Level 1-Line Splitting- Zone 1		1	UEPSR UEPSB	UEALS	12.03	37.92	17.55	23.48	5.25						1
	+	2 Wire Analog Voice Grade Loop-Service Level 1-Line Splitting-	 	-	OLI ON DEFOR	ULALS	12.03	31.82	17.35	23.40	5.25				t		
1		Zone 1		1	UEPSR UEPSB	UEABS	12.03	37.92	17.55	23.48	5.25						1
	1	2 Wire Analog Voice Grade Loop- Service Level 1-Line Splitting-	1												İ		
	1	Zone 2	1	2	UEPSR UEPSB	UEALS	16.87	37.92	17.55	23.48	5.25						
		2 Wire Analog Voice Grade Loop- Service Level 1-Line Splitting-				l											
<u> </u>	 	Zone 2	1	2	UEPSR UEPSB	UEABS	16.87	37.92	17.55	23.48	5.25						
		2 Wire Analog Voice Grade Loop-Service Level 1-Line Splitting- Zone 3		3	UEPSR UEPSB	UEALS	25.68	37.92	17.55	23.48	5.25						
	1	2 Wire Analog Voice Grade Loop-Service Level 1-Line Splitting-		3	UEPSK UEPSB	UEALS	25.00	37.92	17.55	23.46	5.25						
		Zone 3		3	UEPSR UEPSB	UEABS	25.68	37.92	17.55	23.48	5.25						
		2 Wire Analog Voice Grade Loop-Service Level 1-Line Splitting-		_	021 011 021 03	027.00	20.00	01.02	11.00	20.10	0.20						
		Zone 4		4	UEPSR UEPSB	UEALS	43.85	37.92	17.55	23.48	5.25						
		2 Wire Analog Voice Grade Loop-Service Level 1-Line Splitting-															
		Zone 4		4	UEPSR UEPSB	UEABS	43.85	37.92	17.55	23.48	5.25						
		Remote Site 2 Wire Analog Voice Grade Loop -Service Level 1-						00.40		45.00	0.74						
-	-	Line Splitting - CLEC Owned Splitter - Zone 1 Remote Site 2 Wire Analog Voice Grade Loop -Service Level 1-	1	1	UEPSR UEPSB	UEARS	7.15	66.18	31.14	45.36	6.71				-		
		Line Splitting - CLEC Owned Splitter - Zone 2		2	UEPSR UEPSB	UEARS	9.51	66.18	31.14	45.36	6.71						
		Remote Site 2 Wire Analog Voice Grade Loop -Service Level 1-			02. 0 02. 02	0271110	0.01	00.10	0	10.00	0						
		Line Splitting - CLEC Owned Splitter - Zone 3		3	UEPSR UEPSB	UEARS	12.45	66.18	31.14	45.36	6.71						
		Remote Site 2 Wire Analog Voice Grade Loop -Service Level 1-															
		Line Splitting - CLEC Owned Splitter - Zone 4		4	UEPSR UEPSB	UEARS	18.26	66.18	31.14	45.36	6.71						
	PHYSIC	CAL COLLOCATION	1		П	1					1	1				1	1
		Physical Collocation-2 Wire Cross Connects (Loop) for Line Splitting			UEPSR UEPSB	PE1LS	0.0288	12.37	11.87	6.04	5.45						
	VIRTU	AL COLLOCATION			UEPSK UEPSB	PEILS	0.0200	12.37	11.07	6.04	5.45						l
	*						I	J									
	1	Virtual Collocation-2 Wire Cross Connects (Loop) for Line Splitting	1		UEPSR UEPSB	VE1LS	0.0268	12.37	11.87	6.04	5.45				<u> </u>		<u> </u>
UNBU		DEDICATED TRANSPORT							•								
	INTER	DFFICE CHANNEL - DEDICATED TRANSPORT			luare or	41 = 1/2 :											
<u> </u>	 	Interoffice Channel - 2-Wire Voice Grade - per mile	1	1	U1TVX	1L5XX	0.0098	40.77	07.55	47.00	7						
	1	Interoffice Channel - 2-Wire Voice Grade - Facility Termination Interoffice Channel - 2-Wire Voice Grade Rev Bat per mile	1		U1TVX U1TVX	U1TV2 1L5XX	22.52 0.0098	40.77	27.57	17.26	7.11				 		
-	+	interornee channer - z-vviie voice Grade Kev bat per mile	1		01177	ILOAA	0.0098								t		
		Interoffice Channel - 2-Wire VG Rev Bat Facility Termination			U1TVX	U1TR2	22.52	40,77	27.57	17.26	7.11						1
	1	Interoffice Channel - 4-Wire Voice Grade - per mile			U1TVX	1L5XX	0.0098		251	20					1		
	1																
	1	Interoffice Channel - 4- Wire Voice Grade - Facility Termination	1		U1TVX	U1TV4	19.79	40.77	27.57	17.26	7.11						
	1	Interoffice Channel - 56 kbps - per mile	1		U1TDX	1L5XX	0.0098										
<u> </u>	1	Interoffice Channel - 56 kbps - Facility Termination	1		U1TDX	U1TD5	15.68	40.77	27.57	17.26	7.11				 		
	+	Interoffice Channel - 64 kbps - per mile Interoffice Channel - 64 kbps - Facility Termination	1		U1TDX U1TDX	1L5XX U1TD6	0.0098 15.68	40.77	27.57	17.26	7.11				1		
	1	Interoffice Channel - DS1 - per mile	1		U1TD1	1L5XX	0.201	40.77	21.31	17.20	7.11				I		1
	1	Interoffice Channel - DS1 - Facility Termination			U1TD1	U1TF1	57.33	89.79	82.28	16.86	14.90				1		
	<u> </u>	Interoffice Channel - DS3 - per mile	<u> </u>		U1TD3	1L5XX	4.76										
		Interoffice Channel - DS3 - Facility Termination			U1TD3	U1TF3	641.90	280.37	163.70	62.08	60.29						
	1	Interoffice Channel - STS-1 - per mile			U1TS1	1L5XX	4.76										
	118:5::-	Interoffice Channel - STS-1 - Facility Termination	1		U1TS1	U1TFS	644.21	280.37	163.70	62.08	60.29				l		l
	UNBUN	IDLED DARK FIBER Dark Fiber - Interoffice Transport, Per Four Fiber Strands, Per	1		l		т т	1		1					1		l
		Route Mile Or Fraction Thereof			UDF, UDFCX	1L5DF	28.27										1
		Trodic Mild Of Fraction Frictor	1		סטו, טטרטא	ILUDE	20.27								L		L

UNBU	INDLE	NETWORK ELEMENTS - Mississippi												Att: 2 Exh: A			
CATEG		RATE ELEMENTS	Interim	Zone	BCS	usoc			RATES(\$)			Svc Order Submitted Elec per LSR	Svc Order Submitted Manually per LSR	Incremental Charge - Manual Svc Order vs. Electronic- 1st	Incremental Charge - Manual Svc Order vs. Electronic- Add'I	Incremental Charge - Manual Svc Order vs. Electronic- Disc 1st	Charge -
							Rec	Nonrec		Nonrecurring					Rates(\$)		
		Dark Fiber - Interoffice Transport, Per Four Fiber Strands, Per Route Mile Or Fraction Thereof			UDF, UDFCX	UDF14		First 642.79	Add'I 138.67	First 326.97	Add'I 203.85	SOMEC	SOMAN	SOMAN	SOMAN	SOMAN	SOMAN
HIGH C		/ UNBUNDLED LOCAL LOOP			ODF, ODFCX	UDF 14		642.79	130.07	320.97	203.65						
mon c		S-1 UNBUNDLED LOCAL LOOP - Stand Alone	1		I	1									1	1	1
		DS3 Unbundled Local Loop - per mile			UE3	1L5ND	11.20										
		DS3 Unbundled Local Loop - Facility Termination			UE3	UE3PX	326.15	454.13	265.47	123.23	86.19						
		STS-1Unbundled Local Loop - per mile			UDLSX	1L5ND	11.20										
		STS-1 Unbundled Local Loop - Facility Termination			UDLSX	UDLS1	338.55	454.13	265.47	123.23	86.19						
		TENDED LINK (EELs) Elements Used in Combinations															1
	Network	2-Wire VG Loop (SL2) in Combination - Zone 1		1	UNCVX	UEAL2	13.89	105.96	68.28	52.82	10.37				1	1	I
		2-Wire VG Loop (SL2) in Combination - Zone 2		2	UNCVX	UEAL2	18.75	105.96	68.28	52.82	10.37						
		2-Wire VG Loop (SL2) in Combination - Zone 3			UNCVX	UEAL2	27.55	105.96	68.28	52.82	10.37						
		2-Wire VG Loop (SL2) in Combination - Zone 4			UNCVX	UEAL2	45.72	105.96	68.28	52.82	10.37						
		4-Wire Analog Voice Grade Loop in Combination - Zone 1		1	UNCVX	UEAL4	27.47	132.27	94.59	60.68	14.64						
\vdash		4-Wire Analog Voice Grade Loop in Combination - Zone 2		2	UNCVX	UEAL4	38.26	132.27	94.59	60.68	14.64						
\vdash		4-Wire Analog Voice Grade Loop in Combination - Zone 3	-	3	UNCVX	UEAL4 UEAL4	50.03 50.03	132.27 132.27	94.59 94.59	60.68 60.68	14.64 14.64						1
		4-Wire Analog Voice Grade Loop in Combination - Zone 4 2-Wire ISDN Loop in Combination - Zone 1		1	UNCNX	U1L2X	21.01	117.61	79.92	52.82	10.37						
		2-Wire ISDN Loop in Combination - Zone 1		2	UNCNX	U1L2X	27.59	117.61	79.92	52.82	10.37						
		2-Wire ISDN Loop in Combination - Zone 3		3	UNCNX	U1L2X	37.34	117.61	79.92	52.82	10.37						
	- 2	2-Wire ISDN Loop in Combination - Zone 4		4	UNCNX	U1L2X	59.18	117.61	79.92	52.82	10.37						
		4-Wire 56Kbps Digital Grade Loop in Combination - Zone 1		1	UNCDX	UDL56	27.44	126.53	88.85	60.68	14.64						
		4-Wire 56Kbps Digital Grade Loop in Combination - Zone 2		2	UNCDX	UDL56	34.55	126.53	88.85	60.68	14.64						
		4-Wire 56Kbps Digital Grade Loop in Combination - Zone 3		3	UNCDX	UDL56	40.76	126.53	88.85	60.68	14.64						
		4-Wire 56Kbps Digital Grade Loop in Combination - Zone 4		4	UNCDX UNCDX	UDL56 UDL64	32.25 27.44	126.53 126.53	88.85 88.85	60.68 60.68	14.64 14.64						
		4-Wire 64Kbps Digital Grade Loop in Combination - Zone 1 4-Wire 64Kbps Digital Grade Loop in Combination - Zone 2		2	UNCDX	UDL64	34.55	126.53	88.85	60.68	14.64						
		4-Wire 64Kbps Digital Grade Loop in Combination - Zone 3		3	UNCDX	UDL64	40.76	126.53	88.85	60.68	14.64						
		4-Wire 64Kbps Digital Grade Loop in Combination - Zone 4		4	UNCDX	UDL64	32.25	126.53	88.85	60.68	14.64						
		4-Wire DS1 Digital Loop in Combination - Zone 1		1	UNC1X	USLXX	79.08	253.93	158.45	46.10	12.07						
		4-Wire DS1 Digital Loop in Combination - Zone 2		2	UNC1X	USLXX	129.38	253.93	158.45	46.10	12.07						
		4-Wire DS1 Digital Loop in Combination - Zone 3		3	UNC1X	USLXX	206.74	253.93	158.45	46.10	12.07						
		4-Wire DS1 Digital Loop in Combination - Zone 4		4	UNC1X	USLXX	458.46	253.93	158.45	46.10	12.07						
		DS3 Local Loop in combination - per mile DS3 Local Loop in combination - Facility Termination			UNC3X UNC3X	1L5ND UE3PX	11.20 326.15	454.13	265.47	123.23	86.19						
		STS-1 Local Loop in combination - per mile			UNCSX	1L5ND	11.20	404.13	200.47	123.23	00.19						1
		STS-1 Local Loop in combination - Facility Termination			UNCSX	UDLS1	338.55	454.13	265.47	123.23	86.19						
		Interoffice Channel in combination - 2-wire VG - per mile			UNCVX	1L5XX	0.0088										
		Interoffice Channel in combination - 2-wire VG - Facility															
\vdash		Termination			UNCVX	U1TV2	20.32	40.77	27.57	17.26	7.11						
\vdash		Interoffice Channel in combination - 4-wire VG - per mile			UNCVX	1L5XX	0.0088										}
		Interoffice Channel in combination - 4-wire VG - Facility Termination			UNCVX	U1TV4	17.86	40.77	27.57	17.26	7.11						
\vdash		Interoffice Channel in combination - 4-wire 56 kbps - per mile	-		UNCDX	1L5XX	0.0088	40.77	21.31	11.20	7.11					 	
		Interoffice Channel in combination - 4-wire 56 kbps - Facility				1	3.0000										
		Termination			UNCDX	U1TD5	14.14	40.77	27.57	17.26	7.11				<u> </u>		
		Interoffice Channel in combination - 4-wire 64 kbps - per mile			UNCDX	1L5XX	0.0088										
		Interoffice Channel in combination - 4-wire 64 kbps - Facility															
\vdash		Termination			UNCDX	U1TD6	14.14	40.77	27.57	17.26	7.11						
\vdash		Interoffice Channel in combination - DS1 - per mile	-	-	UNC1X	1L5XX U1TF1	0.1813	89.79	00.00	46.00	14.90						1
\vdash	 	Interoffice Channel in combination - DS1 Facility Termination Interoffice Channel in combination - DS3 - per mile			UNC1X UNC3X	1L5XX	51.72 4.29	89.79	82.28	16.86	14.90						
	H	Interoffice Channel in combination - DS3 - per fille Interoffice Channel in combination - DS3 - Facility Termination	1		UNC3X	U1TF3	579.12	280.37	163.70	62.08	60.29					1	1
	l li	Interoffice Channel in combination - STS-1 - per mile			UNCSX	1L5XX	4.29	200.07	100.70	02.00	00.29						
		Interoffice Channel in combination - STS-1 Facility Termination			UNCSX	U1TFS	581.21	280.37	163.70	62.08	60.29						
ADDITIO		TWORK ELEMENTS															
$oxed{\Box}$	Optional	Features & Functions:			I	_											
		Clear Channel Canability Estandad France Ontine			U1TD1,	00055		0.00	0.00	0.00	0.00						
\vdash		Clear Channel Capability Extended Frame Option - per DS1		-	ULDD1,UNC1X U1TD1,	CCOEF		0.00	0.00	0.00	0.00				-		1
		Clear Channel Capability Super FrameOption - per DS1	1		ULDD1,UNC1X	CCOSF		0.00	0.00	0.00	0.00						
\vdash		Clear Channel Capability (SF/ESF) Option - Subsequent Activity -			ULDD1, U1TD1,	00001	<u> </u>	0.00	0.00	0.00	0.00					1	
1 1																	

UNBUNDLE	D NETWORK ELEMENTS - Mississippi												Att: 2 Exh: A			
CATEGORY	RATE ELEMENTS	Interim	Zone	BCS	usoc			RATES(\$)			Svc Order Submitted Elec per LSR	Svc Order Submitted Manually per LSR	Incremental Charge - Manual Svc Order vs. Electronic- 1st	Incremental Charge - Manual Svc Order vs. Electronic- Add'I	Incremental Charge - Manual Svc Order vs. Electronic- Disc 1st	Incrementa Charge - Manual Svo Order vs. Electronic- Disc Add'l
						Rec	Nonrec		Nonrecurring					Rates(\$)		
							First	Add'l	First	Add'l	SOMEC	SOMAN	SOMAN	SOMAN	SOMAN	SOMAN
				U1TD3, ULDD3,												
	C-bit Parity Option - Subsequent Activity - per DS3	i		UE3, UNC3X	NRCC3		218.72	7.66	0.7201	0.00						
	DS1/DS0 Channel System			UNC1X	MQ1	102.85	91.57	62.94	10.87	10.10						ļ
	DS3/DS1Channel System		-	UNC3X, UNCSX UNCVX	MQ3 1D1VG	170.63	179.17	94.52 4.74	34.30	32.82						
	Voice Grade COCI in combination		-	UNCVX	TDTVG	0.5737	6.62	4.74								-
	Voice Grade COCI - for 2W-SL2 & 4W Voice Grade Local Loop			UEA	1D1VG	0.5737	6.62	4.74								
	Voice Grade COCI - for connection to a channelized DS1 Local			UEA	IDIVG	0.5757	0.02	4.74								
	Channel in the same SWC as collocation			U1TUC	1D1VG	0.5737	6.62	4.74								
	OCU-DP COCI (2.4-64kbs) in combination			UNCDX	1D1DD	1.22	6.62	4.74								
1	OCU-DP COCI (2.4-64kbs) - for Unbundled Digital Loop	ì		UDL	1D1DD	1.22	6.62	4.74							i	
1	OCU-DP COCI (2.4-64kbs) - for connection to a channelized DS1				1		0.02	4						l	i	
	Local Channel in the same SWC as collocation			U1TUD	1D1DD	1.22	6.62	4.74								
	2-wire ISDN COCI (BRITE) in combination	1		UNCNX	UC1CA	2.62	6.62	4.74	İ					İ	İ	
	2-wire ISDN COCI (BRITE) - for a Local Loop			UDN	UC1CA	2.62	6.62	4.74								
	2-wire ISDN COCI (BRITE) - for connection to a channelized DS1							<u>_</u>								
	Local Channel in the same SWC as collocation			U1TUB	UC1CA	2.62	6.62	4.74								
	DS1 COCI in combination			UNC1X	UC1D1	12.96	6.62	4.74								
	DS1 COCI - for Stand Alone Local Channel			ULDD1	UC1D1	12.96	6.62	4.74								
	DS1 COCI - for Stand Alone Interoffice Channel			U1TD1	UC1D1	12.96	6.62	4.74								
	DS1 COCI - for DS1 Local Loop			USL, NTCD1	UC1D1	12.96	6.62	4.74								
	DS1 COCI - for connection to a channelized DS1 Local Channel in															
	the same SWC as collocation			U1TUA UNCVX, UNCDX,	UC1D1	12.96	6.62	4.74								
	Wholesale - UNE, Switch-As-Is Conversion Charge			UNC1X, UNC3X, UNCSX, UDFCX, XDH1X, HFQC6, XDD2X, XDV6X, XDDFX, XDD4X, HFRST, UNCNX	UNCCC		5.63	5.63								
	Unbundled Misc Rate Element, SNE SAI, Single Network Element Switch As Is Non-recurring Charge, per circuit (LSR)			U1TVX, U1TDX, U1TD1, U1TD3, U1TS1, UDF, UE3	URESL		36.87	16.14								
	Unbundled Misc Rate Element, SNE SAI, Single Network Element	-		U1TVX, U1TDX,												
	Switch As Is Non-recurring Charge, incremental charge per circuit			U1TD1, U1TD3,												
	on a spreadsheet	- 1		U1TS1, UDF, UE3	URESP		1.49	1.49								
Acces	to DCS - Customer Reconfiguration (FlexServ)															
	Customer Reconfiguration Establishment						1.49		1.90							
	DS1 DCS Termination with DS0 Switching					20.81	25.69	19.77	17.15	13.79						
	DS1 DCS Termination with DS1 Switching					10.73	18.57	12.65	12.60	9.24						
N 1 - 1	DS3 DCS Termination with DS1 Switching					145.05	25.69	19.77	17.15	13.79						<u> </u>
Node (SynchroNet) Node per month			UNCDX	UNCNT	1			1						1	
Sancia	e Rearrangements			UNCDX	UNCNT	l					l			l	l .	<u>. </u>
Jervic	NRC - Change in Facility Assignment per circuit Service			U1TVX, U1TDX, UEA, UDL, U1TUC, U1TUD, U1TUB, ULDVX, ULDDX, UNCVX, UNCDX,												
	RAC - Change in Facility Assignment per circuit Service Rearrangement	I		UNC1X U1TVX, U1TDX,	URETD		100.90	42.96								
	NRC - Change in Facility Assignment per circuit Project			UEA, UDL, U1TUC, U1TUD, U1TUB, ULDVX, ULDDX, UNCVX, UNCDX,												
	Management (added to CFA per circuit if project managed)	- 1		UNC1X	URETB		3.68	3.68								
	NRC - Order Coordination Specific Time - Dedicated Transport	I		UNC1X, UNC3X	OCOSR		18.87	18.87								
COMMINGLING	· · · · · · · · · · · · · · · · · · ·															

CATEGORY RATE ELEMENTS Interim Zone BCS USOC RATES(\$) Sv C Order Submitted Submitted Manuall Sv Manual Sv Order vs. Electronic-1st Add'l RATE SUBMITTED SU	UNBUNDI	ED NETWORK ELEMENTS - Mississippi												Att: 2 Exh: A			
### 200 Book Part RATE BLEMENTS Part												Svc Order	Svc Order		Incremental	Incremental	Incremental
APPLIED Market			1	1								Submitted	Submitted	Charge -	Charge -	Charge -	Charge -
Part Part																Manual Svc	Manual Svc
Text	CATEGORY	RATE ELEMENTS	Interim	Zone	BCS	USOC			RATES(\$)			per LSR	per LSR			Order vs.	Order vs.
NECT NECT														Electronic-		Electronic-	Electronic-
Microx (MODIS)														1st	Add'l	Disc 1st	Disc Add'l
March Marc								Nonrec	urring	Nonrecurring	Disconnect			OSS	Rates(\$)		
DATCK, MCKS, MARCK, MCKS, MARCK, MCKS, MARCK, MCKS, MARCK, MCKS,						1	Rec	First				SOMEC	SOMAN			SOMAN	SOMAN
DECES, MITTO, UTTS, UT																	
UTIDAL UT																	
UES LOCK ULDON LUDDS ULD																	
UTYX_UTIDX																	
Commerged (UME part of angle bandwidth circuit)																	
Commission Americanion																	
Commitgled (AME) part of single bandwish circuit																	
Commigate Vision Color NEW ATTENT 1.22 6.62 4.74					ULDS1	CMGAU	0.00	0.00	0.00	0.00	0.00						
Commigled SIGN COCK COLOR	Com																
Commiglet 2-view 10 Frenchisco Charmel																	
Commitging 2-star VC Intereffice Charmel XDVXX UHTV2 22.55 40.77 27.57 17.26 7.11	\vdash		1	 								-	 	-			
Commitgated settles interface Charmed XPDWX UTTU 1979 40.77 27.57 17.28 7.11			1	\vdash						17 26	7 11						-
Commissed folkleps interroffice Charmed XDDAX UTTDS 15.68 40.77 27.57 17.26 7.11			1														
Commingled Gelips intendifies Charmed Misaga NOPEX, XPVEX, 1984.																	
Commingled Zwin Local Long Zone 1						U1TD6	15.68	40.77	27.57	17.26	7.11						
Committed 2-wine Load Loop Zone 1																	
Comminged 2-wire Local Loop Zone 3	-							405.00	00.00	50.00	40.07						-
Comminged 2-wire Local Loop Zone 4																	
Comminged 2-wire Local Loop Zone 1	+																
Comminged 4-wire Local Loop Zone 2																	
Comminged 4-wire Local Loop Zone 3				1													
Comminged 4-wise Local Loop Zone 4																	
Comminged 69kps Local Loop Zone 2 2 XDD4X UDL56 37.4 125.53 88.85 60.88 14.64 Comminged 69kps Local Loop Zone 3 3 XDD4X UDL56 40.76 126.53 88.85 60.88 14.64 Comminged 69kps Local Loop Zone 4																	
Commingled 58kbps Local Loop Zone 3																	
Comminged 58kps Local Loop Zone 4	—																
Commingled 568bps Local Loop Zone 4			1	_													-
Commingled 64kbps Local Loop Zone 2																	
Commingled Obligates Local Loop Zone 3 3 XDDAX UDL64 40.76 126.53 88.85 60.08 14.64		Commingled 64kbps Local Loop Zone 1		1	XDD4X	UDL64	27.44	126.53	88.85	60.68	14.64						
Commingled 64kbps Local Loop Zone 4																	
Comminged ISDN Local Loop Zone 1																	
Commingled ISDN Local Loop Zone 2																	
Commingled ISDN Local Loop Zone 3 3 XDD4X U1L2X 37.34 117.61 79.92 52.82 10.37	+																
Comminiged ISDN Local Loop Zone 4																	
Commingled DSI Interoffice Channel Mileage																	
Commingled DS1 Interoffice Channel Mileage																	
Commingled DS1Local Loop Zone 1								89.79	82.28	16.86	14.90						
Commingled DS1 Local Loop Zone 1	\vdash		1					01.57	62.04	10.07	10.10						
Commingled DS1 Local Loop Zone 2 2 XDH1X USLXX 129.38 253.93 158.45 46.10 12.07	 		1	1													
Commingled DS1 Local Loop Zone 3 3 XDH1X USLXX 206.74 253.93 158.45 46.10 12.07			1	2													
Commingled DS3 Local Loop				3				253.93									
Commingled DS3/STS-1 Local Loop Mileage				4													
Commingled STS-1 Local Loop			1	<u> </u>				454.13	265.47	123.23	86.19						
Commingled DS3/DS1 Channel System	—		1	 				454.40	205 47	100.00	06.40			ļ			
Commingled DS3 Interoffice Channel			1	 									1				
Commingled DS3 Interoffice Channel Mileage			1										1	1			
Commingled STS-1Interoffice Channel HFRST U1TFS 644.21 280.37 163.70 62.08 60.29				L						52700	22.20						
Commingled Dark Fiber - Interoffice Transport, Per Four Fiber Strands, Per Route Mile Or Fraction Thereof HEQDL 1L5DF 28.27								280.37	163.70	62.08	60.29						
Strands, Per Route Mile Or Fraction Thereof					HFRST	1L5XX	4.29										
Commingled Dark Fiber - Interoffice Transport, Per Four Fiber Strands, Per Route Mile Or Fraction Thereof HEQDL UDF14 642.79 138.67 326.97 203.85					LIEODI	11.505	00.07					1					
Strands, Per Route Mile Or Fraction Thereof	\vdash		1	1	HEQUL	TL5DF	28.27				-	 					
UNE to Commingled Conversion Tracking					HEODI	UDF14		642 70	138 67	326 07	203.85						
SPA to Commingled Conversion Tracking XDH1X, HFQC6 CMGSP 0.00 0.00 0.00 0.00 LNP Query Service LNP Charge Per query 0.0008477 0.0008477 0.0008477			1				0.00										†
LNP Query Service 0.0008477 LNP Charge Per query 0.0008477			1														
	LNP Query S	ervice							•								
ILNP Service Establishment Manual 12.59 12.59 11.58 11.58			ļ				0.0008477										
		LNP Service Establishment Manual	1	<u> </u>		1		12.59	12.59	11.58	11.58	l		<u> </u>			

UNBUN	IDLE	D NETWORK ELEMENTS - Mississippi												Att: 2 Exh: A			
CATEGO	RY	RATE ELEMENTS	Interim	Zone	BCS	usoc			RATES(\$)				Submitted	Charge -	Incremental Charge - Manual Svc Order vs. Electronic- Add'I	Charge -	Incremental Charge - Manual Svc Order vs. Electronic- Disc Add'l
							Rec	Nonrec	urring	Nonrecurring	Disconnect			oss	Rates(\$)		•
							Rec	First	Add'l	First	Add'l	SOMEC	SOMAN	SOMAN	SOMAN	SOMAN	SOMAN
		LNP Service Provisioning with Point Code Establishment						596.94	304.96	270.49	198.89						
911 PBX I	LOCA	ΤΕ															
9	11 PB	X LOCATE DATABASE CAPABILITY															
		Service Establishment per CLEC per End User Account			9PBDC	9PBEU		1,822.00									
		Changes to TN Range or Customer Profile			9PBDC	9PBTN		182.29									
		Per Telephone Number (Monthly)			9PBDC	9PBMM	0.07										
		Change Company (Service Provider) ID			9PBDC	9PBPC		535.11									
		PBX Locate Service Support per CLEC (Monthlt)			9PBDC	9PBMR	178.43										
		Service Order Charge			9PBDC	9PBSC		15.75									
9	11 PB	X LOCATE TRANSPORT COMPONENT															
S	ee Att	3															
N	ote: R	ates displaying an "I" in Interim column are interim as a result of	a Comn	nission	order.												

UNBUN	DLE	D NETWORK ELEMENTS - North Carolina												Att: 2 Exh: A			
CATEGO	RY	RATE ELEMENTS	Interim	Zone	BCS	usoc			RATES(\$)			Svc Order Submitted Elec per LSR	Svc Order Submitted Manually per LSR	Incremental Charge - Manual Svc Order vs. Electronic-	Incremental Charge - Manual Svc Order vs. Electronic-	Incremental Charge - Manual Svc Order vs. Electronic-	Incrementa Charge - Manual Svo Order vs. Electronic-
														1st	Add'l	Disc 1st	Disc Add'l
							Rec	Nonred		Nonrecurring					Rates(\$)		
								First	Add'l	First	Add'l	SOMEC	SOMAN	SOMAN	SOMAN	SOMAN	SOMAN
TI	he "70	ne" shown in the sections for stand-alone loops or loops as pa	rt of a co	mhina	tion refers to Geogram	hically Deav	eraged UNF 70	nes. To view G	ieographically l	Deaveraged UN	F Zone Design	ations by Ce	entral Office	refer to intern	et Website		
		ww.interconnection.bellsouth.com/become a clec/html/interco			non refers to occognap	miliouny Dour	cragea ONE Lo	iles. To view e	cograpmeany i	ocarciagea on	L Lone Design	ations by oc	mulai Omico,	reier to interi	ict Website.		
		SUPPORT SYSTEMS (OSS) - "REGIONAL RATES"															
		, , , , , , , , , , , , , , , , , , ,		•	•					•					•	•	
		(1) CLEC should contact its contract negotiator if it prefers the															
		e specific Commission ordered rates for the service ordering ch (2) Any element that can be ordered electronically will be billed															
		electronically at present per the LOH, the listed SOMEC rate in															
		bill when it submits an LSR to BellSouth.		J.,					3						3 3 - ,	,	
		OSS - Electronic Service Order Charge, Per Local Service															
		Request (LSR) - UNE Only OSS - Manual Service Order Charge, Per Local Service Request				SOMEC		3.50	0.00	3.50	0.00						
		(LSR) - UNE Only				SOMAN		15.20	0.00	15.20	0.00						
		DATE ADVANCEMENT CHARGE		<u> </u>													
N(OTE:	The Expedite charge will be maintained commensurate with Be	ellSouth'	s FCC	No.1 Tariff, Section 5	as applicable	e.					1	1		1	1	
					UEF, UDF, UEQ,												
					UDL, UENTW, UDN,												
					UEA, UHL, ULC,												
					USL, U1T12, U1T48, U1TD1, U1TD3,												
					U1TDX, U1TO3,												
					U1TS1, U1TVX,												
					UC1BC, UC1BL,												
					UC1CC, UC1CL, UC1DC, UC1DL,												
					UC1EC, UC1EL,												
					UC1FC, UC1FL,												
					UC1GC, UC1GL,												
					UC1HC, UC1HL,												
					UDL12, UDL48, UDLO3, UDLSX,												
					UE3, ULD12,												
					ULD48, ULDD1,												
					ULDD3, ULDDX,												
					ULDO3, ULDS1, ULDVX, UNC1X,												
					UNC3X, UNCDX.												
					UNCNX, UNCSX,												
					UNCVX, UNLD1,												
					UNLD3, UXTD1, UXTD3, UXTS1,												
					U1TUC, U1TUD,												
					U1TUB,												
		UNE Expedite Charge per Circuit or Line Assignable USOC, per			U1TUA,NTCVG,												
DDDE5		Day Day CHARGE	1		NTCUD, NTCD1	SDASP		200.00									
OKDER M		CATION CHARGE Order Modification Charge (OMC)	1	<u> </u>				26.21	0.00	0.00	0.00	-					
		Order Modification Additional Dispatch Charge (OMCAD)	1					0.00	0.00	0.00	0.00						1
	LED E	XCHANGE ACCESS LOOP						5.50		2.50	2.30						
2-	WIRE	ANALOG VOICE GRADE LOOP			lue ANII												
		2-Wire Analog Voice Grade Loop - Service Level 1- Zone 1 2-Wire Analog Voice Grade Loop - Service Level 1- Zone 2	1	1 2	UEANL UEANL	UEAL2 UEAL2	10.82 16.21	36.54 36.54	16.87 16.87			-					-
-		2-Wire Analog Voice Grade Loop - Service Level 1- Zone 2 2-Wire Analog Voice Grade Loop - Service Level 1- Zone 3	1	3	UEANL	UEAL2	24.08	36.54	16.87								
t		2-Wire Analog Voice Grade Loop - Service Level 1- Zone 1		1	UEANL	UEASL	10.82	36.54	16.87								
		2-Wire Analog Voice Grade Loop - Service Level 1- Zone 2		2	UEANL	UEASL	16.21	36.54	16.87								
		2-Wire Analog Voice Grade Loop - Service Level 1- Zone 3	1	3	UEANL	UEASL	24.08	36.54	16.87								
		Tag Loop at End User Premise Loop Testing - Basic 1st Half Hour	1	1	UEANL UEANL	URETL URET1		8.93 33.17	0.88			-				-	-
-		Loop Testing - Basic Additional Half Hour	1		UEANL	URETA		19.28	19.28								
		Manual Order Coordination for UVL-SL1s (per loop)			UEANL	UEAMC		7.92	7.92								
	_	Order Coordination for Specified Conversion Time for UVL-SL1						_						•			
		(per LSR)			UEANL	OCOSL		17.56									

Version: 4Q06 Std ICA 01/05/07

ONBONDE	ED NETWORK ELEMENTS - North Carolina												Att: 2 Exh: A			
CATEGORY	RATE ELEMENTS	Interim	Zone	BCS	USOC			RATES(\$)		Discount	Svc Order Submitted Elec per LSR		Incremental Charge - Manual Svc Order vs. Electronic- 1st	Incremental Charge - Manual Svc Order vs. Electronic- Add'I	Incremental Charge - Manual Svc Order vs. Electronic- Disc 1st	Incremental Charge - Manual Svc Order vs. Electronic- Disc Add'l
						Rec	Nonrec		Nonrecurring		001450	001441		Rates(\$)	001111	001441
-	University of New Position Vision Land Billion for DOT and differential						First	Add'l	First	Add'l	SOMEC	SOMAN	SOMAN	SOMAN	SOMAN	SOMAN
	Unbundled Non-Design Voice Loop, billing for BST providing make up (Engineering Information - E.I.)			UEANL	UEANM		13.04	13.04								i
-	Unbundled Loop Service Rearrangement, change in loop facility,			UEAINL	UEANIVI		13.04	13.04								
	per circuit			UEANL	UREWO		15.74	8.92								i
	Bulk Migration, per 2 Wire Voice Loop-SL1			UEANL	UREPN		36.54	16.87								
	Bulk Migration Order Coordination, per 2 Wire Voice Loop-SL1			UEANL	UREPM		7.92	7.92								
2-WIR	E Unbundled COPPER LOOP			•	•		•			•	•			•		•
	2-Wire Unbundled Copper Loop - Non-Designed Zone 1		1	UEQ	UEQ2X	10.93	35.27	15.60								
	2 Wire Unbundled Copper Loop - Non-Designed - Zone 2			UEQ	UEQ2X	12.75	35.27	15.60								
	2 Wire Unbundled Copper Loop - Non-Designed - Zone 3		3	UEQ	UEQ2X	13.92	35.27	15.60								1
	Tag Loop at End User Premise			UEQ	URETL		8.93	0.88								1
	Loop Testing - Basic 1st Half Hour			UEQ	URET1		33.17	0.00								1
	Loop Testing - Basic Additional Half Hour			UEQ	URETA		19.28	19.28								I
	Manual Order Coordination 2 Wire Unbundled Copper Loop - Non-						7.00	= 00								i
	Designed (per loop)		-	UEQ	USBMC		7.92	7.92								
	Unbundled Copper Loop - Non-Design, billing for BST providing make-up (Engineering Information - E.I.)			UEQ	UEQMU		13.04	13.04		l			l	l	l	1
-	Unbundled Loop Service Rearrangement, change in loop facility,			UEQ	DEQIVIO		13.04	13.04								I
	per circuit			UEQ	UREWO		14.23	7.41								i
	Bulk Migration, per 2 Wire UCL-ND			UEQ	UREPN		35.27	15.60								
	Bulk Migration Order Coordination, per 2 Wire UCL-ND			UEQ	UREPM		7.92	7.92								
UNBUNDLED	EXCHANGE ACCESS LOOP															
	E ANALOG VOICE GRADE LOOP			1		L L										
	2-Wire Analog Voice Grade Loop - Service Level 2 w/Loop or															
	Ground Start Signaling - Zone 1		1	UEA	UEAL2	11.96	102.10	65.72								i
	2-Wire Analog Voice Grade Loop - Service Level 2 w/Loop or															ĺ
	Ground Start Signaling - Zone 2		2	UEA	UEAL2	17.36	102.10	65.72								l
	2-Wire Analog Voice Grade Loop - Service Level 2 w/Loop or															i
	Ground Start Signaling - Zone 3		3	UEA	UEAL2	25.23	102.10	65.72								
	2-Wire Analog Voice Grade Loop - Service Level 2 w/Reverse		١.			44.00	400.40	05.70								i
-	Battery Signaling - Zone 1		1	UEA	UEAR2	11.96	102.10	65.72			1					+
	2-Wire Analog Voice Grade Loop - Service Level 2 w/Reverse		2	LIEA	LIEADO	17.26	100.10	6E 70								i
-	Battery Signaling - Zone 2 2-Wire Analog Voice Grade Loop - Service Level 2 w/Reverse			UEA	UEAR2	17.36	102.10	65.72			+					
	Battery Signaling - Zone 3		3	UEA	UEAR2	25.23	102.10	65.72								i
	Switch-As-Is Conversion rate per UNE Loop, Single LSR, (per		3	ULA	OLANZ	20.20	102.10	05.72								
	DS0)			UEA	URESL		25.03	3.53								i
	Switch-As-Is Conversion rate per UNE Loop, Spreadsheet, (per			OL/	ORLOG		20.00	0.00								
	DS0)			UEA	URESP		26.52	5.02								i
	Unbundled Loop Service Rearrangement, change in loop facility,															
	per circuit			UEA	UREWO		87.49	36.26								i
	Loop Tagging - Service Level 2 (SL2)			UEA	URETL		11.20	1.10								
	Bulk Migration, per 2 Wire Voice Loop-SL2			UEA	UREPN		102.10	65.72								1
	Bulk Migration Order Coordination, per 2 Wire Voice Loop-SL2			UEA	UREPM		0.00	0.00								1
4-WIR	E ANALOG VOICE GRADE LOOP			l	1				1				1		1	
	4-Wire Analog Voice Grade Loop - Zone 1		1	UEA	UEAL4	19.52	127.40	91.02								
	4-Wire Analog Voice Grade Loop - Zone 2		2	UEA	UEAL4	24.74	127.40	91.02								+
-	4-Wire Analog Voice Grade Loop - Zone 3		3	UEA	UEAL4	46.11	127.40	91.02								+
	Switch-As-Is Conversion rate per UNE Loop, Single LSR, (per			LIEA	URESL		25.02	3.53								i
 	DS0) Switch-As-Is Conversion rate per UNE Loop, Spreadsheet, (per	1	-	UEA	UNESL	+	25.03	3.33	1	1	1		1	1	1	
	DS0)			UEA	URESP		26.52	5.02		l			l	l	l	1
	Unbundled Loop Service Rearrangement, change in loop facility,		1			†	20.02	3.02		1				1		
	per circuit			UEA	UREWO		87.49	36.26		l			l	l		1
2-WIR	E ISDN DIGITAL GRADE LOOP															
	2-Wire ISDN Digital Grade Loop - Zone 1			UDN	U1L2X	19.78	113.34	76.96								
	2-Wire ISDN Digital Grade Loop - Zone 2		2	UDN	U1L2X	26.16	113.34	76.96								
	2-Wire ISDN Digital Grade Loop - Zone 3		3	UDN	U1L2X	35.37	113.34	76.96								
	Unbundled Loop Service Rearrangement, change in loop facility,			l	l					l				l		1
L	per circuit			UDN	UREWO		91.39	44.04		L	1	l	l .	L	l .	
2-WIR	E ASYMMETRICAL DIGITAL SUBSCRIBER LINE (ADSL) COMPA	IBLEL	OOP	П	1		1		ı	ı			1	1	1	
	2 Wire Unbundled ADSL Loop including manual service inquiry &		1	1141	LIALOY	40.4.	447.00	00.00								i
	facility reservation - Zone 1		1	UAL	UAL2X	10.14	117.08	68.36	l	1	1	l				<u> </u>

UNBUNDLE	D NETWORK ELEMENTS - North Carolina												Att: 2 Exh: A			
CATEGORY	RATE ELEMENTS	Interim	Zone	BCS	usoc			RATES(\$)			Svc Order Submitted Elec per LSR	Svc Order Submitted Manually per LSR	Incremental Charge - Manual Svc Order vs. Electronic- 1st	Incremental Charge - Manual Svc Order vs. Electronic- Add'I	Incremental Charge - Manual Svc Order vs. Electronic- Disc 1st	Incrementa Charge - Manual Svo Order vs. Electronic Disc Add'l
			<u> </u>			Rec	Nonrec		Nonrecurring					Rates(\$)		
	2 Wire Unbundled ADSL Loop including manual service inquiry &			-	+		First	Add'l	First	Add'l	SOMEC	SOMAN	SOMAN	SOMAN	SOMAN	SOMAN
	facility reservation - Zone 2		2	UAL	UAL2X	11.59	117.08	68.36								
	2 Wire Unbundled ADSL Loop including manual service inquiry & facility reservation - Zone 3		3	UAL	UAL2X	12.28	117.08	68.36								
	2 Wire Unbundled ADSL Loop without manual service inquiry & facility reservaton - Zone 1		1	UAL	UAL2W	10.14	92.83	56.02								
	2 Wire Unbundled ADSL Loop without manual service inquiry & facility reservaton - Zone 2		2	UAL	UAL2W	11.59	92.83	56.02								
	2 Wire Unbundled ADSL Loop without manual service inquiry & facility reservaton - Zone 3		3	UAL	UAL2W	12.28	92.83	56.02								
	Unbundled Loop Service Rearrangement, change in loop facility,		3		UREWO	12.20										
2-WID	Per circuit HIGH BIT RATE DIGITAL SUBSCRIBER LINE (HDSL) COMPAT	TIRLEI)OP	UAL	UKEWU	l l	78.06	32.38		1						
Z-VVIKI	2 Wire Unbundled HDSL Loop including manual service inquiry &	I IDLE L	JOF			ı				1						
	facility reservation - Zone 1		1	UHL	UHL2X	7.95	125.50	76.77								
	2 Wire Unbundled HDSL Loop including manual service inquiry & facility reservation - Zone 2		2	UHL	UHL2X	9.15	125.50	76.77								
	2 Wire Unbundled HDSL Loop including manual service inquiry & facility reservation - Zone 3		3	UHL	UHL2X	9.53	125.50	76.77								
	2 Wire Unbundled HDSL Loop without manual service inquiry and															
	facility reservation - Zone 1 2 Wire Unbundled HDSL Loop without manual service inquiry and		1	UHL	UHL2W	7.95	101.24	64.43								
	facility reservation - Zone 2 2 Wire Unbundled HDSL Loop without manual service inquiry and		2	UHL	UHL2W	9.15	101.24	64.43								
	facility reservation - Zone 3 Unbundled Loop Service Rearrangement, change in loop facility,		3	UHL	UHL2W	9.53	101.24	64.43								
	per circuit			UHL	UREWO		78.00	32.38								
4-WIRE	HIGH BIT RATE DIGITAL SUBSCRIBER LINE (HDSL) COMPAT	TIBLE LO	OOP		•					•	•			•	•	
	4 Wire Unbundled HDSL Loop including manual service inquiry and facility reservation - Zone 1	i	1	UHL	UHL4X	11.01	153.26	104.54								
	4-Wire Unbundled HDSL Loop including manual service inquiry and facility reservation - Zone 2	i	2	UHL	UHL4X	12.20	153.26	104.54								
	4-Wire Unbundled HDSL Loop including manual service inquiry and facility reservation - Zone 3	i	3	UHL	UHL4X	13.49	153.26	104.54								
	4-Wire Unbundled HDSL Loop without manual service inquiry and															
	facility reservation - Zone 1 4-Wire Unbundled HDSL Loop without manual service inquiry and		1	UHL	UHL4W	11.01	129.00	92.20								
	facility reservation - Zone 2 4-Wire Unbundled HDSL Loop without manual service inquiry and		2	UHL	UHL4W	12.20	129.00	92.20								
	facility reservation - Zone 3 Unbundled Loop Service Rearrangement, change in loop facility,		3	UHL	UHL4W	13.49	129.00	92.20								
4 14/15	per circuit			UHL	UREWO		78.00	32.38								
4-WIRI	DS1 DIGITAL LOOP 4-Wire DS1 Digital Loop - Zone 1	1	1	lust	USLXX	63.62	245.16	152.98			1	ı		1		
	4-Wire DS1 Digital Loop - Zone 1		2	USL	USLXX	104.40	245.16	152.98								
	4-Wire DS1 Digital Loop - Zone 3			USL	USLXX	210.22	245.16	152.98		1						
	Switch-As-Is Conversion rate per UNE Loop, Single LSR, (per DS1)			USL	URESL		25.03	3.53								
	Switch-As-Is Conversion rate per UNE Loop, Spreadsheet, (per DS1)			USL	URESP		26.52	5.02								
	Unbundled Loop Service Rearrangement, change in loop facility,															
4 18/101	per circuit E 19.2, 56 OR 64 KBPS DIGITAL GRADE LOOP	1	<u> </u>	USL	UREWO		100.82	42.93		1	l	l .				l
4-WIR	4 Wire Unbundled Digital Loop 2.4 Kbps - Zone 1		1	UDL	UDL2X	21.98	121.86	85.48			1	1				
	4 Wire Unbundled Digital Loop 2.4 Kbps - Zone 1			UDL	UDL2X	27.58	121.86	85.48		1						
	4 Wire Unbundled Digital Loop 2.4 Kbps - Zone3	1		UDL	UDL2X	43.08	121.86	85.48								
	4 Wire Unbundled Digital Loop 4.8 Kbps -Zone 1			UDL	UDL4X	21.98	121.86	85.48								
	4 Wire Unbundled Digital Loop 4.8 Kbps - Zone 2			UDL	UDL4X	27.58	121.86	85.48								
 	4 Wire Unbundled Digital Loop 4.8 Kbps - Zone 3	1		UDL	UDL4X	43.08	121.86	85.48			<u> </u>					
	4 Wire Unbundled Digital Loop 9.6 Kbps - Zone 1	1		UDL UDL	UDL9X UDL9X	21.98 27.58	121.86	85.48		!	ļ					
—																
	5 Wire Unbundled Digital Loop 9.6 Kbps - Zone 2						121.86	85.48 85.48								
	5 Wire Unbundled Digital Loop 9.6 Kbps - Zone 2 6 Wire Unbundled Digital Loop 9.6 Kbps - Zone 3 4 Wire Unbundled Digital 19.2 Kbps - Zone 1		3	UDL UDL	UDL9X UDL19	43.08 21.98	121.86 121.86 121.86	85.48 85.48								

UNRI	INDI F	D NETWORK ELEMENTS - North Carolina												Att: 2 Exh: A			
CATEG		RATE ELEMENTS	Interim	Zone	BCS	usoc			RATES(\$)			Svc Order Submitted Elec per LSR	Svc Order Submitted Manually per LSR	Incremental Charge - Manual Svc Order vs. Electronic- 1st	Incremental Charge - Manual Svc Order vs. Electronic- Add'I	Incremental Charge - Manual Svc Order vs. Electronic- Disc 1st	Incremental Charge - Manual Svc Order vs. Electronic- Disc Add'l
	1		1				1	Nonrec	urring	Nonrecurring Di	isconnect			OSS	Rates(\$)		<u> </u>
							Rec	First	Add'l	First	Add'l	SOMEC	SOMAN	SOMAN	SOMAN	SOMAN	SOMAN
-		4 Wire Unbundled Digital 19.2 Kbps - Zone 3		3	UDL	UDL19	43.08	121.86	85.48	11131	Addi	JOIVILO	JOINAIN	JOHAN	JONAN	JONAN	JOINAIN
		4 Wire Unbundled Digital Loop 56 Kbps - Zone 1		1	UDL	UDL56	21.98	121.86	85.48								
		4 Wire Unbundled Digital Loop 56 Kbps - Zone 2		2	UDL	UDL56	27.58	121.86	85.48								
		4 Wire Unbundled Digital Loop 56 Kbps - Zone 3		3	UDL	UDL56	43.08	121.86	85.48								
		4 Wire Unbundled Digital Loop 64 Kbps - Zone 1		1	UDL	UDL64	21.98	121.86	85.48								
		4 Wire Unbundled Digital Loop 64 Kbps - Zone 2		2	UDL	UDL64	27.58	121.86	85.48								
		4 Wire Unbundled Digital Loop 64 Kbps - Zone 3		3	UDL	UDL64	43.08	121.86	85.48								
		Switch-As-Is Conversion rate per UNE Loop, Single LSR, (per															İ
		DS0)			UDL	URESL		25.03	3.53								
		Switch-As-Is Conversion rate per UNE Loop, Spreadsheet, (per			LIDI	LIDEOD		00.50	F 00								ĺ
		DS0)	1		UDL	URESP		26.52	5.02								
		Unbundled Loop Service Rearrangement, change in loop facility,			UDL	UREWO		101.86	49.62								
	2 WIDE	per circuit Unbundled COPPER LOOP	1		UDL	UKEWU	l l	101.00	49.02						l		ı
-	Z-VVIRE	2-Wire Unbundled Copper Loop-Designed including manual	1		I	1									1		1
		service inquiry & facility reservation - Zone 1		1	UCL	UCLPB	10.14	116.18	67.46								İ
		2-Wire Unbundled Copper Loop-Designed including manual		<u> </u>	OOL	OOL! D	10.14	110.10	07.40								
		service inquiry & facility reservation - Zone 2		2	UCL	UCLPB	11.59	116.18	67.46								
		2 Wire Unbundled Copper Loop-Designed including manual service	9														
		inquiry & facility reservation - Zone 3		3	UCL	UCLPB	12.28	116.18	67.46								
		2-Wire Unbundled Copper Loop-Designed without manual service															
		inquiry and facility reservation - Zone 1		1	UCL	UCLPW	10.14	91.92	55.12								
		2-Wire Unbundled Copper Loop-Designed without manual service															
		inquiry and facility reservation - Zone 2		2	UCL	UCLPW	11.59	91.92	55.12								
		2-Wire Unbundled Copper Loop-Designed without manual service															
		inquiry and facility reservation - Zone 3		3	UCL	UCLPW	12.28	91.92	55.12								
		Order Coordination for Unbundled Copper Loops (per loop)			UCL	UCLMC		7.92	7.92								
		Unbundled Loop Service Rearrangement, change in loop facility,															
-	4 14/10/5	per circuit			UCL	UREWO		89.06	34.45								1
	4-WIRE	COPPER LOOP			1		1			· ·			-	-	ı — —		
		4-Wire Copper Loop including manual service inquiry and facility reservation - Zone 1		4	UCL	UCL4S	13.10	139.69	90.96								
		4-Wire Copper Loop including manual service inquiry and facility		- '	UCL	UCL43	13.10	139.09	90.90								
		reservation - Zone 2		2	UCL	UCL4S	15.17	139.69	90.96								
		4-Wire Copper Loop including manual service inquiry and facility	1		OOL	00240	10.17	100.00	30.30								
		reservation - Zone 3		3	UCL	UCL4S	17.03	139.69	90.96								İ
		4-Wire Copper Loop without manual service inquiry and facility															
		reservation - Zone 1		1	UCL	UCL4W	13.10	115.43	78.63								
		4-Wire Copper Loop without manual service inquiry and facility															
		reservation - Zone 2		2	UCL	UCL4W	15.17	115.43	78.63								
		4-Wire Copper Loop without manual service inquiry and facility															
		reservation - Zone 3		3	UCL	UCL4W	17.03	115.43	78.63								
	ļ	Order Coordination for Unbundled Copper Loops (per loop)	1		UCL	UCLMC		7.92	7.92								├
	1	Unbundled Loop Service Rearrangement, change in loop facility,				LIDEVIC		20.0-									1
<u> </u>	1	per circuit	1	-	UCL	UREWO	ļ	89.06	34.45						-		
		Order Coordination for Specified Conversion Time (see LSD)			UEA, UDN, UAL, UHL, UDL, USL	OCOSL		17.56									1
-	Rearra	Order Coordination for Specified Conversion Time (per LSR)	1	<u> </u>	UNL, UDL, USL	UCUSL	1	17.56		l l		ı			l		
—	rearrai	EEL to UNE-L Retermination, per 2 Wire Unbundled Voice Loop-				1	1	I							I		
	1	SL2			UEA	UREEL		87.49	36.26								1
		OLL .			0271	ORELL		07.10	00.20								
	1	EEL to UNE-L Retermination, per 4 Wire Unbundled Voice Loop			UEA	UREEL		87.49	36.26								1
	1	EEL to UNE-L Retermination, per 2 Wire ISDN Loop			UDN	UREEL	†	91.39	44.04								
		.,															
	<u> </u>	EEL to UNE-L Retermination, per 4 Wire Unbundled Digital Loop			UDL	UREEL		101.86	49.62						<u> </u>		1
		EEL to UNE-L Retermination, per 4 Wire Unbundled DS1 Loop			USL	UREEL		100.82	42.93								
UNE L		MMINGLING															1
L	2-WIRE	ANALOG VOICE GRADE LOOP - COMMINGLING			1	_											1
		2-Wire Analog Voice Grade Loop - Service Level 2 w/Loop or			NITOVO												ĺ
1	1	Ground Start Signaling - Zone 1	1	1	NTCVG	UEAL2	11.96	102.10	65.72						-		+
1		2-Wire Analog Voice Grade Loop - Service Level 2 w/Loop or		2	NTCVG	LIEALO	47.00	400.40	ee 70								1
—	 	Ground Start Signaling - Zone 2 2-Wire Analog Voice Grade Loop - Service Level 2 w/Loop or	1		NICVG	UEAL2	17.36	102.10	65.72	 					 		
1		Ground Start Signaling - Zone 3		3	NTCVG	UEAL2	25.23	102.10	65.72								1
	1	Orderia Start Olynamy - Zone 3		J	111010	ULALZ	20.23	102.10	00.72						L		

UNBUNDL	ED NETWORK ELEMENTS - North Carolina												Att: 2 Exh: A			
CATEGORY	RATE ELEMENTS	Interim	Zone	BCS	USOC			RATES(\$)			Svc Order Submitted Elec per LSR	Svc Order Submitted Manually per LSR	Incremental Charge - Manual Svc Order vs. Electronic- 1st	Incremental Charge - Manual Svc Order vs. Electronic- Add'l	Incremental Charge - Manual Svc Order vs. Electronic- Disc 1st	Incremental Charge - Manual Svo Order vs. Electronic- Disc Add'l
						Rec	Nonrec		Nonrecurring D		22152			Rates(\$)		
							First	Add'l	First	Add'l	SOMEC	SOMAN	SOMAN	SOMAN	SOMAN	SOMAN
	2-Wire Analog Voice Grade Loop - Service Level 2 w/Reverse		1	NITOVO	LIEADO	44.00	400.40	05.70								
	Battery Signaling - Zone 1 2-Wire Analog Voice Grade Loop - Service Level 2 w/Reverse	+	-	NTCVG	UEAR2	11.96	102.10	65.72	-		+					
	Battery Signaling - Zone 2		2	NTCVG	UEAR2	17.36	102.10	65.72								
	2-Wire Analog Voice Grade Loop - Service Level 2 w/Reverse	1		NICVO	OLANZ	17.50	102.10	05.72	h		1					
	Battery Signaling - Zone 3		3	NTCVG	UEAR2	25.23	102.10	65.72								
	Switch-As-Is Conversion rate per UNE Loop, Single LSR, (per															
	DS0)			NTCVG	URESL		25.03	3.53								
	Switch-As-Is Conversion rate per UNE Loop, Spreadsheet, (per															
	DS0)			NTCVG	URESP		26.52	5.02								
	Unbundled Loop Service Rearrangement, change in loop facility,	1	1		l	\exists			Ι Τ					<u> </u>		<u> </u>
	per circuit	1		NTCVG	UREWO		87.49	36.26								
4 1200	Loop Tagging - Service Level 2 (SL2)	<u> </u>	<u> </u>	NTCVG	URETL		11.20	1.10						i .		
4-WIR	E ANALOG VOICE GRADE LOOP -COMMINGLING	1	1 1	NTCVG	UEAL4	19.52	127.40	91.02	,					1		
- 1	4-Wire Analog Voice Grade Loop - Zone 1 4-Wire Analog Voice Grade Loop - Zone 2	1	2	NTCVG	UEAL4 UEAL4	19.52 24.74	127.40	91.02	+		+					1
	4-Wire Analog Voice Grade Loop - Zone 2	-		NTCVG	UEAL4	46.11	127.40	91.02								
	Switch-As-Is Conversion rate per UNE Loop, Single LSR, (per		Ť		OL/IL!	10.11	127.10	01.02								
	DS0)			NTCVG	URESL		25.03	3.53								
	Switch-As-Is Conversion rate per UNE Loop, Spreadsheet, (per															
	DS0)			NTCVG	URESP		26.52	5.02								
	Unbundled Loop Service Rearrangement, change in loop facility,															
	per circuit			NTCVG	UREWO		87.49	36.26								
4-WIR	E DS1 DIGITAL LOOP															
	4-Wire DS1 Digital Loop - Zone 1		1	NTCD1	USLXX	63.62	245.16	152.98								
	4-Wire DS1 Digital Loop - Zone 2		2	NTCD1	USLXX	104.40	245.16	152.98								
	4-Wire DS1 Digital Loop - Zone 3		3	NTCD1	USLXX	210.22	245.16	152.98								
	Switch-As-Is Conversion rate per UNE Loop, Single LSR, (per DS1)			NTCD1	URESL		25.03	3.53								
	Switch-As-Is Conversion rate per UNE Loop, Spreadsheet, (per	1		NICDI	UKESL		25.03	3.33								
	DS1)			NTCD1	URESP		26.52	5.02								
	Unbundled Loop Service Rearrangement, change in loop facility,		†		OTTEO!		20.02	0.02								
	per circuit			NTCD1	UREWO		100.82	42.93								
4-WIR	E 19.2, 56 OR 64 KBPS DIGITAL GRADE LOOP															
	4 Wire Unbundled Digital Loop 2.4 Kbps - Zone 1		1	NTCUD	UDL2X	21.98	121.86	85.48								
	4 Wire Unbundled Digital Loop 2.4 Kbps - Zone 2		2	NTCUD	UDL2X	27.58	121.86	85.48								
	4 Wire Unbundled Digital Loop 2.4 Kbps - Zone3		3	NTCUD	UDL2X	43.08	121.86	85.48								
	4 Wire Unbundled Digital Loop 4.8 Kbps -Zone 1		1	NTCUD	UDL4X	21.98	121.86	85.48						ļ		
	4 Wire Unbundled Digital Loop 4.8 Kbps - Zone 2	 	2	NTCUD	UDL4X	27.58	121.86	85.48	 					 		
	4 Wire Unbundled Digital Loop 4.8 Kbps - Zone 3	+	3	NTCUD	UDL4X	43.08	121.86	85.48			1					
	4 Wire Unbundled Digital Loop 9.6 Kbps - Zone 1 5 Wire Unbundled Digital Loop 9.6 Kbps - Zone 2	+	1 2	NTCUD NTCUD	UDL9X UDL9X	21.98 27.58	121.86 121.86	85.48 85.48	+					 		
 	6 Wire Unbundled Digital Loop 9.6 Kbps - Zone 3	+	3	NTCUD	UDL9X	43.08	121.86	85.48	+		+			 		
	4 Wire Unbundled Digital 19.2 Kbps - Zone 1	1	1	NTCUD	UDL19	21.98	121.86	85.48	 							
- 1	4 Wire Unbundled Digital 19.2 Kbps - Zone 2	1	2	NTCUD	UDL19	27.58	121.86	85.48	+							
- t	4 Wire Unbundled Digital 19.2 Kbps - Zone 3	1	3	NTCUD	UDL19	43.08	121.86	85.48	†					 		
1	4 Wire Unbundled Digital Loop 56 Kbps - Zone 1	1	1	NTCUD	UDL56	21.98	121.86	85.48	†					İ		
	4 Wire Unbundled Digital Loop 56 Kbps - Zone 2	1	2	NTCUD	UDL56	27.58	121.86	85.48								
	4 Wire Unbundled Digital Loop 56 Kbps - Zone 3		3	NTCUD	UDL56	43.08	121.86	85.48								
	4 Wire Unbundled Digital Loop 64 Kbps - Zone 1			NTCUD	UDL64	21.98	121.86	85.48					_		_	
	4 Wire Unbundled Digital Loop 64 Kbps - Zone 2	1	2	NTCUD	UDL64	27.58	121.86	85.48								
	4 Wire Unbundled Digital Loop 64 Kbps - Zone 3	1	3	NTCUD	UDL64	43.08	121.86	85.48						ļ		
	Switch-As-Is Conversion rate per UNE Loop, Single LSR, (per	1		LITOUR		l]					l		
	DS0)	1	<u> </u>	NTCUD	URESL		25.03	3.53			-					
	Switch-As-Is Conversion rate per UNE Loop, Spreadsheet, (per DS0)			NTCUD	URESP	l	26.52	5.02								
-	Unbundled Loop Service Rearrangement, change in loop facility,	+-	†	111000	UNLOF	+	20.02	5.02	+		+			 		
	per circuit			NTCUD	UREWO	l	101.86	49.62								
		1		NTCVG, NTCUD,		İ		.0.02	† †					1		
	Order Coordination for Specified Conversion Time (per LSR)			NTCD1	OCOSL	l	17.56									

UNBUNDLE	ED NETWORK ELEMENTS - North Carolina												Att: 2 Exh: A			
CATEGORY	RATE ELEMENTS	Interim	Zone	BCS	USOC			RATES(\$)			Svc Order Submitted Elec per LSR	Svc Order Submitted Manually per LSR	Incremental Charge - Manual Svc Order vs. Electronic- 1st	Incremental Charge - Manual Svc Order vs. Electronic- Add'l	Incremental Charge - Manual Svc Order vs. Electronic- Disc 1st	Incremental Charge - Manual Svc Order vs. Electronic- Disc Add'l
						Rec	Nonrec First	urring Add'l	Nonrecurring First	Add'l	SOMEC	SOMAN	SOMAN	Rates(\$) SOMAN	SOMAN	SOMAN
				UDC, UEA, UDL, UDN, USL, UAL, UHL, UCL, NTCVG, NTCUD, NTCD1, U1TD1, U1TD3, U1TDX, U1TS1, U1TVX, UDF, UDFCX, UDLSX, UE3, ULDD1, ULDD3, ULDDX, ULDD3, ULDDX, ULDD1, ULDVX,												
				UNC1X, UNC3X, UNCDX, UNCSX,												
	Maintenance of Service Charge, Basic Time, per half hour Maintenance of Service Charge, Overtime, per half hour			UNCVX, ULS UDC, UEA, UDL, UDN, USL, UAL, UNHL, UCL, NTCVG, NTCUD, NTCD1, U1TD1, U1TD3, U1TDX, U1TD1, U1TD1, U1TD3, U1TDX, UTD5, UDFCX, UDLSX, UE3, ULDD1, ULDD3, ULDDX, ULDD3, ULDDX, ULDD3, ULDDX, ULDS1, ULDVX, UNCDX, UNCSX, UNCVX, UNCSX, UNCVX, USS UDC, UEA, UDL, UDN, USL, UAL, UHL, UCL, NTCVG, NTCUD, NTCO1, U1TD1, U1TD3, U1TD1, U1TD3, U1TDX, U1TD4, U1TD5, UDFCX, UDLSX, UE3, ULDD1, ULDD3, ULDD1, ULDD3, ULDD1, ULDD3, ULDD5, UNCD1, UNCSX, UNCD1, UNCSX, UNCD1, UNCD3, UNCD1, UNCSX, UNCD1, UNCSX, UNCD1, UNCSX, UNCD1, UNCSX, UNCD1, UNCSX, UNCD1, UNCSX, UNCD2, UNCSX, UNCD2, UNCD2, UNCSX, UNCD2, UNCD3, UNCSX, UN	MVVBT		90.00	65.00								
	Maintenance of Service Charge, Premium, per half hour			UNCVX, ULS	MVVPT		100.00	75.00								
LOOP MODIFIC	Unbundled Loop Modification, Removal of Load Coils - 2 Wire pair less than or equal to 18k ft, per Unbundled Loop			UAL, UHL, UCL, UEQ, ULS, UEA, UEANL, UEPSR, UEPSB	ULM2L		0.00	0.00								
	Unbundled Loop Modification, Removal of Load Coils - 2 wire greater than 18k ft			UCL, ULS, UEQ	ULM2G		0.00	0.00								
	Unbundled Loop Modification Removal of Load Coils - 4 Wire less than or equal to 18K ft, per Unbundled Loop			UHL, UCL, UEA	ULM4L		0.00	0.00								
	Unbundled Loop Modification Removal of Load Coils - 4 Wire pair greater than 18k ft			UCL	ULM4G		0.00	0.00								
SUB-LOOPS	Unbundled Loop Modification Removal of Bridged Tap Removal, per unbundled loop			UCL UAL, UHL, UCL, UEQ, ULS, UEA, UEANL, UEPSR, UEPSB	ULMBT		12.15	12.15								
	Dop Distribution	·				<u> </u>			I		1					
Jub-Et	Sub-Loop - Per Cross Box Location - CLEC Feeder Facility Set- Up			UEANL, UEF	USBSA		144.09									
	Sub-Loop - Per Cross Box Location - Per 25 Pair Panel Set-Up			UEANL, UEF	USBSB		10.99	10.99								

UNBUNDLE	D NETWORK ELEMENTS - North Carolina					-							Att: 2 Exh: A			
CATEGORY	RATE ELEMENTS	Interim	Zone	BCS	usoc			RATES(\$)			Svc Order Submitted Elec per LSR		Incremental Charge - Manual Svc Order vs. Electronic- 1st	Incremental Charge - Manual Svc Order vs. Electronic- Add'I	Incremental Charge - Manual Svc Order vs. Electronic- Disc 1st	Incrementa Charge - Manual Svo Order vs. Electronic- Disc Add'l
						Rec	Nonrec		Nonrecurring Dis		001150			Rates(\$)		
	Sub-Loop - Per Building Equipment Room - CLEC Feeder Facility				1	-	First	Add'l	First	Add'l	SOMEC	SOMAN	SOMAN	SOMAN	SOMAN	SOMAN
	Set-Up			UEANL	USBSC		86.16									
	Sub-Loop - Per Building Equipment Room - Per 25 Pair Panel Set-			027.112	00000	1	00.10		† †							
	Up			UEANL	USBSD		27.13	27.13								
	Sub-Loop Distribution Per 2-Wire Analog Voice Grade Loop -		١.													
	Zone 1 Sub-Loop Distribution Per 2-Wire Analog Voice Grade Loop -		1	UEANL	USBN2	6.70	63.89	30.06	-							
	Zone 2		2	UEANL	USBN2	9.93	63.89	30.06								
	Sub-Loop Distribution Per 2-Wire Analog Voice Grade Loop -		<u> </u>	02,1112	COBINE	0.00	00.00	00.00	t							
	Zone 3		3	UEANL	USBN2	12.79	63.89	30.06								
	Order Coordination for Unbundled Sub-Loops, per sub-loop pair Sub-Loop Distribution Per 4-Wire Analog Voice Grade Loop			UEANL	USBMC		7.92	7.92								
	Zone 1		1	UEANL	USBN4	10.81	76.75	42.92								
	Sub-Loop Distribution Per 4-Wire Analog Voice Grade Loop -		- '-	OLANE	USBIN4	10.01	70.75	42.32								
	Zone 2		2	UEANL	USBN4	14.16	76.75	42.92								
	Sub-Loop Distribution Per 4-Wire Analog Voice Grade Loop -															
	Zone 3		3	UEANL	USBN4	24.67	76.75	42.92								
	Order Coordination for Unbundled Sub-Loops, per sub-loop pair			UEANL	USBMC		7.92	7.92								
	Sub-Loop 2-Wire Intrabuilding Network Cable (INC)			UEANL	USBR2	2.34	51.48	17.65								
	, , , , , , , , , , , , , , , , , , ,						•									
	Order Coordination for Unbundled Sub-Loops, per sub-loop pair			UEANL	USBMC		7.92	7.92								
	Sub-Loop 4-Wire Intrabuilding Network Cable (INC)		ļ	UEANL	USBR4	4.18	57.54	23.71								
	Order Coordination for Unbundled Cub Loops, nor sub-loop nois			UEANL	USBMC		7.92	7.92								
Servic	Order Coordination for Unbundled Sub-Loops, per sub-loop pair e Order charges will apply only once per sub-loop		<u> </u>	UEANL	USBIVIC	1	7.92	7.92	1				l			
	Loop Testing - Basic 1st Half Hour			UEANL	URET1		33.17	0.00								
	Loop Testing - Basic Additional Half Hour			UEANL	URETA		19.28	19.28								
	2 Wire Copper Unbundled Sub-Loop Distribution - Zone 1		1	UEF	UCS2X	5.43	63.89	30.06								
	2 Wire Copper Unbundled Sub-Loop Distribution - Zone 2			UEF	UCS2X	8.04	63.89	30.06								-
	2 Wire Copper Unbundled Sub-Loop Distribution - Zone 3		3	UEF	UCS2X	9.79	63.89	30.06								1
	Order Coordination for Unbundled Sub-Loops, per sub-loop pair			UEF	USBMC		7.92	7.92								
	4 Wire Copper Unbundled Sub-Loop Distribution - Zone 1		1	UEF	UCS4X	6.34	76.75	42.92								
	4 Wire Copper Unbundled Sub-Loop Distribution - Zone 2			UEF	UCS4X	9.62	76.75	42.92								
	4 Wire Copper Unbundled Sub-Loop Distribution - Zone 3		3	UEF	UCS4X	13.04	76.75	42.92								
	Order Coordination for Unbundled Sub-Loops, per sub-loop pair			UEF	USBMC		7.92	7.92								
	Loop Tagging Service Level 1, Unbundled Copper Loop, Non-			UEF	USBIVIC	 	1.92	1.52	 							
	Designed and Distribution Subloops			UEF, UEANL	URETL		8.93	0.88								
	Loop Testing - Basic 1st Half Hour			UEF	URET1		33.17	0.00								
L	Loop Testing - Basic Additional Half Hour			UEF	URETA		19.28	19.28								
Unbun	dled Sub-Loop Modification Unbundled Sub-Loop Modification - 2-W Copper Dist Load		1	1	1	1	ı		T		1			1	1	1
	Coil/Equip Removal per 2-W PR			UEF	ULM2X		0.00	0.00								
	Unbundled Sub-loop Modification - 4-W Copper Dist Load			02.	CEMEN	1	0.00	0.00	† †							
	Coil/Equip Removal per 4-W PR			UEF	ULM4X	<u> </u>	0.00	0.00								
	Unbundled Loop Modification, Removal of Bridge Tap, per															
111.	unbundled loop		<u> </u>	UEF	ULMBT	1 1	224.55	4.29	1							
Unbun	Idled Network Terminating Wire (UNTW) Unbundled Network Terminating Wire (UNTW) per Pair		1	UENTW	UENPP	0.51	14.72	14.72	1 1		1	l	l			1
Netwo	rk Interface Device (NID)	1	l	OLIVIV	DEINFF	0.51	14.72	14.72	<u>. </u>			L	l	l	l	
	Network Interface Device (NID) - 1-2 lines			UENTW	UND12	I	86.37	56.69								
	Network Interface Device (NID) - 1-6 lines			UENTW	UND16		127.93	98.21								
\vdash	Network Interface Device Cross Connect - 2 W		<u> </u>	UENTW	UNDC2		5.73	5.73								
UNE OTHER	Network Interface Device Cross Connect - 4W PROVISIONING ONLY - NO RATE		-	UENTW	UNDC4	 	5.73	5.73	+							
ONE OTHER,	FROVISIONING UNLT - NU KAI E		 	UAL, UCL, UDC.	1	 			+		1					1
				UDL, UDN, UEA,												
				UHL, UEANL, UEF,												
				UEQ, UENTW,												
	Unbundled Contact Name, Provisioning Only - no rate		1	NTCVG, NTCUD,	LINEON							1				
			1	NTCD1, USL	UNECN	0.00	0.00		i l		1	Ī	1	ı	1	1

UNBUNDLE	D NETWORK ELEMENTS - North Carolina												Att: 2 Exh: A			
CATEGORY	RATE ELEMENTS	Interim	Zone	BCS	usoc			RATES(\$)			Svc Order Submitted Elec per LSR	Svc Order Submitted Manually per LSR	Incremental Charge - Manual Svc Order vs. Electronic- 1st	Incremental Charge - Manual Svc Order vs. Electronic- Add'l	Incremental Charge - Manual Svc Order vs. Electronic- Disc 1st	Incremental Charge - Manual Svc Order vs. Electronic- Disc Add'l
						Rec	Nonrec		Nonrecurring					Rates(\$)		
							First	Add'l	First	Add'l	SOMEC	SOMAN	SOMAN	SOMAN	SOMAN	SOMAN
—	Unbundled DS1 Loop - Superframe Format Option - no rate			USL, NTCD1	CCOSF		0.00									
	Unbundled DS1 Loop - Expanded Superframe Format option - no rate			USL. NTCD1	CCOEF		0.00									
+	NID - Dispatch and Service Order for NID installation			UENTW	UNDBX	0.00	0.00									
 	UNTW Circuit Establishment, Provisioning Only - No Rate			UENTW	UENCE	0.00	0.00				1					
LOOP MAKE-U																
	Loop Makeup - Preordering Without Reservation, per working or spare facility queried (Manual).			UMK	UMKLW		23.29	23.29								
	Loop Makeup - Preordering With Reservation, per spare facility queried (Manual).			UMK	UMKLP		24.70	24.70								
	Loop MakeupWith or Without Reservation, per working or spare facility queried (Mechanized)			UMK	UMKMQ		0.19	0.19								
LINE SPLITTIN		<u> </u>							l		l	l	<u> </u>			
END U	SER ORDERING-CENTRAL OFFICE BASED	1		HEDED HEDED	LIBEOS	0.64	15.53	7.79	1	1		1	1			
 	Line Splitting - per line activation DLEC owned splitter Line Splitting - per line activation BST owned - physical	 		UEPSR UEPSB UEPSR UEPSB	UREOS UREBP	0.61 0.6409	15.53	10.29	 		 					
	Line Splitting - per line activation BST owned - physical			UEPSR UEPSB	UREBV	0.6325	17.87	10.29								
END U	SER ORDERING - REMOTE SITE LINE SPLITTING				100000					ı			ı			
	NDLED EXCHANGE ACCESS LOOP															
2-WIRE	ANALOG VOICE GRADE LOOP															
	2 Wire Analog Voice Grade Loop-Service Level 1-Line Splitting- Zone 1		1	UEPSR UEPSB	UEALS	10.82	36.54	16.87	0.00	0.00						
	2 Wire Analog Voice Grade Loop-Service Level 1-Line Splitting- Zone 1		1	UEPSR UEPSB	UEABS	10.82	36.54	16.87	0.00	0.00						
	2 Wire Analog Voice Grade Loop- Service Level 1-Line Splitting- Zone 2		2	UEPSR UEPSB	UEALS	16.21	36.54	16.87	0.00	0.00						
	2 Wire Analog Voice Grade Loop- Service Level 1-Line Splitting- Zone 2		2	UEPSR UEPSB	UEABS	16.21	36.54	16.87	0.00	0.00						
	Wire Analog Voice Grade Loop-Service Level 1-Line Splitting- Zone 3 Wire Analog Voice Grade Loop-Service Level 1-Line Splitting-		3	UEPSR UEPSB	UEALS	24.08	36.54	16.87	0.00	0.00						
DHASIL	Zone 3 CAL COLLOCATION		3	UEPSR UEPSB	UEABS	24.08	36.54	16.87	0.00	0.00						
IIIII	Physical Collocation-2 Wire Cross Connects (Loop) for Line Splitting			UEPSR UEPSB	PE1LS	0.0309	19.77	14.95	0.00	0.00						
VIRTU	AL COLLOCATION				,											
	Virtual Collocation-2 Wire Cross Connects (Loop) for Line Splitting			UEPSR UEPSB	VE1LS	0.0287	33.96	32.08	0.00	0.00						
	DEDICATED TRANSPORT								l							
INTER	DFFICE CHANNEL - DEDICATED TRANSPORT	1		U1TVX	1L5XX	0.000=	1		1	1		1	1			
 	Interoffice Channel - 2-Wire Voice Grade - per mile Interoffice Channel - 2-Wire Voice Grade - Facility Termination			U1TVX	U1TV2	0.0095 12.12	39.36	26.62	1	-						
	Interoffice Channel - 2-Wire Voice Grade - Pacinty Termination	<u> </u>		U1TVX	1L5XX	0.0095	33.30	20.02	 		t					
	·															
	Interoffice Channel - 2-Wire VG Rev Bat Facility Termination			U1TVX	U1TR2	12.12	39.36	26.62								
\vdash	Interoffice Channel - 4-Wire Voice Grade - per mile	<u> </u>		U1TVX	1L5XX	0.0095										
	Interoffice Channel - 4- Wire Voice Grade - Facility Termination			U1TVX	U1TV4	10.19	39.36	26.62								
\vdash	Interoffice Channel - 56 kbps - per mile	 		U1TDX U1TDX	1L5XX U1TD5	0.0095 7.47	20.27	26.62	 	-	1	 				
\vdash	Interoffice Channel - 56 kbps - Facility Termination Interoffice Channel - 64 kbps - per mile	1		U1TDX	1L5XX	0.0095	39.37	26.62	1	1	1	 	-			
 	Interoffice Channel - 64 kbps - per fille Interoffice Channel - 64 kbps - Facility Termination			U1TDX	U1TD6	7.47	39.37	26.62	 							
	Interoffice Channel - DS1 - per mile			U1TD1	1L5XX	0.1938	55.57	20.02								
	Interoffice Channel - DS1 - Facility Termination			U1TD1	U1TF1	31.06	86.69	79.44								
	Interoffice Channel - DS3 - per mile			U1TD3	1L5XX	4.44	_	_	_							
\vdash	Interoffice Channel - DS3 - Facility Termination			U1TD3	U1TF3	329.91	270.69	158.05								
—	Interoffice Channel - STS-1 - per mile	<u> </u>		U1TS1	1L5XX	4.44	070.00	450.05	 							
HIGH CABACIT	Interoffice Channel - STS-1 - Facility Termination Y UNBUNDLED LOCAL LOOP	<u> </u>	\vdash	U1TS1	U1TFS	339.20	270.69	158.05	-	-	-	-	 			
	TS-1 UNBUNDLED LOCAL LOOP - Stand Alone	<u> </u>			1	Ī		1	1	l	1	·	l			
D3-3/3	DS3 Unbundled Local Loop - per mile			UE3	1L5ND	12.95										
	DS3 Unbundled Local Loop - Facility Termination			UE3	UE3PX	229.90	438.46	256.30		İ						
	STS-1Unbundled Local Loop - per mile			UDLSX	1L5ND	12.95										
	STS-1 Unbundled Local Loop - Facility Termination			UDLSX	UDLS1	257.82	438.46	256.30								

CATEGORY RATE ELEMENTS Media Zono BCS USO RATE(SIS) Section Section Section Charge Char	IINRI	INDI F	D NETWORK ELEMENTS - North Carolina												Att: 2 Exh: A			
ACTECONY BATE ELEMENTS Inmetia Zee BCB BCB BCB BCB BCB BCB BCB	UNDO	JNDLL	NETWORK ELEMENTS - NOTHI CATOIIIIA				1	1					Svo Ordor	Sua Ordar		Incremental	Ingramantal	Incremental
RATE Part																		Incremental
ATTEMONY BATE ELEMENTS Membro 2009 DCS USC SATE SLEEP DCS CENTRAL CENTRA																		Charge -
NORMANIALED DIASK FREE December State December State December State December State December State December State December State December State December State December State December State December State December State December State December State December State December State December De		2001	DATE EL EMENTO	lead a select	7	200	11000			DATEO(A)								Manual Svc
Text	CALE	JURY	KATE ELEMENTS	interim	Zone	BCS	USUC			KAIES(\$)			per LSR	per LSR				Order vs.
MINISTRUM MINI															Electronic-			Electronic-
Description Description															1st	Add'l	Disc 1st	Disc Add'l
Description Description																		
Description								Rec										
Does Teach Teacher				1					First	Add'l	First	Add'l	SOMEC	SOMAN	SOMAN	SOMAN	SOMAN	SOMAN
South Mile Ciff Encincin Televicial South Ciff Ciff Ciff Ciff Ciff Ciff Ciff Cif		UNBU																
Does Flave - Insending-Per Formation Per Four Rive States USP , UDP CX																		
Rouge Milk Cof Francisco Thereof DUS-LUPCX USF-14 C02.000 123.88						UDF, UDFCX	1L5DF	24.77										
Memory Exemple Memory																		
Network Remarks Useful Combinations 1 UNCOX USE 1 UNCO						UDF, UDFCX	UDF14		620.60	133.88								
Device Vol. Long, 19(1) in Contentation. Annotation 1	ENHAN			1														
2-Vive Vic Loop (E.J.) in Confessions. Zince 2 2 NICKYX UEA12 17.88 36.28 72.08		Netwo									1							
2-We VC Long (CLI) in Combination - Zone 3 3 (NRC) X					1													
A-Vive Anabag Vose Grade Lopp Commission - Zover 1 1 INCVX UEAL4 18-22 365-28 72-28																		
A-Wine Analys (Vince Grade Loop in Commission - Zone 2 2 UNC/VX UEAL4 24 14 365-56 72-70					3													
A-Wine Analys Vince Grants Logo in Commission - Zone 3 3 JANCYX UEAL # 46 11 365-96 72-08					1													
2-Win (RDN Loop a Combration - Zone 1 1 UNCDX U1122 1978 365.96 72.08	<u> </u>											ļ	ļ					ļ
2-Wise SEON Logo in Combination - Zone 3 3 UNCKX U112X 26.16 38.528 77.08	<u> </u>				3							ļ	ļ					ļ
2-Wins (SQP) Loop in Combression - Zone 3					1								ļ					
H-Wire Settings Digital Grades Loop in Confirmation - Zone 1 1 (MCDX UDLSS 21.88 385.26 72.08	<u> </u>	ļ		ļ		UNCNX							ļ					
H-Wire Biologic Digital Contact Loop in Combination - 20m2 2 (INCDX UDL56 27.98 365.08 72.08	<u> </u>	ļ		ļ		UNCNX							ļ					
H-Wire BioRipos Digital Conde Loop in Combination - Zero 1 1 (INCDX 10.14.4 21.88 365.26 72.06	<u> </u>	ļ		ļ									ļ					
A-Wite 640pp. Digital Grade Loop in Combination - Zeroe 1													ļ					
H-Wire 640kps Digital Grade Loop in Combination - Zene 2																		
H-Vive 640cpc Digital Grade Loop in Combination - Zone 3 3 UNCDX UDL64 4.3.08 396.58 72.08																		
H-Wire DST Digital Loop in Combristion - Zone 1																		
HAVWED 951 Opigal Loop in Combination - Zone 2 2 UNCTX																		
HAVWED DST Digital Loop in Combination - Zeno 3 3 UNCIX USUXX 210.22 41.033 139.55																		
DS3 Local Loop in combination - per mile																		
DS3 Load Loop in combratation - Facility Termination UNGSX USBY 229.9 3.073.55 1,245.84					3				412.03	139.55								
STS-1 Local Loop in combination - per mile UNCSX 1LSND 12.95 STS-1 Local Loop in combination - Pedialy Termination UNCSX UDLS1 257.82 3.073.55 1,245.84																		
STS-1 Local Loop in combination - Facility Termination UNCSX UDLS1 257.82 3.073.55 1,245.94									3,073.55	1,245.84								
Interoffice Charnel in combination - 2 witer VG - per mile UNCVX 1L5XX 0.0095																		
Interoffice Charnel in combination - 2-wire VG - Facility UNCVX U1TV2 12.12 131.81 78.34 Interoffice Charnel in combination - 4-wire VG - Facility UNCVX I1.5XX 0.0095 Interoffice Charnel in combination - 4-wire VG - Facility UNCVX I1.5XX 0.0095 Interoffice Charnel in combination - 4-wire S6 kbps - per mile UNCVX I1.5XX 0.0095 Interoffice Charnel in combination - 4-wire S6 kbps - Per mile UNCVX I1.5XX 0.0095 Interoffice Charnel in combination - 4-wire S6 kbps - Facility UNCDX I1.5XX 0.0095 Interoffice Charnel in combination - 4-wire S6 kbps - Facility UNCDX U1TD5 7.47 131.81 78.34 Interoffice Charnel in combination - 4-wire S6 kbps - Facility UNCDX U1TD5 7.47 131.81 78.34 Interoffice Charnel in combination - 4-wire S6 kbps - Facility UNCDX U1TD5 7.47 131.81 78.34 Interoffice Charnel in combination - 4-wire S6 kbps - Facility UNCDX U1TD6 7.47 131.81 78.34 Interoffice Charnel in combination - 4-wire S6 kbps - Facility UNCDX U1TD6 7.47 131.81 78.34 Interoffice Charnel in combination - DS1 - Per mile UNCDX U1TD6 7.47 131.81 78.34 Interoffice Charnel in combination - DS1 - Per mile UNCDX U1TD6 7.47 131.81 78.34 Interoffice Charnel in combination - DS1 - Per mile UNCDX U1TD6 7.47 131.81 78.34 Interoffice Charnel in combination - DS3 - Per mile UNCDX U1TF1 31.06 234.02 162.52 Interoffice Charnel in combination - DS3 - Per mile UNCDX U1TF1 32.99 B02.81 146.02 Interoffice Charnel in combination - DS3 - Per mile UNCDX U1TF3 32.99 B02.81 146.02 Interoffice Charnel in combination - DS3 - Per mile UNCDX U1TF3 339.20 B02.81 146.02 Interoffice Charnel in combination - DS1 - Per mile UNCDX U1TF3 339.20 B02.81 146.02 Interoffice Charnel in combination - DS1 - Per mile UNCDX U1TF3 339.20 B02.81 146.02 Interoffice Charnel in combination - DS1 - Per mile UNCDX U1TF3 339.20 B02.81 146.02 Interoffice Charnel in combination - S15-1 - Per mile UNCDX U1TF3 339.20 B02.81 146.02 Interoffice Charnel in combination - S15-1 - Per mile UNCDX U1TF3									3,073.55	1,245.84								
Termination						UNCVX	1L5XX	0.0095										
Interoffice Charnel in combination - 4-wire VG - per mile																		
Interoffice Channel in combination - 4-wire 96 kbps - per mile									131.81	78.34								
Termination						UNCVX	1L5XX	0.0095										
Interoffice Charmel in combination - 4-wire 56 kbps - per mile UNCDX U1TD5 7.47 131.81 78.34																		
Interoffice Charnel in combination - 4-wire 68 kbps - Facility UNCDX									131.81	78.34								
Termination UNCDX						UNCDX	1L5XX	0.0095										
Interoffice Channel in combination - 4-wire 64 kbps - per mile UNCDX 1L5XX 0.0095																		
Interoffice Channel in combination - 4-wire 64 kbps - Facility UNCDX									131.81	78.34								
Termination						UNCDX	1L5XX	0.0095	, The state of the									
Interoffice Channel in combination - DS1 - per mile	1			1			1	1				1	1					1
Interoffice Channel in combination - DSI Facility Termination UNC1X U1TF1 31.06 234.02 162.52		<u> </u>							131.81	78.34			ļ					ļ
Interoffice Channel in combination - DS3 - per mile		<u> </u>											ļ					
Interoffice Channel in combination - DS3 - Facility Termination UNC3X	<u> </u>	<u> </u>							234.02	162.52			ļ					
Interoffice Channel in combination - STS-1 - per mile	<u> </u>	<u> </u>											ļ					ļ
Interoffice Channel in combination - STS-1 Facility Termination									802.81	146.02]	1]
ADDITIONAL NETWORK ELEMENTS Optional Features & Functions:]	1]
Optional Features & Functions:						UNCSX	U1TFS	339.20	802.81	146.02								
Clear Channel Capability Extended Frame Option - per DS1	ADDITI																	
Clear Channel Capability Extended Frame Option - per DS1		Option	al Features & Functions:															
Clear Channel Capability Super FrameOption - per DS1													1					1
Clear Channel Capability Super FrameOption - per DS1			Clear Channel Capability Extended Frame Option - per DS1	- 1			CCOEF		0.00									
Clear Channel Capability (SF/ESF) Option - Subsequent Activity - ULDD1, U1TD1, UNC1X, USL NRCCC 184.76 23.80 1.99 0.78 U1TD3, ULDD3, U1TD3, ULDD3, U1TD3, ULDD3, UE3, UNC3X NRCC3 218.92 7.66 0.7576 0.00 USC) NRCCS 18.92 7.66 0.7576 0.00 UNC1X MQ1 70.84 170.57 UNC1X MQ1 70.84 170.57 UNC1X MQ3 84.32 0.00 UNC1X NOSX MQ3 84.32 0.00 UNC1X 1D1VG 0.4329 54.14 17.51 UNC1X 1D1VG 0.4329 54.14 17.51 UNC1X 1D1VG 0.4329 6.39 4.58 UCA 1D1													1					1
Der DS1				- 1			CCOSF		0.00									
C-bit Parity Option - Subsequent Activity - per DS3 i UE3, UNC3X NRCC3 218.92 7.66 0.7576 0.00	1			1			1	1				1	1					1
C-bit Parity Option - Subsequent Activity - per DS3 i UE3, UNC3X NRCC3 218.92 7.66 0.7576 0.00		1	per DS1	I			NRCCC		184.76	23.80	1.99	0.78]
DS1/DS0 Channel System	1			1			1	1				1	1			<u> </u>		1
DS3/DS1Channel System				i						7.66	0.7576	0.00						
Voice Grade COCI in combination																		
Voice Grade COCI - for 2W-SL2 & 4W Voice Grade Local Loop UEA 1D1VG 0.4329 6.39 4.58 Voice Grade COCI - for connection to a channelized DS1 Local																		
Voice Grade COCI - for connection to a channelized DS1 Local			Voice Grade COCI in combination			UNCVX	1D1VG	0.4329	54.14	17.51								
Voice Grade COCI - for connection to a channelized DS1 Local					1								1					
						UEA	1D1VG	0.4329	6.39	4.58								
				1			1	1				1	1			<u> </u>		1
			Channel in the same SWC as collocation			U1TUC	1D1VG	0.4329	6.39	4.58								

IINRI	INDI E	D NETWORK ELEMENTS - North Carolina												Att: 2 Exh: A			
CATEG		RATE ELEMENTS	Interim	Zone	BCS	USOC			RATES(\$)			Svc Order Submitted Elec per LSR	Svc Order Submitted Manually per LSR	Incremental Charge - Manual Svc Order vs.	Incremental Charge - Manual Svc Order vs.	Incremental Charge - Manual Svc Order vs.	Incremental Charge - Manual Svc Order vs.
	ı							N		I N	Di			Electronic- 1st	Electronic- Add'I	Electronic- Disc 1st	Electronic- Disc Add'l
-			1			+	Rec	Nonred First	urring Add'l	Nonrecurring I First	Add'l	SOMEC	SOMAN	SOMAN	Rates(\$) SOMAN	SOMAN	SOMAN
		OCU-DP COCI (2.4-64kbs) in combination			UNCDX	1D1DD	0.9199	54.14	17.51	FIISL	Auu i	SOWIEC	JUNAN	JOINAIN	SOWAN	JOINAN	JOWAN
		OCU-DP COCI (2.4-64kbs) - for Unbundled Digital Loop	1		UDL	1D1DD	0.9199	6.39	4.58			1					
		OCU-DP COCI (2.4-64kbs) - for connection to a channelized DS1			002	10.00	0.0100	0.00	1.00								
		Local Channel in the same SWC as collocation			U1TUD	1D1DD	0.9199	6.39	4.58								
		2-wire ISDN COCI (BRITE) in combination			UNCNX	UC1CA	1.53	54.14	17.51								
		2-wire ISDN COCI (BRITE) - for a Local Loop			UDN	UC1CA	1.53	6.39	4.58								
		2-wire ISDN COCI (BRITE) - for connection to a channelized DS1															
		Local Channel in the same SWC as collocation		-	U1TUB	UC1CA UC1D1	1.53	6.39 54.14	4.58								
-		DS1 COCI in combination DS1 COCI - for Stand Alone Local Channel	1		UNC1X ULDD1	UC1D1	8.43 8.43	6.39	17.51 4.58								
		DS1 COCI - for Stand Alone Interoffice Channel			U1TD1	UC1D1	8.43	6.39	4.58			1					
		DS1 COCI - for DS1 Local Loop			USL, NTCD1	UC1D1	8.43	6.39	4.58								
		DS1 COCI - for connection to a channelized DS1 Local Channel in					91.10	0.00									
		the same SWC as collocation			U1TUA	UC1D1	8.43	6.39	4.58								
					UNCVX, UNCDX,												
					UNC1X, UNC3X,												
					UNCSX, UDFCX, XDH1X, HFQC6,												
					XDD1X, RFQC6, XDD2X, XDV6X,												
					XDDFX, XDD4X,												
		Wholesale - UNE, Switch-As-Is Conversion Charge			HFRST, UNCNX	UNCCC		5.43	5.43								
					U1TVX, U1TDX,												
		Unbundled Misc Rate Element, SNE SAI, Single Network Element	-		U1TD1, U1TD3,												
		Switch As Is Non-recurring Charge, per circuit (LSR)			U1TS1, UDF, UE3	URESL		36.90	16.15								
		Unbundled Misc Rate Element, SNE SAI, Single Network Element	1		U1TVX, U1TDX,												
		Switch As Is Non-recurring Charge, incremental charge per circuit			U1TD1, U1TD3, U1TS1, UDF, UE3	URESP		1.49	1.49								
	۸۰۰۹۶۶	on a spreadsheet to DCS - Customer Reconfiguration (FlexServ)			01151, UDF, UE3	UKESP		1.49	1.49	l l							
	Access	Customer Reconfiguration Establishment						1.43	1.43								
		DS1 DCS Termination with DS0 Switching					21.64	24.81	19.09								
		DS1 DCS Termination with DS1 Switching					7.32	17.93	12.22								
		DS3 DCS Termination with DS1 Switching					136.07	24.81	19.09								
	Node (SynchroNet)			LILLORY .		40.00					1			1		
	Sorvino	Node per month Rearrangements	1	<u> </u>	UNCDX	UNCNT	16.00										
	Service	Rearrangements	1		U1TVX, U1TDX,	1				l l		1					
					U1TUC, U1TUD,												
					U1TUB, ULDVX,												
		NRC - Change in Facility Assignment per circuit Service			ULDDX, UNCVX,												
		Rearrangement	- 1		UNCDX, UNC1X	URETD		100.82	42.93								
					U1TVX, U1TDX,												
1				l	U1TUC, U1TUD, U1TUB, ULDVX,												
		NRC - Change in Facility Assignment per circuit Project			ULDDX, UNCVX,												
1		Management (added to CFA per circuit if project managed)	1	l	UNCDX, UNC1X	URETB		3.18	3.18								
		NRC - Order Coordination Specific Time - Dedicated Transport	İ		UNC1X, UNC3X	OCOSR		18.89	18.89								
COMMI	NGLING																
					UNCVX, UNCDX,												
					UNC1X, UNC3X,												
					UNCSX, U1TD1, U1TD3, U1TS1,												
					UE3, UDLSX,												
					U1TVX, U1TDX,												
				l	U1TUB, ULDVX,												
					ULDD1, ULDD3,												
		Commingling Authorization			ULDS1	CMGAU	0.00	0.00	0.00								
	Commi	ngled (UNE part of single bandwidth circuit)				1									,		
├		Commingled VG COCI	1	<u> </u>	XDV2X	1D1VG	0.4329	54.14	17.51			 					
—	-	Commingled Digital COCI	1	 	XDV6X XDD4X	1D1DD UC1CA	0.9199 1.53	54.14 54.14	17.51 17.51								
-	-	Commingled ISDN COCI Commingled 2-wire VG Interoffice Channel Facility Termination	1	 	XDD4X XDV2X	UC1CA U1TV2	1.53	131.81	78.34								
-		Commingled 4-wire VG Interoffice Channel Facility Termination	1		XDV6X	U1TV4	10.19	131.81	78.34	 							
		Commingled 56kbps Interoffice Channel Facility Termination			XDD4X	U1TD5	7.47	131.81	78.34	İ							
		Commingled 64kbps Interoffice Channel Facility Termination			XDD4X	U1TD6	7.47	131.81	78.34	i i							

UNBUNDLE	ED NETWORK ELEMENTS - North Carolina												Att: 2 Exh: A			
CATEGORY	RATE ELEMENTS	Interim	Zone	BCS	usoc			RATES(\$)			Svc Order Submitted Elec per LSR	Svc Order Submitted Manually per LSR	Incremental Charge - Manual Svc Order vs. Electronic- 1st	Incremental Charge - Manual Svc Order vs. Electronic- Add'I	Incremental Charge - Manual Svc Order vs. Electronic- Disc 1st	Incremental Charge - Manual Svc Order vs. Electronic- Disc Add'l
		1			+	_ 1	Nonrec	urring	Nonrecurring	Disconnect		l .	oss	Rates(\$)		
						Rec	First	Add'l	First	Add'l	SOMEC	SOMAN	SOMAN	SOMAN	SOMAN	SOMAN
				XDV2X, XDV6X,												
	Commingled VG/DS0 Interoffice Channel per mile			XDD4X	1L5XX	0.0095										
	Commingled 2-wire Local Loop Zone 1		1	XDV2X	UEAL2	11.96	385.26	72.08								
	Commingled 2-wire Local Loop Zone 2		2	XDV2X	UEAL2	17.36	385.26	72.08								
	Commingled 2-wire Local Loop Zone 3		3	XDV2X	UEAL2	25.23	385.26	72.08								<u> </u>
	Commingled 4-wire Local Loop Zone 1		1	XDV6X	UEAL4	19.52	385.26	72.08								<u> </u>
	Commingled 4-wire Local Loop Zone 2		2	XDV6X	UEAL4	24.74	385.26	72.08								<u> </u>
	Commingled 4-wire Local Loop Zone 3		3	XDV6X	UEAL4	46.11	385.26	72.08								<u> </u>
	Commingled 56kbps Local Loop Zone 1		1	XDD4X	UDL56	21.98	385.26	72.08								<u> </u>
\vdash	Commingled 56kbps Local Loop Zone 2	1	2	XDD4X	UDL56	27.58	385.26	72.08								
	Commingled 56kbps Local Loop Zone 3	1	3	XDD4X	UDL56	43.08	385.26	72.08								
	Commingled 64kbps Local Loop Zone 1	1	1	XDD4X	UDL64	21.98	385.26	72.08								
	Commingled 64kbps Local Loop Zone 2		2	XDD4X	UDL64	27.58	385.26	72.08								↓
\vdash	Commingled 64kbps Local Loop Zone 3	1	3	XDD4X	UDL64	43.08	385.26	72.08		1				1		├
	Commingled ISDN Local Loop Zone 1		1	XDD4X	U1L2X	19.78	385.26	72.08								
	Commingled ISDN Local Loop Zone 2		2	XDD4X	U1L2X	26.16	385.26	72.08								
	Commingled ISDN Local Loop Zone 3		3	XDD4X XDH1X	U1L2X UC1D1	35.37 8.43	385.26 54.14	72.08 17.51								
	Commingled DS1 COCI Commingled DS1 Interoffice Channel Facility Termination			XDH1X XDH1X	U1TF1	31.06	234.02	162.52								
	Commingled DS1 Interoffice Channel per mile			XDH1X XDH1X	1L5XX	0.1938	234.02	102.52								
\vdash	Commingled DS1 Interoffice Channel per mile Commingled DS1/DS0 Channel System	+		XDH1X XDH1X	MQ1	70.84	170.57			-	+			-		
	Commingled DS1/DS0 Charliner System Commingled DS1 Local Loop Zone 1	+	-1	XDH1X	USLXX	63.62	412.03	139.55		-	1			-		
—	Commingled DS1 Local Loop Zone 2		2	XDH1X	USLXX	104.40	412.03	139.55								
—	Commingled DS1 Local Loop Zone 3	+	3	XDH1X	USLXX	210.22	412.03	139.55			1					
—	Commingled DS3 Local Loop Facility Termination		3	HFQC6	UE3PX	229.90	3.073.55	1.245.84								
	Commingled DS3/STS-1 Local Loop per mile			HFQC6, HFRST	1L5ND	12.95	3,073.33	1,240.04								+
	Commingled STS-1 Local Loop Facility Termination			HFRST	UDLS1	257.82	3,073.55	1,245.84								
	Commingled DS3/DS1 Channel System	+		HFQC6	MQ3	84.32	0,010.00	1,240.04								†
	Commingled DS3 Interoffice Channel Facility Termination			HFQC6	U1TF3	329.91	802.81	146.02								
	Commingled DS3 Interoffice Channel per mile			HFQC6	1L5XX	4.44	002.01	140.02								
	Commingled STS-1Interoffice Channel Facility Termination			HFRST	U1TFS	339.20	802.81	146.02								
	Commingled STS-1Interoffice Channel per mile			HFRST	1L5XX	4.44										1
	Commingled Dark Fiber - Interoffice Transport, Per Four Fiber															1
	Strands, Per Route Mile Or Fraction Thereof			HEQDL	1L5DF	24.77										
	Commingled Dark Fiber - Interoffice Transport, Per Four Fiber															
	Strands, Per Route Mile Or Fraction Thereof			HEQDL	UDF14		620.60	133.88								
	UNE to Commingled Conversion Tracking			XDH1X, HFQC6	CMGUN	0.00	0.00	0.00	0.00	0.00						
	SPA to Commingled Conversion Tracking			XDH1X, HFQC6	CMGSP	0.00	0.00	0.00	0.00	0.00						
LNP Query Se	rvice															
	LNP Charge Per query					0.0007579										
	LNP Service Establishment Manual						12.16									
	LNP Service Provisioning with Point Code Establishment						576.33	294.43								
911 PBX LOCA																
911 PE	BX LOCATE DATABASE CAPABILITY															
	Service Establishment per CLEC per End User Account			9PBDC	9PBEU		1,823.00				ļ					
	Changes to TN Range or Customer Profile	<u> </u>		9PBDC	9PBTN		182.45			1						
L	Per Telephone Number (Monthly)	<u> </u>		9PBDC	9PBMM	0.07				ļ				1		
	Change Company (Service Provider) ID	1		9PBDC	9PBPC		535.57				ļ					
	PBX Locate Service Support per CLEC (Monthlt)			9PBDC	9PBMR	165.63					ļ					ļ
	Service Order Charge	1		9PBDC	9PBSC		15.20				<u> </u>					<u> </u>
	BX LOCATE TRANSPORT COMPONENT															
See At	tt 3			1					1						1	
			<u> </u>	l .	1					1	1		-	1		├
Note:	Rates displaying an "I" in Interim column are interim as a result o	or a Comn	nission	oraer.	1	l l			l	l	1	l	l	l	1	ь

UNBU	INDLF	D NETWORK ELEMENTS - South Carolina												Att: 2 Exh: A			
3.450	,	Outil Oulonid					I					Svc Order	Svc Order	Incremental	Incremental	Incremental	Incremental
												Submitted		Charge -	Charge -	Charge -	Charge -
												Elec	Manually	Manual Svc	Manual Svc	Manual Svc	Manual Svo
CATEG	ORY	RATE ELEMENTS	Interim	Zone	BCS	USOC			RATES(\$)			per LSR	per LSR	Order vs.	Order vs.	Order vs.	Order vs.
									***			po. 20.1	po. 2011	Electronic-	Electronic-	Electronic-	Electronic-
														1st	Add'l	Disc 1st	Disc Add'l
							Rec	Nonred		Nonrecurring					Rates(\$)		
							RCC	First	Add'l	First	Add'l	SOMEC	SOMAN	SOMAN	SOMAN	SOMAN	SOMAN
		one" shown in the sections for stand-alone loops or loops as par			tion refers to Geograp	hically Deav	eraged UNE Zo	nes. To view G	Seographically I	Deaveraged UN	IE Zone Design	nations by Co	entral Office	, refer to interr	net Website:		
		ww.interconnection.bellsouth.com/become_a_clec/html/interco	nnection	n.htm													
OPERA	TIONS S	SUPPORT SYSTEMS (OSS) - "REGIONAL RATES"															
	l																
		(1) CLEC should contact its contract negotiator if it prefers the "															
	the state	e specific Commission ordered rates for the service ordering ch (2) Any element that can be ordered electronically will be billed a	arges, c	r CLEC	may elect the region	al service or	dering charge, i	nowever, CLEC	can not obtain	a mixture of th	e two regardle	SS If CLEC P	as a interco	nnection cont	ract establishe	ed in each of the	ne 9 states.
		l electronically at present per the LOH, the listed SOMEC rate in															
		bill when it submits an LSR to BellSouth.	uns cate	gury re	enects the charge tha	would be b	illed to a CLEC	brice electroriic	ordering capai	Jilliles Come on	-ilite for that ele	ement. Othe	iwise, the n	ianuai oruenin	g charge, 30h	nAN, will be ap	opileu to a
		OSS - Electronic Service Order Charge, Per Local Service										1			1	1	1
		Request (LSR) - UNE Only				SOMEC		3.50	0.00	3.50	0.00						
		OSS - Manual Service Order Charge, Per Local Service Request				CONILO	 	5.50	5.00	5.50	3.00	1		 			<u> </u>
		(LSR) - UNE Only	l			SOMAN	Ì	15.69	0.00	1.97	0.00	1		l			
UNE SE	RVICE	DATE ADVANCEMENT CHARGE					İ	.0.00	5.50	1	3.30			İ	1	1	
		The Expedite charge will be maintained commensurate with Be	IISouth'	s FCC	No.1 Tariff, Section 5	as applicable	9.			•				•			
					UAL, UEANL, UCL,												
			l		UEF, UDF, UEQ,		Ì			Ì		1		l			
					UDL, UENTW, UDN,												
					UEA, UHL, ULC,												
					USL, U1T12, U1T48,												
					U1TD1, U1TD3,												
					U1TDX, U1TO3,												
					U1TS1, U1TVX,												
					UC1BC, UC1BL,												
					UC1CC, UC1CL,												
					UC1DC, UC1DL, UC1EC, UC1EL,												
					UC1FC, UC1FL,												
					UC1GC, UC1GL,												
					UC1HC, UC1HL,												
					UDL12, UDL48,												
					UDLO3, UDLSX.												
					UE3, ULD12,												
					ULD48, ULDD1,												
					ULDD3, ULDDX,												
					ULDO3, ULDS1,												
					ULDVX, UNC1X,												
					UNC3X, UNCDX,												
					UNCNX, UNCSX,												
					UNCVX, UNLD1,									1			
			l		UNLD3, UXTD1,		Ì			Ì		1		l			
			l		UXTD3, UXTS1, U1TUC, U1TUD.		Ì			Ì		1		l			
					U1TUC, U1TUD, U1TUB,									1			
		UNE Expedite Charge per Circuit or Line Assignable USOC, per	l		U1TUB, U1TUA,NTCVG,		Ì			Ì		1		l			
		Day	l		NTCUD, NTCD1	SDASP	l	200.00		İ		1		İ			1
ORDER	MODIFI	CATION CHARGE			INTOOD, INTOOT	וטאטו		200.00		 		 		 			1
JABER		Order Modification Charge (OMC)					 	26.21	0.00	0.00	0.00	1		 			-
		Order Modification Additional Dispatch Charge (OMCAD)					1	150.00	0.00	0.00	0.00			i	1	1	
UNBUN		EXCHANGE ACCESS LOOP					İ		2.30	2.50	2.50	İ		İ	1	1	1
		ANALOG VOICE GRADE LOOP															
		2-Wire Analog Voice Grade Loop - Service Level 1- Zone 1		1	UEANL	UEAL2	14.94	37.92	17.62	23.56	5.32	<u></u>					
		2-Wire Analog Voice Grade Loop - Service Level 1- Zone 2		2	UEANL	UEAL2	21.39	37.92	17.62	23.56	5.32						
		2-Wire Analog Voice Grade Loop - Service Level 1- Zone 3		3	UEANL	UEAL2	26.72	37.92	17.62	23.56	5.32						
		2-Wire Analog Voice Grade Loop - Service Level 1- Zone 1		1	UEANL	UEASL	14.94	37.92	17.62	23.56	5.32						
		2-Wire Analog Voice Grade Loop - Service Level 1- Zone 2		2	UEANL	UEASL	21.39	37.92	17.62	23.56	5.32						
		2-Wire Analog Voice Grade Loop - Service Level 1- Zone 3		3	UEANL	UEASL	26.72	37.92	17.62	23.56	5.32	ļ		ļ			
		Tag Loop at End User Premise			UEANL	URETL		8.95	0.88								
\vdash		Loop Testing - Basic 1st Half Hour			UEANL	URET1		34.23	0.00			1					
 		Loop Testing - Basic Additional Half Hour	<u> </u>		UEANL	URETA	1	19.90	19.90		1	1		.	-	-	
<u> </u>		Manual Order Coordination for UVL-SL1s (per loop)		-	UEANL	UEAMC	 	8.17	8.17	 	-	 		1	1	1	!
1		Order Coordination for Specified Conversion Time for UVL-SL1 (per LSR)	l		UEANL	OCOSL	l	10.10	40.40	İ		1		İ			1
				1	UEANL	UUUSL	1	18.13	18.13	1					1	1	1

Version: 4Q06 Std ICA 01/05/07

UNBUNDLE	D NETWORK ELEMENTS - South Carolina												Att: 2 Exh: A			
CATEGORY	RATE ELEMENTS	Interim	Zone	BCS	usoc			RATES(\$)			Svc Order Submitted Elec per LSR	Svc Order Submitted Manually per LSR	Incremental Charge - Manual Svc Order vs. Electronic- 1st	Charge - Manual Svc Order vs. Electronic- Add'l	Incremental Charge - Manual Svc Order vs. Electronic- Disc 1st	Incremental Charge - Manual Svc Order vs. Electronic- Disc Add'l
						Rec	Nonrec		Nonrecurring					Rates(\$)		
							First	Add'l	First	Add'l	SOMEC	SOMAN	SOMAN	SOMAN	SOMAN	SOMAN
	Unbundled Non-Design Voice Loop, billing for BST providing make up (Engineering Information - E.I.)			UEANL	UEANM		13.47	13.47								
	Unbundled Loop Service Rearrangement, change in loop facility, per circuit			UEANL	UREWO		15.81	8.96	23.56	5.32						
-	Bulk Migration, per 2 Wire Voice Loop-SL1			UEANL	UREPN UREPM		37.92	17.62	23.56	5.32						
2-WIRE	Bulk Migration Order Coordination, per 2 Wire Voice Loop-SL1 Unbundled COPPER LOOP	l		UEANL	UKEPIVI		8.17	8.17								
2 *****	2-Wire Unbundled Copper Loop - Non-Designed Zone 1		1	UEQ	UEQ2X	12.94	36.40	16.10	22.66	4.42						
	2 Wire Unbundled Copper Loop - Non-Designed - Zone 2		2	UEQ	UEQ2X	14.51	36.40	16.10	22.66	4.42						
	2 Wire Unbundled Copper Loop - Non-Designed - Zone 3		3	UEQ	UEQ2X	15.02	36.40	16.10	22.66	4.42						
	Unbundled Miscellaneous Rate Element, Tag Loop at End User Premise			UEQ	URETL		8.95	0.88								
	Loop Testing - Basic 1st Half Hour			UEQ	URET1		34.23	0.00								
-	Loop Testing - Basic Additional Half Hour			UEQ	URETA		19.90	19.90								
	Manual Order Coordination 2 Wire Unbundled Copper Loop - Non- Designed (per loop)			UEQ	USBMC		8.17	8.17								
	Unbundled Copper Loop - Non-Design billing for BST providing make-up (Engineering Information - E.I.)			UEQ	UEQMU		13.47	13.47								
	Unbundled Loop Service Rearrangement, change in loop facility,			UEQ	UREWO		14.30	7.45	22.66	4.42						
+	per circuit Bulk Migration, per 2 Wire UCL-ND			UEQ	UREPN		36.40	16.10	22.66	4.42						
	Bulk Migration Order Coordination, per 2 Wire UCL-ND			UEQ	UREPM		8.17	8.17	22.00	7.72						
UNBUNDLED	EXCHANGE ACCESS LOOP															
2-WIRE	ANALOG VOICE GRADE LOOP															
	2-Wire Analog Voice Grade Loop - Service Level 2 w/Loop or Ground Start Signaling - Zone 1		1	UEA	UEAL2	16.68	105.98	68.43	53.05	10.61						
	2-Wire Analog Voice Grade Loop - Service Level 2 w/Loop or		_		115410	00.40	405.00	00.40	50.05	40.04						
	Ground Start Signaling - Zone 2 2-Wire Analog Voice Grade Loop - Service Level 2 w/Loop or		2	UEA	UEAL2	23.13	105.98	68.43	53.05	10.61						
	Ground Start Signaling - Zone 3 2-Wire Analog Voice Grade Loop - Service Level 2 w/Reverse		3	UEA	UEAL2	28.46	105.98	68.43	53.05	10.61						
	Battery Signaling - Zone 1 2-Wire Analog Voice Grade Loop - Service Level 2 w/Reverse		1	UEA	UEAR2	16.68	105.98	68.43	53.05	10.61						
	Battery Signaling - Zone 2 2-Wire Analog Voice Grade Loop - Service Level 2 w/Reverse		2	UEA	UEAR2	23.13	105.98	68.43	53.05	10.61						
	Battery Signaling - Zone 3		3	UEA	UEAR2	28.46	105.98	68.43	53.05	10.61						
	Switch-As-Is Conversion rate per UNE Loop, Single LSR, (per DS0)			UEA	URESL		24.88	3.51								
	Switch-As-Is Conversion rate per UNE Loop, Spreadsheet, (per DS0)			UEA	URESP		26.37	4.99								
	Unbundled Loop Service Rearrangement, change in loop facility, per circuit			UEA	UREWO		87.90	36.44								
	Loop Tagging - Service Level 2 (SL2)			UEA	URETL		11.24	1.10								
	Bulk Migration, per 2 Wire Voice Loop-SL2			UEA	UREPN		105.98	68.43								
4 WIDE	Bulk Migration Order Coordination, per 2 Wire Voice Loop-SL2 ANALOG VOICE GRADE LOOP	l		UEA	UREPM		0.00	0.00								
4-4410	4-Wire Analog Voice Grade Loop - Zone 1	l	1	UEA	UEAL4	32.59	132.38	94.83	59.35	14.61				1	1	
	4-Wire Analog Voice Grade Loop - Zone 2		2	UEA	UEAL4	43.89	132.38	94.83	59.35	14.61						
	4-Wire Analog Voice Grade Loop - Zone 3			UEA	UEAL4	43.38	132.38	94.83	59.35	14.61						
	Switch-As-Is Conversion rate per UNE Loop, Single LSR, (per DS0)			UEA	URESL		24.88	3.51								
	Switch-As-Is Conversion rate per UNE Loop, Spreadsheet, (per DS0)			UEA	URESP		26.37	4.99								
	Unbundled Loop Service Rearrangement, change in loop facility, per circuit			UEA	UREWO		87.90	36.44								
2-WIRE	SISDN DIGITAL GRADE LOOP		L	02.1	JUNETIO		57.90	55.44						1	1	
	2-Wire ISDN Digital Grade Loop - Zone 1		1	UDN	U1L2X	25.21	117.58	80.03	53.05	10.61						
	2-Wire ISDN Digital Grade Loop - Zone 2		2	UDN	U1L2X	32.76	117.58	80.03	53.05	10.61						
	2-Wire ISDN Digital Grade Loop - Zone 3 Unbundled Loop Service Rearrangement, change in loop facility,		3	UDN	U1L2X	37.70	117.58	80.03	53.05	10.61						
0.1100	per circuit	TID! - :	005	UDN	UREWO		91.82	44.25								<u></u>
2-WIRE	ASYMMETRICAL DIGITAL SUBSCRIBER LINE (ADSL) COMPA 2 Wire Unbundled ADSL Loop including manual service inquiry &	I IBLE L	.00P		1	1	T	1	1							
	facility reservation - Zone 1		1	UAL	UAL2X	12.19	120.84	70.56	50.37	7.93						

UNBUNDLE	D NETWORK ELEMENTS - South Carolina												Att: 2 Exh: A			
CATEGORY	RATE ELEMENTS	Interim	Zone	BCS	usoc			RATES(\$)			Svc Order Submitted Elec per LSR		Incremental Charge - Manual Svc Order vs. Electronic- 1st	Incremental Charge - Manual Svc Order vs. Electronic- Add'I	Incremental Charge - Manual Svc Order vs. Electronic- Disc 1st	Incrementa Charge - Manual Svo Order vs. Electronic- Disc Add'l
						Rec	Nonred		Nonrecurring					Rates(\$)		
							First	Add'l	First	Add'l	SOMEC	SOMAN	SOMAN	SOMAN	SOMAN	SOMAN
	2 Wire Unbundled ADSL Loop including manual service inquiry & facility reservation - Zone 2		2	UAL	UAL2X	13.71	120.84	70.56	50.37	7.93						
	2 Wire Unbundled ADSL Loop including manual service inquiry & facility reservation - Zone 3		3	UAL	UAL2X	14.14	120.84	70.56	50.37	7.93						
	2 Wire Unbundled ADSL Loop without manual service inquiry & facility reservaton - Zone 1		1	UAL	UAL2W	12.19	95.81	57.82	50.37	7.93						
	2 Wire Unbundled ADSL Loop without manual service inquiry & facility reservaton - Zone 2		2	UAL	UAL2W	13.71	95.81	57.82	50.37	7.93						
	2 Wire Unbundled ADSL Loop without manual service inquiry & facility reservaton - Zone 3		3	UAL	UAL2W	14.14	95.81	57.82	50.37	7.93						
	Unbundled Loop Service Rearrangement, change in loop facility, per circuit			UAL	UREWO		86.38	40.48								
2-WIRE	IDENTIFY OF THE REPORT OF THE PROPERTY OF TH	TIBLE L	OOP	UAL	UKEWU		00.30	40.46			l			l	l	
2 *****	2 Wire Unbundled HDSL Loop including manual service inquiry &) 													
	facility reservation - Zone 1	<u> </u>	1	UHL	UHL2X	9.58	129.52	79.24	50.37	7.93						
	2 Wire Unbundled HDSL Loop including manual service inquiry & facility reservation - Zone 2		2	UHL	UHL2X	10.92	129.52	79.24	50.37	7.93						
	2 Wire Unbundled HDSL Loop including manual service inquiry & facility reservation - Zone 3		3	UHL	UHL2X	11.40	129.52	79.24	50.37	7.93						
	2 Wire Unbundled HDSL Loop without manual service inquiry and facility reservation - Zone 1		1	UHL	UHL2W	9.58	104.49	66.50	50.37	7.93						
	2 Wire Unbundled HDSL Loop without manual service inquiry and facility reservation - Zone 2		2	UHL	UHL2W	10.92	104.49	66.50	50.37	7.93						
	2 Wire Unbundled HDSL Loop without manual service inquiry and		3	UHL	UHL2W	11.40	104.40	66.50	50.37	7.93						
	facility reservation - Zone 3 Unbundled Loop Service Rearrangement, change in loop facility,		3			11.40	104.49		50.37	7.93						
	per circuit	<u> </u>	<u> </u>	UHL	UREWO		86.32	40.48								
4-WIRE	HIGH BIT RATE DIGITAL SUBSCRIBER LINE (HDSL) COMPAT	TIBLE LO	OOP	I	1	1	1		ı	ı	1	ı		ı	ı	1
	4 Wire Unbundled HDSL Loop including manual service inquiry and facility reservation - Zone 1		1	UHL	UHL4X	16.02	158.18	107.89	55.12	10.38						
	4-Wire Unbundled HDSL Loop including manual service inquiry and facility reservation - Zone 2		2	UHL	UHL4X	14.33	158.18	107.89	55.12	10.38						
	4-Wire Unbundled HDSL Loop including manual service inquiry and facility reservation - Zone 3	i	3	UHL	UHL4X	16.84	158.18	107.89	55.12	10.38						
	4-Wire Unbundled HDSL Loop without manual service inquiry and facility reservation - Zone 1		4	UHL	UHL4W	16.02	133.14	95.16	55.12	10.38						
	4-Wire Unbundled HDSL Loop without manual service inquiry and		<u> </u>													
	facility reservation - Zone 2 4-Wire Unbundled HDSL Loop without manual service inquiry and		2	UHL	UHL4W	14.33	133.14	95.16	55.12	10.38						
	facility reservation - Zone 3		3	UHL	UHL4W	16.84	133.14	95.16	55.12	10.38						
	Unbundled Loop Service Rearrangement, change in loop facility, per circuit			UHL	UREWO		86.32	40.48								
4-WIRE	DS1 DIGITAL LOOP			l	I									1	1	
	4-Wire DS1 Digital Loop - Zone 1 4-Wire DS1 Digital Loop - Zone 2		2	USL USL	USLXX	79.51 136.00	253.03 253.03	157.89 157.89	44.80 44.80	11.73 11.73						
	4-Wire DS1 Digital Loop - Zone 2			USL	USLXX	229.15	253.03	157.89	44.80	11.73						
	Switch-As-Is Conversion rate per UNE Loop, Single LSR, (per DS1)		Ŭ	USL	URESL	220.10	24.88	3.51	44.00	11.70						
	Switch-As-Is Conversion rate per UNE Loop, Spreadsheet, (per DS1)			USL	URESP		26.37	4.99								
	Unbundled Loop Service Rearrangement, change in loop facility, per circuit			USL	UREWO		101.30	43.13								
4-WIRE	Iper circuit E 19.2, 56 OR 64 KBPS DIGITAL GRADE LOOP			USL	UNEWU	l	101.30	43.13	I	1	L	l		L	L	L
1	4 Wire Unbundled Digital Loop 2.4 Kbps - Zone 1		1	UDL	UDL2X	29.93	126.66	89.12	59.35	14.61						
	4 Wire Unbundled Digital Loop 2.4 Kbps - Zone 2		2	UDL	UDL2X	33.99	126.66	89.12	59.35	14.61						
	4 Wire Unbundled Digital Loop 2.4 Kbps - Zone3			UDL	UDL2X	34.74	126.66	89.12	59.35	14.61						
	4 Wire Unbundled Digital Loop 4.8 Kbps -Zone 1	<u> </u>		UDL	UDL4X	29.93	126.66	89.12	59.35	14.61						
\vdash	4 Wire Unbundled Digital Loop 4.8 Kbps - Zone 2	1		UDL	UDL4X	33.99	126.66	89.12	59.35	14.61						
\vdash	4 Wire Unbundled Digital Loop 4.8 Kbps - Zone 3	1		UDL UDL	UDL4X UDL9X	34.74 29.93	126.66 126.66	89.12 89.12	59.35 59.35	14.61 14.61						
1 1	4 Wire Unbundled Digital Loop 9.6 Kbps - Zone 1 5 Wire Unbundled Digital Loop 9.6 Kbps - Zone 2	l		UDL	UDL9X	33.99	126.66	89.12	59.35	14.61						
				100L	JULUA	55.55		03.12	JJ.33	17.01	1	1	1	ī	1	!
				UDL	UDL9X	34.74		89.12	59.35	14.61						
	6 Wire Unbundled Digital Loop 9.6 Kbps - Zone 3 4 Wire Unbundled Digital 19.2 Kbps - Zone 1		3	UDL UDL	UDL9X UDL19	34.74 29.93	126.66 126.66	89.12 89.12	59.35 59.35	14.61 14.61						

UNBUNDLE	D NETWORK ELEMENTS - South Carolina												Att: 2 Exh: A			
CATEGORY	RATE ELEMENTS	Interim	Zone	BCS	usoc		····	RATES(\$)			Svc Order Submitted Elec per LSR		Incremental Charge - Manual Svc Order vs. Electronic- 1st	Incremental Charge - Manual Svc Order vs. Electronic- Add'I	Incremental Charge - Manual Svc Order vs. Electronic- Disc 1st	Incremental Charge - Manual Svc Order vs. Electronic- Disc Add'l
						Rec	Nonrec		Nonrecurring					Rates(\$)		
						0.4.74	First	Add'l	First	Add'l	SOMEC	SOMAN	SOMAN	SOMAN	SOMAN	SOMAN
	4 Wire Unbundled Digital 19.2 Kbps - Zone 3		3	UDL	UDL19	34.74	126.66	89.12	59.35	14.61						
	4 Wire Unbundled Digital Loop 56 Kbps - Zone 1		1	UDL	UDL56	29.93	126.66	89.12	59.35	14.61						
	4 Wire Unbundled Digital Loop 56 Kbps - Zone 2		2	UDL	UDL56	33.99	126.66	89.12	59.35	14.61						
	4 Wire Unbundled Digital Loop 56 Kbps - Zone 3 4 Wire Unbundled Digital Loop 64 Kbps - Zone 1		3	UDL UDL	UDL56 UDL64	34.74 29.93	126.66 126.66	89.12 89.12	59.35 59.35	14.61 14.61						
	4 Wire Unbundled Digital Loop 64 Kbps - Zone 2	-		UDL	UDL64	33.99	126.66	89.12	59.35	14.61						
	4 Wire Unbundled Digital Loop 64 Kbps - Zone 2			UDL	UDL64	34.74	126.66	89.12	59.35	14.61						
	Switch-As-Is Conversion rate per UNE Loop, Single LSR, (per		3	ODL	ODL04	34.74	120.00	03.12	39.33	14.01						
	DS0)			UDL	URESL		24.88	3.51								l
	Switch-As-Is Conversion rate per UNE Loop, Spreadsheet, (per															1
	DS0) Unbundled Loop Service Rearrangement, change in loop facility,			UDL	URESP	-	26.37	4.99								
	per circuit			UDL	UREWO		102.34	49.85								í
2-WIRE	Unbundled COPPER LOOP			ODL	OKEWO	l l	102.04	40.00	l	l	l			l	l	
2	2-Wire Unbundled Copper Loop-Designed including manual					l I	I							l	l	1
	service inquiry & facility reservation - Zone 1		1	UCL	UCLPB	12.19	119.91	69.62	50.37	7.93						ł
	2-Wire Unbundled Copper Loop-Designed including manual															1
	service inquiry & facility reservation - Zone 2		2	UCL	UCLPB	13.71	119.91	69.62	50.37	7.93						
	2 Wire Unbundled Copper Loop-Designed including manual service		3	UCL	UCLPB	14.44	119.91	69.62	50.37	7.93						i
	inquiry & facility reservation - Zone 3 2-Wire Unbundled Copper Loop-Designed without manual service		3	UCL	UCLPB	14.14	119.91	69.62	50.37	7.93						
	inquiry and facility reservation - Zone 1		1	UCL	UCLPW	12.19	94.87	56.89	50.37	7.93						ł
	2-Wire Unbundled Copper Loop-Designed without manual service		Ė	002	002. 11	12.10	0 1.01	00.00	00.07	7.00						
	inquiry and facility reservation - Zone 2		2	UCL	UCLPW	13.71	94.87	56.89	50.37	7.93						i
	2-Wire Unbundled Copper Loop-Designed without manual service															
	inquiry and facility reservation - Zone 3		3	UCL	UCLPW	14.14	94.87	56.89	50.37	7.93						ı
	Order Coordination for Unbundled Copper Loops (per loop)			UCL	UCLMC		8.17	8.17								į.
	Unbundled Loop Service Rearrangement, change in loop facility,															i
4 1400	per circuit			UCL	UREWO		94.87	42.57								
4-WIRE	COPPER LOOP		1		1	1			1	1						
	4-Wire Copper Loop-Designed including manual service inquiry and facility reservation - Zone 1		4	UCL	UCL4S	19.64	144.17	93.88	55.12	10.38						í
	4-Wire Copper Loop-Designed including manual service inquiry		-	UCL	UCL43	19.04	144.17	93.00	33.12	10.36						
	and facility reservation - Zone 2		2	UCL	UCL4S	20.90	144.17	93.88	55.12	10.38						í
	4-Wire Copper Loop-Designed including manual service inquiry			002	OOLTO	20.50	144.17	30.00	00.12	10.00						
	and facility reservation - Zone 3		3	UCL	UCL4S	19.34	144.17	93.88	55.12	10.38						í
	4-Wire Copper Loop-Designed without manual service inquiry and															ī
	facility reservation - Zone 1		1	UCL	UCL4W	19.64	119.13	81.15	55.12	10.38						l
	4-Wire Copper Loop-Designed without manual service inquiry and															í
	facility reservation - Zone 2		2	UCL	UCL4W	20.90	119.13	81.15	55.12	10.38						
	4-Wire Copper Loop-Designed without manual service inquiry and					40.04	440.40		== 40	40.00						í
	facility reservation - Zone 3		3	UCL	UCL4W UCLMC	19.34	119.13 8.17	81.15 8.17	55.12	10.38						
	Order Coordination for Unbundled Copper Loops (per loop) Unbundled Loop Service Rearrangement, change in loop facility,	-		UCL	UCLIVIC	1	0.17	0.17								
	per circuit	l	l	UCL	UREWO	1	94.87	42.57			1					i
	P	1	<u> </u>	UEA, UDN, UAL,	5	† †	54.57	72.01								í
	Order Coordination for Specified Conversion Time (per LSR)	<u> </u>	L	UHL, UDL, USL	OCOSL	<u>1 </u>	18.13		<u> </u>	<u> </u>	<u></u>			<u></u>	<u></u>	<u>. </u>
Rearran	ngements				•											
	EEL to UNE-L Retermination, per 2 Wire Unbundled Voice Loop-															1
	SL2			UEA	UREEL		87.90	36.44								
	eer	l	l								1					i
 	EEL to UNE-L Retermination, per 4 Wire Unbundled Voice Loop	 	<u> </u>	UEA	UREEL	+ +	87.90	36.44	1	1						
 	EEL to UNE-L Retermination, per 2 Wire ISDN Loop			UDN	UREEL	 	91.82	44.25	-	-				-	-	
	EEL to UNE-L Retermination, per 4 Wire Unbundled Digital Loop	l	l	UDL	UREEL		102.34	49.85			1					i
 	EEL to UNE-L Retermination, per 4 Wire Unbundled DS1 Loop	1		USL	UREEL	+ +	102.34	43.13								i
UNE LOOP CO						1		.0.10								í
	ANALOG VOICE GRADE LOOP - COMMINGLING	•	•	•	•		•		•	•			•	•	•	
	2-Wire Analog Voice Grade Loop - Service Level 2 w/Loop or															í
	Ground Start Signaling - Zone 1		1	NTCVG	UEAL2	16.68	105.98	68.43	53.05	10.61						
_	2-Wire Analog Voice Grade Loop - Service Level 2 w/Loop or	1			l	Ι Τ					1]]	1
\vdash	Ground Start Signaling - Zone 2		2	NTCVG	UEAL2	23.13	105.98	68.43	53.05	10.61						
	2-Wire Analog Voice Grade Loop - Service Level 2 w/Loop or Ground Start Signaling - Zone 3		3	NTCVG	UEAL2	28.46	105.98	68.43	53.05	10.61	1					i
	Ground Start Signating - Zone 3	l	J	NICVG	UEAL2	∠0.46	105.98	00.43	53.05	10.61	l			l	l	

UNBUNDL	ED NETWORK ELEMENTS - South Carolina												Att: 2 Exh: A			
CATEGORY	RATE ELEMENTS	Interim	Zone	BCS	USOC			RATES(\$)			Svc Order Submitted Elec per LSR	Svc Order Submitted Manually per LSR	Incremental Charge - Manual Svc Order vs. Electronic- 1st	Incremental Charge - Manual Svc Order vs. Electronic- Add'l	Incremental Charge - Manual Svc Order vs. Electronic- Disc 1st	Charge -
						Rec	Nonrec		Nonrecurring					Rates(\$)		T
	<u> </u>						First	Add'l	First	Add'l	SOMEC	SOMAN	SOMAN	SOMAN	SOMAN	SOMAN
	2-Wire Analog Voice Grade Loop - Service Level 2 w/Reverse		١.	NITO VO		40.00	405.00		50.05							
	Battery Signaling - Zone 1		1	NTCVG	UEAR2	16.68	105.98	68.43	53.05	10.61						
	2-Wire Analog Voice Grade Loop - Service Level 2 w/Reverse		2	NTCVG	UEAR2	00.40	405.00	00.40	50.05	40.04						
	Battery Signaling - Zone 2 2-Wire Analog Voice Grade Loop - Service Level 2 w/Reverse	-		NICVG	UEAR2	23.13	105.98	68.43	53.05	10.61						+
	Battery Signaling - Zone 3		3	NTCVG	UEAR2	28.46	105.98	68.43	53.05	10.61						
	Switch-As-Is Conversion rate per UNE Loop, Single LSR, (per		3	NICVG	UEARZ	20.40	105.96	00.43	55.05	10.01						+
	DS0)			NTCVG	URESL		24.88	3.51								
	Switch-As-Is Conversion rate per UNE Loop, Spreadsheet, (per			NICVO	ONLOL		24.00	3.31								+
	DS0)			NTCVG	URESP		26.37	4.99								
	Unbundled Loop Service Rearrangement, change in loop facility,			NIOVO	OILLOI		20.01	4.00								+
	per circuit			NTCVG	UREWO		87.90	36.44								1
1	Loop Tagging - Service Level 2 (SL2)	1		NTCVG	URETL		11.24	1.10						1		1
4-WIR	E ANALOG VOICE GRADE LOOP										ı	1	1	•		
	4-Wire Analog Voice Grade Loop - Zone 1		1	NTCVG	UEAL4	32.59	132.38	94.83	59.35	14.61						T
	4-Wire Analog Voice Grade Loop - Zone 2		2	NTCVG	UEAL4	43.89	132.38	94.83	59.35	14.61						1
	4-Wire Analog Voice Grade Loop - Zone 3		3	NTCVG	UEAL4	43.38	132.38	94.83	59.35	14.61						
	Switch-As-Is Conversion rate per UNE Loop, Single LSR, (per															
	DS0)			NTCVG	URESL		24.88	3.51								
	Switch-As-Is Conversion rate per UNE Loop, Spreadsheet, (per															
	DS0)			NTCVG	URESP		26.37	4.99								
	Unbundled Loop Service Rearrangement, change in loop facility,															
	per circuit			NTCVG	UREWO		87.90	36.44								
4-WIR	E DS1 DIGITAL LOOP - COMMINGLING															
	4-Wire DS1 Digital Loop - Zone 1		1	NTCD1	USLXX	79.51	253.03	157.89	44.80	11.73						
	4-Wire DS1 Digital Loop - Zone 2		2	NTCD1	USLXX	136.00	253.03	157.89	44.80	11.73						
	4-Wire DS1 Digital Loop - Zone 3		3	NTCD1	USLXX	229.15	253.03	157.89	44.80	11.73						
	Switch-As-Is Conversion rate per UNE Loop, Single LSR, (per DS1)			NTCD1	URESL		24.88	3.51								
	Switch-As-Is Conversion rate per UNE Loop, Spreadsheet, (per DS1)			NTCD1	URESP		26.37	4.99								
	Unbundled Loop Service Rearrangement, change in loop facility,															1
	per circuit			NTCD1	UREWO		101.30	43.13								
4-WIR	E 19.2, 56 OR 64 KBPS DIGITAL GRADE LOOP															
	4 Wire Unbundled Digital Loop 2.4 Kbps - Zone 1		1	NTCUD	UDL2X	29.93	126.66	89.12	59.35	14.61						
	4 Wire Unbundled Digital Loop 2.4 Kbps - Zone 2		2	NTCUD	UDL2X	33.99	126.66	89.12	59.35	14.61						
	4 Wire Unbundled Digital Loop 2.4 Kbps - Zone3		3	NTCUD	UDL2X	34.74	126.66	89.12	59.35	14.61						
	4 Wire Unbundled Digital Loop 4.8 Kbps -Zone 1		1	NTCUD	UDL4X	29.93	126.66	89.12	59.35	14.61						
	4 Wire Unbundled Digital Loop 4.8 Kbps - Zone 2		2	NTCUD	UDL4X	33.99	126.66	89.12	59.35	14.61						
	4 Wire Unbundled Digital Loop 4.8 Kbps - Zone 3	!	3	NTCUD	UDL4X	34.74	126.66	89.12	59.35	14.61						
	4 Wire Unbundled Digital Loop 9.6 Kbps - Zone 1	1	1	NTCUD	UDL9X	29.93	126.66	89.12	59.35	14.61					ļ	
	5 Wire Unbundled Digital Loop 9.6 Kbps - Zone 2	<u> </u>	2	NTCUD	UDL9X	33.99	126.66	89.12	59.35	14.61						+
	6 Wire Unbundled Digital Loop 9.6 Kbps - Zone 3	 	3	NTCUD	UDL9X	34.74	126.66	89.12	59.35	14.61					ļ	+
	4 Wire Unbundled Digital 19.2 Kbps - Zone 1	1	1	NTCUD	UDL19	29.93	126.66	89.12	59.35	14.61				 	-	+
	4 Wire Unbundled Digital 19.2 Kbps - Zone 2	1	2	NTCUD	UDL19	33.99	126.66	89.12	59.35	14.61				 	 	+
	4 Wire Unbundled Digital 19.2 Kbps - Zone 3	1	3	NTCUD	UDL19	34.74	126.66	89.12	59.35	14.61					-	+
	4 Wire Unbundled Digital Loop 56 Kbps - Zone 1 4 Wire Unbundled Digital Loop 56 Kbps - Zone 2	1	2	NTCUD NTCUD	UDL56 UDL56	29.93 33.99	126.66 126.66	89.12 89.12	59.35 59.35	14.61 14.61					-	+
	4 Wire Unbundled Digital Loop 56 Kbps - Zone 2 4 Wire Unbundled Digital Loop 56 Kbps - Zone 3	1	3	NTCUD	UDL56	33.99	126.66	89.12	59.35	14.61				-	-	+
	4 Wire Unbundled Digital Loop 56 Kbps - Zone 3 4 Wire Unbundled Digital Loop 64 Kbps - Zone 1	1		NTCUD	UDL56	29.93	126.66	89.12	59.35	14.61				 	 	+
	4 Wire Unbundled Digital Loop 64 Kbps - Zone 1	1	2	NTCUD	UDL64	33.99	126.66	89.12	59.35	14.61				1		+
	4 Wire Unbundled Digital Loop 64 Kbps - Zone 2	1		NTCUD	UDL64	34.74	126.66	89.12	59.35	14.61				1	l	+
- 	Switch-As-Is Conversion rate per UNE Loop, Single LSR, (per	†	,	111 000	ODL04	34.74	120.00	03.12	33.33	14.01				 		+
	DS0)			NTCUD	URESL		24.88	3.51								<u> </u>
	Switch-As-Is Conversion rate per UNE Loop, Spreadsheet, (per DS0)			NTCUD	URESP		26.37	4.99								
	Unbundled Loop Service Rearrangement, change in loop facility, per circuit			NTCUD	UREWO		102.34	49.85								
	Ť	1	1	NTCVG, NTCUD,											1	
																1
	Order Coordination for Specified Conversion Time (per LSR)			NTCD1	OCOSL		18.13									

CATEGORY RATE ELEMENTS Interim Zone BCS USOC RATES(\$) Submitted Elec Manually Manual Svc Manual Svc Manual Svc Menual Svc	UNBUNDLE	D NETWORK ELEMENTS - South Carolina												Att: 2 Exh: A			
	CATEGORY	RATE ELEMENTS	Interim	Zone	BCS	USOC			•••			Submitted Elec	Submitted Manually	Charge - Manual Svc Order vs. Electronic- 1st	Charge - Manual Svc Order vs. Electronic- Add'I	Incremental Charge - Manual Svc Order vs. Electronic- Disc 1st	Incremental Charge - Manual Svc Order vs. Electronic- Disc Add'l
USC. USC, USC. USC. USC, USC. USC. USC. USC. USC.							Rec	Nonrec	urring	Nonrecurring	Disconnect	001150		oss	Rates(\$)		
URN, USL, UAL, URL URl Url			1		TIDC HEV TIDI			First	Add'I	First	Add'l	SOMEC	SOMAN	SOMAN	SOMAN	SUMAN	SOMAN
UDC, UEA, UDL, UDN, USL, UALL UNL UCL, NYTO'G, UITTO, UITTO, UITTO, UITTO, UITTO, UITTO, UITTO, UITTO, UITTO, UITTO, UITTO, UITTO, UITTO, UITTO, UITTO, UITTO, UITTO, UITTO, UIDN, UIDN, ULDN, ULDN, ULDN, ULDN, ULDN, ULDN, ULDN, ULDN, ULDN, ULDN, ULDN, ULDN, UNCX, ULDN, UTTV, UDF, UDFC, UDFSX, UBS, ULDDI, ULDD, U		Maintenance of Service Charge, Basic Time, per half hour			UDN, USL, UAL, UHL, UCL, NTCVG, NTCUD, NTCD1, U1TD1, U1TD3, U1TD1, U1TV1, UDF, UDFCX, UDSX, UE3, ULD01, ULD03, ULD01, ULDVX, UNC1X, UNC3X, UNCDX, UNCSX, UNCSX, UNCSX, UNCSX, UNCSX, UNCSX, UNCXX, US	MVVBT		80.00	55.00								
Maintenance of Service Charge, Overtime, per half hour UNCVX, ULS UDC, UEA, UDL, UDN, USL, UAL, UDN, USL, UAL, UDN, USL, UAL, UHL, UCL, NTCVG, NTCUD, NTCO1, UTDX, UTTSX, UTTXX, UTST, UDPCX, UDLSX, UE3, ULDD1, ULDD3, ULDDX, ULDD3, ULDDX, ULDD3, ULDDX, ULDD4, ULDD5, ULDD5, ULDDX, ULDD5, ULDDX, ULDD5, ULDDX, ULDD5, ULDDX, ULDD5, ULDDX, ULDD5, ULDDX, ULDD5, ULDDX, ULDD5, ULDDX, ULDD5, ULDDX, UNCXX, UNCSX, UNCXX, UNCSX, UNCXX, UNCSX, UNCXX, UNCSX, UNCXX, UNCSX, UNCXX, UNCSX, UNCXX, UNCSX, UNCXX, UNCSX, UNCXX, UNCSX, UNCXX, UNCSX, UNCXX, UNCSX, UNCXX, UNCSX, UNCXX, UNCSX, UNCXX, UNCSX, UNCXX, UNCSX, UNCXX, UNCSX, UNCXX, UNCSX, UNCXX, U		THE PROPERTY OF SECTION OF SURVEY OF SECTION AND SECTION OF SECTIO			UDC, UĒA, UDL, UDN, USL, UAL, UHL, UCL, NTCVG, NTCUD, NTCD1, U1TD1, U1TD3, U1TD1, U1TD3, U1TVX, UDF, UDFCX, UDLSX, UE3, ULDD1, ULDD3, ULDDX, ULDS1, ULDVX, UNC1X, UNC3X,			00.00	33.00								
Unbundled Loop Modification, Removal of Load Coils - 2 Wire pair less than or equal to 18k ft, per Unbundled Loop UEQ, ULS, UEAN, UEPSR UEPSB ULM2L 32.46 32.46 32.46 UPSBB ULM2L 32.46 32.46 ULM4L 32.46 32.46 ULM4L 32.46 32.46 ULM4L 32.46 32.46 ULM4L 32.46 32.46 ULM4L 32.46 32.46 ULM4L 32.46 32.46 ULM4L 32.46 32.46 ULM4L 32.46 32.46 ULM4L UCL, UEQ, ULS, UEA, ULG, ULS, UEA, ULG, ULS, UEA, ULG, ULS, UEA, UEPSB ULMBT 32.48 32.48 ULMBT 32.48 ULM		Maintenance of Service Charge, Premium, per half hour			UDC, UEA, UDL, UDN, USL, UAL, UHL, UCL, NTCVG, NTCUD, NTCD1, U1TD1, U1TD3, U1TDX, U1TS1, U1TVX, UDF, UDFCX, UDLSX, UE3, ULDD1, ULDD3, ULDDX, ULDS1, ULDVX, UNC1X, UNC3X, UNCDX, UNCSX,												
Unbundled Loop Modification, Removal of Load Coils - 2 Wire pair less than or equal to 18k ft, per Unbundled Loop Unbundled Loop Modification Removal of Load Coils - 4 Wire less than or equal to 18k ft, per Unbundled Loop Unbundled Loop Modification Removal of Load Coils - 4 Wire less than or equal to 18k ft, per Unbundled Loop Unbundled Loop Modification Removal of Bridged Tap Removal, UEQ, ULS, UEA, UEANL, UEPSR, UEPSB ULMBT Unbundled Loop Modification Removal of Bridged Tap Removal, UEANL, UEPSR, UEPSB ULMBT 32.48 32.48 32.48 SUB-LOOPS Sub-Loop Distribution Upp UEANL, UEF USBSA 241.42 241.42					·												
than or equal to 18K ft, per Unbundled Loop		pair less than or equal to 18k ft, per Unbundled Loop			UEQ, ULS, UEA, UEANL, UEPSR,	ULM2L		32.46	32.46								
Unbundled Loop Modification Removal of Bridged Tap Removal, UEQ, UEQ, ULS, UEA, UEQ, ULS, UEA, UEPSR, UEPSR, UEPSB ULMBT 32.48 32.48 32.48 Sub-Loop Distribution Sub-Loop Distribution Sub-Loop - Per Cross Box Location - CLEC Feeder Facility Set-Up UEANL, UEF USBSA 241.42 241.42			Ì		UHL UCL UEA	I II M4I		32 46	32 46								
Sub-Loop Distribution Sub-Loop - Per Cross Box Location - CLEC Feeder Facility Set- Up UEANL, UEF USBSA 241.42 241.42		Unbundled Loop Modification Removal of Bridged Tap Removal,			UAL, UHL, UCL, UEQ, ULS, UEA, UEANL, UEPSR,												
Sub-Loop - Per Cross Box Location - CLEC Feeder Facility Set- Up UEANL, UEF USBSA 241.42 241.42		op Distribution	1		1		I	I		1		1			1	L	L
Sub-Loop - Per Cross Box Location - Per 25 Pair Panel Set-Up UEANL, UEF USBSB 22.69 22.69		Sub-Loop - Per Cross Box Location - CLEC Feeder Facility Set-			UEANL, UEF	USBSA		241.42	241.42								
Sub-Loop - Per Building Equipment Room - CLEC Feeder Facility		Sub-Loop - Per Building Equipment Room - CLEC Feeder Facility															
Set-Up			-														

UNBUNDLE	D NETWORK ELEMENTS - South Carolina									-			Att: 2 Exh: A	-		
CATEGORY		Interim	Zone	BCS	usoc			RATES(\$)			Svc Order Submitted Elec per LSR		Incremental Charge - Manual Svc Order vs. Electronic- 1st	Incremental Charge - Manual Svc Order vs. Electronic- Add'I	Incremental Charge - Manual Svc Order vs. Electronic- Disc 1st	Incrementa Charge - Manual Svo Order vs. Electronic- Disc Add'l
						Rec	Nonre		Nonrecurring					Rates(\$)		
							First	Add'l	First	Add'l	SOMEC	SOMAN	SOMAN	SOMAN	SOMAN	SOMAN
	Sub-Loop Distribution Per 2-Wire Analog Voice Grade Loop - Zone 1		1	UEANL	USBN2	8.87	65.94	31.03	45.35	6.71						
	Sub-Loop Distribution Per 2-Wire Analog Voice Grade Loop - Zone 2		2	UEANL	USBN2	12.58	65.94	31.03	45.35	6.71						
	Sub-Loop Distribution Per 2-Wire Analog Voice Grade Loop - Zone 3		3	UEANL	USBN2	14.79	65.94	31.03	45.35	6.71						
	Order Coordination for Unbundled Sub-Loops, per sub-loop pair			UEANL	USBMC		8.17	8.17								
	Sub-Loop Distribution Per 4-Wire Analog Voice Grade Loop - Zone 1		1	UEANL	USBN4	14.11	79.21	44.29	49.82	9.09						
	Sub-Loop Distribution Per 4-Wire Analog Voice Grade Loop - Zone 2		2	UEANL	USBN4	19.40	79.21	44.29	49.82	9.09						
	Sub-Loop Distribution Per 4-Wire Analog Voice Grade Loop - Zone 3		3	UEANL	USBN4	18.90	79.21	44.29	49.82	9.09						
	Order Coordination for Unbundled Sub-Loops, per sub-loop pair			UEANL	USBMC		8.17	8.17								
	Sub-Loop 2-Wire Intrabuilding Network Cable (INC)			UEANL	USBR2	2.41	53.13	18.21	45.35	6.71						
	Order Coordination for Linbundled Sub-Loops, por sub-less sein			UEANL	USBMC		8.17	8.17								
	Order Coordination for Unbundled Sub-Loops, per sub-loop pair Sub-Loop 4-Wire Intrabuilding Network Cable (INC)			UEANL	USBR4	5.36	59.38	24.47	49.82	9.09						
						2.30			2	2.00						
	Order Coordination for Unbundled Sub-Loops, per sub-loop pair			UEANL	USBMC		8.17	8.17								
h + +	Loop Testing - Basic 1st Half Hour			UEANL	URET1		34.23 19.90	0.00 19.90								
h +	Loop Testing - Basic Additional Half Hour 2 Wire Copper Unbundled Sub-Loop Distribution - Zone 1		1	UEANL UEF	URETA UCS2X	7.11	65.94	31.03	45.35	6.71						1
	2 Wire Copper Unbundled Sub-Loop Distribution - Zone 2			UEF	UCS2X	9.83	65.94	31.03	45.35	6.71						
	2 Wire Copper Unbundled Sub-Loop Distribution - Zone 3		3	UEF	UCS2X	10.48	65.94	31.03	45.35	6.71						
	Order Coordination for Unbundled Sub-Loops, per sub-loop pair			UEF	USBMC		8.17	8.17								
-	4 Wire Copper Unbundled Sub-Loop Distribution - Zone 1		1	UEF	UCS4X	7.85	79.21	44.29	49.82	9.09						
	4 Wire Copper Unbundled Sub-Loop Distribution - Zone 2		2	UEF	UCS4X	14.17	79.21	44.29		9.09						
	4 Wire Copper Unbundled Sub-Loop Distribution - Zone 3		3	UEF	UCS4X	12.64	79.21	44.29	49.82	9.09						
	Order Coordination for Unbundled Sub-Loops, per sub-loop pair			UEF	USBMC		8.17	8.17								
	Loop Tagging Service Level 1, Unbundled Copper Loop, Non- Designed and Distribution Subloops			UEF, UEANL	URETL		8.95	0.88								
+	Loop Testing - Basic 1st Half Hour			UEF, CEANL	URET1		34.23	0.00								
	Loop Testing - Basic Additional Half Hour			UEF	URETA		19.90	19.90								
	dled Sub-Loop Modification			18							1		l.	l.	ı	
	Unbundled Sub-Loop Modification - 2-W Copper Dist Load															
	Coil/Equip Removal per 2-W PR Unbundled Sub-loop Modification - 4-W Copper Dist Load			UEF	ULM2X		176.17	5.11								
	Coil/Equip Removal per 4-W PR Unbundled Loop Modification, Removal of Bridge Tap, per			UEF	ULM4X		176.17	5.11								
Unhung	unbundled loop died Network Terminating Wire (UNTW)		L	UEF	ULMBT	<u> </u>	278.82	6.13	L			L	l	<u> </u>	l	L
	Unbundled Network Terminating Wire (UNTW) per Pair			UENTW	UENPP	0.3303	30.20	30.20								
	k Interface Device (NID)					0.0000				i	i.			·		
	Network Interface Device (NID) - 1-2 lines			UENTW	UND12		43.68	28.79								
	Network Interface Device (NID) - 1-6 lines			UENTW	UND16		64.42	49.53								
\vdash	Network Interface Device Cross Connect - 2 W			UENTW	UNDC2		5.92	5.92			ļ	ļ				
	Network Interface Device Cross Connect - 4W ROVISIONING ONLY - NO RATE			UENTW	UNDC4		5.92	5.92	-							
ONE OTHER, P				UAL, UCL, UDC, UDL, UDN, UEA, UHL, UEANL, UEF, UEQ, UENTW, NTCVG, NTCUD,	LINECH	0.00	0.00									
\vdash	Unbundled Contact Name, Provisioning Only - no rate			NTCD1, USL	UNECN	0.00	0.00		!		1	ļ				
	Unbundled DS1 Loop - Superframe Format Option - no rate Unbundled DS1 Loop - Expanded Superframe Format option - no rate			USL, NTCD1	CCOSF		0.00									
		 	1	UENTW	UNDBX	0.00	0.00		 		1	1				1
	NID - Dispatch and Service Order for NID installation					0.00	0.00									

UNRUND	LED NETWORK ELEMENTS - South Carolina												Att: 2 Exh: A			
ONBOND	NETWORK ELEMENTO COULT OUT ON THE										Svc Order Submitted	Svc Order Submitted	Incremental Charge -	Incremental Charge -	Incremental Charge -	Incremental Charge -
CATEGORY	Y RATE ELEMENTS	Interim	Zone	BCS	usoc			RATES(\$)			Elec per LSR	Manually per LSR	Manual Svc Order vs. Electronic-	Manual Svc Order vs. Electronic-	Manual Svc Order vs. Electronic-	Manual Svc Order vs. Electronic-
													1st	Add'l	Disc 1st	Disc Add'l
—					+	Rec	Nonred First	curring Add'l	Nonrecurring First	Disconnect Add'l	SOMEC	SOMAN	OSS SOMAN	Rates(\$) SOMAN	SOMAN	SOMAN
LOOP MAK	E-UP							71441	101	,,,,,,,,,,,,,,,,,,,,,,,,,,,,,,,,,,,,,,,	0020	00	00	00	0011241	00
	Loop Makeup - Preordering Without Reservation, per working or spare facility queried (Manual).			UMK	UMKLW		24.04	24.04								
	Loop Makeup - Preordering With Reservation, per spare facility queried (Manual).			UMK	UMKLP		25.49	25.49								
	Loop MakeupWith or Without Reservation, per working or spare facility queried (Mechanized)			UMK	UMKMQ		0.34	0.34								
LINE SPLIT																<u> </u>
ENI	D USER ORDERING-CENTRAL OFFICE BASED Line Splitting - per line activation DLEC owned splitter			UEPSR UEPSB	UREOS	0.61			1							
	Line Splitting - per line activation BST owned - physical			UEPSR UEPSB	UREBP	0.61	37.09	21.24	20.07	9.85						
	Line Splitting - per line activation BST owned - virtual			UEPSR UEPSB	UREBV	0.61	37.09	21.24	20.07	9.85						ĺ
	D USER ORDERING - REMOTE SITE LINE SPLITTING															
	BUNDLED EXCHANGE ACCESS LOOP //IRE ANALOG VOICE GRADE LOOP															
1	2 Wire Analog Voice Grade Loop-Service Level 1-Line Splitting-															
	Zone 1 2 Wire Analog Voice Grade Loop-Service Level 1-Line Splitting-		1	UEPSR UEPSB	UEALS	14.94	37.92	17.62	23.56	5.32						
	Zone 1 2 Wire Analog Voice Grade Loop- Service Level 1-Line Splitting-		1	UEPSR UEPSB	UEABS	14.94	37.92	17.62	23.56	5.32						
	Zone 2 2 Wire Analog Voice Grade Loop- Service Level 1-Line Splitting-		2	UEPSR UEPSB	UEALS	21.39	37.92	17.62	23.56	5.32						
	Zone 2 2 Wire Analog Voice Grade Loop-Service Level 1-Line Splitting-		2	UEPSR UEPSB	UEABS	21.39	37.92	17.62	23.56	5.32						
	Zone 3 2 Wire Analog Voice Grade Loop-Service Level 1-Line Splitting-		3	UEPSR UEPSB	UEALS	26.72	37.92	17.62	23.56	5.32						
DU	Zone 3 YSICAL COLLOCATION		3	UEPSR UEPSB	UEABS	26.72	37.92	17.62	23.56	5.32						<u> </u>
FR	Physical Collocation-2 Wire Cross Connects (Loop) for Line															
VIR	Splitting TUAL COLLOCATION			UEPSR UEPSB	PE1LS	0.0341	12.32	11.83	6.04	5.45						<u>i</u>
,																
UNBUNDI F	Virtual Collocation-2 Wire Cross Connects (Loop) for Line Splitting ED DEDICATED TRANSPORT	-		UEPSR UEPSB	VE1LS	0.0317	12.32	11.83	6.04	5.45						
	EROFFICE CHANNEL - DEDICATED TRANSPORT		1		-1	1	l l	l-							<u> </u>	
	Interoffice Channel - 2-Wire Voice Grade - per mile			U1TVX	1L5XX	0.0167										
	Interoffice Channel - 2-Wire Voice Grade - Facility Termination			U1TVX	U1TV2	24.30	40.63	27.47	16.77	6.91						
	Interoffice Channel - 2-Wire Voice Grade Rev Bat per mile			U1TVX U1TVX	1L5XX U1TR2	0.0167	40.00	07.47	40.77	6.91						
	Interoffice Channel - 2-Wire VG Rev Bat Facility Termination Interoffice Channel - 4-Wire Voice Grade - per mile			U1TVX	1L5XX	24.30 0.0167	40.63	27.47	16.77	0.91						
	Interoffice Channel - 4- Wire Voice Grade - Facility Termination			U1TVX	U1TV4	21.29	40.63	27.47	16.77	6.91						
\vdash	Interoffice Channel - 56 kbps - per mile Interoffice Channel - 56 kbps - Facility Termination	 	1	U1TDX U1TDX	1L5XX U1TD5	0.0167 16.76	40.63	27.47	16.77	6.91						
	Interoffice Channel - 64 kbps - per mile			U1TDX	1L5XX	0.0167										
	Interoffice Channel - 64 kbps - Facility Termination			U1TDX	U1TD6	16.76	40.63	27.47	16.77	6.91						
\vdash	Interoffice Channel - DS1 - per mile Interoffice Channel - DS1 - Facility Termination	<u> </u>	-	U1TD1 U1TD1	1L5XX U1TF1	0.3415 77.14	00.47	81.99	46.20	14.48						
\vdash	Interoffice Channel - DS1 - Facility Termination Interoffice Channel - DS3 - per mile	†	-	U1TD3	1L5XX	77.14 8.02	89.47	01.99	16.39	14.48						
	Interoffice Channel - DS3 - Facility Termination			U1TD3	U1TF3	880.65	279.37	163.12	60.33	58.59						
	Interoffice Channel - STS-1 - per mile			U1TS1	1L5XX	8.02										L
	Interoffice Channel - STS-1 - Facility Termination			U1TS1	U1TFS	880.55	279.37	163.12	60.33	58.59						i
UNI	BUNDLED DARK FIBER Dark Fiber - Interoffice Transport, Per Four Fiber Strands, Per			UDF, UDFCX	1L5DF	36.41										
	Route Mile Or Fraction Thereof Dark Fiber - Interoffice Transport, Per Four Fiber Strands, Per Pout Mile Or Fraction Thereof			UDF, UDFCX	UDF14	30.41	640.51	138.17	317.76	198.11						
HIGH CAPA	Route Mile Or Fraction Thereof CITY UNBUNDLED LOCAL LOOP	†	-	0DF, 0DF6A	UDF 14	+	040.51	130.17	317.76	190.11						
	3/STS-1 UNBUNDLED LOCAL LOOP - Stand Alone													·		
	DS3 Unbundled Local Loop - per mile			UE3	1L5ND	12.26										
\vdash	DS3 Unbundled Local Loop - Facility Termination	<u> </u>	-	UE3	UE3PX	306.36	452.52	264.53	119.75	83.77						
 	STS-1Unbundled Local Loop - per mile STS-1 Unbundled Local Loop - Facility Termination	 		UDLSX UDLSX	1L5ND UDLS1	12.26 313.49	452.52	264.53	119.75	83.77						
	10.0. C.Dandica Local Loop Tability Termination	1	1	5550X	JULUI	010.43	702.02	207.00	110.70	00.11	1					

UNBUNDL	ED NETWORK ELEMENTS - South Carolina												Att: 2 Exh: A			
CATEGORY	RATE ELEMENTS	Interim	Zone	BCS	usoc			RATES(\$)			Svc Order Submitted Elec per LSR	Svc Order Submitted Manually per LSR	Incremental Charge - Manual Svc Order vs. Electronic- 1st	Incremental Charge - Manual Svc Order vs. Electronic- Add'I	Incremental Charge - Manual Svc Order vs. Electronic- Disc 1st	Incrementa Charge - Manual Svo Order vs. Electronic- Disc Add'l
						Rec	Nonrec		Nonrecurring					Rates(\$)		
						Nec	First	Add'l	First	Add'l	SOMEC	SOMAN	SOMAN	SOMAN	SOMAN	SOMAN
ENHANCED	EXTENDED LINK (EELs)															
Netw	ork Elements Used in Combinations															
	2-Wire VG Loop (SL2) in Combination - Zone 1		1	UNCVX	UEAL2	16.68	105.98	68.43	53.05	10.61						1
	2-Wire VG Loop (SL2) in Combination - Zone 2		2	UNCVX	UEAL2	23.13	105.98	68.43	53.05	10.61						1
	2-Wire VG Loop (SL2) in Combination - Zone 3		3	UNCVX	UEAL2	28.46	105.98	68.43	53.05	10.61						
	4-Wire Analog Voice Grade Loop in Combination - Zone 1		1	UNCVX	UEAL4	32.59	132.38	94.83	59.35	14.61						
	4-Wire Analog Voice Grade Loop in Combination - Zone 2		2	UNCVX	UEAL4	43.89	132.38	94.83	59.35	14.61						
	4-Wire Analog Voice Grade Loop in Combination - Zone 3		3	UNCVX	UEAL4	43.38	132.38	94.83	59.35	14.61						
	2-Wire ISDN Loop in Combination - Zone 1		1	UNCNX	U1L2X	25.21	117.58	80.03	53.05	10.61						
	2-Wire ISDN Loop in Combination - Zone 2		2	UNCNX	U1L2X	32.76	117.58	80.03	53.05	10.61						+
	2-Wire ISDN Loop in Combination - Zone 3		3	UNCNX	U1L2X	37.70	117.58	80.03	53.05	10.61						
	4-Wire 56Kbps Digital Grade Loop in Combination - Zone 1	+	1	UNCDX	UDL56	29.93	126.66	89.12	59.35	14.61						+
		1	2	UNCDX	UDL56	29.93	126.66	89.12 89.12	59.35	14.61					-	
	4-Wire 56Kbps Digital Grade Loop in Combination - Zone 2	1														
	4-Wire 56Kbps Digital Grade Loop in Combination - Zone 3	1	3	UNCDX	UDL56	34.74	126.66	89.12	59.35	14.61						
	4-Wire 64Kbps Digital Grade Loop in Combination - Zone 1	1	1	UNCDX	UDL64	29.93	126.66	89.12	59.35	14.61					-	
	4-Wire 64Kbps Digital Grade Loop in Combination - Zone 2	1	2	UNCDX	UDL64	33.99	126.66	89.12	59.35	14.61					 	↓
	4-Wire 64Kbps Digital Grade Loop in Combination - Zone 3		3	UNCDX	UDL64	34.74	126.66	89.12	59.35	14.61						ļ
	4-Wire DS1 Digital Loop in Combination - Zone 1			UNC1X	USLXX	79.51	253.03	157.89	44.80	11.73						
	4-Wire DS1 Digital Loop in Combination - Zone 2		2	UNC1X	USLXX	136.00	253.03	157.89	44.80	11.73						
	4-Wire DS1 Digital Loop in Combination - Zone 3		3	UNC1X	USLXX	229.15	253.03	157.89	44.80	11.73						
	DS3 Local Loop in combination - per mile			UNC3X	1L5ND	12.26										
	DS3 Local Loop in combination - Facility Termination			UNC3X	UE3PX	306.36	452.52	264.53	119.75	83.77						
	STS-1 Local Loop in combination - per mile			UNCSX	1L5ND	12.26										
	STS-1 Local Loop in combination - Facility Termination			UNCSX	UDLS1	313.49	452.52	264.53	119.75	83.77						1
	Interoffice Channel in combination - 2-wire VG - per mile			UNCVX	1L5XX	0.0167										1
	Interoffice Channel in combination - 2-wire VG - Facility															1
	Termination			UNCVX	U1TV2	24.30	40.63	27.47	16.77	6.91						
	Interoffice Channel in combination - 4-wire VG - per mile			UNCVX	1L5XX	0.0167										i e
	Interoffice Channel in combination - 4-wire VG - Facility					0.0.0										i e
	Termination			UNCVX	U1TV4	21.29	40.63	27.47	16.77	6.91						
	Interoffice Channel in combination - 4-wire 56 kbps - per mile			UNCDX	1L5XX	0.0167										1
	Interoffice Channel in combination - 4-wire 56 kbps - Facility			ONOBA	120707	0.0101										
	Termination			UNCDX	U1TD5	16.76	40.63	27.47	16.77	6.91						
	Interoffice Channel in combination - 4-wire 64 kbps - per mile		1	UNCDX	1L5XX	0.0167	40.00	21.41	10.77	0.51						†
	Interoffice Channel in combination - 4-wire 64 kbps - Facility			ONODA	ILOXX	0.0107										
	Termination			UNCDX	U1TD6	16.76	40.63	27.47	16.77	6.91						
				UNC1X	1L5XX	0.3415	40.03	21.41	10.77	0.91						
	Interoffice Channel in combination - DS1 - per mile		<u> </u>		U1TF1		00.47	04.00	40.00	44.40						
	Interoffice Channel in combination - DS1 Facility Termination			UNC1X		77.14	89.47	81.99	16.39	14.48						
	Interoffice Channel in combination - DS3 - per mile		-	UNC3X	1L5XX	8.02	070.07	100.10	00.00	50.50						ļ
	Interoffice Channel in combination - DS3 - Facility Termination		-	UNC3X	U1TF3	880.65	279.37	163.12	60.33	58.59						ļ
	Interoffice Channel in combination - STS-1 - per mile		-	UNCSX	1L5XX	8.02	070.07	100.10	00.00	50.50						ļ
	Interoffice Channel in combination - STS-1 Facility Termination			UNCSX	U1TFS	880.55	279.37	163.12	60.33	58.59						
	NETWORK ELEMENTS		<u> </u>													<u> </u>
Optio	onal Features & Functions:			l== .												1
	0. 0. 10 135 5 1 1 5	1 .		U1TD1,												1
	Clear Channel Capability Extended Frame Option - per DS1		<u> </u>	ULDD1,UNC1X	CCOEF		0.00									↓
1			1	U1TD1,]	Ì
	Clear Channel Capability Super FrameOption - per DS1		<u> </u>	ULDD1,UNC1X	CCOSF		0.00									ļ
1	Clear Channel Capability (SF/ESF) Option - Subsequent Activity -			ULDD1, U1TD1,												1
	per DS1			UNC1X, USL	NRCCC		185.26	23.86	1.99	0.78]	1
1		1	1	U1TD3, ULDD3,	1		\neg								1	
	C-bit Parity Option - Subsequent Activity - per DS3	i]	UE3, UNC3X	NRCC3		219.58	7.69	0.737	0.00						
	DS1/DS0 Channel System			UNC1X	MQ1	107.57	91.24	62.71	10.56	9.81						1
	DS3/DS1Channel System			UNC3X, UNCSX	MQ3	144.02	178.54	94.18	33.33	31.90						1
	Voice Grade COCI in combination			UNCVX	1D1VG	0.56	6.59	4.73				-				
		1	1					-		-]	
	Voice Grade COCI - for 2W-SL2 & 4W Voice Grade Local Loop		<u> </u>	UEA	1D1VG	0.56	6.59	4.73							<u> </u>	<u> </u>
	Voice Grade COCI - for connection to a channelized DS1 Local															
l	Channel in the same SWC as collocation			U1TUC	1D1VG	0.56	6.59	4.73								1
	OCU-DP COCI (2.4-64kbs) in combination			UNCDX	1D1DD	1.19	6.59	4.73								
	OCU-DP COCI (2.4-64kbs) - for Unbundled Digital Loop			UDL	1D1DD	1.19	6.59	4.73								
	OCU-DP COCI (2.4-64kbs) - for connection to a channelized DS1															
		1	1	U1TUD	1D1DD	1.19	0.50	4.73		l				l	1	1
	Local Channel in the same SWC as collocation						6.59									

UNBUN	IDLE	D NETWORK ELEMENTS - South Carolina												Att: 2 Exh: A			
CATEGOR		RATE ELEMENTS	Interim	Zone	BCS	USOC			RATES(\$)				Svc Order Submitted Manually per LSR	Incremental Charge - Manual Svc Order vs. Electronic- 1st	Incremental Charge - Manual Svc Order vs. Electronic- Add'l	Incremental Charge - Manual Svc Order vs. Electronic- Disc 1st	Incrementa Charge - Manual Svo Order vs. Electronic- Disc Add'l
				1			Rec	Nonrecui		Nonrecurring					Rates(\$)		
				1				First	Add'l	First	Add'l	SOMEC	SOMAN	SOMAN	SOMAN	SOMAN	SOMAN
		2-wire ISDN COCI (BRITE) - for a Local Loop		1	UDN	UC1CA	2.56	6.59	4.73								
		2-wire ISDN COCI (BRITE) - for connection to a channelized DS1															
		Local Channel in the same SWC as collocation		1	U1TUB	UC1CA	2.56	6.59	4.73								
		DS1 COCI in combination	<u> </u>	1	UNC1X	UC1D1	8.64	6.59	4.73								
		DS1 COCI - for Stand Alone Local Channel		1	ULDD1	UC1D1	8.64	6.59	4.73								
		DS1 COCI - for Stand Alone Interoffice Channel		1	U1TD1	UC1D1	8.64	6.59	4.73								
		DS1 COCI - for DS1 Local Loop		1	USL, NTCD1	UC1D1	8.64	6.59	4.73								
		DS1 COCI - for connection to a channelized DS1 Local Channel in															
		the same SWC as collocation		1	U1TUA	UC1D1	8.64	6.59	4.73								
		Wholesale - UNE, Switch-As-Is Conversion Charge			UNCVX, UNCDX, UNC1X, UNC3X, UNCSX, UDFCX, XDH1X, HFQC6, XDD2X, XDV6X, XDDFX, XDD4X, HFRST, UNCNX	UNCCC		5.61	5.61								
					U1TVX, U1TDX,												
		Unbundled Misc Rate Element, SNE SAI, Single Network Element - Switch As Is Non-recurring Charge, per circuit (LSR)	1		U1TD1, U1TD3, U1TS1, UDF, UE3	URESL		40.27	13.52								
		Unbundled Misc Rate Element, SNE SAI, Single Network Element			U1TVX, U1TDX,												
		Switch As Is Non-recurring Charge, incremental charge per circuit			U1TD1, U1TD3,												
		on a spreadsheet			U1TS1, UDF, UE3	URESP		23.80	12.11								
A/		to DCS - Customer Reconfiguration (FlexServ)	·	-	01101, 021, 020	011201		20.00	.2								
	-	Customer Reconfiguration Establishment		1				1.48		1.85							
		DS1 DCS Termination with DS0 Switching		1		1	27.96	25.60	19.70	16.67	13.41						
		DS1 DCS Termination with DS1 Switching					12.67	18.51	12.61	12.24	8.98						
No		DS1 DCS Termination with DS1 Switching DS3 DCS Termination with DS1 Switching															
No	ode (S	DS1 DCS Termination with DS1 Switching DS3 DCS Termination with DS1 Switching synchroNet)			UNCDX	UNCNT	12.67 176.51	18.51	12.61	12.24	8.98						
	ode (S	DS1 DCS Termination with DS1 Switching DS3 DCS Termination with DS1 Switching			UNCDX	UNCNT	12.67	18.51	12.61	12.24	8.98						
	ode (S	DS1 DCS Termination with DS1 Switching DS3 DCS Termination with DS1 Switching synchroNet) Node per month			U1TVX, U1TDX, U1TUC, U1TUD, U1TUB, ULDVX, ULDDX, UNCVX, UNCDX, UNC1X U1TVX, U1TDX,	UNCNT	12.67 176.51	18.51	12.61	12.24	8.98						
	ode (S	DS1 DCS Termination with DS1 Switching DS3 DCS Termination with DS1 Switching synchroNet) Node per month Rearrangements NRC - Change in Facility Assignment per circuit Service	1		U1TVX, U1TDX, U1TUC, U1TUD, U1TUB, ULDVX, ULDDX, UNCVX, UNCDX, UNC1X U1TVX, U1TDX, U1TUC, U1TUD,		12.67 176.51	18.51 25.60	12.61 19.70	12.24	8.98						
	ode (S	DS1 DCS Termination with DS1 Switching DS3 DCS Termination with DS1 Switching synchroMet) Node per month Rearrangements NRC - Change in Facility Assignment per circuit Service Rearrangement	1		U1TVX, U1TDX, U1TUC, U1TUD, U1TUB, ULDVX, ULDDX, UNCVX, UNCDX, UNC1X U1TVX, U1TDX, U1TUC, U1TUD, U1TUB, ULDVX,		12.67 176.51	18.51 25.60	12.61 19.70	12.24	8.98						
	ode (S	DS1 DCS Termination with DS1 Switching DS3 DCS Termination with DS1 Switching synchroNet) Node per month Rearrangements NRC - Change in Facility Assignment per circuit Service Rearrangement NRC - Change in Facility Assignment per circuit Project	1		U1TVX, U1TDX, U1TUC, U1TUD, U1TUB, ULDVX, ULDDX, UNCVX, UNCDX, UNC1X U1TVX, U1TDX, U1TUC, U1TUD, U1TUB, ULDVX, ULDDX, UNCVX,	URETD	12.67 176.51	18.51 25.60	12.61 19.70 43.13	12.24	8.98						
	ode (S	DS1 DCS Termination with DS1 Switching DS3 DCS Termination with DS1 Switching synchroNet) Node per month Rearrangements NRC - Change in Facility Assignment per circuit Service Rearrangement NRC - Change in Facility Assignment per circuit Project Management (added to CFA per circuit if project managed)	1		U1TVX, U1TDX, U1TUG, U1TUB, U1TUB, ULDVX, ULDDX, UNCVX, UNCDX, UNC1X U1TVX, U1TDX, U1TUC, U1TUB, U1TUB, ULDVX, ULDDX, UNCVX, UNCDX, UNC1X	URETD	12.67 176.51	18.51 25.60 101.30	12.61 19.70 43.13	12.24	8.98						
Se	ode (S	DS1 DCS Termination with DS1 Switching DS3 DCS Termination with DS1 Switching synchroNet) Node per month Rearrangements NRC - Change in Facility Assignment per circuit Service Rearrangement NRC - Change in Facility Assignment per circuit Project	1		U1TVX, U1TDX, U1TUC, U1TUD, U1TUB, ULDVX, ULDDX, UNCVX, UNCDX, UNC1X U1TVX, U1TDX, U1TUC, U1TUD, U1TUB, ULDVX, ULDDX, UNCVX,	URETD	12.67 176.51	18.51 25.60	12.61 19.70 43.13	12.24	8.98						
	ode (S	DS1 DCS Termination with DS1 Switching DS3 DCS Termination with DS1 Switching synchroNety Node per month Rearrangements NRC - Change in Facility Assignment per circuit Service Rearrangement NRC - Change in Facility Assignment per circuit Project Management (added to CFA per circuit if project managed) NRC - Order Coordination Specific Time - Dedicated Transport	1		U1TVX, U1TDX, U1TUG, U1TUB, U1TUB, ULDVX, ULDDX, UNCVX, UNCDX, UNC1X U1TVX, U1TDX, U1TUC, U1TUB, U1TUB, ULDVX, ULDDX, UNCVX, UNCDX, UNC1X	URETD	12.67 176.51	18.51 25.60 101.30	12.61 19.70 43.13	12.24	8.98						
COMMING	ode (S ervice	DS1 DCS Termination with DS1 Switching DS3 DCS Termination with DS1 Switching SynchroNet) Node per month Rearrangements NRC - Change in Facility Assignment per circuit Service Rearrangement NRC - Change in Facility Assignment per circuit Project Management (added to CFA per circuit if project managed) NRC - Order Coordination Specific Time - Dedicated Transport	1		U1TVX, U1TDX, U1TUC, U1TUB, ULDVX, ULDDX, UNCVX, ULDDX, UNCYX, UNCDX, U1TVX, U1TDX, U1TUX, U1TDX, U1TUB, ULDVX, UNCDX, U1TD3, U1TD3, U1TD3, U1TD3, U1TD3, U1TD4, U1TD5, ULDVX, U1TDVX, U1TDVX, U1DD1, ULDD3, U1TUB, ULDVX, ULDD1, U1TD3, U1DD3, U1DD3, U1TUB, ULDVX, U1DD1, U1DD3, U1TUB, ULDVX, U1DD1, U1DD3, U1TUB, ULDVX, U1DD1, U1DD3, U1DD1X, U1DX	URETD URETB OCOSR	12.67 176.51 14.55	18.51 25.60 101.30 3.66 18.90	12.61 19.70 43.13 3.66 18.90	12.24	8.98						
COMMING	ode (S ervice	DS1 DCS Termination with DS1 Switching DS3 DCS Termination with DS1 Switching synchroNet) Node per month Rearrangements NRC - Change in Facility Assignment per circuit Service Rearrangement NRC - Change in Facility Assignment per circuit Project Management (added to CFA per circuit if project managed) NRC - Order Coordination Specific Time - Dedicated Transport Commingling Authorization rgled (UNE part of single bandwidth circuit)	1		U1TVX, U1TDX, U1TUC, U1TUB, ULDVX, U1TUB, ULDVX, UNCDX, UNCX, UNCDX, UNTUB, U1TUB, U1TUB, ULDVX, ULDDX, UNCDX, U1TD3, UTD3, UTD3, UTD3, UTD3, ULDD1, ULDD3, ULDD1, U1TUB, ULDD3, ULDD1, U1TUB, U1DD3, ULDD1, U1TUB, U1TUB, U1DD3, ULDD1, U1DD3, U1DD1, U1DD3, U1DD3, UNCD2, UNCDD1, UNCD2, UNCDD1, UNCD3, UNCD2	URETD URETB OCOSR	12.67 176.51 14.55	18.51 25.60 101.30 3.66 18.90	12.61 19.70 43.13 3.66 18.90	12.24	8.98						
COMMING	ode (S ervice	DS1 DCS Termination with DS1 Switching DS3 DCS Termination with DS1 Switching synchroNet) Node per month Rearrangements NRC - Change in Facility Assignment per circuit Service Rearrangement NRC - Change in Facility Assignment per circuit Project Management (added to CFA per circuit if project managed) NRC - Order Coordination Specific Time - Dedicated Transport Commingling Authorization giled (UNE part of single bandwidth circuit) Commingled VG COCI	1		U1TVX, U1TDX, U1TUC, U1TUB, ULDVX, U1TUB, ULDVX, UNCVX, UNDDX, UNCYX, U1TVX, U1TDX, U1TUC, U1TUD, U1TUB, U1TUB, U1TUB, U1TUB, UNCYX, UNCDX, UNCYX, UNCDX, UNCYX, UNCOX, UNCOX, UNCOX, UNCOX, UNCOX, UNCOX, UNCOX, UNCOX, UNCOX, UNCOX, UNCOX, UNCOX, UNCOX, U1TUB, U1TD3, U1TD1, U1TD3, U1TD1, U1TD3, U1TD1, U1TD3, U1TUB, ULDVX, U1TUB, ULDVX, U1DD1, ULDD3, ULDD1, ULDD3, ULDD1	URETD URETB OCOSR CMGAU	12.67 176.51 14.55	18.51 25.60 101.30 3.66 18.90	12.61 19.70 43.13 3.66 18.90	12.24	8.98						
COMMING	ode (S ervice	DS1 DCS Termination with DS1 Switching DS3 DCS Termination with DS1 Switching SynchroNet) Node per month Rearrangements NRC - Change in Facility Assignment per circuit Service Rearrangement NRC - Change in Facility Assignment per circuit Project Management (added to CFA per circuit if project managed) NRC - Order Coordination Specific Time - Dedicated Transport Commingling Authorization ngled (UNE part of single bandwidth circuit) Commingled VG COCI Commingled Digital COCI Commingled Digital COCI	1		U1TVX, U1TDX, U1TUC, U1TUB, ULDVX, U1TUB, ULDVX, UNCDX, UNCX, UNCDX, UNTUB, U1TUB, U1TUB, ULDVX, ULDDX, UNCDX, U1TD3, UTD3, UTD3, UTD3, UTD3, ULDD1, ULDD3, ULDD1, U1TUB, ULDD3, ULDD1, U1TUB, U1DD3, ULDD1, U1TUB, U1TUB, U1DD3, ULDD1, U1DD3, U1DD1, U1DD3, U1DD3, UNCD2, UNCDD1, UNCD2, UNCDD1, UNCD3, UNCD2	URETD URETB OCOSR CMGAU 1D1VG 101DD	12.67 176.51 14.55	18.51 25.60 101.30 3.66 18.90 0.00	12.61 19.70 43.13 3.66 18.90	12.24	8.98						
COMMING	ode (S ervice	DS1 DCS Termination with DS1 Switching DS3 DCS Termination with DS1 Switching SynchroNet) Node per month Rearrangements NRC - Change in Facility Assignment per circuit Service Rearrangement NRC - Change in Facility Assignment per circuit Project Management (added to CFA per circuit if project managed) NRC - Order Coordination Specific Time - Dedicated Transport Commingling Authorization spled (UNE part of single bandwidth circuit) Commingled VG COCI Commingled Digital COCI Commingled ISDN COCI	1		U1TVX, U1TDX, U1TUC, U1TUB, ULDVX, U1TUB, ULDVX, UNCDX, UNCYX, UNCDX, UNCYX, U1TUD, U1TUB, ULDVX, U1TUD, U1TUB, ULDVX, ULDDX, UNCYX, UNCDX, UNCYX, UNCDX, UNCYX, UNCDX, UNCYX, UNCDX, UNCYX, UNCYX, UNCYX, UNCYX, UNCYX, UNCYX, UNCYX, UNCYX, UNCYX, UNCYX, UNCYX, UNCYX, UNCYX, UNCYX, UNCYX, U1TDA, U1TDA, U1TDA, U1TDA, U1TDA, U1TDA, ULDVX, ULDD1, ULDD3, ULDD1, ULDD3, ULDS1	URETD URETB OCOSR CMGAU ID1VG ID1DD UC1CA	12.67 176.51 14.55 14.55	18.51 25.60 101.30 3.66 18.90	12.61 19.70 43.13 3.66 18.90 0.00 4.73 4.73	12.24	8.98						
COMMING	ode (S ervice	DS1 DCS Termination with DS1 Switching DS3 DCS Termination with DS1 Switching SynchroNet) Node per month Rearrangements NRC - Change in Facility Assignment per circuit Service Rearrangement NRC - Change in Facility Assignment per circuit Project Management (added to CFA per circuit if project managed) NRC - Order Coordination Specific Time - Dedicated Transport Commingled UNE part of single bandwidth circuit) Commingled USDN COCI Commingled Digital COCI Commingled ISDN COCI Commingled 1SDN COCI Commingled 3-wire VG Interoffice Channel Facility Termination	1		U1TVX, U1TDX, U1TUC, U1TUB, ULDVX, ULDDX, UNCVX, ULDDX, UNCVX, ULDDX, UNCYX, U1TVX, U1TDX, U1TUC, U1TUD, U1TUB, U1TUB, U1TUB, UDDX, UNCYX, UNCDX, UNCYX, UNCOX, UNCOX, UNCOX, UNCOX, UNCOX, UNCOX, UNCOX, UNCOX, UNCOX, UNCOX, UNCOX, UNCOX, UNCOX, U1TUB, U1TD3, U1TD1, U1TD3, U1TD1, U1TD3, U1TUB, ULDVX, U1TUB, ULDVX, U1TUB, ULDVX, U1TUB, ULDVX, ULDD1, ULDD3, ULDS1	URETD URETB OCOSR CMGAU 1D1VG 1D1DD UC1CA U1TV2	12.67 176.51 14.55 14.55 0.00 0.00	18.51 25.60 101.30 3.66 18.90 0.00 6.59 6.59 6.59 40.63	12.61 19.70 43.13 3.66 18.90 0.00 4.73 4.73 4.73 27.47	0.00	0.00						
COMMING	ode (S ervice	DS1 DCS Termination with DS1 Switching DS3 DCS Termination with DS1 Switching SynchroNet) Node per month Rearrangements NRC - Change in Facility Assignment per circuit Service Rearrangement NRC - Change in Facility Assignment per circuit Project Management (added to CFA per circuit if project managed) NRC - Order Coordination Specific Time - Dedicated Transport Commingled QUE part of single bandwidth circuit) Commingled USD COCI Commingled Jigital COCI Commingled ISDN COCI Commingled Jewire VG Interoffice Channel Facility Termination Commingled 4-wire VG Interoffice Channel Facility Termination Commingled 4-wire VG Interoffice Channel Facility Termination	1		U1TVX, U1TDX, U1TUC, U1TUD, U1TUB, ULDVX, ULDDX, UNCVX, UNCDX, UNCYX, U1TVX, U1TDX, U1TUD, U1TUB, ULDVX, U1TUB, ULDDX, UNCYX, UNCDX, UNCYX, UNCDX, UNCYX, UNCOX, UNCYX, UNCOX, UNCYX, UNCOX, UNCYX, UNCOX, UNCYX, UNCOX, UNCYX, UNCOX, UNCYX, UNCOX, U1TD1, U1TD3, U1TD3, U1TD3, U1TD4, U1TUB, ULDVX, U1TUB, ULDVX, ULDD1, ULDD3, ULDD1, ULDD3, ULDS1 XDV2X XDV2X XDV6X XDV2X XDV6X XDV2X XDV6X XDV2X XDV6X	URETD URETB OCOSR CMGAU 1D1VG 1D1DD UC1CA U1TV2 U1TV4	12.67 176.51 14.55 14.55 0.00 0.00 0.56 1.19 2.56 24.30 24.29	18.51 25.60 101.30 3.66 18.90 0.00 6.59 6.59 6.59 40.63 40.63	12.61 19.70 43.13 3.66 18.90 0.00 4.73 4.73 4.73 27.47 27.47	0.00 16.77 16.77	0.00 0.00						
COMMING	ode (S ervice	DS1 DCS Termination with DS1 Switching DS3 DCS Termination with DS1 Switching SynchroNet) Node per month Rearrangements NRC - Change in Facility Assignment per circuit Service Rearrangement NRC - Change in Facility Assignment per circuit Project Management (added to CFA per circuit if project managed) NRC - Order Coordination Specific Time - Dedicated Transport Commingling Authorization spled (UNE part of single bandwidth circuit) Commingled VG COCI Commingled Digital COCI Commingled JSDN COCI Commingled JSDN COCI Commingled 2-wire VG Interoffice Channel Facility Termination Commingled 4-wire VG Interoffice Channel Facility Termination Commingled 56kbps Interoffice Channel Facility Termination	1		U1TVX, U1TDX, U1TUC, U1TUB, ULDVX, ULDDX, UNCYX, UNCDX, UNCYX, UNCDX, UNCYX, U1TUD, U1TUB, ULDVX, U1TUD, U1TUB, ULDVX, ULDDX, UNCDX, UNCDX, UNCDX, UNCDX, UNCDX, UNCDX, UNCDX, UNCDX, UNCDX, UNCDX, UNCDX, UNCDX, UNCDX, UNCDX, UNCDX, UNCDX, UNCDX, UTDA, U1TDA, U1TDA, U1TDA, U1TDA, U1TDA, U1TDA, U1TDA, ULDVX, ULDD1, ULDD1, ULDD3, ULDD1, ULDD3, ULDS1 XDV2X	URETD URETB OCOSR CMGAU ID1VG ID1DD UC1CA U1TV2 U1TV4 U1TD5	12.67 176.51 14.55 14.55 0.00 0.00 0.56 1.19 2.56 24.30 21.29 16.76	18.51 25.60 101.30 3.66 18.90 0.00 6.59 6.59 40.63 40.63	12.61 19.70 43.13 3.66 18.90 0.00 4.73 4.73 4.73 27.47 27.47 27.47	0.00 0.00	0.00 0.00 6.91 6.91						
COMMING	ode (S ervice	DS1 DCS Termination with DS1 Switching DS3 DCS Termination with DS1 Switching SynchroNet) Node per month Rearrangements NRC - Change in Facility Assignment per circuit Service Rearrangement NRC - Change in Facility Assignment per circuit Project Management (added to CFA per circuit if project managed) NRC - Order Coordination Specific Time - Dedicated Transport Commingled QUE part of single bandwidth circuit) Commingled USD COCI Commingled Jigital COCI Commingled ISDN COCI Commingled Jewire VG Interoffice Channel Facility Termination Commingled 4-wire VG Interoffice Channel Facility Termination Commingled 4-wire VG Interoffice Channel Facility Termination			U1TVX, U1TDX, U1TUC, U1TUD, U1TUB, ULDVX, ULDDX, UNCVX, ULDDX, UNCYX, U1TVX, U1TDX, U1TUD, U1TUD, U1TUD, U1TUD, U1TUD, U1TUD, U1TUB, ULDVX, UNCDX, UNCYX, UNCDX, UNCYX, UNCOX, UNCOX, UNCOX, UNCOX, UNCOX, UNCOX, UNCOX, UNCOX, UNCOX, UNCOX, UNCOX, UNCOX, U1TUD, U1TD3, U1TD1, U1TD3, U1TD1, U1TD3, U1TD1, U1TD3, U1TUB, ULDVX, U1TUB, ULDVX, U1TUB, ULDVX, U1TUB, ULDVX, U1DD1, ULDD3, ULDS1 XDV2X XDV2X XDV6X XDV2X XDV6X XDD4X	URETD URETB OCOSR CMGAU 1D1VG 1D1DD UC1CA U1TV2 U1TV4	12.67 176.51 14.55 14.55 0.00 0.00 0.56 1.19 2.56 24.30 24.29	18.51 25.60 101.30 3.66 18.90 0.00 6.59 6.59 6.59 40.63 40.63	12.61 19.70 43.13 3.66 18.90 0.00 4.73 4.73 4.73 27.47 27.47	0.00 16.77 16.77	0.00 0.00						
COMMING	ode (S ervice	DS1 DCS Termination with DS1 Switching DS3 DCS Termination with DS1 Switching SynchroNet) Node per month Rearrangements NRC - Change in Facility Assignment per circuit Service Rearrangement NRC - Change in Facility Assignment per circuit Project Rearrangement NRC - Change in Facility Assignment per circuit Project Management (added to CFA per circuit if project managed) NRC - Order Coordination Specific Time - Dedicated Transport Commingled QUE part of single bandwidth circuit) Commingled VG COCI Commingled Digital COCI Commingled ISDN COCI Commingled SIDN COCI Commingled 2-wire VG Interoffice Channel Facility Termination Commingled 4-wire VG Interoffice Channel Facility Termination Commingled 56kbps Interoffice Channel Facility Termination	1		U1TVX, U1TDX, U1TUC, U1TUD, U1TUB, ULDVX, ULDDX, UNCVX, UNCDX, UNCYX, U1TUD, U1TUB, ULDVX, U1TUC, U1TUD, U1TUB, ULDVX, ULDDX, UNCYX, UNCDX, UNCX, UNCDX, UNCX, UNCDX, UNCX, UNCDX, UNCX, UNCDX, UNCX, U1TUD, U1TD3, U1TS1, UE3, UDLSX, U1TVX, U1TDX, U1TUB, U1TUB, U1TUB, U1TUB, U1TUB, ULDVX, ULDD1, ULDD3, ULDS1 XDV2X XDV2X XDV4X	URETD URETB OCOSR CMGAU 1D1VG 1D1VG 1D1DD UC1CA U1TV2 U1TV4 U1TD6 U1TD6	12.67 176.51 14.55 14.55 0.00 0.00 0.56 1.19 2.56 24.30 21.29 16.76	18.51 25.60 101.30 3.66 18.90 0.00 6.59 6.59 40.63 40.63	12.61 19.70 43.13 3.66 18.90 0.00 4.73 4.73 4.73 27.47 27.47 27.47	0.00 0.00	0.00 0.00 6.91 6.91						
COMMING	ode (S ervice	DS1 DCS Termination with DS1 Switching DS3 DCS Termination with DS1 Switching SynchroNet) Node per month Rearrangements NRC - Change in Facility Assignment per circuit Service Rearrangement NRC - Change in Facility Assignment per circuit Project Management (added to CFA per circuit if project managed) NRC - Order Coordination Specific Time - Dedicated Transport Commingling Authorization Synchrology of the	1		U1TVX, U1TDX, U1TUC, U1TUB, ULDVX, U1TUB, ULDVX, UNCYX, UNCYX, UNCYX, UNCYX, U1TUC, U1TUB, U1TUB, U1TUB, ULDVX, U1TUB, U1TUB, ULDVX, UNCDX, UNCYX, UNCDX, UNCYX, UNCDX, UNCYX, UNCOX, UNCYX, UNCOX, UNCYX, UNCOX, UNCYX, UNCOX, UNCYX, UNCOX, UNCYX, UNCOX, UNCYX, UNCOX, UNCYX, UNCOX, UNCYX, UNCOX, UNCOX, U1TUB, ULDVX, U1TUB, ULDVX, U1TUB, ULDVX, ULDD1, ULDD3, ULDD1, ULDD3, ULDD1, ULDD3, UNCOX, UN	URETD URETB OCOSR CMGAU ID1VG ID1DD UC1CA U1TV2 U1TV4 U1TD5 U1TD6 1L5XX	12.67 176.51 14.55 14.55 14.55 0.00 0.00 0.56 1.19 2.56 24.30 21.29 16.76 16.76	18.51 25.60 101.30 3.66 18.90 0.00 6.59 6.59 40.63 40.63 40.63	12.61 19.70 43.13 3.66 18.90 0.00 4.73 4.73 4.73 27.47 27.47 27.47	0.00 0.00 16.77 16.77	0.00 0.00 6.91 6.91						
COMMING	ode (S ervice	DS1 DCS Termination with DS1 Switching DS3 DCS Termination with DS1 Switching SynchroNet) Node per month Rearrangements NRC - Change in Facility Assignment per circuit Service Rearrangement NRC - Change in Facility Assignment per circuit Project Rearrangement NRC - Change in Facility Assignment per circuit Project Management (added to CFA per circuit if project managed) NRC - Order Coordination Specific Time - Dedicated Transport Commingled QUE part of single bandwidth circuit) Commingled VG COCI Commingled Digital COCI Commingled ISDN COCI Commingled SIDN COCI Commingled 2-wire VG Interoffice Channel Facility Termination Commingled 4-wire VG Interoffice Channel Facility Termination Commingled 56kbps Interoffice Channel Facility Termination			U1TVX, U1TDX, U1TUC, U1TUD, U1TUB, ULDVX, ULDDX, UNCVX, UNCDX, UNCYX, U1TUD, U1TUB, ULDVX, U1TUC, U1TUD, U1TUB, ULDVX, ULDDX, UNCYX, UNCDX, UNCX, UNCDX, UNCX, UNCDX, UNCX, UNCDX, UNCX, UNCDX, UNCX, U1TUD, U1TD3, U1TS1, UE3, UDLSX, U1TVX, U1TDX, U1TUB, U1TUB, U1TUB, U1TUB, U1TUB, ULDVX, ULDD1, ULDD3, ULDS1 XDV2X XDV2X XDV4X	URETD URETB OCOSR CMGAU 1D1VG 1D1VG 1D1DD UC1CA U1TV2 U1TV4 U1TD6 U1TD6	12.67 176.51 14.55 14.55 0.00 0.00 0.56 1.19 2.56 24.30 21.29 16.76	18.51 25.60 101.30 3.66 18.90 0.00 6.59 6.59 40.63 40.63	12.61 19.70 43.13 3.66 18.90 0.00 4.73 4.73 4.73 27.47 27.47 27.47	0.00 0.00	0.00 0.00 6.91 6.91						

UNBUNDLE	D NETWORK ELEMENTS - South Carolina												Att: 2 Exh: A			
											Svc Order	Svc Order	Incremental	Incremental	Incremental	Incrementa
											Submitted	Submitted	Charge -	Charge -	Charge -	Charge -
											Elec	Manually	Manual Svc	Manual Svc	Manual Svc	
CATEGORY	RATE ELEMENTS	Interim	Zone	BCS	usoc			RATES(\$)			per LSR		Order vs.	Order vs.	Order vs.	Order vs.
											per Lor	per Lor	Electronic-	Electronic-	Electronic-	Electronic-
														Add'l		1
													1st	Add I	Disc 1st	Disc Add'l
		+				1	Nonrecu	ırrina	Nonrecurring	Disconnect		L	OSS	Rates(\$)		
		+				Rec	First	Add'l	First	Add'l	SOMEC	SOMAN	SOMAN	SOMAN	SOMAN	SOMAN
	Commingled 4-wire Local Loop Zone 1		1	XDV6X	UEAL4	32.59	132.38	94.83	59.35	14.61	COMILO	COMPAN	COMPAR	COMPAR	COMPAN	COMPAN
	Commingled 4-wire Local Loop Zone 2		2	XDV6X	UEAL4	43.89	132.38	94.83	59.35	14.61						
	Commingled 4-wire Local Loop Zone 3		3	XDV6X	UEAL4	43.38	132.38	94.83	59.35	14.61						
	Commingled 4-wire Eddal Loop Zone 3 Commingled 56kbps Local Loop Zone 1	+	1	XDD4X	UDL56	29.93	126.66	89.12	59.35	14.61						
	Commingled 56kbps Local Loop Zone 2		2	XDD4X	UDL56	33.99	126.66	89.12	59.35	14.61						
	Commingled 56kbps Local Loop Zone 3	-	3	XDD4X XDD4X	UDL56	34.74	126.66	89.12	59.35	14.61						
	Commingled 30kbps Local Loop Zone 3		1	XDD4X XDD4X	UDL64	29.93	126.66	89.12	59.35	14.61						
	Commingled 64kbps Local Loop Zone 2	+	2	XDD4X XDD4X	UDL64	33.99	126.66	89.12	59.35	14.61	1	1				+
		+	3	XDD4X XDD4X	UDL64	34.74	126.66	89.12	59.35	14.61	 	 				
	Commingled 64kbps Local Loop Zone 3	+	1	XDD4X XDD4X	U1L2X	25.21	117.58	80.03	53.05	10.61	 	 				
 	Commingled ISDN Local Loop Zone 1 Commingled ISDN Local Loop Zone 2	+	2	XDD4X XDD4X	U1L2X U1L2X	32.76	117.58	80.03	53.05	10.61	-		-	-	-	
		-	3	XDD4X XDD4X	U1L2X	37.70	117.58	80.03	53.05	10.61	-	-				
	Commingled ISDN Local Loop Zone 3	-	3			37.70 8.64	6.59	4.73	53.05	10.61						
	Commingled DS1 COCI	-		XDH1X	UC1D1				40.00	14.48						
	Commingled DS1 Interoffice Channel Facility Termination	-		XDH1X	U1TF1	77.14	89.47	81.99	16.39	14.48						
	Commingled DS1 Interoffice Channel per mile	-		XDH1X	1L5XX	0.3415	21.21		10.50							
-	Commingled DS1/DS0 Channel System		<u> </u>	XDH1X	MQ1	107.57	91.24	62.71	10.56	9.81	ļ	ļ				
-	Commingled DS1 Local Loop Zone 1		1	XDH1X	USLXX	79.51	253.03	157.89	44.80	11.73	ļ	ļ				
	Commingled DS1 Local Loop Zone 2		2	XDH1X	USLXX	136.00	253.03	157.89	44.80	11.73						<u> </u>
	Commingled DS1 Local Loop Zone 3		3	XDH1X	USLXX	229.15	253.03	157.89	44.80	11.73						<u> </u>
	Commingled DS3 Local Loop Facility Termination			HFQC6	UE3PX	306.36	452.52	264.53	119.75	83.77						<u> </u>
	Commingled DS3/STS-1 Local Loop per mile			HFQC6, HFRST	1L5ND	12.26										<u> </u>
	Commingled STS-1 Local Loop Facility Termination			HFRST	UDLS1	313.49	452.52	264.53	119.75	83.77						
	Commingled DS3/DS1 Channel System			HFQC6	MQ3	144.02	178.54	94.18	33.33	31.90						1
	Commingled DS3 Interoffice Channel Facility Termination			HFQC6	U1TF3	880.65	279.37	163.12	60.33	58.59						1
	Commingled DS3 Interoffice Channel per mile			HFQC6	1L5XX	8.02										
	Commingled STS-1Interoffice Channel Facility Termination			HFRST	U1TFS	880.55	279.37	163.12	60.33	58.59						
	Commingled STS-1Interoffice Channel per mile			HFRST	1L5XX	8.02										
	Commingled Dark Fiber - Interoffice Transport, Per Four Fiber															
	Strands, Per Route Mile Or Fraction Thereof			HEQDL	1L5DF	36.41										
	Commingled Dark Fiber - Interoffice Transport, Per Four Fiber															
	Strands, Per Route Mile Or Fraction Thereof			HEQDL	UDF14		640.51	138.17	317.76	198.11						
	UNE to Commingled Conversion Tracking			XDH1X, HFQC6	CMGUN	0.00	0.00	0.00	0.00	0.00						
	SPA to Commingled Conversion Tracking			XDH1X, HFQC6	CMGSP	0.00	0.00	0.00	0.00	0.00						
LNP Query Ser	vice															
	LNP Charge Per query					0.0008837										
	LNP Service Establishment Manual						25.09	25.09	23.07	23.07						ĺ
	LNP Service Provisioning with Point Code Establishment						594.82	303.88	269.53	198.18						ĺ
911 PBX LOCA	TE															
911 PB	X LOCATE DATABASE CAPABILITY														•	
	Service Establishment per CLEC per End User Account			9PBDC	9PBEU		1,813.00									
	Changes to TN Range or Customer Profile			9PBDC	9PBTN		181.40									
	Per Telephone Number (Monthly)			9PBDC	9PBMM	0.07										
	Change Company (Service Provider) ID			9PBDC	9PBPC		532.48									
	PBX Locate Service Support per CLEC (Monthlt)	İ		9PBDC	9PBMR	181.29	i									1
	Service Order Charge			9PBDC	9PBSC		15.69						İ	İ		1
911 PB	X LOCATE TRANSPORT COMPONENT								·		•	•				
See Att																
						ı										

UNBII	NDI FI	D NETWORK ELEMENTS - Tennessee												Att: 2 Exh: A			
CATEG			Interim	Zone	BCS	usoc			RATES(\$)			Svc Order Submitted Elec per LSR	Svc Order Submitted Manually per LSR	Incremental Charge - Manual Svc Order vs. Electronic- 1st	Incremental Charge - Manual Svc Order vs. Electronic- Add'I	Incremental Charge - Manual Svc Order vs. Electronic- Disc 1st	Incrementa Charge - Manual Sv Order vs. Electronic Disc Add'
								1	1							DISC 1St	DISC Aud
							Rec	Nonrecurring First	Add'l	Nonrecurring First	Disconnect Add'l	SOMEC	SOMAN	SOMAN	Rates(\$) SOMAN	SOMAN	SOMAN
																OOMPAR	OOMAN
		ne" shown in the sections for stand-alone loops or loops as par			tion refers to Geogra	hically Deav	eraged UNE Zo	ones. To view 0	Geographically	Deaveraged UN	IE Zone Design	nations by Ce	entral Office,	, refer to interr	net Website:		
OPERA		ww.interconnection.bellsouth.com/become_a_clec/html/intercor	nnection	n.htm			1		1				1	1	1		1
	the state NOTE: (ordered	(1) CLEC should contact its contract negotiator if it prefers the ": e specific Commission ordered rates for the service ordering ch: (2) Any element that can be ordered electronically will be billed a electronically at present per the LOH, the listed SOMEC rate in t bill when it submits an LSR to BellSouth.	arges, c	r CLEC	may elect the region e SOMEC rate listed i	al service or n this catego	dering charge, ry. Please refe	however, CLEC r to BellSouth's	can not obtain	a mixture of the Handbook (LC	ne two regardle DH) to determin	ss if CLEC h	as a interco	nnection cont lered electron	ract established	d in each of the	he 9 states. nat cannot b
	NOTE: ((3) OSS - Manual Service Order Charge, Per Element - UNE Only	/ **Plea	se see	applicable rate eleme	nt for SOMA	N charge**										
		OSS - Electronic Service Order Charge, Per Local Service Request (LSR) - UNE Only				SOMEC		3,50	0.00	3.50	0.00						
UNE SE		DATE ADVANCEMENT CHARGE				SOIVIEU		3.30	0.00	3.30	0.00						
	NOTE:	The Expedite charge will be maintained commensurate with Be	llSouth'	s FCC	No.1 Tariff, Section 5 UAL, UEANL, UCL,	as applicable	9.		1			ı	1	ı	1		
		UNE Expedite Charge per Circuit or Line Assignable USOC, per Day			UEF, UDF, UEQ, UDL, UENTW, UDN UEA, UHL, ULC, USL, U1T12, U1T48, U1TD1, U1TD3, U1TD1, U1TD3, U1TS1, U1TVX, UC1BC, UC1BL, UDL3, ULDS1, ULDVX, UNC1X, UNC3X, UNC1X, UNC3X, UNC5X, UNCWX, UNLD1, UNLD3, UXTD1, UXTD3, UXTD1, UTTUB, U1TUB, U1TUB, UTTUB, U	SDASP		200.00									
ORDER		CATION CHARGE Order Modification Charge (OMC)						26.21	0.00	0.00	0.00						
		Order Modification Additional Dispatch Charge (OMCAD)						150.00	0.00	0.00	0.00						
UNBUN		XCHANGE ACCESS LOOP															
	2-WIRE	ANALOG VOICE GRADE LOOP 2-Wire Applied Voice Grade Loop - Service Level 1 - Zone 1		1	UEANL	UEAL2	11.74	31.99	20.02	10.65	1.41	1	1	20.35	10.54	13.32	13.3
		2-Wire Analog Voice Grade Loop - Service Level 1- Zone 1 2-Wire Analog Voice Grade Loop - Service Level 1- Zone 2		2	UEANL	UEAL2 UEAL2	11.74 17.59	31.99	20.02	10.65	1.41			20.35	10.54	13.32	13.3
		2-Wire Analog Voice Grade Loop - Service Level 1- Zone 3		3	UEANL	UEAL2	29.37	31.99	20.02	10.65	1.41			20.35	10.54	13.32	13.3
		2-Wire Analog Voice Grade Loop - Service Level 1 - Zone 1		1	UEANL	UEASL	11.74	31.99	20.02	10.65	1.41			20.35	10.54	13.32	13.3
		2-Wire Analog Voice Grade Loop - Service Level 1- Zone 2 2-Wire Analog Voice Grade Loop - Service Level 1- Zone 3		2	UEANL UEANL	UEASL UEASL	17.59 29.37	31.99 31.99	20.02	10.65 10.65	1.41			20.35 20.35	10.54 10.54	13.32 13.32	13.: 13.:
		2-Wire Analog Voice Grade Loop - Service Level 1- Zone 3 Tag Loop at End User Premise		3	UEANL	URETL	29.37	31.99 8.95	0.88	10.65	1.41	1		20.35	10.54	13.32	13.3
				-	UEANL	URET1		57.67	0.00			1					
		Loop Testing - Basic 1st Half Hour			UEAINL												
		Loop Testing - Basic Additional Half Hour			UEANL	URETA		37.44	37.44								

Version: 4Q06 Std ICA 01/05/07

UNBUNDLE	D NETWORK ELEMENTS - Tennessee												Att: 2 Exh: A			
CATEGORY	RATE ELEMENTS	Interim	Zone	BCS	USOC			RATES(\$)				Svc Order Submitted Manually per LSR	Incremental Charge - Manual Svc Order vs. Electronic- 1st	Incremental Charge - Manual Svc Order vs. Electronic- Add'l	Incremental Charge - Manual Svc Order vs. Electronic- Disc 1st	Incremental Charge - Manual Svc Order vs. Electronic- Disc Add'l
		<u> </u>	<u> </u>			Rec	Nonrecurring		Nonrecurring		001150			Rates(\$)		
		ļ					First	Add'l	First	Add'l	SOMEC	SOMAN	SOMAN	SOMAN	SOMAN	SOMAN
	Unbundled Non-Design Voice Loop, billing for BST providing make up (Engineering Information - E.I.)			UEANL	UEANM		25.33	25.33								
	Unbundled Loop Service Rearrangement, change in loop facility, per circuit			UEANL	UREWO		15.80	8.95	10.65	1.41			20.35	10.54	13.32	13.32
	Bulk Migration, per 2 Wire Voice Loop-SL1			UEANL	UREPN		31.99	20.02	10.65	1.41						
	Bulk Migration Order Coordination, per 2 Wire Voice Loop-SL1			UEANL	UREPM		36.52	36.52								
2-WIRI	Unbundled COPPER LOOP															
	2-Wire Unbundled Copper Loop - Non-Designed Zone 1		1	UEQ	UEQ2X	11.74	31.99	20.02	10.65	1.41			20.35	10.54	13.32	13.32
	2 Wire Unbundled Copper Loop - Non-Designed - Zone 2			UEQ	UEQ2X	17.59	31.99	20.02	10.65	1.41			20.35	10.54	13.32	13.32
	2 Wire Unbundled Copper Loop - Non-Designed - Zone 3		3	UEQ	UEQ2X	29.37	31.99	20.02	10.65	1.41			20.35	10.54	13.32	13.32
	Tag Loop at End User Premise			UEQ	URETL		8.95	0.88								
	Loop Testing - Basic 1st Half Hour			UEQ	URET1		57.67	0.00								
	Loop Testing - Basic Additional Half Hour			UEQ	URETA		37.44	37.44								
	Manual Order Coordination 2 Wire Unbundled Copper Loop - Non-	1	1	l	I	1										l
	Designed (per loop) Unbundled Copper Loop - Non-Design, billing for BST providing			UEQ	USBMC		36.52	36.52								
	make-up (Engineering Information - E.I.)			UEQ	UEQMU		25.33	25.33					20.35	10.54	13.32	13.32
	Unbundled Loop Service Rearrangement, change in loop facility, per circuit			UEQ	UREWO		14.29	7.44	10.65	1.41			20.35	10.54	13.32	13.32
	Bulk Migration, per 2 Wire UCL-ND			UEQ	UREPN		31.99	20.02	10.65	1.41						
	Bulk Migration Order Coordination, per 2 Wire UCL-ND			UEQ	UREPM		36.52	36.52								
UNBUNDLED	EXCHANGE ACCESS LOOP															
2-WIRI	ANALOG VOICE GRADE LOOP															
	2-Wire Analog Voice Grade Loop - Service Level 2 w/Loop or Ground Start Signaling - Zone 1		1	UEA	UEAL2	14.74	75.06	48.20	28.70	17.64			20.35	10.54	13.32	13.32
	2-Wire Analog Voice Grade Loop - Service Level 2 w/Loop or		_													
	Ground Start Signaling - Zone 2 2-Wire Analog Voice Grade Loop - Service Level 2 w/Loop or		2	UEA	UEAL2	22.08	75.06	48.20	28.70	17.64			20.35	10.54	13.32	13.32
	Ground Start Signaling - Zone 3 2-Wire Analog Voice Grade Loop - Service Level 2 w/Reverse		3	UEA	UEAL2	36.87	75.06	48.20	28.70	17.64			20.35	10.54	13.32	13.32
	Battery Signaling - Zone 1		1	UEA	UEAR2	14.74	75.06	48.20	28.70	17.64			20.35	10.54	13.32	13.32
	2-Wire Analog Voice Grade Loop - Service Level 2 w/Reverse Battery Signaling - Zone 2		2	UEA	UEAR2	22.08	75.06	48.20	28.70	17.64			20.35	10.54	13.32	13.32
	2-Wire Analog Voice Grade Loop - Service Level 2 w/Reverse		3													
	Battery Signaling - Zone 3 Switch-As-Is Conversion rate per UNE Loop, Single LSR, (per		3	UEA	UEAR2	36.87	75.06	48.20	28.70	17.64			20.35	10.54	13.32	13.32
	DS0) Switch-As-Is Conversion rate per UNE Loop, Spreadsheet, (per			UEA	URESL		23.42	3.30					20.35	10.54	13.32	13.32
	DS0)			UEA	URESP		24.82	4.70								
	Unbundled Loop Service Rearrangement, change in loop facility,															
	per circuit			UEA UEA	UREWO URETL		75.06	36.41					20.35	10.54	13.32	13.32
	Loop Tagging - Service Level 2 (SL2)		1	UEA	UREPN		11.23 75.06	1.10 48.20								
	Bulk Migration, per 2 Wire Voice Loop-SL2 Bulk Migration Order Coordination, per 2 Wire Voice Loop-SL2			UEA	UREPM		0.00	0.00								
4-WIRE	E ANALOG VOICE GRADE LOOP		l	ULA	OKEI W	I.	0.00	0.00								i
7 11111	4-Wire Analog Voice Grade Loop - Zone 1		1	UEA	UEAL4	21.98	122.76	85.57	76.35	39.16			20.35	10.54	13.32	13.32
	4-Wire Analog Voice Grade Loop - Zone 2		2	UEA	UEAL4	32.93	122.76	85.57	76.35	39.16			20.35	10.54	13.32	13.32
	4-Wire Analog Voice Grade Loop - Zone 3		3	UEA	UEAL4	54.99	122.76	85.57	76.35	39.16			20.35	10.54	13.32	13.32
	Switch-As-Is Conversion rate per UNE Loop, Single LSR, (per		Ť			7.1.00				991.19						
_	DS0) Switch-As-Is Conversion rate per UNE Loop, Spreadsheet, (per			UEA	URESL		23.42	3.30					20.35	10.54	13.32	13.32
	DS0)		<u> </u>	UEA	URESP		24.82	4.70								
	Unbundled Loop Service Rearrangement, change in loop facility, per circuit			UEA	UREWO		75.06	36.41					20.35	10.54	13.32	13.32
2-WIRI	ISDN DIGITAL GRADE LOOP															
	2-Wire ISDN Digital Grade Loop - Zone 1			UDN	U1L2X	19.77	142.76	88.88	76.35	39.16			20.35	10.54	13.32	13.32
	2-Wire ISDN Digital Grade Loop - Zone 2		2	UDN	U1L2X	29.63	142.76	88.88	76.35	39.16			20.35	10.54	13.32	13.32
	2-Wire ISDN Digital Grade Loop - Zone 3		3	UDN	U1L2X	49.47	142.76	88.88	76.35	39.16			20.35	10.54	13.32	13.32
	Unbundled Loop Service Rearrangement, change in loop facility, per circuit			UDN	UREWO		91.77	44.22					20.35	10.54	13.32	13.32
2-WIRI	ASYMMETRICAL DIGITAL SUBSCRIBER LINE (ADSL) COMPA	TIBLE L	.00P													
	2 Wire Unbundled ADSL Loop including manual service inquiry &												· · · · · · · · · · · · · · · · · · ·		· · · · · · · · · · · · · · · · · · ·	1

<u>UNBUNDL</u>	ED NETWORK ELEMENTS - Tennessee												Att: 2 Exh: A			
ATEGORY	RATE ELEMENTS	Interim	Zone	BCS	usoc			RATES(\$)			Svc Order Submitted Elec per LSR		Incremental Charge - Manual Svc Order vs. Electronic- 1st	Incremental Charge - Manual Svc Order vs. Electronic- Add'I	Incremental Charge - Manual Svc Order vs. Electronic- Disc 1st	Increments Charge - Manual Sv Order vs. Electronic Disc Add
						Rec	Nonrecurring		Nonrecurring					Rates(\$)		
	OMES Helended ADOL Law including according in the including						First	Add'l	First	Add'l	SOMEC	SOMAN	SOMAN	SOMAN	SOMAN	SOMAN
	2 Wire Unbundled ADSL Loop including manual service inquiry & facility reservation - Zone 2		2	UAL	UAL2X	18.43	156.95	64.54	89.64	16.93			20.35	10.54	13.32	13.3
	2 Wire Unbundled ADSL Loop including manual service inquiry &			UAL	UALZX	10.43	130.93	04.54	09.04	10.93			20.55	10.54	13.32	10.0
	facility reservation - Zone 3		3	UAL	UAL2X	30.77	156.95	64.54	89.64	16.93			20.35	10.54	13.32	13.3
	2 Wire Unbundled ADSL Loop without manual service inquiry &															
	facility reservaton - Zone 1 2 Wire Unbundled ADSL Loop without manual service inquiry &		1	UAL	UAL2W	12.30	89.40	35.91	72.02	11.48			20.35	10.54	13.32	13.3
	facility reservaton - Zone 2		2	UAL	UAL2W	18.43	89.40	35.91	72.02	11.48			20.35	10.54	13.32	13.3
	2 Wire Unbundled ADSL Loop without manual service inquiry &			0712	O/ LEEV	10.10	00.10	00.01	72.02				20.00	10.01	10.02	10.0
	facility reservaton - Zone 3		3	UAL	UAL2W	30.77	89.40	35.91	72.02	11.48			20.35	10.54	13.32	13.3
	Unbundled Loop Service Rearrangement, change in loop facility,														40.00	
2-WID	per circuit E HIGH BIT RATE DIGITAL SUBSCRIBER LINE (HDSL) COMPAT	TIRLE L)OP	UAL	UREWO		31.99	20.02					20.35	10.54	13.32	13.3
2-11111	2 Wire Unbundled HDSL Loop including manual service inquiry &	I	<u> </u>			1			1	1						
	facility reservation - Zone 1		1	UHL	UHL2X	9.64	158.94	65.20	89.64	16.93			20.35	10.54	13.32	13.3
	2 Wire Unbundled HDSL Loop including manual service inquiry &		2													I
	facility reservation - Zone 2 2 Wire Unbundled HDSL Loop including manual service inquiry &		2	UHL	UHL2X	14.44	158.94	65.20	89.64	16.93			20.35	10.54	13.32	13.3
	facility reservation - Zone 3		3	UHL	UHL2X	24.12	158.94	65.20	89.64	16.93			20.35	10.54	13.32	13.3
	2 Wire Unbundled HDSL Loop without manual service inquiry and			0112	OT ILLEX	22	100.01	00.20	00.01	10.00			20.00	10.01	10.02	10.0
	facility reservation - Zone 1		1	UHL	UHL2W	9.64	89.40	35.91	72.02	11.48			20.35	10.54	13.32	13.3
	2 Wire Unbundled HDSL Loop without manual service inquiry and		_													
	facility reservation - Zone 2		2	UHL	UHL2W	14.44	89.40	35.91	72.02	11.48			20.35	10.54	13.32	13.3
	2 Wire Unbundled HDSL Loop without manual service inquiry and facility reservation - Zone 3		3	UHL	UHL2W	24.12	89.40	35.91	72.02	11.48			20.35	10.54	13.32	13.3
	Unbundled Loop Service Rearrangement, change in loop facility,		Ŭ	OTIE	OTILLEVV	24.12	05.40	00.01	72.02	11.40			20.00	10.54	10.02	10.0
	per circuit			UHL	UREWO		31.99	20.02					20.35	10.54	13.32	13.3
4-WIRI	HIGH BIT RATE DIGITAL SUBSCRIBER LINE (HDSL) COMPA		OOP	ı	-	1			1	1						1
	4 Wire Unbundled HDSL Loop including manual service inquiry and facility reservation - Zone 1	l l	1	UHL	UHL4X	12.40	169.62	75.89	39.73	19.53			20.35	10.54	13.32	13.3
	4-Wire Unbundled HDSL Loop including manual service inquiry and	1		OTIL	OTIL4X	12.40	109.02	75.09	39.73	19.55			20.55	10.54	13.32	10.0
	facility reservation - Zone 2		2	UHL	UHL4X	18.58	169.62	75.89	39.73	19.53			20.35	10.54	13.32	13.3
	4-Wire Unbundled HDSL Loop including manual service inquiry and	1														
	facility reservation - Zone 3		3	UHL	UHL4X	31.03	169.62	75.89	39.73	19.53			20.35	10.54	13.32	13.3
	4-Wire Unbundled HDSL Loop without manual service inquiry and facility reservation - Zone 1		1	UHL	UHL4W	12.40	100.09	46.60	75.75	13.97			20.35	10.54	13.32	13.3
	4-Wire Unbundled HDSL Loop without manual service inquiry and		Ė	OTIE	CHETT	12.40	100.03	40.00	70.70	10.07			20.00	10.54	10.02	10.0
	facility reservation - Zone 2		2	UHL	UHL4W	18.58	100.09	46.60	75.75	13.97			20.35	10.54	13.32	13.3
	4-Wire Unbundled HDSL Loop without manual service inquiry and		_													
	facility reservation - Zone 3 Unbundled Loop Service Rearrangement, change in loop facility,		3	UHL	UHL4W	31.03	100.09	46.60	75.75	13.97			20.35	10.54	13.32	13.3
	per circuit			UHL	UREWO		31.99	20.02					20.35	10.54	13.32	13.3
4-WIR	E DS1 DIGITAL LOOP	1			•					•						
	4-Wire DS1 Digital Loop - Zone 1			USL	USLXX	51.38	313.08	219.72	96.86	40.45			18.98	8.43	11.95	11.9
	4-Wire DS1 Digital Loop - Zone 2 4-Wire DS1 Digital Loop - Zone 3		3	USL USL	USLXX	76.98 128.54	313.08 313.08	219.72 219.72	96.86 96.86	40.45 40.45			18.98 18.98	8.43 8.43	11.95 11.95	11.9 11.9
	Switch-As-Is Conversion rate per UNE Loop, Single LSR, (per		3	USL	USLAA	120.54	313.06	219.72	90.00	40.45			10.90	0.43	11.95	11.8
	DS1)			USL	URESL		23.42	3.30								
	Switch-As-Is Conversion rate per UNE Loop, Spreadsheet, (per															
	DS1)			USL	URESP		24.82	4.70								
	Unbundled Loop Service Rearrangement, change in loop facility, per circuit			USL	UREWO		130.47	40.11					20.35	10.54	13.32	13.3
4-WIR	E 19.2, 56 OR 64 KBPS DIGITAL GRADE LOOP	1	<u> </u>	USL	UREWU		130.47	40.11					20.35	10.54	13.32	13.3
	4 Wire Unbundled Digital Loop 2.4 Kbps - Zone 1		1	UDL	UDL2X	27.68	207.01	141.38	90.70	44.18						
	4 Wire Unbundled Digital Loop 2.4 Kbps - Zone 2			UDL	UDL2X	41.47	207.01	141.38	90.70	44.18						
+-	4 Wire Unbundled Digital Loop 2.4 Kbps - Zone3	ļ	3	UDL UDL	UDL2X UDL4X	69.24 27.68	207.01 207.01	141.38 141.38	90.70 90.70	44.18 44.18						
	4 Wire Unbundled Digital Loop 4.8 Kbps -Zone 1 4 Wire Unbundled Digital Loop 4.8 Kbps - Zone 2	1	2	UDL	UDL4X UDL4X	27.68 41.47	207.01	141.38	90.70	44.18 44.18						1
	4 Wire Unbundled Digital Loop 4.8 Kbps - Zone 3		3	UDL	UDL4X	69.24	207.01	141.38	90.70	44.18						
	4 Wire Unbundled Digital Loop 9.6 Kbps - Zone 1		1	UDL	UDL9X	27.68	207.01	141.38	90.70	44.18						
							007.04	444.00	00.70	44.18						
	5 Wire Unbundled Digital Loop 9.6 Kbps - Zone 2		2	UDL	UDL9X	41.47	207.01	141.38	90.70							
	5 Wire Unbundled Digital Loop 9.6 Kbps - Zone 2 6 Wire Unbundled Digital Loop 9.6 Kbps - Zone 3 4 Wire Unbundled Digital 19.2 Kbps - Zone 1		3	UDL UDL	UDL9X UDL9X UDL19	41.47 69.24 27.68	207.01 207.01 207.01	141.38 141.38 141.38	90.70 90.70 90.70	44.18 44.18 44.18			20.35	10.54	13.32	13.3

UNBUND	LED NETWORK ELEMENTS - Tennessee												Att: 2 Exh: A			
CATEGORY		Interim	Zone	BCS	usoc			RATES(\$)			Svc Order Submitted Elec per LSR	Svc Order Submitted Manually per LSR	Incremental Charge - Manual Svc Order vs. Electronic- 1st	Incremental Charge - Manual Svc Order vs. Electronic- Add'I	Incremental Charge - Manual Svc Order vs. Electronic- Disc 1st	Incremental Charge - Manual Svc Order vs. Electronic- Disc Add'l
						Rec	Nonrecurring		Nonrecurring		22152			Rates(\$)		
	4 Wise Link and ad Digital 40 2 Khan Zana 2	-	3	UDL	LIDI 40	60.24	First	Add'I 141.38	First 90.70	Add'l	SOMEC	SOMAN	SOMAN	SOMAN	SOMAN	SOMAN
++	4 Wire Unbundled Digital 19.2 Kbps - Zone 3 4 Wire Unbundled Digital Loop 56 Kbps - Zone 1	-	-	UDL	UDL19 UDL56	69.24 27.68	207.01 207.01	141.38	90.70	44.18 44.18			20.35 20.35	10.54 10.54	13.32 13.32	13.32 13.32
 	4 Wire Unbundled Digital Loop 56 Kbps - Zone 1	+		UDL	UDL56	41.47	207.01	141.38	90.70	44.18			20.35	10.54	13.32	13.32
	4 Wire Unbundled Digital Loop 56 Kbps - Zone 3	-		UDL	UDL56	69.24	207.01	141.38	90.70	44.18			20.35	10.54	13.32	13.32
 	4 Wire Unbundled Digital Loop 64 Kbps - Zone 1		1	UDL	UDL64	27.68	207.01	141.38	90.70	44.18			20.35	10.54	13.32	13.32
	4 Wire Unbundled Digital Loop 64 Kbps - Zone 2		2	UDL	UDL64	41.47	207.01	141.38	90.70	44.18			20.35	10.54	13.32	13.32
	4 Wire Unbundled Digital Loop 64 Kbps - Zone 3		3	UDL	UDL64	69.24	207.01	141.38	90.70	44.18			20.35	10.54	13.32	13.32
1	Switch-As-Is Conversion rate per UNE Loop, Single LSR, (per															
1	DS0)			UDL	URESL		23.42	3.30					20.35	10.54	13.32	13.32
	Switch-As-Is Conversion rate per UNE Loop, Spreadsheet, (per DS0)			UDL	URESP		24.82	4.70								
	Unbundled Loop Service Rearrangement, change in loop facility,	1		ODL	OIKEOI		24.02	4.70								
i l	per circuit			UDL	UREWO		102.28	49.82					20.35	10.54	13.32	13.32
2-W	IRE Unbundled COPPER LOOP				1											
	2-Wire Unbundled Copper Loop-Designed including manual															
i l	service inquiry & facility reservation - Zone 1		1	UCL	UCLPB	11.74	31.99	20.02	10.65	1.41			20.35	10.54	13.32	13.32
	2-Wire Unbundled Copper Loop-Designed including manual															
	service inquiry & facility reservation - Zone 2		2	UCL	UCLPB	17.59	31.99	20.02	10.65	1.41			20.35	10.54	13.32	13.32
()	2 Wire Unbundled Copper Loop-Designed including manual servic	е														
	inquiry & facility reservation - Zone 3		3	UCL	UCLPB	29.37	31.99	20.02	10.65	1.41			20.35	10.54	13.32	13.32
1	2-Wire Unbundled Copper Loop-Designed without manual service															
	inquiry and facility reservation - Zone 1		1	UCL	UCLPW	11.74	31.99	20.02	10.65	1.41			20.35	10.54	13.32	13.32
	2-Wire Unbundled Copper Loop-Designed without manual service inquiry and facility reservation - Zone 2		2	UCL	UCLPW	17.59	31.99	20.02	10.65	1.41			20.35	10.54	13.32	13.32
í I	2-Wire Unbundled Copper Loop-Designed without manual service															
	inquiry and facility reservation - Zone 3		3	UCL	UCLPW	29.37	31.99	20.02	10.65	1.41			20.35	10.54	13.32	13.32
ullet	Order Coordination for Unbundled Copper Loops (per loop)			UCL	UCLMC		36.52	36.52								
i l	Unbundled Loop Service Rearrangement, change in loop facility,															
—	per circuit			UCL	UREWO		31.99	20.02					20.35	10.54	13.32	13.32
4-W	IRE COPPER LOOP	1		ı	1											
i l	4-Wire Copper Loop-Designed including manual service inquiry and facility reservation - Zone 1		4	UCL	UCL4S	21.98	122.76	85.57	76.35	39.16			20.35	10.54	13.32	13.32
\vdash	4-Wire Copper Loop-Designed including manual service inquiry	+	-	UCL	UCL45	21.90	122.76	65.57	70.33	39.10			20.35	10.54	13.32	13.32
i l	and facility reservation - Zone 2		2	UCL	UCL4S	32.93	122.76	85.57	76.35	39.16			20.35	10.54	13.32	13.32
 	4-Wire Copper Loop-Designed including manual service inquiry	-		OCL	OCL40	32.33	122.70	00.01	70.55	33.10			20.33	10.54	13.32	13.32
i l	and facility reservation - Zone 3		3	UCL	UCL4S	54.99	122.76	85.57	76.35	39.16			20.35	10.54	13.32	13.32
	4-Wire Copper Loop-Designed without manual service inquiry and		Ť	002	002.0	01.00	122.70	00.07	7 0.00	00.10			20.00	10.01	10.02	10.02
i l	facility reservation - Zone 1		1	UCL	UCL4W	21.98	122.76	85.57	76.35	39.16			20.35	10.54	13.32	13.32
	4-Wire Copper Loop-Designed without manual service inquiry and															
lder	facility reservation - Zone 2		2	UCL	UCL4W	32.93	122.76	85.57	76.35	39.16			20.35	10.54	13.32	13.32
i l	4-Wire Copper Loop-Designed without manual service inquiry and															
oxdot	facility reservation - Zone 3		3	UCL	UCL4W	54.99	122.76	85.57	76.35	39.16			20.35	10.54	13.32	13.32
	Order Coordination for Unbundled Copper Loops (per loop)			UCL	UCLMC		36.52	36.52								<u> </u>
i l	Unbundled Loop Service Rearrangement, change in loop facility,						04.00								40.00	40.00
\vdash	per circuit	-		UCL	UREWO		31.99	20.02					20.35	10.54	13.32	13.32
1	Order Coordination for Specified Conversion Time (per LSP)			UEA, UDN, UAL, UHL, UDL, USL	OCOSL		34.29									
Pas	Order Coordination for Specified Conversion Time (per LSR) rrangements		1	UHL, UDL, USL	OCOSL		34.29									
Real	EEL to UNE-L Retermination, per 2 Wire Unbundled Voice Loop-	1	T T													
i l	SL2			UEA	UREEL		75.06	36.41								
	OCE OCE			OLA	OKELL		70.00	50.41								
i l	EEL to UNE-L Retermination, per 4 Wire Unbundled Voice Loop			UEA	UREEL		75.06	36.41								
	EEL to UNE-L Retermination, per 2 Wire ISDN Loop			UDN	UREEL		91.77	44.22								
í																
ullet	EEL to UNE-L Retermination, per 4 Wire Unbundled Digital Loop			UDL	UREEL		102.28	49.82								
oxdot	EEL to UNE-L Retermination, per 4 Wire Unbundled DS1 Loop	1		USL	UREEL	ļ	130.47	40.11								
	COMMINGLING		<u> </u>			L										<u> </u>
	IRE ANALOG VOICE GRADE LOOP - COMMINGLING	1		1	1		1			1			1	1		
2-W	2-Wire Analog Voice Grade Loop - Service Level 2 w/Loop or	1	1	l		l	75.00	40.00	28.70	17.64						1
2-W																1
2-W	Ground Start Signaling - Zone 1		1	NTCVG	UEAL2	14.74	75.06	48.20	20.70	17.04						
2-W	Ground Start Signaling - Zone 1 2-Wire Analog Voice Grade Loop - Service Level 2 w/Loop or		1 2													
2-W	Ground Start Signaling - Zone 1		2	NTCVG	UEAL2	22.08	75.06	48.20	28.70	17.64						

UNBUNDL	ED NETWORK ELEMENTS - Tennessee												Att: 2 Exh: A			
CATEGORY	RATE ELEMENTS	Interim	Zone	BCS	usoc			RATES(\$)			Svc Order Submitted Elec per LSR	Svc Order Submitted Manually per LSR	Incremental Charge - Manual Svc Order vs. Electronic- 1st	Incremental Charge - Manual Svc Order vs. Electronic- Add'I	Incremental Charge - Manual Svc Order vs. Electronic- Disc 1st	Incrementa Charge - Manual Svo Order vs. Electronic- Disc Add'l
		1	-			Rec	Nonrecurring	A -1-III	Nonrecurring		001450	001111		Rates(\$)	001111	001441
							First	Add'l	First	Add'l	SOMEC	SOMAN	SOMAN	SOMAN	SOMAN	SOMAN
	2-Wire Analog Voice Grade Loop - Service Level 2 w/Reverse		1	NTOVO	LIEADO	4474	75.00	40.00	00.70	47.04						
	Battery Signaling - Zone 1 2-Wire Analog Voice Grade Loop - Service Level 2 w/Reverse	1	1	NTCVG	UEAR2	14.74	75.06	48.20	28.70	17.64						
	Battery Signaling - Zone 2		2	NTCVG	UEAR2	22.08	75.06	48.20	28.70	17.64						
	2-Wire Analog Voice Grade Loop - Service Level 2 w/Reverse	1		NICVO	OLANZ	22.00	73.00	40.20	20.70	17.04						
	Battery Signaling - Zone 3		3	NTCVG	UEAR2	36.87	75.06	48.20	28.70	17.64						
	Switch-As-Is Conversion rate per UNE Loop, Single LSR, (per															
	DS0)			NTCVG	URESL		23.42	3.30								
	Switch-As-Is Conversion rate per UNE Loop, Spreadsheet, (per															
	DS0)			NTCVG	URESP		24.82	4.70								
	Unbundled Loop Service Rearrangement, change in loop facility,															
	per circuit			NTCVG	UREWO		75.06	36.41								
	Loop Tagging - Service Level 2 (SL2)	<u> </u>	<u> </u>	NTCVG	URETL		11.23	1.10								
4-WIR	E ANALOG VOICE GRADE LOOP		1	NTCVG	UEAL4	21.98	122.76	85.57	76.35	20.40			1		1	
	4-Wire Analog Voice Grade Loop - Zone 1 4-Wire Analog Voice Grade Loop - Zone 2	1	1	NTCVG	UEAL4	32.93	122.76	85.57 85.57	76.35	39.16 39.16						1
	4-Wire Analog Voice Grade Loop - Zone 2	1	3	NTCVG	UEAL4	54.99	122.76	85.57	76.35	39.16						
	Switch-As-Is Conversion rate per UNE Loop, Single LSR, (per	1	Ť		O E / KE !	0 1.00	122.10	00.07	70.00	00.10						
	DS0)			NTCVG	URESL		23.42	3.30								
	Switch-As-Is Conversion rate per UNE Loop, Spreadsheet, (per															
	DS0)			NTCVG	URESP		24.82	4.70								
	Unbundled Loop Service Rearrangement, change in loop facility,															
	per circuit			NTCVG	UREWO		75.06	36.41								
4-WIR	E DS1 DIGITAL LOOP - COMMINGLING															
	4-Wire DS1 Digital Loop - Zone 1		1	NTCD1	USLXX	51.38	313.08	219.72	96.86	40.45						
	4-Wire DS1 Digital Loop - Zone 2		2	NTCD1	USLXX	76.98	313.08	219.72	96.86	40.45						
	4-Wire DS1 Digital Loop - Zone 3	-	3	NTCD1	USLXX	128.54	313.08	219.72	96.86	40.45						
	Switch-As-Is Conversion rate per UNE Loop, Single LSR, (per DS1)			NTCD1	URESL		23.42	3.30								
	Switch-As-Is Conversion rate per UNE Loop, Spreadsheet, (per	1		NICDI	UKESL		23.42	3.30								
	DS1)			NTCD1	URESP		24.82	4.70								
	Unbundled Loop Service Rearrangement, change in loop facility,	1			011201		21.02	0								
	per circuit			NTCD1	UREWO		130.47	40.11								
4-WIR	E 19.2, 56 OR 64 KBPS DIGITAL GRADE LOOP															
	4 Wire Unbundled Digital Loop 2.4 Kbps - Zone 1		1	NTCUD	UDL2X	27.68	207.01	141.38	90.70	44.18						
	4 Wire Unbundled Digital Loop 2.4 Kbps - Zone 2		2	NTCUD	UDL2X	41.47	207.01	141.38	90.70	44.18						
	4 Wire Unbundled Digital Loop 2.4 Kbps - Zone3		3	NTCUD	UDL2X	69.24	207.01	141.38	90.70	44.18						
	4 Wire Unbundled Digital Loop 4.8 Kbps -Zone 1	1	1	NTCUD	UDL4X	27.68	207.01	141.38	90.70	44.18				ļ		
	4 Wire Unbundled Digital Loop 4.8 Kbps - Zone 2	 	2	NTCUD	UDL4X	41.47	207.01	141.38	90.70	44.18				 		
	4 Wire Unbundled Digital Loop 4.8 Kbps - Zone 3	+	3	NTCUD	UDL4X	69.24	207.01	141.38	90.70	44.18						
	4 Wire Unbundled Digital Loop 9.6 Kbps - Zone 1 5 Wire Unbundled Digital Loop 9.6 Kbps - Zone 2	1	2	NTCUD NTCUD	UDL9X UDL9X	27.68 41.47	207.01 207.01	141.38 141.38	90.70 90.70	44.18 44.18				1		
	6 Wire Unbundled Digital Loop 9.6 Kbps - Zone 3	+	3	NTCUD	UDL9X	69.24	207.01	141.38	90.70	44.18				 		
- 	4 Wire Unbundled Digital 19.2 Kbps - Zone 1	1	1	NTCUD	UDL19	27.68	207.01	141.38	90.70	44.18				 		
	4 Wire Unbundled Digital 19.2 Kbps - Zone 2	†	2	NTCUD	UDL19	41.47	207.01	141.38	90.70	44.18				İ		
	4 Wire Unbundled Digital 19.2 Kbps - Zone 3	1	3	NTCUD	UDL19	69.24	207.01	141.38	90.70	44.18				İ		
	4 Wire Unbundled Digital Loop 56 Kbps - Zone 1		1	NTCUD	UDL56	27.68	207.01	141.38	90.70	44.18						
	4 Wire Unbundled Digital Loop 56 Kbps - Zone 2		2	NTCUD	UDL56	41.47	207.01	141.38	90.70	44.18						
	4 Wire Unbundled Digital Loop 56 Kbps - Zone 3		3	NTCUD	UDL56	69.24	207.01	141.38	90.70	44.18						
	4 Wire Unbundled Digital Loop 64 Kbps - Zone 1			NTCUD	UDL64	27.68	207.01	141.38	90.70	44.18						
	4 Wire Unbundled Digital Loop 64 Kbps - Zone 2	1	2	NTCUD	UDL64	41.47	207.01	141.38	90.70	44.18				ļ		
	4 Wire Unbundled Digital Loop 64 Kbps - Zone 3	1	3	NTCUD	UDL64	69.24	207.01	141.38	90.70	44.18						
	Switch-As-Is Conversion rate per UNE Loop, Single LSR, (per			NTOUD	LIBEOL		00.10	0.00								
	DS0) Switch-As-Is Conversion rate per UNE Loop, Spreadsheet, (per	1	-	NTCUD	URESL		23.42	3.30	ļ					-		
	DS0)	1	1	NTCUD	URESP		24.82	4.70						l		
 	Unbundled Loop Service Rearrangement, change in loop facility,	1	1	111 000	JILLOI		24.02	4.70								
	per circuit	1	1	NTCUD	UREWO		102.28	49.82						l		
		1	1	NTCVG, NTCUD,	1		.02.20	.0.02						1		
	Order Coordination for Specified Conversion Time (per LSR)			NTCD1	OCOSL		34.29									

UNBUNDLI	ED NETWORK ELEMENTS - Tennessee												Att: 2 Exh: A			
CATEGORY	RATE ELEMENTS	Interim	Zone	BCS	usoc			RATES(\$)			Svc Order Submitted Elec per LSR	Svc Order Submitted Manually per LSR	Incremental Charge - Manual Svc Order vs. Electronic- 1st	Incremental Charge - Manual Svc Order vs. Electronic- Add'l	Incremental Charge - Manual Svc Order vs. Electronic- Disc 1st	Incremental Charge - Manual Svc Order vs. Electronic- Disc Add'l
						Rec	Nonrecurring		Nonrecurring				oss	Rates(\$)		
 		 		LIDO LIEA LIDI		1	First	Add'l	First	Add'l	SOMEC	SOMAN	SOMAN	SOMAN	SOMAN	SOMAN
	Maintenance of Service Charge, Basic Time, per half hour Maintenance of Service Charge, Overtime, per half hour			UDC, UEA, UDL, UDN, USL, UAL, UHL, UCL, NTCVG, NTCUD, NTCD1, U1TD1, U1TD3, U1TD1, U1TD1, U1TD1, UTD1, UDFCX, UDLSX, UES, ULDD1, ULDD3, ULDDX, ULDS1, ULDVX, ULDS1, ULDVX, UNC1X, UNC3X, UNCOX, UNCSX, UNCVX, ULS UDC, UEA, UDL, UDN, USL, UAL, UDN, USL, UAL, UTD1, UTD1, UTD1, UTD1, UTD1, UTD1, UTD1, UTD3, UTD2, UEA, UDN, USL, UDN, UDN, USL, UDN, UDN, UDN, UDN, UDN, UDN, UDN, UDN	MVVBT MVVOT		80.00 90.00	55.00	riist	Addi	Someo	SUMAN	SUMPLY	SUMAIN	SUMM	SUMAN
LOOP MODIFI				U1TD1, U1TD3, U1TDX, U1TS1, U1TVX, UDF, UDFCX, UDLSX, UE3, ULDD1, ULDD3, ULDDX, ULDS1, ULDVX, UNCTX, UNC3X, UNCDX, UNCSX, UNCVX, ULS	MVVPT		100.00	75.00								
Servic	e Order charges will only apply once per Loop								1							
	Unbundled Loop Modification, Removal of Load Coils - 2 Wire pair less than or equal to 18k ft, per Unbundled Loop Unbundled Loop Modification Removal of Load Coils - 4 Wire less			UAL, UHL, UCL, UEQ, ULS, UEA, UEANL, UEPSR, UEPSB	ULM2L		65.40	65.40								
	than or equal to 18K ft, per Unbundled Loop			UHL, UCL, UEA	ULM4L		65.40	65.40	l	I						
SUB-LOOPS	Unbundled Loop Modification Removal of Bridged Tap Removal, per unbundled loop			UAL, UHL, UCL, UEQ, ULS, UEA, UEANL, UEPSR, UEPSB	ULMBT		65.44	65.44								
	oop Distribution					1				t			l l		1	-
July-L	Sub-Loop - Per Cross Box Location - CLEC Feeder Facility Set- Up			UEANL, UEF	USBSA		517.25	517.25					20.35	10.54	13.32	13.32
	Sub-Loop - Per Cross Box Location - Per 25 Pair Panel Set-Up Sub-Loop - Per Building Equipment Room - CLEC Feeder Facility			UEANL, UEF	USBSB		42.68	42.68					20.35	10.54	13.32	13.32
	Set-Up Sub-Loop - Per Building Equipment Room - Per 25 Pair Panel Set-			UEANL	USBSC		313.01	313.01					20.35	10.54	13.32	13.32
	Up			UEANL	USBSD		108.06	108.06					20.35	10.54	13.32	13.32

UNBUNDLE	D NETWORK ELEMENTS - Tennessee												Att: 2 Exh: A			
CATEGORY	RATE ELEMENTS	Interim	Zone	BCS	USOC			RATES(\$)			Svc Order Submitted Elec per LSR		Incremental Charge - Manual Svc Order vs. Electronic- 1st	Incremental Charge - Manual Svc Order vs. Electronic- Add'I	Incremental Charge - Manual Svc Order vs. Electronic- Disc 1st	Charge -
						Rec	Nonrecurring		Nonrecurring					Rates(\$)		
	Cub Loop Distribution Day 2 Mire Angles Vision Crade Loop		-		1		First	Add'l	First	Add'l	SOMEC	SOMAN	SOMAN	SOMAN	SOMAN	SOMAN
	Sub-Loop Distribution Per 2-Wire Analog Voice Grade Loop - Statewide			UEANL	USBN2	10.02	148.84	112.34	73.14	36.65			20.35	10.54	13.32	13.32
	Citatemac			OE/WE	CODINE	10.02	140.04	112.04	70.14	30.00			20.00	10.04	10.02	10.02
	Order Coordination for Unbundled Sub-Loops, per sub-loop pair			UEANL	USBMC		36.52	36.52								
	Sub-Loop Distribution Per 4-Wire Analog Voice Grade Loop -															
	Zone 1 Sub-Loop Distribution Per 4-Wire Analog Voice Grade Loop -		1	UEANL	USBN4	6.54	106.85	51.20	74.08	11.55			20.35	10.54	13.32	13.32
	Zone 2		2	UEANL	USBN4	9.80	106.85	51.20	74.08	11.55			20.35	10.54	13.32	13.32
	Sub-Loop Distribution Per 4-Wire Analog Voice Grade Loop -		<u> </u>	0271112	005.11	0.00	100.00	01.20	7 1.00	11.00			20.00	10.01	10.02	10.02
	Zone 3		3	UEANL	USBN4	16.36	106.85	51.20	74.08	11.55			20.35	10.54	13.32	13.32
	Order Coordination for Unbundled Sub-Loops, per sub-loop pair			UEANL	USBMC	4.05	36.52	36.52					00.05	40.54	40.00	40.00
	Sub-Loop 2-Wire Intrabuilding Network Cable (INC)	-	!	UEANL	USBR2	1.35	94.56	29.35		-			20.35	10.54	13.32	13.32
	Order Coordination for Unbundled Sub-Loops, per sub-loop pair			UEANL	USBMC		36.52	36.52								
	Sub-Loop 4-Wire Intrabuilding Network Cable (INC)			UEANL	USBR4	2.26	116.14	37.10		İ			20.35	10.54	13.32	13.32
	Order Coordination for Unbundled Sub-Loops, per sub-loop pair		<u> </u>	UEANL	USBMC		36.52	36.52								
	Loop Testing - Basic 1st Half Hour			UEANL	URET1		57.67	0.00 37.44								
-	Loop Testing - Basic Additional Half Hour 2 Wire Copper Unbundled Sub-Loop Distribution - Zone 1		1	UEANL UEF	URETA UCS2X	4.67	37.44 81.40	25.75	70.82	9.55			20.35	10.54	13.32	13.32
h	2 Wire Copper Unbundled Sub-Loop Distribution - Zone 2			UEF	UCS2X	6.99	81.40	25.75	70.82	9.55			20.35	10.54	13.32	
	2 Wire Copper Unbundled Sub-Loop Distribution - Zone 3			UEF	UCS2X	11.67	81.40	25.75	70.82	9.55			20.35	10.54	13.32	
	Order Coordination for Unbundled Sub-Loops, per sub-loop pair			UEF	USBMC		36.52	36.52								
	4 Wire Copper Unbundled Sub-Loop Distribution - Zone 1			UEF	UCS4X	5.85	81.74	26.08	74.08	11.55			20.35	10.54	13.32	
	4 Wire Copper Unbundled Sub-Loop Distribution - Zone 2 4 Wire Copper Unbundled Sub-Loop Distribution - Zone 3			UEF UEF	UCS4X UCS4X	8.76 14.63	81.74 81.74	26.08 26.08	74.08 74.08	11.55 11.55			20.35 20.35	10.54 10.54	13.32 13.32	
	4 Wife Copper Oribunaled Sub-Loop Distribution - Zone 3			OLI	00347	14.03	01.74	20.00	74.00	11.55			20.55	10.54	13.32	13.32
	Order Coordination for Unbundled Sub-Loops, per sub-loop pair			UEF	USBMC		36.52	36.52								
	Loop Tagging Service Level 1, Unbundled Copper Loop, Non-															
	Designed and Distribution Subloops			UEF, UEANL	URETL		8.95	0.88								
	Loop Testing - Basic 1st Half Hour			UEF UEF	URET1 URETA		57.67	0.00 37.44								
Unbun	Loop Testing - Basic Additional Half Hour	l		UEF	UKETA		37.44	37.44	1						l	
Olibuli	Unbundled Sub-Loop Modification - 2-W Copper Dist Load				1		1			1				1	1	1
	Coil/Equip Removal per 2-W PR			UEF	ULM2X		335.36	7.82								
	Unbundled Sub-loop Modification - 4-W Copper Dist Load															
	Coil/Equip Removal per 4-W PR			UEF	ULM4X		335.36	7.82								
	Unbundled Loop Modification, Removal of Bridge Tap, per			UEF	ULMBT		528.48	9.74								
Unbun	unbundled loop dled Network Terminating Wire (UNTW)	<u> </u>	<u> </u>	UEF	ULIMBI		528.48	9.74	1						l	1
0	Unbundled Network Terminating Wire (UNTW) per Pair			UENTW	UENPP	0.4555	2.48	2.48	0.5814	0.5814			20.35	10.54	13.32	13.32
Netwo	k Interface Device (NID)										•	•				
	Network Interface Device (NID) - 1-2 lines			UENTW	UND12		63.46	31.06	0.6391	0.6391			20.35	10.54	13.32	
ļ	Network Interface Device (NID) - 1-6 lines			UENTW	UND16		63.46	31.06	0.6522	0.6522			20.35	10.54	13.32	13.32
-	Network Interface Device Cross Connect - 2 W Network Interface Device Cross Connect - 4W	<u> </u>		UENTW UENTW	UNDC2 UNDC4		8.75 8.75	8.75 8.75					20.35 20.35	10.54 10.54	13.32 13.32	13.32 13.32
UNE OTHER	PROVISIONING ONLY - NO RATE			DEINTW	UNDC4		6.75	0.75					20.33	10.54	13.32	13.32
one of their, f	Unbundled Contact Name, Provisioning Only - no rate			UAL, UCL, UDC, UDL, UDN, UEA, UHL, UEANL, UEF, UEQ, UENTW, NTCVG, NTCUD, NTCD1, USL	UNECN	0.00	0.00									
	Unbundled DS1 Loop - Superframe Format Option - no rate			USL, NTCD1	CCOSF		0.00		ļ	ļ				ļ		ļ
	Unbundled DS1 Loop - Expanded Superframe Format option - no rate			USL, NTCD1	CCOEF		0.00									
	NID - Dispatch and Service Order for NID installation			UENTW	UNDBX	0.00	0.00		1	İ						†
	UNTW Circuit Establishment, Provisioning Only - No Rate			UENTW	UENCE	0.00	0.00									
LOOP MAKE-U																
	Loop Makeup - Preordering Without Reservation, per working or spare facility queried (Manual).			UMK	UMKLW		0.76	0.76			<u> </u>	<u> </u>	20.35	10.54	13.32	13.32

UNBUNDLI	ED NETWORK ELEMENTS - Tennessee					-			-				Att: 2 Exh: A		-	
CATEGORY	RATE ELEMENTS	Interim	Zone	BCS	usoc			RATES(\$)			Svc Order Submitted Elec per LSR	Svc Order Submitted Manually per LSR	Incremental Charge - Manual Svc Order vs. Electronic- 1st	Incremental Charge - Manual Svc Order vs. Electronic- Add'I	Incremental Charge - Manual Svc Order vs. Electronic- Disc 1st	Incremental Charge - Manual Svc Order vs. Electronic- Disc Add'l
						Rec	Nonrecurring		Nonrecurring					Rates(\$)		
-	Loop Molecum Decordaring With Decordation not approximately				-		First	Add'l	First	Add'l	SOMEC	SOMAN	SOMAN	SOMAN	SOMAN	SOMAN
	Loop Makeup - Preordering With Reservation, per spare facility queried (Manual).			UMK	UMKLP		0.76	0.76					20.35	10.54	13.32	13.32
	Loop MakeupWith or Without Reservation, per working or spare			- Cimit	O.W. C.		00	00					20.00	10.01	10.02	10.02
	facility queried (Mechanized)			UMK	UMKMQ		0.76	0.76					20.35	10.54	13.32	13.32
LINE SPLITTI																
END U	USER ORDERING-CENTRAL OFFICE BASED	1	1	UEPSR UEPSB	UREOS	0.61			1							
	Line Splitting - per line activation DLEC owned splitter Line Splitting - per line activation BST owned - physical			UEPSR UEPSB	UREBP	0.61	48.96	21.39	35.06	10.79			20.35	10.54	13.32	13.32
	Line Splitting - per line activation BST owned - virtual			UEPSR UEPSB	UREBV	0.61	48.96	21.39	35.06	10.79			20.35	10.54	13.32	13.32
END U	ISER ORDERING - REMOTE SITE LINE SPLITTING	1														
	Remote Site Shared Loop Line Activation for End Users - CLEC															
	Owned Splitter			UEPSR UEPSB	URERS	0.61	53.40	21.61	6.70	6.70			0.00	0.00	0.00	0.00
	Remote Site Shared Loop - Subsequent Activity - CLEC Owned Splitter			UEPSR UEPSB	URERA		50.57	20.06					0.00	0.00	0.00	0.00
UNBU	NDLED EXCHANGE ACCESS LOOP		ı	UEFSK UEFSB	UNEKA	I.	50.57	20.00					0.00	0.00	0.00	0.00
	E ANALOG VOICE GRADE LOOP															-
	2 Wire Analog Voice Grade Loop-Service Level 1-Line Splitting-															
	Zone 1		1	UEPSR UEPSB	UEALS	11.74	31.99	20.02	10.65	1.41			20.35	10.54	13.32	13.32
	2 Wire Analog Voice Grade Loop-Service Level 1-Line Splitting-			LIEDOD LIEDOD	LIEADO	11.74	24.00	20.02	10.65	4 44			20.25	40.54	10.00	42.22
-	Zone 1 2 Wire Analog Voice Grade Loop- Service Level 1-Line Splitting-		1	UEPSR UEPSB	UEABS	11.74	31.99	20.02	10.65	1.41			20.35	10.54	13.32	13.32
	Zone 2		2	UEPSR UEPSB	UEALS	17.59	31.99	20.02	10.65	1.41			20.35	10.54	13.32	13.32
	2 Wire Analog Voice Grade Loop- Service Level 1-Line Splitting-			02. 0 02. 03	O E / LEO	11.00	01.00	20.02	10.00				20.00	10.01	10.02	10.02
	Zone 2		2	UEPSR UEPSB	UEABS	17.59	31.99	20.02	10.65	1.41			20.35	10.54	13.32	13.32
	2 Wire Analog Voice Grade Loop-Service Level 1-Line Splitting-															
	Zone 3		3	UEPSR UEPSB	UEALS	29.37	31.99	20.02	10.65	1.41			20.35	10.54	13.32	13.32
	2 Wire Analog Voice Grade Loop-Service Level 1-Line Splitting- Zone 3		3	UEPSR UEPSB	UEABS	29.37	31.99	20.02	10.65	1.41			20.35	10.54	13.32	13.32
PHYS	ICAL COLLOCATION	l	3	UEPSK UEPSB	UEABS	29.37	31.99	20.02	10.65	1.41			20.35	10.54	13.32	13.32
1	Physical Collocation-2 Wire Cross Connects (Loop) for Line															
	Splitting			UEPSR UEPSB	PE1LS	0.0475	11.62	9.90	10.38	8.66			0.00	0.00	0.00	0.00
VIRTU	AL COLLOCATION			,					•	1			1	1		
	Mintered College Air and Affine Construction College Construction (London Marie Colleg			LIEDOD LIEDOD	VE41.0	0.57	44.00	0.00	40.00	0.00			0.07	0.04	0.07	
IINBIINDI ED	Virtual Collocation-2 Wire Cross Connects (Loop) for Line Splitting DEDICATED TRANSPORT			UEPSR UEPSB	VE1LS	0.57	11.62	9.90	10.38	8.66			2.07	2.81	0.67	1.41
	OFFICE CHANNEL - DEDICATED TRANSPORT - Stand Alone				1	I.	l l									<u> </u>
	Interoffice Channel - 2-Wire Voice Grade - per mile			U1TVX	1L5XX	0.0174										
	Interoffice Channel - 2-Wire Voice Grade - Facility Termination			U1TVX	U1TV2	18.58	55.39	17.37	27.96	3.51			20.35	21.09	9.80	10.54
	Interoffice Channel - 2-Wire Voice Grade Rev Bat per mile			U1TVX	1L5XX	0.0174										
	latera ffice Observat O Miss VO Dev Det Feelikk Territoria			U1TVX	U1TR2	18.58	55.00	47.07	27.96	0.54			20.35	21.09	0.00	40.54
	Interoffice Channel - 2-Wire VG Rev Bat Facility Termination Interoffice Channel - 4-Wire Voice Grade - per mile			U1TVX	1L5XX	0.0174	55.39	17.37	27.90	3.51			20.35	21.09	9.80	10.54
	Indication of the voice of the portinio			01117	120707	0.0111										
	Interoffice Channel - 4- Wire Voice Grade - Facility Termination			U1TVX	U1TV4	24.09	37.87	26.02	30.78	13.07			15.08	15.08	9.80	10.54
	Interoffice Channel - 56 kbps - per mile			U1TDX	1L5XX	0.0174										
	Interoffice Channel - 56 kbps - Facility Termination			U1TDX	U1TD5	17.98	55.39	17.37	27.96	3.51			20.35	21.09	9.80	10.54
-	Interoffice Channel - 64 kbps - per mile			U1TDX U1TDX	1L5XX U1TD6	0.0174 17.98	55.39	17.37	27.96	3.51			20.35	21.09	9.80	10.54
	Interoffice Channel - 64 kbps - Facility Termination Interoffice Channel - DS1 - per mile			U1TD1	1L5XX	0.3562	55.39	17.37	27.90	3.51			20.35	21.09	9.60	10.54
	Interoffice Channel - DS1 - Facility Termination	†	<u> </u>	U1TD1	U1TF1	77.86	112.40	76.27	19.55	14.99			20.35	21.09	9.80	10.54
	Interoffice Channel - DS3 - per mile			U1TD3	1L5XX	2.34										
	Interoffice Channel - DS3 - Facility Termination			U1TD3	U1TF3	848.99	395.29	176.56	109.04	105.91			36.84	36.84	19.01	19.01
	Interoffice Channel - STS-1 - per mile	}	<u> </u>	U1TS1	1L5XX	2.34	205.00	470.50	400.01	405.01			00.01	00.01	10.01	10.01
IINRII	Interoffice Channel - STS-1 - Facility Termination NDLED DARK FIBER - Stand Alone or in Combination	<u> </u>	1	U1TS1	U1TFS	849.30	395.29	176.56	109.04	105.91			36.84	36.84	19.01	19.01
10.480	Dark Fiber - Interoffice Transport, Per Four Fiber Strands, Per						I									
	Route Mile Or Fraction Thereof	<u>L</u>		UDF, UDFCX	1L5DF	28.74	<u> </u>		<u> </u>			<u></u>			<u></u>	<u></u>
	Dark Fiber - Interoffice Transport, Per Four Fiber Strands, Per									_						
	Route Mile Or Fraction Thereof	<u> </u>		UDF, UDFCX	UDF14		1,121.00	153.19	580.26	357.17						
	TY UNBUNDLED LOCAL LOOP STS-1 UNBUNDLED LOCAL LOOP - Stand Alone	l				1	l l		<u> </u>							
D3-3/8	DS3 Unbundled Local Loop - per mile	T T		UE3	1L5ND	9.19			1							
	DS3 Unbundled Local Loop - Facility Termination	†	†	UE3	UE3PX	374.24	595.37	304.50	234.83	170.16			36.84	36.84	19.01	19.01
	STS-1Unbundled Local Loop - per mile	1	1	UDLSX	1L5ND	9.19										

UNBUNDLE	D NETWORK ELEMENTS - Tennessee												Att: 2 Exh: A			
CATEGORY	RATE ELEMENTS	Interim	Zone	BCS	USOC			RATES(\$)			Svc Order Submitted Elec per LSR	Svc Order Submitted Manually per LSR	Incremental Charge - Manual Svc Order vs. Electronic- 1st	Incremental Charge - Manual Svc Order vs. Electronic- Add'I	Incremental Charge - Manual Svc Order vs. Electronic- Disc 1st	Incrementa Charge - Manual Svo Order vs. Electronic- Disc Add'l
						Rec	Nonrecurring		Nonrecurring					Rates(\$)		
							First	Add'l	First	Add'l	SOMEC	SOMAN	SOMAN	SOMAN	SOMAN	SOMAN
	STS-1 Unbundled Local Loop - Facility Termination			UDLSX	UDLS1	389.35	595.37	304.50	234.83	170.16			36.84	36.84	19.01	19.01
	XTENDED LINK (EELs)															
Netwo	rk Elements Used in Combinations													•		-
	2-Wire VG Loop (SL2) in Combination - Zone 1		1	UNCVX	UEAL2	14.74	108.76	35.47	72.94	10.86			31.26	10.42		
	2-Wire VG Loop (SL2) in Combination - Zone 2		2	UNCVX	UEAL2	22.08	108.76	35.47	72.94	10.86			31.26	10.42		
	2-Wire VG Loop (SL2) in Combination - Zone 3		3	UNCVX	UEAL2	36.87	108.76	35.47	72.94	10.86			31.26	10.42		
	4-Wire Analog Voice Grade Loop in Combination - Zone 1		1	UNCVX	UEAL4	21.98	108.76	35.47	72.94	10.86			31.26	10.42		
	4-Wire Analog Voice Grade Loop in Combination - Zone 2		2	UNCVX	UEAL4	32.93	108.76	35.47	72.94	10.86			31.26	10.42		
	4-Wire Analog Voice Grade Loop in Combination - Zone 3		3	UNCVX	UEAL4	54.99	108.76	35.47	72.94	10.86			31.26	10.42		
	2-Wire ISDN Loop in Combination - Zone 1		1	UNCNX	U1L2X	19.77	108.76	35.47	72.94	10.86			31.26	10.42		1
	2-Wire ISDN Loop in Combination - Zone 2		2	UNCNX	U1L2X	29.63	108.76	35.47	72.94	10.86			31.26	10.42		
	2-Wire ISDN Loop in Combination - Zone 3		3	UNCNX	U1L2X	49.47	108.76	35.47	72.94	10.86			31.26	10.42		
	4-Wire 56Kbps Digital Grade Loop in Combination - Zone 1		1	UNCDX	UDL56	27.68	108.76	35.47	72.94	10.86			20.35	10.54	13.32	
	4-Wire 56Kbps Digital Grade Loop in Combination - Zone 2		2	UNCDX	UDL56	41.47	108.76	35.47	72.94	10.86			20.35	10.54	13.32	1
	4-Wire 56Kbps Digital Grade Loop in Combination - Zone 3	1	3	UNCDX	UDL56	69.24	108.76	35.47	72.94	10.86			20.35	10.54	13.32	1
	4-Wire 64Kbps Digital Grade Loop in Combination - Zone 1	1	1	UNCDX	UDL64	27.68	108.76	35.47	72.94	10.86			20.35	10.54	13.32	1
	4-Wire 64Kbps Digital Grade Loop in Combination - Zone 2		2	UNCDX	UDL64	41.47	108.76	35.47	72.94	10.86			20.35	10.54	13.32	
	4-Wire 64Kbps Digital Grade Loop in Combination - Zone 3			UNCDX	UDL64	69.24	108.76	35.47	72.94	10.86			20.35	10.54	13.32	
	4-Wire DS1 Digital Loop in Combination - Zone 1		1	UNC1X	USLXX	51.38	228.40	161.74	79.87	24.88			18.98	8.43	11.95	
	4-Wire DS1 Digital Loop in Combination - Zone 2		2	UNC1X	USLXX	76.98	228.40	161.74	79.87	24.88			18.98	8.43	11.95	
	4-Wire DS1 Digital Loop in Combination - Zone 3		3	UNC1X	USLXX	128.54	228.40	161.74	79.87	24.88			18.98	8.43	11.95	
			3	UNC3X	1L5ND	9.19	220.40	101.74	19.01	24.00			10.90	0.43	11.95	+
—	DS3 Local Loop in combination - per mile			UNC3X	UE3PX	374.24	1,260.47	628.84	106.78	45.24			36.84	36.84	19.01	19.0
-	DS3 Local Loop in combination - Facility Termination				1L5ND	9.19	1,200.47	020.04	100.76	45.24			30.04	30.04	19.01	19.0
	STS-1 Local Loop in combination - per mile		-	UNCSX	UDLS1		4 000 47	000.04	70.07	04.00			36.84	00.04	40.04	19.0
	STS-1 Local Loop in combination - Facility Termination		-			389.35	1,260.47	628.84	79.87	24.88			36.84	36.84	19.01	19.0
	Interoffice Channel in combination - 2-wire VG - per mile			UNCVX	1L5XX	0.0174										-
	Interoffice Channel in combination - 2-wire VG - Facility															
	Termination		<u> </u>	UNCVX	U1TV2	18.58	79.83	44.08	69.32	31.00			20.35	21.09	9.80	10.54
	Interoffice Channel in combination - 4-wire VG - per mile			UNCVX	1L5XX	0.0174										
	Interoffice Channel in combination - 4-wire VG - Facility															
	Termination			UNCVX	U1TV4	24.09	79.83	44.08	69.32	31.00			15.08	15.08	8.66	8.66
	Interoffice Channel in combination - 4-wire 56 kbps - per mile			UNCDX	1L5XX	0.0174										
	Interoffice Channel in combination - 4-wire 56 kbps - Facility															
	Termination			UNCDX	U1TD5	17.98	79.83	44.08	69.32	31.00			20.35	21.09	9.80	10.5
	Interoffice Channel in combination - 4-wire 64 kbps - per mile			UNCDX	1L5XX	0.0174										
	Interoffice Channel in combination - 4-wire 64 kbps - Facility															
	Termination			UNCDX	U1TD6	17.98	79.83	44.08	69.32	31.00			20.35	21.09	9.80	10.5
	Interoffice Channel in combination - DS1 - per mile			UNC1X	1L5XX	0.3562										1
	Interoffice Channel in combination - DS1 Facility Termination			UNC1X	U1TF1	77.86	171.24	113.12	70.07	30.90			20.35	21.09	9.80	10.5
	Interoffice Channel in combination - DS3 - per mile			UNC3X	1L5XX	2.34										
	Interoffice Channel in combination - DS3 - Facility Termination			UNC3X	U1TF3	848.99	482.01	153.81	64.43	35.43			36.84	36.84	19.01	19.0
	Interoffice Channel in combination - STS-1 - per mile			UNCSX	1L5XX	2.34										
	Interoffice Channel in combination - STS-1 Facility Termination			UNCSX	U1TFS	849.30	482.01	153.81	64.43	35.43			36.84	36.84	19.01	19.0
ADDITIONAL N	IETWORK ELEMENTS															
	al Features & Functions:			•			1			l e						
				U1TD1,												
	Clear Channel Capability Extended Frame Option - per DS1	1		ULDD1,UNC1X	CCOEF		0.00	0.00	0.00	0.00						
	Ocal Onarine Capability Extended Frame Option per Bot	-		U1TD1,	COOLI		0.00	0.00	0.00	0.00						
	Clear Channel Capability Super FrameOption - per DS1			ULDD1,UNC1X	CCOSF		0.00	0.00	0.00	0.00						
	Clear Channel Capability (SF/ESF) Option - Subsequent Activity -			ULDD1, U1TD1,	CCOSI		0.00	0.00	0.00	0.00						
					NDCCC		105.10	22.00	2.02	0.70						
	per DS1	<u> </u>	 	UNC1X, USL	NRCCC	 	185.16	23.86	2.03	0.79				 	 	
	C hit Dority Ontion Cuboomient A stricts DCC		l	U1TD3, ULDD3,	NDCCC		040.40	7.00	0.7007					1	1	
 	C-bit Parity Option - Subsequent Activity - per DS3		 	UE3, UNC3X	NRCC3	22	219.46	7.68	0.7637	2 = :				 	 	
	DS1/DS0 Channel System	1	-	UNC1X	MQ1	80.77	105.76	14.48	3.04	2.74			20.5-	2.5-		
	DS3/DS1Channel System	!	-	UNC3X, UNCSX	MQ3	222.98	156.02	49.41	17.12	6.77			20.35	9.80	11.49	1.18
	Voice Grade COCI in combination	<u> </u>	<u> </u>	UNCVX	1D1VG	1.82	5.70	4.42								
			1	l	1	Ì]					İ	İ	
	Voice Grade COCI - for 2W-SL2 & 4W Voice Grade Local Loop			UEA	1D1VG	1.82	5.70	4.42								↓
	Voice Grade COCI - for connection to a channelized DS1 Local		1				T			-						
	Channel in the same SWC as collocation	<u></u>		U1TUC	1D1VG	1.82	5.70	4.42	L							<u> </u>
	OCU-DP COCI (2.4-64kbs) in combination			UNCDX	1D1DD	0.91	5.70	4.42					20.35	9.80	11.49	1.1
	OCU-DP COCI (2.4-64kbs) - for Unbundled Digital Loop			UDL	1D1DD	0.91	5.70	4.42								
	OCU-DP COCI (2.4-64kbs) - for connection to a channelized DS1															1

CATEGORY	ED NETWORK ELEMENTS - Tennessee RATE ELEMENTS	Interim	Zone	BCS	usoc			DATEO(\$)			Submitted Elec	Svc Order Submitted Manually	Att: 2 Exh: A Incremental Charge - Manual Svc	Incremental Charge - Manual Svc	Incremental Charge - Manual Svc	Incrementa Charge - Manual Svo
								RATES(\$)			per LSR	per LSR	Order vs. Electronic- 1st	Order vs. Electronic- Add'l	Order vs. Electronic- Disc 1st	Order vs. Electronic- Disc Add'l
						Rec	Nonrecurring		Nonrecurring					Rates(\$)		
							First	Add'l	First	Add'l	SOMEC	SOMAN	SOMAN	SOMAN	SOMAN	SOMAN
	2-wire ISDN COCI (BRITE) in combination			UNCNX	UC1CA	17.58	5.70	4.42					20.35	9.80	11.49	1.18
	2-wire ISDN COCI (BRITE) - for a Local Loop			UDN	UC1CA	17.58	5.70	4.42								
	2-wire ISDN COCI (BRITE) - for connection to a channelized DS1															
	Local Channel in the same SWC as collocation			U1TUB	UC1CA	17.58	5.70	4.42								
	DS1 COCI in combination			UNC1X	UC1D1	17.58	5.70	4.42					20.35	9.80	11.49	1.18
	DS1 COCI - for Stand Alone Local Channel			ULDD1	UC1D1	17.58	5.70	4.42								
	DS1 COCI - for Stand Alone Interoffice Channel			U1TD1	UC1D1	17.58	5.70	4.42								
	DS1 COCI - for DS1 Local Loop			USL, NTCD1	UC1D1	17.58	5.70	4.42								
	DS1 COCI - for connection to a channelized DS1 Local Channel in															
	the same SWC as collocation			U1TUA	UC1D1	17.58	5.70	4.42								
				UNCVX, UNCDX,												
				UNC1X, UNC3X, UNCSX, UDFCX, XDH1X, HFQC6, XDD2X, XDV6X,												
				XDDFX, XDD4X,												
[]	Wholesale - UNE, Switch-As-Is Conversion Charge	<u> </u>	L_	HFRST, UNCNX	UNCCC	<u> </u>	52.73	24.62	9.12	9.12						<u></u>
				U1TVX, U1TDX,												
	Unbundled Misc Rate Element, SNE SAI, Single Network Element -			U1TD1, U1TD3,												
	Switch As Is Non-recurring Charge, per circuit (LSR)	- 1		U1TS1, UDF, UE3	URESL		34.53	15.11								
	Unbundled Misc Rate Element, SNE SAI, Single Network Element -			U1TVX, U1TDX,												
	Switch As Is Non-recurring Charge, incremental charge per circuit			U1TD1, U1TD3,												
	on a spreadsheet	i		U1TS1, UDF, UE3	URESP		1.40	1.40								
Acces	s to DCS - Customer Reconfiguration (FlexServ)			01101,001,000	OTTEO!	1	1.10	11.10								
7.00000	Customer Reconfiguration Establishment				1		2.78		3.32							
	DS1 DCS Termination with DS0 Switching				1	23.35	41.14	34.25	29.94	24.08						
+	DS1 DCS Termination with DS1 Switching					13.45	27.79	20.90	21.99	16.12						
+	DS3 DCS Termination with DS1 Switching					150.88	41.14	34.25	29.94	24.08						
Node ((SynchroNet)				1	100.00	71.17	04.20	25.54	24.00						
Noue (Node per month			UNCDX	UNCNT	17.11										
Servic	ce Rearrangements			O. TODA	0.10.11		1									
00.110	- Troumangements			U1TVX, U1TDX,	1											
	NRC - Change in Facility Assignment per circuit Service Rearrangement	I		U1TUC, U1TUD, U1TUB, ULDVX, ULDDX, UNCVX, UNCDX, UNC1X	URETD		130.47	40.11								
	NRC - Change in Facility Assignment per circuit Project			U1TVX, U1TDX, U1TUC, U1TUD, U1TUB, ULDVX, ULDDX, UNCVX,	URETB		0.44	0.44								
+-	Management (added to CFA per circuit if project managed)	-		UNCDX, UNC1X	OCOSR		3.44 18.93	3.44 18.93								<u> </u>
COMMINGLING	NRC - Order Coordination Specific Time - Dedicated Transport		-	UNC1X, UNC3X	UCUSK	-	18.93	18.93	 							-
SimmingLing				UNCVX, UNCDX, UNC1X, UNC3X, UNC5X, U1TD1, U1TD3, U1TS1, UE3, UDLSX, U1TVX, U1TDX, U1TUB, ULDVX, ULDD1, ULDD3, ULDS1,	CMGAU	0.00	0.00	0.00	0.00	0.00						
	Commingling Authorization	l	l	ULDST	CMGAU	0.00	0.00	0.00	0.00	0.00						L
Commi	ningled (UNE part of single bandwidth circuit)			VDVOV	101//0	1.00	F 70 I	4.40	1							1
\vdash	Commingled VG COCI	<u> </u>		XDV2X XDV6X	1D1VG 1D1DD	1.82	5.70	4.42	 							
\longrightarrow	Commingled Digital COCI	 	-			0.91	5.70	4.42								
\vdash	Commingled ISDN COCI	!	!	XDD4X	UC1CA	17.58	5.70	4.42	00							
	Commingled 2-wire VG Interoffice Channel Facility Termination	 	I	XDV2X	U1TV2	18.58	79.83	44.08	69.32	31.00						ļ
\vdash	Commingled 4-wire VG Interoffice Channel Facility Termination			XDV6X	U1TV4	24.09	79.83	44.08	69.32	31.00						ļ
					HIMTDE	17.98	79.83	44.08	69.32	31.00				1		Ī
	Commingled 56kbps Interoffice Channel Facility Termination			XDD4X	U1TD5											
				XDD4X	U1TD6	17.98	79.83	44.08	69.32	31.00						
	Commingled 56kbps Interoffice Channel Facility Termination		1													

UNBUNDLE	D NETWORK ELEMENTS - Tennessee												Att: 2 Exh: A			
											Svc Order	Svc Order	Incremental	Incremental	Incremental	Incremental
											Submitted		Charge -	Charge -	Charge -	Charge -
											Elec	Manually	Manual Svc	Manual Svc	Manual Svc	Manual Svc
CATEGORY	RATE ELEMENTS	Interim	Zone	BCS	usoc			RATES(\$)			per LSR		Order vs.	Order vs.	Order vs.	Order vs.
OAI EGOILI	INATE ELEMENTO		20110	500	0000			ικαι Ευ(ψ)			perLSK	per LSK				
													Electronic-	Electronic-	Electronic-	Electronic-
													1st	Add'l	Disc 1st	Disc Add'l
										5 .				D ((A)		
						Rec	Nonrecurring		Nonrecurring					Rates(\$)		
							First	Add'l	First	Add'l	SOMEC	SOMAN	SOMAN	SOMAN	SOMAN	SOMAN
	Commingled 2-wire Local Loop Zone 3		3	XDV2X	UEAL2	36.87	108.76	35.47	72.94	10.86						
	Commingled 4-wire Local Loop Zone 1		1	XDV6X	UEAL4	21.98	108.76	35.47	72.94	10.86						
	Commingled 4-wire Local Loop Zone 2		2	XDV6X	UEAL4	32.93	108.76	35.47	72.94	10.86						
	Commingled 4-wire Local Loop Zone 3		3	XDV6X	UEAL4	54.99	108.76	35.47	72.94	10.86						
	Commingled 56kbps Local Loop Zone 1		1	XDD4X	UDL56	27.68	108.76	35.47	72.94	10.86						
	Commingled 56kbps Local Loop Zone 2		2	XDD4X	UDL56	41.47	108.76	35.47	72.94	10.86						
	Commingled 56kbps Local Loop Zone 3		3	XDD4X	UDL56	69.24	108.76	35.47	72.94	10.86						
	Commingled 64kbps Local Loop Zone 1		1	XDD4X	UDL64	27.68	108.76	35.47	72.94	10.86						
	Commingled 64kbps Local Loop Zone 2		2	XDD4X	UDL64	41.47	108.76	35.47	72.94	10.86						
	Commingled 64kbps Local Loop Zone 3		3	XDD4X	UDL64	69.24	108.76	35.47	72.94	10.86						
	Commingled ISDN Local Loop Zone 1		1	XDD4X	U1L2X	19.77	108.76	35.47	72.94	10.86						
	Commingled ISDN Local Loop Zone 2		2	XDD4X	U1L2X	29.63	108.76	35.47	72.94	10.86						
	Commingled ISDN Local Loop Zone 3		3	XDD4X	U1L2X	49.47	108.76	35.47	72.94	10.86						
	Commingled DS1 COCI		Ŭ	XDH1X	UC1D1	17.58	5.70	4.42	72.54	10.00						
+	Commingled DS1 Interoffice Channel Facility Termination			XDH1X	U1TF1	77.86	171.24	113.12	70.07	30.90						
+	Commingled DS1 Interoffice Channel per mile			XDH1X XDH1X	1L5XX	0.3562	171.24	113.12	70.07	30.90						
	Commingled DS1 Interoffice Chariner per mile Commingled DS1/DS0 channelSystem			XDH1X	MQ1	80.77	105.76	14.48	3.04	2.74	 	-				-
			1												ļ	
-	Commingled DS1 Local Loop Zone 1			XDH1X	USLXX	51.38	228.40 228.40	161.74	79.87 79.87	24.88						
-	Commingled DS1 Local Loop Zone 2		2	XDH1X	USLXX	76.98		161.74		24.88	ļ	ļ				-
	Commingled DS1 Local Loop Zone 3		3	XDH1X	USLXX	128.54	228.40	161.74	79.87	24.88						
	Commingled DS3 Local Loop Facility Termination			HFQC6	UE3PX	374.24	1,260.47	628.84	106.78	45.24						
	Commingled DS3/STS-1 Local Loop per mile			HFQC6, HFRST	1L5ND	9.19										
	Commingled STS-1 Local Loop Facility Termination			HFRST	UDLS1	389.35	1,260.47	628.84	79.87	24.88						
	Commingled DS3/DS1 channelSystem			HFQC6	MQ3	222.98	156.02	49.41	17.12	6.77						
	Commingled DS3 Interoffice Channel Facility Termination			HFQC6	U1TF3	848.99	482.01	153.81	64.43	35.43						
	Commingled DS3 Interoffice Channel per mile			HFQC6	1L5XX	2.34										
	Commingled STS-1Interoffice Channel Facility Termination			HFRST	U1TFS	849.30	482.01	153.81	64.43	35.43						
	Commingled STS-1Interoffice Channel per mile			HFRST	1L5XX	2.34										
	Commingled Dark Fiber - Interoffice Transport, Per Four Fiber															
	Strands, Per Route Mile Or Fraction Thereof			HEQDL	1L5DF	28.74										
	Commingled Dark Fiber - Interoffice Transport, Per Four Fiber															
	Strands, Per Route Mile Or Fraction Thereof			HEQDL	UDF14		1,121.00	153.19	580.26	357.17						
	UNE to Commingled Conversion Tracking			XDH1X, HFQC6	CMGUN	0.00	0.00	0.00	0.00	0.00						
	SPA to Commingled Conversion Tracking			XDH1X, HFQC6	CMGSP	0.00	0.00	0.00	0.00	0.00						
LNP Query Ser				,					0.00							
1	LNP Charge Per query					0.0009277	1					1				
 	LNP Service Establishment Manual	1		†	1	0.0000211	23.60	13.83	23.60	12.71	1	1	1	t	l	t
 	LNP Service Provisioning with Point Code Establishment	1			+		1,119.00	571.71	1,119.00	571.71	1	1		-		—
911 PBX LOCA		1	<u> </u>	† 	+	1	1,110.00	3/1.//	1,110.00	3/ 1.//	 	 	1	1	1	
	X LOCATE DATABASE CAPABILITY	1	·	1	1	1	·				L	L	1	1	1	
91170	Service Establishment per CLEC per End User Account	1	1	9PBDC	9PBEU		1,706,00					I	1		1	
	Changes to TN Range or Customer Profile	1		9PBDC	9PBEU	1	170.69					-	1	1	+	
	Per Telephone Number (Monthly)	1		9PBDC	9PBMM	0.07	170.09		_		1	1	1		1	
 		1		9PBDC	9PBPC	0.07	501.06		-		-		-	-	-	
	Change Company (Service Provider) ID	1				101.00	00.106					 	 		 	
	PBX Locate Service Support per CLEC (Monthlt)	-		9PBDC	9PBMR	191.92	00.00				 	1	1	-	1	
044.55	Service Order Charge	1	L	9PBDC	9PBSC	I .	23.20		1		1	1	1	1	I	<u> </u>
	X LOCATE TRANSPORT COMPONENT															
See At	13	_		1						1					1	1
	1	1	<u> </u>	L									!		ļ	!
Note: F	Rates displaying an "I" in Interim column are interim as a result o	t a Comr	nissior	order.							1	1		1	l	1

JNBUNDLEI	D NETWORK ELEMENTS - Alabama												Attachmen	t: 2 Exh. B		
CATEGORY	RATE ELEMENTS	Interi m	Zone	BCS	USOC			RATES (\$)				Submitted	Incremental		Incremental Charge - Manual Svc Order vs. Electronic- Disc 1st	Charge
					+		Nonre	curring	Nonrecurrin	a Disconnect			oss	Rates (\$)		
						Rec	First	Add'l	First	Add'l	SOMEC	SOMAN		SOMAN	SOMAN	SOMAN
								7144		7.44	0020					
INBUNDLED E	XCHANGE ACCESS LOOP															
2-WIRE	HIGH BIT RATE DIGITAL SUBSCRIBER LINE (HDSL) COMPA	TIBLE I	OOP													
	2 Wire Unbundled HDSL Loop including manual service inquiry															
	& facility reservation - Zone 1		1	UHL	UHL2X	10.05										
	2 Wire Unbundled HDSL Loop including manual service inquiry															
	& facility reservation - Zone 2		2	UHL	UHL2X	11.70										
	2 Wire Unbundled HDSL Loop including manual service inquiry		_													
	& facility reservation - Zone 3		3	UHL	UHL2X	13.16				+	1					
	2 Wire Unbundled HDSL Loop without manual service inquiry and facility reservation - Zone 1		1	UHL	UHL2W	10.05										
	2 Wire Unbundled HDSL Loop without manual service inquiry			OI IL	UI ILZVV	10.05			t	1	 		1			
	and facility reservation - Zone 2		2	UHL	UHL2W	11.70			1	1						
	2 Wire Unbundled HDSL Loop without manual service inquiry			0.12	0											
	and facility reservation - Zone 3		3	UHL	UHL2W	13.16										
4-WIRE	HIGH BIT RATE DIGITAL SUBSCRIBER LINE (HDSL) COMPA	TIBLE I	OOP													
	4 Wire Unbundled HDSL Loop including manual service inquiry															
	and facility reservation - Zone 1		1	UHL	UHL4X	16.04										
	4-Wire Unbundled HDSL Loop including manual service inquiry															
	and facility reservation - Zone 2		2	UHL	UHL4X	17.89										
	4-Wire Unbundled HDSL Loop including manual service inquiry															
	and facility reservation - Zone 3		3	UHL	UHL4X	17.54										
	4-Wire Unbundled HDSL Loop without manual service inquiry															
	and facility reservation - Zone 1		1	UHL	UHL4W	16.04										
	4-Wire Unbundled HDSL Loop without manual service inquiry and facility reservation - Zone 2		2	UHL	UHL4W	17.89										
	4-Wire Unbundled HDSL Loop without manual service inquiry			UHL	UHL4VV	17.89			-	+	1					
	and facility reservation - Zone 3		3	UHL	UHL4W	17.54										
4-WIRE	DS1 DIGITAL LOOP			OTIL	OTILATIV	17.04										
	4-Wire DS1 Digital Loop - Zone 1		1	USL	USLXX	94.93										
	4-Wire DS1 Digital Loop - Zone 2			USL	USLXX	177.31										
	4-Wire DS1 Digital Loop - Zone 3		3	USL	USLXX	361.70										
IGH CAPACIT	Y UNBUNDLED LOCAL LOOP															
	High Capacity Unbundled Local Loop - DS3 - Per Mile per															
	month			UE3	1L5ND	9.64										
	High Capacity Unbundled Local Loop - DS3 - Facility															
	Termination per month			UE3	UE3PX	308.98										ļ
	High Capacity Unbundled Local Loop - STS-1 - Per Mile per		1	IIDI ev	11 END	0.04			1	1						
	month		-	UDLSX	1L5ND	9.64			 	+	 					-
	High Capacity Unbundled Local Loop - STS-1 - Facility Termination per month			UDLSX	UDLS1	367.80			1	1						
INBUNDI ED D	DEDICATED TRANSPORT		 	ODLOA	UDLUI	30.100			 	+	<u> </u>					
	OFFICE CHANNEL - DEDICATED TRANSPORT		1		+ -				†	+	 					
	Interoffice Channel - Dedicated Channel - DS1 - Per Mile per				+ +				†	+	1		1			†
	month		1	U1TD1	1L5XX	0.21			1	1						
	Interoffice Channel - Dedicated Tranport - DS1 - Facility												1			
	Termination		1	U1TD1	U1TF1	69.18			I							
	Interoffice Channel - Dedicated Transport - DS3 - Per Mile per															
	month			U1TD3	1L5XX	4.70					ļ					
	Interoffice Channel - Dedicated Transport - DS3 - Facility			<u> </u>	I 7				_	1						
	Termination per month		<u> </u>	U1TD3	U1TF3	809.05				_	ļ					ļ
	Interoffice Channel - Dedicated Transport - STS-1 - Per Mile per		1	114704	41.500	4 ===			I							1
	month		<u> </u>	U1TS1	1L5XX	4.70			-	+	ļ		ļ			
	Interoffice Channel - Dedicated Transport - STS-1 - Facility		1	LIATOA	LIATEO	000 50			1	1						
LINIDITA	Termination DLED DARK FIBER - Stand Alone or in Combination			U1TS1	U1TFS	806.58			 	1	 					
UNBUN	Dark Fiber - Stand Alone or in Combination Dark Fiber - Interoffice Transport, Per Four Fiber Strands, Per				+			-	 	+	 		1			
	Route Mile Or Fraction Thereof			UDF, UDFCX	1L5DF	25.69			1	1						
	TENDED LINK (EELs)		-	ODI, ODI OA	ILJUI	20.09			 	1	1		-			

Version: 4Q06 Standard ICA 11/30/06

UNBUND	LED NETWORK ELEMENTS - Alabama												Attachmen	t: 2 Exh. B		
												Svc Order Submitted		Incremental Charge -	Incremental	Incrementa Charge -
											Elec				Charge - Manual Svc	
CATEGORY	RATE ELEMENTS	Interi	Zone	BCS	usoc			RATES (\$)								Order vs.
OAT LOOK	NATE ELEMENTO	m	20110	500	0000			π. Ευ (ψ)			per LSR	per LSR	Order vs.	Order vs.	Order vs.	
													Electronic-	Electronic-		Electronic
													1st	Add'l	Disc 1st	Disc Add'
						Rec		curring		g Disconnect				Rates (\$)	•	
							First	Add'l	First	Add'l	SOMEC	SOMAN	SOMAN	SOMAN	SOMAN	SOMAN
	TE: The monthly recurring and non-recurring charges below will															
	ΓΕ: The monthly recurring and the Switch-As-Is Charge and not t					UNE combination	ons provisio	ned as ' Current	ly Combined'	Network Eleme	ents.					
EXT	ENDED 4-WIRE DS1 DIGITAL EXTENDED LOOP WITH DEDICAT	ED DS1	INTER	ROFFICE TRANSPOR	₹T											
	4-Wire DS1 Digital Loop in Combination - Zone 1		1	UNC1X	USLXX	94.93										
	4-Wire DS1 Digital Loop in Combination - Zone 2		2	UNC1X	USLXX	177.31										
	4-Wire DS1 Digital Loop in Combination - Zone 3		3	UNC1X	USLXX	361.70										
	Interoffice Transport - Dedicated - DS1 combination - Per Mile															
	per month			UNC1X	1L5XX	0.21										
	Interoffice Transport - Dedicated - DS1 combination - Facility															
	Termination per month			UNC1X	U1TF1	69.18										
EX1	ENDED DS3 DIGITAL EXTENDED LOOP WITH DEDICATED DS3	INTERC	OFFICE	TRANSPORT												
	DS3 Local Loop in combination - per mile per month			UNC3X	1L5ND	9.54										
	DS3 Local Loop in combination - Facility Termination per month			UNC3X	UE3PX	355.33										
	Interoffice Transport - Dedicated - DS3 - Per Mile per month			UNC3X	1L5XX	4.70										
	Interoffice Transport - Dedicated - DS3 combination - Facility															
	Termination per month			UNC3X	U1TF3	809.05										
EXT	ENDED STS-1 DIGITAL EXTENDED LOOP WITH DEDICATED ST	S-1 INT	EROF	FICE TRANSPORT												
	STS-1 Local Loop in combination - per mile per month			UNCSX	1L5ND	9.54										
	STS-1 Local Loop in combination - Facility Termination per															
	month			UNCSX	UDLS1	367.80										
	Interoffice Transport - Dedicated - STS-1 combination - per mile												_			
	per month .			UNCSX	1L5XX	4.70		1							1	
	Interoffice Transport - Dedicated - STS-1 combination - Facility															
	Termination per month			UNCSX	U1TFS	806.58										1

Version: 4Q06 Standard ICA

11/30/06

UNBUNDLI	ED NETWORK ELEMENTS - Florida												Attachmen	t: 2 Exh. B		
CATEGORY	RATE ELEMENTS	Interi m	Zone	BCS	USOC			RATES (\$)				Svc Order Submitted Manually per LSR	Incremental Charge - Manual Svc Order vs. Electronic- 1st	Incremental Charge - Manual Svc Order vs. Electronic- Add'I	Incremental Charge - Manual Svc Order vs. Electronic- Disc 1st	Charge -
						Rec		curring		g Disconnect				Rates (\$)		T
					-		First	Add'l	First	Add'l	SOMEC	SOMAN	SOMAN	SOMAN	SOMAN	SOMAN
INRUNDI ED	EXCHANGE ACCESS LOOP															+
	RE HIGH BIT RATE DIGITAL SUBSCRIBER LINE (HDSL) COMPA	TIBLE	LOOP		+						+					+
	2 Wire Unbundled HDSL Loop including manual service inquiry							İ		İ						†
	& facility reservation - Zone 1		1	UHL	UHL2X	8.30										
	2 Wire Unbundled HDSL Loop including manual service inquiry		_													
	& facility reservation - Zone 2		2	UHL	UHL2X	11.80										
	2 Wire Unbundled HDSL Loop including manual service inquiry & facility reservation - Zone 3		3	UHL	UHL2X	20.94										
	2 Wire Unbundled HDSL Loop without manual service inquiry		-	OFF	OTILEX	20.34					+					+
	and facility reservation - Zone 1		1	UHL	UHL2W	8.30										
	2 Wire Unbundled HDSL Loop without manual service inquiry															
	and facility reservation - Zone 2		2	UHL	UHL2W	11.80										
	2 Wire Unbundled HDSL Loop without manual service inquiry															
4-W/IE	and facility reservation - Zone 3 RE HIGH BIT RATE DIGITAL SUBSCRIBER LINE (HDSL) COMPA	TIDIE	3	UHL	UHL2W	20.94					-					+
4-4411	4 Wire Unbundled HDSL Loop including manual service inquiry	TIBLE	LOOF		+						+					+
	and facility reservation - Zone 1		1	UHL	UHL4X	12.49										
	4-Wire Unbundled HDSL Loop including manual service inquiry															
	and facility reservation - Zone 2		2	UHL	UHL4X	17.76										
	4-Wire Unbundled HDSL Loop including manual service inquiry		_													
	and facility reservation - Zone 3		3	UHL	UHL4X	31.50										-
	4-Wire Unbundled HDSL Loop without manual service inquiry and facility reservation - Zone 1		1	UHL	UHL4W	12.49										
	4-Wire Unbundled HDSL Loop without manual service inquiry		<u> </u>	OTIL	OTILATO	12.40										+
	and facility reservation - Zone 2		2	UHL	UHL4W	17.76										
	4-Wire Unbundled HDSL Loop without manual service inquiry															
	and facility reservation - Zone 3		3	UHL	UHL4W	31.50										
4-WIR	RE DS1 DIGITAL LOOP		1		1101101	24.05										
	4-Wire DS1 Digital Loop - Zone 1 4-Wire DS1 Digital Loop - Zone 2			USL	USLXX	81.35 115.62					-					+
	4-Wire DS1 Digital Loop - Zone 3			USL	USLXX	205.15					+					+
HIGH CAPAC	CITY UNBUNDLED LOCAL LOOP			002	002,01	200.10										†
	High Capacity Unbundled Local Loop - DS3 - Per Mile per															
	month			UE3	1L5ND	12.56										
	High Capacity Unbundled Local Loop - DS3 - Facility															
	Termination per month High Capacity Unbundled Local Loop - STS-1 - Per Mile per			UE3	UE3PX	444.91		-		-						-
	month			UDLSX	1L5ND	12.56										
	High Capacity Unbundled Local Loop - STS-1 - Facility				1											†
	Termination per month			UDLSX	UDLS1	490.59										
	DEDICATED TRANSPORT															1
INTE	ROFFICE CHANNEL - DEDICATED TRANSPORT Interoffice Channel - Dedicated Channel - DS1 - Per Mile per															+
	month			U1TD1	1L5XX	0.21										
	Interoffice Channel - Dedicated Tranport - DS1 - Facility			OTIDI	TESTON	0.21										+
	Termination			U1TD1	U1TF1	101.71										
	Interoffice Channel - Dedicated Transport - DS3 - Per Mile per															
	month			U1TD3	1L5XX	4.45										4
	Interoffice Channel - Dedicated Transport - DS3 - Facility		1	LIATES	U1TF3	1001.00		1		1						
	Termination per month Interoffice Channel - Dedicated Transport - STS-1 - Per Mile per	 	 	U1TD3	UTIF3	1231.65		1	+	1	1					+
	month			U1TS1	1L5XX	4.45		1		1						
	Interoffice Channel - Dedicated Transport - STS-1 - Facility					10		1	1	1						<u> </u>
	Termination			U1TS1	U1TFS	1214.40										
UNBL	JNDLED DARK FIBER - Stand Alone or in Combination							ļ		ļ						
	Dark Fiber - Interoffice Transport, Per Four Fiber Strands, Per			UDF, UDFCX	1L5DF	30.88		1		1						
I I	Route Mile Or Fraction Thereof EXTENDED LINK (EELs)			UDF, UDFCX	ILDUF	30.88				l						1

Version: 4Q06 Standard ICA 11/30/06

UNBUNDL	ED NETWORK ELEMENTS - Florida												Attachmen	t: 2 Exh. B		
											Svc Order	Svc Order	Incremental	Incremental	Incremental	Incrementa
											Submitted	Submitted	Charge -	Charge -	Charge -	Charge -
		Interi									Elec	Manually	Manual Svc	Manual Svc	Manual Svc	Manual Sv
CATEGORY	RATE ELEMENTS	m	Zone	BCS	USOC			RATES (\$)			per LSR	per LSR	Order vs.	Order vs.	Order vs.	Order vs.
											1 '		Electronic-	Electronic-	Electronic-	Electronic
													1st	Add'l	Disc 1st	Disc Add'l
						I	Nonre	curring	Nonrecurrin	g Disconnect			oss	Rates (\$)		
						Rec	First	Add'l	First	Add'l	SOMEC	SOMAN	SOMAN	SOMAN	SOMAN	SOMAN
NOTE	The monthly recurring and non-recurring charges below will	annly a	nd the	Switch-As-Is Chara	e will not ann	oly for LINE com						JONAN	JOHAN	JONAN	JOHIAN	JOHIAN
	: The monthly recurring and the Switch-As-Is Charge and not t															1
	NDED 4-WIRE DS1 DIGITAL EXTENDED LOOP WITH DEDICAT					THE COMBINAL	ono provisioi	Ca as Garrent	l combined	THOUND IN LIGHT	1					
EXT	4-Wire DS1 Digital Loop in Combination - Zone 1			UNC1X	TUSLXX	81.35				1	1					1
	4-Wire DS1 Digital Loop in Combination - Zone 2			UNC1X	USLXX	115.62					1					
	4-Wire DS1 Digital Loop in Combination - Zone 3			UNC1X	USLXX	205.15										
	Interoffice Transport - Dedicated - DS1 combination - Per Mile		Ŭ	0110174	COLU	200.10										
	per month			UNC1X	1L5XX	0.21										
	Interoffice Transport - Dedicated - DS1 combination - Facility			0.1.0.1.1	120701	0.2.					1					
	Termination per month			UNC1X	U1TF1	101.71										
EXTE	ENDED DS3 DIGITAL EXTENDED LOOP WITH DEDICATED DS3	INTERC														
	DS3 Local Loop in combination - per mile per month		1	UNC3X	1L5ND	12.56										
	DS3 Local Loop in combination - Facility Termination per month			UNC3X	UE3PX	444.91										
	Interoffice Transport - Dedicated - DS3 - Per Mile per month			UNC3X	1L5XX	4.45										
	Interoffice Transport - Dedicated - DS3 combination - Facility															
	Termination per month			UNC3X	U1TF3	1231.65										
EXTE	NDED STS-1 DIGITAL EXTENDED LOOP WITH DEDICATED ST	S-1 INT	EROF	ICE TRANSPORT												
	STS-1 Local Loop in combination - per mile per month			UNCSX	1L5ND	12.56										
	STS-1 Local Loop in combination - Facility Termination per		1													
	month			UNCSX	UDLS1	490.59										
	Interoffice Transport - Dedicated - STS-1 combination - per mile															
	per month			UNCSX	1L5XX	4.45										
	Interoffice Transport - Dedicated - STS-1 combination - Facility															
	Termination per month			UNCSX	U1TFS	1214.40										

CATEGORY UNBUNDLED EXCHANG 2-WIRE HIGH BIT 2 Wire Un 8 facility r 2 Wire Un 8 facility r 2 Wire Un 8 facility r 2 Wire Un 9 facility r 2 Wire Un 1 and facilit 2 Wire Un 1 and facilit 4 Wire Un 1 and facilit 4 -Wire Un 1 and facilit 5 -Wire Un 1 and facilit 6 -Wire Un 1	BIT RATE DIGITAL SUBSCRIBER LINE (HDSL) COMP Unbundled HDSL Loop including manual service inquiry y reservation - Zone 1 Unbundled HDSL Loop including manual service inquiry y reservation - Zone 2 Unbundled HDSL Loop including manual service inquiry y reservation - Zone 3		Zone	BCS	USOC			RATES (\$)			Svc Order Submitted Elec	Submitted	Attachment Incremental Charge - Manual Svc		Charge -	Charge -
2-WIRE HIGH BIT 2 Wire Un & facility r 2 Wire Un & facility r 2 Wire Un & facility r 2 Wire Un and facilit 2 Wire Un and facilit 4 Wire Un and facilit 4-Wire DS 4-Wire DS	BIT RATE DIGITAL SUBSCRIBER LINE (HDSL) COMP Unbundled HDSL Loop including manual service inquiry y reservation - Zone 1 Unbundled HDSL Loop including manual service inquiry y reservation - Zone 2 Unbundled HDSL Loop including manual service inquiry y reservation - Zone 3						Nonro	curring	Nonrocurrin	g Disconnect	per LSR	per LSR	Order vs. Electronic- 1st	Order vs. Electronic- Add'l Rates (\$)	Order vs. Electronic- Disc 1st	Manual Svo Order vs. Electronic- Disc Add'l
2-WIRE HIGH BIT	BIT RATE DIGITAL SUBSCRIBER LINE (HDSL) COMP Unbundled HDSL Loop including manual service inquiry y reservation - Zone 1 Unbundled HDSL Loop including manual service inquiry y reservation - Zone 2 Unbundled HDSL Loop including manual service inquiry y reservation - Zone 3					Rec	First	Add'l	First	Add'I	SOMEC	SOMAN	SOMAN	SOMAN	SOMAN	SOMAN
2-WIRE HIGH BIT 2 Wire Un & facility r 2 Wire Un & facility r 2 Wire Un & facility r 2 Wire Un and facilit 2 Wire Un and facilit 4 Wire Un and facilit 4-Wire Un and facilit 4-Wire Un and facilit 4-Wire Un and facilit 4-Wire Un and facilit 4-Wire Un and facilit 4-Wire Un and facilit 4-Wire Un and facilit 4-Wire Un and facilit 4-Wire Un and facilit 4-Wire Un and facilit 4-Wire Un and facilit 4-Wire Un and facilit 4-Wire Un and facilit 4-Wire Un and facilit 4-Wire Un and facilit 4-Wire Un and facilit 4-Wire DS HIGH CAPACITY UNBUN High Cap- Terminatic High Cap- Terminatic UNBUNDLED DEDICATE INTEROFFICE CI Interoffice Interoffice Interoffice Interoffice Interoffice Interoffice Interoffice	BIT RATE DIGITAL SUBSCRIBER LINE (HDSL) COMP Unbundled HDSL Loop including manual service inquiry y reservation - Zone 1 Unbundled HDSL Loop including manual service inquiry y reservation - Zone 2 Unbundled HDSL Loop including manual service inquiry y reservation - Zone 3						1 1130	Addi	1 1130	Addi	COMILO	COMPAR	COMPAR	COMPAR	COMPAR	COMPAR
2 Wire Un & facility r 2 Wire Un & facility r 2 Wire Un & facility r 2 Wire Un & facility r 2 Wire Un and facilit 2 Wire Un and facilit 2 Wire Un and facilit 4-Wire Un and facilit 4-Wire Un and facilit 4-Wire Un and facilit 4-Wire Un and facilit 4-Wire Un and facilit 4-Wire Un and facilit 4-Wire Un and facilit 4-Wire Un and facilit 4-Wire Un and facilit 4-Wire Un and facilit 4-Wire Un and facilit 4-Wire Un and facilit 4-Wire Un and facilit 4-Wire DS HIGH CAPACITY UNBUN High Cap month High Cap Terminatic High Cap Terminatic UNBUNDLED DEDICATE INTEROFFICE CI Interoffice Interof	Unbundled HDSL Loop including manual service inquiry y reservation - Zone 1 Unbundled HDSL Loop including manual service inquiry y reservation - Zone 2 Unbundled HDSL Loop including manual service inquiry y reservation - Zone 3		1													
& facility r 2 Wire Un & facility r 2 Wire Un & facility r 2 Wire Un & facility r 2 Wire Un and facilit 2 Wire Un and facilit 4-Wire Un and facilit 4-Wire Un and facilit 4-Wire Un and facilit 4-Wire Un and facilit 4-Wire Un and facilit 4-Wire Un and facilit 4-Wire Un and facilit 4-Wire Un and facilit 4-Wire Un and facilit 4-Wire Un and facilit 4-Wire Un and facilit 4-Wire Un and facilit 4-Wire Un and facilit 4-Wire DS HIGH CAPACITY UNBUM High CAP Terminatic High Cap month High Cap Terminatic UNBUNDLED DEDICATE INTEROFFICE CI Interoffice Int	y reservation - Zone 1 Unbundled HDSL Loop including manual service inquiry y reservation - Zone 2 Unbundled HDSL Loop including manual service inquiry y reservation - Zone 3		LOOP													
2 Wire Un & facility r 2 Wire Un & facility r 2 Wire Un and facilit 2 Wire Un and facilit 2 Wire Un and facilit 4 Wire Un and facilit 4-Wire DS A-Wi	Unbundled HDSL Loop including manual service inquiry y reservation - Zone 2 Unbundled HDSL Loop including manual service inquiry y reservation - Zone 3															
& facility r 2 Wire Un & facility r 2 Wire Un and facilit 2 Wire Un and facilit 2 Wire Un and facilit 4-WIRE HIGH BIT 4-Wire Un and facilit 4-Wire Un and facilit 4-Wire Un and facilit 4-Wire Un and facilit 4-Wire Un and facilit 4-Wire Un and facilit 4-Wire Un and facilit 4-Wire Un and facilit 4-Wire Un and facilit 4-Wire Un and facilit 4-Wire Un and facilit 4-Wire Un and facilit 4-Wire Un and facilit 4-Wire Un and facilit 4-Wire Un and facilit 4-Wire DS 1-Wire D	y reservation - Zone 2 Unbundled HDSL Loop including manual service inquiry y reservation - Zone 3	I	1	UHL	UHL2X	9.06								ļ	<u> </u>	
2 Wire Un & facility r 2 Wire Un and facilit 2 Wire Un and facilit 2 Wire Un and facilit 2 Wire Un and facilit 4-Wire Un and facilit 4-Wire Un and facilit 4-Wire Un and facilit 4-Wire Un and facilit 4-Wire Un and facilit 4-Wire Un and facilit 4-Wire Un and facilit 4-Wire Un and facilit 4-Wire Un and facilit 4-Wire Un and facilit 4-Wire Un and facilit 4-Wire Un and facilit 4-Wire DS HIGH CAPACITY UNBUN High CAP month High CAP month High CAP month High CAP Terminatic UNBUNDLED DEDICATE INTEROFFICE CI Interoffice Intero	Unbundled HDSL Loop including manual service inquiry y reservation - Zone 3	1 .				40.45					1		, ,		1 '	
& facility r 2 Wire Un and facilit 2 Wire Un and facilit 2 Wire Un and facilit 4 Wire Un and facilit 4-Wire Un and facilit 4-Wire Un and facilit 4-Wire Un and facilit 4-Wire Un and facilit 4-Wire Un and facilit 4-Wire Un and facilit 4-Wire Un and facilit 4-Wire Un and facilit 4-Wire Un and facilit 4-Wire Un and facilit 4-Wire Un and facilit 4-Wire Un and facilit 4-Wire Un and facilit 4-Wire Un and facilit 4-Wire DS HIGH CAPACITY UNBUN High Cap- Terminatic High Cap- Terminatic UNBUNDLED DEDICATE INTEROFFICE CI Interoffice Interof	y reservation - Zone 3	- 1	2	UHL	UHL2X	10.45								·		
2 Wire Un and facilit 2 Wire Un and facilit 2 Wire Un and facilit 4-Wire Un and facilit 4-Wire Un and facilit 4-Wire Un and facilit 4-Wire Un and facilit 4-Wire Un and facilit 4-Wire Un and facilit 4-Wire Un and facilit 4-Wire Un and facilit 4-Wire Un and facilit 4-Wire Un and facilit 4-Wire Un and facilit 4-Wire Un and facilit 4-Wire Un and facilit 4-Wire DS 1-Wi			3	UHL	UHL2X	16.65								l '		
and facilit 2 Wire Un and facilit 2 Wire Un and facilit 4-WIRE HIGH BIT 4 Wire Un and facilit 4-Wire Un and facilit 4-Wire Un and facilit 4-Wire Un and facilit 4-Wire Un and facilit 4-Wire Un and facilit 4-Wire Un and facilit 4-Wire Un and facilit 4-Wire Un and facilit 4-Wire Un and facilit 4-Wire Un and facilit 4-Wire DS HIGH CAPACITY UNBUM High CAPACITY UNBUM High CAPACITY UNBUM High CAPACITY UNBUM High CAPACITY UNBUM High CAPACITY UNBUM HIGH CAPACITY UNBUM HI	Unbundled HDSL Loop without manual service inquiry	+ '-	3	OTIL	OTILEX	10.03									\vdash	
2 Wire Un and facilit 4-Wire In and facilit 4-Wire Un and facilit 4-Wire Un and facilit 4-Wire Un and facilit 4-Wire Un and facilit 4-Wire Un and facilit 4-Wire Un and facilit 4-Wire Un and facilit 4-Wire Un and facilit 4-Wire Un and facilit 4-Wire In and facilit	ility reservation - Zone 1	1	1	UHL	UHL2W	9.06								l '		
2 Wire Un and facilit 4-Wire Un and facilit 4-Wire Un and facilit 4-Wire Un and facilit 4-Wire Un and facilit 4-Wire Un and facilit 4-Wire Un and facilit 4-Wire Un and facilit 4-Wire Un and facilit 4-Wire Un and facilit 4-Wire Un and facilit 4-Wire Un and facilit 4-Wire DS 1 Didi 14-Wire DS 1 Didi 14-Wire DS 1 Didi 15-Wire DS 1-Wire D	Unbundled HDSL Loop without manual service inquiry															
and facilit 4-WIRE HIGH BII 4-Wire Un and facilit 4-Wire Un and facilit 4-Wire Un and facilit 4-Wire Un and facilit 4-Wire Un and facilit 4-Wire Un and facilit 4-Wire Un and facilit 4-Wire Un and facilit 4-Wire DS 4-Wire DS 4-Wire DS 4-Wire DS HIGH CAPACITY UNBUM High Capamonth High Capamonth High Capamonth High Capamonth High Capamonth High Capamonth High Capamonth High Capamonth High Capamonth High Capamonth High Capamonth High Capamonth High Capamonth High Capamonth High Capamonth High Capamonth High Capamonth High Capamonth	ility reservation - Zone 2	1	2	UHL	UHL2W	10.45								<u> </u>	<u> </u>	
4-WIRE HIGH BIT 4 Wire Un and facilit 4-Wire Un and facilit 4-Wire Un and facilit 4-Wire Un and facilit 4-Wire Un and facilit 4-Wire Un and facilit 4-Wire Un and facilit 4-Wire Un and facilit 4-Wire DS DIGI 4-Wire DS 4-Wire DS 4-Wire DS 4-Wire DS HIGH CAPACITY UNBUN High Capanonth High Capanonth High Capanonth High Capanonth High Capanonth High Capanonth High Capanonth High Capanonth High Capanonth High Capanonth High Capanonth High Capanonth High Capanonth High Capanonth	Unbundled HDSL Loop without manual service inquiry															
4 Wire Un and facilit 4-Wire Un and facilit 4-Wire Un and facilit 4-Wire Un and facilit 4-Wire Un and facilit 4-Wire Un and facilit 4-Wire Un and facilit 4-Wire Un and facilit 4-Wire DS 10-IIIIIIIIIIIIIIIIIIIIIIIIIIIIIIIIIIII	ility reservation - Zone 3	I	3	UHL	UHL2W	16.65									 '	
and facilit 4-Wire Un and facilit 4-Wire Un and facilit 4-Wire Un and facilit 4-Wire Un and facilit 4-Wire Un and facilit 4-Wire Un and facilit 4-Wire Un and facilit 4-Wire DS1 Dicil 4-Wire DS Dicil 4-Wire DS 4-Wire DS HIGH CAPACITY UNBUM High Capmonth High Capmonth High Capmonth High Capmonth High Capmonth High Capmonth High Capmonth High Capmonth High Capmonth High Capmonth High Capmonth High Capmonth High Capmonth High Capmonth High Capmonth High Capmonth High Capmonth High Capmonth	BIT RATE DIGITAL SUBSCRIBER LINE (HDSL) COMP		LOOP											·	\vdash	
4-Wire Un and facilit 4-Wire Un and facilit 4-Wire Un and facilit 4-Wire Un and facilit 4-Wire Un and facilit 4-Wire Un and facilit 4-Wire Un and facilit 4-Wire DS 1 DIGI 4-Wire DS 4-Wire DS 1-Wir	Unbundled HDSL Loop including manual service inquiry illity reservation - Zone 1		1	UHL	UHL4X	11.95							,	l '		
and facilit 4-Wire Ur and facilit 4-Wire Ur and facilit 4-Wire Ur and facilit 4-Wire Ur and facilit 4-Wire Ur and facilit 4-Wire DS 4-Wire DS 4-Wire DS 4-Wire DS 4-Wire DS 1-Wi	Unbundled HDSL Loop including manual service inquiry	-	-	UNL	UNL4X	11.95					\vdash	.——+			\vdash	
4-Wire Ur and facilit 4-Wire Ur and facilit 4-Wire Ur and facilit 4-Wire Ur and facilit 4-Wire Ur and facilit 4-Wire DS 10id 14-Wire DS 10id 14-Wire DS 4-Wire DS 4-Wire DS 14-Wire DS 14-Wire DS 15-W	cility reservation - Zone 2	1	2	UHL	UHL4X	13.80							,	l '		
and facilit 4-Wire Un and facilit 4-Wire Un and facilit 4-Wire Un and facilit 4-Wire Un and facilit 4-Wire DS DIG 4-Wire DS 4-Wire DS 4-Wire DS HIGH CAPACITY UNBUM High Capamonth High Capamonth High Capamonth High Capamonth High Capamonth High Capamonth High Capamonth High Capamonth High Capamonth High Capamonth High Capamonth High Capamonth High Capamonth	Unbundled HDSL Loop including manual service inquiry		+	OTIL	OFFE	10.00										
4-Wire Ur and facilit 4-Wire Ur and facilit 4-Wire Ur and facilit 4-Wire Ur and facilit 4-Wire DS DIGI 4-Wire DS 4-Wire DS 4-Wire DS HIGH CAPACITY UNBUN High Capmonth Hig	ility reservation - Zone 3	1	3	UHL	UHL4X	21.93							,	l '		
4-Wire Un and facilit 4-Wire Un and facilit 4-Wire Un and facilit 4-Wire DS 1 DIG 4-Wire DS 4-Wire DS 4-Wire DS HIGH CAPACITY UNBUN High Capmonth High Capmo	Unbundled HDSL Loop without manual service inquiry															
and facilit 4-Wire Un and facilit 4-Wire DS1 DIGI 4-Wire DS 4-Wire DS 4-Wire DS HIGH CAPACITY UNBUN High Capmonth High Capmonth High Capmonth High Capmonth High Capmonth High Capmonth High Capmonth High Capmonth High Capmonth High Capmonth High Capmonth High Capmonth High Capmonth	ility reservation - Zone 1	- 1	1	UHL	UHL4W	11.95										
4-Wire Ur and facilit and facilit 4-Wire DS 1 Did 1 4-Wire DS 4-Wire DS 4-Wire DS HIGH CAPACITY UNBUN High Capmonth High Capmont	Unbundled HDSL Loop without manual service inquiry															
and facilit 4-WIRE DS1 Did 4-Wire DS 4-Wire DS 4-Wire DS 4-Wire DS HIGH CAPACITY UNBUM High Capmonth High Capmonth High Capmonth High Capmonth UNBUNDLED DEDICATE INTEROFFICE CI Interoffice month	ility reservation - Zone 2	ı	2	UHL	UHL4W	13.80										
4-WIRE DS1 DIGI 4-Wire DS 4-Wire DS 4-Wire DS 4-Wire DS HIGH CAPACITY UNBUN High Capp month High Capp Terminatic High Capp month High Capp month High Capp month High Capp month High Capp month High Capp month High Capp month High Capp month High Capp month High Capp month	Unbundled HDSL Loop without manual service inquiry					04.00							,	l '		
4-Wire DS 4-Wire DS 4-Wire DS 4-Wire DS HIGH CAPACITY UNBUN High Cap. month High Cap. Terminatic High Cap. month High Cap. month UNBUNDLED DEDICATE INTEROFFICE CI Interoffice month	cility reservation - Zone 3	<u> </u>	3	UHL	UHL4W	21.93								 '	\vdash	
4-Wire DS 4-Wire DS 4-Wire DS HIGH CAPACITY UNBUN High Cap- month High Cap- Terminatic High Cap- month High Cap- month UNBUNDLED DEDICATE INTEROFFICE CI Interoffice month	DS1 Digital Loop - Zone 1	-	1	USL	USLXX	56.82					 				$\vdash \vdash \vdash$	
4-Wire DS	DS1 Digital Loop - Zone 2			USL	USLXX	60.43										
HIGH CAPACITY UNBUN High Cap- month High Cap- Terminatic High Cap- month High Cap- month High Cap- Terminatic UNBUNDLED DEDICATE INTEROFFICE INTEROFFICE month	DS1 Digital Loop - Zone 3			USL	USLXX	78.66										
month High Cap. Terminatie High Cap. month High Cap. Terminatie UNBUNDLED DEDICATE INTEROFFICE CI Interoffice month																
High Cap. Terminatie High Cap. month High Cap. Terminatie UNBUNDLED DEDICATE INTEROFFICE CI Interoffice month	apacity Unbundled Local Loop - DS3 - Per Mile per													1		
Terminatic High Capi month High Capi Terminatic UNBUNDLED DEDICATE INTEROFFICE CI Interoffice month				UE3	1L5ND	13.11					oxdot			ļ		
High Capimonth High Capimonth UNBUNDLED DEDICATE INTEROFFICE Ci Interoffice month	apacity Unbundled Local Loop - DS3 - Facility												,	l '		
month High Cap: Terminatie UNBUNDLED DEDICATE INTEROFFICE CI Interoffice month	ation per month apacity Unbundled Local Loop - STS-1 - Per Mile per		_	UE3	UE3PX	297.21					\longmapsto				igwdot	
High Cap. Termination UNBUNDLED DEDICATE INTEROFFICE CI Interoffice month	apacity Unbundled Local Loop - 515-1 - Per Mile per			UDLSX	1L5ND	13.11							,	l '		
Terminatio UNBUNDLED DEDICATE INTEROFFICE CI Interoffice month	apacity Unbundled Local Loop - STS-1 - Facility	-	+	ODLOX	TESIND	13.11					 					
UNBUNDLED DEDICATE INTEROFFICE CI Interoffice month	ation per month			UDLSX	UDLS1	401.83								l '		
Interoffice month																
month	CHANNEL - DEDICATED TRANSPORT															
	ice Channel - Dedicated Channel - DS1 - Per Mile per													1		
Interoffice				U1TD1	1L5XX	0.1379								<u> </u>		
	ice Channel - Dedicated Tranport - DS1 - Facility			l							1		, ,		1 '	
Termination				U1TD1	U1TF1	40.17										ļ
	ice Channel - Dedicated Transport - DS3 - Per Mile per			U1TD3	1L5XX	3.02					1		, ,		1 '	
month Interoffice	ice Channel - Dedicated Transport - DS3 - Facility	-	1-	פטווט	ILOAA	3.02			1	-	 				\vdash	
	ation per month		1	U1TD3	U1TF3	401.83								I	1 '	
		- 	1		1	.550				1		- 				
month	ice Channel - Dedicated Transport - STS-1 - Per Mile per		1	U1TS1	1L5XX	3.02								I	1 '	
	ice Channel - Dedicated Transport - STS-1 - Per Mile per	i i	1													
Termination	ice Channel - Dedicated Transport - STS-1 - Per Mile per ice Channel - Dedicated Transport - STS-1 - Facility			U1TS1	U1TFS	421.39										
ENHANCED EXTENDED	ice Channel - Dedicated Transport - STS-1 - Facility		1													
	ice Channel - Dedicated Transport - STS-1 - Facility ation D LINK (EELs)		and the												1 '	<u></u>
NOTE: The mont	ice Channel - Dedicated Transport - STS-1 - Facility											·		1		1

UNBU	NDLE	D NETWORK ELEMENTS - Georgia												Attachmen	t: 2 Exh. B		
CATEG	ORY	RATE ELEMENTS	Interi m	Zone	BCS	usoc			RATES (\$)				Submitted Manually	Charge - Manual Svc Order vs.	Charge -	Charge - Manual Svc Order vs.	Incremental Charge - Manual Svc Order vs. Electronic- Disc Add'l
							_	Nonre	curring	Nonrecurrin	g Disconnect			oss	Rates (\$)		
							Rec	First	Add'l	First	Add'l	SOMEC	SOMAN	SOMAN	SOMAN	SOMAN	SOMAN
		4-Wire DS1 Digital Loop in Combination - Zone 1		1	UNC1X	USLXX	56.82										
		4-Wire DS1 Digital Loop in Combination - Zone 2		2	UNC1X	USLXX	60.43										
		4-Wire DS1 Digital Loop in Combination - Zone 3		3	UNC1X	USLXX	78.66										
		Interoffice Transport - Dedicated - DS1 combination - Per Mile															
		per month			UNC1X	1L5XX	0.1379										
		Interoffice Transport - Dedicated - DS1 combination - Facility															
		Termination per month			UNC1X	U1TF1	40.17										
	EXTEN	NDED DS3 DIGITAL EXTENDED LOOP WITH DEDICATED DS3	INTERC	FFICE	TRANSPORT												
		DS3 Local Loop in combination - per mile per month			UNC3X	1L5ND	13.11										
		DS3 Local Loop in combination - Facility Termination per month			UNC3X	UE3PX	297.21										
		Interoffice Transport - Dedicated - DS3 - Per Mile per month			UNC3X	1L5XX	3.02										
		Interoffice Transport - Dedicated - DS3 combination - Facility Termination per month			UNC3X	U1TF3	401.83										
	EXTEN	IDED STS-1 DIGITAL EXTENDED LOOP WITH DEDICATED ST	S-1 INT	EROF	ICE TRANSPORT												
		STS-1 Local Loop in combination - per mile per month			UNCSX	1L5ND	13.11										
		STS-1 Local Loop in combination - Facility Termination per month			UNCSX	UDLS1	401.83										
		Interoffice Transport - Dedicated - STS-1 combination - per mile per month			UNCSX	1L5XX	3.02										
		Interoffice Transport - Dedicated - STS-1 combination - Facility Termination per month			UNCSX	U1TFS	421.39										

UNBUNDLE	D NETWORK ELEMENTS - Kentucky												Attachmen	t: 2 Exh. B		
CATEGORY	RATE ELEMENTS	Interi m	Zone	BCS	USOC		Noon	RATES (\$)				Svc Order Submitted Manually per LSR	Incremental Charge - Manual Svc Order vs. Electronic- 1st	Incremental Charge - Manual Svc Order vs. Electronic- Add'I	Incremental Charge - Manual Svc Order vs. Electronic- Disc 1st	Charge -
					_	Rec	First	curring Add'l	First	g Disconnect Add'l	SOMEC	SOMAN	SOMAN	Rates (\$) SOMAN	SOMAN	SOMAN
					+		FIISL	Auu i	First	Auu i	SOWIEC	JOWAN	JOWAN	JOWAN	JOWAN	SOWAN
UNBUNDLED	EXCHANGE ACCESS LOOP								1	İ						
2-WIR	E HIGH BIT RATE DIGITAL SUBSCRIBER LINE (HDSL) COMPA	TIBLE	LOOP													
	2 Wire Unbundled HDSL Loop including manual service inquiry															
	& facility reservation - Zone 1		1	UHL	UHL2X	10.06										
	2 Wire Unbundled HDSL Loop including manual service inquiry					40.00										
	& facility reservation - Zone 2 2 Wire Unbundled HDSL Loop including manual service inquiry		2	UHL	UHL2X	10.99			+	-						<u> </u>
	& facility reservation - Zone 3		3	UHL	UHL2X	12.20										
	2 Wire Unbundled HDSL Loop without manual service inquiry		Ŭ	OTIL	OTILEX	12.20			-							
	and facility reservation - Zone 1		1	UHL	UHL2W	10.06										
	2 Wire Unbundled HDSL Loop without manual service inquiry															
	and facility reservation - Zone 2		2	UHL	UHL2W	10.99										
	2 Wire Unbundled HDSL Loop without manual service inquiry															
4 14/15	and facility reservation - Zone 3	TID! F	3	UHL	UHL2W	12.20										
4-WIR	E HIGH BIT RATE DIGITAL SUBSCRIBER LINE (HDSL) COMPA 4 Wire Unbundled HDSL Loop including manual service inquiry	IIBLE	LOOP		-				-		-					
	and facility reservation - Zone 1		1	UHL	UHL4X	16.04										
	4-Wire Unbundled HDSL Loop including manual service inquiry		-	OTIL	OFFICAN	10.04			+		+					
	and facility reservation - Zone 2	1	2	UHL	UHL4X	18.03										
	4-Wire Unbundled HDSL Loop including manual service inquiry															
	and facility reservation - Zone 3		3	UHL	UHL4X	19.53										
	4-Wire Unbundled HDSL Loop without manual service inquiry															
	and facility reservation - Zone 1		1	UHL	UHL4W	16.04			1							
	4-Wire Unbundled HDSL Loop without manual service inquiry					40.00										
	and facility reservation - Zone 2 4-Wire Unbundled HDSL Loop without manual service inquiry		2	UHL	UHL4W	18.03			+		-					
	and facility reservation - Zone 3		3	UHL	UHL4W	19.53										
4-WIR	E DS1 DIGITAL LOOP		<u> </u>	OTIL	OFFE	10.00			+							
	4-Wire DS1 Digital Loop - Zone 1		1	USL	USLXX	99.44										
	4-Wire DS1 Digital Loop - Zone 2			USL	USLXX	131.22										
	4-Wire DS1 Digital Loop - Zone 3		3	USL	USLXX	342.42										
HIGH CAPAC	ITY UNBUNDLED LOCAL LOOP								1							
	High Capacity Unbundled Local Loop - DS3 - Per Mile per			1150	41.5115	40.04										
	month High Capacity Unbundled Local Loop - DS3 - Facility			UE3	1L5ND	10.64			+		-					
	Termination per month			UE3	UE3PX	354.56										
	High Capacity Unbundled Local Loop - STS-1 - Per Mile per			020	OLOI X	004.00			+							1
	month			UDLSX	1L5ND	10.64										
	High Capacity Unbundled Local Loop - STS-1 - Facility															
	Termination per month			UDLSX	UDLS1	368.59										
	DEDICATED TRANSPORT								1							
INTER	ROFFICE CHANNEL - DEDICATED TRANSPORT															ļ
	Interoffice Channel - Dedicated Channel - DS1 - Per Mile per month			U1TD1	1L5XX	0.26										
	Interoffice Channel - Dedicated Tranport - DS1 - Facility			וטווטו	ILSAA	0.26			+	1						
	Termination			U1TD1	U1TF1	110.45										
	Interoffice Channel - Dedicated Transport - DS3 - Per Mile per								1	İ						
	month			U1TD3	1L5XX	5.72										
	Interoffice Channel - Dedicated Transport - DS3 - Facility						<u> </u>								_	
	Termination per month		<u> </u>	U1TD3	U1TF3	1351.42			1	1					ļ	
	Interoffice Channel - Dedicated Transport - STS-1 - Per Mile per			LIATOA	41.572				1							
	month Interoffice Channel - Dedicated Transport - STS-1 - Facility		-	U1TS1	1L5XX	5.72			+	1	1				-	
. [Termination			U1TS1	U1TFS	1321.94										
UNRU	NDLED DARK FIBER		1	57101	01113	1321.34			+	 	1					+
0,400	Dark Fiber - Interoffice Transport, Per Four Fiber Strands, Per			1	1				1	1						†
	Route Mile Or Fraction Thereof		1	UDF, UDFCX	1L5DF	35.35			1	I						
ENHANCED F	XTENDED LINK (EELs)															

Version: 4Q06 Standard ICA 11/30/06

UNBUNI	DLED NETWORK ELEMENTS - Kentucky												Attachmen	t: 2 Exh. B		
CATEGOR	RY RATE ELEMENTS	Interi m	Zone	BCS	usoc			RATES (\$)				Submitted Manually	Charge -	Charge -	Incremental Charge - Manual Svc Order vs. Electronic- Disc 1st	Charge -
						Dee	Nonre	curring	Nonrecurrin	g Disconnect			oss	Rates (\$)	•	•
						Rec	First	Add'l	First	Add'l	SOMEC	SOMAN	SOMAN	SOMAN	SOMAN	SOMAN
	OTE: The monthly recurring and non-recurring charges below will															
NO	OTE: The monthly recurring and the Switch-As-Is Charge and not	the non-	-recurr	ing charges below v	vill apply for	UNE combination	ons provision	ed as ' Current	ly Combined'	Network Eleme	ents.					
EX	TENDED 4-WIRE DS1 DIGITAL EXTENDED LOOP WITH DEDICAT	ED DS1	INTER	ROFFICE TRANSPOR	RT											
	4-Wire DS1 Digital Loop in Combination - Zone 1		1	UNC1X	USLXX	99.44										
	4-Wire DS1 Digital Loop in Combination - Zone 2		2	UNC1X	USLXX	131.22										
	4-Wire DS1 Digital Loop in Combination - Zone 3		3	UNC1X	USLXX	342.42										
	Interoffice Transport - Dedicated - DS1 combination - Per Mile															
	per month			UNC1X	1L5XX	0.22										
	Interoffice Transport - Dedicated - DS1 combination - Facility															
	Termination per month			UNC1X	U1TF1	90.87										
EX	TENDED DS3 DIGITAL EXTENDED LOOP WITH DEDICATED DS3	INTER	OFFICE													
	DS3 Local Loop in combination - per mile per month			UNC3X	1L5ND	10.64										
	DS3 Local Loop in combination - Facility Termination per month			UNC3X	UE3PX	354.56										
	Interoffice Transport - Dedicated - DS3 - Per Mile per month			UNC3X	1L5XX	4.70										
	Interoffice Transport - Dedicated - DS3 combination - Facility															
	Termination per month			UNC3X	U1TF3	1111.92										
EX	TENDED STS-1 DIGITAL EXTENDED LOOP WITH DEDICATED ST	S-1 INT	EROF													
	STS-1 Local Loop in combination - per mile per month			UNCSX	1L5ND	10.64				1	ļ					
	STS-1 Local Loop in combination - Facility Termination per	1														
	month			UNCSX	UDLS1	368.59										
	Interoffice Transport - Dedicated - STS-1 combination - per mile per month			UNCSX	1L5XX	4.70										
	Interoffice Transport - Dedicated - STS-1 combination - Facility Termination per month			UNCSX	U1TFS	1087.66										

JNBUNDLE	D NETWORK ELEMENTS - Louisiana			-	-					-		_	Attachmen	t: 2 Exh. B	_	_
NOONDEL	THE THE LOCAL PROPERTY OF THE PARTY OF THE P	lus est										Svc Order Submitted Manually	Incremental Charge - Manual Svc		Incremental Charge - Manual Svc	Increment Charge - Manual S
ATEGORY	RATE ELEMENTS	Interi m	Zone	BCS	USOC			RATES (\$)			per LSR	per LSR	Order vs. Electronic- 1st	Order vs. Electronic- Add'l	Order vs. Electronic- Disc 1st	Order vs. Electronic Disc Add
						Rec		urring		g Disconnect	<u> </u>			Rates (\$)		
							First	Add'l	First	Add'l	SOMEC	SOMAN	SOMAN	SOMAN	SOMAN	SOMAN
NDINDIED E	I EXCHANGE ACCESS LOOP								+	1						
	HIGH BIT RATE DIGITAL SUBSCRIBER LINE (HDSL) COMPA	TIBLE I	OOP						1		1					
	2 Wire Unbundled HDSL Loop including manual service inquiry		1						1							
	& facility reservation - Zone 1		1	UHL	UHL2X	11.26										
	2 Wire Unbundled HDSL Loop including manual service inquiry															
	& facility reservation - Zone 2		2	UHL	UHL2X	13.25										
	2 Wire Unbundled HDSL Loop including manual service inquiry & facility reservation - Zone 3		3	UHL	UHL2X	14.65										
	2 Wire Unbundled HDSL Loop without manual service inquiry		3	UHL	UHLZX	14.00			+	1						
	and facility reservation - Zone 1		1	UHL	UHL2W	11.26			1							
	2 Wire Unbundled HDSL Loop without manual service inquiry		<u> </u>		J	11.20			1	1	†					
	and facility reservation - Zone 2	l	2	UHL	UHL2W	13.25			1							
	2 Wire Unbundled HDSL Loop without manual service inquiry															
	and facility reservation - Zone 3		3	UHL	UHL2W	14.65										
4-WIRE	HIGH BIT RATE DIGITAL SUBSCRIBER LINE (HDSL) COMPA	TIBLE	LOOP													
	4 Wire Unbundled HDSL Loop including manual service inquiry and facility reservation - Zone 1		1	UHL	UHL4X	18.68										
	4-Wire Unbundled HDSL Loop including manual service inquiry															
	and facility reservation - Zone 2 4-Wire Unbundled HDSL Loop including manual service inquiry		2	UHL	UHL4X	19.15			+	1						
	and facility reservation - Zone 3		3	UHL	UHL4X	19.94										
	4-Wire Unbundled HDSL Loop without manual service inquiry		Ü	OTIL	OTILAX	10.04			+	1						
	and facility reservation - Zone 1		1	UHL	UHL4W	18.68										
	4-Wire Unbundled HDSL Loop without manual service inquiry and facility reservation - Zone 2		2	UHL	UHL4W	19.15										
	4-Wire Unbundled HDSL Loop without manual service inquiry															
	and facility reservation - Zone 3		3	UHL	UHL4W	19.94										
4-WIRE	DS1 DIGITAL LOOP		1		1101307	20.50										
	4-Wire DS1 Digital Loop - Zone 1 4-Wire DS1 Digital Loop - Zone 2			USL USL	USLXX	98.56 224.20			-		-					
	4-Wire DS1 Digital Loop - Zone 3		3		USLXX	565.73			1		1					
GH CAPACIT	TY UNBUNDLED LOCAL LOOP		3	OOL	OOLAX	303.73			-							
	High Capacity Unbundled Local Loop - DS3 - Per Mile per								1							
	month			UE3	1L5ND	11.55										
	High Capacity Unbundled Local Loop - DS3 - Facility															
	Termination per month			UE3	UE3PX	416.69										
	High Capacity Unbundled Local Loop - STS-1 - Per Mile per			LIDLOV	41.5110	44.55										
	month High Capacity Unbundled Local Loop - STS-1 - Facility			UDLSX	1L5ND	11.55										
	Termination per month			UDLSX	UDLS1	430.74										
NBUNDLED I	DEDICATED TRANSPORT			ODLOX	ODEOT	430.74			+							
	OFFICE CHANNEL - DEDICATED TRANSPORT								1							
	Interoffice Channel - Dedicated Channel - DS1 - Per Mile per month			U1TD1	1L5XX	0.30										
	Interoffice Channel - Dedicated Tranport - DS1 - Facility Termination			U1TD1	U1TF1	81.04										
	Interoffice Channel - Dedicated Transport - DS3 - Per Mile per				1					1	1					
	month			U1TD3	1L5XX	6.95										
	Interoffice Channel - Dedicated Transport - DS3 - Facility Termination per month			U1TD3	U1TF3	978.02										
	Interoffice Channel - Dedicated Transport - STS-1 - Per Mile per month			U1TS1	1L5XX	6.95										
	Interoffice Channel - Dedicated Transport - STS-1 - Facility															
	Termination			U1TS1	U1TFS	954.72			1		1					
UNBUN	IDLED DARK FIBER		ļ						_	ļ						
	Dark Fiber - Interoffice Transport, Per Four Fiber Strands, Per Route Mile Or Fraction Thereof			UDF, UDFCX	1L5DF	29.07			1							
	(TENDED LINK (EELs)		1	ODF, ODFCX	ILOUF	29.07			+	1	+					

Version: 4Q06 Standard ICA 11/30/06

UNBUI	NDLE	NETWORK ELEMENTS - Louisiana												Attachmen	t: 2 Exh. B		
CATEGO	ORY	RATE ELEMENTS	Interi m	Zone	BCS	usoc			RATES (\$)				Submitted Manually	Charge -	Charge -	Incremental Charge - Manual Svc Order vs. Electronic- Disc 1st	Charge -
							Da-a	Nonr	ecurring	Nonrecurrin	g Disconnect		•	oss	Rates (\$)	•	•
							Rec	First	Add'l	First	Add'l	SOMEC	SOMAN	SOMAN	SOMAN	SOMAN	SOMAN
	NOTE:	The monthly recurring and non-recurring charges below will	apply a	nd the	Switch-As-Is Charg	e will not app	oly for UNE com	binations pr	ovisioned as ' (Ordinarily Com	bined' Networl	k Elements.					
	NOTE:	The monthly recurring and the Switch-As-Is Charge and not t	he non-	recurri	ng charges below v	vill apply for	UNE combination	ns provisio	ned as ' Current	ly Combined'	Network Eleme	ents.					
	EXTEN	DED 4-WIRE DS1 DIGITAL EXTENDED LOOP WITH DEDICAT	ED DS1	INTER	OFFICE TRANSPOR	रा											
		4-Wire DS1 Digital Loop in Combination - Zone 1		1	UNC1X	USLXX	98.56										
		4-Wire DS1 Digital Loop in Combination - Zone 2		2	UNC1X	USLXX	224.20										
		4-Wire DS1 Digital Loop in Combination - Zone 3		3	UNC1X	USLXX	565.73										
		Interoffice Transport - Dedicated - DS1 combination - Per Mile															
		per month			UNC1X	1L5XX	0.30										
		Interoffice Transport - Dedicated - DS1 combination - Facility															
		Termination per month			UNC1X	U1TF1	81.04										
	EXTEN	DED DS3 DIGITAL EXTENDED LOOP WITH DEDICATED DS3	INTERC	FFICE	TRANSPORT												
		DS3 Local Loop in combination - per mile per month			UNC3X	1L5ND	11.55										
		DS3 Local Loop in combination - Facility Termination per month			UNC3X	UE3PX	416.69										
		Interoffice Transport - Dedicated - DS3 - Per Mile per month			UNC3X	1L5XX	6.95										
		Interoffice Transport - Dedicated - DS3 combination - Facility															
		Termination per month	l		UNC3X	U1TF3	978.02				1						
	EXTEN	DED STS-1 DIGITAL EXTENDED LOOP WITH DEDICATED ST	S-1 INT	EROFF	ICE TRANSPORT							1					
		STS-1 Local Loop in combination - per mile per month			UNCSX	1L5ND	11.55										
		STS-1 Local Loop in combination - Facility Termination per															
		month			UNCSX	UDLS1	430.74										
		Interoffice Transport - Dedicated - STS-1 combination - per mile															
		per month			UNCSX	1L5XX	6.95										
		Interoffice Transport - Dedicated - STS-1 combination - Facility				1						1					
		Termination per month	l		UNCSX	U1TFS	954.72				1						

UNBUNDLE	D NETWORK ELEMENTS - Mississippi									<u> </u>			Attachmen	t: 2 Exh. B		
											Svc Order	Svc Order	Incremental		Incremental	Increment
												Submitted		Charge -		
													Charge -		Charge -	Charge
ATECORY	DATE EL EMENTO	Interi	-	B00				D 4 T F O (A)			Elec	Manually	Manual Svc	Manual Svc		
ATEGORY	RATE ELEMENTS	m	Zone	BCS	USOC			RATES (\$)			per LSR	per LSR	Order vs.	Order vs.	Order vs.	Order vs.
													Electronic-	Electronic-	Electronic-	Electronic
													1st	Add'l	Disc 1st	Disc Add'
													100	Addi	D130 131	Disc Add
						B	Nonrec	urring	Nonrecurri	ng Disconnect			oss	Rates (\$)		
						Rec		Add'l		Add'l	SOMEC	SOMAN	SOMAN	SOMAN	SOMAN	SOMAN
INBLINDI ED E	EXCHANGE ACCESS LOOP															
	HIGH BIT RATE DIGITAL SUBSCRIBER LINE (HDSL) COMPA	TIBLE I	OOP			-										+
Z-VVIIXL	2 Wire Unbundled HDSL Loop including manual service inquiry	I	1001								1					-
			1	UHL		40.00										
	& facility reservation - Zone 1		1	UHL	UHL2X	10.06										
	2 Wire Unbundled HDSL Loop including manual service inquiry		_													
	& facility reservation - Zone 2		2	UHL	UHL2X	10.60										
	2 Wire Unbundled HDSL Loop including manual service inquiry															
	& facility reservation - Zone 3		3	UHL	UHL2X	11.35										
	2 Wire Unbundled HDSL Loop including manual service inquiry															
	& facility reservation - Zone 4	l	4	UHL	UHL2X	12.03										1
	2 Wire Unbundled HDSL Loop without manual service inquiry															
1	and facility reservation - Zone 1	l	1	UHL	UHL2W	10.06										1
	2 Wire Unbundled HDSL Loop without manual service inquiry		<u> </u>								1	1		1	1	t
	and facility reservation - Zone 2	l	2	UHL	UHL2W	10.60				1	1	l		Ì	Ì	1
-	2 Wire Unbundled HDSL Loop without manual service inquiry	 		OI IL	OI ILZVV	10.00			+	1	1	 	1	1	1	
	and facility reservation - Zone 3	l	3	UHL	UHL2W	11.35				1	1	l		Ì	Ì	1
			3	UHL	UHLZW	11.35										
	2 Wire Unbundled HDSL Loop without manual service inquiry															
	and facility reservation - Zone 4		4	UHL	UHL2W	12.03										
	HIGH BIT RATE DIGITAL SUBSCRIBER LINE (HDSL) COMPA	TIBLE I	LOOP													
	4 Wire Unbundled HDSL Loop including manual service inquiry															
	and facility reservation - Zone 1		1	UHL	UHL4X	15.85										
	4-Wire Unbundled HDSL Loop including manual service inquiry															
	and facility reservation - Zone 2		2	UHL	UHL4X	15.44										
	4-Wire Unbundled HDSL Loop including manual service inquiry															
	and facility reservation - Zone 3		3	UHL	UHL4X	17.93										
	4-Wire Unbundled HDSL Loop including manual service inquiry		- 3	OTIL	OFFICAN	17.55										+
	and facility reservation - Zone 4		4	UHL	UHL4X	16.63										
			4	UHL	UHL4X	10.03										
	4-Wire Unbundled HDSL Loop without manual service inquiry															
	and facility reservation - Zone 1		1	UHL	UHL4W	15.85										ļ
	4-Wire Unbundled HDSL Loop without manual service inquiry															
	and facility reservation - Zone 2		2	UHL	UHL4W	15.44										
	4-Wire Unbundled HDSL Loop without manual service inquiry															
	and facility reservation - Zone 3		3	UHL	UHL4W	17.93										
	4-Wire Unbundled HDSL Loop without manual service inquiry															
	and facility reservation - Zone 4	l	4	UHL	UHL4W	16.63				1	1	l		Ì	Ì	1
4-WIRE	DS1 DIGITAL LOOP		<u> </u>								1					
	4-Wire DS1 Digital Loop - Zone 1	1	1	USL	USLXX	118.62			+	+	1					t
1	4-Wire DS1 Digital Loop - Zone 2	 	2		USLXX	148.79			1	+	1	1	1	1	1	
	4-Wire DS1 Digital Loop - Zone 3	1		USL	USLXX	237.75			+	+	1	 	1	 	 	+
		 		USL		527.75			+	+	!	-				
101104546	4-Wire DS1 Digital Loop - Zone 4	 	4	USL	USLXX	527.23			+	+	 	 		 	 	
IIGH CAPACIT	TY UNBUNDLED LOCAL LOOP	 	 						1			ļ				ļ
	High Capacity Unbundled Local Loop - DS3 - Per Mile per	l	1							1	1	l		Ì	Ì	
	month	<u> </u>	<u></u>	UE3	1L5ND	12.88					<u> </u>		<u> </u>		L	<u> </u>
	High Capacity Unbundled Local Loop - DS3 - Facility															
	Termination per month	l	1	UE3	UE3PX	375.07				1	1	l		Ì	Ì	1
1	High Capacity Unbundled Local Loop - STS-1 - Per Mile per															
1	month	l	1	UDLSX	1L5ND	12.88					1	I	1	1	1	Ì
	High Capacity Unbundled Local Loop - STS-1 - Facility		1		1	50					1	1		1	1	t
	Termination per month	l		UDLSX	UDLS1	389.33										1
NRIINDI ED F	DEDICATED TRANSPORT	 	 	ODLOX	ODEGI	303.33			1	+	1	1	1	1	1	
	OFFICE CHANNEL - DEDICATED TRANSPORT	1	1		_	+			+	+	1	 	1	 	 	+
		.	!						1	+	1	1	1			—
	Interoffice Channel - Dedicated Channel - DS1 - Per Mile per	l	1	LIATE A	41.5307					1	1	İ		Ì	Ì	1
	month	 	 	U1TD1	1L5XX	0.23			1			ļ				
	Interoffice Channel - Dedicated Tranport - DS1 - Facility	l	1							1	1	İ		Ì	Ì	1
	Termination			U1TD1	U1TF1	65.93										
	Interoffice Channel - Dedicated Transport - DS3 - Per Mile per		1								1		1			1
	month	l	1	U1TD3	1L5XX	5.47			1		1	I	1	1	1	1

JNBUNDLE	D NETWORK ELEMENTS - Mississippi												Attachmen	t: 2 Exh. B		
											Svc Order	Svc Order	Incremental	Incremental	Incremental	Incrementa
											Submitted	Submitted	Charge -	Charge -	Charge -	Charge -
											Elec				Manual Svc	
CATEGORY	RATE ELEMENTS	Interi	Zone	BCS	USOC			RATES (\$)				per LSR	Order vs.	Order vs.	Order vs.	Order vs.
	····	m									per LSK	per LSK				
													Electronic-	Electronic-	Electronic-	Electronic-
													1st	Add'l	Disc 1st	Disc Add'l
							Nonrec	urrina	Nonrecurring	Disconnect			oss	Rates (\$)		I.
						Rec		Add'l		Add'l	SOMEC	SOMAN	SOMAN	SOMAN	SOMAN	SOMAN
	Interoffice Channel - Dedicated Transport - DS3 - Facility															
	Termination per month			U1TD3	U1TF3	738.18										
	Interoffice Channel - Dedicated Transport - STS-1 - Per Mile per															
	month			U1TS1	1L5XX	5.47										
-	Interoffice Channel - Dedicated Transport - STS-1 - Facility			01101	120701	0.11			1							
	Termination			U1TS1	U1TFS	740.84										
LINBLIN	IDLED DARK FIBER			01101	01110	740.04										
	Dark Fiber - Interoffice Transport, Per Four Fiber Strands, Per															
	Route Mile Or Fraction Thereof			UDF. UDFCX	1L5DF	32.51										
	(TENDED LINK (EELs)			ODI, ODI CX	ILJDI	32.31	-		1							
	The monthly recurring and non-recurring charges below will:	annly a	nd the	Curitab As Is Chara	o will not one	ly for LINE some	inations pro	inianad as !	Ordinarily Camb	inad' Naturari	Flomente					
	The monthly recurring and the Switch-As-Is Charge and not t															
	DED 4-WIRE DS1 DIGITAL EXTENDED LOOP WITH DEDICAT					UNE combination	is provisione	d as Curren	tly Combined N	etwork Eleme	nts.					
	4-Wire DS1 Digital Extended Loop with Dedicati	ופט טפו				90.94										
				UNC1X	USLXX											
	4-Wire DS1 Digital Loop in Combination - Zone 2			UNC1X	USLXX	148.79										
	4-Wire DS1 Digital Loop in Combination - Zone 3			UNC1X	USLXX	237.75										
	4-wire DS1 Digital Lcoal Loop in Combination - Zone 4		4	UNC1X	USLXX	527.23										
	Interoffice Transport - Dedicated - DS1 combination - Per Mile per month			UNC1X	1L5XX	0.23										
	Interoffice Transport - Dedicated - DS1 combination - Facility															
	Termination per month			UNC1X	U1TF1	59.48										
	DED DS3 DIGITAL EXTENDED LOOP WITH DEDICATED DS3	INTERC	FFICE													
	DS3 Local Loop in combination - per mile per month			UNC3X	1L5ND	12.88										
	DS3 Local Loop in combination - Facility Termination per month			UNC3X	UE3PX	375.07										
	Interoffice Transport - Dedicated - DS3 - Per Mile per month			UNC3X	1L5XX	5.47										
	Interoffice Transport - Dedicated - DS3 combination - Facility															
	Termination per month			UNC3X	U1TF3	738.18										
EXTEN	DED STS-1 DIGITAL EXTENDED LOOP WITH DEDICATED ST	S-1 INT	EROFF	ICE TRANSPORT												
	STS-1 Local Loop in combination - per mile per month			UNCSX	1L5ND	12.88						İ				
l	STS-1 Local Loop in combination - Facility Termination per						İ		i i							
	month			UNCSX	UDLS1	389.33										
	Interoffice Transport - Dedicated - STS-1 combination - per mile						1									İ
	per month			UNCSX	1L5XX	5.47					1					
	iper month															
	Interoffice Transport - Dedicated - STS-1 combination - Facility			ONCOX	ILSAA	3.47										

IINBIINDI E	D NETWORK ELEMENTS - North Carolina												Attachmen	4: 2 Evh B		
INDUNDLE	ID NETWORK ELEMENTS - NOTHI CATOHIIA										1					1-
												Svc Order	Incremental	Incremental	Incremental	Incremen
											Submitted	Submitted	Charge -	Charge -	Charge -	Charge
											Elec	Manually	Manual Svc	Manual Svc	Manual Svc	Manual S
ATEGORY	RATE ELEMENTS	Interi	Zone	BCS	USOC			RATES (\$)			per LSR					Order vs
AILOOKI	KATE EEEMENTO	m		500	0000			ιτΑι ΕΟ (ψ)			per LSR	per LSR	Order vs.	Order vs.	Order vs.	
													Electronic-	Electronic-	Electronic-	Electronic
													1st	Add'l	Disc 1st	Disc Add
						Rec	Nonre	curring	Nonrecurrin	g Disconnect			oss	Rates (\$)		
						Rec	First	Add'l	First	Add'l	SOMEC	SOMAN	SOMAN	SOMAN	SOMAN	SOMAN
INBLINDI ED	EXCHANGE ACCESS LOOP															
	E DS1 DIGITAL LOOP															
4-4411	4-Wire DS1 Digital Loop - Zone 1		1	LICI	USLXX	73.16			-	-						
				USL												
	4-Wire DS1 Digital Loop - Zone 2		2	USL	USLXX	120.06										
	4-Wire DS1 Digital Loop - Zone 3		3	USL	USLXX	241.75										
IIGH CAPACI	ITY UNBUNDLED LOCAL LOOP															
	High Capacity Unbundled Local Loop - DS3 - Per Mile per															
	month	l	1	UE3	1L5ND	14.89			1	1	1]]	1	1
	High Capacity Unbundled Local Loop - DS3 - Facility	 	1	0_0	ILOIND	17.03			1	+	1	1		1	1	1
		l	1	Luca	LIEODY	204.22				1	1]		1	1	I
	Termination per month		ļ	UE3	UE3PX	264.38										
	High Capacity Unbundled Local Loop - STS-1 - Per Mile per	l		1	1					1						
	month	l		UDLSX	1L5ND	14.89				1						
	High Capacity Unbundled Local Loop - STS-1 - Facility		1	1	1					1	İ	İ		İ	İ	İ
	Termination per month	l	1	UDLSX	UDLS1	296.49				1	1]		1	1	l
INDIINDI ED	DEDICATED TRANSPORT		 	ODLOX	JDLOI	230.43			1	1	1					
			1													
INTER	OFFICE CHANNEL - DEDICATED TRANSPORT															
	Interoffice Channel - Dedicated Channel - DS1 - Per Mile per															
	month			U1TD1	1L5XX	0.2229										
	Interoffice Channel - Dedicated Tranport - DS1 - Facility															
	Termination			U1TD1	U1TF1	35.87										
	Interoffice Channel - Dedicated Transport - DS3 - Per Mile per			OTIDI	01111	00.01										
				LIATEDO	1L5XX	- 44										
	month			U1TD3	1L5XX	5.11				ļ						
	Interoffice Channel - Dedicated Transport - DS3 - Facility															
	Termination per month			U1TD3	U1TF3	379.40										
	Interoffice Channel - Dedicated Transport - STS-1 - Per Mile per															
	month			U1TS1	1L5XX	5.11										
				01101	120701	0										
	Interoffice Channel - Dedicated Transport - STS-1 - Facility															
	Termination			U1TS1	U1TFS	390.08										
UNBU	NDLED DARK FIBER															
	Dark Fiber - Interoffice Transport, Per Four Fiber Strands, Per															
	Route Mile Or Fraction Thereof			UDF, UDFCX	1L5DF	28.49										
NHANCED E	EXTENDED LINK (EELs)			,												
	: The monthly recurring and non-recurring charges below will			Curitale As Is Char		ler for LINIT come	L:		Ondinonile Com	leteral Natural	. []					
	: The monthly recurring and the Switch-As-Is Charge and not t					UNE combinatio	ons provision	ea as Currer	tiy Combined'	Network Eleme	ents.					
EXTE	NDED 4-WIRE DS1 DIGITAL EXTENDED LOOP WITH DEDICAT	ED DS1														
	4-Wire DS1 Digital Loop in Combination - Zone 1		1	UNC1X	USLXX	73.16										
İ	4-Wire DS1 Digital Loop in Combination - Zone 2		2	UNC1X	USLXX	120.06										
	4-Wire DS1 Digital Loop in Combination - Zone 3			UNC1X	USLXX	241.75				1	1					
	Interoffice Transport - Dedicated - DS1 combination - Per Mile	l		5.10 IA	OOLAA	241.13			 	+	1			l	l	
		l		LINICAY	41.5307	0.0000				1						
	per month	 	!	UNC1X	1L5XX	0.2229			_							
1	Interoffice Transport - Dedicated - DS1 combination - Facility	l	1	İ	1					1	1]		1	1	
	Termination per month	<u> </u>	<u>L</u>	UNC1X	U1TF1	35.72			<u> </u>	<u> </u>	<u> </u>	<u> </u>		<u> </u>	L	<u> </u>
EXTE	NDED DS3 DIGITAL EXTENDED LOOP WITH DEDICATED DS3	INTERC	FFICE	TRANSPORT												
	DS3 Local Loop in combination - per mile per month			UNC3X	1L5ND	14.89					1			l	l	
1	por mile per mental	1	t	1	1-2-12				1	1	1	i		1	1	
	DS3 Local Loop in combination - Facility Termination per month	l		UNC3X	UE3PX	264.38				1						
		 	1						 	 	 	 		-	-	
	Interoffice Transport - Dedicated - DS3 - Per Mile per month		ļ	UNC3X	1L5XX	5.11										
1	Interoffice Transport - Dedicated - DS3 combination - Facility	l	1	İ	1				1	1	1]]	1	
	Termination per month	<u> </u>	<u> </u>	UNC3X	U1TF3	379.40			<u> </u>		<u> </u>			<u> </u>	<u> </u>	
EXTE	NDED STS-1 DIGITAL EXTENDED LOOP WITH DEDICATED ST	S-1 INT	EROFF	ICE TRANSPORT												
	STS-1 Local Loop in combination - per mile per month		1	UNCSX	1L5ND	14.89			İ		İ				i	
	STS-1 Local Loop in combination - Facility Termination per	1	l		1				1	1	1			1	1	
1		l	1	LINCSY	LIDL C4	200.00			1	1	1]		1	1	
	month	<u> </u>	├	UNCSX	UDLS1	390.08			+	1	.					
	Interoffice Transport - Dedicated - STS-1 combination - per mile	l	1	İ	1				1	1	1]		1	1	
	per month	<u></u>	<u>L</u>	UNCSX	1L5XX	5.11								<u> </u>	<u></u>	
	per month Interoffice Transport - Dedicated - STS-1 combination - Facility			UNCSX	1L5XX	5.11			1							

UNBUNDLED	NETWORK ELEMENTS - South Carolina												Attachmen	t: 2 Exh. B		
ATEGORY	RATE ELEMENTS	Interi m	Zone	BCS	USOC			RATES (\$)				Svc Order Submitted Manually per LSR	Incremental Charge - Manual Svc Order vs.	Incremental Charge - Manual Svc Order vs.	Order vs.	Charge Manual S Order vs
													Electronic- 1st	Electronic- Add'l	Electronic- Disc 1st	Electroni Disc Add
						Rec		curring		g Disconnect				Rates (\$)		
						Nec	First	Add'l	First	Add'l	SOMEC	SOMAN	SOMAN	SOMAN	SOMAN	SOMAN
	XCHANGE ACCESS LOOP HIGH BIT RATE DIGITAL SUBSCRIBER LINE (HDSL) COMPA	TIDLE	000													-
	2 Wire Unbundled HDSL Loop including manual service inquiry	IIBLE	LUUP						-		-					-
	& facility reservation - Zone 1		1	UHL	UHL2X	11.02										
	2 Wire Unbundled HDSL Loop including manual service inquiry		<u> </u>	OTIL	OTILEX	11.02										
	& facility reservation - Zone 2		2	UHL	UHL2X	12.56										
	2 Wire Unbundled HDSL Loop including manual service inquiry															
	& facility reservation - Zone 3		3	UHL	UHL2X	13.11										
	2 Wire Unbundled HDSL Loop without manual service inquiry															
	and facility reservation - Zone 1 2 Wire Unbundled HDSL Loop without manual service inquiry		1	UHL	UHL2W	11.02				-	-					
	and facility reservation - Zone 2		2	UHL	UHL2W	12.56										
	2 Wire Unbundled HDSL Loop without manual service inquiry			OTIL	OTILZVV	12.50										
	and facility reservation - Zone 3		3	UHL	UHL2W	13.11										
	HIGH BIT RATE DIGITAL SUBSCRIBER LINE (HDSL) COMPA	TIBLE	LOOP													
	4 Wire Unbundled HDSL Loop including manual service inquiry															
	and facility reservation - Zone 1		1	UHL	UHL4X	18.42										
	4-Wire Unbundled HDSL Loop including manual service inquiry															
	and facility reservation - Zone 2		2	UHL	UHL4X	16.48										
	4-Wire Unbundled HDSL Loop including manual service inquiry					40.07										
	and facility reservation - Zone 3 4-Wire Unbundled HDSL Loop without manual service inquiry		3	UHL	UHL4X	19.37										
	and facility reservation - Zone 1		1	UHL	UHL4W	18.42										
	4-Wire Unbundled HDSL Loop without manual service inquiry		- '-	OTIL	OTILAVV	10.42										
	and facility reservation - Zone 2		2	UHL	UHL4W	16.48										
	4-Wire Unbundled HDSL Loop without manual service inquiry															
	and facility reservation - Zone 3		3	UHL	UHL4W	19.37										
	DS1 DIGITAL LOOP															
	4-Wire DS1 Digital Loop - Zone 1			USL	USLXX	91.44										ļ
	4-Wire DS1 Digital Loop - Zone 2			USL	USLXX	156.40										
	4-Wire DS1 Digital Loop - Zone 3 Y UNBUNDLED LOCAL LOOP		3	USL	USLXX	263.52										
	High Capacity Unbundled Local Loop - DS3 - Per Mile per		<u> </u>						-		-					
	month			UE3	1L5ND	14.10										
	High Capacity Unbundled Local Loop - DS3 - Facility			020	120.12											1
	Termination per month			UE3	UE3PX	352.31										
	High Capacity Unbundled Local Loop - STS-1 - Per Mile per															
	month			UDLSX	1L5ND	14.10										
	High Capacity Unbundled Local Loop - STS-1 - Facility															
	Termination per month			UDLSX	UDLS1	360.51										<u> </u>
	EDICATED TRANSPORT OFFICE CHANNEL - DEDICATED TRANSPORT															
	Interoffice Channel - Dedicated Channel - DS1 - Per Mile per										1					-
	month			U1TD1	1L5XX	0.39										
	Interoffice Channel - Dedicated Tranport - DS1 - Facility			01151	120701	0.00										1
	Termination			U1TD1	U1TF1	88.71										
	Interoffice Channel - Dedicated Transport - DS3 - Per Mile per															
	month			U1TD3	1L5XX	9.22										
	Interoffice Channel - Dedicated Transport - DS3 - Facility											1				1
	Termination per month		-	U1TD3	U1TF3	1012.75			1	 	1					-
	Interoffice Channel - Dedicated Transport - STS-1 - Per Mile per month			U1TS1	1L5XX	9.22						1				1
- -	Interoffice Channel - Dedicated Transport - STS-1 - Facility	1	-	01101	ILUAA	9.22			+	1	+		1		1	
	Termination			U1TS1	U1TFS	1012.63										
	DLED DARK FIBER	1			55	.012.00			+	1	1		1			
	Dark Fiber - Interoffice Transport, Per Four Fiber Strands, Per															
	Route Mile Or Fraction Thereof			UDF, UDFCX	1L5DF	41.87						1				1
HANCED EX	TENDED LINK (EELs)															

Version: 4Q06 Standard ICA 11/30/06

UNBUNDL	ED NETWORK ELEMENTS - South Carolina												Attachmen	t: 2 Exh. B		
											Svc Order	Svc Order	Incremental	Incremental	Incremental	Incremental
											Submitted	Submitted	Charge -	Charge -	Charge -	Charge -
											Elec					Manual Svc
CATEGORY	RATE ELEMENTS	Interi	Zone	BCS	USOC			RATES (\$)			per LSR	per LSR	Order vs.	Order vs.	Order vs.	Order vs.
		m									per Lore	per Lore	Electronic-	Electronic-	Electronic-	Electronic-
													1st	Add'l	Disc 1st	Disc Add'l
													151	Auu i	DISC 1St	DISC Add I
						Rec	Nonre	<u> </u>	Nonrecurrin					Rates (\$)		
							First	Add'l	First	Add'l	SOMEC	SOMAN	SOMAN	SOMAN	SOMAN	SOMAN
NOTI	E: The monthly recurring and non-recurring charges below will	apply a	nd the	Switch-As-Is Charg	e will not app	ply for UNE com	binations pro	visioned as ' (Ordinarily Com	bined' Networl	Elements.					
NOTI	E: The monthly recurring and the Switch-As-Is Charge and not t	he non-	recurri	ng charges below v	will apply for	UNE combination	ons provision	ed as ' Curren	tly Combined'	Network Eleme	nts.					
EXT	NDED 4-WIRE DS1 DIGITAL EXTENDED LOOP WITH DEDICAT	ED DS1	INTER	OFFICE TRANSPO	RT		•									
	4-Wire DS1 Digital Loop in Combination - Zone 1		1	UNC1X	USLXX	104.50										
	4-Wire DS1 Digital Loop in Combination - Zone 2		2	UNC1X	USLXX	178.74										
	4-Wire DS1 Digital Loop in Combination - Zone 3		3	UNC1X	USLXX	301.17										
	Interoffice Transport - Dedicated - DS1 combination - Per Mile															
	per month			UNC1X	1L5XX	0.31										
	Interoffice Transport - Dedicated - DS1 combination - Facility															
	Termination per month			UNC1X	U1TF1	88.71										
EXT	ENDED DS3 DIGITAL EXTENDED LOOP WITH DEDICATED DS3	NTERC	FFICE													
	DS3 Local Loop in combination - per mile per month			UNC3X	1L5ND	14.10										
	DS3 Local Loop in combination - Facility Termination per month			UNC3X	UE3PX	352.31										
	Interoffice Transport - Dedicated - DS3 - Per Mile per month			UNC3X	1L5XX	9.22										
	Interoffice Transport - Dedicated - DS3 combination - Facility															
	Termination per month			UNC3X	U1TF3	1012.75										
EXTE	NDED STS-1 DIGITAL EXTENDED LOOP WITH DEDICATED ST	S-1 INT	EROFF	ICE TRANSPORT												
	STS-1 Local Loop in combination - per mile per month			UNCSX	1L5ND	14.10										
	STS-1 Local Loop in combination - Facility Termination per															
	month			UNCSX	UDLS1	360.51										
	Interoffice Transport - Dedicated - STS-1 combination - per mile						-							_		
	per month			UNCSX	1L5XX	9.22										
	Interoffice Transport - Dedicated - STS-1 combination - Facility															
	Termination per month		<u> </u>	UNCSX	U1TFS	1012.63			<u> </u>						<u> </u>	<u> </u>

JNBUNDLE	D NETWORK ELEMENTS - Tennessee			-	-	•				-			Attachmen	t: 2 Exh. B	_	
											Svc Order	Svc Order	Incremental		Incremental	Increment
												Submitted				
													Charge -	Charge -	Charge -	Charge
TEOODY	DATE ELEMENTO	Interi	-	500	11000			DATEO (6)			Elec	Manually	Manual Svc	Manual Svc	Manual Svc	Manual S
ATEGORY	RATE ELEMENTS	m	Zone	BCS	USOC			RATES (\$)			per LSR	per LSR	Order vs.	Order vs.	Order vs.	Order vs.
													Electronic-	Electronic-	Electronic-	Electronic
													1st	Add'l	Disc 1st	Disc Add'
						Rec	Nonrecurring		Nonrecurrin	g Disconnect				Rates (\$)		
						Rec	First	Add'l	First	Add'l	SOMEC	SOMAN	SOMAN	SOMAN	SOMAN	SOMAN
NBUNDLED E	XCHANGE ACCESS LOOP															
	HIGH BIT RATE DIGITAL SUBSCRIBER LINE (HDSL) COMPA	TIBLE	LOOP													
	2 Wire Unbundled HDSL Loop including manual service inquiry		1													
	& facility reservation - Zone 1		1	UHL	UHL2X	11.09										
-	2 Wire Unbundled HDSL Loop including manual service inquiry			OFIL	OTILZX	11.03					<u> </u>					
			_		LILILOV	40.04										
	& facility reservation - Zone 2		2	UHL	UHL2X	16.61										
	2 Wire Unbundled HDSL Loop including manual service inquiry															
	& facility reservation - Zone 3		3	UHL	UHL2X	27.74										
	2 Wire Unbundled HDSL Loop without manual service inquiry															
	and facility reservation - Zone 1		1	UHL	UHL2W	11.09										
	2 Wire Unbundled HDSL Loop without manual service inquiry															
	and facility reservation - Zone 2		2	UHL	UHL2W	16.61										
	2 Wire Unbundled HDSL Loop without manual service inquiry		t —	- '		. 5.01	-		1		1					
	and facility reservation - Zone 3		3	UHL	UHL2W	27.74										
4 WIDE	HIGH BIT RATE DIGITAL SUBSCRIBER LINE (HDSL) COMPA	TIDI E I		OFIL	UTILZVV	21.14					1					
4-WIRE		IIBLE	LUUP		_						ļ					
	4 Wire Unbundled HDSL Loop including manual service inquiry			l												
	and facility reservation - Zone 1		1	UHL	UHL4X	14.26										
	4-Wire Unbundled HDSL Loop including manual service inquiry															
	and facility reservation - Zone 2		2	UHL	UHL4X	21.37										
	4-Wire Unbundled HDSL Loop including manual service inquiry															
	and facility reservation - Zone 3		3	UHL	UHL4X	35.68										
	4-Wire Unbundled HDSL Loop without manual service inquiry															
	and facility reservation - Zone 1		1	UHL	UHL4W	14.26										
	4-Wire Unbundled HDSL Loop without manual service inquiry		<u> </u>	OTIL	OTILATIV	14.20					<u> </u>					
			_	UHL		04.07										
	and facility reservation - Zone 2		2	UHL	UHL4W	21.37										
	4-Wire Unbundled HDSL Loop without manual service inquiry															
	and facility reservation - Zone 3		3	UHL	UHL4W	35.68										
4-WIRE	DS1 DIGITAL LOOP															
	4-Wire DS1 Digital Loop - Zone 1			USL	USLXX	59.09										
	4-Wire DS1 Digital Loop - Zone 2		2	USL	USLXX	88.53										
	4-Wire DS1 Digital Loop - Zone 3		3	USL	USLXX	147.82										
IGH CAPACIT	Y UNBUNDLED LOCAL LOOP															
	High Capacity Unbundled Local Loop - DS3 - Per Mile per															
	month			UE3	1L5ND	10.57										
	High Capacity Unbundled Local Loop - DS3 - Facility			ULS	ILJIND	10.57					1					
				=.												
	Termination per month			UE3	UE3PX	430.38										
	High Capacity Unbundled Local Loop - STS-1 - Per Mile per	l		l	1						I]				
	month			UDLSX	1L5ND	10.57					Į					
	High Capacity Unbundled Local Loop - STS-1 - Facility	l						·								
	Termination per month	<u> </u>	<u>L_</u>	UDLSX	UDLS1	447.75			<u> </u>		<u> </u>	<u> </u>				
NBUNDLED D	DEDICATED TRANSPORT															
INTER	OFFICE CHANNEL - DEDICATED TRANSPORT															
	Interoffice Channel - Dedicated Channel - DS1 - Per Mile per															
1	month	l		U1TD1	1L5XX	0.40963					1]				
	Interoffice Channel - Dedicated Tranport - DS1 - Facility	 	1	0.101	TEONIA	5.40303			1	1	1	1				
		l		LIATDA	LIATE4	00.54					I]				
	Termination	 	1	U1TD1	U1TF1	89.54			1	1	1					
1	Interoffice Channel - Dedicated Transport - DS3 - Per Mile per	l			41.500						I]				
	month	<u> </u>		U1TD3	1L5XX	2.69			ļ		ļ					
	Interoffice Channel - Dedicated Transport - DS3 - Facility	l									1					
	Termination per month			U1TD3	U1TF3	976.34					<u> </u>					
	Interoffice Channel - Dedicated Transport - STS-1 - Per Mile per							•								
	month	l		U1TS1	1L5XX	2.69					1]				
1	Interoffice Channel - Dedicated Transport - STS-1 - Facility		i –		1	50	İ		İ	Ì	İ	i				
1	Termination	l		U1TS1	U1TFS	976.70					I]				
LINELIN	IDLED DARK FIBER - Stand Alone or in Combination	 	 	0.101	01110	310.10	+		1	1	1					
SNEON		1	1	-	+				1	}	1	H				
	Dark Fiber - Interoffice Transport, Per Four Fiber Strands, Per	l		LIDE LIDEOV	41.505	00.00					1]				
1	Route Mile Or Fraction Thereof (TENDED LINK (EELs) AND THEIR COMPONETS			UDF, UDFCX	1L5DF	33.05			<u> </u>	ļ	l					

Version: 4Q06 Standard ICA 11/30/06

UNBUNDL	ED NETWORK ELEMENTS - Tennessee												Attachmen	t: 2 Exh. B		
											Svc Order	Svc Order	Incremental	Incremental	Incremental	Incrementa
											Submitted	Submitted	Charge -	Charge -	Charge -	Charge -
		Intori									Elec	Manually		Manual Svc	Manual Svc	Manual Sv
CATEGORY	RATE ELEMENTS	Interi m	Zone	BCS	USOC	RATES (\$)					per LSR		Order vs.	Order vs.	Order vs.	Order vs.
											po. 20.1	po. 2011	Electronic-	Electronic-		Electronic
													1st	Add'l	Disc 1st	Disc Add'
															Disc 1st	Disc Auu
						Rec	Nonrecurring			g Disconnect				Rates (\$)		
							First	Add'l	First	Add'l	SOMEC	SOMAN	SOMAN	SOMAN	SOMAN	SOMAN
	E: The monthly recurring and non-recurring charges below will															
	E: The monthly recurring and the Switch-As-Is Charge and not t					UNE combinat	ions provisione	d as ' Current	ly Combined'	Network Eleme	ents.					
EXTE	ENDED 4-WIRE DS1 DIGITAL EXTENDED LOOP WITH DEDICAT	ED DS1														
	4-Wire DS1 Digital Loop in Combination - Zone 1			UNC1X	USLXX	59.09										
	4-Wire DS1 Digital Loop in Combination - Zone 2			UNC1X	USLXX	88.53										
	4-Wire DS1 Digital Loop in Combination - Zone 3		3	UNC1X	USLXX	147.82										
	Interoffice Transport - Dedicated - DS1 combination - Per Mile															
	per month			UNC1X	1L5XX	0.40963										
	Interoffice Transport - Dedicated - DS1 combination - Facility															
	Termination per month			UNC1X	U1TF1	89.54										
EXTE	ENDED DS3 DIGITAL EXTENDED LOOP WITH DEDICATED DS3	INTERC	DFFICE													
	DS3 Local Loop in combination - per mile per month			UNC3X	1L5ND	10.57										
	DS3 Local Loop in combination - Facility Termination per month			UNC3X	UE3PX	430.38										
	Interoffice Transport - Dedicated - DS3 - Per Mile per month			UNC3X	1L5XX	2.69										
	Interoffice Transport - Dedicated - DS3 combination - Facility															
	Termination per month			UNC3X	U1TF3	976.34										
EXTE	ENDED STS-1 DIGITAL EXTENDED LOOP WITH DEDICATED ST	S-1 INT	EROFF													
	STS-1 Local Loop in combination - per mile per month			UNCSX	1L5ND	10.57										
	STS-1 Local Loop in combination - Facility Termination per															
	month			UNCSX	UDLS1	447.75				l	<u> </u>					<u> </u>
	Interoffice Transport - Dedicated - STS-1 combination - per mile															
	per month			UNCSX	1L5XX	2.69				<u> </u>	<u> </u>		<u> </u>		<u> </u>	
	Interoffice Transport - Dedicated - STS-1 combination - Facility															
	Termination per month			UNCSX	U1TFS	976.70										

Attachment 3

Network Interconnection

Version: 4Q06 Standard ICA

TABLE OF CONTENTS

1	General	3
2	Definitions: (For the purpose of this Attachment)	3
3	Network Interconnection	5
4	Interconnection Trunk Group Architectures	7
5	Network Design And Management For Interconnection	13
6	Forecasting for Trunk Provisioning	14
7	Local Dialing Parity	16
8	Interconnection Compensation	16
9	Ordering Charges	22
10	Basic 911 and E911 Interconnection	22
11	SS7 Network Interconnection	23
Rat	es	Exhibit A
Bas	ic Architecture	Exhibit B
One	e Way Architecture	Exhibit C
Two	o Way Architecture	Exhibit D
Sup	pergroup Architecture	Exhibit E

Version: 4Q06 Standard ICA

NETWORK INTERCONNECTION

1	General
1.1	The Parties shall provide interconnection with each other's networks for the transmission and routing of telephone exchange service (Local Traffic), ISP-Bound Traffic, and exchange access (Switched Access Traffic) on the following terms:
2	Definitions: (For the purpose of this Attachment)
	For purposes of this attachment only, the following terms shall have the definitions set forth below:
2.1	Automatic Location Identification (ALI) is a feature by which the address associated with the calling party's telephone number (ANI) is forwarded to the PSAP for display. Access to the ALI database is described in Attachment 2 to this Agreement.
2.2	Automatic Number Identification (ANI) corresponds to the seven-digit telephone number assigned by the serving local exchange carrier.
2.3	BellSouth Trunk Group is defined as a one-way trunk group carrying BellSouth originated traffic to be terminated by Think 12.
2.4	911 Service is as described in this Attachment.
2.5	Call Termination has the meaning set forth for "termination" in 47 C.F.R. § 51.701(d).
2.6	Call Transport has the meaning set forth for "transport" in 47 C.F.R. § 51.701(c).
2.7	Call Transport and Termination is used collectively to mean the switching and transport functions from the Interconnection Point to the last point of switching.
2.8	Common (Shared) Transport is defined as the transport of the originating Party's traffic by the terminating Party over the terminating Party's common (shared) facilities between (1) the terminating Party's tandem switch and end office switch, (2) between the terminating Party's tandem switches, and/or (3) between the terminating Party's host and remote end office switches. All switches referred herein must be entered into the The Telcordia® LERG TM Routing Guide (LERG).
2.9	Dedicated Interoffice Facility is defined as a switch transport facility between a Party's Serving Wire Center and the first point of switching within the LATA on the other Party's network.
2.10	End Office Switching is defined as the function that establishes a communications

Version: 4Q06 Standard ICA

11/30/06

path between the trunk side and line side of the End Office switch.

2.11 **Fiber Meet** is an interconnection arrangement whereby the Parties physically interconnect their networks via an optical fiber interface at which one Party's facilities, provisioning, and maintenance responsibility begins and the other Party's responsibility ends. 2.12 **Final Trunk Group** is defined as the last choice trunk group between two (2) switches for which there is no alternate route. 2.13 **Integrated Services Digital Network User Part (ISUP)** is a message protocol to support call set-up and release for interoffice voice connections over SS7 signaling. 2.14 **Interconnection Point (IP)** is the physical telecommunications equipment interface that interconnects the networks of BellSouth and Think 12 for the exchange of telecommunications traffic between the Parties. 2.15 **IntraLATA Toll Traffic** is as defined in this Attachment. **ISP-Bound Traffic** is as defined in this Attachment. 2.16 2.17 **Local Channel** is defined as a switched transport facility between a Party's Interconnection Point and the IP's Serving Wire Center. 2.18 **Local Traffic** is as defined in this Attachment. 2.19 **Public Safety Answering Point (PSAP)** is the answering location for 911 calls. Selective Routing (SR) is a standard feature that routes an E911 call from the 2.20 tandem to the designated PSAP based upon the address of the ANI of the calling party. 2.21 Serving Wire Center (SWC) is defined as the wire center owned by one Party from which the other Party would normally obtain dial tone for its IP. 2.22 Signaling System 7 (SS7)/Common Channel Signaling 7 (CCS7) is an out-of-band signaling system used to provide basic routing information, call set-up and other call termination functions. Signaling is removed from the voice channel and put on a separate data network. 2.23 **Tandem Switching** is defined as the function that establishes a communications path between two switching offices through a third switching office through the provision of trunk side to trunk side switching. 2.24 **Transit Traffic** is traffic originating on Think 12's network that is switched and/or transported by BellSouth and delivered to a third party's network, or traffic originating on a third party's network that is switched and/or transported by

Version: 4Q06 Standard ICA

11/30/06

BellSouth and delivered to Think 12's network.

3 Network Interconnection

- 3.1 This Attachment pertains only to the provision of network interconnection where Think 12 owns, leases from a third party or otherwise provides its own switch(es).
- Network interconnection may be provided by the Parties at any technically feasible point within BellSouth's network. Requests to BellSouth for interconnection at points other than as set forth in this Attachment may be made through the Bona Fide Request/New Business Request (BFR/NBR) Process set forth in Attachment 11.
- 3.2.1 Each Party is responsible for providing, engineering and maintaining the network on its side of the IP. The IP must be located within BellSouth's serving territory in the LATA in which traffic is originating. The IP determines the point at which the originating Party shall pay the terminating Party for the Call Transport and Termination of Local Traffic, ISP-Bound Traffic and IntraLATA Toll Traffic. In selecting the IP, both Parties will act in good faith and select the point that is most efficient for both Parties.
- 3.2.2 Pursuant to the provisions of this Attachment, the location of the initial IP in a given LATA shall be established by mutual agreement of the Parties. Subject to the requirements for installing additional IPs, as set forth below, any IPs existing prior to the Effective Date of the Agreement will be accepted as initial IPs and will not require re-grooming. When the Parties mutually agree to utilize two-way interconnection trunk groups for the exchange of Local Traffic, ISP-Bound Traffic and IntraLATA Toll Traffic between each other, the Parties shall mutually agree to the location of IP(s). If the Parties are unable to agree to a mutual initial IP, each Party, as originating Party, shall establish a single IP in the LATA for the delivery of its originated Local Traffic, ISP-Bound Traffic and IntraLATA Toll Traffic to the other Party for Call Transport and Termination by the terminating Party.
- 3.2.3 Additional IP(s) in a LATA may be established by mutual agreement of the Parties. Notwithstanding the foregoing, additional IP(s) in a particular LATA shall be established, at the request of either Party, when the Local Traffic and ISP-Bound Traffic exceeds eight point nine (8.9) million minutes per month for three (3) consecutive months at the proposed location of the additional IP. BellSouth will not request the establishment of an IP in a BellSouth Central Office where physical or virtual collocation space is not available or where BellSouth fiber connectivity is not available. When the Parties agree to utilize two-way interconnection trunk groups for the exchange of Local Traffic, ISP-Bound Traffic and IntraLATA Toll Traffic the Parties must agree to the location of the IP(s).

3.3 Interconnection via Dedicated Facilities

3.3.1 <u>Local Channel Facilities.</u> As part of Call Transport and Termination, the originating Party may obtain Local Channel facilities from the terminating Party. The percentage of Local Channel facilities utilized for Local Traffic and

Version: 4Q06 Standard ICA

ISP-Bound Traffic shall be determined based upon the application of the Percent Local Facility (PLF) Factor as set forth in this Attachment. The charges applied to the percentage of Local Channel facilities used for Local Traffic and ISP-Bound Traffic as determined by the PLF factor are as set forth in Exhibit A. The remaining percentage of Local Channel facilities shall be billed at BellSouth's intrastate Access Services Tariff or BellSouth's FCC No. 1 Tariff rates.

- 3.3.2 <u>Dedicated Interoffice Facilities.</u> As a part of Call Transport and Termination, the originating Party may obtain Dedicated Interoffice Facilities from the terminating Party. The percentage of Dedicated Interoffice Facilities utilized for Local Traffic and ISP-Bound Traffic shall be determined based upon the application of the PLF factor as set forth in this Attachment. The charges applied to the percentage of the Dedicated Interoffice Facilities used for Local Traffic and ISP-Bound Traffic as determined by the PLF factor are as set forth in Exhibit A. The remaining percentage of the Dedicated Interoffice Facilities shall be billed at BellSouth's intrastate Access Services Tariff or BellSouth's FCC No. 1 Tariff rates.
- Fiber Meet. Notwithstanding Sections 3.2.1, 3.2.2, and 3.2.3 above, if Think 12 elects to establish interconnection with BellSouth pursuant to a Fiber Meet Local Channel, Think 12 and BellSouth shall jointly engineer, operate and maintain a Synchronous Optical Network (SONET) transmission system by which they shall interconnect their transmission and routing of Local Traffic and ISP-Bound Traffic via a Local Channel at either the DS1 or DS3 level. The Parties shall work jointly to determine the specific transmission system. However, Think 12's SONET transmission system must be compatible with BellSouth's equipment, and the Data Communications Channel (DCC) must be turned off.
- 3.4.1 Each Party, at its own expense, shall procure, install and maintain the agreed upon SONET transmission system in its network.
- 3.4.2 The Parties shall agree to a Fiber Meet point between the BellSouth Serving Wire Center and the Think 12 Serving Wire Center. The Parties shall deliver their fiber optic facilities to the Fiber Meet point with sufficient spare length to reach the fusion splice point for the Fiber Meet point. BellSouth shall, at its own expense, provide and maintain the fusion splice point for the Fiber Meet. A building type CLLI code will be established for each Fiber Meet point. All orders for interconnection facilities from the Fiber Meet point shall indicate the Fiber Meet point as the originating point for the facility.
- 3.4.3 Upon verbal request by Think 12, BellSouth shall allow Think 12 access to the fusion splice point for the Fiber Meet point for maintenance purposes on Think 12's side of the Fiber Meet point.
- 3.4.4 Neither Party shall charge the other for its Local Channel portion of the Fiber Meet facility used exclusively for Local Traffic and ISP-Bound Traffic. The percentage of Local Channel facilities utilized for Local Traffic and ISP-Bound Traffic shall be determined based upon the application of the PLF factor as set forth in this

Version: 4Q06 Standard ICA

Attachment. The charges applied to the percentage of Local Channel facilities used for Local Traffic and ISP-Bound Traffic as determined by the PLF factor are as set forth in Exhibit A. The remaining percentage of Local Channel facilities shall be billed at BellSouth's applicable access tariff rates. Charges for switched and special access services shall be billed in accordance with the applicable BellSouth intrastate Access Services Tariff and or BellSouth's FCC No. 1 Tariff.

4 Interconnection Trunk Group Architectures

- 4.1 BellSouth and Think 12 shall establish interconnecting trunk groups and trunk group configurations between networks, including the use of one-way or two-way trunks in accordance with the following provisions set forth in this Attachment. For trunking purposes, traffic will be routed based on the digits dialed by the originating end user and in accordance with the LERG.
- 4.2 Think 12 shall establish an interconnection trunk group(s) to at least one (1) BellSouth access tandem within the LATA for the delivery of Think 12's originated Local Traffic, ISP-Bound Traffic and IntraLATA Toll Traffic and for the receipt and delivery of Transit Traffic. To the extent Think 12 desires to deliver Local Traffic, ISP-Bound Traffic, IntraLATA Toll Traffic and/or Transit Traffic to BellSouth access tandems within the LATA, other than the tandems(s) to which Think 12 has established interconnection trunk groups, Think 12 shall pay the appropriate rates for Multiple Tandem Access, as described in this Attachment.
- 4.2.1 Notwithstanding the forgoing, Think 12 shall establish an interconnection trunk group(s) to all BellSouth access and local tandems in the LATA where Think 12 has homed (i.e., assigned) its NPA/NXXs. Think 12 shall home its NPA/NXXs on the BellSouth tandems that serve the exchange rate center areas to which the NPA/NXXs are assigned. The specified exchange rate center assigned to each BellSouth tandem is defined in the LERG. Think 12 shall enter its NPA/NXX access and/or local tandem homing arrangements into the LERG.
- 4.3 Switched access traffic will be delivered to and from IXCs based on Think 12's NXX access tandem homing arrangement as specified by Think 12 in the LERG.
- Any Think 12 interconnection request that (1) deviates from the interconnection trunk group architectures as described in this Agreement, (2) affects traffic delivered to Think 12 from a BellSouth switch, and (3) requires special BellSouth switch translations and other network modifications will require Think 12 to submit a BFR/NBR via the BFR/NBR Process as set forth in Attachment 11.
- 4.5 Recurring and nonrecurring rates associated with interconnecting trunk groups between BellSouth and Think 12 are set forth in Exhibit A. To the extent a rate associated with the interconnecting trunk group is not set forth in Exhibit A, the rate shall be as set forth in the appropriate BellSouth intrastate Access Services Tariff or BellSouth's FCC No. 1 Tariff.

Version: 4Q06 Standard ICA

- 4.6 For two-way trunk groups that carry only both Parties' Local Traffic, the Parties shall be compensated at fifty percent (50%) of the nonrecurring and recurring rates for dedicated trunks and DS1 facilities. Think 12 shall be responsible for ordering and paying for any two-way trunks carrying Transit Traffic.
- 4.7 All trunk groups will be provisioned as SS7 capable where technically feasible. If SS7 is not technically feasible, multi-frequency (MF) protocol signaling shall be used.
- In cases where Think 12 is also an IXC, the IXC's Feature Group D (FG D) trunk group(s) must remain separate from the local interconnection trunk group(s).
- Each Party shall order interconnection trunks and trunk group including trunk and trunk group augmentations via the Access Service Request (ASR) process. A Firm Order Confirmation (FOC) shall be returned to the ordering Party, after receipt of a valid, error free ASR, within the timeframes set forth in each state's applicable Performance Measures. Notwithstanding the foregoing, blocking situations and projects shall be managed through BellSouth's Carrier Interconnection Switching Center (CISC) Project Management Group and Think 12's equivalent trunking group, and FOCs for such orders shall be returned in the timeframes applicable to the project. A project is defined as (1) a new trunk group or (2) a request for more than one hundred ninety-two (192) trunks on a single or multiple group(s) in a given BellSouth local calling area.
- 4.10 <u>Interconnection Trunk Groups for Exchange of Local Traffic and Transit Traffic</u>
- 4.10.1 Upon mutual agreement of the Parties in a joint planning meeting, the Parties shall exchange Local Traffic on two-way interconnection trunk group(s) with the quantity of trunks being mutually determined and the provisioning being jointly coordinated. Furthermore, the Parties shall agree upon the IP(s) for two-way interconnection trunk groups transporting both Parties' Local Traffic, ISP-Bound Traffic and IntraLATA Toll Traffic. Think 12 shall order such two-way trunks via the ASR process. BellSouth will use the Trunk Group Service Request (TGSR) to request changes in trunking. Furthermore, the Parties shall jointly review trunk performance and forecasts in accordance with Section 6 below. The Parties' use of two-way interconnection trunk groups for the transport of Local Traffic, ISP-Bound Traffic and IntraLATA Toll Traffic between the Parties does not preclude either Party from establishing additional one-way interconnection trunks for the delivery of its originated Local Traffic, ISP-Bound Traffic and IntraLATA Toll Traffic to the other Party. Other trunk groups for operator services, directory assistance and intercept must be established pursuant to BellSouth's intrastate Access Services Tariff and/or BellSouth's FCC No. 1 Tariff.
- 4.10.2 <u>BellSouth Access Tandem Interconnection.</u> BellSouth Access Tandem interconnection at a single Access Tandem provides access to those End Offices subtending that access tandem (Intratandem Access). Access Tandem interconnection is available for any of the following access tandem architectures:

- 4.10.2.1 Basic Architecture. In the basic architecture, Think 12's originating Local Traffic, ISP-Bound Traffic and IntraLATA Toll Traffic and originating and terminating Transit Traffic is transported on a single two-way trunk group between Think 12 and BellSouth Access Tandem(s) within a LATA to provide Intratandem Access. This trunk group carries Transit Traffic between Think 12 and ICOs, IXCs, other CLECs, CMRS providers that have a Meet Point Billing arrangement with BellSouth, and other network providers with which Think 12 desires to exchange traffic. This trunk group also carries Think 12 originated Transit Traffic transiting a single BellSouth Access Tandem destined to third party tandems such as an ICO tandem or other CLEC tandem. BellSouth originated Local Traffic, ISP-Bound Traffic and IntraLATA Toll Traffic is transported on a separate single one-way trunk group terminating to Think 12. The LERG contains current routing and tandem serving arrangements. The basic Architecture is illustrated in Exhibit B.
- 4.10.2.2 One-Way Trunk Group Architecture. In one-way trunk group architecture, the Parties interconnect using three (3) separate trunk groups. A one-way trunk group provides Intratandem Access for Think 12-originated Local Traffic, ISP-Bound Traffic and IntraLATA Toll Traffic destined for BellSouth end users. A second one-way trunk group carries BellSouth-originated Local Traffic, ISP-Bound Traffic and IntraLATA Toll Traffic destined for Think 12 end users. A two-way trunk group provides Intratandem Access for Think 12's originating and terminating Transit Traffic. This trunk group carries Transit Traffic between Think 12 and ICOs, IXCs, other CLECs, CMRS providers that have a Meet Point Billing arrangement with BellSouth, and other network providers with which Think 12 exchanges traffic. This trunk group also carries Think 12 originated Transit Traffic transiting a single BellSouth Access Tandem destined to third party tandems such as an ICO tandem or other CLEC tandem. BellSouth originated Local Traffic, ISP-Bound Traffic and IntraLATA Toll Traffic is transported on a separate single one-way trunk group terminating to Think 12. The LERG contains current routing and tandem serving arrangements. The one-way trunk group architecture is illustrated in Exhibit C.
- 4.10.2.3 Two-Way Trunk Group Architecture. The two-way trunk group Architecture establishes one (1) two-way trunk group to provide Intratandem Access for the exchange of Local Traffic, ISP-Bound Traffic and IntraLATA Toll Traffic between Think 12 and BellSouth. In addition, a separate two-way transit trunk group must be established for Think 12's originating and terminating Transit Traffic. This trunk group carries Transit Traffic between Think 12 and ICOs, IXCs, other CLECs, CMRS providers that have a Meet Point Billing arrangement with BellSouth, and other network providers with which Think 12 exchanges traffic. This trunk group also carries Think 12 originated Transit Traffic transiting a single BellSouth Access Tandem destined to third party tandems such as an ICO tandem or other CLEC tandem. BellSouth originated traffic may, in order to prevent or remedy traffic blocking situations, be transported on a separate single one-way trunk group terminating to Think 12. However, where Think 12 is responsive in a timely manner to BellSouth's transport needs for its originated traffic, BellSouth

originating traffic will be placed on the two-way Local Traffic trunk group carrying ISP-Bound Traffic and IntraLATA Toll Traffic. The LERG contains current routing and tandem serving arrangements. The two-way trunk group architecture is illustrated in Exhibit D.

4.10.2.4 Supergroup Architecture. In the supergroup architecture, the Parties' Local Traffic, ISP-Bound Traffic and IntraLATA Toll Traffic and Think 12's Transit Traffic are exchanged on a single two-way trunk group between Think 12 and BellSouth to provide Intratandem Access to Think 12. This trunk group carries Transit Traffic between Think 12 and ICOs, IXCs, other CLECs, CMRS providers that have a Meet Point Billing arrangement with BellSouth, and other network providers with which Think 12 desires to exchange traffic. This trunk group also carries Think 12 originated Transit Traffic transiting a single BellSouth Access Tandem destined to third party tandems such as an ICO tandem or other CLEC tandem. BellSouth originated traffic may, in order to prevent or remedy traffic blocking situations, be transported on a separate single one-way trunk group terminating to Think 12. However, where Think 12 is responsive in a timely manner to BellSouth's transport needs for its originated traffic, BellSouth originating traffic will be placed on the Supergroup. Other trunk groups for operator services, directory assistance, emergency services and intercept must be established pursuant to the applicable BellSouth tariff if service is requested. The LERG contains current routing and tandem serving arrangements. The supergroup architecture is illustrated in Exhibit E.

4.10.2.5 Multiple Tandem Access (MTA) Interconnection

- 4.10.2.5.1 Where Think 12 does not choose access tandem interconnection at every BellSouth Access Tandem within a LATA. Think 12 must utilize BellSouth's MTA interconnection. To utilize MTA Think 12 must establish an interconnection trunk group(s) at a minimum of one (1) BellSouth Access Tandem within each LATA as required. BellSouth will route Think 12's originated Local Traffic, ISP-Bound Traffic and IntraLATA Toll Traffic for LATA wide transport and termination. Think 12 must also establish an interconnection trunk group(s) at all BellSouth Access Tandems where Think 12 NXXs are homed as described in Section 4.2.1 above. If Think 12 does not have NXXs homed at any particular BellSouth Access Tandem within a LATA and elects not to establish an interconnection trunk group(s) at such BellSouth Access Tandem, Think 12 can order MTA in each BellSouth Access Tandem within the LATA where it does have an interconnection trunk group(s) and BellSouth will terminate Think 12's Local Traffic, ISP-Bound Traffic and IntraLATA Toll Traffic to end users served through those BellSouth Access Tandems where Think 12 does not have an interconnection trunk group(s). MTA shall be provisioned in accordance with BellSouth's Ordering Guidelines.
- 4.10.2.5.2 Think 12 may also utilize MTA to route its originated Transit Traffic; provided, however, that MTA may not be utilized to route switched access traffic that

Version: 4Q06 Standard ICA

transits the BellSouth network to an IXC. Switched access traffic originated by or terminated to Think 12 will be delivered to and from IXCs based on Think 12's NXX access tandem homing arrangement as specified by Think 12 in the LERG.

- 4.10.2.5.3 Compensation for MTA shall be at the applicable tandem switching and transport charges specified in Exhibit A and shall be billed in addition to any Call Transport and Termination charges.
- 4.10.2.5.4 To the extent Think 12 does not purchase MTA in a LATA served by multiple Access Tandems, Think 12 must establish an interconnection trunk group(s) to every Access Tandem in the LATA to serve the entire LATA. To the extent Think 12 routes its traffic in such a way that utilizes BellSouth's MTA service without properly ordering MTA, Think 12 shall pay BellSouth the associated MTA charges.

4.10.3 <u>Local Tandem Interconnection</u>

- 4.10.3.1 Local Tandem Interconnection arrangement allows Think 12 to establish an interconnection trunk group(s) at BellSouth local tandems for: (1) the delivery of Think 12-originated Local Traffic and ISP-Bound Traffic transported and terminated by BellSouth to BellSouth End Offices served by those BellSouth local tandems, and (2) for local Transit Traffic transported by BellSouth for third party network providers who have also established an interconnection trunk group(s) at those BellSouth local tandems.
- 4.10.3.2 When a specified local calling area is served by more than one (1) BellSouth local tandem, Think 12 must designate a "home" local tandem for each of its assigned NPA/NXXs and establish trunk connections to such local tandems. Additionally, Think 12 may choose to establish an interconnection trunk group(s) at the BellSouth local tandems where it has no codes homing but is not required to do so. Think 12 may deliver Local Traffic and ISP-Bound Traffic to a "home" BellSouth local tandem that is destined for other BellSouth or third party network provider end offices subtending other BellSouth local tandems in the same local calling area where Think 12 does not choose to establish an interconnection trunk group(s). It is Think 12's responsibility to enter its own NPA/NXX local tandem homing arrangements into the LERG either directly or via a vendor in order for other third party network providers to determine appropriate traffic routing to Think 12's codes. Likewise, Think 12 shall obtain its routing information from the LERG.
- 4.10.3.3 Notwithstanding establishing an interconnection trunk group(s) to BellSouth's local tandems, Think 12 must also establish an interconnection trunk group(s) to BellSouth Access Tandems within the LATA on which Think 12 has NPA/NXXs homed for the delivery of Interexchange Carrier Switched Access and toll traffic, and traffic to Type 2A CMRS connections located at the Access Tandems. BellSouth shall not switch SWA traffic through more than one BellSouth access tandem. SWA, Type 2A CMRS or toll traffic routed to the local tandem in error

Version: 4Q06 Standard ICA

will not be backhauled to the BellSouth Access Tandem for completion. (Type 2A CMRS interconnection is defined in Section A35 of BellSouth's GSST).

- 4.10.3.4 BellSouth's provisioning of Local Tandem Interconnection assumes that Think 12 has executed the necessary local interconnection agreements with the other third party network providers subtending those local tandems as required by the Act.
- 4.10.4 <u>Direct End Office-to-End Office Interconnection</u>
- 4.10.4.1 Direct End Office-to-End Office one-way or two-way interconnection trunk groups allow for the delivery of a Party's originating Local Traffic, ISP-Bound Traffic and IntraLATA Toll Traffic to the terminating Party on a direct end office-to-end office basis.
- 4.10.4.2 The Parties shall utilize direct end office-to-end office trunk groups under any one (1) of the following conditions:
- 4.10.4.2.1 <u>Tandem Exhaust.</u> If a tandem through which the Parties are interconnected is unable to, or is forecasted to be unable to support additional traffic loads for any period of time, the Parties will mutually agree on an end office trunking plan that will alleviate the tandem capacity shortage and ensure completion of traffic between Think 12 and BellSouth.
- 4.10.4.2.2 Traffic Volume. To the extent either Party has the capability to measure the amount of traffic between Think 12's switch and a BellSouth End Office and where such traffic exceeds or is forecasted to exceed a single DS1 of traffic per month, then the Parties shall install and retain direct end office trunking sufficient to handle such traffic volumes. Either Party will install additional capacity between such points when overflow traffic exceeds or is forecasted to exceed a single DS1 of traffic per month. In the case of one-way trunking, additional trunking shall only be required by the Party whose trunking has achieved the preceding usage threshold.
- 4.10.4.2.3 <u>Mutual Agreement.</u> The Parties may install direct end office trunking upon mutual agreement in the absence of conditions (1) or (2) above.
- 4.10.5 <u>Transit Traffic Trunk Group</u>
- 4.10.5.1 Transit Traffic trunks can either be two-way trunks or two (2) one-way trunks ordered by Think 12 to deliver and receive Transit Traffic. Establishing Transit Traffic trunks at BellSouth Access and Local Tandems provides Intratandem Access to the third parties also interconnected at those tandems. Think 12 shall be responsible for all recurring and nonrecurring charges associated with Transit Traffic trunks and facilities.

Version: 4Q06 Standard ICA

4.10.5.2 <u>Toll Free Traffic</u>

- 4.10.5.2.1 If Think 12 chooses BellSouth to perform the Service Switching Point (SSP) Function (i.e., handle Toll Free database queries) from BellSouth's switches, all Think 12 originating Toll Free traffic will be routed over the Transit Traffic Trunk Group and shall be delivered using GR-394 format. Carrier Code "0110" and Circuit Code (to be determined for each LATA) shall be used for all such calls.
- 4.10.5.2.2 Think 12 may choose to perform its own Toll Free database queries from its switch. In such cases, Think 12 will determine the nature (local/intraLATA/interLATA) of the Toll Free call (local/IntraLATA/InterLATA) based on the response from the database. If the call is a BellSouth local or intraLATA Toll Free call, Think 12 will route the post-query local or IntraLATA converted ten (10)-digit local number to BellSouth over the local or intraLATA trunk group. If the call is a third party (ICO, IXC, CMRS or other CLEC) local or intraLATA Toll Free call, Think 12 will route the post-query local or intraLATA converted ten (10)-digit local number to BellSouth over the Transit Traffic Trunk Group and Think 12 shall provide to BellSouth a Toll Free billing record when appropriate. If the guery reveals the call is an interLATA Toll Free call, Think 12 will route the post-query interLATA Toll Free call (1) directly from its switch for carriers interconnected with its network or (2) over the Transit Traffic Trunk Group to carriers that are not directly connected to Think 12's network but that are connected to BellSouth's Access Tandem.
- 4.10.5.2.3 All post-query Toll Free calls for which Think 12 performs the SSP function, if delivered to BellSouth, shall be delivered using GR-394 format for calls destined to IXCs, and GR-317 format for calls destined to end offices that directly subtend a BellSouth Access Tandem within the LATA.

5 Network Design And Management For Interconnection

- 5.1 <u>Network Management and Changes.</u> The Parties will exchange toll-free maintenance contact numbers and escalation procedures. The Parties will provide public notice of network changes in accordance with applicable federal and state rules and regulations.
- Interconnection Technical Standards. The interconnection of all networks will be based upon accepted industry/national guidelines for transmission standards and traffic blocking criteria. Interconnecting facilities shall conform, at a minimum, to the telecommunications industry standard of DS1 pursuant to Telcordia Standard No. GR-NWT-00499. Where Think 12 chooses to utilize SS7 signaling, also known as CCS7, SS7 connectivity is required between the Think 12 switch and the BellSouth STP. BellSouth will provide SS7 signaling using Common Channel Signaling Access Capability in accordance with the technical specifications set forth in the BellSouth Guidelines to Technical Publication, GR-905-Core. Facilities of each Party shall provide the necessary on-hook, off-hook answer and

Version: 4Q06 Standard ICA

disconnect supervision and shall provide calling number ID (Calling Party Number) when technically feasible.

5.3 <u>Network Management Controls.</u> Both Parties will work cooperatively to apply sound network management principles by invoking appropriate network management controls (e.g., call gapping) to alleviate or prevent network congestion.

6 Forecasting for Trunk Provisioning

- 6.1 Within six (6) months after execution of this Agreement, Think 12 shall provide an initial interconnection trunk group forecast for each LATA in which it plans to provide service within BellSouth's region. Upon receipt of Think 12's forecast, the Parties shall conduct a joint planning meeting to develop a joint interconnection trunk group forecast. Each forecast provided under this Section shall be deemed Confidential Information under the General Terms and Conditions.
- At a minimum, the forecast shall include the projected quantity of Transit Trunks, Think 12-to-BellSouth one-way trunks (Think 12 Trunks), BellSouth-to-Think 12 one-way trunks (BellSouth Trunk Groups) and/or two-way interconnection trunks, if the Parties have agreed to interconnect using two-way trunking to transport the Parties' Local Traffic, ISP-Bound Traffic and IntraLATA Toll Traffic. The quantities shall be projected for a minimum of six (6) months and shall include an estimate of the current year plus the next two (2) years total forecasted quantities. The Parties shall mutually develop BellSouth Trunk Groups and/or two-way interconnection trunk forecast quantities.
- All forecasts shall include, at a minimum, Access Carrier Terminal Location (ACTL), trunk group type (e.g., local/intraLATA toll, Transit, Operator Services, 911, etc.), A location/Z location (CLLI codes for Think 12 location and BellSouth location where the trunks shall terminate), interface type (e.g., DS1), Direction of Signaling, Trunk Group Number, if known, (commonly referred to as the 2-6 code) and forecasted trunks in service each year (cumulative).
- Once initial interconnection trunk forecasts have been developed, Think 12 shall continue to provide interconnection trunk forecasts at mutually agreeable intervals. Think 12 shall use its best efforts to make the forecasts as accurate as possible based on reasonable engineering criteria. The Parties shall continue to develop Reciprocal Trunk Group and/or two-way interconnection trunk forecasts as described in Section 6.1.1 above.
- The submission and development of interconnection trunk forecasts shall not replace the ordering process for local interconnection trunks. Each Party shall exercise its best efforts to provide the quantity of interconnection trunks mutually forecasted. However, the provision of the forecasted quantity of interconnection trunks is subject to trunk terminations and facility capacity existing at the time the trunk order is submitted. Furthermore, the receipt and development of trunk

Version: 4Q06 Standard ICA

forecasts does not imply any liability for failure to perform if capacity (trunk terminations or facilities) is not available for use at the forecasted time.

6.4 Trunk Utilization

- 6.4.1 For the BellSouth Trunk Groups that are Final Trunk Groups (BellSouth Final Trunk Groups), BellSouth and Think 12 shall monitor traffic on each BellSouth Final Trunk Group that is ordered and installed. The Parties agree that the BellSouth Final Trunk Groups will be utilized at sixty percent (60%) of the time consistent busy hour utilization level within ninety (90) days of installation. The Parties agree that the BellSouth Final Trunk Groups will be utilized at eighty percent (80%) of the time consistent busy hour utilization level within one hundred eighty (180) days of installation. Any BellSouth Final Trunk Group not meeting the minimum thresholds set forth in this Section are defined as "under-utilized" trunks. Subject to Section 6.4.2 below, BellSouth may disconnect any under-utilized BellSouth Final Trunk Groups and Think 12 shall refund to BellSouth the associated nonrecurring and recurring trunk and facility charges paid by BellSouth, if any.
- 6.4.2 BellSouth's CISC will notify Think 12 of any under-utilized BellSouth Trunk Groups and the number of such trunk groups that BellSouth wishes to disconnect. BellSouth will provide supporting information either by email or facsimile to the designated Think 12 interface. Think 12 will provide concurrence with the disconnection in seven (7) business days or will provide specific information supporting why the trunks should not be disconnected. Such supporting information should include expected traffic volumes (including traffic volumes generated due to Local Number Portability) and the timeframes within which Think 12 expects to need such trunks. BellSouth's CISC Project Manager and Circuit Capacity Manager (CCM) will discuss the information with Think 12 to determine if agreement can be reached on the number of BellSouth Final Trunk Groups to be removed. If no agreement can be reached, BellSouth will issue disconnect orders to Think 12. The due date of these orders will be four (4) weeks after Think 12 was first notified in writing of the underutilization of the trunk groups.
- To the extent that any interconnection trunk group is utilized at a time-consistent busy hour of eighty percent (80%) or greater, the Parties may review the trunk groups and, if necessary, shall negotiate in good faith for the installation of augmented facilities.
- 6.4.4 For the two-way trunk groups, BellSouth and Think 12 shall monitor traffic on each interconnection trunk group that is ordered and installed. The Parties agree that within ninety (90) days of the installation of the BellSouth two-way trunk or trunks, the trunks will be utilized at 60 percent (60%) of the time consistent busy hour utilization level. The Parties agree that within one hundred eighty (180) days of the installation of a trunk or trunks, the trunks will be utilized at eighty percent

Version: 4Q06 Standard ICA

(80%) of the time consistent busy hour utilization level. Any trunk or trunks not meeting the minimum thresholds set forth in this Section are defined as "underutilized" trunks. BellSouth will request the disconnection of any under-utilized two-way trunk(s) and Think 12 shall refund to BellSouth the associated nonrecurring and recurring trunk and facility charges paid by BellSouth, if any.

- BellSouth's CISC will notify Think 12 of any under-utilized two-way trunk groups and the number of trunks that BellSouth wishes to disconnect. BellSouth will provide supporting information either by email or facsimile to the designated Think 12 interface. Think 12 will provide concurrence with the disconnection in seven (7) business days or will provide specific information supporting why the two-way trunks should not be disconnected. Such supporting information should include expected traffic volumes (including traffic volumes generated due to Local Number Portability) and the timeframes within which Think 12 expects to need such trunks. BellSouth's CISC Project Manager and CCM will discuss the information with Think 12 to determine if agreement can be reached on the number of trunks to be removed. If no agreement can be reached, Think 12 will issue disconnect orders to BellSouth. The due date of these orders will be four (4) weeks after Think 12 was first notified in writing of the under-utilization of the trunk groups.
- To the extent that any interconnection trunk group is utilized at a time-consistent busy hour of eighty percent (80%) or greater, the Parties may review the trunk groups and, if necessary, shall negotiate in good faith for the installation of augmented facilities.

7 Local Dialing Parity

7.1 BellSouth and Think 12 shall provide local and toll dialing parity, as defined in FCC rules and regulations, with no unreasonable dialing delays. Dialing parity shall be provided for all originating Telecommunications Services that require dialing to route a call.

8 Interconnection Compensation

- 8.1 Compensation for Call Transport and Termination for Local Traffic, ISP-Bound Traffic and IntraLATA Toll Traffic
- 8.1.1 For the purposes of this Attachment and for intercarrier compensation for Local Traffic exchanged between the Parties pursuant to this Attachment, Local Traffic is defined as any telephone call that originates from one Party's customer located in one exchange and terminates to the other Party's customer in either the same exchange, or other local calling area associated with the originating calling party's exchange as defined and specified in Section A3 of BellSouth's GSST.

Version: 4006 Standard ICA

- 8.1.1.1 Additionally, Local Traffic includes any cross boundary, voice-to-voice intrastate, interLATA or interstate, interLATA calls established as a local call by the ruling regulatory body.
- 8.1.2 For purposes of this Attachment and for intercarrier compensation for ISP-Bound Traffic exchanged between the Parties, ISP-Bound Traffic is defined as calls to an information service provider or Internet Service Provider (ISP) that are dialed by using a local dialing pattern (seven (7) or ten (10) digits) by a calling party in one (1) exchange to an ISP server or modem in either the same exchange or other local calling area associated with the originating exchange as defined and specified in Section A3 of BellSouth's GSST. ISP-Bound Traffic is not Local Traffic subject to reciprocal compensation, but instead is information access traffic subject to the FCC's jurisdiction.
- 8.1.3 Neither Party shall pay compensation to the other Party for per minute of use rate elements as set forth in Exhibit A associated with the Call Transport and Termination of Local Traffic or ISP-Bound Traffic.
- 8.1.4 The appropriate elemental rates set forth in Exhibit A shall apply for Transit Traffic as described in this Attachment and for MTA as described in this Attachment.
- 8.1.5 Neither Party shall represent Switched Access Traffic as Local Traffic or ISP-Bound Traffic for purposes of determining compensation for the call. If Think 12 delivers Switched Access Traffic to BellSouth for termination in violation of this Section, BellSouth shall charge Think 12 terminating switched access charges as set forth in BellSouth's Intrastate Access Services Tariff and/or BellSouth's FCC No. 1 Tariff, as appropriate. Additionally, such delivery of traffic shall constitute improper use of BellSouth facilities as set forth in Section 1.5.2 of Attachment 7 of this Agreement.
- 8.1.6 IntraLATA Toll Traffic is defined as all traffic, regardless of transport protocol method, that originates and terminates within a single LATA that is not Local Traffic or ISP-Bound traffic under this Attachment.
- 8.1.6.1 For terminating its intraLATA toll traffic on the other Party's network, the originating Party will pay the terminating Party BellSouth's current intrastate or interstate, whichever is appropriate, terminating switched access tariff rates as set forth in BellSouth's intrastate Access Services Tariffs and/or BellSouth's FCC No. 1 Tariff as filed and in effect with the FCC or appropriate Commission. The appropriate charges will be determined by the routing of the call. Additionally, if one (1) Party is the other Party's customer's presubscribed interexchange carrier or if one (1) Party's customer uses the other Party as an interexchange carrier on a 101XXXX basis, the originating party will charge the other Party the appropriate BellSouth originating switched access tariff rates as set forth in BellSouth's intrastate Access Services Tariff and/or BellSouth's FCC No. 1 Tariff as filed and in effect with the FCC or appropriate Commission.

- 8.1.7 If Think 12 assigns NPA/NXXs to specific BellSouth rate centers within the LATA and assigns numbers from those NPA/NXXs to Think 12 customer physically located outside of that LATA, BellSouth traffic originating from within the LATA where the NPA/NXXs are assigned and delivered to a Think 12 customer physically located outside of such LATA, shall not be deemed Local Traffic. Further, Think 12 agrees to identify such interLATA traffic to BellSouth and to compensate BellSouth for originating and transporting such interLATA traffic to Think 12 at BellSouth's FCC No. 1 Tariff rates.
- 8.2 If Think 12 does not identify such interLATA traffic to BellSouth, BellSouth will determine which whole Think 12 NPA/NXXs on which to charge the applicable rates for originating network access service as reflected in BellSouth's intrastate Access Services Tariff and/or BellSouth's FCC No. 1 Tariff. BellSouth shall make appropriate billing adjustments if Think 12 can provide sufficient information for BellSouth to determine whether or not said traffic is Local or ISP-Bound Traffic.

8.3 Jurisdictional Reporting

- 8.3.1 Percent Local Use (PLU). Each Party shall report to the other a PLU factor. The application of the PLU will determine the amount of local or ISP-Bound minutes to be billed to the other Party. Each Party shall update its PLU on the first of January, April, July and October of the year and shall send it to the other Party to be received no later than thirty (30) days after the first of each such month based on local and ISP-Bound usage for the past three (3) months ending the last day of December, March, June and September, respectively. Requirements associated with PLU calculation and reporting shall be as set forth in BellSouth's Jurisdictional Factors Reporting Guide.
- 8.3.2 Percent Local Facility (PLF). Each Party shall report to the other a PLF factor. The application of the PLF will determine the portion of switched dedicated transport to be billed per the local jurisdiction rates. The PLF shall be applied to Multiplexing, Local Channel and Interoffice Channel Switched Dedicated Transport utilized in the provision of local interconnection trunks. Each Party shall update its PLF on the first of January, April, July and October of the year and shall send it to the other Party to be received no later than thirty (30) days after the first of each such month to be effective the first bill period the following month, respectively. Requirements associated with PLF calculation and reporting shall be as set forth in BellSouth's Jurisdictional Factors Reporting Guide.
- 8.3.3 Percent Interstate Usage (PIU). Each Party shall report to the other the projected PIU factors, including but not limited to PIU associated with facilities (PIUE) and Terminating PIU (TPIU) factors. The application of the PIU will determine the respective interstate traffic percentages to be billed at BellSouth's FCC No. 1 Tariff rates. All jurisdictional report requirements, rules and regulations for Interexchange Carriers specified in BellSouth's intrastate Access Services Tariff

Version: 4Q06 Standard ICA

will apply to Think 12. After interstate and intrastate traffic percentages have been determined by use of PIU procedures, the PLU and PLF factors will be used for application and billing of local traffic and facilities. The intrastate toll traffic shall be billed at BellSouth's intrastate Access Services Tariff rates. Each Party shall update its PIUs on the first of January, April, July and October of the year and shall send it to the other Party to be received no later than thirty (30) days after the first of each such month, for all services showing the percentages of use for the past three (3) months ending the last day of December, March, June and September. Additional requirements associated with PIU calculations and reporting shall be as set forth in BellSouth's Jurisdictional Factors Reporting Guide.

- 8.3.4 Notwithstanding the provisions in Sections 8.3.1, 8.3.2, and 8.3.3 above, where BellSouth has message recording technology that identifies the jurisdiction of traffic terminated as defined in this Agreement, such information shall, at BellSouth's option, be utilized to determine the appropriate jurisdictional reporting factors (i.e., PLU, PIU, and/or PLF), in lieu of those provided by Think 12. In the event that BellSouth opts to utilize its own data to determine jurisdictional reporting factors, BellSouth shall notify Think 12 at least fifteen (15) days prior to the beginning of the calendar quarter in which BellSouth will begin to utilize its own data.
- Audits. On thirty (30) days written notice, Think 12 must provide BellSouth the ability and opportunity to conduct an annual audit to ensure the proper billing of traffic. Think 12 shall retain records of call detail for a minimum of nine (9) months from which the PLU, PLF and/or PIU can be ascertained. The audit shall be conducted during normal business hours at an office designated by Think 12. Audit requests shall not be submitted more frequently than one (1) time per calendar year. Audits shall be performed by an independent auditor chosen by BellSouth. The audited factor (PLF, PLU and/or PIU) shall be adjusted based upon the audit results and shall apply to the usage for the audited period through the time period when the audit is completed, to the usage for the quarter prior to the audit period, and to the usage for the two (2) quarters following the completion of the audit. If, as a result of an audit, Think 12 is found to have overstated the PLF, PLU and/or PIU by twenty percentage points (20%) or more, Think 12 shall reimburse BellSouth for the cost of the audit.
- 8.4 <u>Compensation for IntraLATA 8XX Traffic.</u> Think 12 shall pay the appropriate switched access charges set forth in the BellSouth's intrastate Access Services tariff and/or BellSouth's FCC No. 1 Tariff. Think 12 will pay BellSouth the database query charge as set forth in the applicable BellSouth intrastate Access Services Tariff and/or BellSouth's FCC No. 1 Tariff. Think 12 will be responsible for any applicable Common Channel Signaling (SS7) charges.
- 8.4.1 <u>Records for 8XX Billing.</u> Where technically feasible, each Party will provide to the other Party the appropriate records, in accordance with industry standards,

Version: 4Q06 Standard ICA

necessary for billing intraLATA 8XX providers. The records provided will be in a standard EMI format.

8.4.2 8XX Toll Free Dialing Ten Digit Screening Service (8XX TFD). BellSouth's provision of 8XX TFD to Think 12 requires interconnection from Think 12 to BellSouth's 8XX Signal Channel Point. Such interconnections shall be established pursuant to BellSouth's Common Channel Signaling Interconnection Guidelines and Telcordia's CCS Network Interface Specification document, TR-TSV-000905. Think 12 shall establish SS7 interconnection at the BellSouth LSTPs serving the BellSouth 8XX Signal Channel Points that Think 12 desires to query. The terms and conditions for 8XX TFD are set out in the appropriate BellSouth Access Services Tariff.

8.5 Mutual Provision of Switched Access Service

- 8.5.1 Switched Access Traffic. Switched Access Traffic is described as telephone calls requiring local transmission or switching services for the purpose of the origination or termination of Telephone Toll Service. Switched Access Traffic includes, but is not limited to, the following types of traffic: Feature Group A, Feature Group B, Feature Group C, Feature Group D, toll free access (e.g., 8XX), 900 access and their successors. Additionally, any PSTN interexchange telecommunications traffic, regardless of transport protocol method, where the originating and terminating points, end-to-end points, are in different LATAs, or are in the same LATA and the Parties' Switched Access services are used for the origination or termination of the call, shall be considered Switched Access Traffic. Irrespective of transport protocol method or method of originating or terminating the call, a call that originates in one LATA and terminates in another LATA (i.e., the end-toend points of the call) or a call in which the Parties' Switched Access Services are used for the origination or termination of the call, shall be considered Switched Access Traffic.
- 8.5.2 If a BellSouth end user chooses Think 12 as their presubscribed interexchange carrier, or if a BellSouth end user uses Think 12 as an interexchange carrier on a 101XXXX basis, BellSouth will charge Think 12 the appropriate BellSouth tariff charges for originating switched access services.
- Where the originating Party delivers a call to the terminating Party over switched access facilities, the originating Party will pay the terminating Party terminating, switched access charges as set forth in BellSouth's intrastate Access Services Tariff and/or BellSouth's FCC No. 1 Tariff, as appropriate.
- When Think 12's end office switch provides an access service connection to or from an IXC by a direct trunk group to the IXC utilizing BellSouth facilities, each Party will provide its own access services to the IXC and bill on a multi-bill, multi-tariff meet-point basis. Each Party will bill its own access services rates to the IXC with the exception of the interconnection charge. The interconnection charge will be billed by Think 12 as the Party providing the end office function. Each party

Version: 4Q06 Standard ICA

will use the Multiple Exchange Carrier Access Billing (MECAB) guidelines to establish Meet Point Billing for all applicable traffic. The Parties shall utilize a thirty (30) day billing period.

- 8.5.4.1 In cases where Think 12 has a unique hosted Revenue Accounting Office (RAO) code and Think 12's end office subtends the BellSouth Access Tandem switch for receipt or delivery of switched access traffic and provides an access service connection to or from an IXC via BellSouth's Access Tandem switch, BellSouth, as the tandem company agrees to provide to Think 12, as the End Office Company, as defined in MECAB, at no charge, all the switched access detail usage data, recorded at the access tandem, within no more than sixty (60) days after the recording date. Each Party will notify the other when it is not feasible to meet these requirements. As business requirements change, data reporting requirements may be modified as necessary.
- 8.5.5 BellSouth, as the tandem provider company, will retain for a minimum period of sixty (60) days, access message detail sufficient to recreate any data that is lost or damaged by the tandem provider company or any third party involved in processing or transporting data.
- 8.5.6 Think 12 shall not deliver switched access traffic to BellSouth for termination over any trunks and facilities other than Think 12 ordered switched access trunks and facilities.

8.6 Transit Traffic

- 8.6.1 BellSouth shall provide tandem switching and transport services for Think 12's Transit Traffic. Rates for local Transit Traffic and ISP-Bound Transit Traffic shall be the applicable rate elements for Tandem Switching, Common Transport and Tandem Intermediary Charge as set forth in Exhibit A. Rates for Switched Access Transit Traffic shall be the applicable charges as set forth in BellSouth's intrastate Access Services Tariff and/or BellSouth's FCC No. 1 Tariff. Billing associated with all Transit Traffic shall be pursuant to MECAB guidelines. Traffic between Think 12 and Wireless Type 1 third parties or Wireless Type 2A third parties that do not engage in Meet Point Billing with BellSouth shall not be treated as Transit Traffic from a routing or billing perspective until such time as such traffic is identifiable as Transit Traffic.
- 8.6.2 The delivery of traffic that transits the BellSouth network is excluded from any BellSouth billing guarantees. BellSouth agrees to deliver Transit Traffic to the terminating carrier; provided, however, that Think 12 is solely responsible for negotiating and executing any appropriate contractual agreements with the terminating carrier for the exchange of Transit Traffic through the BellSouth network. BellSouth will not be liable for any compensation to the terminating carrier or to Think 12. In the event that the terminating third party carrier imposes on BellSouth any charges or costs for the delivery of Transit Traffic, Think 12 shall reimburse BellSouth for such charges or costs.

Version: 4Q06 Standard ICA

- 8.7 For purposes of intercarrier compensation, BellSouth will not be responsible for any compensation associated with the exchange of traffic between Think 12 and a CLEC utilizing BellSouth switching. Where technically feasible, BellSouth will use commercially reasonable efforts to provide records to Think 12 to identify those CLECs utilizing BellSouth switching with whom Think 12 has exchanged traffic. Such traffic shall not be considered Transit Traffic from a routing or billing perspective, but instead will be considered as traffic exchanged solely between Think 12 and the CLEC utilizing BellSouth switching.
- 8.7.1 Think 12 is solely responsible for negotiating and executing any appropriate contractual agreements with the terminating carrier for the exchange of traffic with a CLEC utilizing BellSouth switching. BellSouth will not be liable for any compensation to the terminating carrier or to Think 12. In the event that the terminating third party carrier imposes on BellSouth any charges or costs for the delivery of such traffic, Think 12 shall reimburse BellSouth for all such charges or costs.
- 8.8 Think 12 shall send all IntraLATA toll traffic to be terminated by an independent telephone company to the End User's IntraLATA toll provider and shall not send such traffic to BellSouth as Transit Traffic. IntraLATA toll traffic shall be any traffic that originates outside of the terminating independent telephone company's local calling area.

9 Ordering Charges

- 9.1 The facilities purchased pursuant to this Attachment shall be ordered via the ASR process.
- 9.2 The rates, terms and conditions associated with submission and processing of ASRs are as set forth in BellSouth's FCC No. 1 Tariff, Section 5.

10 Basic 911 and E911 Interconnection

- 10.1 Basic 911 and E911 provides a caller access to the applicable emergency service bureau by dialing 911.
- Basic 911 Interconnection. BellSouth will provide to Think 12 a list consisting of each municipality that subscribes to Basic 911 service. The list will also provide, if known, the E911 conversion date for each municipality and, for network routing purposes, a ten (10) digit directory number representing the appropriate emergency answering position for each municipality subscribing to 911. Think 12 will be required to arrange to accept 911 calls from its end users in municipalities that subscribe to Basic 911 service and translate the 911 call to the appropriate ten (10) digit directory number as stated on the list provided by BellSouth. Think 12 will be required to route that call to the appropriate PSAP. When a municipality converts to E911 service, Think 12 will be required to begin using E911 procedures.

Version: 4Q06 Standard ICA

- 10.3 E911 Interconnection. Think 12 shall install a minimum of two (2) dedicated trunks originating from its SWC and terminating to the appropriate E911 tandem. The SWC must be in the same LATA as the E911 tandem. The dedicated trunks shall be, at a minimum, DS0 level trunks configured as part of a digital (one point five forty-four (1.544) Mb/s) interface (DS1 facility). The configuration shall use CAMA-type signaling with MF pulsing or SS7/ISUP signaling either of which shall deliver ANI with the voice portion of the call. If SS7/ISUP connectivity is used, Think 12 shall follow the procedures as set forth in Appendix A of the CLEC Users Guide to E911 for Facility Based Providers that is located on the BellSouth Interconnection Web site. If the user interface is digital, MF pulses as well as other AC signals shall be encoded per the u-255 Law convention. Think 12 will be required to provide BellSouth daily updates to the E911 database. Think 12 will be required to forward 911 calls to the appropriate E911 tandem along with ANI based upon the current E911 end office to tandem homing arrangement as provided by BellSouth. If the E911 tandem trunks are not available, Think 12 will be required to route the call to a designated seven (7) digit or ten (10) digit local number residing in the appropriate PSAP. This call will be transported over BellSouth's interoffice network and will not carry the ANI of the calling party. Think 12 shall be responsible for providing BellSouth with complete and accurate data for submission to the 911/E911 database for the purpose of providing 911/E911 to its end users.
- Trunks and facilities for 911 Interconnection may be ordered by Think 12 from BellSouth pursuant to the terms and conditions set forth in this Attachment.
- 10.5 The detailed practices and procedures for 911/E911 interconnection are contained in the E911 Local Exchange Carrier Guide For Facility-Based Providers that is located on the BellSouth Interconnection Services Web site.

11 SS7 Network Interconnection

11.1 SS7 Signaling. Both Parties will utilize LEC-to-LEC SS7 Signaling, where available, in conjunction with all traffic in order to enable interoperability of CLASS features and functions except for call return. SS7 signaling parameters will be provided, including but not limited to ANI, originating line information (OLI) calling company category and charge number. Privacy indicators will be honored, and the Parties will exchange Transactional Capabilities Application Part (TCAP) messages to facilitate SS7 based features between the respective networks. Neither Party shall alter the SS7 parameters, or be a party to altering such parameters, or knowingly pass SS7 parameters that have been altered in order to circumvent appropriate interconnection charges. Nothing herein shall obligate or otherwise require BellSouth to send SS7 messages or call-related database queries to Think 12's or any other third party's call-related database, unless otherwise agreed to by the Parties under a separate agreement.

Version: 4Q06 Standard ICA

- 11.2 <u>Signaling Call Information.</u> BellSouth and Think 12 will send and receive ten (10) digits for Local Traffic. Additionally, BellSouth and Think 12 will exchange the proper call information, (i.e., originated call company number and destination call company number, CIC, and OZZ) including all proper translations for routing between networks and any information necessary for billing.
- 11.3 SS7 Network Interconnection is the interconnection of Think 12 LSTP switches or Think 12 local or tandem switching systems with BellSouth STP switches. This interconnection provides connectivity that enables the exchange of SS7 messages among BellSouth switching systems and databases, Think 12 local or tandem switching systems, and other third party switching systems directly connected to the BellSouth SS7 network.
- 11.3.1 The connectivity provided by SS7 Network Interconnection shall fully support the functions of BellSouth switching systems and databases and Think 12 or other third party switching systems with A-link access to the BellSouth SS7 network.
- 11.3.2 If traffic is routed based on dialed or translated digits between a Think 12 local switching system and a BellSouth or other third party local switching system, either directly or via a BellSouth tandem switching system, then it is a requirement that the BellSouth SS7 network convey via SS7 Network Interconnection the TCAP messages that are necessary to provide Call Management services (i.e., Automatic Callback, Automatic Recall, and Screening List Editing) between the Think 12 LSTP switches and BellSouth or other third party local switch.
- 11.3.3 SS7 Network Interconnection shall provide:
- 11.3.3.1 Signaling Data Link functions, as specified in ANSI T1.111.2;
- 11.3.3.2 Signaling Link functions, as specified in ANSI T1.111.3; and
- 11.3.3.3 Signaling Network Management functions, as specified in ANSI T1.111.4.
- SS7 Network Interconnection shall provide all functions of the SCCP necessary for Class 0 (basic connectionless) service as specified in ANSI T1.112. This includes GTT and SCCP Management procedures as specified in ANSI T1.112.4. Where the destination signaling point is a BellSouth switching system or DB, or is another third party local or tandem switching system directly connected to the BellSouth SS7 network, SS7 Network Interconnection shall include final GTT of messages to the destination and SCCP Subsystem Management of the destination. Where the destination signaling point is a Think 12 local or tandem switching system, SS7 Network Interconnection shall include intermediate GTT of messages to a gateway pair of Think 12 LSTPs and shall not include SCCP Subsystem Management of the destination.
- 11.3.5 SS7 Network Interconnection shall provide all functions of the ISUP as specified in ANSI T1.113.

Version: 4006 Standard ICA

- 11.3.6 SS7 Network Interconnection shall provide all functions of the TCAP as specified in ANSI T1.114.
- 11.3.7 If Internetwork MRVT and SRVT become approved ANSI standards and available capabilities of BellSouth STPs, SS7 Network Interconnection may provide these functions of the OMAP.
- 11.4 <u>Interface Requirements.</u> The following SS7 Network Interconnection interface options are available to connect Think 12 or Think 12-designated local or tandem switching systems or signaling transfer point switches to the BellSouth SS7 network:
- 11.4.1 A-link interface from Think 12 local or tandem switching systems; and
- 11.4.2 B-link interface from Think 12 STPs.
- The Signaling Point of Interconnection for each link shall be located at a cross-connect element in the central office where the BellSouth STP is located. There shall be a DS1 or higher rate transport interface at each of the signaling points of interconnection. Each signaling link shall appear as a DS0 channel within the DS1 or higher rate interface.
- BellSouth shall provide intraoffice diversity between the Signaling Point of Interconnection and the BellSouth STP, so that no single failure of intraoffice facilities or equipment shall cause the failure of both B-links in a layer connecting to a BellSouth STP.
- 11.4.5 The protocol interface requirements for SS7 Network Interconnection include the MTP, ISUP, SCCP, and TCAP. These protocol interfaces shall conform to the applicable industry standard technical references.
- BellSouth shall set message screening parameters to accept messages from Think 12 local or tandem switching systems destined to any signaling point in the BellSouth SS7 network with which the Think 12 switching system has a valid signaling relationship.
- Rates. The Parties shall institute a "bill and keep" compensation plan under which neither Party will charge the other Party for ISUP CCS7 signaling messages associated with Local Traffic. The portion of ISUP CCS7 signaling messages utilized for Local Traffic, which is subject to bill and keep in accordance with this section, shall be determined based upon the application of the applicable signaling factors set forth in BellSouth's Jurisdictional Factors Reporting Guide. All other CCS7 signaling messages associated with Local Traffic will be billed at the rates set forth in Exhibit A. In addition, CCS7 facility charges, including charges for signaling ports and signaling links, utilized for Local Traffic will be billed at the rates set forth in Exhibit A. CCS7 signaling messages, signaling ports, and signaling links associated with interstate calls and with intrastate non-local calls,

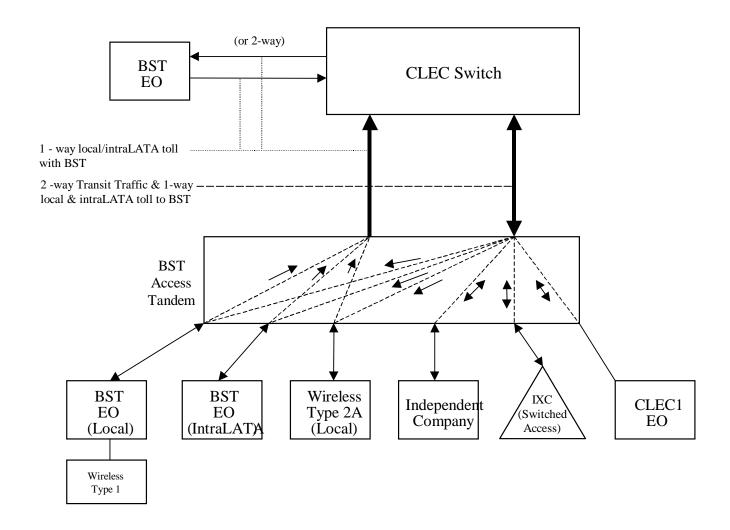
Version: 4Q06 Standard ICA

shall be billed in accordance with the applicable BellSouth intrastate Access Services Tariff and BellSouth's FCC No. 1 Tariff for switched access services.

Version: 4Q06 Standard ICA

Basic Architecture

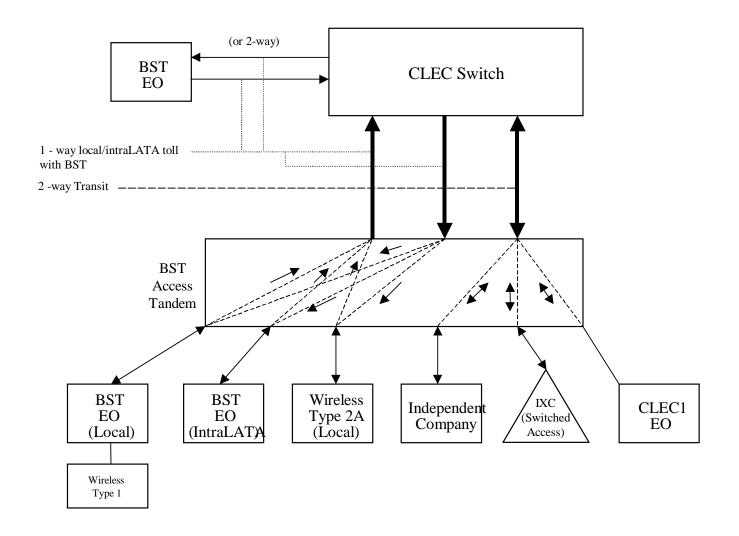
Exhibit B



Version: 4Q(11/30/06

One-Way Architecture

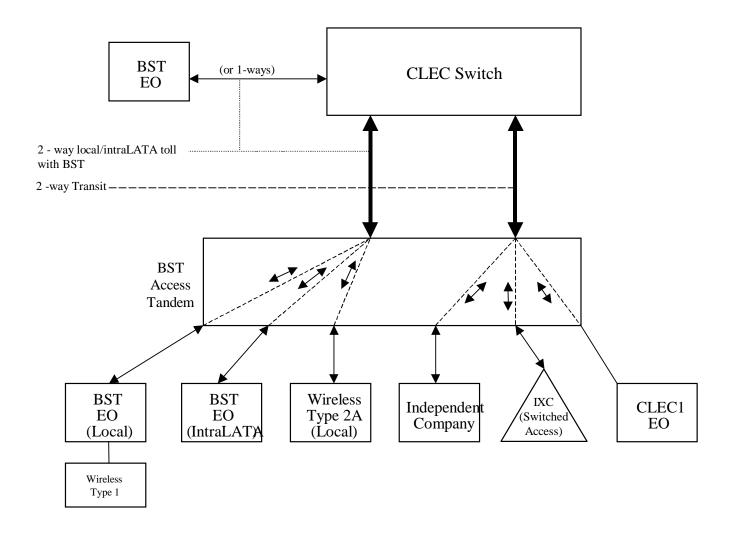
Exhibit C



Version: 4Q(11/30/06

Two-Way Architecture

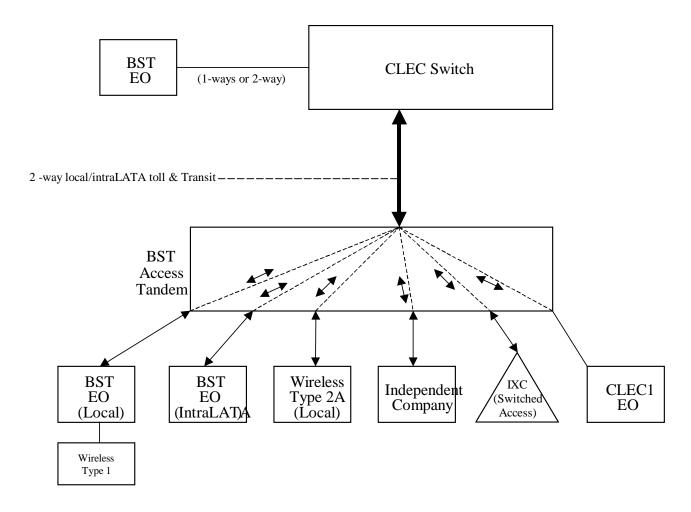
Exhibit D



Version: 4Q(11/30/06

Supergroup Architecture

Exhibit E



Version: 4Q06 Standard ICA

LOCAL INT	ERCONNECTION - Alabama												Att: 3 Exh: A			
CATEGORY	RATE ELEMENTS	Interim	Zone	BCS	USOC			RATES(\$)			Svc Order Submitted Elec per LSR		Incremental Charge - Manual Svc Order vs. Electronic- 1st	Incremental Charge - Manual Svc Order vs. Electronic- Add'l	Incremental Charge - Manual Svc Order vs. Electronic- Disc 1st	Incremental Charge - Manual Svc Order vs. Electronic- Disc Add'l
						Rec	Nonred First		Nonrecurring First	Disconnect Add'l	SOMEC	SOMAN	SOMAN	Rates(\$) SOMAN	SOMAN	SOMAN
							riist	Add'l	riist	Add I	SOMEC	SUMAN	SUMAN	SUMAN	SUMAN	SUMAN
LOCAL INTER	CONNECTION (CALL TRANSPORT AND TERMINATION)															
	"bk" beside a rate indicates that the Parties have agreed to bill a	and keep	for the	at element pursuant t	o the terms a	nd conditions in	Attachment 3.							l.	l.	
TAND	EM SWITCHING															
	Tandem Switching Function Per MOU					0.0004980bk										L
	Multiple Tandem Switching, per MOU (applies to intial tandem					0.000400										
\vdash	only) Tandem Intermediary Charge, per MOU*					0.000498 0.0025										\vdash
* This	charge is applicable only to transit traffic and is applied in addition	n to app	licable	switching and/or inte	erconnection				1			I		ı	ı	
	K CHARGE			•		<u> </u>										
	Installation Trunk Side Service - per DS0			OHD	TPP6X		21.56	8.12								
	Installation Trunk Side Service - per DS0			OHD	TPP9X		21.56	8.12								
 	Dedicated End Office Trunk Port Service-per DS0** Dedicated End Office Trunk Port Service-per DS1**		1	OHD OH1 OH1MS	TDEOP TDE1P	0.00			 							
	Dedicated End Office Trunk Port Service-per DS1 Dedicated Tandem Trunk Port Service-per DS0**			OHD	TDWOP	0.00										—
	Dedicated Tandem Trunk Port Service-per DS0* Dedicated Tandem Trunk Port Service-per DS1**			OH1 OH1MS	TDW1P	0.00										
	rate element is recovered on a per MOU basis and is included in	the End	Office	Switching and Tand			elements									
COMM	ON TRANSPORT (Shared)							-								
\vdash	Common Transport - Per Mile, Per MOU		<u> </u>		ļ	0.0000023bk										!
LOCAL INTER	COMMON Transport - Facilities Termination Per MOU CONNECTION (DEDICATED TRANSPORT)		-			0.0003224bk										
	OFFICE CHANNEL - DEDICATED TRANSPORT				l									l	l	i
INTER	Interoffice Channel - Dedicated Transport - 2-Wire Voice Grade -				1				1					1	1	
	Per Mile per month			ОНМ	1L5NF	0.008838										İ
	Interoffice Channel - Dedicated Transport- 2- Wire Voice Grade -															
	Facility Termination per month			OHM	1L5NF	21.13	40.54	27.41	16.74	6.90						
	Interoffice Channel - Dedicated Transport - 56 kbps - per mile per															ĺ
	month		-	OHM	1L5NK	0.008838										
	Interoffice Channel - Dedicated Transport - 56 kbps - Facility Termination per month			ОНМ	1L5NK	15.12	40.54	27.41	16.74	6.90						İ
	Interoffice Channel - Dedicated Transport - 64 kbps - per mile per			OT IIVI	ILSINIC	10.12	40.04	27.41	10.74	0.50						
	month			ОНМ	1L5NK	0.008838										İ
	Interoffice Channel - Dedicated Transport - 64 kbps - Facility															
	Termination per month			ОНМ	1L5NK	15.12	40.54	27.41	16.74	6.90						
	Interoffice Channel - Dedicated Channel - DS1 - Per Mile per			OLIA OLIAMO	41.5811	0.40										İ
	month Interoffice Channel - Dedicated Tranport - DS1 - Facility			OH1, OH1MS	1L5NL	0.18										-
	Termination per month			OH1, OH1MS	1L5NL	60.16	89.27	81.81	16.35	14.44						İ
	Interoffice Channel - Dedicated Transport - DS3 - Per Mile per			0111, 01111110	120112	00.10	00.27	01.01	10.00							
	month			OH3, OH3MS	1L5NM	4.09										
	Interoffice Channel - Dedicated Transport - DS3 - Facility															
	Termination per month		<u> </u>	OH3, OH3MS	1L5NM	703.52	278.75	162.76	60.20	58.46		l				<u> </u>
LOCAL	CHANNEL - DEDICATED TRANSPORT Local Channel - Dedicated - 2-Wire Voice Grade per month	1	1	ОНМ	TEFV2	13.97	193.10	33.17	36.64	3.20		1		1	1	
	Local Channel - Dedicated - 2-Wire Voice Grade per month		1	OHM	TEFV4	14.93	193.10	33.60	37.11	3.20		-				\vdash
	Local Channel - Dedicated - DS1 per month			OH1	TEFHG	35.76	177.47	153.72	22.19	15.26						
	·															
	Local Channel - Dedicated - DS3 Facility Termination per month			OH3	TEFHJ	416.54	451.52	263.94	119.49	83.58						l
LOCAL	INTERCONNECTION MID-SPAN MEET	_		louus	leer.											1
\vdash	Local Channel - Dedicated - DS1 per month Local Channel - Dedicated - DS3 per month		1	OH1MS OH3MS	TEFHG TEFHJ	0.00	0.00		-							
MULTI	PLEXERS	1	<u> </u>	UI 131VI3	LIELLIA	0.00	0.00		1			·		l	l	
INICETII	Channelization - DS1 to DS0 Channel System			OH1, OH1MS	SATN1	101.06	91.04	62.57	10.54	9.79						
	DS3 to DS1 Channel System per month			OH3, OH3MS	SATNS	166.13	178.14	93.97	33.26	31.63						
	DS3 Interface Unit (DS1 COCI) per month			OH1, OH1MS	SATCO	12.70	6.58	4.72		_						
	If no rate is identified in the contract, the rates, terms, and cond	itions fo	r the s	pecific service or fund	ction will be a	s set forth in ap	plicable BellSo	uth tariff.								1
SIGNALING (C			fauth -	t alamant m	the terms	d sandition: '	Attachment 2		l			l				L
NOTE:	"bk" beside a rate indicates that the parties have agreed to bill at CCS7 Signaling Termination, Per STP Port	на кеер	ior tha	UDB	PT8SX	130.83	Attachment 3.		1			l				
\vdash	CCS7 Signaling Termination, Fer STF Fort			000	1 100/	0.0000569										
	CCS7 Signaling Connection, Per DS1 level link (A link)			UDB	TPP6A	15.46	35.53	35.53	16.44	16.44						
	CCS7 Signaling Connection, Per DS3 level link (A link)			UDB	TPP9A	15.46	35.53	35.53	16.44	16.44						
	CCS7 Signaling Connection, Per DS1 level link (B link) (also known]				1
	as D link)	l	1	UDB	TPP6B	15.46	35.53	35.53	16.44	16.44		l		l	l	<u> </u>

LOCAL INT	ERCONNECTION - Alabama												Att: 3 Exh: A			
CATEGORY	RATE ELEMENTS	Interim	Zone	BCS	usoc			RATES(\$)				Submitted		Incremental Charge - Manual Svc Order vs. Electronic- Add'I	Charge -	Incremental Charge - Manual Svc Order vs. Electronic- Disc Add'l
						Rec	Nonrec	urring	Nonrecurring	Disconnect			oss	Rates(\$)		
						Rec	First	Add'l	First	Add'l	SOMEC	SOMAN	SOMAN	SOMAN	SOMAN	SOMAN
	CCS7 Signaling Connection, Per DS3 level link (B link) (also known as D link)			UDB	TPP9B	15.46	35.53	35.53	16.44	16.44						
	CCS7 Signaling Usage, Per ISUP Message					0.0000142bk										
	CCS7 Signaling Usage Surrogate, per link per LATA			UDB	STU56	650.33bk										
	CCS7 Signaling Point Code, per Originating Point Code Establishment or Change, per STP affected			UDB	CCAPO		29.01	29.01	35.57	35.57						
	CCS7 Signaling Connection, Switched access service, interface groups, transmissiom paths 6 DS1 level path with bit stream signaling			UDB	TPP6X	15.46	35.53	35.53	16.44	16.44						
	CCS7 Signaling Connection, Switched access service, interface groups, transmissiom paths 9 DS3 level path with bit stream signaling			UDB	TPP9X	15.46	35.53	35.53	16.44	16.44						

CATEGORY RATE ELEMENTS Interim Zone BCS USOC RATES(\$) BCS USOC RATES(\$) Sv. Order Submitted Submitted Charge - Charge - Charge - Manual Sv. Order vs. Electronic-1st Add'I Disc 1st Disc	OCAL INT	ERCONNECTION - Florida												Att: 3 Exh: A			
Control Transcriptor (Control Contro			Interim	Zone	BCS	usoc						Submitted Elec	Submitted Manually	Incremental Charge - Manual Svc Order vs. Electronic-	Charge - Manual Svc Order vs. Electronic-	Charge - Manual Svc Order vs. Electronic-	Incremental Charge - Manual Svc Order vs. Electronic- Disc Add'l
COLOR ATTROCONNECTION (CALL TRANSPORT AND TERMANTON)							Rec		curring								
NOTE: 12 Seeds a rate rolection that the Parties have agreed to bill and serve for the demond pursuant to the terms and conditions in Additional Control of Contr							Nec	First	Add'l	First	Add'l	SOMEC	SOMAN	SOMAN	SOMAN	SOMAN	SOMAN
NOTE: 12 Seeds a rate rolection that the Parties have agreed to bill and serve for the demond pursuant to the terms and conditions in Additional Control of Contr																	
TAMES SWITCHING TAMES SWIT			<u> </u>	L		<u> </u>	<u> </u>										
Traveler Search Per MOU (applies to red foreign 0.00091198. 0.0009			and keep	for tha	at element pursuant	to the terms a	nd conditions in	Attachment 3.									
Marghe Factors Switching per MOD (species to reliably stories) Commission Com	I ANDE		1		1	1	0.0006010bk			1		1	1		1	ı	
Part Part							0.00000 TBDK										
Target intermetably Cheep per MOLT							0.0006019										
This charge is applicable only to branch traffic and is applied to addition to applicable on the first and is applied to addition to applied to addition to applied to applied to addition to the state St																	
TRUMP CHANGE	* This o		n to app	licable	switching and/or int	erconnection	charges.	U									
Securition Trunc Side Service: per DSD		K CHARGE															
Declarate End Office Trank Prof. Services per 0591" OH1 OH1MS TDEP 0.00																	
Desidence Exc Office Trans Post Service-pec DST**								21.73	8.19								
Destored Tarenth Trans Port Service per 858" GHS TDWOP D.0.0			-												ļ		
Designated Targeton Targeton (1 Service per DS)			1	 											 		-
**This rate element is recovered on a per MOU basis and is included in the End Office Switching and Tandom Switching. per MOU rate elements	-		1	-													
COMMON TRANSPORT (Shared) Common Transport - Parking Per Mix (De M	** This		the End	Office		lem Switching		elements					l .			l .	
Common Tamport - Perfulis Per MOU 0.000003728 0.0000000000000000000000000000000000			בווע			O. ROTHING	, pooo rate										
Common Transport - Facilities Termination Fer MOU							0.0000035bk										
JOCAL NETECONECTION (DEDICATED TRANSPORT)																	
Interoffice Charer - Dedicated Transport - 2 Wire Voice Grade - Pet Mils per morth 11,5NF 0,0091 11,5NF 0,0091 11,5NF 25,32 47,35 31,78 18,31 7,03		CONNECTION (DEDICATED TRANSPORT)															
Pet Nils per morth	INTER																
Interoffice Charmel - Decicated Transport - 2 Wire Volce Grade - Facility Termination per morth																	
Facility Termination per month					ОНМ	1L5NF	0.0091										
Interorfice Charmel - Dedicated Transport - 58 kgps - per mile per morth CHM LENK 0.0091							05.00	47.05	0.4.70	40.04	7.00						
month Interoffice Charnel - Dedicated Transport - 56 kbps - Facility OHM ILSNK 0.0091			-		ОНМ	1L5NF	25.32	47.35	31.78	18.31	7.03						
InterOffice Charmel - Dedicated Transport - 56 kbps - Facility OHM					ОПМ	11 ENIZ	0.0001										
Termination per month					OHIVI	ILONK	0.0091										
Interoffice Charmel - Dedicated Transport - 64 kbps - Facility OHM 1L5NK 0.0091					ОНМ	1L5NK	18.44	47.35	31.78	18.31	7.03						
InterOffice Charmel - Dedicated Transport - 64 kbps - Facility OHM																	
Termination per month OHM 1L5NK 18.44 47.35 31.78 18.31 7.03		month			ОНМ	1L5NK	0.0091										
Interoffice Charmel - Dedicated Charmel - Dedicated Transport - DS1 - Per Mile per																	
month OH1, OHTMS 1.5NL 0.1866					OHM	1L5NK	18.44	47.35	31.78	18.31	7.03						
Interoffice Channel - Dedicated Trapport - DS1 - Facility Termination per month OH1, OH1MS ILSNL 88.44 105.54 98.47 21.47 19.05							0.4050										
Termination per month Delicated Transport - DS3 - Per Mile per DH3, OH3MS 1L5NM 3.87			-		OH1, OH1MS	1L5NL	0.1856										
Interoffice Channel - Dedicated Transport - DS3 - Per Mile per					OU1 OU1MS	11 ENII	00 11	105.54	00.47	21.47	10.05						
month					OTTI, OTTINIO	TESINE	00.44	103.34	30.47	21.47	19.05						
Interoffice Channel - Dedicated Transport - DS3 - Facility				1	онз. онзмѕ	1L5NM	3,87								l		
Termination per month					.,		1									1	
Local Channel - Dedicated - 2-Wire Voice Grade per month		Termination per month			OH3, OH3MS	1L5NM	1,071.00	335.46	219.28	72.03	70.56					<u> </u>	
Local Channel - Dedicated - 4-Wire Voice Grade per month	LOCAL																
Local Channel - Dedicated - DS1 per month															ļ		
Local Channel - Dedicated - DS3 Facility Termination per month OH3 TEFHJ 531.91 556.37 343.01 139.13 96.84			-														
Local Channel - Dedicated - DS1 per month		Local Channel - Dedicated - DS1 per month	1		UH1	TEFHG	36.49	216.65	183.54	24.30	16.95						-
Local Channel - Dedicated - DS1 per month		Local Channel - Dedicated - DS3 Facility Termination per month			OH3	TEEHI	531 01	556 27	3/13/04	130 13	06.94						
Local Channel - Dedicated - DS1 per month	I OCAI		1	l	0110	I (FI I I)	الق.ادن	330.37	343.01	138.13	90.04	1	<u> </u>	<u> </u>	<u> </u>	<u> </u>	<u> </u>
Local Channel - Dedicated - DS3 per month	LOGAL				OH1MS	TEFHG	0.00	0.00									
MULTIPLEXERS Channelization - DS1 to DS0 Channel System OH1, OH1MS SATN1 146.77 101.42 71.62 11.09 10.49			1												İ	İ	
DS3 to DS1 Channel System per month	MULTIF	PLEXERS		•	-	-						•			•		
DS3 to DS1 Channel System per month							146.77										
Notes: If no rate is identified in the contract, the rates, terms, and conditions for the specific service or function will be as set forth in applicable BellSouth tariff. NoTE: bk" beside a rate indicates that the parties have agreed to bill and keep for that element pursuant to the terms and conditions in Attachment 3. CCS7 Signaling Termination, Per STP Port UDB PT8SX 135.05										40.34	39.07						
NOTE: 'bk' beside a rate indicates that the parties have agreed to bill and keep for that element pursuant to the terms and conditions in Attachment 3. CCS7 Signaling Termination, Per STP Port UDB PT8SX 135.05			1	L												<u> </u>	1
NOTE: "bk" beside a rate indicates that the parties have agreed to bill and keep for that element pursuant to the terms and conditions in Attachment 3. CCS7 Signaling Termination, Per STP Port UDB PT8SX 135.05			itions fo	r the sp	ecific service or fun	ction will be a	s set forth in ap	plicable BellSo	uth tariff.	1					1		
CCS7 Signaling Termination, Per STP Port UDB PT8SX 135.05			سط ادمه :-	fa. 4b -	 	the terms :::	d conditions is	Attachment 2]		1	l		I	l	1
CCS7 Signaling Usage, Per TCAP Message	NOTE:		пи кеер	ior tha				Attachment 3.		1			1		1	ı	1
CCS7 Signaling Connection, Per DS1 level link (A link) UDB TPP6A 17.93 43.57 43.57 18.31 18.31			1	 	000	1 100/									 	l	1
CCS7 Signaling Connection, Per DS3 level link (A link) UDB TPP9A 17.93 43.57 43.57 18.31 18.31 CCS7 Signaling Connection, Per DS1 level link (B link) (also known		CCS7 Signaling Connection, Per DS1 level link (A link)			UDB	TPP6A		43.57	43.57	18.31	18.31					1	
CCS7 Signaling Connection, Per DS1 level link (B link) (also known			1												İ	İ	
			1												1		
			<u> </u>		UDB	TPP6B	17.93	43.57	43.57	18.31	18.31	<u> </u>			<u> </u>	<u> </u>	<u> </u>

LOCAL INT	ERCONNECTION - Florida												Att: 3 Exh: A			
CATEGORY	RATE ELEMENTS	Interim	Zone	BCS	usoc			RATES(\$)				Submitted	Charge -	Incremental Charge - Manual Svc Order vs. Electronic- Add'I	Charge -	Incremental Charge - Manual Svc Order vs. Electronic- Disc Add'l
						Rec	Nonrec	urring	Nonrecurring	Disconnect			oss	Rates(\$)		-
						Rec	First	Add'l	First	Add'l	SOMEC	SOMAN	SOMAN	SOMAN	SOMAN	SOMAN
	CCS7 Signaling Connection, Per DS3 level link (B link) (also known as D link)			UDB	TPP9B	17.93	43.57	43.57	18.31	18.31						
	CCS7 Signaling Usage, Per ISUP Message					0.0000152bk										
	CCS7 Signaling Usage Surrogate, per link per LATA			UDB	STU56	694.32bk										
	CCS7 Signaling Point Code, per Originating Point Code Establishment or Change, per STP affected			UDB	CCAPO		46.03	46.03	46.03	46.03						
	CCS7 Signaling Point Code, per Destination Point Code Establishment or Change, Per Stp Affected			UDB	CCAPD											
	CCS7 Signaling Connection, Switched access service, interface groups, transmissiom paths 6 DS1 level path with bit stream signaling			UDB	TPP6X	17.93	43.57	43.57	18.31	18.31						
	CCS7 Signaling Connection, Switched access service, interface groups, transmissiom paths 9 DS3 level path with bit stream signaling			UDB	TPP9X	17.93	43.57	43.57	18.31	18.31						

LOCAL INT	TERCONNECTION - Georgia												Att: 3 Exh: A			
CATEGORY	RATE ELEMENTS	Interim	Zone	BCS	USOC			RATES(\$)			Svc Order Submitted Elec per LSR		Incremental Charge - Manual Svc Order vs. Electronic- 1st	Incremental Charge - Manual Svc Order vs. Electronic- Add'l	Incremental Charge - Manual Svc Order vs. Electronic- Disc 1st	Charge -
					+	Rec	Nonred First	urring Add'l	Nonrecurring First	Add'l	SOMEC	SOMAN	SOMAN	Rates(\$)	SOMAN	SOMAN
							FIISL	Auu i	FIISL	Auu	SOIVIEC	JOWAN	JOWAN	SOMAN	SOWAN	SOWAN
LOCAL INTER	RCONNECTION (CALL TRANSPORT AND TERMINATION)															
	: "bk" beside a rate indicates that the Parties have agreed to bill a	and keep	for the	at element pursuant	to the terms a	nd conditions in	Attachment 3.									
TAND	DEM SWITCHING															
igsquare	Tandem Switching Function Per MOU					0.0004186bk										
İ	Multiple Tandem Switching, per MOU (applies to intial tandem															
	only)					0.0004186 0.0025										
* This	Tandem Intermediary Charge, per MOU* charge is applicable only to transit traffic and is applied in addition	n to ann	licable	ewitching and/or int	erconnection									l	l	ь
	IK CHARGE	πι το αρρ	ilicable	Switching and/or int	erconnection	criarges.										
1	Installation Trunk Side Service - per DS0			OHD	TPP6X		21.53	8.11								
	Installation Trunk Side Service - per DS0			OHD	TPP9X		21.53	8.11								
	Dedicated End Office Trunk Port Service-per DS0**			OHD	TDEOP	0.00		•								
	Dedicated End Office Trunk Port Service-per DS1**			OH1 OH1MS	TDE1P	0.00										
├ ──	Dedicated Tandem Trunk Port Service-per DS0**	1		OHD	TDWOP	0.00			-	 	ļ					
** TL:	Dedicated Tandem Trunk Port Service-per DS1** s rate element is recovered on a per MOU basis and is included in	the End	Office	OH1 OH1MS	TDW1P	0.00	olomonto		1	<u> </u>	i	l		<u> </u>	<u> </u>	ь
	s rate element is recovered on a per MOO basis and is included in MON TRANSPORT (Shared)	i trie ENC	Unice	s awatening and Tant	Jeni Switchin	y, per ivido rate	elernents									
CONIN	Common Transport - Per Mile, Per MOU	1				0.0000028bk			1			1				
	Common Transport - Facilities Termination Per MOU					0.0001955bk										
LOCAL INTER	RCONNECTION (DEDICATED TRANSPORT)					0.000 T000DK										
	ROFFICE CHANNEL - DEDICATED TRANSPORT				1								U			
	Interoffice Channel - Dedicated Transport - 2-Wire Voice Grade -															
	Per Mile per month			OHM	1L5NF	0.0059										
	Interoffice Channel - Dedicated Transport- 2- Wire Voice Grade -															
\vdash	Facility Termination per month			OHM	1L5NF	13.15	48.41	19.46	16.56	4.99						
	Interoffice Channel - Dedicated Transport - 56 kbps - per mile per			OUM	1L5NK	0.0059										
\vdash	month Interoffice Channel - Dedicated Transport - 56 kbps - Facility			ОНМ	1L5NK	0.0059			-							
	Termination per month			ОНМ	1L5NK	8.00	48.41	19.46	16.56	4.99						
	Interoffice Channel - Dedicated Transport - 64 kbps - per mile per			0.1	TEGITAL	0.00	10.11	10.10	10.00	1.00						
	month			ОНМ	1L5NK	0.0059										
	Interoffice Channel - Dedicated Transport - 64 kbps - Facility															
	Termination per month			OHM	1L5NK	8.00	48.41	19.46	16.56	4.99						
	Interoffice Channel - Dedicated Channel - DS1 - Per Mile per															
\vdash	month			OH1, OH1MS	1L5NL	0.1199										
	Interoffice Channel - Dedicated Tranport - DS1 - Facility			0114 0114140	41.5511	04.00	440.00	00.00	04.00	04.74						
\vdash	Termination per month Interoffice Channel - Dedicated Transport - DS3 - Per Mile per			OH1, OH1MS	1L5NL	34.93	110.92	80.20	31.33	21.71						
i l	month			OH3, OH3MS	1L5NM	2.63										
	Interoffice Channel - Dedicated Transport - DS3 - Facility	1		2.10, 0.10110	,	2.00			1	İ						
1 1	Termination per month			OH3, OH3MS	1L5NM	349.42	320.16	86.24	66.71	52.76						
LOCA	L CHANNEL - DEDICATED TRANSPORT															
oxdot	Local Channel - Dedicated - 2-Wire Voice Grade per month			OHM	TEFV2	7.91	120.95	53.24	46.35	13.35						
$\vdash \vdash \vdash$	Local Channel - Dedicated - 4-Wire Voice Grade per month	ļ		OHM	TEFV4	8.90	125.50	54.38	46.35	13.35						<u> </u>
\longleftarrow	Local Channel - Dedicated - DS1 per month	!	-	OH1	TEFHG	22.82	149.31	111.09	40.32	26.09						
1 1	Local Channel Dedicated DS2 Facility Termination and artists	1		ОНЗ	TEFHJ	150.05	444.58	145.04	112.80	75.81		1				
1004	Local Channel - Dedicated - DS3 Facility Termination per month LINTERCONNECTION MID-SPAN MEET	1	1	JUNA	LIELUA	150.05	444.58	145.04	112.80	/5.81	l	L		l	l	
LOCA	Local Channel - Dedicated - DS1 per month		1	OH1MS	TEFHG	0.00	0.00									T
	Local Channel - Dedicated - DS3 per month			OH3MS	TEFHJ	0.00	0.00									1
MULT	IPLEXERS	•					2.20		•	•	•			•	•	
	Channelization - DS1 to DS0 Channel System			OH1, OH1MS	SATN1	71.23	105.57	41.545	23.73	4.19						
	DS3 to DS1 Channel System per month			OH3, OH3MS	SATNS	124.39	224.255	71.76	39.965	31.035						
	DS3 Interface Unit (DS1 COCI) per month	1		OH1, OH1MS	SATCO	7.50	15.79	11.375	6.60	6.60				i .	i .	
	: If no rate is identified in the contract, the rates, terms, and cond	litions fo	r the s	pecific service or fun	ction will be a	s set forth in ap	plicable BellSo	uth tariff.		T						
SIGNALING (C			f = = 11	1 -1	- th - t		A / / l / 2		I	l		l				<u> </u>
NOTE	E:"bk" beside a rate indicates that the parties have agreed to bill a CCS7 Signaling Connection, Per 56Kbps Facility A-Link DS1	па кеер	or tha	t element pursuant to	TPP6A	nd conditions in 8.93	Attachment 3. 34.74	34.74	16.90	16.90		1		1	1	Τ
 	CCS7 Signaling Connection, Per 56Kbps Facility A-Link DS1 CCS7 Signaling Connection, Per 56Kbps Facility A-Link DS3	1		UDB	TPP6A TPP9A	8.93	34.74	34.74	16.90	16.90						\vdash
 	CCS7 Signaling Connection, Per 56Kbps Facility A-Link DS3 CCS7 Signaling Connection, Per 56Kbps Facility B-Link DS1	 		UDB	TPP6B	8.93	34.74	34.74	16.90	16.90						-
	CCS7 Signaling Connection, Per 56Kbps Facility B-Link DS3	1		UDB	TPP9B	8.93	34.74	34.74	16.90	16.90						
		1		UDB	PT8SX	111.30		• •			1	1		1	1	1
	CCS7 Signaling Termination, Per STP Port			UDD	1 1007	111.30										

LOCAL INT	ERCONNECTION - Georgia												Att: 3 Exh: A			
CATEGORY	RATE ELEMENTS	Interim	Zone	BCS	usoc			RATES(\$)				Submitted	Charge -	Incremental Charge - Manual Svc Order vs. Electronic- Add'l	Incremental Charge - Manual Svc Order vs. Electronic- Disc 1st	Charge -
						Rec	Nonrec	urring	Nonrecurring	Disconnect		l	oss	Rates(\$)	1	
						Rec	First	Add'l	First	Add'l	SOMEC	SOMAN	SOMAN	SOMAN	SOMAN	SOMAN
	CCS7 Signaling Usage, Per TCAP Message					0.0000536										
	CCS7 Signaling Usage, Per ISUP Message (same as E.3.3)					.0000134bk										
	CCS7 Signaling Usage Surrogate, per link			UDB	STU56	921.93bk										
	CCS7 Signaling Point Code, Establishment or Change, per STP affected			UDB	CCAPO		28.12	28.12	33.29	33.29						
	CCS7 Signaling Connection, Switched access service, interface groups, transmissiom paths 6 DS1 level path with bit stream signaling			UDB	TPP6X	8.93	34.74	34.74	16.90	16.90						
	CCS7 Signaling Connection, Switched access service, interface groups, transmissiom paths 9 DS3 level path with bit stream signaling			UDB	TPP9X	8.93	34.74	34.74	16.90	16.90						

LOCAL IN	TERCONNECTION - Kentucky								-				Att: 3 Exh: A			
CATEGORY	RATE ELEMENTS	Interim	Zone	BCS	USOC			RATES(\$)			Svc Order Submitted Elec per LSR	Svc Order Submitted Manually per LSR	Incremental Charge - Manual Svc Order vs. Electronic- 1st	Incremental Charge - Manual Svc Order vs. Electronic- Add'l	Incremental Charge - Manual Svc Order vs. Electronic- Disc 1st	Incremental Charge - Manual Svo Order vs. Electronic- Disc Add'l
			-			Rec	Nonred		Nonrecurring		00450	001111		Rates(\$)	0011411	0011411
							First	Add'l	First	Add'l	SOMEC	SOMAN	SOMAN	SOMAN	SOMAN	SOMAN
																<u> </u>
	RCONNECTION (CALL TRANSPORT AND TERMINATION)															<u> </u>
	E: "bk" beside a rate indicates that the Parties have agreed to bill	and keep	for tha	at element pursuant	to the terms a	nd conditions in	Attachment 3.									
TANI	DEM SWITCHING									1				•		
	Tandem Switching Function Per MOU					0.0006772bk										
	Multiple Tandem Switching, per MOU (applies to intial tandem															
	only)					0.0006772										
	Tandem Intermediary Charge, per MOU*					0.0025										<u> </u>
	s charge is applicable only to transit traffic and is applied in addition	on to app	licable	switching and/or int	erconnection	charges.										
TRU	NK CHARGE									1				•		
	Installation Trunk Side Service - per DS0			OHD	TPP6X		21.58	8.13								
	Installation Trunk Side Service - per DS0			OHD	TPP9X		21.58	8.13								
	Dedicated End Office Trunk Port Service-per DS0**			OHD	TDEOP	0.00										├
	Dedicated End Office Trunk Port Service-per DS1**	1	<u> </u>	OH1 OH1MS	TDE1P	0.00								ļ		↓
	Dedicated Tandem Trunk Port Service-per DS0**	1	-	OHD	TDWOP	0.00										├
	Dedicated Tandem Trunk Port Service-per DS1**			OH1 OH1MS	TDW1P	0.00										L
	is rate element is recovered on a per MOU basis and is included in	i the End	Office	s Switching and Tan	uem Switching	g, per MOU rate	eiements									
СОМ	MON TRANSPORT (Shared)	1		1	1									1		
	Common Transport - Per Mile, Per MOU					0.0000030bk										ļ
	Common Transport - Facilities Termination Per MOU					0.0007466bk										↓
	RCONNECTION (DEDICATED TRANSPORT)															<u> </u>
INTE	ROFFICE CHANNEL - DEDICATED TRANSPORT									1				•		
	Interoffice Channel - Dedicated Transport - 2-Wire Voice Grade -															
	Per Mile per month			OHM	1L5NF	0.01										<u> </u>
	Interoffice Channel - Dedicated Transport- 2- Wire Voice Grade -															
	Facility Termination per month			OHM	1L5NF	29.11	47.34	31.78	22.77	8.75						
	Interoffice Channel - Dedicated Transport - 56 kbps - per mile per															
	month			OHM	1L5NK	0.0115										l
	Interoffice Channel - Dedicated Transport - 56 kbps - Facility															
	Termination per month			OHM	1L5NK	20.97	47.35	31.78	22.77	8.75						
	Interoffice Channel - Dedicated Transport - 64 kbps - per mile per															
	month			OHM	1L5NK	0.0115										
	Interoffice Channel - Dedicated Transport - 64 kbps - Facility															
	Termination per month			OHM	1L5NK	20.97	47.35	31.78	22.77	8.75						
	Interoffice Channel - Dedicated Channel - DS1 - Per Mile per															
	month			OH1, OH1MS	1L5NL	0.23										
	Interoffice Channel - Dedicated Tranport - DS1 - Facility															
	Termination per month			OH1, OH1MS	1L5NL	96.04	105.52	98.46	23.09	20.49						
	Interoffice Channel - Dedicated Transport - DS3 - Per Mile per							-					-			
	month			OH3, OH3MS	1L5NM	4.97										
	Interoffice Channel - Dedicated Transport - DS3 - Facility						-			-					-	1
	Termination per month			OH3, OH3MS	1L5NM	1,175.15	335.40	219.24	89.57	87.75						<u> </u>
LOCA	AL CHANNEL - DEDICATED TRANSPORT															
	Local Channel - Dedicated - 2-Wire Voice Grade per month			OHM	TEFV2	18.57	265.78	46.96	46.79	4.98						
	Local Channel - Dedicated - 4-Wire Voice Grade per month			OHM	TEFV4	19.86	266.48	47.65	47.54	5.73						
	Local Channel - Dedicated - DS1 per month			OH1	TEFHG	40.46	209.60	176.51	30.21	21.07						
							-			-					-	1
	Local Channel - Dedicated - DS3 Facility Termination per month	<u> </u>	<u> </u>	OH3	TEFHJ	576.05	551.38	338.08	173.00	120.42						<u> </u>
LOC	AL INTERCONNECTION MID-SPAN MEET															-
	Local Channel - Dedicated - DS1 per month			OH1MS	TEFHG	0.00	0.00									
	Local Channel - Dedicated - DS3 per month			OH3MS	TEFHJ	0.00	0.00									
MUL	TIPLEXERS															
	Channelization - DS1 to DS0 Channel System			OH1, OH1MS	SATN1	113.33	101.40	71.60	13.79	13.04						
	DS3 to DS1 Channel System per month			OH3, OH3MS	SATNS	158.20	199.23	118.62	50.16	48.59						
	DS3 Interface Unit (DS1 COCI) per month			OH1, OH1MS	SATCO	11.80	10.07	7.08								
Note	s: If no rate is identified in the contract, the rates, terms, and conc	litions fo	r the sp	oecific service or fun	nction will be a	s set forth in ap	plicable BellSo	uth tariff.								
SIGNALING (
NOT	E:"bk" beside a rate indicates that the parties have agreed to bill a	nd keep	for tha	t element pursuant t	o the terms ar	nd conditions in	Attachment 3.								-	
	CCS7 Signaling Connection, Per 56Kbps Facility A-Link DS1			UDB	TPP6A	20.71	43.56	43.56	22.45	22.45			· · · · · · · · · · · · · · · · · · ·			
	CCS7 Signaling Connection, Per 56Kbps Facility A-Link DS3			UDB	TPP9A	20.71	43.56	43.56	22.45	22.45						
										_						
	CCS7 Signaling Connection, Per 56Kbps Facility B-Link DS1			UDB	TPP6B	20.71	43.56	43.56	22.45	22.45						
				UDB UDB	TPP9B	20.71 20.71	43.56 43.56	43.56 43.56	22.45 22.45	22.45 22.45						
	CCS7 Signaling Connection, Per 56Kbps Facility B-Link DS1															

LOCAL INT	ERCONNECTION - Kentucky												Att: 3 Exh: A			
CATEGORY	RATE ELEMENTS	Interim	Zone	BCS	usoc			RATES(\$)				Submitted	Charge -	Incremental Charge - Manual Svc Order vs. Electronic- Add'I	Charge -	Incremental Charge - Manual Svc Order vs. Electronic- Disc Add'l
						Rec	Nonrec	urring	Nonrecurring	Disconnect			oss	Rates(\$)		
							First	Add'l	First	Add'l	SOMEC	SOMAN	SOMAN	SOMAN	SOMAN	SOMAN
	CCS7 Signaling Usage, Per TCAP Message					0.0000656										
	CCS7 Signaling Usage, Per ISUP Message					0.0000164bk										
	CCS7 Signaling Usage Surrogate, per link per LATA			UDB	STU56	751.08bk										
	CCS7 Signaling Point Code, per Originating Point Code Establishment or Change, per STP affected			UDB	CCAPO		46.02	46.02	56.43	56.43						
	CCS7 Signaling Point Code, per Destination Point Code Establishment or Change, Per Stp Affected			UDB	CCAPD		46.02	46.02	56.43	56.43						
	CCS7 Signaling Connection, Switched access service, interface groups, transmissiom paths 6 DS1 level path with bit stream signaling			UDB	TPP6X	20.71	43.56	43.56	22.45	22.45						
	CCS7 Signaling Connection, Switched access service, interface groups, transmissiom paths 9 DS3 level path with bit stream signaling			UDB	TPP9X	20.71	43.56	43.56	22.45	22.45						

LOCAL INT	ERCONNECTION - Louisiana												Att: 3 Exh: A			
CATEGORY	RATE ELEMENTS	Interim	Zone	BCS	usoc			RATES(\$)			Svc Order Submitted Elec per LSR		Incremental Charge - Manual Svc Order vs. Electronic- 1st	Incremental Charge - Manual Svc Order vs. Electronic- Add'l	Incremental Charge - Manual Svc Order vs. Electronic- Disc 1st	Charge -
 	 		1			Rec	Nonre		Nonrecurring		SOME	COMAN		Rates(\$)	COMAN	COMAN
\vdash			<u> </u>			 	First	Add'l	First	Add'l	SOMEC	SOMAN	SOMAN	SOMAN	SOMAN	SOMAN
LOCAL INTER	L CONNECTION (CALL TRANSPORT AND TERMINATION)								-	-						
	: "bk" beside a rate indicates that the Parties have agreed to bill a	and keer	o for the	l at element nursuant t	o the terms a	nd conditions is	n Attachment 3				1			l .		1
TAND	EM SWITCHING	iliu keej	J 101 til	at element pursuant t	o the terms a	na conditions ii	ii Attaciiiieiit 3.									-
	Tandem Switching Function Per MOU					0.0005507bk										
	Multiple Tandem Switching, per MOU (applies to intial tandem															
	only)					0.0005507										
	Tandem Intermediary Charge, per MOU*	L	<u> </u>	l	L	0.0025										
	charge is applicable only to transit traffic and is applied in additio K CHARGE	n to app	olicable	switching and/or inte	rconnection	charges.										
IRUN	Installation Trunk Side Service - per DS0		1	OHD	TPP6X	1	21.64	8.15			1			1		
	Installation Trunk Side Service - per DS0			OHD	TPP9X		21.64	8.15								
	Dedicated End Office Trunk Port Service-per DS0**			OHD	TDEOP	0.00	21.01	0.10								
	Dedicated End Office Trunk Port Service-per DS1**		1	OH1 OH1MS	TDE1P	0.00										
	Dedicated Tandem Trunk Port Service-per DS0**			OHD	TDWOP	0.00										
	Dedicated Tandem Trunk Port Service-per DS1**			OH1 OH1MS	TDW1P	0.00										
	s rate element is recovered on a per MOU basis and is included in	the End	d Office	Switching and Tand	em Switching	g, per MOU rate	elements									
COMM	ON TRANSPORT (Shared) Common Transport - Per Mile, Per MOU			I	1	0.0000032bk	ı		1		1	1		I		1
 	Common Transport - Fer Mile, Fer Miloo Common Transport - Facilities Termination Per MOU					0.0003748bk					1					
LOCAL INTER	CONNECTION (DEDICATED TRANSPORT)					0.00007 HODE			-	-	<u> </u>					
	OFFICE CHANNEL - DEDICATED TRANSPORT	l.	1	ı												
	Interoffice Channel - Dedicated Transport - 2-Wire Voice Grade -															
	Per Mile per month			ОНМ	1L5NF	0.013										
	Interoffice Channel - Dedicated Transport- 2- Wire Voice Grade -															
	Facility Termination per month			OHM	1L5NF	22.60	39.36	26.62								
	Interoffice Channel - Dedicated Transport - 56 kbps - per mile per			01114	1L5NK	0.040										
—	month Interoffice Channel - Dedicated Transport - 56 kbps - Facility			ОНМ	1L5NK	0.013			-	-						
	Termination per month			ОНМ	1L5NK	15.61	39.37	26.62								
	Interoffice Channel - Dedicated Transport - 64 kbps - per mile per			0	1201111	10.01	00.07	20.02								
	month			ОНМ	1L5NK	0.013										
	Interoffice Channel - Dedicated Transport - 64 kbps - Facility															
	Termination per month			OHM	1L5NK	15.61	39.37	26.62								
	Interoffice Channel - Dedicated Channel - DS1 - Per Mile per															
	month			OH1, OH1MS	1L5NL	0.2652										
	Interoffice Channel - Dedicated Tranport - DS1 - Facility Termination per month			OH1, OH1MS	1L5NL	70.47	86.69	79.44								
 	Interoffice Channel - Dedicated Transport - DS3 - Per Mile per			OHT, OHTIMS	ILSINL	70.47	80.09	79.44			1					
	month			OH3, OH3MS	1L5NM	6.04]		I							
	Interoffice Channel - Dedicated Transport - DS3 - Facility			,		0.04	İ		1					l		1
	Termination per month			OH3, OH3MS	1L5NM	850.45	270.69	158.05								
LOCAL	L CHANNEL - DEDICATED TRANSPORT															
	Local Channel - Dedicated - 2-Wire Voice Grade per month			OHM	TEFV2	18.32	187.51	32.21			ļ					↓
 	Local Channel - Dedicated - 4-Wire Voice Grade per month			OHM	TEFV4	19.41	187.94	32.63	!	1	ļ			1		↓
\vdash	Local Channel - Dedicated - DS1 per month	-	1	OH1	TEFHG	39.18	172.34	149.27	 	 	!	 				
	Local Channel - Dedicated - DS3 Facility Termination per month			OH3	TEFHJ	469.44	438.46	256.30	I							
LOCAL	LINTERCONNECTION MID-SPAN MEET	1	1	0110	121110	403.44	400.40	230.30	1	1		1		L		
23074	Local Channel - Dedicated - DS1 per month			OH1MS	TEFHG	0.00	0.00									
	Local Channel - Dedicated - DS3 per month			OH3MS	TEFHJ	0.00	0.00									
MULTI	PLEXERS								_					_		
	Channelization - DS1 to DS0 Channel System			OH1, OH1MS	SATN1	105.09	88.41	60.76								ļ
\vdash	DS3 to DS1 Channel System per month			OH3, OH3MS	SATNS	201.48	172.99	91.25	-	-						1
Notes	DS3 Interface Unit (DS1 COCI) per month If no rate is identified in the contract, the rates, terms, and cond	itions fo	r the c	OH1, OH1MS	SATCO	11.78	6.39	4.58	1	1	L	i		l		<u> </u>
SIGNALING (C		ILIONS TO	r tne s	Decinic service of fund	tion will be a	is set forth in ap	ppiicable BellSo	um tarım.			1	1		I		T
	"bk" beside a rate indicates that the parties have agreed to bill a	nd keen	for tha	t element pursuant to	the terms ar	nd conditions in	Attachment 3	1	1	1	<u> </u>	1		I	L	
1.512	CCS7 Signaling Termination, Per STP Port			UDB	PT8SX	147.60										
	CCS7 Signaling Usage, Per TCAP Message					0.000064										1
	CCS7 Signaling Connection, Per DS1 level link (A link)			UDB	TPP6A	15.77	34.50	34.50								
	CCS7 Signaling Connection, Per DS3 level link (A link)			UDB	TPP9A	15.77	34.50	34.50								
	CCS7 Signaling Connection, Per DS1 level link (B link) (also known			LIDD	TDDOS		0.5-		I							
	as D link)			UDB	TPP6B	15.77	34.50	34.50								1

LOCAL INT	ERCONNECTION - Louisiana												Att: 3 Exh: A			
CATEGORY	RATE ELEMENTS	Interim	Zone	BCS	usoc			RATES(\$)				Submitted		Charge -	Incremental Charge - Manual Svc Order vs. Electronic- Disc 1st	Charge -
						B	Nonrec	urring	Nonrecurring	Disconnect			oss	Rates(\$)	ı	-
						Rec	First	Add'l	First	Add'l	SOMEC	SOMAN	SOMAN	SOMAN	SOMAN	SOMAN
	CCS7 Signaling Connection, Per DS3 level link (B link) (also known as D link)			UDB	TPP9B	15.77	34.50	34.50								
	CCS7 Signaling Usage, Per ISUP Message					0.000016bk										
	CCS7 Signaling Usage Surrogate, per link per LATA			UDB	STU56	732.1bk										
	CCS7 Signaling Point Code, per Originating Point Code Establishment or Change, per STP affected			UDB	CCAPO		28.17	28.17								
	CCS7 Signaling Point Code, per Destination Point Code Establishment or Change, Per Stp Affected			UDB	CCAPD		28.17	28.17								
	CCS7 Signaling Connection, Switched access service, interface groups, transmissiom paths 6 DS1 level path with bit stream			UDB	TPP6X	15.77	34.50	34.50								
	signaling CCS7 Signaling Connection, Switched access service, interface groups, transmissiom paths 9 DS3 level path with bit stream signaling			UDB	TPP9X	15.77	34.50	34.50								

LOCAL INT	ERCONNECTION - Mississippi												Att: 3 Exh: A			
CATEGORY	RATE ELEMENTS	Interim	Zone	BCS	usoc			RATES(\$)			Svc Order Submitted Elec per LSR	Svc Order Submitted Manually per LSR	Incremental Charge - Manual Svc Order vs. Electronic- 1st	Incremental Charge - Manual Svc Order vs. Electronic- Add'I	Incremental Charge - Manual Svc Order vs. Electronic- Disc 1st	Incremental Charge - Manual Svc Order vs. Electronic- Disc Add'l
						Rec	Nonred		Nonrecurring					Rates(\$)		
							First	Add'l	First	Add'l	SOMEC	SOMAN	SOMAN	SOMAN	SOMAN	SOMAN
																+
	CONNECTION (CALL TRANSPORT AND TERMINATION)				1- 11 1		A44 b 4 O									ı
	: "bk" beside a rate indicates that the Parties have agreed to bill a EM SWITCHING	and keep	o for tha	at element pursuant	to the terms a	na conditions in	Attachment 3.									
I AND	Tandem Switching Function Per MOU			l	1	0.0005379bk				ı						
	Multiple Tandem Switching, per MOU (applies to intial tandem					0.000007 3DK					1					
	only)					0.0005379										i
	Tandem Intermediary Charge, per MOU*					0.0025										
* This	charge is applicable only to transit traffic and is applied in addition	n to app	licable	switching and/or int	erconnection	charges.					•			•	•	
	K CHARGE															
	Installation Trunk Side Service - per DS0			OHD	TPP6X		21.58	8.13								
	Installation Trunk Side Service - per DS0	ļ		OHD	TPP9X		21.58	8.13	ļ					ļ		
	Dedicated End Office Trunk Port Service-per DS0**	<u> </u>		OHD	TDEOP	0.00			—					ļ		
	Dedicated End Office Trunk Port Service-per DS1**	1		OH1 OH1MS	TDE1P	0.00			1	-	!			1		
	Dedicated Tandem Trunk Port Service-per DS0**		-	OHD OH1 OH1MS	TDWOP TDW1P	0.00										
** This	Dedicated Tandem Trunk Port Service-per DS1** s rate element is recovered on a per MOU basis and is included in	the End	Office		dom Switching		alamante			l .	l .					1
	NON TRANSPORT (Shared)	. are Lift	. 0.1108	Carronning and rank	acin Ownordly	g, per moo rate	o.omonto									
	Common Transport - Per Mile, Per MOU					0.0000026bk										
	Common Transport - Facilities Termination Per MOU					0.0004541bk										
LOCAL INTER	CONNECTION (DEDICATED TRANSPORT)															
	ROFFICE CHANNEL - DEDICATED TRANSPORT			•							•			•	•	
	Interoffice Channel - Dedicated Transport - 2-Wire Voice Grade -															
	Per Mile per month			OHM	1L5NF	0.0098										1
	Interoffice Channel - Dedicated Transport- 2- Wire Voice Grade -															i .
	Facility Termination per month			OHM	1L5NF	22.52	40.77	27.57	17.26	7.11						
	Interoffice Channel - Dedicated Transport - 56 kbps - per mile per															i .
	month			OHM	1L5NK	0.0098										
	Interoffice Channel - Dedicated Transport - 56 kbps - Facility Termination per month			ОНМ	1L5NK	15.68	40.78	27.57	17.26	7.11						i
	Interoffice Channel - Dedicated Transport - 64 kbps - per mile per			OHIVI	ILSINK	15.06	40.76	21.51	17.20	7.11						t
	month			ОНМ	1L5NK	0.0098										ĺ
	Interoffice Channel - Dedicated Transport - 64 kbps - Facility															
	Termination per month			ОНМ	1L5NK	15.68	40.78	27.57	17.26	7.11						i
	Interoffice Channel - Dedicated Channel - DS1 - Per Mile per															
	month			OH1, OH1MS	1L5NL	0.201										l
	Interoffice Channel - Dedicated Tranport - DS1 - Facility															ſ
	Termination per month			OH1, OH1MS	1L5NL	57.33	89.79	82.28	16.86	14.90						!
	Interoffice Channel - Dedicated Transport - DS3 - Per Mile per															ĺ
	month	 		OH3, OH3MS	1L5NM	4.76			 							
	Interoffice Channel - Dedicated Transport - DS3 - Facility Termination per month	1		OH3, OH3MS	1L5NM	641.90	280.37	163.70	62.08	60.29				l		1
LOCA	L CHANNEL - DEDICATED TRANSPORT	1		J 0. 10, OI 101010	LEGIAIN	041.30	200.37	100.70	02.00	00.29	1		1	I		
	Local Channel - Dedicated - 2-Wire Voice Grade per month			OHM	TEFV2	14.91	194.22	33.36	37.79	3.30						1
	Local Channel - Dedicated - 4-Wire Voice Grade per month	1		OHM	TEFV4	15.99	194.66	33.80	38.27	3.78				İ		ſ
	Local Channel - Dedicated - DS1 per month			OH1	TEFHG	36.83	178.50	154.61	22.89	15.74						
	Local Channel - Dedicated - DS3 Facility Termination per month			OH3	TEFHJ	413.87	454.13	264.47	123.23	86.19						<u>i </u>
LOCA	L INTERCONNECTION MID-SPAN MEET															
	Local Channel - Dedicated - DS1 per month			OH1MS	TEFHG	0.00	0.00									1
	Local Channel - Dedicated - DS3 per month	1		OH3MS	TEFHJ	0.00	0.00		1	l	<u> </u>			l		1
MULT	Channelization - DS1 to DS0 Channel System			OH1, OH1MS	SATN1	102.85	91.57	62.94	10.87	10.10	1			T		
	DS3 to DS1 Channel System per month	 		OH1, OH1MS OH3, OH3MS	SATNS	102.85	179.17	94.52	34.30	32.82	<u> </u>			 		—
- 	DS3 Interface Unit (DS1 COCI) per month	1		OH1, OH1MS	SATCO	12.96	6.62	4.74		32.02						<u> </u>
Notes	: If no rate is identified in the contract, the rates, terms, and cond	litions fo	r the sr										1	•		
SIGNALING (C					1											
NOTE	: "bk" beside a rate indicates that the parties have agreed to bill a	nd keep	for tha	t element pursuant t	o the terms ar	nd conditions in	Attachment 3.									
	CCS7 Signaling Termination, Per STP Port			UDB	PT8SX	132.21										
	CCS7 Signaling Usage, Per TCAP Message					0.0000597										<u> </u>
	CCS7 Signaling Connection, Per DS1 level link (A link)	ļ		UDB	TPP6A	16.55	35.74	35.74	16.53	16.53				ļ		
	CCS7 Signaling Connection, Per DS3 level link (A link)	<u> </u>		UDB	TPP9A	16.55	35.74	35.74	16.53	16.53				ļ		
	CCS7 Signaling Connection, Per DS1 level link (B link) (also known	Ί		UDB	TPP6B	16.55	35.74	35.74	16.53	16.53				l		1
	as D link)	1		סטט	ILLOR	16.55	35.74	35.74	16.53	16.53	<u> </u>			1		1

LOCAL INT	ERCONNECTION - Mississippi												Att: 3 Exh: A			
CATEGORY	RATE ELEMENTS	Interim	Zone	BCS	usoc			RATES(\$)				Submitted		Incremental Charge - Manual Svc Order vs. Electronic- Add'I	Incremental Charge - Manual Svc Order vs. Electronic- Disc 1st	Charge -
						D	Nonrec	urring	Nonrecurring	Disconnect			oss	Rates(\$)	ı	-
						Rec	First	Add'l	First	Add'l	SOMEC	SOMAN	SOMAN	SOMAN	SOMAN	SOMAN
	CCS7 Signaling Connection, Per DS3 level link (B link) (also known as D link)			UDB	TPP9B	16.55	35.74	35.74	16.53	16.53						
	CCS7 Signaling Usage, Per ISUP Message					0.0000149bk										
	CCS7 Signaling Usage Surrogate, per link per LATA			UDB	STU56	683.55bk										
	CCS7 Signaling Point Code, per Originating Point Code Establishment or Change, per STP affected			UDB	CCAPO		29.18	29.18	35.78	35.78						
	CCS7 Signaling Point Code, per Destination Point Code Establishment or Change, Per Stp Affected			UDB	CCAPD											
	CCS7 Signaling Connection, Switched access service, interface groups, transmissiom paths 6 DS1 level path with bit stream signaling			UDB	TPP6X	16.55	35.74	35.74	16.53	16.53						
	CCS7 Signaling Connection, Switched access service, interface groups, transmissiom paths 9 DS3 level path with bit stream signaling			UDB	TPP9X	16.55	35.74	35.74	16.53	16.53						

LOCAL INT	ERCONNECTION - North Carolina												Att: 3 Exh: A			
CATEGORY	RATE ELEMENTS	Interim	Zone	BCS	USOC			RATES(\$)			Svc Order Submitted Elec per LSR	Svc Order Submitted Manually per LSR	Incremental Charge - Manual Svc Order vs. Electronic- 1st	Incremental Charge - Manual Svc Order vs. Electronic- Add'I	Incremental Charge - Manual Svc Order vs. Electronic- Disc 1st	Incremental Charge - Manual Svc Order vs. Electronic- Disc Add'l
			-		-	Rec	Nonred First	urring Add'l	Nonrecurring First	Add'l	SOMEC	SOMAN	SOMAN	Rates(\$)	SOMAN	SOMAN
							riist	Add I	riist	Add I	SUMEC	SUMAN	SUMAN	SUMAN	SUMAN	SUMAN
OCAL INTER	L CONNECTION (CALL TRANSPORT AND TERMINATION)															
	"bk" beside a rate indicates that the Parties have agreed to bill	and keen	for the	t element nursuant i	to the terms a	and conditions in	Attachment 3		1	1	1			1		
	EM SWITCHING	una neep	, ioi tiit	at cicinent parsuant	to the terms a	ina conditions in	Attaciment o.									
.,	Tandem Switching Function Per MOU					0.0004788bk										
	Multiple Tandem Switching, per MOU (applies to intial tandem															
	only)					0.0004788										
	Tandem Intermediary Charge, per MOU*					0.0025										
	charge is applicable only to transit traffic and is applied in addition	n to app	licable	switching and/or into	erconnection	charges.										
TRUNI	C CHARGE	1		loup	TDDOV		04.55	0.40	1		Ti .			1		ı
	Installation Trunk Side Service - per DS0 Installation Trunk Side Service - per DS0			OHD OHD	TPP6X TPP9X		21.55 21.55	8.12 8.12			1					
	Dedicated End Office Trunk Port Service-per DS0**			OHD	TDEOP	0.00	21.00	0.12								
	Dedicated End Office Trunk Port Service-per DS1**			OH1 OH1MS	TDE1P	0.00										
	Dedicated Tandem Trunk Port Service-per DS0**			OHD	TDWOP	0.00				-	1					
	Dedicated Tandem Trunk Port Service-per DS1**			OH1 OH1MS	TDW1P	0.00										
	rate element is recovered on a per MOU basis and is included in	the End	Office		dem Switching		elements									
COMM	ON TRANSPORT (Shared)															
	Common Transport - Per Mile, Per MOU					0.0000023bk										
	Common Transport - Facilities Termination Per MOU					0.0001676bk										
	CONNECTION (DEDICATED TRANSPORT)															
INTER	OFFICE CHANNEL - DEDICATED TRANSPORT			1	1				1		1			1		1
	Interoffice Channel - Dedicated Transport - 2-Wire Voice Grade - Per Mile per month			ОНМ	1L5NF	0.0095										
	Interoffice Channel - Dedicated Transport- 2- Wire Voice Grade - Facility Termination per month			ОНМ	1L5NF	12.12	39.36	26.62								
	Interoffice Channel - Dedicated Transport - 56 kbps - per mile per															
	month			OHM	1L5NK	0.0095										
	Interoffice Channel - Dedicated Transport - 56 kbps - Facility Termination per month			ОНМ	1L5NK	7.47	39.37	26.62								
	Interoffice Channel - Dedicated Transport - 64 kbps - per mile per month			ОНМ	1L5NK	0.0095										
	Interoffice Channel - Dedicated Transport - 64 kbps - Facility															
	Termination per month			OHM	1L5NK	7.47	39.37	26.62								
	Interoffice Channel - Dedicated Channel - DS1 - Per Mile per month			OH1, OH1MS	1L5NL	0.1938										
	Interoffice Channel - Dedicated Tranport - DS1 - Facility Termination per month			OH1, OH1MS	1L5NL	31.19	86.69	79.44								
	Interoffice Channel - Dedicated Transport - DS3 - Per Mile per month			OH3, OH3MS	1L5NM	4.44										
	Interoffice Channel - Dedicated Transport - DS3 - Facility Termination per month			OH3, OH3MS	1L5NM	329.91	270.69	158.05		<u> </u>						
LOCAL	CHANNEL - DEDICATED TRANSPORT			1												
	Local Channel - Dedicated - 2-Wire Voice Grade per month	ļ		OHM	TEFV2	6.29	187.51	32.21			ļ					
	Local Channel - Dedicated - 4-Wire Voice Grade per month	!		OHM	TEFV4	7.08	187.94	32.63		-						
	Local Channel - Dedicated - DS1 per month			OH1	TEFHG	22.13	172.34	149.27								
	Local Channel - Dedicated - DS3 Facility Termination per month	<u> </u>		OH3	TEFHJ	82.89	438.46	256.30	1	I .	<u> </u>			i .		
LOCAL	INTERCONNECTION MID-SPAN MEET Local Channel - Dedicated - DS1 per month			OH1MS	TEFHG	0.00	0.00		1	1	1			1		
	Local Channel - Dedicated - DS1 per month	1		OH3MS	TEFHG	0.00	0.00		1	 	1			1		
MUI TI	PLEXERS		1	OT IOIVIO	1121110	0.00	0.00		l	1	·		1	L	1	
	Channelization - DS1 to DS0 Channel System			OH1, OH1MS	SATN1	146.69	197.78	140.06								
	DS3 to DS1 Channel System per month			OH3, OH3MS	SATNS	233.10	403.97	234.40								
	DS3 Interface Unit (DS1 COCI) per month			OH1, OH1MS	SATCO	16.07	13.09	9.38								
	If no rate is identified in the contract, the rates, terms, and conc	litions fo	r the sp	oecific service or fun	ction will be a	as set forth in ap	plicable BellSo	uth tariff.								
SIGNALING (C		1			1				<u> </u>	I				i .		
NOTE:	"bk" beside a rate indicates that the parties have agreed to bill a	nd keep	for tha					0.15-	1					T		
	CCS7 Signaling Connection, Per DS1 level link (A link)	1	-	UDB	TPP6A	8.13	34.50	34.50	 	 	 			 		
	CCS7 Signaling Connection, Per DS3 level link (A link) CCS7 Signaling Connection, Per DS1 level link (B link) (also known			UDB	TPP9A	8.13	34.50	34.50								
	as D link) CCS7 Signaling Connection, Per DS3 level link (B link) (also known			UDB	TPP6B	8.13	34.50	34.50								
	as D link)		1	UDB	TPP9B	8.13	34.50	34.50		l	1					

LOCAL INT	ERCONNECTION - North Carolina												Att: 3 Exh: A			
CATEGORY	RATE ELEMENTS	Interim	Zone	BCS	usoc			RATES(\$)				Submitted	ally Manual Svc Manual S		Charge -	Charge -
						Rec Nonrecurring Nonrecurring Disconnect						OSS Rates(\$)				
						Rec	First	Add'l	First	Add'l	SOMEC	SOMAN	SOMAN	SOMAN	SOMAN	SOMAN
	CCS7 Signaling Termination, Per STP Port			UDB	PT8SX	108.19										
	CCS7 Signaling Usage, Per ISUP Message					0.0000094bk										
	CCS7 Signaling Usage, Per TCAP Message					0.0000374										
	CCS7 Signaling Usage Surrogate, per link per LATA			UDB	STU56	644.04bk										
	CCS7 Signaling Point Code, per Originating Point Code Establishment or Change, per STP affected			UDB	CCAPO		55.77	55.77								
	CCS7 Signaling Point Code, per Destination Point Code Establishment or Change, Per Stp Affected			UDB	CCAPD		8.00	8.00								
	CCS7 Signaling Connection, Switched access service, interface groups, transmissiom paths 6 DS1 level path with bit stream				TDDay	0.40		0.4.50								
	signaling CCS7 Signaling Connection, Switched access service, interface groups, transmissiom paths 9 DS3 level path with bit stream signaling			UDB	TPP6X	8.13 8.13	34.50	34.50								

LOCAL INT	FERCONNECTION - South Carolina												Att: 3 Exh: A			-
CATEGORY	RATE ELEMENTS	Interim	Zone	BCS	usoc			RATES(\$)			Svc Order Submitted Elec per LSR	Svc Order Submitted Manually per LSR	Incremental Charge - Manual Svc Order vs. Electronic- 1st	Incremental Charge - Manual Svc Order vs. Electronic- Add'l	Incremental Charge - Manual Svc Order vs. Electronic- Disc 1st	Incremental Charge - Manual Svc Order vs. Electronic- Disc Add'l
\vdash						Rec	Nonre		Nonrecurring		001150	001111		Rates(\$)	SOMAN	SOMAN
\vdash					+		First	Add'l	First	Add'l	SOMEC	SOMAN	SOMAN	SOMAN	SOMAN	SUMAN
LOCAL INTER	RCONNECTION (CALL TRANSPORT AND TERMINATION)				+											
NOTE	: "bk" beside a rate indicates that the Parties have agreed to bill a	and keep	o for tha	t element pursuant	to the terms a	nd conditions in	Attachment 3.		l.	l .	1					
TAND	DEM SWITCHING															
	Tandem Switching Function Per MOU Multiple Tandem Switching, per MOU (applies to intial tandem					0.0007360bk										
	only)					0.000736										ĺ
	Tandem Intermediary Charge, per MOU*				1	0.0025										
	charge is applicable only to transit traffic and is applied in addition	n to app	licable	switching and/or int	erconnection	charges.	•	•	•	•					•	
TRUN	IK CHARGE				T				1		1					
	Installation Trunk Side Service - per DS0 Installation Trunk Side Service - per DS0			OHD OHD	TPP6X TPP9X		21.65 21.65	8.16 8.16								
\vdash	Dedicated End Office Trunk Port Service-per DS0**			OHD	TDEOP	0.00	21.05	0.16			 					
	Dedicated End Office Trunk Port Service-per DS1**			OH1 OH1MS	TDE1P	0.00										
	Dedicated Tandem Trunk Port Service-per DS0**			OHD	TDWOP	0.00										
	Dedicated Tandem Trunk Port Service-per DS1**			OH1 OH1MS	TDW1P	0.00			l .	<u> </u>	1					
	s rate element is recovered on a per MOU basis and is included in MON TRANSPORT (Shared)	tne End	Office	Switching and Tane	aem Switchin	g, per MOU rate	eiements									
CONIN	Common Transport - Per Mile, Per MOU					0.0000045bk										
	Common Transport - Facilities Termination Per MOU					0.0004095bk										
	RCONNECTION (DEDICATED TRANSPORT)															
INTER	ROFFICE CHANNEL - DEDICATED TRANSPORT				1	1	ı		ı	1	1			1	1	1
	Interoffice Channel - Dedicated Transport - 2-Wire Voice Grade - Per Mile per month Interoffice Channel - Dedicated Transport- 2- Wire Voice Grade -			ОНМ	1L5NF	0.0167										
	Facility Termination per month Interoffice Channel - Dedicated Transport - 56 kbps - per mile per			ОНМ	1L5NF	24.30	40.63	27.47	16.77	6.91						
	month			ОНМ	1L5NK	0.0167										ĺ
	Interoffice Channel - Dedicated Transport - 56 kbps - Facility Termination per month			ОНМ	1L5NK	16.76	40.63	27.47	16.77	6.91						
	Interoffice Channel - Dedicated Transport - 64 kbps - per mile per month			ОНМ	1L5NK	0.0167										
	Interoffice Channel - Dedicated Transport - 64 kbps - Facility Termination per month			ОНМ	1L5NK	16.76	40.63	27.47	16.77	6.91						
	Interoffice Channel - Dedicated Channel - DS1 - Per Mile per month			OH1, OH1MS	1L5NL	0.3415										
	Interoffice Channel - Dedicated Tranport - DS1 - Facility Termination per month			OH1, OH1MS	1L5NL	77.14	89.47	81.99	16.39	14.48						
	Interoffice Channel - Dedicated Transport - DS3 - Per Mile per month			OH3, OH3MS	1L5NM	8.02										
1,004	Interoffice Channel - Dedicated Transport - DS3 - Facility Termination per month L CHANNEL - DEDICATED TRANSPORT			OH3, OH3MS	1L5NM	880.65	279.37	163.12	60.33	58.59						<u> </u>
LUCA	Local Channel - Dedicated - 2-Wire Voice Grade per month			OHM	TEFV2	15.33	193.53	33.24	36.72	3.21	1					
	Local Channel - Dedicated - 4-Wire Voice Grade per month	L		OHM	TEFV4	16.54	193.97	33.68	37.19	3.68						
	Local Channel - Dedicated - DS1 per month			OH1	TEFHG	42.62	177.87	154.06	22.24	15.30						
LOCA	Local Channel - Dedicated - DS3 Facility Termination per month			OH3	TEFHJ	446.00	452.52	264.53	119.75	83.77						1
	Local Channel - Dedicated - DS1 per month			OH1MS	TEFHG	0.00	0.00									
L	Local Channel - Dedicated - DS3 per month			OH3MS	TEFHJ	0.00	0.00									
MULT	Channelization - DS1 to DS0 Channel System	1		OH1, OH1MS	SATN1	107.57	91.24	62.71	10.56	9.81						
\vdash	DS3 to DS1 Channel System per month			OH1, OH1MS OH3, OH3MS	SATNS	107.57	91.24 178.54	94.18	33.33	9.81 31.90						
	DS3 Interface Unit (DS1 COCI) per month			OH1, OH1MS	SATCO	8.64	6.59	4.73	55.55	01.30						
	: If no rate is identified in the contract, the rates, terms, and cond	litions fo														
SIGNALING (C			<u> </u>	-1			Aub- :-									
NOTE	E:"bk" beside a rate indicates that the parties have agreed to bill a CCS7 Signaling Connection, Per 56Kbps Facility A-Link DS1	па кеер	tor that	t element pursuant t UDB	TPP6A	nd conditions in 16.93	Attachment 3. 35.61	35.61	16.48	16.48	1					
 	CCS7 Signaling Connection, Per 56Kbps Facility A-Link DS1 CCS7 Signaling Connection, Per 56Kbps Facility A-Link DS3	<u> </u>		UDB	TPP9A	16.93	35.61	35.61	16.48	16.48						
	CCS7 Signaling Connection, Per 56Kbps Facility B-Link DS1			UDB	TPP6B	16.93	35.61	35.61	16.48	16.48						
	CCS7 Signaling Connection, Per 56Kbps Facility B-Link DS3			UDB	TPP9B	16.93	35.61	35.61	16.48	16.48						
	CCS7 Signaling Termination, Per STP Port			UDB	PT8SX	163.49										
igsquare	CCS7 Signaling Usage, Per TCAP Message				1	0.0000692	l		l	l]					

LOCAL INT	ERCONNECTION - South Carolina												Att: 3 Exh: A				
CATEGORY	RATE ELEMENTS	Interim	Zone	BCS	usoc						Submitted	Charge -	Incremental Charge - Manual Svc Order vs. Electronic- Add'l	Charge -	Incremental Charge - Manual Svc Order vs. Electronic- Disc Add'l		
						Rec Nonrecurring Nonrecurring Disconnect						OSS Rates(\$)					
						Rec	First	Add'l	First	Add'l	SOMEC	SOMAN	SOMAN	SOMAN	SOMAN	SOMAN	
	CCS7 Signaling Usage, Per ISUP Message					0.0000173bk											
	CCS7 Signaling Usage Surrogate, per link per LATA			UDB	STU56	791.37bk											
	CCS7 Signaling Point Code, per Originating Point Code Establishment or Change, per STP affected			UDB	CCAPO		29.08	29.08	35.65	35.65							
	CCS7 Signaling Point Code, per Destination Point Code Establishment or Change, Per Stp Affected			UDB	CCAPD		29.08	29.08	35.65	35.65							
	CCS7 Signaling Connection, Switched access service, interface groups, transmissiom paths 6 DS1 level path with bit stream signaling			UDB	TPP6X	16.93	35.61	35.61	16.48	16.48							
	CCS7 Signaling Connection, Switched access service, interface groups, transmissiom paths 9 DS3 level path with bit stream signaling			UDB	TPP9X	16.93	35.61	35.61	16.48	16.48							

AL INI	ERCONNECTION - Tennessee												Att: 3 Exh: A			
EGORY	RATE ELEMENTS	Interim	Zone	BCS	USOC	RATES(\$)						Svc Order Submitted Manually per LSR	Incremental Charge - Manual Svc Order vs. Electronic- 1st	Incremental Charge - Manual Svc Order vs. Electronic- Add'I	Incremental Charge - Manual Svc Order vs. Electronic- Disc 1st	Increment Charge Manual St Order vs Electronic Disc Add
$+\!-\!\!-$						Rec	Nonrecurring	A -1 -111	Nonrecurring		001150	001441		Rates(\$)	001111	001111
			-				First	Add'l	First	Add'l	SOMEC	SOMAN	SOMAN	SOMAN	SOMAN	SOMAN
AI INITED	L CONNECTION (CALL TRANSPORT AND TERMINATION)														\vdash	
	: "bk" beside a rate indicates that the Parties have agreed to bill a	and keer	for the	l at element nursuant t	to the terms a	nd conditions i	Δttachment 3			I.	1					
	EM SWITCHING	and neck	/ IOI tile	at cicinent parsuant t	to the terms a	na conadions i	TALLUCIIIICIL O.									
	Tandem Switching Function Per MOU					0.0009778bk								, , , , , , , , , , , , , , , , , , ,	ľ	
	Multiple Tandem Switching, per MOU (applies to intial tandem															
	only)					0.0009778									<u> </u>	
	Tandem Intermediary Charge, per MOU*					0.0025										
	charge is applicable only to transit traffic and is applied in additio	n to app	licable	switching and/or into	erconnection	charges.										
TRUN	K CHARGE			1												
	Installation Trunk Side Service - per DS0	<u> </u>		OHD	TPP6X		21.59	8.09							ļ	
+	Installation Trunk Side Service - per DS0	 	<u> </u>	OHD	TPP9X	0.00	21.59	8.09		-				├ ──	 	
+	Dedicated End Office Trunk Port Service-per DS0**	 		OHD OH1 OH1MS	TDEOP TDE1P	0.00								\vdash		1
$+\!-\!-$	Dedicated End Office Trunk Port Service-per DS1** Dedicated Tandem Trunk Port Service-per DS0**	-	-	OH1 OH1MS OHD	TDWOP	0.00	-			-				\vdash		-
+-	Dedicated Tandem Trunk Port Service-per DS0 Dedicated Tandem Trunk Port Service-per DS1**			OH1 OH1MS	TDW0P	0.00										
** This	s rate element is recovered on a per MOU basis and is included in	the End	Office				elements			l			<u> </u>			I .
	ON TRANSPORT (Shared)		. 000	our norming united runit		j, por mee rate	O.OO									
	Common Transport - Per Mile, Per MOU					0.0000064bk								ı	, I	
_	Common Transport - Facilities Termination Per MOU					0.0003871bk										
AL INTER	CONNECTION (DEDICATED TRANSPORT)															
INTER	OFFICE CHANNEL - DEDICATED TRANSPORT	•	•	•	•											
	Interoffice Channel - Dedicated Transport - 2-Wire Voice Grade -													ı		
	Per Mile per month			OHM	1L5NF	0.0174									i	
	Interoffice Channel - Dedicated Transport- 2- Wire Voice Grade -													1		
	Facility Termination per month			OHM	1L5NF	18.58	55.39	17.37	27.96	3.51						
	Interoffice Channel - Dedicated Transport - 56 kbps - per mile per													'		
	month	<u> </u>		OHM	1L5NK	0.0174									ļ	
	Interoffice Channel - Dedicated Transport - 56 kbps - Facility			OUNA	41.55.07	47.00	55.00	47.07	07.00	0.54				'		
	Termination per month Interoffice Channel - Dedicated Transport - 64 kbps - per mile per	1		OHM	1L5NK	17.98	55.39	17.37	27.96	3.51						
	month			ОНМ	1L5NK	0.0174								'		
-	Interoffice Channel - Dedicated Transport - 64 kbps - Facility			OTTIVI	ILONIX	0.0174									 	
	Termination per month			ОНМ	1L5NK	17.98	55.39	17.37	27.96	3.51					į ,	
	Interoffice Channel - Dedicated Channel - DS1 - Per Mile per			OTTIVI	TEORIT	17.50	00.00	17.07	27.50	0.01						
	month			OH1, OH1MS	1L5NL	0.3562								'		
	Interoffice Channel - Dedicated Tranport - DS1 - Facility	1		0111, 0111110	120112	0.0002										
	Termination per month			OH1, OH1MS	1L5NL	77.86	112.40	76.27	19.55	14.99				'		
	Interoffice Channel - Dedicated Transport - DS3 - Per Mile per															
	month			OH3, OH3MS	1L5NM	2.34								<u> </u>		
	Interoffice Channel - Dedicated Transport - DS3 - Facility													1		
	Termination per month			OH3, OH3MS	1L5NM	848.99	395.29	176.56	109.04	105.91						
LOCAL	L CHANNEL - DEDICATED TRANSPORT															
	Local Channel - Dedicated - 2-Wire Voice Grade per month			OHM	TEFV2	15.29	199.33	24.16	54.81	4.80						
	Local Channel - Dedicated - 4-Wire Voice Grade per month			OHM	TEFV4	16.18	201.53	24.83	55.52	5.51						
+	Local Channel - Dedicated - DS1 per month	 	<u> </u>	OH1	TEFHG	32.25	277.35	233.26	33.18	22.30				├ ──	 	
	Local Channel Dedicated DC2 Facility Tamelanting	1	1	OLIA	TEE	044.00	505.07	004.50	045.00	1-1				1 '		
LOCAL	Local Channel - Dedicated - DS3 Facility Termination per month INTERCONNECTION MID-SPAN MEET	<u> </u>	<u> </u>	OH3	TEFHJ	611.30	595.37	304.50	215.82	151.15	<u> </u>					L
LUCAL	Local Channel - Dedicated - DS1 per month	1	1	OH1MS	TEFHG	0.00	0.00			1						1
+-	Local Channel - Dedicated - DS1 per month			OH3MS	TEFHJ	0.00	0.00									
MULTI	PLEXERS	<u> </u>		OFFICINIO	ILLIII	0.00	0.00			I.	1					
- INIOLIT	Channelization - DS1 to DS0 Channel System			OH1, OH1MS	SATN1	80.77	141.87	77.11	14.51	13.46						
	DS3 to DS1 Channel System per month			OH3, OH3MS	SATNS	222.98	308.03	108.47	44.47	42.62						
	DS3 Interface Unit (DS1 COCI) per month			OH1, OH1MS	SATCO	17.58	6.07	4.66								
	If no rate is identified in the contract, the rates, terms, and cond	litions fo	r the sp		ction will be a	s set forth in a	oplicable BellSou	ıth tariff.								
IALING (C																
	"bk" beside a rate indicates that the parties have agreed to bill a	nd keep	for tha				Attachment 3.	•								
NOTE:	CCS7 Signaling Termination, Per STP Port			UDB	PT8SX	138.41										
NOTE						0.0000010		· · · · · · · · · · · · · · · · · · ·					· —			1
NOTE:	CCS7 Signaling Usage, Per TCAP Message					0.0000916								Ļ,	Li	
NOTE	CCS7 Signaling Connection, Per DS1 level link (A link)			UDB	TPP6A	17.84	130.84	130.84					20.35	0.00	0.00	
NOTE				UDB UDB	TPP6A TPP9A		130.84 130.84	130.84 130.84					20.35 20.35	0.00	0.00	0

LOCAL INT	ERCONNECTION - Tennessee												Att: 3 Exh: A			
CATEGORY	RATE ELEMENTS	Interim	Zone	BCS	USOC			RATES(\$)				Submitted	Incremental Charge - Manual Svc Order vs. Electronic- 1st	Charge -	Charge -	Incremental Charge - Manual Svc Order vs. Electronic- Disc Add'l
						Rec	Nonrecurring		Nonrecurring	-	OSS Rates(\$)					
						Nec	First	Add'l	First	Add'l	SOMEC	SOMAN	SOMAN	SOMAN	SOMAN	SOMAN
	CCS7 Signaling Connection, Per DS3 level link (B link) (also known as D link)			UDB	TPP9B	17.84	130.84	130.84					20.35	0.00	0.00	0.00
	CCS7 Signaling Usage, Per ISUP Message					0.0000373bk										
	CCS7 Signaling Usage Surrogate, per link per LATA			UDB	STU56	352.3bk										
	Signaling Point Code, per Originating Point Code Establishment or Change, per STP			UDB	CCAPO		121.77	121.77					20.35	0.00	0.00	0.00
	CCS7 Signaling Connection, Switched access service, interface groups, transmissiom paths 6 DS1 level path with bit stream signaling			UDB	TPP6X	17.84	130.84	130.84					20.35	0.00	0.00	0.00
	CCS7 Signaling Connection, Switched access service, interface groups, transmissiom paths 9 DS3 level path with bit stream signaling			UDB	TPP9X	17.84	130.84	130.84					20.35	0.00	0.00	0.00

Attachment 4

BellSouth Collocation

Version: 4Q06 Standard ICA

Table of Contents

1.	Scope of Attachment	3
2	Optional Reports	6
3	Collocation Options	7
4	Occupancy	12
5	Use of Collocation Space	14
6	Ordering and Preparation of Collocation Space	22
7	Construction and Provisioning	26
8	Rates and Charges	32
9	Insurance	44
10	Mechanics Lien	45
11	Inspections	46
12	Security and Safety Requirements	46
13	Destruction of Collocation Space	48
14	Eminent Domain	49
15	Nonexclusivity	50
Env	vironmental & Safety Principles	.Exhibit A
Rat	tes	Exhibit B
Ter	nnessee Regulatory Authority (TRA) Offered Language and Rates	Exhibit C

Version: 4Q06 Standard ICA

BELLSOUTH COLLOCATION

1. Scope of Attachment

1.1 BellSouth Premises

- 1.1.1 The rates, terms and conditions contained within this Attachment shall only apply when Think 12 is physically collocated as a sole occupant or as a Host within a BellSouth Premises pursuant to this Attachment. BellSouth Premises, as defined in this Attachment includes BellSouth Central Offices, and Remote Terminals (hereinafter "BellSouth Premises"). This Attachment is applicable to BellSouth Premises owned or leased by BellSouth. Where not specified, the language in this Attachment applies to both Central Office and Remote Site Collocation.
- 1.1.2 Third Party Property. If the BellSouth Premises, or the property on which it is located, is leased by BellSouth from a third party or otherwise controlled by a third party, special considerations and intervals may apply in addition to the terms and conditions of this Attachment. Additionally, where BellSouth notifies Think 12 that BellSouth's agreement with a third party does not grant BellSouth the ability to provide access and use rights to others, upon Think 12's request, BellSouth will use commercially reasonable efforts to obtain the owner's consent and to otherwise secure such rights for Think 12. Think 12 agrees to reimburse BellSouth for all costs incurred by BellSouth in obtaining such rights for Think 12. In cases where a third party agreement does not grant BellSouth the right to provide access and use rights to others as contemplated by this Attachment and BellSouth, is unable to secure such access and use rights for Think 12, Think 12 shall be responsible for obtaining such permission to access and use such property. BellSouth shall cooperate with Think 12 in obtaining such permission.

1.2 Right to Occupy

- 1.2.1 BellSouth shall offer to Think 12 collocation on rates, terms and conditions that are just, reasonable, nondiscriminatory and consistent with the rules of the FCC. Subject to the rates, terms and conditions of this Attachment, where space is available and it is technically feasible, BellSouth will allow Think 12 to occupy a certain area designated by BellSouth within a BellSouth Premises, or on BellSouth property upon which the BellSouth Premises is located, of a size which is specified by Think 12 and agreed to by BellSouth (hereinafter "Collocation Space"). Except as otherwise specified, any references to Collocation Space shall be for physical collocation. The necessary rates, terms and conditions for a premises as defined by the FCC, other than BellSouth Premises, shall be negotiated upon reasonable request for collocation at such premises.
- 1.2.2 Neither BellSouth nor any of BellSouth's affiliates may reserve space for future use on more preferential terms than those set forth in this Attachment.
- 1.2.2.1 In all states other than Florida, the size specified by Think 12 may contemplate a request for space sufficient to accommodate Think 12's growth within a twenty-four (24) month period.

Version: 4Q06 Standard ICA

- 1.2.2.2 In the state of Florida, the size specified by Think 12 may contemplate a request for space sufficient to accommodate Think 12's growth within an eighteen (18) month period.
- 1.3 Space Allocation. BellSouth shall assign Think 12 Collocation Space that utilizes existing infrastructure (e.g., heating, ventilation, air conditioning (HVAC), lighting and available power), if such space is available for collocation. Otherwise, BellSouth shall attempt to accommodate Think 12's requested space preferences, if any, including the provision of contiguous space for any subsequent request for collocation. In allocating Collocation Space, BellSouth shall not materially increase Think 12's cost or materially delay Think 12's occupation and use of the Collocation Space, assign Collocation Space that will impair the quality of service or otherwise limit the service Think 12 wishes to offer, reduce unreasonably the total space available for physical collocation or preclude reasonable physical collocation within the BellSouth Premises. Space shall not be available for collocation if it is: (a) physically occupied by nonobsolete equipment; (b) assigned to another collocated telecommunications carrier; (c) used to provide physical access to occupied space; (d) used to enable technicians to work on equipment located within occupied space; (e) properly reserved for future use, either by BellSouth or another collocated telecommunications carrier; or (f) essential for the administration and proper functioning of the BellSouth Premises. BellSouth may segregate Collocation Space and require separate entrances for collocated telecommunications carriers to access their Collocation Space, pursuant to FCC Rules.

1.4 <u>Transfer of Collocation Space</u>

- 1.4.1 Think 12 shall be allowed to transfer Collocation Space to another CLEC under the following conditions: (1) the BellSouth Premises is not at or near space exhaustion; (2) the transfer of space shall be contingent upon BellSouth's approval, which will not be unreasonably withheld; (3) Think 12 has no unpaid, undisputed collocation charges; and (4) the transfer of the Collocation Space is in conjunction with Think 12's sale of all or substantially all, of the in-place collocation equipment to the same CLEC.
- 1.4.2 The responsibilities of Think 12 shall include: (1) submitting a letter of authorization to BellSouth for the transfer; (2) entering into a transfer agreement with BellSouth and the acquiring CLEC; and (3) returning all Security Access Devices to BellSouth. The responsibilities of the acquiring CLEC shall include: (1) submitting an application to BellSouth for the transfer of the Collocation Space; (2) satisfying all requirements of its interconnection agreement with BellSouth; (3) submitting a letter to BellSouth for the assumption of services; and (4) entering into a transfer agreement with BellSouth and Think 12.
- 1.4.3 In conjunction with a transfer of Collocation Space, any services associated with the Collocation Space shall be transferred pursuant to separately negotiated rates, terms and conditions.

Version: 4Q06 Standard ICA

1.5 Space Reclamation

- 1.5.1 In the event of space exhaust within a BellSouth Premises, BellSouth may include in its documentation for the Petition for Waiver filed with the Commission, any unutilized space in the BellSouth Premises. Think 12 will be responsible for the justification of unutilized space within its Collocation Space, if the Commission requires such justification.
- 1.5.2 BellSouth may reclaim unused Collocation Space when a BellSouth Premises is at, or near, space exhaustion and Think 12 cannot demonstrate that Think 12 will utilize the Collocation Space in the time frames set forth below in Section 1.5.3. In the event of space exhaust or near exhaust within a BellSouth Premises, BellSouth will provide written notice to Think 12 requesting that Think 12 release non-utilized Collocation Space to BellSouth, when one hundred percent (100%) of the Collocation Space in Think 12's collocation arrangement is not being utilized.
- 1.5.3 Within twenty (20) days of receipt of written notification from BellSouth, Think 12 shall either: (1) return the non-utilized Collocation Space to BellSouth in which case Think 12 shall be relieved of all obligations for charges associated with that portion of the Collocation Space applicable from the date the Collocation Space is returned to BellSouth; or (2) for all states, with the exception of Florida, provide BellSouth with information demonstrating that the Collocation Space will be utilized within twenty-four (24) months from the date Think 12 accepted the Collocation Space (Acceptance Date) from BellSouth. For Florida, Think 12 shall provide information to BellSouth demonstrating that the Collocation Space will be utilized within eighteen (18) months from the Acceptance Date.
- 1.5.4 Disputes concerning BellSouth's claim of space exhaust, or near exhaust, or Think 12's refusal to return requested Collocation Space should be resolved by BellSouth and Think 12 pursuant to the dispute resolution language contained in the General Terms and Conditions.
- 1.6 <u>Use of Space.</u> Think 12 may only place in the Collocation Space equipment necessary for interconnection with BellSouth's services/facilities or for accessing BellSouth's unbundled network elements for the provision of Telecommunications Services, as specifically set forth in this Agreement. The Collocation Space assigned to Think 12 may not be used for any purposes other than as specifically described herein, including, but not limited to office space or a place of reporting for Think 12's employees or certified suppliers.
- 1.7 <u>Rates and Charges.</u> Think 12 agrees to pay the rates and charges identified in Exhibit B.
- 1.8 <u>Due Dates.</u> If any due date contained in this Attachment falls on a weekend or a national holiday, then the due date will be the next business day thereafter. For intervals of ten (10) days or less, national holidays will be excluded. For purposes

Version: 4Q06 Standard ICA

of this Attachment, national holidays include the following: New Year's Day, Martin Luther King, Jr. Day, President's Day (Washington's Birthday), Memorial Day, Independence Day, Labor Day, Columbus Day, Veteran's Day, Thanksgiving Day and Christmas Day.

1.9 <u>Compliance.</u> Subject to Section 24 of the General Terms and Conditions of this Agreement, the Parties agree to comply with all applicable federal, state, county, local and administrative laws, rules, ordinances, regulations and codes in the performance of their obligations hereunder.

2 Optional Reports

- 2.1 Space Availability Report. Upon request from Think 12 and at Think 12's expense, BellSouth will provide a written report (Space Availability Report) describing in detail the space that is currently available for collocation at a particular BellSouth Premises. This report will include the amount of Collocation Space available at the BellSouth Premises requested, the number of collocators present at the BellSouth Premises, any modifications in the use of the space since the last report on the BellSouth Premises requested and the measures BellSouth is taking to make additional space available for collocation arrangements. A Space Availability Report does not reserve space at the BellSouth Premises for which the Space Availability Report was requested by Think 12.
- 2.1.1 The request from Think 12 for a Space Availability Report must be in writing and include the BellSouth Premises street address, as identified in the LERG, and the CLLI code for the BellSouth Premises requested. CLLI code information is located in the NECA Tariff FCC No. 4.
- 2.1.2 BellSouth will respond to a request for a Space Availability Report for a particular BellSouth Premises within ten (10) days of the receipt of such request.
- 2.1.3 BellSouth will use commercially reasonable efforts to respond in ten (10) days to a Space Availability Report request when the request includes from two (2) to five (5) BellSouth Premises within the same state. The response time for Space Availability Report requests of more than five (5) BellSouth Premises, whether the request is for the same state or for two (2) or more states within the BellSouth Region, shall be negotiated between the Parties.
- 2.2 Remote Terminal Information. Upon request, BellSouth will provide Think 12 with the following information concerning BellSouth's remote terminals: (i) the address of the remote terminal; (ii) the CLLI code of the remote terminal; (iii) the carrier serving area of the remote terminal; (iv) the designation of which remote terminals subtend a particular central office; and (v) the number and address of customers that are served by a particular remote terminal.
- 2.2.1 BellSouth will provide this information within thirty (30) days of a Think 12 request subject to the following conditions: (i) the information will only be provided on a CD in the same format in which it appears in BellSouth's systems; and (ii) the information will only be provided for each serving wire center designated by Think 12, up to a maximum of thirty (30) wire centers per Think 12

Version: 4Q06 Standard ICA

request per month per state. BellSouth will bill the nonrecurring charge pursuant to the rates in Exhibit B at the time BellSouth sends the CD.

3 Collocation Options

3.1 Cageless Collocation. BellSouth shall allow Think 12 to collocate Think 12's equipment and facilities without requiring the construction of a cage or similar structure. BellSouth shall allow Think 12 to have direct access to Think 12's equipment and facilities in accordance with Section 5.1.2 below. BellSouth shall make cageless collocation available in single bay increments. Except where Think 12's equipment requires special technical considerations (e.g., special cable racking or isolated ground plane), BellSouth shall assign cageless Collocation Space in conventional equipment rack lineups where feasible. For equipment requiring special technical considerations, Think 12 must provide the equipment layout, including spatial dimensions for such equipment pursuant to generic requirements contained in Telcordia GR-63-Core, and shall be responsible for compliance with all special technical requirements associated with such equipment.

3.2 <u>Caged Collocation</u>

- 3.2.1 BellSouth will make caged Collocation Space in Central Offices available in fifty (50) square foot increments. At Think 12's option and expense, Think 12 will arrange with a Supplier certified by BellSouth (BellSouth Certified Supplier) to construct a collocation arrangement enclosure in accordance with BellSouth's specifications for a wire mesh enclosure prior to starting equipment installation. Where local building codes require enclosure specifications more stringent than BellSouth's wire mesh enclosure specifications, Think 12 and Think 12's BellSouth Certified Supplier must comply with the more stringent local building code requirements. Think 12's BellSouth Certified Supplier shall be responsible for filing and obtaining any and all necessary permits and/or licenses for such construction. BellSouth or BellSouth's designated agent or contractor shall provide, at Think 12's expense, documentation, which may include existing building architectural drawings, enclosure drawings, specifications, etc., necessary for Think 12's BellSouth Certified Supplier to obtain all necessary permits and/or other licenses. Think 12's BellSouth Certified Supplier shall bill Think 12 directly for all work performed for Think 12. BellSouth shall have no liability for, nor responsibility to pay, such charges imposed by Think 12's BellSouth Certified Supplier. Think 12 must provide the local BellSouth Central Office Building Contact with two (2) Access Keys that will allow entry into the locked enclosure. Except in the case of an emergency, BellSouth will not access Think 12's locked enclosure prior to notifying Think 12 at least forty-eight (48) hours or two (2) business days, whichever is greater, before access to Think 12's Collocation Space is required. Upon request, BellSouth shall construct the enclosure for Think 12.
- 3.2.2 In the event Think 12's BellSouth Certified Supplier will construct the collocation arrangement enclosure, BellSouth may elect to review Think 12's plans and

Version: 4Q06 Standard ICA

specifications, prior to allowing the construction to start, to ensure compliance with BellSouth's wire mesh enclosure specifications. BellSouth will notify Think 12 of its desire to conduct this review in BellSouth's Application Response, as defined herein, to Think 12's Initial Application. If Think 12's Initial Application does not indicate its desire to construct its own enclosure and Think 12 subsequently decides to construct its own enclosure prior to BellSouth's Application Response, then Think 12 will resubmit its Initial Application, indicating its desire to construct its own enclosure. If Think 12 subsequently decides construct its own enclosure after the bona fide firm order (hereinafter "BFFO") has been accepted by BellSouth, Think 12 will submit a Subsequent Application, as defined in Section 6.2 below. If BellSouth elects to review Think 12's plans and specifications, then BellSouth will provide notification to Think 12 within ten (10) days after the Initial Application BFFO date or, if a Subsequent Application is submitted as set forth in the preceding sentence, then the Subsequent Application BFFO date. BellSouth shall complete its review within fifteen (15) days after BellSouth's receipt of Think 12's plans and specifications. Regardless of whether or not BellSouth elects to review Think 12's plans and specifications, BellSouth reserves the right to inspect the enclosure after construction has been completed to ensure that it is constructed according to Think 12's submitted plans and specifications and/or BellSouth's wire mesh enclosure specifications, as applicable. If BellSouth decides to inspect the constructed Collocation Space, BellSouth will complete its inspection within fifteen (15) days after receipt of Think 12's written notification that the enclosure has been completed. Within seven (7) days after BellSouth has completed its inspection of Think 12's caged Collocation Space, BellSouth shall require Think 12, at Think 12's expense, to remove or correct any structure that does not meet Think 12's plans and specifications or BellSouth's wire mesh enclosure specifications, as applicable.

3.3 Shared Caged Collocation

- 3.3.1 Think 12 may allow other telecommunications carriers to share Think 12's caged Collocation Space, pursuant to the terms and conditions agreed to by Think 12 (Host) and the other telecommunications carriers (Guests) contained in this Section, except where the BellSouth Premises is located within a leased space and BellSouth is prohibited by said lease from offering such an option to Think 12. BellSouth shall be notified in writing by Think 12 upon the execution of any agreement between the Host and its Guest(s) prior to the submission of an application. Further, such notification shall include the name of the Guest(s), the term of the agreement, and a certification by Think 12 that said agreement imposes upon the Guest(s) the same terms and conditions for Collocation Space as set forth in this Attachment between BellSouth and Think 12. The term of the agreement between the Host and its Guest(s) shall not exceed the term of this Agreement between BellSouth and Think 12.
- 3.3.2 Think 12, as the Host, shall be the sole interface and responsible Party to BellSouth for the assessment and billing of rates and charges contained within this

Version: 4Q06 Standard ICA

Attachment and for the purposes of ensuring that the safety and security requirements of this Attachment are fully complied with by the Guest(s), its employees and agents. BellSouth shall provide Think 12 with a pro-ration of the costs of the Collocation Space based on the number of collocators and the space used by each. There will be a minimum charge of one (1) bay/rack per Host/Guest. In addition to the above, for all states other than Florida, Think 12 shall be the responsible Party to BellSouth for the purpose of submitting applications for initial and additional equipment placement for the Guest(s). In Florida, the Guest(s) may submit its own Initial Application and Subsequent Applications for equipment placement using the Host's ACNA. A separate Guest application shall result in the assessment of an Initial Application Fee or a Subsequent Application Fee, as set forth in Exhibit B, which will be billed to the Host on the date that BellSouth provides its written Application Response to the Guest(s) Bona Fide application.

- 3.3.3 Notwithstanding the foregoing, the Guest(s) may submit service orders directly to BellSouth to request the provisioning of interconnecting facilities between BellSouth and the Guest(s), the provisioning of services, and/or access to Network Elements. The bill for these interconnecting facilities, services and Network Elements will be charged to the Guest(s) pursuant to the applicable BellSouth Tariff or the Guest's Interconnection Agreement with BellSouth.
- 3.3.4 Think 12 shall indemnify and hold harmless BellSouth from any and all claims, actions, causes of action, of whatever kind or nature arising out of the presence of Think 12's Guest(s) in the Collocation Space, except to the extent caused by BellSouth's sole negligence, gross negligence, or willful misconduct.
- 3.4 Adjacent Collocation
- 3.4.1 Subject to technical feasibility and space availability, BellSouth will permit an adjacent collocation arrangement (Adjacent Arrangement) on BellSouth Premises' property only when space within the requested BellSouth Premises is legitimately exhausted and where the Adjacent Arrangement does not interfere with access to existing or planned structures or facilities on the BellSouth Premises' property. An Adjacent Arrangement shall be constructed or procured by Think 12 or Think 12's BellSouth Certified Supplier and must be in conformance with the provisions of BellSouth's design and construction specifications. Further, Think 12 shall construct, procure, maintain and operate said Adjacent Arrangement pursuant to all of the applicable rates, terms and conditions set forth in this Attachment.
- 3.4.2 If Think 12 requests Adjacent Collocation, pursuant to the conditions stated in Section 3.4 above, Think 12 must arrange with a BellSouth Certified Supplier to construct or procure the Adjacent Arrangement structure in accordance with BellSouth's specifications. BellSouth will provide the appropriate specifications upon request. Where local building codes require specifications more stringent than BellSouth's own specifications, Think 12 and Think 12's BellSouth Certified Supplier shall comply with the more stringent local building code requirements.

Version: 4Q06 Standard ICA

Think 12's BellSouth Certified Supplier shall be responsible for filing and obtaining any and all necessary zoning, permits and/or licenses for such construction. Think 12's BellSouth Certified Supplier shall bill Think 12 directly for all work performed for Think 12 to comply with this Attachment. BellSouth shall have no liability for, nor responsibility to pay such charges imposed by Think 12's BellSouth Certified Supplier. Think 12 must provide the local BellSouth contact with two (2) cards, keys or other access devices used to gain entry into the locked enclosure. Except in the case of an emergency, BellSouth will not access Think 12's locked enclosure prior to notifying Think 12 at least forty-eight (48) hours or two (2) business days, whichever is greater, before access to the Collocation Space is required.

- 3.4.3 Think 12 must submit its Adjacent Arrangement construction plans and specifications to BellSouth when it places its Firm Order. BellSouth shall review Think 12's plans and specifications prior to the construction of an Adjacent Arrangement to ensure Think 12's compliance with BellSouth's specifications. BellSouth shall complete its review within fifteen (15) days after receipt of the plans and specifications from Think 12 for the Adjacent Arrangement. BellSouth may inspect the Adjacent Arrangement during and after construction is completed to ensure that it is constructed according to Think 12's submitted plans and specifications. If BellSouth decides to inspect the completed Adjacent Arrangement, BellSouth will complete its inspection within fifteen (15) days after receipt of Think 12's written notification that the Adjacent Arrangement has been completed. Within seven (7) days after BellSouth has completed its inspection of Think 12's Adjacent Arrangement, BellSouth shall require Think 12, at Think 12's expense, to remove or correct any structure that does not meet its submitted plans and specifications or BellSouth's specifications, as applicable.
- 3.4.4 Think 12 shall provide a concrete pad, the structure housing the Adjacent Arrangement, HVAC, lighting and all of the facilities that are required to connect the structure (i.e., racking, conduits, etc.) to the BellSouth point of demarcation. At Think 12's option and where the local authority having jurisdiction permits, BellSouth shall provide an AC power source and access to physical Collocation services and facilities, subject to the same nondiscriminatory requirements as those applicable to any other physical Collocation arrangement. In Alabama and Louisiana, at Think 12's request and expense, BellSouth will provide Direct Current (DC) power to an Adjacent Collocation site where technically feasible, as that term has been defined by the FCC, and in accordance with applicable law. BellSouth will provide DC power in an Adjacent Arrangement provided that such provisioning can be done in compliance with the National Electric Code (NEC), all safety and building codes and any local codes, such as, but not limited to, local zoning codes, and upon completion of negotiations between the Parties on the applicable rates and provisioning intervals. Think 12 will pay for any and all DC power construction and provisioning costs to an Adjacent Arrangement through individual case basis (ICB) pricing that must be paid as follows: fifty percent (50%) before the DC installation work begins and fifty percent (50%) at completion of the DC installation work to the Adjacent Arrangement. Think 12's

Version: 4Q06 Standard ICA

BellSouth Certified Supplier shall be responsible, at Think 12's sole expense, for filing the required documentation to obtain any and all necessary permits and/or licenses for an Adjacent Arrangement. BellSouth shall allow Shared Caged Collocation within an Adjacent Arrangement, pursuant to the terms and conditions set forth in Section 3.3 above.

3.5 Direct Connect

- 3.5.1 BellSouth will permit Think 12 to directly interconnect between its own physical/virtual Collocation Spaces within the same BellSouth Premises (Direct Connect). Think 12 shall contract with a BellSouth Certified Supplier to place the Direct Connect, which shall be provisioned using facilities owned by Think 12. A Direct Connect shall utilize BellSouth common cable support structure. There will be a recurring charge per linear foot, per cable, of the actual common cable support structure used by Think 12 to provision the Direct Connect between its physical/virtual Collocation Spaces. In those instances where Think 12's physical/virtual Collocation Spaces are contiguous in the central office, Think 12 will have the option of using Think 12's own technicians to deploy the Direct Connect using either electrical or optical facilities between its Collocation Spaces by constructing its own dedicated cable support structure. Think 12 will deploy such electrical or optical connections directly between its own equipment without being routed through BellSouth's equipment or common cable support structure. Think 12 may not self-provision a Direct Connect on any BellSouth distribution frame, Point of Termination (POT) Bay, Digital System Cross-Connect (DSX) panel or Light Guide Cross-Connect (LGX) panel. Think 12 is solely responsible for ensuring the integrity of the signal.
- 3.5.2 To place an order for a Direct Connect, Think 12 must submit an Initial Application or Subsequent Application to BellSouth. If no modification to the Collocation Space is requested other than the placement of a Direct Connect, the Co-Carrier Cross Connect/Direct Connect Application Fee for Direct Connect, as defined in Exhibit B, will apply. If other modifications are requested, in addition to the placement of a Direct Connect, either an Initial Application Fee or a Subsequent Application Fee will apply, pursuant to Section 6.2 below. BellSouth will bill this nonrecurring charge on the date that BellSouth provides an Application Response to Think 12.

3.6 Co-Carrier Cross Connect (CCXC)

3.6.1 A CCXC is a cross connection between Think 12 and another collocated telecommunications carrier, other than BellSouth, in the same BellSouth Premises. Where technically feasible, BellSouth will permit Think 12 to interconnect between its Collocation Space(s) and the physical/virtual collocation space(s) of another collocated telecommunications carrier(s) within the same BellSouth Premises via a CCXC, pursuant to the FCC's Rules. The other collocated telecommunications carrier's agreement must also contain CCXC rates, terms and conditions before BellSouth will permit the provisioning of a CCXC between the two (2) collocated carriers. The applicable BellSouth charges

Version: 4Q06 Standard ICA

will be assessed to Think 12 upon Think 12's request for the CCXC. Think 12 is prohibited from using the Collocation Space for the sole or primary purpose of cross-connecting to other collocated telecommunications carriers.

- 3.6.2 Think 12 must contract with a BellSouth Certified Supplier to place the CCXC. The CCXC shall be provisioned using facilities owned by Think 12. Such crossconnections to other collocated telecommunications carriers may be made using either electrical or optical facilities. Think 12 shall be responsible for providing a LOA, with the application, to BellSouth from the other collocated telecommunications carrier to which it will be cross-connecting. The CCXC shall utilize BellSouth common cable support structure. There will be a recurring charge per linear foot, per cable, of the common cable support structure used by Think 12 to provision the CCXC to the other collocated telecommunications carrier. In those instances where Think 12's equipment and the equipment of the other collocated telecommunications carrier are located in contiguous caged Collocation Space, Think 12 may use its own technicians to install the CCXC using either electrical or optical facilities between the equipment of both collocated telecommunications carriers by constructing a dedicated cable support structure between the two (2) contiguous cages. Think 12 shall deploy such electrical or optical cross-connections directly between its own equipment and the equipment of the other collocated telecommunications carrier without being routed through BellSouth's equipment or, in the case of a CCXC provisioned between contiguous collocation spaces, common cable support structure. Think 12 shall not provision CCXC on any BellSouth distribution frame, POT Bay, DSX panel or LGX panel. Think 12 is solely responsible for ensuring the integrity of the signal.
- 3.6.3 To place an order for a CCXC, Think 12 must submit an application to BellSouth. If no modification to the Collocation Space is requested other than the placement of a CCXC, the Co-Carrier Cross Connect/Direct Connect Application Fee for a CCXC, as defined in Exhibit B, will apply. If other modifications are requested, in addition to the placement of a CCXC, either an Initial Application or a Subsequent Application Fee will apply, pursuant to Section 6.2 below. BellSouth will bill this nonrecurring charge on the date that it provides an Application Response to Think 12.

4 Occupancy

- 4.1 <u>Space Ready Notification.</u> BellSouth will notify Think 12 in writing when the Collocation Space is ready for occupancy (Space Ready Date).
- 4.2 <u>Acceptance Walkthrough.</u> Think 12 will schedule and complete an acceptance walkthrough of new or additional provisioned Collocation Space with BellSouth within fifteen (15) days after the Space Ready Date. BellSouth will correct any identified deviations from Think 12's original or jointly amended application within seven (7) days after the walkthrough, unless the Parties mutually agree upon a different time frame. BellSouth will then establish a new Space Ready Date. Another acceptance walkthrough will be scheduled and conducted within

Version: 4Q06 Standard ICA

fifteen (15) days after the new Space Ready Date. This follow-up acceptance walkthrough will be limited to only those deviations identified in the initial walkthrough. If Think 12 completes its acceptance walkthrough within the fifteen (15) day interval associated with the applicable Space Ready Date, billing will begin upon the date of Think 12's acceptance of the Collocation Space (Space Acceptance Date). In the event Think 12 fails to complete an acceptance walkthrough within the fifteen (15) day interval associated with the applicable Space Ready Date, the Collocation Space shall be deemed accepted by Think 12 on the Space Ready Date and billing will commence from that date.

- 4.3 <u>Early Space Acceptance.</u> If Think 12 decides to occupy the Collocation Space prior to the Space Ready Date, the date Think 12 executes the Agreement for Customer Access and Acceptance to Unfinished Collocation Space is the date that will be deemed the Space Acceptance Date and billing will begin from that date.
- 4.4 Equipment Installation. Think 12 shall notify BellSouth in writing that its collocation equipment installation is complete. Think 12's collocation equipment installation is complete when Think 12's equipment is connected to BellSouth's network for the purpose of provisioning Telecommunication Services to Think 12's customers. BellSouth may refuse to accept any orders for cross-connects until it has received such notice from Think 12.
- 4.5 <u>Termination of Occupancy.</u>
- 4.5.1 In addition to any other provisions addressing termination of occupancy in this Agreement, Think 12 may terminate its occupancy of a particular Collocation Space by submitting a Subsequent Application requesting termination of occupancy for such Collocation Space. Such termination shall be effective upon BellSouth's acceptance of the Space Relinquishment Form. Billing for monthly recurring charges will cease on the date that Think 12 and BellSouth conduct an inspection of the terminated space and jointly sign off on the Space Relinquishment Form or on the date that Think 12 signs off on the Space Relinquishment Form and sends this form to BellSouth, provided no discrepancies are found during BellSouth's subsequent inspection of the terminated space. If the subsequent inspection by BellSouth reveals any discrepancies, billing will cease on the date that BellSouth and Think 12 jointly conduct an inspection, confirming that Think 12 has corrected all of the noted discrepancies identified by BellSouth. A Subsequent Application Fee will not apply for the termination of occupancy; however, specific disconnect fees may apply to the services terminating to such Collocation Space. The particular disconnect fees that would apply in each state are contained in Exhibit B.
- 4.5.2 Upon termination of occupancy, Think 12, at its sole expense, shall remove its equipment and any other property owned, leased or controlled by Think 12 from the Collocation Space. Think 12 shall have thirty (30) days from the Bona Fide Firm Order (BFFO) date (Termination Date) to complete such removal, including the removal of all equipment and facilities of Think 12's Guest(s), unless Think 12's Guest(s) has assumed responsibility for the Collocation Space housing the

Version: 4Q06 Standard ICA

Guest(s)'s equipment and executed the appropriate documentation required by BellSouth to transfer the Collocation Space to the Guest(s) prior to Think 12's Termination Date.

- 4.5.3 Think 12 shall continue the payment of all monthly recurring charges to BellSouth until the date Think 12, and if applicable Think 12's Guest(s), has fully vacated the Collocation Space and the Space Relinquishment Form has been accepted by BellSouth. If Think 12 or Think 12's Guest(s) fails to vacate the Collocation Space within thirty (30) days from the Termination Date, BellSouth shall have the right to remove and dispose of the equipment and any other property of Think 12 or Think 12's Guest(s), in any manner that BellSouth deems fit, at Think 12's expense and with no liability whatsoever for Think 12's property or Think 12's Guest(s) property.
- 4.5.4 Upon termination of Think 12's right to occupy specific Collocation Space, the Collocation Space will revert back to BellSouth's central office space inventory. Think 12 shall surrender the Collocation Space to BellSouth in the same condition as when it was first occupied by Think 12, with the exception of ordinary wear and tear, unless otherwise agreed to by the Parties. Think 12's BellSouth Certified Supplier shall be responsible for updating and making any necessary changes to BellSouth's records as required by BellSouth specifications including, but not limited to, BellSouth's Central Office Record Drawings and ERMA Records. Think 12 shall be responsible for the cost of removing any Think 12 constructed enclosure, as well as any supporting structures (e.g., racking, conduits, power cables, etc.), by the Termination Date and restoring the grounds to their original condition.

5 Use of Collocation Space

5.1 Equipment Type

- BellSouth shall permit the collocation and use of any equipment necessary for interconnection to BellSouth's network and/or access to BellSouth's unbundled network elements in the provision of Telecommunications Services, as the term "necessary" is defined by FCC 47 C.F.R. § 51.323 (b). The primary purpose and function of any equipment collocated in a BellSouth Premises must be for interconnection to BellSouth's network or access to BellSouth's unbundled network elements in the provision of Telecommunications Services. Equipment is necessary for interconnection if an inability to deploy that equipment would, as a practical, economical, or operational matter, preclude the requesting carrier from obtaining interconnection with BellSouth at a level equal in quality to that which BellSouth obtains within its own network or what BellSouth provides to any affiliate, subsidiary, or other party.
- 5.1.2 Examples of equipment that would not be considered necessary include, but are not limited to: traditional circuit switching equipment, equipment used exclusively for call-related databases, computer servers used exclusively for providing information services, OSS equipment used to support collocated telecommunications carrier network operations, equipment that generates

Version: 4Q06 Standard ICA

customer orders, manages trouble tickets or inventory, or stores customer records in centralized databases, etc. BellSouth will determine upon receipt of an application if the requested equipment is necessary based on the criteria established by the FCC. Multifunctional equipment placed on a BellSouth Premises must not place any greater relative burden on BellSouth's property than comparable single-function equipment. BellSouth reserves the right to allow the collocation of any equipment on a nondiscriminatory basis.

- 5.1.3 Such equipment must, at a minimum, meet the following Telcordia Network Equipment Building Systems (NEBS) General Equipment Requirements: for Central Offices Criteria Level 1 requirements as outlined in Telcordia Special Report SR-3580, Issue 1 and for Remote Sites Criteria Level 3 requirements as outlined in the Telcordia Special report SR-3580, Issue 1. Except where otherwise required by a Commission, BellSouth shall comply with the applicable FCC rules relating to denial of collocation equipment based on Think 12's failure to comply with this Section.
- 5.1.3.1 To the extent Think 12 wishes to place equipment in its collocation that does not meet the standards set forth in 5.1.3, Think 12 may request in writing, pursuant to the Notices section of the General Terms & Conditions, a waiver to such standards. BellSouth may provide a waiver in its sole discretion.
- 5.1.4 At a Remote Site, all Think 12 equipment installation shall comply with BellSouth TR 73503-11h, "Grounding Engineering Procedures". Metallic cable sheaths and metallic strength members of optical fiber cables as well as the metallic cable sheaths of all copper conductor cables shall be bonded to the designated grounding bus for the Remote Site Location. All copper conductor pairs, working and non-working, shall be equipped with a solid-state protector unit (over-voltage protection only), which has been listed by a nationally recognized testing laboratory.
- 5.2 Terminations. Think 12 shall not request more DS0, DS1, DS3 and/or optical terminations for a collocation arrangement than the total port or termination capacity of the equipment physically installed in the Collocation Space. The total capacity of the equipment collocated in the Collocation Space will include equipment contained in an application, as well as any equipment already placed in the Collocation Space. If full network termination capacity of the equipment being installed is not requested in the application submitted by Think 12, additional network terminations for the installed equipment will require the submission of a Subsequent Application. In the event Think 12 submits an application for terminations that will exceed the total capacity of the collocated equipment, Think 12 will be informed of the discrepancy by BellSouth and required to submit a revision to the application.
- 5.3 <u>Security Interest in Equipment.</u> Commencing with the most current calendar quarter after the Effective Date of this Agreement, and thereafter with respect to each subsequent calendar quarter during the term of this Agreement, Think 12 will, no later than thirty (30) days after the close of such calendar quarter, provide

Version: 4Q06 Standard ICA

a report to ICS Collocation Product Management, Room 34th Floor, 675 W. Peachtree Street, Atlanta, Georgia 30375, listing any equipment in the Collocation Space (i) that was added during the calendar quarter to which such report pertains, and (ii) for which there is a UCC-1 lien holder or to another entity that has a secured financial interest in such equipment (Secured Equipment). If no Secured Equipment has been installed within a given calendar quarter, no report shall be due hereunder in connection with such calendar quarter.

- 5.4 No Marketing. Think 12 shall not use the Collocation Space for marketing purposes, nor shall it place any identifying signs or markings outside the Collocation Space or on the grounds of the BellSouth Premises.
- Equipment Identification. Think 12 shall place a plaque or affix other identification (e.g., stenciling or labeling) to each piece of Think 12's equipment, including the appropriate emergency contacts with their corresponding telephone numbers, in order for BellSouth to properly identify Think 12's equipment in the case of an emergency. For caged Collocation Space, such identification must be placed on a plaque affixed to the outside of the caged enclosure.
- 5.6 <u>Entrance Facilities.</u>
- 5.6.1 Think 12 may elect to place Think 12-owned or Think 12 leased fiber entrance facilities into its Collocation Space. BellSouth will designate the point of interconnection in close proximity to the BellSouth Premises housing the Collocation Space, such as at an entrance manhole or a cable vault for Central Offices, which is physically accessible by both Parties. For Central Offices, Think 12 will provide and place fiber cable in the entrance manhole of sufficient length to be pulled through conduit and into the splice location. Think 12 will provide and install a sufficient length of fire retardant riser cable, to which BellSouth will splice the entrance cable. The fire retardant riser cable will extend from the splice location to Think 12's equipment in Think 12's Collocation Space. In the event Think 12 utilizes a non-metallic, riser-type entrance facility, a splice will not be required. For Remote Terminals Think 12 will provide and place copper cable through conduit from the Remote Site Collocation Space to the feeder distribution interface. Such copper cable must be of sufficient length to reach the splice location for splicing by BellSouth. Think 12 must contact BellSouth for authorization and instruction prior to placing any entrance facility cable in an entrance manhole or cable vault. Think 12 is responsible for the maintenance of the entrance facilities. Nonrecurring charges for cable installation will be assessed on a per cable basis as set forth in Exhibit B upon receipt of Think 12's BFFO. Recurring charges for the cable support structure will be billed at the rates set forth in Exhibit B.
- 5.6.2 <u>Central Office Microwave Transmission Facilities.</u> At Think 12's request, BellSouth will accommodate, where technically feasible and space is available, a microwave entrance facility, pursuant to separately negotiated rates, terms and conditions.
- 5.6.3 Central Office Copper and Coaxial Cable Entrance Facilities. In Florida and

Version: 4Q06 Standard ICA

Georgia, BellSouth shall permit Think 12 to use copper or coaxial cable entrance facilities, if approved by the Commission, but only in those rare instances where Think 12 demonstrates a necessity and entrance capacity is not at or near exhaust in a particular BellSouth Premises in which Think 12's Collocation Space is located. In Florida, Think 12 must have approval by the Commission before it submits a request for copper entrance facilities. Notwithstanding the foregoing, in the case of adjacent collocation, copper facilities may be used between the adjacent collocation arrangement and the central office demarcation point, unless BellSouth determines that limited space is available for the placement of these entrance facilities.

Dual Entrance Facilities at a Central Office. BellSouth will provide at least two
(2) interconnection points at each Central Office where at least two (2) such interconnection points are available and capacity exists. Upon receipt of a request by Think 12 for dual entrance facilities to its physical Collocation Space, BellSouth shall provide Think 12 with information regarding BellSouth's capacity to accommodate the requested dual entrance facilities. If conduit in the serving manhole(s) is available and is not reserved for another purpose or for utilization within twelve (12) months of the receipt of an application for collocation, BellSouth will make the requested conduit space available for the installation of a second entrance facility to Think 12's Collocation Space. The location of the serving manhole(s) will be determined at the sole discretion of BellSouth. Where dual entrance facilities are not available due to a lack of capacity, BellSouth will provide this information to Think 12 in the Application Response.

5.8 Shared Use

- 5.8.1 Think 12 may utilize spare capacity on an existing telecommunications carrier's entrance facility for the purpose of obtaining an entrance facility to Think 12's Collocation Space within the same BellSouth Premises.
- 5.8.2 BellSouth shall allow the splice, as long as the fiber is non-working dark fiber. Think 12 must arrange with BellSouth in accordance with BellSouth's Special Construction Procedures, RL93-11-030BT, and provide a LOA from the other telecommunications carrier authorizing BellSouth to perform the splice of the Think 12-provided riser cable to the spare capacity on the other telecommunications carrier's entrance facility. If Think 12 desires to allow another telecommunications carrier to use its entrance facilities, the telecommunications carrier must arrange with BellSouth in accordance with BellSouth's Special Construction Procedures, RL93-11-030BT, and provide a LOA from Think 12 authorizing BellSouth to perform the splice of the telecommunications carrier's provided riser cable to the spare capacity on Think 12's entrance facility.

5.9 <u>Demarcation Point</u>

5.9.1 In Tennessee, if Think 12 elects the Tennessee Regulatory Authority (TRA) rates as set forth in Exhibit C, the additional language also set forth in Exhibit C for Demarcation Point, will be effective in conjunction with the remaining terms and

Version: 4Q06 Standard ICA

conditions of this Attachment.

- 5.9.2 BellSouth will designate the point(s) of demarcation between Think 12's equipment and/or network facilities and BellSouth's network facilities. For 2-wire and 4-wire connections, the demarcation point shall be a common block on the BellSouth designated conventional distribution frame. Think 12 shall be responsible for providing the common block and cabling and Think 12's BellSouth Certified Supplier shall be responsible for installing and properly labeling/stenciling the common block and any necessary cabling identified in Section 7 below. For DS1, DS3, STS1, and optical terminations, BellSouth shall designate, provide, and install demarcation point hardware on a per arrangement basis. Think 12 shall be responsible for providing, and Think 12's BellSouth Certified Supplier shall be responsible for installing any necessary cabling and properly labeling/stenciling the demarcation point hardware for terminations identified in Section 7 below.
- 5.9.3 Think 12 or its agent must install, maintain and operate the equipment/facilities on its side of the demarcation point, pursuant to Section 5.10 below and may self-provision cross-connects that may be required within its own Collocation Space to activate service requests.
- Equipment and Facilities. Think 12, or if required by this Attachment, Think 12's BellSouth Certified Supplier, is solely responsible for the design, engineering, installation, testing, provisioning, performance, monitoring and maintenance/repair of the equipment and network facilities used by Think 12, which must be performed in compliance with all applicable BellSouth specifications. Such equipment and network facilities may include, but are not limited to, cable(s), equipment, and POT connections. Think 12 and its designated BellSouth Certified Supplier must follow and comply with all BellSouth specifications outlined in the following BellSouth Technical Requirements: TR 73503, TR 73519, TR 73572 and TR 73564.
- 5.11 BellSouth's Access to Collocation Space
- 5.11.1 From time to time, BellSouth may require access to Think 12's Collocation Space. BellSouth retains the right to access Think 12's Collocation Space for the purpose of making BellSouth equipment and building modifications (e.g., installing, altering or removing racking, ducts, electrical wiring, HVAC, and cabling). In such cases, BellSouth will give notice to Think 12 at least forty-eight (48) hours before access to Think 12's Collocation Space is required. Think 12 may elect to be present whenever BellSouth performs work in the Think 12's Collocation Space. The Parties agree that Think 12 will not bear any of the expense associated with this type of work.
- 5.11.2 In the case of an emergency, BellSouth will provide oral notice of entry as soon as reasonably practicable after such entry.
- 5.11.3 Think 12 must provide the local BellSouth Central Office Building Contact with two (2) Access Devices that will allow BellSouth entry into any enclosed and locked Collocation Space including, but not limited to, an Adjacent Arrangement,

Version: 4Q06 Standard ICA

pursuant to the requirements contained in this Section.

5.12 Think 12's Access

- 5.12.1 Pursuant to Section 12 below, Think 12 shall have access to its Collocation Space twenty-four (24) hours a day, seven (7) days a week. Think 12 agrees to provide the name, date of birth and either the social security number or driver's license number of each employee, supplier or agent of Think 12 or Think 12's Guest(s) with Think 12's written request for access keys or cards (Access Devices) for specific BellSouth Premises, prior to the issuance of said Access Devices, using Form RF-2906-C, the "CLEC and CLEC Certified Supplier Access Request and Acknowledgement" form. The appropriate key acknowledgement forms (the "Collocation Acknowledgement Sheet" for access cards and the "Key Acknowledgement Form" for keys) must be signed by Think 12 and returned to BellSouth Access Management within fifteen (15) days of Think 12's receipt of these forms. Failure to return these properly acknowledged forms will result in the subsequent access key or card requests being held by BellSouth until the proper acknowledgement documents have been received by BellSouth and reflect current information. Charges for Security Access System and for Security Access Devices will be billed at the rates set forth in Exhibit B. Access Devices may not be duplicated under any circumstances. Think 12 agrees to be responsible for all Access Devices and for the return of all Access Devices in the possession of Think 12's employees, suppliers, agents or Guests after termination of the employment relationship, the contractual obligation with Think 12 ends, upon the termination of this Agreement, or upon the termination of occupancy of Collocation Space in a specific BellSouth Premises. Think 12 shall pay all applicable charges associated with lost or stolen Access Devices.
- 5.12.2 Think 12 must submit to BellSouth the completed Access Control Request Form for all employees, suppliers, agents or Guests requiring access to a BellSouth Premises at least thirty (30) days prior to the date Think 12 desires to gain access to the Collocation Space. In order to permit reasonable access during construction of the Collocation Space, Think 12 may submit a request for its one (1) free accompanied site visit to its designated Collocation Space at any time subsequent to BellSouth's receipt of the BFFO. In the event Think 12 desires access to its designated Collocation Space after the first accompanied free visit and Think 12's access request form(s) has not been approved by BellSouth or Think 12 has not yet submitted an access request form to BellSouth, Think 12 shall be permitted to access the Collocation Space accompanied by a BellSouth security escort, at Think 12's expense, which will be assessed pursuant to the Security Escort fees contained in Exhibit B. Think 12 must request that escorted access be provided by BellSouth to Think 12's designated Collocation Space at least three (3) business days prior to the date such access is desired. A BellSouth security escort will be required whenever Think 12 or its approved agent or supplier requires access to the entrance manhole.
- 5.13 <u>Lost or Stolen Access Devices.</u> Think 12 shall immediately notify BellSouth in writing when any of its Access Devices have been lost or stolen. If it becomes

Version: 4Q06 Standard ICA

necessary for BellSouth to re-key buildings or deactivate an Access Device as a result of a lost or stolen Access Device(s) or for failure of Think 12's employees, suppliers, agents or Guest(s) to return an Access Device(s), Think 12 shall pay for the costs of re-keying the building or deactivating the Access Device(s).

5.14 <u>Interference or Impairment</u>

- 5.14.1 Notwithstanding any other provisions of this Attachment, Think 12 shall not use any product or service provided under this Agreement, any other service related thereto or used in combination therewith, or place or use any equipment or facilities in any manner that (1) significantly degrades, interferes with or impairs service provided by BellSouth or any other entity or any person's use of its telecommunications services; (2) endangers or damages the equipment, facilities or any other property of BellSouth or any other entity or person; (3) compromises the privacy of any communications routed through the BellSouth Premises; or (4) creates an unreasonable risk of injury or death to any individual or to the public. If BellSouth reasonably determines that any equipment or facilities of Think 12 violates the provisions of this paragraph, BellSouth shall provide written notice to Think 12, which shall direct Think 12 to cure the violation within forty-eight (48) hours of Think 12's receipt of written notice or, if such cure is not feasible, at a minimum, to commence curative measures within twenty-four (24) hours and exercise reasonable diligence to complete such measures as soon as possible thereafter. After receipt of the notice, the Parties agree to consult immediately and, if necessary, to conduct an inspection of the Collocation Space.
- 5.14.2 Except in the case of the deployment of an advanced service which significantly degrades the performance of other advanced services or traditional voice band services, if Think 12 fails to cure the violation within forty-eight (48) hours or, if such cure is not possible, to commence curative action within twenty-four (24) hours and exercise reasonable diligence to complete such action as soon as possible, or if the violation is of a character that poses an immediate and substantial threat of damage to property or injury or death to any person, or any other significant degradation, interference or impairment of BellSouth's or another entity's service, then and only in that event, BellSouth may take such action as it deems necessary to eliminate such threat including, without limitation, the interruption of electrical power to Think 12's equipment and/or facilities. BellSouth will endeavor, but is not required, to provide notice to Think 12 prior to the taking of such action and BellSouth shall have no liability to Think 12 for any damages arising from such action, except to the extent that such action by BellSouth constitutes willful misconduct.
- 5.14.3 For purposes of this Section, the term "significantly degrades" shall be defined as an action that noticeably impairs a service from a user's perspective. In the case of the deployment of an advanced service which significantly degrades the performance of other advanced services or traditional voice band services and Think 12 fails to cure the violation within forty-eight (48) hours, or if such cure is not possible, to commence curative action within twenty-four (24) hours and exercise reasonable diligence to complete such action as soon as possible,

Version: 4Q06 Standard ICA

BellSouth will establish before the appropriate Commission that the technology deployed is causing the significant degradation. Any claims of network harm presented to Think 12 or, if subsequently necessary, the Commission must be provided by BellSouth with specific and verifiable information. When BellSouth demonstrates that a certain technology deployed by Think 12 is significantly degrading the performance of other advanced services or traditional voice band services, Think 12 shall discontinue deployment of that technology and migrate its customers to other technologies that will not significantly degrade the performance of such services. Where the only degraded service itself is a known disturber, and the newly deployed technology satisfies at least one of the criteria for a presumption that it is acceptable for deployment, pursuant to 47 C.F.R. § 51.230, the degraded service shall not prevail against the newly-deployed technology.

- Personalty and Its Removal. Facilities and equipment placed by Think 12 in the Collocation Space shall not become a part of the Collocation Space, even if nailed, screwed or otherwise fastened to the Collocation Space, but shall retain their status as personal property and may be removed by Think 12 at any time. Any damage caused to the Collocation Space by Think 12's employees, suppliers, agents or Guests during the installation or removal of such property shall be promptly repaired by Think 12 at its sole expense. If Think 12 decides to remove equipment and/or facilities from its Collocation Space and the removal requires no physical work be performed by BellSouth and Think 12's physical work includes, but is not limited to, power reduction, cross-connects, or tie pairs, BellSouth will bill Think 12 the Administrative Only Application Fee associated with the type of removal activity performed by Think 12, as set forth in Exhibit B. This nonrecurring fee will be billed on the date that BellSouth provides an Application Response to Think 12.
- Alterations. Under no condition shall Think 12 or any person acting on behalf of Think 12 make any rearrangement, modification, augment, improvement, addition, and/or other alteration which could affect in any way space, power, HVAC, and/or safety considerations to the Collocation Space or the BellSouth Premises, hereinafter referred to individually or collectively as "Alterations", without the express written consent of BellSouth, which shall not be unreasonably withheld. The cost of any such Alteration shall be paid by Think 12. An Alteration shall require the submission of a Subsequent Application and will result in the assessment of the applicable application fee associated with the type of alteration requested, as set forth in Sections 6.2.1 and 7.1.4 below, which will be billed by BellSouth on the date that BellSouth provides Think 12 with an Application Response.
- 5.17 <u>Central Office Janitorial Service.</u> Think 12 shall be responsible for the general upkeep of its Collocation Space. Think 12 shall arrange directly with a BellSouth Certified Supplier for janitorial services applicable to caged Collocation Space. Upon request, BellSouth shall provide a list of such suppliers on a BellSouth

Version: 4Q06 Standard ICA

Premises-specific basis.

5.18 <u>Upkeep of Remote Collocation Space.</u> Think 12 shall be responsible for the general upkeep and cleaning of the Remote Collocation Space. Think 12 shall be responsible for removing any of Think 12's debris from the Remote Collocation Space and from in and around the Remote Site Location on each visit.

6 Ordering and Preparation of Collocation Space

- Initial Application. For Think 12's or Think 12's Guest's(s') initial equipment placement, Think 12 shall input a physical Expanded Interconnection Application Document (Initial Application) for physical Collocation Space directly into BellSouth's electronic application (e.App) system for processing. The Initial Application is considered Bona Fide when it is complete and accurate, meaning that all of the required fields on the Initial Application are completed with the appropriate type of information. An Initial Application Fee, as set forth in Exhibit B, will apply to each Initial Application submitted by Think 12 for Central Office or Remote Site Collocation, as applicable, and will be billed by BellSouth on the date BellSouth provides Think 12 with an Application Response.
- 6.1.1 For Remote Site Collocation, a request for additional space at a later date will require the submission of an Initial Application. The installation of additional shelves/equipment within an existing bay does not require an Initial Application.
- Subsequent Application. In the event Think 12 or Think 12's Guest(s) desires to modify its use of the Collocation Space in a Central Office after a BFFO, Think 12 shall complete an application that contains all of the detailed information associated with a requested Alteration of the Collocation Space, as defined in Section 5.15 above (Subsequent Application). The Subsequent Application will be considered Bona Fide when it is complete and accurate, meaning that all of the required fields on the Subsequent Application have been completed with the appropriate type of information associated with the requested Alteration. BellSouth shall determine what modifications, if any, to the BellSouth Premises are required to accommodate the change(s) requested by Think 12 in the Subsequent Application. Such modifications to the BellSouth Premises may include, but are not limited to, floor loading changes, changes necessary to meet HVAC requirements, changes to power plant requirements, equipment additions, etc.
- 6.2.1 Subsequent Application Fees. The application fee paid by Think 12 for an Alteration in a Central Office shall be dependent upon the level of assessment needed to provide a complete Application Response for the Alteration requested. Where the Subsequent Application does not require provisioning or construction work, but requires BellSouth to perform an administrative activity, an Administrative Only Application Fee shall apply as set forth in Exhibit B. The Administrative Only Application Fee will apply to Subsequent Applications associated with a transfer of ownership of the Collocation Space, the addition, exchange or removal of equipment from the Collocation Space (where the

Version: 4Q06 Standard ICA

removal requires no physical work to be performed by BellSouth which require no additional space, power or terminations to be provided to Think 12's collocation arrangement), and a virtual-to-physical conversion (in place). The Co-Carrier Cross Connect/Direct Connect Application Fee will apply when Think 12 submits a Subsequent Application for a direct connection between its own physical and virtual Collocation Space(s) in the same BellSouth Central Office or between its physical or virtual Collocation Space and that of another collocated telecommunications carrier within the same BellSouth Central Office. In Florida and Tennessee, the Power Reconfiguration Only Application Fee will apply when Think 12 submits a Subsequent Application that reflects only an upgrade or reduction in the amount of power that BellSouth is currently providing to Think 12's physical Collocation Space in a Central Office. The fee for a Subsequent Application, for which the Alteration requested has limited effect (e.g., requires limited assessment and sufficient cable support structure, HVAC, power and terminations are available), shall be the Subsequent Application Fee, as set forth in Exhibit B. The appropriate nonrecurring application fee will be billed on the date that BellSouth provides Think 12 with an Application Response.

- 6.3 Space Preferences. If Think 12 has previously requested and received a Space Availability Report for the BellSouth Premises, Think 12 may submit up to three (3) space preferences on its application by identifying the specific space identification numbers referenced on the Space Availability Report for the space it is requesting. In the event BellSouth cannot accommodate Think 12's space preference(s), Think 12 may accept the space allocated by BellSouth or cancel its application and submit another application requesting additional space preferences for the same BellSouth Premises. This application will be treated as a new application and the appropriate application fee will apply. The application fee will be billed by BellSouth on the date that BellSouth provides Think 12 with an Application Response.
- 6.4 Space Availability Notification
- 6.4.1 For all states except Florida and Tennessee, BellSouth will respond to an application within ten (10) days as to whether space is available or not available within the requested BellSouth Premises. In Florida and Tennessee, BellSouth will respond to an application within fifteen (15) days as to whether space is available or not available within a BellSouth Premises. BellSouth's e.App system will reflect when Think 12's application is Bona Fide. If the application cannot be Bona Fide, BellSouth will identify what revisions are necessary for the application to become Bona Fide.
- 6.4.2 If the amount of space requested is not available, BellSouth will notify Think 12 of the amount of space that is available and no application fee will apply. When BellSouth's response includes an amount of space less than that requested by Think 12 or space that is configured differently, no application fee will apply. If Think 12 decides to accept the available space, Think 12 must resubmit its application to reflect the actual space available, including the configuration of the space, prior to submitting a BFFO. When Think 12 resubmits its application to

Version: 4Q06 Standard ICA

accept the available space, BellSouth will bill Think 12 the appropriate application fee.

- 6.5 <u>Denial of Application.</u> If BellSouth notifies Think 12 that no space is available (Denial of Application), BellSouth will not assess an application fee to Think 12. After notifying Think 12 that BellSouth has no available space in the requested BellSouth Premises, BellSouth will allow Think 12, upon request, to tour the entire BellSouth Premises within ten (10) days of such Denial of Application. In order to schedule this tour, BellSouth must receive the request for the tour of the BellSouth Premises within five (5) days of the Denial of Application.
- Petition for Waiver. Upon Denial of Application, BellSouth will timely file a petition with the appropriate Commission pursuant to 47 U.S.C. § 251(c)(6). BellSouth shall provide to the Commission any information requested by that Commission. Such information shall include which space, if any, BellSouth or any of BellSouth's affiliates have reserved for future use and a detailed description of the specific future uses for which the space has been reserved. Subject to an appropriate nondisclosure agreement or provision, BellSouth shall permit Think 12 to inspect any floor plans or diagrams that BellSouth provides to the Commission.

6.7 <u>Waiting List</u>

- On a first-come, first-serve basis, which is governed by the date of receipt of an application or Letter of Intent, BellSouth will maintain a waiting list of requesting telecommunications carriers that have either received a Denial of Application or, where it is publicly known that a BellSouth Premises is out of space, have submitted a Letter of Intent to collocate in that BellSouth Premises. BellSouth will notify each telecommunications carrier on the waiting list that can be accommodated by the amount of space that becomes available, according to the position of the telecommunications carrier on said waiting list.
- In Florida, on a first-come, first-serve basis, which is governed by the date of receipt of an application or Letter of Intent, BellSouth will maintain a waiting list of requesting telecommunications carriers that have either received a Denial of Application or, where it is publicly known that a BellSouth Premises is out of space, have submitted a Letter of Intent to collocate in that BellSouth Premises. Sixty (60) days prior to space becoming available, if known, BellSouth will notify the Commission and the telecommunications carriers on the waiting list by mail when space will become available. If BellSouth does not know sixty (60) days in advance of when space will become available, BellSouth will notify the Commission and the telecommunications carriers on the waiting list within two (2) business days of the determination that space will become available. A telecommunications carrier that, upon denial of physical Collocation Space, requests virtual Collocation Space shall automatically be placed on the waiting list for physical Collocation Space that may become available in the future.
- 6.7.3 When physical Collocation Space becomes available, Think 12 must submit an updated, complete and accurate application to BellSouth within thirty (30) days of

Version: 4Q06 Standard ICA

notification by BellSouth that physical Collocation Space will be available in the requested BellSouth Premises previously out of space. If Think 12 has originally requested caged Collocation Space and cageless Collocation Space becomes available, Think 12 may refuse such space and notify BellSouth in writing, within the thirty (30) day timeframe referenced above, that Think 12 wishes to maintain its place on the waiting list for caged physical Collocation Space, without accepting the available cageless Collocation Space.

- 6.7.4 Think 12 may accept an amount of space less than what it originally requested by submitting an application as set forth above, and upon request, may maintain its position on the waiting list for the remaining space that was initially requested. If Think 12 does not submit an application or notify BellSouth in writing within the thirty (30) day timeframe as described in Section 6.7.2 above, BellSouth will offer the available space to the next telecommunications carrier on the waiting list and remove Think 12 from the waiting list. Upon request, BellSouth will advise Think 12 as to its position on the waiting list for a particular BellSouth Premises.
- 6.8 <u>Public Notification.</u> BellSouth will maintain on its Interconnection Web site, a notification document that will indicate all BellSouth Premises that are without available space. BellSouth shall update such document within ten (10) days of the date that BellSouth becomes aware that insufficient space is available to accommodate physical Collocation. BellSouth will also post a document on its Interconnection Web site that contains a general notice when space becomes available in a BellSouth Premises previously on the space exhaust list.

6.9 Application Response

- 6.9.1 In Alabama, Georgia, Kentucky, Louisiana, Mississippi, North Carolina and South Carolina, when space has been determined to be available for physical (caged or cageless) Collocation arrangements, BellSouth will provide an Application Response within twenty (20) days of receipt of a Bona Fide application. The Application Response will be a written response that includes sufficient information to enable Think 12 to place a Firm Order, which, at a minimum, will include the configuration of the space, the Cable Installation Fee, the Cable Records Fee, and any other applicable space preparation fees, as described in Section 8 below.
- In Florida and Tennessee, within fifteen (15) days of receipt of a Bona Fide application, when space has been determined to be available or when a lesser amount of space than that requested is available, then with respect to the space available, BellSouth will provide an Application Response including sufficient information to enable Think 12 to place a Firm Order. The Application Response will include, at a minimum, the configuration of the space, the Cable Installation Fee, the Cable Records Fee and any other applicable space preparation fees, as described in Section 8 below. When Think 12 submits ten (10) or more applications within ten (10) days, the initial fifteen (15) day response interval will increase by ten (10) days for every additional ten (10) applications or fraction thereof.

Version: 4Q06 Standard ICA

Application Modifications. If a modification or revision is made to any information in the Bona Fide application after BellSouth has provided the Application Response and prior to a BFFO, with the exception of modifications to (1) Customer Information, (2) Contact Information or (3) Billing Contact Information, whether at the request of Think 12 or as necessitated by technical considerations, the application shall be considered a new application and handled as a new application with respect to the response and provisioning intervals. BellSouth will charge Think 12 the appropriate application fee associated with the level of assessment performed by BellSouth, pursuant to Sections 6.1 and 6.2 above.

6.11 Bona Fide Firm Order

- 6.11.1 Think 12 shall indicate its intent to proceed with a Collocation Space request in a BellSouth Premises by submitting a BFFO to BellSouth. The BFFO must be received by BellSouth no later than thirty (30) days after BellSouth's Application Response to Think 12's Bona Fide application or Think 12's application will expire.
- 6.11.2 BellSouth will establish a Firm Order date based upon the date BellSouth is in receipt of Think 12's BFFO. BellSouth will acknowledge the receipt of Think 12's BFFO within seven (7) days of receipt, so that Think 12 will have positive confirmation that its BFFO has been received. BellSouth's response to a BFFO will include a Firm Order Confirmation, which contains the firm order date. No revisions may be made to a BFFO.

7 Construction and Provisioning

7.1 Construction and Provisioning Intervals

7.1.1 In Florida and Tennessee, BellSouth will complete construction of physical Collocation Space as soon as possible within a maximum of ninety (90) days from receipt of a BFFO or as agreed to by the Parties. For virtual Collocation Space, BellSouth will complete construction as soon as possible within a maximum of sixty (60) days from receipt of a BFFO or as agreed to by the Parties. For Alterations requested to Collocation Space after the initial space has been completed, BellSouth will complete construction for Collocation Space as soon as possible within a maximum of forty-five (45) days from receipt of a BFFO or as agreed to by the Parties, as long as no additional space has been requested by Think 12. If additional space has been requested by Think 12, BellSouth will complete construction for the requested Collocation Space as soon as possible within a maximum of ninety (90) days from receipt of a BFFO for physical Collocation Space and forty five (45) days from receipt of a BFFO for virtual Collocation Space. If BellSouth does not believe that construction will be completed within the relevant provisioning interval and BellSouth and Think 12 cannot agree upon a completion date, within forty-five (45) days of receipt of the BFFO for an initial request, or within thirty (30) days of receipt of the BFFO for an Alteration, BellSouth may seek an extension from the Commission.

Version: 4Q06 Standard ICA

- 7.1.2 In Alabama, Georgia, Kentucky, Louisiana, Mississippi, North Carolina and South Carolina, BellSouth will complete construction for caged physical Collocation Space under ordinary conditions as soon as possible within a maximum of ninety (90) days from receipt of a BFFO or as agreed to by the Parties. BellSouth will complete construction for cageless physical Collocation Space under ordinary conditions as soon as possible within a maximum of sixty (60) days from receipt of a BFFO and ninety (90) days from receipt of a BFFO for extraordinary conditions, or as agreed to by the Parties. Ordinary conditions are defined as space available with only minor changes required to BellSouth's support systems. (Examples include, but are not limited to: minor modifications to HVAC, cabling and BellSouth's power plant.) Extraordinary conditions include, but may not be limited to: major BellSouth equipment rearrangements or additions; power plant additions or upgrades; major mechanical additions or upgrades; major upgrades for ADA compliance; environmental hazards or hazardous materials abatement; and arrangements for which equipment shipping intervals are extraordinary in length. The Parties may mutually agree to renegotiate an alternative provisioning interval for the Collocation Space requested or BellSouth may seek a waiver from the ordered interval, as set forth above, from the appropriate Commission, if BellSouth does not believe that construction will be completed within the relevant provisioning interval.
- 7.1.3 Records Only Change. When Think 12 adds equipment, that was originally included on Think 12's Initial Application or a Subsequent Application, and the installation of this equipment requires no additional space preparation work or cable terminations on the part of BellSouth, then BellSouth will impose no additional charges or intervals.
- 7.1.4 For Central Offices in the states of Alabama, Georgia, Kentucky, Louisiana, Mississippi, North Carolina, and South Carolina, BellSouth will provide the reduced intervals outlined below to Think 12, when Think 12 requests an Alteration specifically identified in Sections 7.1.4.1 through 7.1.4.9 below as an "Augment". Except as otherwise set forth in Section 7.1.4.10 below, such Augment will require a Subsequent Application and will result in the assessment of the appropriate application fee associated with the type of Augment requested by Think 12. BellSouth will assess the appropriate nonrecurring application fee set forth in Exhibit B on the date that it provides an Application Response to Think 12.
- 7.1.4.1 Simple Augments will be completed within twenty (20) days after receipt of the BFFO for an:
 - Extension of Existing AC Circuit Capacity within Arrangement where Sufficient Circuit Capacity is Available
 - Fuse Change and/or Increase or Decrease -48 Volt (-48V) DC Power
- 7.1.4.2 Minor Augments will be completed within forty-five (45) days after receipt of the BFFO for:

Version: 4Q06 Standard ICA

- 168 DS1 Terminations at the BellSouth Demarcation Frame (Databasing Only; Panels, Relay Racks and Overhead Racking Exist)
- 96 DS3 Terminations at the BellSouth Demarcation Frame (Databasing Only; Panels, Relay Racks and Overhead Racking Exist)
- 99 Fiber terminations at the BellSouth Demarcation Frame (Databasing Only; Panels, Relay Racks and Overhead Racking Exist)
- Maximum of 2000 Service Ready DS0 Terminations at the BellSouth Demarcation Frame (Databasing Only; Panels, Relay Racks and Overhead Racking Exist)
- 7.1.4.3 Intermediate Augments will be completed within sixty (60) days after receipt of the BFFO for:
 - 168 DS1s (Databasing and Installation of Termination Panels, Relay Racks or Additional Structure, as Required)
 - 96 DS3s (Databasing and Installation of Termination Panels, Relay Racks or Additional Structure, as Required)
 - 99 Fiber Terminations (Databasing and Installation of Termination Panels, Relay Racks or Additional Structure, as Required)
 - 2000 DS0s (Databasing and Installation of Termination Panels, Relay Racks or Additional Structure, as Required)
 - Installation of Cable Racking or Other Support Structure, as Required, to Support CCXCs (Adequate Floor or Ceiling Structural Capacity Exists and Support/Protection structure for Fiber Patch Cord is Excluded)
- 7.1.4.4 Major Augments of physical Collocation Space will be completed within ninety (90) days after BFFO. All requests for additional Physical Collocation Space (caged or cageless) are included in this category.
- 7.1.4.5 Major Augments of virtual Collocation Space will be completed within seventy-five (75) days after BFFO. This category includes all requests for additional virtual Collocation Space.
- 7.1.4.6 If Think 12 submits an Augment that includes two (2) Augment items from the same category in either Sections 7.1.4.1, 7.1.4.2 or 7.1.4.3 above, the provisioning interval associated with the next highest Augment category will apply (e.g., if two (2) items from the Minor Augment category are requested on the same request, then an interval of sixty (60) days from the receipt of the BFFO would apply, which is the interval associated with the Intermediate Augment category).
- 7.1.4.7 If Think 12 submits an Augment that includes three (3) Augment items from the same category in either Sections 7.1.4.1, 7.1.4.2, or 7.1.4.3 above, the Major Augment interval of ninety (90) days from the receipt of the BFFO would apply (e.g., if three (3) items from the Simple Augment category are requested on the same request for a physical Collocation arrangement, then an interval of ninety (90) days from the receipt of the BFFO would apply, which is the Major physical Augment interval; likewise if three (3) items from the Simple Augment category

Version: 4Q06 Standard ICA

are requested on the same request for a virtual Collocation arrangement, then an interval of seventy-five (75) days from the receipt of the BFFO would apply, which is the Major virtual Augment interval).

- 7.1.4.8 If Think 12 submits an Augment that includes one (1) Augment item from two (2) separate categories in Sections 7.1.4.1, 7.1.4.2 and 7.1.4.3 above, the Augment interval associated with the highest Augment category will apply (e.g., if an item from the Minor Augment category and an item from the Intermediate Augment category are requested on the same request, then an interval of sixty (60) days from the receipt of the BFFO would apply, which is the interval associated with the Intermediate Augment category).
- All Augments not expressly included in the Simple, Minor, Intermediate or Major Augment categories, as outlined above, will be placed into the appropriate category as negotiated by Think 12 and BellSouth. If Think 12 and BellSouth are unable to determine the appropriate category through negotiation, then the appropriate Major Augment category, identified in Sections 7.1.4.4 and Section 7.1.4.5 above, would apply based on whether the Augment is for Think 12's physical or virtual Collocation Space.
- 7.1.4.10 Individual application fees associated with Simple, Minor and Intermediate Augments are contained in Exhibit B. If Think 12 requests multiple items from different Augment categories, BellSouth will bill Think 12 the Augment application fee, as identified in Exhibit B, associated with the higher Augment category only. The appropriate application fee will be assessed to Think 12 at the time BellSouth provides Think 12 with the Application Response. Think 12 will be assessed a Subsequent Application Fee for all Major Augments (Major Augments are defined above in Sections 7.1.4.4 and 7.1.4.5 above for physical and virtual Collocation Space, respectively). The Subsequent Application Fee is also reflected in Exhibit B.
- Joint Planning. Unless otherwise agreed to by the Parties, a joint planning meeting or other method of joint planning between BellSouth and Think 12 will commence within a maximum of twenty (20) days from BellSouth's receipt of a BFFO. At such meeting, the Parties will agree to the preliminary design of the Collocation Space and the equipment configuration requirements, as reflected in the application and affirmed in the BFFO.
- 7.3 Permits. Each Party, its agent(s) or BellSouth Certified Supplier(s) will diligently pursue filing for the permits required for the scope of work to be performed by that Party, its agent(s) or BellSouth Certified Supplier(s) within ten (10) days of the completion of the finalized construction design and specifications.
- 7.4 <u>Central Office Circuit Facility Assignments</u>
- 7.4.1 Unless otherwise specified, BellSouth will provide Circuit Facility Assignments (CFAs) to Think 12 prior to the applicable provisioning interval set forth herein (Provisioning Interval) for those BellSouth Premises in which Think 12 has

Version: 4Q06 Standard ICA

physical Collocation Space with no POT bay or with a grandfathered POT bay provided by BellSouth. BellSouth cannot provide CFAs to Think 12 prior to the Provisioning Interval for those BellSouth Premises in which Think 12 has physical Collocation Space with a POT bay provided by Think 12 or virtual Collocation Space, until Think 12 has provided BellSouth with the following information:

- 7.4.1.1 For physical Central Office Collocation Space with a Think 12-provided POT bay, Think 12 shall provide BellSouth with a complete layout of the POT panels on an Equipment Inventory Update (EIU) form that shows the locations, speeds, etc.; or
- 7.4.1.2 For virtual Central Office Collocation Space, Think 12 shall provide BellSouth with a complete layout of Think 12's equipment on an EIU form, that includes the locations of the low speed ports and the specific frame terminations to which the equipment will be wired by Think 12's BellSouth Certified Supplier.
- 7.4.2 BellSouth cannot begin work on the CFAs until the complete and accurate EIU form has been received from Think 12. If the EIU form is provided within ten (10) days prior to the ending date of the Provisioning Interval, then the CFAs will be made available by the ending date of the Provisioning Interval. If the EIU form is not received ten (10) days prior to the ending date of the Provisioning Interval, then the CFAs will be provided within ten (10) days of BellSouth's receipt of the EIU form.
- 7.4.3 BellSouth will bill Think 12 a nonrecurring charge, as set forth in Exhibit B, each time Think 12 requests a resend of its original CFA information for any reason other than a BellSouth error in the CFAs initially provided to Think 12.
- 7.5 Use of BellSouth Certified Supplier. Think 12 shall select a supplier which has been approved as a BellSouth Certified Supplier to perform all engineering and installation work. Think 12, if a BellSouth Certified Supplier or Think 12's BellSouth Certified Supplier must follow and comply with all of BellSouth's specifications and the following BellSouth Technical Requirements: TR 73503, TR 73519, TR 73572 and TR 73564. Unless the BellSouth Certified Supplier has met the requirements for all of the required work activities. Think 12 must use a different BellSouth Certified Supplier for the work activities associated with transmission equipment, switching equipment and power equipment. BellSouth shall provide Think 12 with a list of BellSouth Certified Suppliers, upon request. Think 12, if a BellSouth Certified Supplier, or Think 12's BellSouth Certified Supplier(s) shall be responsible for installing Think 12's equipment and associated components, extending power cabling to the BellSouth power distribution frame, performing operational tests after installation is complete, and notifying BellSouth's equipment engineers and Think 12 upon successful completion of the installation and any associated work. When a BellSouth Certified Supplier is used by Think 12, the BellSouth Certified Supplier shall bill Think 12 directly for all work performed for Think 12 pursuant to this Attachment. BellSouth shall have no liability for nor responsibility to pay, such

Version: 4Q06 Standard ICA

charges imposed by Think 12's BellSouth Certified Supplier. BellSouth shall make available its supplier certification program to Think 12 or any supplier proposed by Think 12 and will not unreasonably withhold certification. All work performed by or for Think 12 shall conform to generally accepted industry standards.

- Alarms and Monitoring. BellSouth shall place environmental alarms in the BellSouth Premises for the protection of BellSouth equipment and facilities. Think 12 shall be responsible for the placement, monitoring and removal of environmental and equipment alarms used to service Think 12's Collocation Space. Upon request, BellSouth will provide Think 12 with an applicable BellSouth tariffed service(s) to facilitate remote monitoring of collocated equipment by Think 12. Both Parties shall use best efforts to notify the other of any verified environmental condition (e.g., temperature extremes or excess humidity) known to that Party.
- 7.7 <u>Virtual to Physical Relocation.</u> In the event physical Collocation Space was previously denied at a BellSouth Central Office due to technical reasons or space limitations and physical Collocation Space has subsequently become available, Think 12 may relocate its existing virtual Collocation arrangement(s) to a physical Collocation arrangement(s) and pay the appropriate fees associated with the rearrangement or reconfiguration of the services being terminated into the virtual Collocation arrangement, as set forth in Exhibit B. If BellSouth knows when additional physical Collocation Space may become available at the BellSouth Central Office requested by Think 12, such information will be provided to Think 12 in BellSouth's written denial of physical Collocation Space. Think 12 must arrange with a BellSouth Certified Supplier for the relocation of equipment from a virtual Collocation Space to a physical Collocation Space and will bear the cost of such relocation, including the costs associated with moving the services from the virtual Collocation Space to the new physical Collocation Space.
- 7.7.1 In Alabama, BellSouth will complete a relocation of a virtual collocation arrangement to a cageless physical collocation arrangement within sixty (60) days from BellSouth's receipt of a BFFO and from a virtual collocation arrangement to a caged physical collocation arrangement within ninety (90) days from BellSouth's receipt of a BFFO.
- 7.8 <u>Virtual to Physical Conversion (In-Place)</u>
- 7.8.1 Virtual collocation arrangements in Central Offices may be converted to "in-place" physical caged collocation arrangements if the potential conversion meets all of the following criteria: (1) there is no change in the amount of equipment or the configuration of the equipment that was in the virtual Collocation Space; (2) the conversion of the virtual collocation arrangement will not cause the equipment or the results of that conversion to be located in a space that BellSouth has reserved for its own future needs; and (3) any changes to the arrangement can be accommodated by existing power, HVAC, and other

Version: 4Q06 Standard ICA

requirements. Unless otherwise specified herein, BellSouth will complete virtual to physical Collocation Space conversions (in-place) within sixty (60) days from receipt of the BFFO. BellSouth will bill Think 12 an Administrative Only Application Fee, as set forth in Exhibit B, on the date BellSouth provides an Application Response to Think 12.

- 7.8.2 In Alabama and Tennessee, BellSouth will complete virtual to physical conversions (in place) within thirty (30) days from receipt of the BFFO as long as the conversion meets all of the criteria specified in Section 7.8.1 above.
- Cancellation. Unless otherwise specified in this Attachment, if at any time prior to Space Acceptance, Think 12 cancels its order for Collocation Space (Cancellation), BellSouth will bill the applicable nonrecurring charge(s) for any and all work processes for which work has begun or been completed. In Florida, if Think 12 cancels its order for Collocation Space at any time prior to the Space Ready Date, no cancellation fee shall be assessed by BellSouth; however, Think 12 will be responsible for reimbursing BellSouth for any costs specifically incurred by BellSouth on behalf of Think 12 up to the date that the written notice of cancellation was received by BellSouth. In Georgia, if Think 12 cancels its order for Collocation Space at any time prior to space acceptance, BellSouth will bill Think 12 for all costs incurred prior to the date of Cancellation and for any costs incurred as a direct result of the Cancellation, not to exceed the total amount that would have been due had the Firm Order not been canceled.
- 7.10 <u>Licenses.</u> Think 12, at its own expense, will be solely responsible for obtaining from governmental authorities, and any other appropriate agency, entity, or person, all rights, privileges, permits, licenses and certificates necessary or required to operate as a provider of telecommunications services to the public or to build-out, equip and/or occupy Collocation Space in a BellSouth Premises.
- 7.11 <u>Environmental Compliance.</u> The Parties agree to utilize and adhere to the Environmental Hazard Guidelines identified in Exhibit A attached hereto.

8 Rates and Charges

- 8.1 <u>Rates.</u> Think 12 agrees to pay the rates and charges identified in Exhibit B attached hereto.
- 8.1.1 In Tennessee, if Think 12 elects the TRA rates as set forth in Exhibit C, the additional language also set forth in Exhibit C for Application Fee, Space Preparation, Floor Space and Caged Collocation Power Usage metering, will be effective in conjunction with the remaining terms and conditions of this Attachment.
- 8.1.2 Should Think 12 elect to transition to the TRA Option after the execution of this Agreement, Think 12 shall notify BellSouth in writing sixty (60) days prior to the implementation of this election.
- 8.2 <u>Application Fees.</u> BellSouth shall assess any nonrecurring application fees within thirty (30) days of the date that BellSouth provides an Application Response to Think 12 or on Think 12's next scheduled monthly billing statement.

Version: 4Q06 Standard ICA

8.3 <u>Recurring Charges</u>

- 8.3.1 If Think 12 has met the applicable fifteen (15) day acceptance walk through interval specified in Section 4.2 above, billing for recurring charges will begin upon the Space Acceptance Date. In the event Think 12 fails to complete an acceptance walk through within the applicable fifteen (15) day interval, billing for recurring charges will commence on the Space Ready Date. If Think 12 occupies the space prior to the Space Ready Date, the date Think 12 occupies the space is deemed the Space Acceptance Date and billing for recurring charges will begin on that date. The billing for all applicable monthly recurring charges will begin in Think 12's next billing cycle and will include any prorated charges for the period from Think 12's Space Acceptance Date or Space Ready Date, whichever is appropriate pursuant to Section 4.2 above, to the date the bill is issued by BellSouth.
- 8.3.2 Unless otherwise stated in Section 8.6 below, monthly recurring charges for -48V DC power will be assessed per fused ampere (amp), per month, based upon the total number of fused amps of power capacity requested by Think 12 on Think 12's Initial Collocation Application and all Subsequent Collocation Applications, which may either increase or decrease the originally requested, and any subsequently augmented, number of fused amps of power capacity requested, consistent with Commission orders.
- 8.3.3 BellSouth shall have the right to inspect and inventory any DC power fuse installations at a BellSouth BDFB or DC power circuit installations at BellSouth's main power board for any Think 12 collocation arrangement, to verify that the total number of fused amps of power capacity installed by Think 12's BellSouth Certified Supplier matches the number of fused amps of DC power capacity requested by Think 12 on Think 12's Initial Application and all Subsequent Applications. If BellSouth determines that Think 12's BellSouth Certified Supplier has installed more DC capacity than Think 12 requested on its Initial Application and all Subsequent Applications, BellSouth shall notify Think 12 in writing of such discrepancy and shall assess Think 12 for the additional DC power fuse/circuit capacity from the Space Acceptance Date or Space Ready Date, whichever is applicable pursuant to Section 8.3.1 above, for the most recent Initial Application or Subsequent Application, submitted for such collocation arrangement. BellSouth shall also revise Think 12's recurring DC power charges, on a going-forward basis, to reflect the higher number of fused amps of power capacity available for the collocation arrangement.
- Nonrecurring Charges. Unless specified otherwise herein, BellSouth shall assess nonrecurring charges, including all application fees, within thirty (30) days of the date that BellSouth provides an Application Response to Think 12 or on Think 12's next scheduled monthly billing statement, if Think 12's current month's billing cycle has already closed. Nonrecurring charges associated with the processing of the Firm Order for collocation space preparation (Firm Order Processing Fee) shall be billed by BellSouth within thirty (30) days of BellSouth's

Version: 4Q06 Standard ICA

confirmation of Think 12's BFFO or on Think 12's next scheduled monthly billing statement.

- 8.5 In some cases, Commissions have ordered BellSouth to separate its disconnect costs and its installation costs into two separate nonrecurring charges. Accordingly, unless otherwise noted in this Agreement, the Commission ordered disconnect charges will be applied at the time the disconnect activity is performed by BellSouth, regardless of whether or not a disconnect order is issued by Think 12. Disconnect charges are set forth in Exhibit B of this Attachment.
- Central Office Space Preparation. Space preparation fees consist of a 8.6 nonrecurring charge for Firm Order Processing and monthly recurring charges for Central Office Modifications and Common Systems Modifications. For all states except Florida, Think 12 shall remit the payment of the nonrecurring Firm Order Processing Fee coincident with the submission of Think 12's BFFO. In Florida, the nonrecurring Firm Order Processing Fee will be billed by BellSouth, pursuant to Section 8.4 above. The monthly recurring charge for Central Office Modifications will be assessed per arrangement, per square foot, for both caged and cageless physical Collocation Space. The monthly recurring charge for Common Systems Modifications will be assessed per arrangement, per square foot for cageless physical Collocation Space and on a per cage basis for caged physical Collocation Space. These charges recover the costs associated with preparing the Collocation Space, which includes, but is not limited to, the following items: a survey, engineering of the Collocation Space, and design and modification costs for network, building and support systems.
- 8.7 Central Office Floor Space. The Floor Space Charge includes reasonable charges for lighting, HVAC, and other allocated expenses associated with maintenance of the BellSouth Premises; however, this charge does not include any expenses associated with AC or DC power supplied to Think 12's Collocation Space for the operation of Think 12's equipment. For caged physical Collocation Space, Think 12 shall pay floor space charges based upon the number of square feet enclosed. The minimum size for caged Collocation Space is fifty (50) square feet. Additional caged Collocation Space may be requested in increments of fifty (50) square feet. For cageless Collocation Space, Think 12 shall pay floor space charges based upon the following floor space calculation: [(depth of the equipment lineup in which the rack is placed) + (0.5 x maintenance aisle depth) +(0.5 x wiring aisle depth)] x (width of rack and spacers). For purposes of this calculation, the depth of the equipment lineup shall consider the footprint of equipment racks plus any equipment overhang. BellSouth will assign cageless Collocation Space in conventional equipment rack lineups where feasible. In the event Think 12's collocated equipment requires special cable racking, an isolated ground plane, or any other considerations and treatment which prevents placement within conventional equipment rack lineups, Think 12 shall be required to request an amount of floor space sufficient to accommodate the total equipment arrangement.
- 8.8 Remote Site Bay Space. In a Remote Site, the bay space charge recovers the

Version: 4Q06 Standard ICA

costs associated with air conditioning, ventilation and other allocated expenses for the maintenance of the Remote Site Location, and includes the amperage necessary to power Think 12's equipment. Think 12 shall remit bay space charges based upon the number of bays requested. BellSouth will assign Remote Site Collocation Space in conventional Remote Site bay lineups where feasible.

8.9 Power

- 8.9.1 In a Central Office BellSouth shall make available -48V DC power for Think 12's Collocation Space at a BellSouth BDFB. When obtaining DC power from a BellSouth BDFB, Think 12's fuses and power cables (for the A & B feeds) must be engineered (sized), and installed by Think 12's BellSouth Certified Supplier, in accordance with the number of fused amps of DC power requested by Think 12 on Think 12's Initial Application and any Subsequent Applications. Think 12 is also responsible for contracting with a BellSouth Certified Supplier to run the power distribution feeder cable from the BellSouth BDFB to the equipment in Think 12's Collocation Space. The BellSouth Certified Supplier contracted by Think 12 must provide BellSouth with a copy of the engineering power specifications prior to the day on which Think 12's equipment becomes operational (hereinafter "Commencement Date"). BellSouth will provide the common power feeder cable support structure between the BellSouth BDFB and Think 12's Collocation Space. Think 12 shall contract with a BellSouth Certified Supplier who shall be responsible for performing those power provisioning activities required to enable Think 12's equipment to become operational, which may include, but are not limited to, the installation, removal or replacement of the following: dedicated power cable support structure within Think 12's Collocation Space, power cable feeds and terminations of the power cabling. Think 12 and Think 12's BellSouth Certified Supplier shall comply with all applicable NEC, BellSouth TR 73503, Telcordia and ANSI Standards that address power cabling, installation and maintenance.
- 8.9.1.1 At a Remote Site, BellSouth shall make available -48V DC power for Think 12's Remote Collocation Space at a BDFB within the Remote Site Location. The charge for power shall be assessed as part of the recurring charge for bay space, as referenced in Section 8.7 above. If the power requirements for Think 12's equipment exceed the capacity available, then such additional power requirements shall be assessed on an individual case basis.
- 8.9.2 In Florida Central Offices only, subject to technical feasibility, commercial availability and safety limitations, BellSouth will permit Think 12 to request DC power in five (5) amp increments from five (5) amps up to one hundred (100) amps from the BellSouth BDFB. However, in accordance with industry standard fuse sizing, Think 12 may request that BellSouth provision DC power of seventy (70) amps or greater directly from BellSouth's main power board. The industry standard fuse size (which is a circuit breaker on the main power board) available at a BellSouth main power board in all BellSouth Premises is a two hundred twenty-five (225) amp circuit breaker.

Version: 4Q06 Standard ICA

- 8.9.3 BellSouth will revise Think 12's Central Office recurring power charges, in accordance with Section 8.3 above, to reflect a power upgrade when Think 12 submits a Subsequent Application requesting an increase in the number of fused amps it is currently receiving from BellSouth for its Collocation Space. If Think 12's existing fuses and power cables (for the A&B power feed) are not sufficient to support the additional number of fused amps requested, Think 12's BellSouth Certified Supplier shall perform whatever activities are necessary, which may include the installation of new/additional fuses or power cables, to comply with the appropriate NEC, BellSouth TR 73503, Telcordia and ANSI Standards, as well as the requirements noted in Sections 8.7 and 8.7.1 above. Think 12's BellSouth Certified Supplier shall provide notification to BellSouth when these activities have been completed.
- 8.9.4 BellSouth will revise Think 12's Central Office recurring power charges, in accordance with Section 8.3 above, to reflect a power reduction upon BellSouth's receipt of the Power Reduction Form from Think 12, certifying the completion of the power reduction work, including the removal of any associated power cabling by Think 12's BellSouth Certified Supplier. Notwithstanding the foregoing, if Think 12's BellSouth Certified Supplier has not removed or, at BellSouth's discretion, cut the power cabling within thirty (30) days, the power reduction will not become effective until the cabling is removed or, at BellSouth's discretion, cut by Think 12's BellSouth Certified Supplier and Think 12 shall pay for the amount of power that had been requested prior to the power reduction request for the period up to the date the power cabling is actually removed.
- 8.9.5 If Think 12 requests an increase or a reduction in the amount of power that BellSouth is currently providing in a Central Office, Think 12 must submit a Subsequent Application. In all states other than Florida and Tennessee if no modification to the Collocation Space is requested other than the increase or reduction in power, the Simple Augment fee will apply. In Florida and Tennessee the Power Reconfiguration Only Application Fee as set forth in Exhibit B will apply. If modifications are requested in addition to the increase or reduction of power, the Subsequent Application Fee will apply. BellSouth will bill this nonrecurring fee on the date that BellSouth provides an Application Response to Think 12's Subsequent Application.
- 8.9.5.1 In Central Offices in Alabama and Louisiana, if Think 12 has existing power configurations currently served from the BellSouth main power board and requests that its power be reconfigured to connect to a BellSouth BDFB, in a specific BellSouth Premises, Think 12 must submit a Subsequent Application to BellSouth. BellSouth will provide a response to such application within seven (7) days and no Simple Augment Application Fee will be assessed by BellSouth for this one time only power reconfiguration to a BellSouth BDFB. For any power reconfigurations thereafter, Think 12 will submit a Subsequent Application and the appropriate Simple Augment Application Fee will apply.
- 8.9.6 If Think 12 elects to install its own DC Power Plant, BellSouth shall provide AC power to feed Think 12's DC Power Plant. Charges for AC power will be

Version: 4Q06 Standard ICA

assessed on a per breaker ampere, per month basis, pursuant to the rates specified in Exhibit B. The AC power rates include recovery for the provision of commercial and standby AC power. When obtaining power from a BellSouth service panel, protection devices and power cables must be engineered (sized) and installed by Think 12's BellSouth Certified Supplier, with the exception that BellSouth shall engineer and install protection devices and power cables for Adjacent Collocation. Think 12's BellSouth Certified Supplier must provide a copy of the engineering power specifications prior to the Commencement Date. AC power voltage and phase ratings shall be determined on a per location basis. At Think 12's option, Think 12 may arrange for AC power in an adjacent collocation arrangement from a retail provider of electrical power.

- 8.9.7 Think 12 shall contract with a BellSouth Certified Supplier to perform the installation and removal of dedicated power cable support structure within Think 12's arrangement and terminations of cable within the Collocation Space.
- 8.9.8 <u>Fused Amp Power.</u> In all states, except as otherwise set forth in this Agreement, BellSouth shall make available -48V DC power on a per fused amp, per month basis, pursuant to the following:

<u>For power provisioned from a BDFB.</u> The number of fused amps requested by Think 12 on its collocation application for power that is being provisioned from a BellSouth BDFB will be multiplied by the DC power fused amp rate set forth in Exhibit B. A minimum of ten (10) fused amps is required.

For existing power configurations that are provisioned from BellSouth's main power board. The number of fused amps made available at the main power board, in increments of two hundred and twenty-five (225) amps/main power board circuit, will be multiplied by the DC power fused amp rate set forth in Exhibit B.

8.9.9 <u>Florida Power Usage Option</u>

In Central Offices in Florida only, Think 12 may request that -48 DC power 8.9.9.1 provisioned by BellSouth to Think 12's Collocation Space be assessed per amp, per month based upon amps used, pursuant to the rates set forth in Exhibit B. Monthly recurring power charges will be assessed on the Space Acceptance Date or Space Ready Date, whichever is appropriate, pursuant to Section 8.3 above. If Think 12 desires to convert existing physical collocation arrangements to the Florida Power Usage Option (hereinafter "FL Option"), then the monthly recurring power charges that are applicable to the FL Option, contained in Exhibit B, will be assessed on the Space Ready Date associated with the Subsequent Application submitted by Think 12 to convert an existing collocation arrangement to the FL Option. The monthly recurring charges for DC power, under the FL Option, shall be calculated and applied based on the amount of power Think 12 requests that it be allowed to draw at a given time to a specific physical collocation arrangement in a particular BellSouth Premises on Think 12's Initial Application or Subsequent Application. BellSouth shall allow Think 12 at Think

Version: 4Q06 Standard ICA

12's option, to order a power feed that is capable of delivering a higher DC power level but to fuse this power feed so as to allow a power level less than the feed's maximum to be drawn by Think 12. BellSouth is not required to build its central office power infrastructure to meet Think 12's forecasted DC power demand. Think 12 must specify on its Initial or Subsequent Application the power level it wishes to be able to draw from BellSouth's power plant for each existing collocation arrangement Think 12 converts to the FL Option or for any new collocation arrangements Think 12 establishes under the FL Option.

- 8.9.9.2 BellSouth, at any time and at its own expense, shall have the right to verify the accuracy of Think 12's power usage under the FL Option for a specific collocation arrangement in a particular BellSouth Premises, based on a meter reading(s) taken by BellSouth of the amount of power being consumed by Think 12's collocation arrangement. BellSouth may perform its own meter reading(s) via any method it chooses, such as, but not limited to, a clamp-on ammeter. If the meter reading(s) varies by more than ten percent (10%) or five (5) amps from the power usage that has been requested by Think 12 for the collocation arrangement, under the FL Option, the Parties agree to work cooperatively to reconcile such discrepancy and establish the appropriate usage figure in a reasonable and expeditious manner. If the Parties substantiate BellSouth's reading, then BellSouth shall adjust Think 12's billing to reflect BellSouth's power reading beginning with the first day of the month immediately following the date of the last metered reading taken by BellSouth.
- 8.9.9.3 BellSouth shall assess Think 12 a monthly recurring charge for DC power under the FL Option, as set forth in Exhibit B. Think 12 shall notify BellSouth of any change in its DC power usage by submitting a Subsequent Application, which reflects the new DC power level desired by Think 12. The requested change in DC power usage will be reflected in Think 12's next scheduled monthly billing cycle.
- 8.9.10 Tennessee Caged Collocation Power Usage Metering Option. In Central Offices in Tennessee only, Think 12 may request that DC power provisioned by BellSouth to Think 12's caged Collocation Space be assessed pursuant to the orders entered by the Tennessee Regulatory Authority in Dockets 97-01262, 99-00430, and 00-00544 for Collocation for Tennessee. By electing the TRA Option, Think 12 accepts the TRA rates, terms and conditions of Exhibit C in their entirety in conjunction with the other terms and conditions of Attachment 4.
- 8.9.11 Georgia Caged Collocation Power Usage Metering Option. In Georgia, Think 12 may request that DC power provisioned by BellSouth to Think 12's Collocation Space be assessed pursuant to Georgia Public Service Commission Order Docket No. 14361-U ("Order"). BellSouth will assess Think 12 for -48V DC power using the actual number of load Amps measured. The power circuits may be fed from either a BellSouth BDFB or Think 12's BDFB. These recurring power charges will be assessed by BellSouth on the Space Acceptance Date or Space Ready Date, whichever is appropriate, pursuant to Section 8.3.

Version: 4Q06 Standard ICA

- 8.9.11.1 Upon Think 12's election of the power metering option Think 12 will convert existing caged collocation arrangements to the power metering rate structure. The recurring power charges that are contained Exhibit B of this Attachment will be assessed on the Space Ready Date associated with the Subsequent Application submitted by Think 12 to convert an existing caged collocation arrangement to the metered power rates.
- 8.9.11.2 Pursuant to the Order, Think 12 shall provide a Fluke Model 189 AC/DC multimeter and Fluke Model i410 clamp-on ammeter probe for each central office where they have requested metered power. One copy of the FlukeView software must also be provided for each Fluke 189 multimeter, and each copy must comply with Fluke copyrights.
- 8.9.11.3 Think 12 may, at its sole cost and expense, install its own meters on its BDFB(s) located in its own caged Collocation Space(s) and notify BellSouth of the option of using such meters for the purposes of measuring Think 12's actual power usage. In such case, BellSouth, or its BellSouth Certified Supplier, will have the option of reading and recording the actual power usage from either the meter installed on Think 12's own BDFB(s) or via the aforementioned Fluke 189 multimeter equipped with a Fluke i410 clamp-on ammeter probe.
- 8.9.11.4 BellSouth, at its sole option and at its own cost, may choose to purchase, install, and use its own ammeter measurement device. The usage reading for the option elected by BellSouth shall be used for purposes of calculating the DC power usage billing.
- 8.9.11.5 BellSouth, or its BellSouth Certified Supplier, will perform all metering activities, to measure the actual power usage being drawn by Think 12's collocation equipment on both the A and B power feeds. The charge will be the sum of both the A and B power feeds and will be based upon either an instantaneous reading or busy hour average current reading, depending on the capabilities of the ammeter measurement device.
- 8.9.11.6 If BellSouth, or its BellSouth Certified Supplier, requires access to Think 12's caged Collocation Space(s) for purposes of measuring the power usage, BellSouth or its BellSouth Certified Supplier shall provide Think 12 with a minimum of forty-eight (48) hours (two business days) notice that access is required. Think 12 shall respond to such request for access within twenty-four (24) hours for the purpose of establishing the date and time of access to Think 12's caged Collocation Space(s). Once the date and time of access to Think 12's caged Collocation Space(s) has been agreed upon, Think 12 and BellSouth, or its BellSouth Certified Supplier, shall adhere to the agreed upon date and time, or provide a minimum of three (3) hours notice to the other Party if the original appointment(s) will be missed or must be canceled and rescheduled. Once a mutually agreed upon date and time are established and Think 12 does not provide minimum of three (3) hours notice, BellSouth's Certified Supplier will only remain at the site for thirty (30) minutes. After thirty (30) minutes the appointment will be considered missed by Think 12.

Version: 4Q06 Standard ICA

- 8.9.11.7 If Think 12 fails to provide access to its caged Collocation Space(s) or fails to provide BellSouth, or its BellSouth Certified Supplier, with sufficient notification of the missed appointment(s), as noted above, then Think 12 shall pay the nonrecurring "Additional Meter Reading Trip Charge", as set forth in Exhibit B of this Attachment, for each additional meter reading trip that must be rescheduled to measure Think 12's power usage for such caged Collocation Space(s). Think 12 and the BellSouth Certified Supplier may jointly agree to less stringent notification requirements to address, for example, any service interruption or restoration of service situations, on a location-by-location basis.
- 8.9.11.8 For each new caged collocation arrangement, Think 12 shall indicate on Think 12's Initial Application that they are electing to have metered power. For each location that Think 12 wishes to convert to metered power Think 12 will submit a Subsequent Application and agrees to include in the Comments section of the Subsequent Application the following comment:

This Subsequent Application is Think 12's certification that Think 12 is opting to convert this caged collocation arrangement to metered power and will permit BellSouth, or the BellSouth Certified Supplier, to measure its actual power usage on all power feeds.

- 8.9.11.9 BellSouth will bill Think 12 a Power Reconfiguration Only Application Fee, as set forth in Exhibit B of this Attachment, on the date that BellSouth provides an Application Response to each Subsequent Application submitted by Think 12 converting its caged collocation arrangements to the metered power rates. BellSouth shall then arrange for the measurement of Think 12's actual power usage on each power feed (each A and B power feed) once each quarter at each of Think 12's caged collocation arrangements for which Think 12 has submitted an Initial or Subsequent Application electing metered power.
- 8.9.11.10 Based upon the actual power usage measurement taken by BellSouth or the BellSouth Certified Supplier, BellSouth shall assess Think 12 for power usage for the following quarter based upon Think 12's actual metered usage for each power feed (both the A and B power feeds) or a minimum of ten (10) amps of –48V DC power usage for the sum of the A and B feeds for each power cable, whichever is greater. Such usage shall then be multiplied by the rate for Load Amps either with a BellSouth BDFB or with Think 12 BDFB as set forth in Exhibit B of this Attachment, to determine the appropriate monthly recurring power usage charge that will be billed to Think 12 for the following three (3) months or until the next power usage measurement is taken, whichever is later.
- 8.9.11.11 Either Party, within fifteen (15) days of notice of the usage measurement established by the scheduled meter reading, may challenge the accuracy of that reading by requesting a new reading. If Think 12 requests that an unscheduled (prior to the next scheduled quarterly power reading date) power usage reading be taken, then Think 12 will be responsible for paying the "Additional Meter Reading Trip Charge" contained in Exhibit B of this Attachment. If BellSouth

Version: 4Q06 Standard ICA

requests a power usage reading be taken in this instance, then Think 12 will not be charged the "Additional Meter Reading Trip Charge" for the unscheduled meter reading. If the readings vary by more than ten (10) % or five (5) Amps, whichever is greater, the Parties shall work cooperatively to reconcile such discrepancies and establish the appropriate usage figure in a reasonable and expeditious manner. If the readings do not vary outside these ranges, the initial reading will be used to calculate Think 12's AC usage charge for the next three (3) months.

- 8.9.11.12 BellSouth, at any time and at its own expense, shall have the right to verify the accuracy of Think 12's BDFB meter by performing its own meter reading via an alternate method, such as, but not limited to, an ammeter. If the meter readings vary by more than ten (10) % or five (5) Amps, whichever is greater, the Parties agree to perform a joint investigation. If Think 12's BDFB meter is found to be in error, then Think 12 agrees to recalibrate, repair, or replace its meter as required. The Parties recognize that the meter readings discussed in this Attachment are instantaneous readings that can experience minor fluctuations due to usage traffic, voltage fluctuations, and calibration of the meters themselves. The readings must vary by more than ten (10) % or five (5) Amps, whichever is greater, before any recalibration, repair, or replacement will be required. If the BellSouth reading is substantiated, BellSouth shall adjust Think 12's billing retroactive to the beginning of the quarter for which the last meter reading was taken.
- 8.9.11.13 When Think 12 submits the appropriate Initial or Subsequent Application for a specific caged collocation arrangement in a particular BellSouth Premises, BellSouth will provide the associated Application Response pursuant to Section 6 above. It will then be the responsibility of Think 12 to submit a BFFO. After BellSouth receives the BFFO from Think 12, the Initial or Subsequent Application will be completed by BellSouth within the provisioning intervals contained in Section 7 above and Think 12 will be notified of the Space Ready Date or when the appropriate record and database changes have been made by BellSouth to reflect Think 12's conversion to the metered power rates (which will be considered the "Space Ready Date" for purposes of a Subsequent Application submitted to convert a specific caged collocation arrangement in a particular BellSouth Premises to the metered power rates).
- 8.9.11.14 BellSouth will not permit Think 12 to elect an earlier Space Acceptance Date than the Space Ready Date for any request submitted via a Subsequent Application for an existing caged collocation arrangement. When a Subsequent Application is used to elect metered power and there are no other changes requested, billing for the recurring charges associated with metered power will begin upon the Space Ready Date. If Think 12 occupies the space prior to the Space Ready Date, for Initial Application requests only, the date Think 12 occupies the space will be deemed the new Space Acceptance Date and billing for metered power will begin on that date. When Think 12 moves to metered power the number of fused amps of DC Power requested by Think 12 on its Initial or Subsequent Application will

Version: 4Q06 Standard ICA

be used for calculating the number of amps to be billed until such time as BellSouth or its BellSouth Certified Supplier can perform, under the currently existing quarterly meter reading schedule, a reading of Think 12's power usage for the requested caged Collocation Space. As soon as this reading has been taken, BellSouth will adjust Think 12's billing accordingly to reflect the actual metered usage back to the Space Acceptance Date. BellSouth will also use this reading for billing purposes until the next quarterly meter reading is performed by BellSouth or its BellSouth Certified Supplier.

- 8.9.11.15 Think 12 agrees to submit a Subsequent Application to notify BellSouth when Think 12 has removed or installed telecommunications equipment in Think 12's physical Collocation Space to ensure that Think 12's existing fused DC power capacity is sufficiently engineered to accommodate the power requirements associated with the installation of additional equipment in Think 12's Collocation Space. An associated change in power usage will be reflected in the next quarterly power measurement billing cycle.
- 8.9.11.16 BellSouth will bill Think 12 a monthly recurring charge per caged Collocation Space for each arrangement that Think 12 has converted to metered power or for new caged Collocation Spaces under the election of metered power. This "Meter Reading" monthly recurring rate element will be assessed per circuit for each circuit read by BellSouth or its BellSouth Certified Supplier, at the rates set forth in Exhibit B.
- 8.9.12 In Alabama and Louisiana, Think 12 has the option to purchase power directly from an electric utility company. Under such option, Think 12 is responsible for contracting with the electric utility company for its own power feed and meter and is financially responsible for purchasing all equipment necessary to accomplish the arrangement, including inverters, batteries, power boards, bus bars, BDFBs, backup power supplies and cabling. The actual work to install this arrangement must be performed by a BellSouth Certified Supplier hired by Think 12. Think 12's BellSouth Certified Supplier must comply with all applicable safety codes, including the NEC and National Electric Safety Code (NESC) standards, in the installation of this power arrangement. If Think 12 currently has power supplied by BellSouth, Think 12 may request to change its Collocation Space to obtain power from an electric utility company by submitting a Subsequent Application. BellSouth will waive the application fee for this Subsequent Application if no other changes are requested therein. Any floor space, cable racking, etc., utilized by Think 12 in provisioning said power will be billed by BellSouth on an ICB basis.
- 8.9.13 In South Carolina, Think 12 has the option to purchase power directly from an electric utility company where technically feasible and where space is available in a requested BellSouth Premises. Under such option, Think 12 is responsible for contracting with the electric utility company for its own power feed and meter, and is financially responsible for purchasing all equipment necessary to accomplish the conversion of the commercial AC power to DC power, including inverters, batteries, power boards, bus bars, BDFBs, backup power supplies and

Version: 4Q06 Standard ICA

power cabling. The actual work to install this arrangement must be performed by a BellSouth Certified Supplier hired by Think 12. Think 12's BellSouth Certified Supplier must comply with all applicable national, regional, state and local safety, electrical, fire and building codes, including the NESC standards, in the installing of this power arrangement, just as BellSouth is required to comply with these codes. Think 12 must submit an application to BellSouth for the appropriate amount of Collocation Space that Think 12 requires in order to install this type of power arrangement. BellSouth will evaluate the request and determine if the appropriate amount of space is available within the BellSouth Premises for the installation of Think 12's power equipment and facilities. This type of power arrangement must be located in an appropriate area in the BellSouth Premises that has been properly conditioned for the installation of power equipment and conforms to the applicable national, regional, state and local safety, electrical, fire and building codes. BellSouth shall waive the application fee or any other nonrecurring charge that would otherwise be due from a CLEC that decides to reconfigure an existing collocation power arrangement so as to purchase power directly from an electric utility company as provided herein. Think 12 shall be responsible for the recurring charges associated with the additional space needed in the BellSouth Premises for this type of power arrangement, including space required to place associated power-related equipment and facilities (i.e., batteries, generator, fuse panel, power meter, etc.). If there is no space available for this type of power arrangement in the requested BellSouth Premises, BellSouth may seek a waiver of these requirements from the Commission for the BellSouth Premises requested. Think 12 would have the option to order its power needs directly from BellSouth.

- 8.10 <u>Central Office Cable Installation.</u> Cable Installation fees will be assessed on a per entrance cable basis. This nonrecurring charge will be billed by BellSouth upon receipt of Think 12's BFFO. Charges for cable racking, cable support structure and entrance fiber structure are recurring fees and will also be assessed according to the rates set forth in Exhibit B.
- 8.11 <u>Central Office Cable Records.</u> Cable Records charges apply for work activities required to build or remove existing cable records assigned to Think 12 in BellSouth's database systems. The VG/DS0 per cable record charge is for a maximum of thirty-six hundred (3,600) records per request. The fiber cable record charge is for a maximum of ninety-nine (99) records per request. Cable Record fees will be assessed as a nonrecurring charge, upon receipt of Think 12's BFFO, in all BellSouth states, except Louisiana. In Louisiana, Cable Record fees will be assessed on a monthly recurring charge basis, upon receipt of Think 12's BFFO. All charges will be assessed the rates set forth in Exhibit B.
- 8.12 <u>Security Escort.</u> After Think 12 has used its one (1) accompanied site visit, pursuant to Section 5.12.1 above, and prior to Think 12's completion of the BellSouth Security Training requirements, contained in Section 12 below, a security escort will be required when Think 12's employees, approved agent, supplier, or Guest(s) desire access to the entrance manhole or a BellSouth

Version: 4Q06 Standard ICA

Premises. The rates for security escort service are assessed pursuant to the fee schedule contained in Exhibit B, beginning with the scheduled escort time agreed to by the Parties. BellSouth will wait for one-half (1/2) hour after the scheduled escort time to provide such requested escort service and Think 12 shall pay for such half-hour charges in the event Think 12's employees, approved agent, supplier or Guest(s) fails to show up for the scheduled escort appointment.

8.13 Other. If no collocation rate element and associated rate is identified in Exhibit B, the Parties, upon request by either Party, will negotiate the rate for the specific collocation service or function identified in this Attachment.

9 Insurance

- 9.1 Think 12 shall, at its sole cost and expense, procure, maintain, and keep in force insurance as specified in this Section and underwritten by insurance companies licensed to do business in the states applicable under this Agreement and having a Best's Insurance Rating of A.
- 9.2 Think 12 shall maintain the following specific coverage:
- 9.2.1 Commercial General Liability coverage in the amount of ten million dollars (\$10,000,000) or a combination of Commercial General Liability and Excess/Umbrella coverage totaling not less than ten million dollars (\$10,000,000). BellSouth shall be named as an Additional Insured on the Commercial General Liability policy as specified herein.
- 9.2.2 Statutory Workers Compensation coverage and Employers Liability coverage in the amount of one hundred thousand dollars (\$100,000) each accident, one hundred thousand dollars (\$100,000) each employee by disease, and five hundred thousand dollars (\$500,000) policy limit by disease.
- 9.2.3 All Risk Property coverage on a full replacement cost basis insuring all of Think 12's real and personal property situated on or within a BellSouth Premises.
- 9.2.4 Think 12 may elect to purchase business interruption and contingent business interruption insurance, having been advised that BellSouth assumes no liability for loss of profit or revenues should an interruption of service occur.
- 9.3 The limits set forth in Section 9.2 above may be increased by BellSouth from time to time during the term of this Agreement, upon thirty (30) days notice to Think 12, to at least such minimum limits as shall then be customary with respect to comparable occupancy of BellSouth structures.
- 9.4 All policies purchased by Think 12 shall be deemed to be primary and not contributing to or in excess of any similar coverage purchased by BellSouth. All insurance must be in effect on or before the date equipment is delivered to BellSouth's Premises and shall remain in effect for the term of this Agreement or until all of Think 12's property has been removed from BellSouth's Premises, whichever period is longer. If Think 12 fails to maintain required coverage, BellSouth may pay the premiums thereon and seek reimbursement of same from

Version: 4Q06 Standard ICA

Think 12.

9.5 Think 12 shall submit certificates of insurance reflecting the coverage required pursuant to this Section within a minimum of ten (10) business days prior to the commencement of any work in the Collocation Space. Failure to meet this interval may result in construction and equipment installation delays. Think 12 shall arrange for BellSouth to receive thirty (30) business days' advance notice of cancellation or non-renewal from Think 12's insurance company. Think 12 shall forward a certificate of insurance and notice of cancellation/non-renewal to BellSouth at the following address:

BellSouth Telecommunications, Inc. Attn: Risk Management Office – Finance 17F54 BellSouth Center 675 W. Peachtree Street Atlanta, GA 30375

- 9.6 Think 12 must conform to recommendations made by BellSouth's fire insurance company to the extent BellSouth has agreed to, or shall hereafter agree to, such recommendations.
- 9.7 Self Insurance. If Think 12's net worth exceeds five hundred million dollars (\$500,000,000), Think 12 may elect to request self-insurance status in lieu of obtaining any of the insurance required in Section 9.2 above. Think 12 shall provide audited financial statements to BellSouth thirty (30) days prior to the commencement of any work in the Collocation Space. BellSouth shall then review such audited financial statements and respond in writing to Think 12 in the event that self-insurance status is not granted to Think 12. If BellSouth approves Think 12 for self-insurance, Think 12 shall annually furnish to BellSouth, and keep current, evidence of such net worth that is attested to by one of Think 12's corporate officers. The ability to self-insure shall continue so long as Think 12 meets all of the requirements of this Section. If Think 12 subsequently no longer satisfies the requirements of this Section, Think 12 is required to purchase insurance as indicated by Section 9.2 above.
- 9.8 The net worth requirements set forth in Section 9.7 above may be increased by BellSouth from time to time during the term of this Agreement upon thirty (30) days' notice to Think 12 to at least such minimum limits as shall then be customary with respect to comparable occupancy of a BellSouth Premises.
- 9.9 Failure to comply with the provisions of this Section will be deemed a material breach of this Attachment.

10 Mechanics Lien

10.1 If any mechanics lien or other liens are filed against property of either Party (BellSouth or Think 12), or any improvement thereon by reason of or arising out of any labor or materials furnished or alleged to have been furnished or to be furnished to or for the other Party or by reason of any changes, or additions to said property made at the request or under the direction of the other Party, the

Version: 4Q06 Standard ICA

other Party directing or requesting those changes shall, within thirty (30) business days after receipt of written notice from the Party against whose property said lien has been filed, either pay such lien or cause the same to be bonded off the affected property in the manner provided by law. The Party causing said lien to be placed against the property of the other shall also defend at its sole cost and expense, on behalf of the other, any action, suit or proceeding which may be brought for the enforcement of such liens and shall pay any damage and discharge any judgment entered thereon.

11 Inspections

11.1 BellSouth may conduct an inspection of Think 12's equipment and facilities in Think 12's Collocation Space(s) prior to the activation of facilities and/or services between Think 12's equipment and equipment of BellSouth. BellSouth may conduct an inspection if Think 12 adds equipment and may otherwise conduct routine inspections at reasonable intervals mutually agreed upon by the Parties. BellSouth shall provide Think 12 with a minimum of forty-eight (48) hours or two (2) business days, whichever is greater, advance notice of all such inspections. All costs of such inspections shall be borne by BellSouth.

12 Security and Safety Requirements

- Unless otherwise specified, Think 12 will be required, at its own expense, to conduct a statewide investigation of criminal history records for each Think 12 employee hired in the past five (5) years being considered for work on a BellSouth Premises, for the states/counties where the Think 12 employee has worked and lived for the past five (5) years. Where state law does not permit statewide collection or reporting, an investigation of the applicable counties is acceptable. Think 12 shall not be required to perform this investigation if an affiliated company of Think 12 has performed an investigation of the Think 12 employee seeking access, if such investigation meets the criteria set forth above. This requirement will not apply if Think 12 has performed a pre-employment statewide investigation of criminal history records of the Think 12 employee for the states/counties where the Think 12 employee has worked and lived for the past five (5) years or, where state law does not permit a statewide investigation, an investigation of the applicable counties.
- Think 12 will be required to administer to its personnel assigned to the BellSouth Premises security training either provided by BellSouth, or meeting criteria defined by BellSouth at BellSouth's Interconnection Web site, www.interconnection.bellsouth.com/guides.
- Think 12 shall provide its employees and agents with picture identification, which must be worn and visible at all times while in Think 12's Collocation Space or other areas in or around the BellSouth Premises. The photo identification card shall bear, at a minimum, the employee's name and photo and Think 12's name. BellSouth reserves the right to remove from a BellSouth Premises any employee of Think 12 not possessing identification issued by Think 12 or who has violated any of BellSouth's policies as outlined in the CLEC Security Training documents.

Version: 4Q06 Standard ICA

Think 12 shall hold BellSouth harmless for any damages resulting from such removal of Think 12's personnel from a BellSouth Premises. Think 12 shall be solely responsible for ensuring that any Guest(s) of Think 12 is in compliance with all subsections of this Section.

- Think 12 shall not assign to the BellSouth Premises any personnel with records of felony criminal convictions. Think 12 shall not assign to the BellSouth Premises any personnel with records of misdemeanor convictions, except for misdemeanor traffic violations, without advising BellSouth of the nature and gravity of the offense(s). BellSouth reserves the right to refuse building access to any of Think 12's personnel who have been identified to have misdemeanor criminal convictions. Notwithstanding the foregoing, in the event Think 12 chooses not to advise BellSouth of the nature and gravity of any misdemeanor conviction, Think 12 may, in the alternative, certify to BellSouth that it shall not assign to the BellSouth Premises any personnel with records of misdemeanor convictions (other than misdemeanor traffic violations).
- 12.4.1 Think 12 shall not knowingly assign to the BellSouth Premises any individual who was a former employee of BellSouth and whose employment with BellSouth was terminated for a criminal offense, whether or not BellSouth sought prosecution of the individual for the criminal offense.
- Think 12 shall not knowingly assign to the BellSouth Premises any individual who was a former supplier of BellSouth and whose access to a BellSouth Premises was revoked due to the commission of a criminal offense, whether or not BellSouth sought prosecution of the individual for the criminal offense.
- 12.5 For each Think 12 employee or agent hired by Think 12 within the last five (5) years, who requires access to a BellSouth Premises to perform work in Think 12 Collocation Space(s), Think 12 shall furnish BellSouth certification that the aforementioned background check and security training were completed. This certification must be provided to and approved by BellSouth before an employee or agent will be granted such access to a BellSouth Premises. The certification will contain a statement that no felony convictions were found and certify that the employee completed the security training. If the employee's criminal history includes misdemeanor convictions, Think 12 will disclose the nature of the convictions to BellSouth at that time. In the alternative, Think 12 may certify to BellSouth that it shall not assign to the BellSouth Premises any personnel with records of misdemeanor convictions, other than misdemeanor traffic violations.
- 12.5.1 For all other Think 12 employees requiring access to a BellSouth Premises pursuant to this Attachment, Think 12 shall furnish BellSouth, prior to an employee gaining such access, a certification that the employee is not subject to the requirements of Section 12.5 above and that security training was completed by the employee.
- 12.6 At BellSouth's request, Think 12 shall promptly remove from the BellSouth Premises any employee of Think 12 that BellSouth does not wish to grant access to a BellSouth Premises: 1) pursuant to any investigation conducted by BellSouth,

Version: 4Q06 Standard ICA

or 2) prior to the initiation of an investigation if an employee of Think 12 is found interfering with the property or personnel of BellSouth or another collocated telecommunications carrier, provided that an investigation shall be promptly commenced by BellSouth.

- 12.7 Security Violations. BellSouth reserves the right to interview Think 12's employees, agents, suppliers, or Guests in the event of wrongdoing in or around a BellSouth Premises or involving BellSouth's or another collocated telecommunications carrier's property or personnel, provided that BellSouth shall provide reasonable notice to Think 12's Security representative of such interview. Think 12 and its employees, agents, suppliers, or Guests shall reasonably cooperate with BellSouth's investigation into allegations of wrongdoing or criminal conduct committed by, witnessed by, or involving Think 12's employees, agents, suppliers, or Guests. Additionally, BellSouth reserves the right to bill Think 12 for all reasonable costs associated with investigations involving its employees, agents, suppliers, or Guests if it is established and mutually agreed in good faith that Think 12's employees, agents, suppliers, or Guests are responsible for the alleged act(s). BellSouth shall bill Think 12 for BellSouth property, which is stolen or damaged, where an investigation determines the culpability of Think 12's employees, agents, suppliers, or Guests and where Think 12 agrees, in good faith, with the results of such investigation. Think 12 shall notify BellSouth in writing immediately in the event that Think 12 discovers one of its employees, agents, suppliers, or Guests already working on the BellSouth Premises is a possible security risk. Upon request of the other Party, the Party who is the employer shall discipline consistent with its employment practices, up to and including removal from BellSouth's Premises, any employee found to have violated the security and safety requirements of this Section. Think 12 shall hold BellSouth harmless for any damages resulting from such removal of Think 12's personnel from a BellSouth Premises.
- 12.8 <u>Use of Supplies.</u> Unauthorized use of equipment, supplies or other property by either Party, whether or not used routinely to provide telephone service will be strictly prohibited and handled appropriately. Costs associated with such unauthorized use may be charged to the offending Party, as may be all associated investigative costs.
- 12.9 <u>Use of Official Lines.</u> Except for non-toll calls necessary in the performance of their work, neither Party shall use the telephone(s) of the other Party on BellSouth's Premises. Charges for unauthorized telephone calls may be charged to the offending Party, as may be all associated investigative costs.
- 12.10 <u>Accountability.</u> Full compliance with the Security requirements of this Section shall in no way limit the accountability of either Party to the other for the improper actions of its employees, agents, suppliers, or Guests.

13 Destruction of Collocation Space

In the event a Collocation Space is wholly or partially damaged by fire, windstorm, hurricane, tornado, flood or by similar force majeure circumstances to

Version: 4Q06 Standard ICA

such an extent as to be rendered wholly unsuitable for Think 12's permitted use hereunder, then either Party may elect within ten (10) days after such damage, to terminate occupancy of the damaged Collocation Space, and if either Party shall so elect, by giving the other written notice of termination, both Parties shall stand released of and from further liability under the terms hereof. If the Collocation Space shall suffer only minor damage and shall not be rendered wholly unsuitable for Think 12's permitted use, or is damaged and the option to terminate is not exercised by either Party, BellSouth covenants and agrees to proceed promptly without expense to Think 12, except for improvements not to the property of BellSouth, to repair the damage. BellSouth shall have a reasonable time within which to rebuild or make any repairs, and such rebuilding and repairing shall be subject to delays caused by storms, shortages of labor and materials, government regulations, strikes, walkouts, and causes beyond the control of BellSouth, which causes shall not be construed as limiting factors, but as exemplary only. Think 12 may, at its own expense, accelerate the rebuild of its Collocation Space and equipment provided, however, that a BellSouth Certified Supplier is used and the necessary space preparation has been completed. If Think 12's acceleration of the project increases the cost of the project, then those additional charges will be incurred at Think 12's expense. Where allowed and where practical, Think 12 may erect a temporary facility while BellSouth rebuilds or makes repairs. In all cases where the Collocation Space shall be rebuilt or repaired, Think 12 shall be entitled to an equitable abatement of rent and other charges, depending upon the unsuitability of the Collocation Space for Think 12's permitted use, until such Collocation Space is fully repaired and restored and Think 12's equipment installed therein (but in no event later than thirty (30) days after the Collocation Space is fully repaired and restored). Where Think 12 has placed an Adjacent Arrangement pursuant to Section 3.4 above, Think 12 shall have the sole responsibility to repair or replace said Adjacent Arrangement provided herein. Pursuant to this Section, BellSouth will restore the associated services to the Adjacent Arrangement.

Eminent Domain

14.1 If the whole of a Collocation Space or Adjacent Arrangement shall be taken by any public authority under the power of eminent domain, then this Attachment shall terminate with respect to such Collocation Space or Adjacent Arrangement as of the date possession shall be taken by such public authority and rent and other charges for the Collocation Space or Adjacent Arrangement shall be paid up to that day with a proportionate refund by BellSouth of such rent and charges as may have been paid in advance for a period subsequent to the date of the taking. If any part of the Collocation Space or Adjacent Arrangement shall be taken under eminent domain, BellSouth and Think 12 shall each have the right to terminate this Attachment with respect to such Collocation Space or Adjacent Arrangement and declare the same null and void, by written notice of such intention to the other Party within ten (10) days after such taking.

Version: 4Q06 Standard ICA

15 Nonexclusivity

Think 12 understands that this Attachment is not exclusive and that BellSouth may enter into similar agreements with other Parties. Assignment of Collocation Space pursuant to all such agreements shall be determined by space availability and made on a first come, first serve basis.

Version: 4Q06 Standard ICA

ENVIRONMENTAL AND SAFETY PRINCIPLES

The following principles provide basic guidance on environmental and safety issues when applying for and establishing physical collocation arrangements.

1. General Principles

- 1.1 Compliance with Applicable Law. BellSouth and Think 12 agree to comply with applicable federal, state, and local environmental and safety laws and regulations including U.S. Environmental Protection Agency (USEPA) regulations issued under the Clean Air Act (CAA), Clean Water Act (CWA), Resource Conservation and Recovery Act (RCRA), Comprehensive Environmental Response, Compensation and Liability Act (CERCLA), Superfund Amendments and Reauthorization Act (SARA), the Toxic Substances Control Act (TSCA), and Occupational Safety and Healthy Act (OSHA) regulations issued under the OSHA of 1970, as amended and National Fire Protection Association (NFPA), NEC and NESC (Applicable Laws) requirements. Each Party shall notify the other if compliance inspections are conducted by regulatory agencies and/or citations are issued that relate to any aspect of this Attachment.
- Notice. BellSouth and Think 12 shall provide notice to the other, including any Material Safety Data Sheets (MSDSs), of known and recognized physical hazards or Hazardous Chemicals existing on site or brought on site. A Hazardous Chemical inventory list is posted on an OSHA Poster and updated annually at each Central Office. This Poster is normally located near the front entrance of the building or in the lounge area. Each Party is required to provide specific notice for known potential Imminent Danger conditions. Think 12 should contact 1-800-743-6737 for any BellSouth MSDS required.
- 1.3 Practices/Procedures. BellSouth may make available additional environmental control procedures for Think 12 to follow when working at a BellSouth Premises (See Section 2, below). These practices/procedures will represent the regular work practices required to be followed by the employees and suppliers of BellSouth for environmental protection. Think 12 will require its suppliers, agents, Guests, and others accessing the BellSouth Premises to comply with these practices. Section 2 below lists the Environmental categories where BellSouth practices should be followed by Think 12 when operating in the BellSouth Premises.
- 1.4 <u>Environmental and Safety Inspections.</u> BellSouth reserves the right to inspect the Think 12 space with proper notification. BellSouth reserves the right to stop any Think 12 work operation that imposes Imminent Danger to the environment, employees or other persons in or around a BellSouth Premises.
- 1.5 <u>Hazardous Materials Brought On Site.</u> Any hazardous materials brought into, used, stored or abandoned at a BellSouth Premises by Think 12 are owned by and considered the property of Think 12. Think 12 will indemnify BellSouth for

Version: 4Q06 Standard ICA

claims, lawsuits or damages to persons or property caused by these materials. Without prior written BellSouth approval, no substantial new safety or environmental hazards can be created by Think 12 or different hazardous materials used by Think 12 at a BellSouth Premises. Think 12 must demonstrate adequate emergency response capabilities for the materials used by Think 12 or remaining at a BellSouth Premises.

- 1.6 <u>Spills and Releases.</u> When contamination is discovered at a BellSouth Premises, either Party discovering the condition must notify the other Party. All Spills or Releases of regulated materials will immediately be reported by Think 12 to BellSouth.
- 1.7 Coordinated Environmental Plans and Permits. BellSouth and Think 12 will coordinate plans, permits or information required to be submitted to government agencies, such as emergency response plans, spill prevention control and countermeasures (SPCC) plans and community reporting. If fees are associated with filing, BellSouth and Think 12 will develop a cost sharing procedure. If BellSouth's permit or EPA identification number must be used, Think 12 must comply with all of BellSouth's permit conditions and environmental processes, including environmental "best management practices (BMP)" (see Section 2, below) and the selection of BST disposition vendors and disposal sites.
- 1.8 Environmental and Safety Indemnification. BellSouth and Think 12 shall indemnify, defend and hold harmless the other Party from and against any claims (including, without limitation, third-party claims for personal injury or death or real or personal property damage), judgments, damages (including direct and indirect damages and punitive damages), penalties, fines, forfeitures, costs, liabilities, interest and losses arising in connection with the violation or alleged violation of any Applicable Law or contractual obligation or the presence or alleged presence of contamination arising out of the acts or omissions of the indemnifying Party, its employees, agents, suppliers, or Guests concerning its operations at a BellSouth Premises.

2. Categories for Consideration of Environmental Issues

- When performing functions that fall under the following Environmental categories on BellSouth's Premises, Think 12 agrees to comply with the applicable sections of the current issue of BellSouth's Environmental and Safety Methods and Procedures (M&Ps), incorporated herein by this reference. Think 12 further agrees to cooperate with BellSouth to ensure that Think 12's employees, agents, suppliers and/or Guests are knowledgeable of and satisfy those provisions of BellSouth's Environmental M&Ps, which apply to the specific Environmental function being performed by Think 12, its employees, agents, suppliers, and/or Guests.
- The most current version of the reference documentation must be requested from Think 12's BellSouth Regional Contract Manager (RCM).

Version: 4Q06 Standard ICA

Environmental Categories	Environmental Issues	Addressed By The Following Documentation
Disposal of hazardous material or other regulated material (e.g., batteries, fluorescent tubes, solvents &	Compliance with all applicable local, state & federal laws and regulations	Std T&C 450 Fact Sheet Series 17000
cleaning materials)	Pollution liability insurance	Std T&C 660-3
	EVET approval of supplier	Approved Environmental Vendor List (Contact RCM Representative)
Emergency response	Hazmat/waste release/spill fire safety emergency	Fact Sheet Series 17000 Building Emergency Operations Plan (EOP) (specific to and located on BellSouth's Premises)
Contract labor/outsourcing for services with environmental implications to be performed	Compliance with all applicable local, state and federal laws and regulations	Std T&C 450
on BellSouth Premises (e.g., disposition of hazardous material/waste; maintenance of storage tanks)	Performance of services in accordance with BST's environmental M&Ps	Std T&C 450-B (Contact RCM Representative for copy of appropriate E/S M&Ps.)
	Insurance	Std T&C 660
Transportation of hazardous material	Compliance with all applicable local, state & federal laws and regulations	Std T&C 450 Fact Sheet Series 17000
	Pollution liability insurance EVET approval of supplier	Std T&C 660-3
		Approved Environmental Vendor List (Contact RCM Representative)
Maintenance/operations work which may produce a waste	Compliance with all applicable local, state & federal laws and regulations	Std T&C 450
Other maintenance work	Protection of BST employees and equipment	29 C.F.R. § 1910.147 (OSHA Standard) 29 C.F.R. § 1910 Subpart O (OSHA Standard)

Version: 4Q06 Standard ICA

Janitorial service	All waste removal and	Procurement Manager (CRES
Janitoriai service	disposal must conform to all	Related Matters)-BST Supply
	applicable federal, state and	Chain Services
	local regulations	Cham Services
	local regulations	
	All Hazardous Material and	Fact Sheet Series 17000
	Waste	The sheet series 17000
	Traste	
	Asbestos notification and	GU-BTEN-001BT, Chapter 3
	protection of employees and	BSP 010-170-001BS
	equipment	(Hazcom)
Manhole cleaning	Compliance with all	Std T&C 450
	applicable local, state &	Fact Sheet 14050
	federal laws and regulations	BSP 620-145-011PR
		Issue A, August 1996
	Pollution liability insurance	Std T&C 660-3
	EVET approval of supplier	Approved Environmental
		Vendor List (Contact RCM
		Representative)
Removing or disturbing	Asbestos work practices	GU-BTEN-001BT, Chapter 3
building materials that may	_	for questions regarding
contain asbestos		removing or disturbing
		materials that contain
		asbestos, call the BellSouth
		Building Service Center: AL,
		MS, TN, KY & LA (local area
		code) 557-6194
		FL, GA, NC & SC (local area
		code) 780-2740

3. Definitions

Generator. Under RCRA, the person whose act produces a Hazardous Waste, as defined in 40 C.F.R. § 261, or whose act first causes a Hazardous Waste to become subject to regulation. The Generator is legally responsible for the proper management and disposal of Hazardous Wastes in accordance with regulations.

<u>Hazardous Chemical.</u> As defined in the U.S. OSHA hazard communications standard (29 C.F.R. § 1910.1200), any chemical which is a health hazard or physical hazard.

<u>Hazardous Waste.</u> As defined in Section 1004 of RCRA.

Version: 4Q06 Standard ICA

<u>Imminent Danger.</u> Any conditions or practices at a BellSouth Premises which are such that a danger exists which could reasonably be expected to cause immediate death or serious harm to people or immediate significant damage to the environment or natural resources.

Spill or Release. As defined in Section 101 of CERCLA.

4. Acronyms

<u>RCM</u> – Regional Collocation Manager (f/k/a Account Team Collocation Coordinator)

BST – BellSouth Telecommunications

<u>CRES</u> – Corporate Real Estate and Services (formerly PS&M)

<u>DEC/LDEC</u> – Department Environmental Coordinator/Local Department Environmental Coordinator

<u>E/S</u> – Environmental/Safety

EVET – Environmental Vendor Evaluation Team

GU-BTEN-001BT – BellSouth Environmental Methods and Procedures

NESC – National Electrical Safety Codes

<u>P&SM</u> – Property & Services Management

Std T&C – Standard Terms & Conditions

Version: 4Q06 Standard ICA 11/30/06

COLL OCA	TION - Alabama												Att: 4 Exh: B			
COLLOCA	TION - Alabama					1					Svc Order	Svc Order	Incremental	Incremental	Incremental	Incrementa
CATEGORY	RATE ELEMENTS	Interim	Zone	BCS	usoc			RATES(\$)			Submitted Elec per LSR	Submitted Manually per LSR	Charge - Manual Svc Order vs. Electronic- 1st	Charge - Manual Svc Order vs. Electronic- Add'I	Charge - Manual Svc Order vs. Electronic- Disc 1st	Charge - Manual Svo Order vs. Electronic- Disc Add'l
						Rec	Nonre		Nonrecurring					Rates(\$)		
							First	Add'l	First	Add'l	SOMEC	SOMAN	SOMAN	SOMAN	SOMAN	SOMAN
PHYSICAL CO	DLLOCATION															
Applic					ı				1			l				
	Physical Collocation - Initial Application Fee			CLO	PE1BA		1,879.48		0.51							
	Physical Collocation - Subsequent Application Fee			CLO	PE1CA		1,566.60		0.51							-
	Physical Collocation - Co-Carrier Cross Connects/Direct Connect, Application Fee, per application			CLO	PE1DT		584.22									1
	Physical Collocation Administrative Only - Application Fee			CLO	PE1BL		742.15									
	Physical Collocation - Application Cost, Simple Augment			CLO	PE1KS		594.41		1.21							
	Physical Collocation - Application Cost, Minor Augment			CLO	PE1KM		833.47		1.21							
	Physical Collocation - Application Cost, Intermediate Augment Physical Collocation - Application Cost - Major Augment			CLO CLO	PE1K1 PE1KJ		1,058.00 2,410.00		1.21							
Snace	Preparation			CLO	PEINJ		2,410.00		1.21			l	l			
Орасс	Physical Collocation - Floor Space, per sq feet			CLO	PE1PJ	3.22										
	Physical Collocation - Space Enclosure, welded wire, first 50 square feet			CLO	PE1BX	140.99										
	Physical Collocation - Space enclosure, welded wire, first 100 square feet			CLO	PE1BW	156.33										
	Physical Collocation - Space enclosure, welded wire, each additional 50 square feet			CLO	PE1CW	15.34										
	Physical Collocation - Space Preparation - C.O. Modification per square ft.			CLO	PE1SK	1.96										
	Physical Collocation - Space Preparation, Common Systems Modifications-Cageless, per square foot			CLO	PE1SL	2.62										
	Physical Collocation - Space Preparation - Common Systems Modifications-Caged, per cage			CLO	PE1SM	88.86										ļ
	Physical Collocation - Space Preparation - Firm Order Processing			CLO	PE1SJ		600.71									
	Physical Collocation - Space Availability Report, per Central Office Requested			CLO	PE1SR		1,075.17									
Powe								1	1	1				1	1	
	Physical Collocation - Power, -48V DC Power - per Fused Amp Requested			CLO	PE1PL	7.83										
	Physical Collocation - Power, 120V AC Power, Single Phase, per Breaker Amp			CLO	PE1FB	4.91										
	Physical Collocation - Power, 240V AC Power, Single Phase, per Breaker Amp			CLO	PE1FD	9.84										
	Physical Collocation - Power, 120V AC Power, Three Phase, per Breaker Amp Physical Collocation - Power, 277V AC Power, Three Phase, per			CLO	PE1FE	14.74										ļ
	Breaker Amp			CLO	PE1FG	34.06										
Cross	Connects (Cross Connects, Co-Carrier Cross Connects, and Por	ts)		UEANL,UEQ,	1			ı	T	ı	, ,	1	ı	1		
				UNCNX, UEA, UCL, UAL, UHL, UDN,												
	Physical Collocation - 2-wire cross-connect, loop, provisioning			UNCVX UEA, UHL, UNCVX,	PE1P2	0.03	12.30	11.80	6.03	5.44						
	Physical Collocation - 4-wire cross-connect, loop, provisioning			WDS1L, WDS1S,	PE1P4	0.05	12.39	11.87	6.39	5.73						
	Physical Collocation -DS1 Cross-Connect for Physical			UXTD1, ULDD1, USLEL, UNLD1, U1TD1, UNC1X, UEPSR, UEPSB, UEPSE, UEPSP, USL, UEPEX,												
	Collocation, provisioning			UEPDX UE3, U1TD3,	PE1P1	1.11	22.03	15.93	6.40	5.79						
	Physical Collection - DS3 Cross Connect provisioning			UXTD3, UXTS1, UNC3X, UNCSX, ULDD3, U1TS1, ULDS1, UNLD3, UEPEX, UEPDX, UEPSR, UEPSB, UEDSE HEDSD	PE1P3	14.16	20.00	45.00	7.20	5.92						
	Physical Collocation - DS3 Cross-Connect, provisioning		1	UEPSE, UEPSP	FE 113	14.16	20.89	15.20	7.38	5.92	l	l	l	1		

COLLOCAT	ION - Alabama												Att: 4 Exh: B			
CATEGORY	RATE ELEMENTS	Interim	Zone	BCS	USOC			RATES(\$)			Svc Order Submitted Elec per LSR		Incremental Charge - Manual Svc Order vs. Electronic- 1st	Incremental Charge - Manual Svc Order vs. Electronic- Add'I	Incremental Charge - Manual Svc Order vs. Electronic- Disc 1st	Incremental Charge - Manual Svc Order vs. Electronic- Disc Add'l
			-			Rec	Nonrec		Nonrecurring		001450	SOMAN	SOMAN	Rates(\$)	SOMAN	SOMAN
				CLO, ULDO3, ULD12, ULD48, U1TO3, U1T12, U1T48, UDLO3,			First	Add'I	First	Add'l	SOMEC	SUMAN	SOMAN	SOMAN	SOMAN	SOMAN
	Physical Collocation - 2-Fiber Cross-Connect			UDL12, UDF ULDO3, ULD12, ULD48, U1TO3, U1T12, U1T48, UDLO3, UDL12,	PE1F2	2.81	20.89	15.20	7.38	5.92						
	Physical Collocation - 4-Fiber Cross-Connect			UDF, UDFCX	PE1F4	4.99	25.55	19.86	9.71	8.25						
	Physical Collocation - Co-Carrier Cross Connects/Direct Connect - Fiber Cable Support Structure, per linear foot, per Cable.			CLO	PE1ES	0.0011										
	Physical Collocation - Co-Carrier Cross Connect/Direct Connect - Copper/Coax Cable Support Structure, per linear foot, per cable.			CLO UEPSR, UEPSP,	PE1DS	0.0016										
	Physical Collocation 2-Wire Cross Connect, Port Physical Collocation 4-Wire Cross Connect, Port			UEPSX, UEPSB, UEPSX, UEP2C UEPEX, UEPDD	PE1R2 PE1R4	0.03 0.05	12.30 12.39	11.80 11.87	6.03 6.39	5.44 5.73						
Securit				1, 5 55	. =	0.00	12.03	11.07	0.00	0.73			1	1	1	1
CCCCIII	Physical Collocation - Security Escort for Basic Time - normally scheduled work, per half hour			CLO	PE1BT		16.93	10.73								
	Physical Collocation - Security Escort for Overtime - outside of normally scheduled working hours on a scheduled work day, per															
	half hour Physical Collocation - Security Escort for Premium Time - outside			CLO	PE1OT		22.05	13.86								
	of scheduled work day, per half hour Physical Collocation - Security Access System - Security System per Central Office			CLO	PE1PT PE1AX	45.70	27.17	16.98								
	Physical Collocation -Security Access System - New Card Activation, per Card Activation (First), per State			CLO	PE1A1	0.05	27.79									
	Physical Collocation-Security Access System-Administrative Change, existing Access Card, per Request, per State, per Card			CLO	PE1AA		7.79									
	Physical Collocation - Security Access System - Replace Lost or Stolen Card, per Card			CLO	PE1AR		22.78									
	Physical Collocation - Security Access - Initial Key, per Key			CLO	PE1AK		13.10									
	Physical Collocation - Security Access - Key, Replace Lost or Stolen Key, per Key			CLO	PE1AL		13.10									
CFA	,												•	•		•
Cable I	Physical Collocation - CFA Information Resend Request, per premises, per arrangement, per request Records - Note: The rates in the First & Additional columns will a	ctually h	e hilled	CLO	PE1C9	respectively	77.56									
- Cable I	Physical Collocation - Cable Records, per request			CLO	PE1CR		759.29	S 488.11	133.00							
	Physical Collocation, Cable Records, VG/DS0 Cable, per cable record (maximum 3600 records)			CLO	PE1CD		326.92		189.12							
	Physical Collocation, Cable Records, VG/DS0 Cable, per each 100 pair			CLO CLO	PE1CO		4.81 2.25		5.90 2.76							
	Physical Collocation, Cable Records, DS1, per T1 TIE Physical Collocation, Cable Records, DS3, per T3 TIE			CLO	PE1C1 PE1C3		2.25 7.88		2.76 9.66							
	Physical Collocation - Cable Records, Fiber Cable, per cable record (maximum 99 records)			CLO	PE1CB		84.49		77.13							
	Physical Collocation, Cable Records, CAT5/RJ45			CLO	PE1C5		2.25		2.76							
Virtual	to Physical Physical Collocation - Virtual to Physical Collocation Relocation, per Voice Grade Circuit			CLO	PE1BV		33.00									
	Physical Collocation - Virtual to Physical Collocation Relocation,															
	per DSO Circuit Physical Collocation - Virtual to Physical Collocation Relocation, per DS1 Circuit			CLO	PE1BO PE1B1		33.00 52.00									
	Physical Collocation - Virtual to Physical Collocation Relocation,															

COLLOCAT	ION - Alabama												Att: 4 Exh: B			
CATEGORY	RATE ELEMENTS	Interim	Zone	BCS	usoc			RATES(\$)			Svc Order Submitted Elec per LSR	Svc Order	Incremental Charge - Manual Svc Order vs. Electronic- 1st	Incremental Charge - Manual Svc Order vs. Electronic- Add'I	Incremental Charge - Manual Svc Order vs. Electronic- Disc 1st	Incrementa Charge - Manual Svo Order vs. Electronic- Disc Add'l
						Rec	Nonred		Nonrecurring		001150			Rates(\$)		
	Physical Collocation - Virtual to Physical Collocation In-Place, Per		1		1		First	Add'l	First	Add'l	SOMEC	SOMAN	SOMAN	SOMAN	SOMAN	SOMAN
	Voice Grade Circuit			CLO	PE1BR		22.44									
	Physical Collocation Virtual to Physical Collocation In-Place, Per DSO Circuit			CLO	PE1BP		22.44									
	Physical Collocation - Virtual to Physical Collocation In-Place, Per DS1 Circuit			CLO	PE1BS		32.62									
	Physical Collocation - Virtual to Physical Collocation In-Place, per DS3 Circuit			CLO	PE1BE		32.62									
Entran	ce Cable		1	020	I LIDE	1	02.02		1							
	Physical Collocation - Fiber Cable Installation, Pricing, non-															
	recurring charge, per Entrance Cable Physical Collocation - Fiber Cable Support Structure, per Entrance			CLO	PE1BD		859.71		22.49							
	Cable			CLO	PE1PM	17.11										
	Physical Collocation - Fiber Entrance Cable Installation, per Fiber			CLO	PE1ED		3.87									
VIRTUAL COL				CLO	FEIED	1	3.07									
Applica				I	1	1										
	Virtual Collocation - Application Fee			AMTFS	EAF		1,205.26		0.51							
	Virtual Collocation - Co-Carrier Cross Connects/Direct Connect,															
	Application Fee, per application			AMTFS	VE1CA		584.22									ļ
	Virtual Collocation Administrative Only - Application Fee	<u> </u>	<u> </u>	AMTFS	VE1AF		742.15									
Space	Preparation Virtual Collocation - Floor Space, per sq. ft.		_	AMTFS	ESPVX	3.22			1							
Power		<u> </u>		AWITO	ESFVA	3.22										
1 011 01	Virtual Collocation - Power, per fused amp			AMTFS	ESPAX	7.83										
Cross	Connects (Cross Connects, Co-Carrier Cross Connects, and Po	rts)			•				•					•	•	
	Virtual Collocation - 2-wire cross-connect, loop, provisioning			UEANL, UEA, UDN, UAL, UHL, UCL, UEQ, UNCVX, UNCDX, UNCNX UEA, UHL, UCL,	UEAC2	0.03	12.30	11.80	6.03	5.44						
	Virtual Collocation - 4-wire cross-connect, loop, provisioning			UDL, UNCVX, UNCDX	UEAC4	0.05	12.39	11.87	6.39	5.73						
	Virtual collocation - Special Access & UNE, cross-connect per DS1			ULR, UXTD1, UNC1X, ULDD1, U1TD1, USLEL, UNLD1, USL, UEPEX, UEPDX USL, UE3, U1TD3,	CNC1X	1.11	22.03	15.93	6.40	5.79						
	Virtual collocation - Special Access & UNE, cross-connect per DS3			UXTS1, UXTD3, UNC3X, UNCSX, ULDD3, U1TS1, ULDS1, UDLSX, UNLD3, XDEST	CND3X	14.16	20.89	15.20	7.38	5.92						
	Virtual Collocation - 2-Fiber Cross Connects			UDL12, UDLO3, U1T48, U1T12, U1TO3, ULDO3, ULD12, ULD48, UDF	CNC2F	2.84	20.89	15.20	7.38	5.92						
	Virtual Collocation - 4-Fiber Cross Connects			UDL12, UDLO3, U1T48, U1T12, U1TO3, ULDO3, ULD12, ULD48, UDF	CNC4E	5.69	25.55	19.86	9.71	8.25						
	Virtual Collocation - 4-Fiber Cross Connects Virtual Collocation - Co-Carrier Cross Connects/Direct Connect -			0LD 12, 0LD40, 0DF	CINC4F	80.0	∠5.55	19.60	9.71	6.25						
	Fiber Cable Support Structure, per linear foot, per cable			AMTFS	VE1CB	0.0011										
	Virtual Collocation - Co-Carrier Cross Connects/Direct Connect -			AMTEO	VE40D	0.0010										
	Copper/Coax Cable Support Structure, per linear foot, per cable			AMTFS UEPSX, UEPSB,	VE1CD	0.0016										
	Virtual Collocation 2-Wire Cross Connect, Port			UEPSE, UEPSP, UEPSR, UEP2C	VE1R2	0.03	12.30	11.80	6.03	5.44						
	Virtual Collocation 4-Wire Cross Connect, Port	1	1	UEPDD, UEPEX	VE1R4	0.05	12.39	11.87	6.39	5.73					1	

COLLOCA	TION - Alabama				•	_		•		•			Att: 4 Exh: B		•	
CATEGORY	RATE ELEMENTS	Interim	Zone	BCS	USOC			RATES(\$)	Manage	Diameter	Svc Order Submitted Elec per LSR		Incremental Charge - Manual Svc Order vs. Electronic- 1st	Incremental Charge - Manual Svc Order vs. Electronic- Add'I	Incremental Charge - Manual Svc Order vs. Electronic- Disc 1st	Incremental Charge - Manual Svc Order vs. Electronic- Disc Add'l
						Rec	Nonrec		Nonrecurring		001450	SOMAN		Rates(\$)	001441	SOMAN
CFA					l .	l l	First	Add'l	First	Add'l	SOMEC	SUMAN	SOMAN	SOMAN	SOMAN	SUMAN
OI A	Virtual Collocation - CFA Information Resend Request, per					1								l		
	Premises, per Arrangement, per request			AMTFS	VE1QR		77.56									
Cable	e Records - Note: The rates in the First & Additional columns will a	ctually b	e billed			spectively										
	Virtual Collocation Cable Records - per request			AMTFS	VE1BA		759.29	S 488.11	133.00							
	Virtual Collocation Cable Records - VG/DS0 Cable, per cable			AMTFS	VE1BB		326.92		189.12							
_	record Virtual Collocaiton Cable Records - VG/DS0 Cable, per each 100			AMIFS	VETBB		326.92		189.12							
	pair			AMTFS	VE1BC		4.81		5.90							
	Virtual Collocation Cable Records - DS1, per T1TIE			AMTFS	VE1BD		2.25		2.76							
	Virtual Collocation Cable Records - DS3, per T3TIE			AMTFS	VE1BE		7.88		9.66							
	Virtual Collocation Cable Records - Fiber Cable, per 99 fiber															
	records Virtual Collegation Coble Records CAT 5/R IA5		-	AMTES	VE1BF		84.49		77.13							
Secu	Virtual Collocation Cable Records - CAT 5/RJ45		<u> </u>	AMTFS	VE1B5	1 1	2.25		2.76		l			<u> </u>		
Jecu	Virtual collocation - Security escort, basic time, normally scheduled					I			I							
	work hours			AMTFS	SPTBX		16.93	10.73								
	Virtual collocation - Security escort, overtime, outside of normally															
	scheduled work hours on a normal working day			AMTFS	SPTOX		22.05	13.86								
	Virtual collocation - Security escort, premium time, outside of a			AMTEC	SPTPX		27.47	16.00								
Main	scheduled work day tenance			AMTFS	SPIPX	l l	27.17	16.98	l l					l		
IVIGITIL	Virtual collocation - Maintenance in CO - Basic, per half hour			AMTFS	CTRLX	1	27.93	10.73						l		
	Virtual collecturer international to States, per half from			7	OTTLEX		21.00	10.10								
	Virtual collocation - Maintenance in CO - Overtime, per half hour			AMTFS	SPTOM		36.47	13.86								
	Virtual collocation - Maintenance in CO - Premium per half hour			AMTFS	SPTPM		45.02	16.98								
Entra	Ance Cable Virtual Collocation - Cable Installation Charge, per cable			AMTFS	ESPCX	1	859.71		22.49							
	Virtual Collocation - Cable Installation Charge, per cable Virtual Collocation - Cable Support Structure, per cable			AMTFS	ESPSX	14.97	859.71		22.49							
OLLOCATION	ON IN THE REMOTE SITE			7.101110	LOI OX	14.57										
	ical Remote Site Collocation				•									•	•	
	Physical Collocation in the Remote Site - Application Fee			CLORS	PE1RA		307.70		168.22							
	Cabinet Space in the Remote Site per Bay/ Rack			CLORS	PE1RB	201.42										
	Physical Collocation in the Remote Site - Security Access - Key			CLORS	PE1RD		13.10									
	Physical Collocation in the Remote Site - Security Access - Rey Physical Collocation in the Remote Site - Space Availability Report			CLORS	FEIRD		13.10									
	per Premises Requested			CLORS	PE1SR		115.87									
	Physical Collocation in the Remote Site - Remote Site CLLI Code															
	Request, per CLLI Code Requested			CLORS	PE1RE		37.56									
	Remote Site DLEC Data (BRSDD), per Compact Disk, per CO			CLORS	PE1RR		233.38									
	Power, DC Power Provisioning (Alabama Only ICB Rate) Physical Collocation - Security Escort for Basic Time - normally				-											
	scheduled work, per half hour			CLORS	PE1BT		16.93	10.73								
	Physical Collocation - Security Escort for Overtime - outside of			020110			10.00	10.10								
	normally scheduled working hours on a scheduled work day, per															
	half hour			CLORS	PE1OT		22.05	13.86								
	Physical Collocation - Security Escort for Premium Time - outside															
Adia	of scheduled work day, per half hour cent Remote Site Collocation			CLORS	PE1PT		27.17	16.98								<u> </u>
Aujac	Remote Site-Adjacent Collocation-Application Fee			CLORS	PE1RU	1	755.62	755.62			1			I		
			1			†	. 55.62	. 55.62								
	Remote Site-Adjacent Collocation - Real Estate, per square foot			CLORS	PE1RT	0.134	_									
	Remote Site-Adjacent Collocation - AC Power, per breaker amp			CLORS	PE1RS	6.27					l					<u> </u>
	E: If Security Escort and/or Add'l Engineering Fees become necess	sary for a	adjacei	nt remote site colloc	ation, the Parti	ies will negotiate	appropriate ra	ites.								
virtua	al Remote Site Collocation Virtual Collocation in the Remote Site - Application Fee		1	VE1RS	VE1RB	Г	307.70	307.70	168.22	168.22	l					
	- mass composition in the rections one - Application in ee			1110	V = 11\D	 	301.10	301.10	100.22	100.22						
	Virtual Collocation in the Remote Site - Per Bay/Rack of Space			VE1RS	VE1RC	201.42										
	Virtual Collocation in the Remote Site - Space Availability Report					ĺ										
	per Premises requested			VE1RS	VE1RR		115.87	115.87								
1	Virtual Collocation in the Remote Site - Remote Site CLLI Code		l		1	l					l			l		
	Request, per CLLI Code Requested			VE1RS	VE1RL		37.56	37.56								

COLLOCAT	ION - Alabama												Att: 4 Exh: B			
CATEGORY	RATE ELEMENTS	Interim	Zone	BCS	usoc			RATES(\$)				Submitted Manually	Incremental Charge - Manual Svc Order vs. Electronic- 1st	Incremental Charge - Manual Svc Order vs. Electronic- Add'I	Incremental Charge - Manual Svc Order vs. Electronic- Disc 1st	Charge -
						_ 1	Nonrec	urrina	Nonrecurring	Disconnect			oss	Rates(\$)		
						Rec	First	Add'l	First	Add'l	SOMEC	SOMAN	SOMAN	SOMAN	SOMAN	SOMAN
ADJACENT CO	DLLOCATION															1
	Adjacent Collocation - Space Charge per Sq. Ft.			CLOAC	PE1JA	0.14										1
	Adjacent Collocation - Electrical Facility Charge per Linear Ft.			CLOAC	PE1JC	5.41										
	Adjacent Collocation - 2-Wire Cross-Connects			UEANL,UEQ,UEA,U CL, UAL, UHL, UDN		0.02	12.30	11.80	6.03	5.44						
	Adjacent Collocation - 4-Wire Cross-Connects			- /- /- /	PE1JF	0.04	12.39	11.87	6.39	5.73						
	Adjacent Collocation - DS1 Cross-Connects	1		USL UE3	PE1JG PE1JH	1.03 13.95	22.03 20.89	15.93 15.20	6.40 7.38	5.79 5.92						
	Adjacent Collocation - DS3 Cross-Connects Adjacent Collocation - 2-Fiber Cross-Connect	1		CLOAC	PE1JH PE1JJ	2.36	20.89	15.20	7.38	5.92						
	Adjacent Collocation - 2-Fiber Cross-Connect Adjacent Collocation - 4-Fiber Cross-Connect	1		CLOAC	PE1JJ PE1JK	4.52	25.55	19.86	9.71	5.92 8.25						
-	Adjacent Collocation - 4-Fiber Cross-Connect Adjacent Collocation - Application Fee			CLOAC	PE1JR PE1JB	4.52	1.576.69	19.00	0.51	6.25						-
	Adjacent Collocation - 120V, Single Phase Standby Power Rate per AC Breaker Amp			CLOAC	PE1JL	4.91	1,570.09		0.51							
	Adjacent Collocation - 240V, Single Phase Standby Power Rate per AC Breaker Amp			CLOAC	PE1JM	9.84										
	Adjacent Collocation - 120V, Three Phase Standby Power Rate per AC Breaker Amp			CLOAC	PE1JN	14.74										
	Adjacent Collocation - 277V, Three Phase Standby Power Rate per AC Breaker Amp			CLOAC	PE1JO	34.06										
	Adjacent Collocation - DC power provisioning (Alabama Only Mandate ICB)															
	Note: ICB means Individual Case Basis															

COLL	OCAT	ION - Florida												Att: 4 Exh: B			
CATEG		RATE ELEMENTS	Interim	Zone	BCS	usoc			RATES(\$)			Svc Order Submitted Elec per LSR	Svc Order Submitted Manually per LSR	Incremental Charge - Manual Svc Order vs. Electronic- 1st	Incremental Charge - Manual Svc Order vs. Electronic- Add'I	Incremental Charge - Manual Svc Order vs. Electronic- Disc 1st	Incremental Charge - Manual Svc Order vs. Electronic- Disc Add'l
							Rec	Nonrec		Nonrecurring					Rates(\$)		
			-				-	First	Add'l	First	Add'l	SOMEC	SOMAN	SOMAN	SOMAN	SOMAN	SOMAN
PHYSIC	AL CO	LOCATION															—
	Applica	tion					,										
		Physical Collocation - Initial Application Fee			CLO	PE1BA		2,785.00		1.20							├
		Physical Collocation - Subsequent Application Fee Physical Collocation - Co-Carrier Cross Connects/Direct Connect,	1		CLO	PE1CA		2,236.00		1.20							-
		Application Fee, per application			CLO	PE1DT		564.81									ĺ
		Physical Collocation - Power Reconfiguration Only, Application															
		Fee			CLO	PE1PR		409.50		4.00							
	Snace	Physical Collocation Administrative Only - Application Fee			CLO	PE1BL		760.91		1.20							L
	Орасс	Physical Collocation - Floor Space, per sq feet			CLO	PE1PJ	5.28										
		Physical Collocation - Space Enclosure, welded wire, first 50					ĺ										
 		square feet			CLO	PE1BX	171.12										
		Physical Collocation - Space enclosure, welded wire, first 100 square feet			CLO	PE1BW	189.73										ĺ
		Physical Collocation - Space enclosure, welded wire, each			020		100.70										
		additional 50 square feet			CLO	PE1CW	18.61										
		Physical Collocation - Space Preparation - C.O. Modification per square ft.			CLO	PE1SK	2.38										ĺ
		Physical Collocation - Space Preparation, Common Systems			CLO	PEION	2.30										
		Modifications-Cageless, per square foot			CLO	PE1SL	2.50										i
		Physical Collocation - Space Preparation - Common Systems															
-		Modifications-Caged, per cage			CLO	PE1SM	84.93										
		Physical Collocation - Space Preparation - Firm Order Processing			CLO	PE1SJ		287.36									i
		Physical Collocation - Space Availability Report, per Central Office	e					207.00									
		Requested			CLO	PE1SR		572.66									<u> </u>
	Power	Physical Collocation - Power, -48V DC Power - per Fused Amp		1	1		1								1		
		Requested			CLO	PE1PL	7.80										ĺ
		Physical Collocation - Power, 120V AC Power, Single Phase, per															
		Breaker Amp			CLO	PE1FB	5.26										├
		Physical Collocation - Power, 240V AC Power, Single Phase, per Breaker Amp			CLO	PE1FD	10.53										ĺ
		Physical Collocation - Power, 120V AC Power, Three Phase, per			OLO	ILIID	10.55										—
		Breaker Amp			CLO	PE1FE	15.80										
		Physical Collocation - Power, 277V AC Power, Three Phase, per			0.0	55.50	00.47										ĺ
		Breaker Amp Physical Collocation - Power - DC power, per Used Amp			CLO CLO	PE1FG PE1FN	36.47 10.69										
	Cross (Connects (Cross Connects, Co-Carrier Cross Connects, and Po	rts)		OLO	<u> </u>	10.03								!		H
					UEANL,UEQ,UNCN												
		Discription Collegation 2 wire group as appear learn provisioning			X, UEA, UCL, UAL,	PE1P2	0.0208	7.32	5.37	4.58	2.71						ĺ
		Physical Collocation - 2-wire cross-connect, loop, provisioning			UHL, UDN, UNCVX UEA, UHL, UNCVX,	PEIPZ	0.0206	1.32	5.37	4.56	2.71						
		Physical Collocation - 4-wire cross-connect, loop, provisioning				PE1P4	0.0416	8.00	5.75	5.00	2.69						ĺ
					WDS1L, WDS1S, UXTD1, ULDD1, USLEL, UNLD1, U1TD1, UNC1X, UEPSR, UEPSB, UEPSE, UEPSP,												
		Physical Collocation -DS1 Cross-Connect for Physical			USL, UEPEX,												1
		Collocation, provisioning			UEPDX	PE1P1	0.3786	7.88	6.25	1.35	0.9899						
					UE3, U1TD3, UXTD3, UXTS1, UNC3X, UNCSX, ULDD3, U1TS1, ULDS1, UNLD3, UEPEX, UEPDX, UEPSR, UEPSB,												
i		Physical Collocation - DS3 Cross-Connect, provisioning			UEPSE, UEPSP	PE1P3	4.16	32.40	31.03	11.15	10.98						<u> </u>

COLLO	ЭΔТ	ION - Florida												Att: 4 Exh: B			
CATEGOR		RATE ELEMENTS	Interim	Zone	BCS	usoc			RATES(\$)				Svc Order Submitted Manually per LSR	Incremental Charge - Manual Svc Order vs.	Incremental Charge - Manual Svc Order vs.	Incremental Charge - Manual Svc Order vs.	Charge -
											5.	·		Electronic- 1st	Electronic- Add'l	Electronic- Disc 1st	Electronic- Disc Add'l
						+	Rec	Nonred First	curring Add'l	Nonrecurring First	Add'l	SOMEC	SOMAN	SOMAN	Rates(\$) SOMAN	SOMAN	SOMAN
		Physical Collocation - 2-Fiber Cross-Connect			CLO, ULDO3, ULD12, ULD48, U1TO3, U1T12, U1T48, UDLO3, UDL12, UDF	PE1F2	1.71	28.26	25.85	13.78	11.01	SOMEC	SOMAN	COMPAN	JOHNAI	SOMAN	JOHAN
					ULDO3, ULD12, ULD48, U1TO3, U1T12, U1T48, UDLO3, UDL12,												
		Physical Collocation - 4-Fiber Cross-Connect	<u> </u>		UDF, UDFCX	PE1F4	3.34	37.92	35.51	18.20	15.44						
		Physical Collocation - Co-Carrier Cross Connects/Direct Connect - Fiber Cable Support Structure, per linear foot, per cable.	•		CLO	PE1ES	0.0008										
		Physical Collocation - Co-Carrier Cross Connect/Direct Connect - Copper/Coax Cable Support Structure, per linear foot, per cable.			CLO UEPSR, UEPSP,	PE1DS	0.0012										
		Physical Collocation 2-Wire Cross Connect, Port			UEPSE, UEPSB, UEPSX, UEP2C	PE1R2	0.0208	7.32	5.37	4.58	2.71						
6-	Clinit	Physical Collocation 4-Wire Cross Connect, Port	<u> </u>	l	UEPEX, UEPDD	PE1R4	0.0416	8.00	5.75	5.00	2.69	l			L		Ь
Se	curit	Physical Collocation - Security Escort for Basic Time - normally					Г			1							
		Physical Collocation - Security Escort for Overtime - outside of			CLO	PE1BT		33.65	22.05								
		normally scheduled working hours on a scheduled work day, per half hour			CLO	PE1OT		44.63	28.89								
		Physical Collocation - Security Escort for Premium Time - outside of scheduled work day, per half hour			CLO	PE1PT		55.62	35.73								
		Physical Collocation - Security Access System - Security System per Central Office, per Sq. Ft.			CLO	PE1AY	0.0101										
		Physical Collocation -Security Access System - New Card Activation, per Card Activation (First), per State			CLO	PE1A1		38.95									
		Physical Collocation-Security Access System-Administrative Change, existing Access Card, per Request, per State, per Card			CLO	PE1AA		8.84									
		Physical Collocation - Security Access System - Replace Lost or			01.0	DE 4 4 D		00.70									
-		Stolen Card, per Card Physical Collocation - Security Access - Initial Key, per Key			CLO CLO	PE1AR PE1AK		28.78 23.28									
		Physical Collocation - Security Access - Key, Replace Lost or Stolen Key, per Key			CLO	PE1AL		23.28									
CF	Α									•	•	•			•		•
Ca	hle F	Physical Collocation - CFA Information Resend Request, per premises, per arrangement, per request ecords - Note: The rates in the First & Additional columns will a	ctually h	ne billed	CLO	PE1C9	respectively	79.52									
- 0		Physical Collocation - Cable Records, per request	any b	. J 211100	CLO	PE1CR		1515.00	S 973.64	256.35							
		Physical Collocation, Cable Records, VG/DS0 Cable, per cable record (maximum 3600 records)			CLO	PE1CD		646.84		362.41							
		Physical Collocation, Cable Records, VG/DS0 Cable, per each 100 pair			CLO	PE1CO		9.11		10.80							
\vdash		Physical Collocation, Cable Records, DS1, per T1 TIE	 		CLO	PE1C1	1	4.52		5.35	1				1		
		Physical Collocation, Cable Records, DS3, per T3 TIE Physical Collocation - Cable Records, Fiber Cable, per cable			CLO	PE1C3		15.81		18.73							
\vdash		record (maximum 99 records) Physical Collocation, Cable Records,CAT5/RJ45	 		CLO	PE1CB PE1C5	+	169.96 4.52		149.97 5.35	-						
Vii	rtual	to Physical	1	1	ICLU	ILE 102	<u> </u>	4.52		5.35	I				I		.1
		Physical Collocation - Virtual to Physical Collocation Relocation, per Voice Grade Circuit			CLO	PE1BV		33.00									
		Physical Collocation - Virtual to Physical Collocation Relocation, per DSO Circuit			CLO	PE1BO		33.00									
		Physical Collocation - Virtual to Physical Collocation Relocation, per DS1 Circuit			CLO	PE1B1		52.00									
		Physical Collocation - Virtual to Physical Collocation Relocation, per DS3 Circuit			CLO	PE1B3		52.00									

RATE ELEMENTS Interim Zone BCS USOC RATES(\$) Submitted Elec per LSR per LSR per LSR per LSR per LSR per LSR per LSR per LSR per LSR per LSR Submitted Elec Manual Svc Order vs. Electronic- 1st Add'l Disc 1st Disc 1	COLLOCAT	ION - Florida									-			Att: 4 Exh: B			
Prepared Coloration - Vinited to Prepared Coloration in Prepared C			Interim	Zone	BCS	usoc						Submitted Elec	Submitted Manually	Incremental Charge - Manual Svc Order vs. Electronic- 1st	Charge - Manual Svc Order vs. Electronic- Add'l	Charge - Manual Svc Order vs. Electronic-	Incrementa Charge - Manual Svo Order vs. Electronic- Disc Add'l
Private Coloniant Private Coloniant Private Private Coloniant Private Private Coloniant Private Private Coloniant Private Private Coloniant Private Private Coloniant Private Private Coloniant Private Private Coloniant Private Private Coloniant Private Private Coloniant Private Private Coloniant Private Private Coloniant Private Private Coloniant Private Private Coloniant Private Private Coloniant Private Private Coloniant Private Private Coloniant Private Private Coloniant Private Private Coloniant Private Co							Rec										
Notice Capital Circums Notice Capital Notice Capita		Division College time. Vietnal to Division College time In Division Day						First	Add'l	First	Add'l	SOMEC	SOMAN	SOMAN	SOMAN	SOMAN	SOMAN
BSD CRUE PRINCE Coloration To Praise Project Coloration To Praise Project Coloration To Praise Project Coloration To Praise Project Coloration To Praise Project Coloration To Praise Project Coloration To Praise Project Coloration To Praise Project Coloration To Praise Project Coloration To Praise Project Coloration To Praise Coloration To		Voice Grade Circuit			CLO	PE1BR		22.51									
DST Cotal Physical Coloration in Phase, part DCO PESS S273		DSO Circuit			CLO	PE1BP		22.51									
Disc Circuit Disc		DS1 Circuit			CLO	PE1BS		32.73									
Prysics Ciscosine - Title Cable Support Statute, per Enterior Cable Cable		DS3 Circuit			CLO	PE1BE		32.73									
Current Curr	Entrand																
Marries Wash Special Marries Wash		Cable			CLO	PE1PM	5.19										
Vistrual Colocation - Agrication Fe					CLO	PE1EC		994.12		43.84							
Application					CLO	PE1ED		7.43									
Virtual Colocation - Ageleation Fee																	
Virtual Colocation - Co-Carrier Cross Convents/Direct Cornect, AMTTS VE.ICA 566.81	Applica		1		IAMTEC	IFAF		4 0 4 4 0 0		1.00	1	1	ı	ı		ı	
Virtual Colocation Administrative Orly - Application Fees AMTES VELAF 760.91 1.20		Virtual Collocation - Co-Carrier Cross Connects/Direct Connect,								1.20							
Nyrital Collocation - Plower Space, per se st. AMTES ESPVX 5.28		Virtual Collocation Administrative Only - Application Fee								1.20							
Power Nimal Collocation - Power, per fused arro	Space I					E0510/			1	1							
Virtual Colocation - Power, DC power, per Used Amp AMTES VE1PF 10.69	Power				•	•											
UEANL_UEA_UEA_UEA_UEA_UEA_UEA_UEA_UEA_UEA_UEA			ļ														
UEANL_UEA_UDN_UAL_UHA_UDN_UAL_UHA_UDN_UAL_UHA_UDN_UAL_UHA_UDN_UAL_UHA_UDN_UAL_UHA_UDN_UAL_UHA_UDN_UAL_UHA_UDN_UAL_UHA_UDN_UAL_UHA_UDN_UAL_UHA_UDN_UAL_UHA_UDN_UAL_UHA_UDN_UAL_UHA_UDN_UAL_UB	0		-1-1		AMIFS	VE1PF	10.69						l .				
Virtual Collocation - 4-wire cross-connect, top, provisioning		Virtual Collocation - 2-wire cross-connect, loop, provisioning			UAL, UHL, UCL, UEQ, UNCVX, UNCDX, UNCNX UEA, UHL, UCL,		0.0201	7.32	5.37	4.58	2.71						
UIR, UXTD1, UNC1X, ULDD1, UNC1X, ULDD1, UNC1X, ULDD1, USL, UND1, USL, UND1, USL, UND1, USL, USE, UND1, USL, USE, USE, UND1, USL, USE, USE, UND1, USL, USE, USE, UND1, USL, USE, USE, UND1, USL, USE, USE, UND1, USLS, USE, USE, UND3, UNC3X, UNC5X, ULD3, UNC3X, UNC5X, ULD3, UNC3X, UNC5X, ULD3, UTS1, ULD5X		Virtual Collocation - 4-wire cross-connect, loop, provisioning				UEAC4	0.0403	8.00	5.75	5.00	2.69						
USL_USL, UTD3, UNC3X, UNC6X, ULD3, UTT91, ULD51, UDLS1, UDLSX, UNC3X, UNC6X, ULD3, UTT91, ULD51, UDLS1, UDLSX, UNC5X, ULD53, UTT91, ULD51, UDLS3, UDL53, UTT91, ULD51, UDL51, UDL53, UDL53, UTT48, UTT12, UTT03, ULD03, UTT48, UTT12, UTT03, ULD03, UTT48, UTT12, UTT03, ULD03, UTT48, UTT12, UTT03, ULD03, UTT48, UTT12, UTT03, ULD03, UTT48, UTT12, UTT03, ULD03, ULD12, ULD48, UDF CNC2F 1.75 28.26 25.85 13.78 11.01					UNC1X, ULDD1, U1TD1, USLEL, UNLD1, USL,	CNC1X	0.3786	7.88	6 26	1.35	0.9915						
UDL12, UDL03, U1T48, U1T12, U1T03, ULD03, ULD12, ULD48, UDF CNC2F		Virtual collocation - Special Access & UNE, cross-connect per			USL, UE3, U1TD3, UXTS1, UXTD3, UNC3X, UNCSX, ULDD3, U1TS1, ULDS1, UDLSX,												
Virtual Collocation - 4-Fiber Cross Connects Virtual Collocation - Co-Carrier Cross Connects Virtual Collocation - Co-Carrier Cross Connects/Direct Connect - Fiber Cable Support Structure, per linear foot, per cable Virtual Collocation - Co-Carrier Cross Connects/Direct Connect - Copper/Coax Cable Support Structure, per linear foot, per cable AMTFS VE1CB 0.0008 AMTFS VE1CD 0.0012 UEPSX, UEPSB, UEPSP, UEPSP, UEPSP, UEPSP, UEPSP, UEFSP, UEFSE, UEPSP, UEPSE, UEPSP, UEPSE, UEPSP, UEPSE, UEPSP, UEPSE, UEPSP, UEPSE, UEPSP, UEPSE, UEPSP, UEPSE, UEPSP, UEPSE, UEPSP, UEPSE, UEPSP, UEPSE, UEPSP, UEPSE, UEPSP, UEPSE, UEPSP, UEPSE, UEPSE, UEPSP, UEPSE, UEPSP, UEPSE, UEPSP, UEPSE, UEPSE, UEPSP, UEPSE, U					UDL12, UDLO3, U1T48, U1T12, U1TO3, ULDO3,												
Virtual Collocation - Co-Carrier Cross Connects/Direct Connect - Fiber Cable Support Structure, per linear foot, per cable Virtual Collocation - Co-Carrier Cross Connects/Direct Connect - Copper/Coax Cable Support Structure, per linear foot, per cable AMTFS VE1CB 0.0008 AMTFS VE1CD 0.0012 UEPSX, UEPSB, UEPSP, UEPSP, UEPSP, UEPSP, UEPSP, UEPSP, UEPSE, UEPSP, UEPSE, UEPSP, UEPSE, UEPSP, UEPSE, UEPSP, UEPSE, UEPSP, UEPSE, UEPSP, UEPSE					UDL12, UDLO3, U1T48, U1T12, U1TO3, ULDO3,												
Fiber Cable Support Structure, per linear foot, per cable Virtual Collocation - Co-Carrier Cross Connects/Direct Connect - Copper/Coax Cable Support Structure, per linear foot, per cable UEPSX, UEPSB, UEPSS, UEPSP, UEPSE, UEPSP,		Virtual Collocation - 4-Fiber Cross Connects		-	ULD12, ULD48, UDF	CNC4F	3.50	37.92	35.51	18.20	15.44				-		
Copper/Coax Cable Support Structure, per linear foot, per cable AMTFS VE1CD 0.0012 UEPSX, UEPSB, UEPSP, UEP					AMTFS	VE1CB	0.0008										
UEPSE, UEPSP, UEPSP, UEPSP, UEPSP, UEPSP, UEPSP, UEPSP, UEPSP, UEPSP, UEPSP, UEPSP, UEPSP, UEPSP, UEPSP, UEPSP						VE1CD	0.0012										
					UEPSE, UEPSP,	VE4D0	0.0001	7.00		4.50	. = .						

	TION - Florida												Att: 4 Exh: B			
CATEGORY	RATE ELEMENTS	Interim	Zone	BCS	USOC		Nonrec	RATES(\$)	Nonrecurring	Disconsort		Svc Order Submitted Manually per LSR	Incremental Charge - Manual Svc Order vs. Electronic- 1st	Incremental Charge - Manual Svc Order vs. Electronic- Add'I	Incremental Charge - Manual Svc Order vs. Electronic- Disc 1st	Incrementa Charge - Manual Svo Order vs. Electronic- Disc Add'l
						Rec	First	Add'l	First	Add'l	SOMEC	SOMAN	SOMAN	SOMAN	SOMAN	SOMAN
	Virtual Collocation 4-Wire Cross Connect, Port			UEPDD, UEPEX	VE1R4	0.0403	8.00	5.75	5.00	2.69	JOINEC	JONAN	JOHAN	JOWAN	JOWAN	JOHAN
CFA	Tribal Collocation Tribo cross Collinos, For			02. 00, 02. 2.	1.5	0.0100	0.00	0.70	0.00	2.00						
	Virtual Collocation - CFA Information Resend Request, per															
	Premises, per Arrangement, per request			AMTFS	VE1QR		79.52									
Cable	Records - Note: The rates in the First & Additional columns will a	ctually b				spectively										
	Virtual Collocation Cable Records - per request			AMTFS	VE1BA		1515.00	S 973.64	256.35							
	Virtual Collocation Cable Records - VG/DS0 Cable, per cable			AMTEC	VEADD		646.04		202.44							
	record Virtual Collocation Cable Records - VG/DS0 Cable, per each 100			AMTFS	VE1BB	-	646.84		362.41							
	pair			AMTFS	VE1BC		9.11		10.80							
-+	Virtual Collocation Cable Records - DS1, per T1TIE			AMTFS	VE1BD		4.52		5.35							
	Virtual Collocation Cable Records - DS3, per T3TIE			AMTFS	VE1BE		15.81		18.73							
	Virtual Collocation Cable Records - Fiber Cable, per 99 fiber															
	records			AMTFS	VE1BF		169.96		149.97							
	Virtual Collocation Cable Records - CAT 5/RJ45			AMTFS	VE1B5		4.52		5.35							
Securit					•											
	Virtual collocation - Security escort, basic time, normally scheduled															
	work hours			AMTFS	SPTBX		33.65	22.05								
	Virtual collocation - Security escort, overtime, outside of normally			AMTFS	SPTOX		44.60	20.00								
-+	scheduled work hours on a normal working day Virtual collocation - Security escort, premium time, outside of a			AWITS	3P10X	+	44.63	28.89								
	scheduled work day			AMTFS	SPTPX		55.62	35.73								
Mainte				/ WITT O	01 11 7	l l	00.02	00.70	l		1	1	<u> </u>	<u> </u>	l	
ato	Virtual collocation - Maintenance in CO - Basic, per half hour			AMTFS	CTRLX		54.05	22.05								
	Virtual collocation - Maintenance in CO - Overtime, per half hour			AMTFS	SPTOM		72.18	28.89								
	Virtual collocation - Maintenance in CO - Premium per half hour			AMTFS	SPTPM		90.31	35.73								
Entran	ce Cable															
	Virtual Collocation - Cable Installation Charge, per cable		-	AMTES	ESPCX	4.54	1,473.00		43.84							
COLLOCATIO	Virtual Collocation - Cable Support Structure, per cable N IN THE REMOTE SITE			AMTFS	ESPSX	4.54										
	al Remote Site Collocation		l		1	II	I		l .						l .	
i nysio	Physical Collocation in the Remote Site - Application Fee			CLORS	PE1RA		612.23		270.35							
	Cabinet Space in the Remote Site per Bay/ Rack			CLORS	PE1RB	154.59										
	Physical Collocation in the Remote Site - Security Access - Key			CLORS	PE1RD		23.28									
	Physical Collocation in the Remote Site - Space Availability Report															
l l	per Premises Requested			CLORS	PE1SR	I I	222.04									
							223.91									
	Physical Collocation in the Remote Site - Remote Site CLLI Code															
	Request, per CLLI Code Requested			CLORS	PE1RE		73.39									
	Request, per CLLI Code Requested Remote Site DLEC Data (BRSDD), per Compact Disk, per CO															
	Request, per CLLI Code Requested Remote Site DLEC Data (BRSDD), per Compact Disk, per CO Physical Collocation - Security Escort for Basic Time - normally			CLORS CLORS	PE1RE PE1RR		73.39 208.02	22.05								
	Request, per CLLI Code Requested Remote Site DLEC Data (BRSDD), per Compact Disk, per CO Physical Collocation - Security Escort for Basic Time - normally scheduled work, per half hour			CLORS	PE1RE		73.39	22.05								
	Request, per CLLI Code Requested Remote Site DLEC Data (BRSDD), per Compact Disk, per CO Physical Collocation - Security Escort for Basic Time - normally scheduled work, per half hour Physical Collocation - Security Escort for Overtime - outside of			CLORS CLORS	PE1RE PE1RR		73.39 208.02	22.05								
	Request, per CLLI Code Requested Remote Site DLEC Data (BRSDD), per Compact Disk, per CO Physical Collocation - Security Escort for Basic Time - normally scheduled work, per half hour			CLORS CLORS	PE1RE PE1RR		73.39 208.02	22.05								
	Request, per CLLI Code Requested Remote Site DLEC Data (BRSDD), per Compact Disk, per CO Physical Collocation - Security Escort for Basic Time - normally scheduled work, per half hour Physical Collocation - Security Escort for Overtime - outside of normally scheduled working hours on a scheduled work day, per			CLORS CLORS CLORS	PE1RE PE1RR PE1BT PE1OT		73.39 208.02 33.65									
	Request, per CLLI Code Requested Remote Site DLEC Data (BRSDD), per Compact Disk, per CO Physical Collocation - Security Escort for Basic Time - normally scheduled work, per half hour Physical Collocation - Security Escort for Overtime - outside of normally scheduled working hours on a scheduled work day, per half hour			CLORS CLORS CLORS	PE1RE PE1RR PE1BT		73.39 208.02 33.65									
Adjace	Request, per CLLI Code Requested Remote Site DLEC Data (BRSDD), per Compact Disk, per CO Physical Collocation - Security Escort for Basic Time - normally scheduled work, per half hour Physical Collocation - Security Escort for Overtime - outside of normally scheduled working hours on a scheduled work day, per half hour Physical Collocation - Security Escort for Premium Time - outside of scheduled work day, per half hour nt Remote Site Collocation			CLORS CLORS CLORS CLORS CLORS	PE1RE PE1RR PE1BT PE1OT PE1PT		73.39 208.02 33.65 44.63 55.62	28.89 35.73								
Adjace	Request, per CLLI Code Requested Remote Site DLEC Data (BRSDD), per Compact Disk, per CO Physical Collocation - Security Escort for Basic Time - normally scheduled work, per half hour Physical Collocation - Security Escort for Overtime - outside of normally scheduled working hours on a scheduled work day, per half hour Physical Collocation - Security Escort for Premium Time - outside of scheduled work day, per half hour			CLORS CLORS CLORS	PE1RE PE1RR PE1BT PE1OT		73.39 208.02 33.65 44.63	28.89								
Adjace	Request, per CLLI Code Requested Remote Site DLEC Data (BRSDD), per Compact Disk, per CO Physical Collocation - Security Escort for Basic Time - normally scheduled work, per half hour Physical Collocation - Security Escort for Overtime - outside of normally scheduled working hours on a scheduled work day, per half hour Physical Collocation - Security Escort for Premium Time - outside of scheduled work day, per half hour nt Remote Site Collocation Remote Site Collocation-Application Fee			CLORS CLORS CLORS CLORS CLORS CLORS CLORS	PE1RE PE1RR PE1BT PE1OT PE1PT PE1RU	240	73.39 208.02 33.65 44.63 55.62	28.89 35.73								
Adjace	Request, per CLLI Code Requested Remote Site DLEC Data (BRSDD), per Compact Disk, per CO Physical Collocation - Security Escort for Basic Time - normally scheduled work, per half hour Physical Collocation - Security Escort for Overtime - outside of normally scheduled working hours on a scheduled work day, per half hour Physical Collocation - Security Escort for Premium Time - outside of scheduled work day, per half hour nt Remote Site Collocation			CLORS CLORS CLORS CLORS CLORS	PE1RE PE1RR PE1BT PE1OT PE1PT	0.134	73.39 208.02 33.65 44.63 55.62	28.89 35.73								
Adjace	Request, per CLLI Code Requested Remote Site DLEC Data (BRSDD), per Compact Disk, per CO Physical Collocation - Security Escort for Basic Time - normally scheduled work, per half hour Physical Collocation - Security Escort for Overtime - outside of normally scheduled working hours on a scheduled work day, per half hour Physical Collocation - Security Escort for Premium Time - outside of scheduled work day, per half hour nt Remote Site Collocation Remote Site-Adjacent Collocation-Application Fee			CLORS CLORS CLORS CLORS CLORS CLORS CLORS CLORS	PE1RE PE1RR PE1BT PE1OT PE1PT PE1RU PE1RU	0.134	73.39 208.02 33.65 44.63 55.62	28.89 35.73								
	Request, per CLLI Code Requested Remote Site DLEC Data (BRSDD), per Compact Disk, per CO Physical Collocation - Security Escort for Basic Time - normally scheduled work, per half hour Physical Collocation - Security Escort for Overtime - outside of normally scheduled working hours on a scheduled work day, per half hour Physical Collocation - Security Escort for Premium Time - outside of scheduled work day, per half hour ent Remote Site Collocation Remote Site Collocation Remote Site-Adjacent Collocation - Real Estate, per square foot Remote Site-Adjacent Collocation - AC Power, per breaker amp	sary for	adjacer	CLORS OT PE1PT PE1RU PE1RT PE1RS	6.27	73.39 208.02 33.65 44.63 55.62	28.89 35.73 755.62									
NOTE:	Request, per CLLI Code Requested Remote Site DLEC Data (BRSDD), per Compact Disk, per CO Physical Collocation - Security Escort for Basic Time - normally scheduled work, per half hour Physical Collocation - Security Escort for Overtime - outside of normally scheduled working hours on a scheduled work day, per half hour Physical Collocation - Security Escort for Premium Time - outside of scheduled work day, per half hour nt Remote Site Collocation Remote Site-Adjacent Collocation-Application Fee	sary for	adjacer	CLORS T PE1PT PE1RU PE1RT PE1RS	6.27	73.39 208.02 33.65 44.63 55.62	28.89 35.73 755.62									
NOTE:	Request, per CLLI Code Requested Remote Site DLEC Data (BRSDD), per Compact Disk, per CO Physical Collocation - Security Escort for Basic Time - normally scheduled work, per half hour Physical Collocation - Security Escort for Overtime - outside of normally scheduled working hours on a scheduled work day, per half hour Physical Collocation - Security Escort for Premium Time - outside of scheduled work day, per half hour Int Remote Site Collocation Remote Site Collocation Remote Site-Adjacent Collocation - Real Estate, per square foot Remote Site-Adjacent Collocation - AC Power, per breaker amp If Security Escort and/or Add'l Engineering Fees become neces:	sary for	adjacer	CLORS T PE1PT PE1RU PE1RT PE1RS	6.27	73.39 208.02 33.65 44.63 55.62	28.89 35.73 755.62	270.35								
NOTE:	Request, per CLLI Code Requested Remote Site DLEC Data (BRSDD), per Compact Disk, per CO Physical Collocation - Security Escort for Basic Time - normally scheduled work, per half hour Physical Collocation - Security Escort for Overtime - outside of normally scheduled working hours on a scheduled work day, per half hour Physical Collocation - Security Escort for Premium Time - outside of scheduled work day, per half hour Int Remote Site Collocation Remote Site Collocation Remote Site-Adjacent Collocation-Application Fee Remote Site-Adjacent Collocation - Real Estate, per square foot Remote Site-Adjacent Collocation - AC Power, per breaker amp If Security Escort and/or Add'l Engineering Fees become neces: Remote Site Collocation Virtual Collocation in the Remote Site - Application Fee	sary for	adjacer	CLORS OT PE1PT PE1RU PE1RT PE1RS attion, the Part	6.27 ies will negotiate	73.39 208.02 33.65 44.63 55.62 755.62	28.89 35.73 755.62	270.35								
NOTE:	Request, per CLLI Code Requested Remote Site DLEC Data (BRSDD), per Compact Disk, per CO Physical Collocation - Security Escort for Basic Time - normally scheduled work, per half hour Physical Collocation - Security Escort for Overtime - outside of normally scheduled working hours on a scheduled work day, per half hour Physical Collocation - Security Escort for Premium Time - outside of scheduled work day, per half hour nt Remote Site Collocation Remote Site Adjacent Collocation-Application Fee Remote Site-Adjacent Collocation - Real Estate, per square foot Remote Site-Adjacent Collocation - AC Power, per breaker amp If Security Escort and/or Add'l Engineering Fees become neces: Remote Site Collocation Virtual Collocation in the Remote Site - Application Fee Virtual Collocation in the Remote Site - Per Bay/Rack of Space	sary for	adjacer	CLORS OT PE1PT PE1RU PE1RT PE1RS ation, the Part	6.27	73.39 208.02 33.65 44.63 55.62 755.62	28.89 35.73 755.62	270.35								
NOTE:	Request, per CLLI Code Requested Remote Site DLEC Data (BRSDD), per Compact Disk, per CO Physical Collocation - Security Escort for Basic Time - normally scheduled work, per half hour Physical Collocation - Security Escort for Overtime - outside of normally scheduled working hours on a scheduled work day, per half hour Physical Collocation - Security Escort for Premium Time - outside of scheduled work day, per half hour Physical Collocation - Security Escort for Premium Time - outside of scheduled work day, per half hour Int Remote Site Collocation Remote Site -Adjacent Collocation-Application Fee Remote Site-Adjacent Collocation - Real Estate, per square foot Remote Site-Adjacent Collocation - AC Power, per breaker amp If Security Escort and/or Add'l Engineering Fees become neces: Remote Site Collocation Virtual Collocation in the Remote Site - Application Fee Virtual Collocation in the Remote Site - Per Bay/Rack of Space Virtual Collocation in the Remote Site - Space Availability Report	sary for	adjacer	CLORS CLORS CLORS CLORS CLORS CLORS CLORS CLORS CLORS CLORS CLORS CLORS CLORS VEIRS VEIRS	PE1RE PE1RR PE1BT PE1OT PE1PT PE1RU PE1RT PE1RS ation, the Part VE1RB	6.27 ies will negotiate	73.39 208.02 33.65 44.63 55.62 755.62 e appropriate ra	28.89 35.73 755.62	270.35							
NOTE:	Request, per CLLI Code Requested Remote Site DLEC Data (BRSDD), per Compact Disk, per CO Physical Collocation - Security Escort for Basic Time - normally scheduled work, per half hour Physical Collocation - Security Escort for Overtime - outside of normally scheduled working hours on a scheduled work day, per half hour Physical Collocation - Security Escort for Premium Time - outside of scheduled work day, per half hour nt Remote Site Collocation Remote Site Adjacent Collocation-Application Fee Remote Site-Adjacent Collocation - Real Estate, per square foot Remote Site-Adjacent Collocation - AC Power, per breaker amp If Security Escort and/or Add'l Engineering Fees become neces: Remote Site Collocation Virtual Collocation in the Remote Site - Application Fee Virtual Collocation in the Remote Site - Per Bay/Rack of Space	sary for	adjacer	CLORS OT PE1PT PE1RU PE1RT PE1RS attion, the Part	6.27 ies will negotiate	73.39 208.02 33.65 44.63 55.62 755.62	28.89 35.73 755.62	270.35								

COLLOCAT	TION - Florida												Att: 4 Exh: B			
CATEGORY	RATE ELEMENTS	Interim	Zone	BCS	usoc			RATES(\$)				Svc Order Submitted Manually per LSR		Charge -	Incremental Charge - Manual Svc Order vs. Electronic- Disc 1st	Charge -
						Rec	Nonrec	urring	Nonrecurring	Disconnect		1	oss	Rates(\$)		
						Rec	First	Add'l	First	Add'l	SOMEC	SOMAN	SOMAN	SOMAN	SOMAN	SOMAN
ADJACENT CO	OLLOCATION	Î	1													
	Adjacent Collocation - Space Charge per Sq. Ft.			CLOAC	PE1JA	0.1666										ĺ
	Adjacent Collocation - Electrical Facility Charge per Linear Ft.			CLOAC	PE1JC	4.62										
	Adjacent Collocation - 2-Wire Cross-Connects			UEANL,UEQ,UEA,U CL, UAL, UHL, UDN	PE1JE	0.0194	7.32	5.37	4.58	2.71						
	Adjacent Collocation - 4-Wire Cross-Connects				PE1JF	0.0388	8.00	5.75	5.00	2.69						
	Adjacent Collocation - DS1 Cross-Connects			USL	PE1JG	0.3708	7.88	6.26	1.35	0.9915						
	Adjacent Collocation - DS3 Cross-Connects			UE3	PE1JH	4.14	32.40	31.03	11.15	10.98						
	Adjacent Collocation - 2-Fiber Cross-Connect			CLOAC	PE1JJ	1.70	28.26	25.85	13.78	11.01						
	Adjacent Collocation - 4-Fiber Cross-Connect			CLOAC	PE1JK	3.33	37.92	35.51	18.20	15.44						
	Adjacent Collocation - Application Fee			CLOAC	PE1JB		2,763.00		1.02							
	Adjacent Collocation - 120V, Single Phase Standby Power Rate per AC Breaker Amp			CLOAC	PE1JL	5.26										
	Adjacent Collocation - 240V, Single Phase Standby Power Rate per AC Breaker Amp			CLOAC	PE1JM	10.53										
	Adjacent Collocation - 120V, Three Phase Standby Power Rate per AC Breaker Amp			CLOAC	PE1JN	15.80										
	Adjacent Collocation - 277V, Three Phase Standby Power Rate per AC Breaker Amp			CLOAC	PE1JO	36.47										
	Adjacent Collocation - Cable Support Structure per Entrance Cable			CLOAC	PE1JP	5.19										

CATEGORY	FION - Georgia										Svc Order Submitted	Svc Order	Att: 4 Exh: B	Incremental	Incremental	Incremental
	RATE ELEMENTS	Interim	Zone	BCS	usoc	,	Nonrec	RATES(\$)	Nonrecurring	Disconnect	Elec per LSR	Manually per LSR	Charge - Manual Svc Order vs. Electronic- 1st	Charge - Manual Svc Order vs. Electronic- Add'I	Charge - Manual Svc Order vs. Electronic- Disc 1st	Charge - Manual Svc Order vs. Electronic- Disc Add'l
						Rec	First	Add'l	First	Add'l	SOMEC	SOMAN	SOMAN	SOMAN	SOMAN	SOMAN
							101	71441	101	71441	0020	00	00	00	00	00
PHYSICAL CO																
Applica																
	Physical Collocation - Initial Application Fee			CLO	PE1BA		1,284.72		0.59							
\vdash	Physical Collocation - Subsequent Application Fee			CLO	PE1CA		1,084.41		0.59							
	Physical Collocation - Co-Carrier Cross Connects/Direct Connect,			01.0	PE1DT		500.40									
	Application Fee, per application Physical Collocation Administrative Only - Application Fee		-	CLO CLO	PE1BL		583.18 740.83				1					
	Physical Collocation - Application Cost, Simple Augment			CLO	PE1KS		594.05		1.21							
	Physical Collocation - Application Cost, Minor Augment			CLO	PE1KM		832.95		1.21							
	Physical Collocation - Application Cost, Intermediate Augment			CLO	PE1K1		1,057.00		1.21							
	Physical Collocation - Application Cost - Major Augment			CLO	PE1KJ		2,408.00		1.21							
Space	Preparation															
oxdot	Physical Collocation - Floor Space, per sq feet			CLO	PE1PJ	4.71	,									
	Physical Collocation - Space Enclosure, welded wire, first 50			01.0	DEADY											
\vdash	square feet Physical Collocation - Space enclosure, welded wire, first 100		-	CLO	PE1BX	144.71			-		-					
	square feet			CLO	PE1BW	167.00										
	Physical Collocation - Space enclosure, welded wire, each			OLO	LIDW	107.00										
	additional 50 square feet			CLO	PE1CW	16.38										
	Physical Collocation - Space Preparation - C.O. Modification per															
	square ft.			CLO	PE1SK	2.10										
	Physical Collocation - Space Preparation, Common Systems Modifications-Cageless, per square foot			CLO	PE1SL	2.27										
	Physical Collocation - Space Preparation - Common Systems															
	Modifications-Caged, per cage			CLO	PE1SM	77.24										
	Physical Collocation - Space Preparation - Firm Order Processing			CLO	PE1SJ		140.96									
-	Physical Collocation - Space Preparation - Firm Order Processing Physical Collocation - Space Availability Report, per Central Office			CLO	PETOJ		140.96									
	Requested			CLO	PE1SR		248.50									
Power	•															
	Physical Collocation - Power, -48V DC Power - per Fused Amp															
	Requested			CLO	PE1PL	4.84										
	Physical Collocation - Power, 120V AC Power, Single Phase, per Breaker Amp			CLO	PE1FB	5.16										
	Physical Collocation - Power, 240V AC Power, Single Phase, per															
	Breaker Amp			CLO	PE1FD	10.34										
	Physical Collocation - Power, 120V AC Power, Three Phase, per			01.0	PE1FE	45.50										
	Breaker Amp Physical Collocation - Power, 277V AC Power, Three Phase, per			CLO	PE1FE	15.50										
	Breaker Amp			CLO	PE1FG	35.79										
	Physical Collocation - Power - DC power using a CLEC BDFB, per			020		00.70										
	Used Amp			CLO	PE1PW	6.45			<u> </u>							
	Physical Collocation - Power, -48V DC Power using a CLEC															
\vdash	BDFB - per Fused Amp Requested			CLO	PE1PX	4.31					ļ					
$\vdash \vdash \vdash$	Physical Collocation-Physical Meter Reading Expense			CLO	PE1FL	5.00					<u> </u>					
\vdash	Physical Collocation - Power - DC power, per Used Amp		-	CLO	PE1FN	7.24			 		1					
	Physical Collocation-Additional Meter Reading Trip Charge, per Central Office per Occurrence			CLO	PE1FM]	15.00									
Cross	Connects (Cross Connects, Co-Carrier Cross Connects, and Por	ts)	L	1020	p = 11 W	1	10.00		1					ı		
1.300		,		UEANL,UEQ,												
				UNCNX, UEA, UCL, UAL, UHL, UDN,												
<u> </u>	Physical Collocation - 2-wire cross-connect, loop, provisioning		<u></u>	UNCVX	PE1P2	0.0202								<u></u>		
	Physical Collocation - 4-wire cross-connect, loop, provisioning			UEA, UHL, UNCVX, UNCDX, UCL, UDL	PE1P4	0.0403										
				WDS1L, WDS1S, UXTD1, ULDD1, USLEL, UNLD1,												
	Physical Collocation -DS1 Cross-Connect for Physical			U1TD1, UNC1X, UEPSR, UEPSB, UEPSE, UEPSP, USL, UEPEX,												

COLLOCAT	ION - Georgia												Att: 4 Exh: B			
CATEGORY	RATE ELEMENTS	Interim	Zone	BCS	usoc		···	RATES(\$)	I.i.		Svc Order Submitted Elec per LSR		Incremental Charge - Manual Svc Order vs. Electronic- 1st	Incremental Charge - Manual Svc Order vs. Electronic- Add'l	Incremental Charge - Manual Svc Order vs. Electronic- Disc 1st	Incremental Charge - Manual Svc Order vs. Electronic- Disc Add'l
						Rec	Nonrec		Nonrecurring		001150			Rates(\$)		
				LIEO LIATRO		ļ .	First	Add'l	First	Add'l	SOMEC	SOMAN	SOMAN	SOMAN	SOMAN	SOMAN
	Physical Collocation - DS3 Cross-Connect, provisioning			UE3, U1TD3, UXTD3, UXTS1, UNC3X, UNCSX, ULDD3, U1TS1, ULDS1, UNLD3, UEPEX, UEPDX, UEPSR, UEPSB, UEPSE, UEPSP	PE1P3	4.15										
	Physical Collocation - 2-Fiber Cross-Connect			CLO, ULDO3, ULD12, ULD48, U1TO3, U1T12, U1T48, UDLO3, UDL12, UDF	PE1F2	1.76										
	Physical Collocation - 4-Fiber Cross-Connect			ULDO3, ULD12, ULD48, U1TO3, U1T12, U1T48, UDLO3, UDL12, UDF, UDFCX	PE1F4	3.38										
	Physical Collocation - Co-Carrier Cross Connects/Direct Connect - Fiber Cable Support Structure, per linear foot, per cable.			CLO	PE1ES	0.001										
	Physical Collocation - Co-Carrier Cross Connect/Direct Connect - Copper/Coax Cable Support Structure, per linear foot, per cable.			CLO	PE1DS	0.0015										
	Physical Collocation 2-Wire Cross Connect, Port			UEPSR, UEPSP, UEPSE, UEPSB, UEPSX, UEP2C	PE1R2	0.0202										
Security	Physical Collocation 4-Wire Cross Connect, Port			UEPEX, UEPDD	PE1R4	0.0403										
Security	Physical Collocation - Security Escort for Basic Time - normally scheduled work, per half hour			CLO	PE1BT		16.51	10.82								
	Physical Collocation - Security Escort for Overtime - outside of normally scheduled working hours on a scheduled work day, per half hour			CLO	PE1OT		21.90	14.17								
	Physical Collocation - Security Escort for Premium Time - outside of scheduled work day, per half hour			CLO	PE1PT		27.29	17.53								
	Physical Collocation - Security Access System - Security System per Central Office, per Sq. Ft.			CLO	PE1AY	0.011										
	Physical Collocation -Security Access System - New Card Activation, per Card Activation (First), per State			CLO	PE1A1		21.98									
	Physical Collocation - Security Access System - New Access Card Deactivation, per Card			CLO	PE1A4		8.72	8.72								
	Physical Collocation-Security Access System-Administrative Change, existing Access Card, per Request, per State, per Card			CLO	PE1AA		5.37									
1	Physical Collocation - Security Access System - Replace Lost or			CLO	PE1AR		16.99									
	Stolen Card, per Card Physical Collocation - Security Access - Initial Key, per Key			CLO	PE1AK PE1AK	 	13.19									
	Physical Collocation - Security Access - Key, Replace Lost or Stolen Key, per Key			CLO	PE1AL		13.19									
CFA						<u> </u>										
	Physical Collocation - CFA Information Resend Request, per premises, per arrangement, per request			CLO	PE1C9		77.42									
	Records - Note: The rates in the First & Additional columns will a	ctually b				respectively	= 40	0 (==								
	Physical Collocation - Cable Records, per request Physical Collocation, Cable Records, VG/DS0 Cable, per cable			CLO	PE1CR			S 477.59	125.63							
	record (maximum 3600 records) Physical Collocation, Cable Records, VG/DS0 Cable, per each			CLO	PE1CD PE1CO		317.29		177.60							
- -	100 pair Physical Collocation, Cable Records, DS1, per T1 TIE			CLO CLO	PE1CO PE1C1	+ +	4.47 2.22		5.29 2.62							
	Physical Collocation, Cable Records, DS3, per T3 TIE			CLO	PE1C3		7.76		9.18							
	Physical Collocation - Cable Records, Fiber Cable, per cable			01.0	DE40D		00.07		70.10							
	record (maximum 99 records) Physical Collocation, Cable Records,CAT5/RJ45			CLO CLO	PE1CB PE1C5		83.37 2.22		73.49 2.62							
				-						•	•			•		

COLLOCAT	ION - Georgia												Att: 4 Exh: B			-
CATEGORY	RATE ELEMENTS	Interim	Zone	BCS	usoc			RATES(\$)				Svc Order Submitted Manually per LSR	Incremental Charge - Manual Svc Order vs. Electronic- 1st	Incremental Charge - Manual Svc Order vs. Electronic- Add'I	Incremental Charge - Manual Svc Order vs. Electronic- Disc 1st	Incremental Charge - Manual Svc Order vs. Electronic- Disc Add'l
						Rec	Nonrec		Nonrecurring					Rates(\$)		
V(1-41	to Physical						First	Add'l	First	Add'l	SOMEC	SOMAN	SOMAN	SOMAN	SOMAN	SOMAN
Virtuai	Physical Collocation - Virtual to Physical Collocation Relocation,		1	1	1				1	1	1	1				
	per Voice Grade Circuit			CLO	PE1BV		33.00									i .
	Physical Collocation - Virtual to Physical Collocation Relocation,			020			00.00									
	per DSO Circuit			CLO	PE1BO		33.00									l
	Physical Collocation - Virtual to Physical Collocation Relocation,			0.0	DE 4 D 4		50.00									ĺ
-	per DS1 Circuit Physical Collocation - Virtual to Physical Collocation Relocation,			CLO	PE1B1	-	52.00									
	per DS3 Circuit			CLO	PE1B3		52.00									i
	Physical Collocation - Virtual to Physical Collocation In-Place, Per			020	. 2.20		02.00									
	Voice Grade Circuit			CLO	PE1BR		22.59									İ
	Physical Collocation Virtual to Physical Collocation In-Place, Per															i
-	DSO Circuit			CLO	PE1BP		22.59									+
	Physical Collocation - Virtual to Physical Collocation In-Place, Per DS1 Circuit			CLO	PE1BS		32.85					1				i
	Physical Collocation - Virtual to Physical Collocation In-Place, per		1	OLO .	LIDO		32.03				1					
	DS3 Circuit			CLO	PE1BE		32.85			<u> </u>	<u> </u>	<u> </u>				<u> </u>
Entran	ce Cable								_							
	Physical Collocation - Fiber Cable Installation, Pricing, non-															ĺ
-	recurring charge, per Entrance Cable Physical Collocation - Fiber Cable Support Structure, per Entrance			CLO	PE1BD		736.20		21.49							
	Cable			CLO	PE1PM	7.37										ĺ
	Physical Collocation, Entrance Cable Support Structure, Copper,			OLO) E w	7.07										
	per each 100 pairs or fraction thereof (CO Manhole to Collocation															ĺ
	Space)			CLO	PE1EE	0.2686										
	Physical Collocation, Entrance Cable Installation, Copper, per			0.0	55455		==									1
	Cable (CO Manhole to Collocation Space)			CLO	PE1EF	-	754.41		21.49							
	Physical Collocation, Entrance Cable Installation, Copper, per each															ĺ
	100 pairs or fraction thereof (CO Manhole to Collocation Space)			CLO	PE1EG		9.11									ĺ
	Physical Collocation - Fiber Entrance Cable Installation, per Fiber			CLO	PE1ED		3.90									
VIRTUAL COLI																i
Applica	Virtual Collocation - Application Fee			AMTFS	EAF	1	608.92		0.59	1						
	Virtual Collocation - Co-Carrier Cross Connects/Direct Connect,			7 GWITT O	L/11		000.32		0.00							
	Application Fee, per application			AMTFS	VE1CA		583.18									1
	Virtual Collocation Administrative Only - Application Fee			AMTFS	VE1AF		609.52									ĺ
	Preparation			AMTFS	ESPVX	4.71			1	ı			1	1	1	1
Power	Virtual Collocation - Floor Space, per sq. ft.			AMIFS	ESPVX	4.71			1							1
i ower	Virtual Collocation - Power, per fused amp			AMTFS	ESPAX	4.84										
Cross	Connects (Cross Connects, Co-Carrier Cross Connects, and Por	rts)					1		•	•						
				UEANL, UEA, UDN,												i
				UAL, UHL, UCL,								1				i
	Virtual Collocation - 2-wire cross-connect, loop, provisioning			UEQ, UNCVX, UNCDX, UNCNX	UEAC2	0.0192						1				i
	virtual Collocation - 2-wire cross-connect, loop, provisioning		-	UEA, UHL, UCL,	UEAU2	0.0192			+		+					
				UDL, UNCVX,								1				i
	Virtual Collocation - 4-wire cross-connect, loop, provisioning		<u> </u>	UNCDX	UEAC4	0.0385										
l T				ULR, UXTD1,								1				1
				UNC1X, ULDD1, U1TD1, USLEL.												ĺ
	Virtual collocation - Special Access & UNE, cross-connect per			UNLD1, USLEL, UNLD1, USL,												ĺ
	DS1			UEPEX, UEPDX	CNC1X	0.3807						1				i
				USL, UE3, U1TD3,					1		Ì					
				UXTS1, UXTD3,								1				i
				UNC3X, UNCSX,								1				i
	Virtual collocation - Special Access & UNE, cross-connect per			ULDD3, U1TS1, ULDS1, UDLSX,												ĺ
	DS3			UNLD3, XDEST	CND3X	4.15						1				i
	1000		1	0.1200, ADEO1	5.1D5X	7.10			1	1	1					

COLLOCAT	FION - Georgia												Att: 4 Exh: B			
CATEGORY	RATE ELEMENTS	Interim	Zone	BCS	usoc			RATES(\$)			Svc Order Submitted Elec per LSR	Svc Order Submitted Manually per LSR	Incremental Charge - Manual Svc Order vs. Electronic- 1st	Incremental Charge - Manual Svc Order vs. Electronic- Add'I	Incremental Charge - Manual Svc Order vs. Electronic- Disc 1st	Incremental Charge - Manual Svc Order vs. Electronic- Disc Add'l
1						1	Names		Managarinia	Discourant	ļ		220	Detec(f)		
<u> </u>						Rec	Nonrec First		Nonrecurring		COMEC	SOMAN	SOMAN	Rates(\$) SOMAN	SOMAN	SOMAN
-		1	-				FIISt	Add'l	First	Add'l	SUMEC	SUMAN	SUMAN	SUMAN	SUMAN	SUMAN
	Virtual Collocation - 2-Fiber Cross Connects			UDL12, UDLO3, U1T48, U1T12, U1TO3, ULDO3, ULD12, ULD48, UDF	CNC2F	1.76										
	Vistoral Callegration of Filter Course Connection			UDL12, UDLO3, U1T48, U1T12, U1TO3, ULDO3, ULD12, ULD48, UDF	CNICAE	2.52										
	Virtual Collocation - 4-Fiber Cross Connects		-	ULD12, ULD48, UDF	CNC4F	3.53										
	Virtual Collocation - Co-Carrier Cross Connects/Direct Connect - Fiber Cable Support Structure, per linear foot, per cable			AMTFS	VE1CB	0.001										
	Virtual Collocation - Co-Carrier Cross Connects/Direct Connect - Copper/Coax Cable Support Structure, per linear foot, per cable			AMTFS	VE1CD	0.0015										
				UEPSX, UEPSB, UEPSE, UEPSP,												
ı l	Virtual Collocation 2-Wire Cross Connect, Port	1		UEPSE, UEPSP, UEPSR, UEP2C	VE1R2	0.0192										
	Virtual Collocation 4-Wire Cross Connect, Port			UEPDD, UEPEX	VE1R4	0.0385										
CFA		1		, ,		,	· ·					1				
	Virtual Collocation - CFA Information Resend Request, per				VE40D		77.40									
Cabla	Premises, per Arrangement, per request Records - Note: The rates in the First & Additional columns will a	esteraller b	a billad	AMTFS	VE1QR	amaatii sabs	77.42									
Cable	Virtual Collocation Cable Records - per request	ictually b	be billed	AMTFS	VE1BA	Spectively	I 742.92	S 477.59	125.63	1				1		
	Virtual Collocation Cable Records - VG/DS0 Cable, per cable			711111110	VEIDA	ľ	1 142.02	0 411.00	120.00		1					
	record			AMTFS	VE1BB		317.29		177.60							
	Virtual Collocation Cable Records - VG/DS0 Cable, per each 100 pair			AMTFS	VE1BC		4.47		5.29							
	Virtual Collocation Cable Records - DS1, per T1TIE			AMTFS	VE1BD		2.22		2.62							
	Virtual Collocation Cable Records - DS3, per T3TIE			AMTFS	VE1BE		7.76		9.18							
	Virtual Collocation Cable Records - Fiber Cable, per 99 fiber records			AMTFS	VE1BF		83.37		73.49							
	Virtual Collocation Cable Records - CAT 5/RJ45	1		AMTFS	VE1B5		2.22		2.62							
Securi						1								L		
	Virtual collocation - Security escort, basic time, normally scheduled work hours			AMTFS	SPTBX		16.51	10.82								
	Virtual collocation - Security escort, overtime, outside of normally				SPTOX											
	scheduled work hours on a normal working day Virtual collocation - Security escort, premium time, outside of a scheduled work day			AMTFS AMTFS	SPTDX		21.90	14.17								
Mainte	nance															
	Virtual collocation - Maintenance in CO - Basic, per half hour			AMTFS	CTRLX		26.52	10.82							·	
	Virtual collocation - Maintenance in CO - Overtime, per half hour			AMTFS	SPTOM		35.41	14.17								
	Virtual collocation - Maintenance in CO - Premium per half hour			AMTFS	SPTPM		44.30	17.53								
Entran	nce Cable		_		E000::											
	Virtual Collocation - Cable Installation Charge, per cable	1		AMTFS AMTFS	ESPCX ESPSX	7.74	736.20		21.49							
	Virtual Collocation - Cable Support Structure, per cable Virtual Collocation, Entrance Cable Support Structure, Copper, per			AWIFO	LOFOA	7.74										
	each 100 pairs or fraction thereof (CO Manhole to Frame) Virtual Collocation, Entrance Cable Installation, Copper, per Cable			AMTFS	VE1EE	0.235										
	(CO Manhole to Frame) Virtual Collocation, Entrance Cable Installation, Copper, per each			AMTFS	VE1EF		754.41		21.49							
COLLOCATIO	100 pairs or fraction thereof (CO Manhole to Frame) N IN THE REMOTE SITE			AMTFS	VE1EG		9.11									
	cal Remote Site Collocation	•			•								•		•	•
	Physical Collocation in the Remote Site - Application Fee			CLORS	PE1RA		300.31		132.49							
	Cabinet Space in the Remote Site per Bay/ Rack	ļ		CLORS	PE1RB	148.11										
	Physical Collocation in the Remote Site - Security Access - Key			CLORS	PE1RD		13.19									

COLLOCA.	TION - Georgia												Att: 4 Exh: B			
CATEGORY	RATE ELEMENTS	Interim	Zone	BCS	USOC			RATES(\$)			Svc Order Submitted Elec per LSR	Manually	Incremental Charge - Manual Svc Order vs. Electronic- 1st	Charge - Manual Svc Order vs. Electronic- Add'l	Incremental Charge - Manual Svc Order vs. Electronic- Disc 1st	Incremental Charge - Manual Svc Order vs. Electronic- Disc Add'l
						Rec	Nonrec		Nonrecurring					Rates(\$)		
							First	Add'l	First	Add'l	SOMEC	SOMAN	SOMAN	SOMAN	SOMAN	SOMAN
	Physical Collocation in the Remote Site - Space Availability Report per Premises Requested			CLORS	PE1SR		109.83									
	Physical Collocation in the Remote Site - Remote Site CLLI Code Request, per CLLI Code Requested			CLORS	PE1RE		36.00									
	Remote Site DLEC Data (BRSDD), per Compact Disk, per CO			CLORS	PE1RR	 	116.71				1					1
	Physical Collocation - Security Escort for Basic Time - normally scheduled work, per half hour			CLORS	PE1BT		16.51	10.82								
	Physical Collocation - Security Escort for Overtime - outside of normally scheduled working hours on a scheduled work day, per half hour			CLORS	PE1OT		21.90	14.17								
	Physical Collocation - Security Escort for Premium Time - outside of scheduled work day, per half hour			CLORS	PE1PT		27.29	17.53								
Adiac	ent Remote Site Collocation			OLONO		1	27.20	17.00	l .		1		l .	1	1	
1,	Remote Site-Adjacent Collocation-Application Fee			CLORS	PE1RU		755.62	755.62								
	Remote Site-Adjacent Collocation - Real Estate, per square foot			CLORS	PE1RT	0.134										
	Remote Site-Adjacent Collocation - AC Power, per breaker amp			CLORS	PE1RS	6.27										
NOTE	: If Security Escort and/or Add'l Engineering Fees become necess	sarv for a	adiace				appropriate ra	ites.			1					
	I Remote Site Collocation	,	,													
	Virtual Collocation in the Remote Site - Application Fee			VE1RS	VE1RB		300.31		132.49							
	Virtual Collocation in the Remote Site - Per Bay/Rack of Space			VE1RS	VE1RC	148.11										
	Virtual Collocation in the Remote Site - Space Availability Report per Premises requested			VE1RS	VE1RR		109.83									
	Virtual Collocation in the Remote Site - Remote Site CLLI Code Request, per CLLI Code Requested			VE1RS	VE1RL		36.00									
ADJACENT C	OLLOCATION															1
	Adjacent Collocation - Space Charge per Sq. Ft.			CLOAC	PE1JA	0.1725										
	Adjacent Collocation - Electrical Facility Charge per Linear Ft.			CLOAC	PE1JC	4.12										
	Adjacent Collocation - 2-Wire Cross-Connects			UEANL,UEQ,UEA,U CL, UAL, UHL, UDN		0.0176										
	Adjacent Collocation - 4-Wire Cross-Connects			UEA,UHL,UDL,UCL		0.0353			-					-	-	
	Adjacent Collocation - DS1 Cross-Connects		-	USL UE3	PE1JG PE1JH	0.3686 4.83			1		<u> </u>		-	 	 	
	Adjacent Collocation - DS3 Cross-Connects Adjacent Collocation - 2-Fiber Cross-Connect			CLOAC	PE1JH PE1JJ	4.83 1.69			-		-		-			
1	Adjacent Collocation - 2-Fiber Cross-Connect Adjacent Collocation - 4-Fiber Cross-Connect			CLOAC	PE1JK	3.31			1		<u> </u>			1	1	
- 	Adjacent Collocation - 4-Fiber Closs-Connect Adjacent Collocation - Application Fee			CLOAC	PE1JB	5.51	1.380.83		0.50		 			 	 	
	Adjacent Collocation - 120V, Single Phase Standby Power Rate					F 10	.,500.00		0.50							
	per AC Breaker Amp Adjacent Collocation - 240V, Single Phase Standby Power Rate			CLOAC	PE1JL	5.16										
	per AC Breaker Amp Adjacent Collocation - 120V, Three Phase Standby Power Rate			CLOAC	PE1JM	10.34										
	per AC Breaker Amp Adjacent Collocation - 277V, Three Phase Standby Power Rate per AC Breaker Amp			CLOAC	PE1JN PE1JO	15.50 35.79										
	Adjacent Collocation - 240V, Three Phase Standby Power Rate per AC Breaker Amp			CLOAC	PE1JD	35.79										
	per AC Dreaker Amp		1	OLOAC	LE IND	35.79			1	1	<u> </u>	1	l .	·	·	

COLLOCAT	ION - Kentucky												Att: 4 Exh: B			
CATEGORY	RATE ELEMENTS	Interim	Zone	BCS	usoc			RATES(\$)			Svc Order Submitted Elec per LSR	Svc Order Submitted Manually per LSR	Att: 4 EXN: B Incremental Charge - Manual Svc Order vs. Electronic- 1st	Incremental Charge - Manual Svc Order vs. Electronic- Add'l	Incremental Charge - Manual Svc Order vs. Electronic- Disc 1st	Incremental Charge - Manual Svc Order vs. Electronic- Disc Add'l
							Nonre	currina	Nonrecurring	Disconnect			oss	Rates(\$)		L
						Rec	First	Add'l	First	Add'l	SOMEC	SOMAN	SOMAN	SOMAN	SOMAN	SOMAN
DI IVOIO II DO																
PHYSICAL CO Applica						l l		l		l						L
Арріісе	Physical Collocation - Initial Application Fee			CLO	PE1BA		3,773.54		1.01							
	Physical Collocation - Subsequent Application Fee			CLO	PE1CA		3,145.35		1.01							
	Physical Collocation - Co-Carrier Cross Connects/Direct Connect,			CLO	PE1DT		584.20									ĺ
	Application Fee, per application Physical Collocation Administrative Only - Application Fee			CLO	PE1BL		742.12									
	Physical Collocation - Application Cost, Simple Augment			CLO	PE1KS		594.98		1.21							
	Physical Collocation - Application Cost, Minor Augment			CLO	PE1KM		834.26		1.21							
	Physical Collocation - Application Cost, Intermediate Augment Physical Collocation - Application Cost - Major Augment			CLO CLO	PE1K1 PE1KJ		1,059.00 2,412.00		1.21							—
Space	Preparation			CLO	I L III		2,412.00	l .	1.21	l .	l					
	Physical Collocation - Floor Space, per sq feet			CLO	PE1PJ	7.99										
	Physical Collocation - Space Enclosure, welded wire, first 50 square feet			CLO	PE1BX	166.83										
	Physical Collocation - Space enclosure, welded wire, first 100 square feet			CLO	PE1BW	184.97										
	Physical Collocation - Space enclosure, welded wire, each additional 50 square feet			CLO	PE1CW	18.14										
	Physical Collocation - Space Preparation - C.O. Modification per square ft.			CLO	PE1SK	2.32										
	Physical Collocation - Space Preparation, Common Systems Modifications-Cageless, per square foot			CLO	PE1SL	3.26										
	Physical Collocation - Space Preparation - Common Systems Modifications-Caged, per cage			CLO	PE1SM	110.57										
	Physical Collocation - Space Preparation - Firm Order Processing Physical Collocation - Space Availability Report, per Central Office			CLO	PE1SJ		1,206.07									
Power	Requested			CLO	PE1SR		2,158.67									<u> </u>
i owei	Physical Collocation - Power, -48V DC Power - per Fused Amp Requested			CLO	PE1PL	8.06										
	Physical Collocation - Power, 120V AC Power, Single Phase, per Breaker Amp			CLO	PE1FB	5.44										
	Physical Collocation - Power, 240V AC Power, Single Phase, per Breaker Amp			CLO	PE1FD	10.88										
	Physical Collocation - Power, 120V AC Power, Three Phase, per Breaker Amp			CLO	PE1FE	16.32										
	Physical Collocation - Power, 277V AC Power, Three Phase, per Breaker Amp			CLO	PE1FG	37.68										
Cross	Connects (Cross Connects, Co-Carrier Cross Connects, and Por	ts)		OLO	ILIIO	07.00			1		l .					
	Physical Collocation - 2-wire cross-connect, loop, provisioning			UEANL,UEQ, UNCNX, UEA, UCL, UAL, UHL, UDN, UNCVX	PE1P2	0.0333	24.68	23.68	12.14	10.95						
				UEA, UHL, UNCVX,	PE1P2				12.14							
	Physical Collocation - 4-wire cross-connect, loop, provisioning			UNCDX, UCL, UDL WDS1L, WDS1S, UXTD1, ULDD1, USLEL, UNLD1, U1TD1, UNC1X, UEPSR, UEPSB, UEPSE, UEPSP,	PE1P4	0.0665	24.88	23.82	12./7	11.46						
	Physical Collocation -DS1 Cross-Connect for Physical Collocation, provisioning			USL, UEPEX, UEPDX UE3, U1TD3,	PE1P1	1.48	44.23	31.98	12.81	11.57						
	Physical Collocation - DS3 Cross-Connect, provisioning			UXTD3, UXTS1, UNC3X, UNCSX, ULDD3, U1TS1, ULDS1, UNLD3, UEPEX, UEPDX, UEPSR, UEPSB, UEPSE, UEPSP	PE1P3	18.89	41.93	30.51	14.75	11.83						

COLLOCAT	ION - Kentucky												Att: 4 Exh: B			
CATEGORY	RATE ELEMENTS	Interim	Zone	BCS	USOC			RATES(\$)			Svc Order Submitted Elec per LSR		Incremental Charge - Manual Svc Order vs. Electronic- 1st	Incremental Charge - Manual Svc Order vs. Electronic- Add'I	Incremental Charge - Manual Svc Order vs. Electronic- Disc 1st	Incremental Charge - Manual Svc Order vs. Electronic- Disc Add'l
			<u> </u>			Rec	Nonrec		Nonrecurring			SOMAN	SOMAN	Rates(\$)	SOMAN	SOMAN
	Physical Collocation - 2-Fiber Cross-Connect			CLO, ULDO3, ULD12, ULD48, U1TO3, U1T12, U1T48, UDLO3, UDL12, UDF	PE1F2	3.75	First 41.93	Add'I 30.51	First 14.76	Add'I	SOMEC	SUMAN	SUMAN	SOMAN	SOMAN	SOMAN
				ULDO3, ULD12, ULD48, U1TO3, U1T12, U1T48, UDLO3, UDL12,												
	Physical Collocation - 4-Fiber Cross-Connect			UDF, UDFCX	PE1F4	6.65	51.29	39.87	19.41	16.49						
	Physical Collocation - Co-Carrier Cross Connects/Direct Connect - Fiber Cable Support Structure, per linear foot, per cable.			CLO	PE1ES	0.0012										
	Physical Collocation - Co-Carrier Cross Connect/Direct Connect - Copper/Coax Cable Support Structure, per linear foot, per cable.			CLO UEPSR, UEPSP,	PE1DS	0.0018										
	Physical Collocation 2-Wire Cross Connect, Port			UEPSE, UEPSB, UEPSX, UEP2C	PE1R2	0.0333	24.68	23.68	12.14	10.95						
 	Physical Collocation 2-Wire Cross Connect, Port Physical Collocation 4-Wire Cross Connect, Port	1	\vdash	UEPEX, UEPDD	PE1R2 PE1R4	0.0333	24.88	23.82	12.14	11.46				-	 	
Security		l	l	OLI LX, OLI DD	I L IIV4	0.0003	24.00	25.02	12.77	11.40	l	l		I	I.	1
CCCurre	Physical Collocation - Security Escort for Basic Time - normally															
ļ	scheduled work, per half hour			CLO	PE1BT		33.98	21.53								
	Physical Collocation - Security Escort for Overtime - outside of normally scheduled working hours on a scheduled work day, per															
	half hour			CLO	PE1OT		44.26	27.81								
	Physical Collocation - Security Escort for Premium Time - outside of scheduled work day, per half hour			CLO	PE1PT		54.54	34.09								
	Physical Collocation - Security Access System, Security System, per Central Office			CLO	PE1AX	76.10										
	Physical Collocation -Security Access System - New Card Activation, per Card Activation (First), per State			CLO	PE1A1	0.058	55.79									
	Physical Collocation-Security Access System-Administrative Change, existing Access Card, per Request, per State, per Card			CLO	PE1AA		15.64									
	Physical Collocation - Security Access System - Replace Lost or Stolen Card, per Card			CLO	PE1AR		45.74									
	Physical Collocation - Security Access - Initial Key, per Key			CLO	PE1AK		26.29									
	Physical Collocation - Security Access - Key, Replace Lost or															
	Stolen Key, per Key			CLO	PE1AL		26.29									
CFA	Physical Collocation - CFA Information Resend Request, per premises, per arrangement, per request tecords - Note: The rates in the First & Additional columns will a	atually b	م النام م	CLO	PE1C9		77.55									
Cable R	Physical Collocation - Cable Records, per request	Cually L	N MINEC	CLO	PE1CR	i copectively	1524.45	S 980.01	267.02	l	1	1				
	Physical Collocation, Cable Records, VG/DS0 Cable, per cable record (maximum 3600 records)			CLO	PE1CD		656.37	0 300.01	379.70							
	Physical Collocation, Cable Records, VG/DS0 Cable, per each 100 pair			CLO	PE1CO		9.65		11.84							
	Physical Collocation, Cable Records, DS1, per T1 TIE			CLO	PE1C1		4.52		5.54							
$\vdash \vdash \vdash$	Physical Collocation, Cable Records, DS3, per T3 TIE		<u> </u>	CLO	PE1C3		15.81		19.39							
	Physical Collocation - Cable Records, Fiber Cable, per cable record (maximum 99 records)			CLO	PE1CB		169.63		154.85							
	Physical Collocation, Cable Records, CAT5/RJ45			CLO	PE1C5		4.52		5.54							
	to Physical Physical Collocation - Virtual to Physical Collocation Relocation,			1							I	I	-	I	I	1
	per Voice Grade Circuit Physical Collocation - Virtual to Physical Collocation Relocation, Physical Collocation - Virtual to Physical Collocation Relocation,			CLO	PE1BV		33.00									
	per DSO Circuit			CLO	PE1BO		33.00									
	Physical Collocation - Virtual to Physical Collocation Relocation, per DS1 Circuit			CLO	PE1B1		52.00									
1 1	Physical Collocation - Virtual to Physical Collocation Relocation,	1	1	CLO	PE1B3	1			1	l	l	l		l	l	

COLLOCA	TION - Kentucky												Att: 4 Exh: B			
CATEGORY	RATE ELEMENTS	Interim	Zone	BCS	usoc			RATES(\$)			Svc Order Submitted Elec per LSR	Svc Order Submitted Manually per LSR	Incremental Charge - Manual Svc Order vs. Electronic- 1st	Incremental Charge - Manual Svc Order vs. Electronic- Add'I	Incremental Charge - Manual Svc Order vs. Electronic- Disc 1st	Incrementa Charge - Manual Svo Order vs. Electronic Disc Add'l
		-				Rec	Nonred		Nonrecurring		00450	001111		Rates(\$)	001111	001441
	Physical Collocation - Virtual to Physical Collocation In-Place, Per	1	1		1		First	Add'l	First	Add'l	SOMEC	SOMAN	SOMAN	SOMAN	SOMAN	SOMAN
	Voice Grade Circuit			CLO	PE1BR		22.49									
	Physical Collocation Virtual to Physical Collocation In-Place, Per DSO Circuit			CLO	PE1BP		22.49									
	Physical Collocation - Virtual to Physical Collocation In-Place, Per DS1 Circuit			CLO	PE1BS		32.71									
	Physical Collocation - Virtual to Physical Collocation In-Place, per DS3 Circuit			CLO	PE1BE		32.71									
Entra	nce Cable	1	1	CLO	II LIDE	1	32.71								l	
Linda	Physical Collocation - Fiber Cable Installation, Pricing, non-	1														
	recurring charge, per Entrance Cable Physical Collocation - Fiber Cable Support Structure, per Entrance			CLO	PE1BD		1,729.11		45.16							
	Cable			CLO	PE1PM	19.86										
	Physical Collocation - Fiber Entrance Cable Installation, per Fiber			CLO	PE1ED		7.75									
VIRTUAL COI				CLO	I LILD		7.70									
	cation	•	•	•	•				•					•		•
	Virtual Collocation - Application Fee			AMTFS	EAF		2,419.86		1.01							
	Virtual Collocation - Co-Carrier Cross Connects/Direct Connect,							_								
	Application Fee, per application			AMTFS	VE1CA		584.20									
C#	Virtual Collocation Administrative Only - Application Fee	1		AMTFS	VE1AF	I J	742.12		l						L	
Space	Preparation Virtual Collocation - Floor Space, per sq. ft.			AMTFS	ESPVX	7.99			1							
Powe				/ WITT O	LOI VX	7.55			1						1	
	Virtual Collocation - Power, per fused amp			AMTFS	ESPAX	8.06										
Cross	Connects (Cross Connects, Co-Carrier Cross Connects, and Po	rts)											_			
	Virtual Collocation - 2-wire cross-connect, loop, provisioning			UEANL, UEA, UDN, UAL, UHL, UCL, UEQ, UNCVX, UNCDX, UNCNX UEA, UHL, UCL,	UEAC2	0.0309	24.68	23.68	12.14	10.95						
	Virtual Collocation - 4-wire cross-connect, loop, provisioning			UDL, UNCVX, UNCDX	UEAC4	0.0619	24.88	23.82	12.77	11.46						
	Virtual collocation - Special Access & UNE, cross-connect per DS1			ULR, UXTD1, UNC1X, ULDD1, U1TD1, USLEL, UNLD1, USL, UEPEX, UEPDX USL, UE3, U1TD3,	CNC1X	1.48	44.23	31.98	12.81	11.57						
	Virtual collocation - Special Access & UNE, cross-connect per DS3			UXTS1, UXTD3, UNC3X, UNCSX, ULDD3, U1TS1, ULDS1, UDLSX, UNLD3, XDEST	CND3X	18.89	41.93	30.51	14.75	11.83						
	Virtual Collocation - 2-Fiber Cross Connects			UDL12, UDLO3, U1T48, U1T12, U1TO3, ULDO3, ULD12, ULD48, UDF	CNC2F	3.80	41.94	30.51	14.76	11.84						
	Virtual Collocation - 2-Fiber Closs Collinects	_				1										
				UDL12, UDLO3, U1T48, U1T12, U1TO3, ULDO3,					40	40						
	Virtual Collocation - 4-Fiber Cross Connects			U1T48, U1T12,	CNC4F	7.59	51.29	39.87	19.41	16.49						
				U1T48, U1T12, U1TO3, ULDO3,	CNC4F VE1CB	7.59 0.0012	51.29	39.87	19.41	16.49						
	Virtual Collocation - 4-Fiber Cross Connects Virtual Collocation - Co-Carrier Cross Connects/Direct Connect - Fiber Cable Support Structure, per linear foot, per cable Virtual Collocation - Co-Carrier Cross Connects/Direct Connect -			U1T48, U1T12, U1T03, ULD03, ULD12, ULD48, UDF	VE1CB	0.0012	51.29	39.87	19.41	16.49						
	Virtual Collocation - 4-Fiber Cross Connects Virtual Collocation - Co-Carrier Cross Connects/Direct Connect - Fiber Cable Support Structure, per linear foot, per cable			U1T48, U1T12, U1T03, ULD03, ULD12, ULD48, UDF AMTFS AMTFS UEPSX, UEPSB,			51.29	39.87	19.41	16.49						
	Virtual Collocation - 4-Fiber Cross Connects Virtual Collocation - Co-Carrier Cross Connects/Direct Connect - Fiber Cable Support Structure, per linear foot, per cable Virtual Collocation - Co-Carrier Cross Connects/Direct Connect -			U1T48, U1T12, U1T03, ULD03, ULD12, ULD48, UDF	VE1CB	0.0012	51.29	39.87	19.41	16.49						

COLLOCA	TION - Kentucky												Att: 4 Exh: B			
ATEGORY	RATE ELEMENTS	Interim	Zone	BCS	usoc			RATES(\$)			Svc Order Submitted Elec per LSR		Incremental Charge - Manual Svc Order vs. Electronic- 1st	Incremental Charge - Manual Svc Order vs. Electronic- Add'l	Incremental Charge - Manual Svc Order vs. Electronic- Disc 1st	Charge -
					1	Rec	Nonrec		Nonrecurring		001150	001111		Rates(\$)	001111	Looman
			<u> </u>				First	Add'l	First	Add'l	SOMEC	SOMAN	SOMAN	SOMAN	SOMAN	SOMAN
CFA	Virtual Callagation CEA Information December has		1		1	1	-				1	1		ı — — —	1	
	Virtual Collocation - CFA Information Resend Request, per Premises, per Arrangement, per request			AMTFS	VE1QR		77.55									
Cable	e Records - Note: The rates in the First & Additional columns will a	ctually b	o billor			enactivaly	11.55		1		1			I	1	ــــــــــــــــــــــــــــــــــــــ
Oubi	Virtual Collocation Cable Records - per request	Ctually k	l	AMTFS	VE1BA	Specifical	I 1524.45	S 980.01	267.02							
	Virtual Collocation Cable Records - VG/DS0 Cable, per cable															
	record			AMTFS	VE1BB		656.37		379.70							
	Virtual Collocation Cable Records - VG/DS0 Cable, per each 100															1
	pair			AMTFS	VE1BC		9.65		11.84							
	Virtual Collocation Cable Records -DS1, per T1TIE			AMTFS	VE1BD		4.52		5.54							
	Virtual Collocation Cable Records - DS3, per T3TIE			AMTFS	VE1BE		15.81		19.39							
	Virtual Collocation Cable Records - Fiber Cable, per 99 fiber															
	records			AMTFS	VE1BF		169.63		154.85							
	Virtual Collocation Cable Records - CAT 5/RJ45		<u> </u>	AMTFS	VE1B5		4.52		5.54		<u> </u>			l	l	<u> </u>
Secu				1	1	1	1		1					ı	1	
	Virtual collocation - Security escort, basic time, normally scheduled work hours	l		AMTFS	SPTBX		33.98	21.53	I						l	
-	Virtual collocation - Security escort, overtime, outside of normally		1	AWITES	SPIBA		33.90	21.53	-		+					+
	scheduled work hours on a normal working day			AMTFS	SPTOX		44.26	27.81								
	Virtual collocation - Security escort, premium time, outside of a			AWITTO	SI TOX		44.20	27.01								
	scheduled work day			AMTFS	SPTPX		54.54	34.09								
Maint	tenance		1	,	O. 11 X		01.01	01.00			1					
	Virtual collocation - Maintenance in CO - Basic, per half hour			AMTFS	CTRLX		56.07	21.53								
																1
	Virtual collocation - Maintenance in CO - Overtime, per half hour			AMTFS	SPTOM		73.23	27.81								
																1
	Virtual collocation - Maintenance in CO - Premium per half hour			AMTFS	SPTPM		90.39	34.09								
Entra	ance Cable				•											•
	Virtual Collocation - Cable Installation Charge, per cable			AMTFS	ESPCX		1,729.11		45.16							
	Virtual Collocation - Cable Support Structure, per cable			AMTFS	ESPSX	17.38										
	ON IN THE REMOTE SITE															
Phys	ical Remote Site Collocation			0.000	DE 101		0.47.70		200.00						1	
_	Physical Collocation in the Remote Site - Application Fee		-	CLORS	PE1RA	040.07	617.78		338.89		1					
-	Cabinet Space in the Remote Site per Bay/ Rack		1	CLORS	PE1RB	219.67			-		+					-
	Physical Collocation in the Remote Site - Security Access - Key			CLORS	PE1RD		26.29									
	Physical Collocation in the Remote Site - Security Access - Rey Physical Collocation in the Remote Site - Space Availability Report			CLORS	FEIND		20.29									
	per Premises Requested			CLORS	PE1SR		232.64									
	Physical Collocation in the Remote Site - Remote Site CLLI Code		†	CLOIKO	. 2.0.0		202.01									
	Request, per CLLI Code Requested			CLORS	PE1RE		75.40									
	Remote Site DLEC Data (BRSDD), per Compact Disk, per CO			CLORS	PE1RR		233.42									
	Physical Collocation - Security Escort for Basic Time - normally															
	scheduled work, per half hour			CLORS	PE1BT		33.98	21.53								
	Physical Collocation - Security Escort for Overtime - outside of															
1	normally scheduled working hours on a scheduled work day, per	l		ĺ	1				I						l	
	half hour			CLORS	PE1OT		44.26	27.81								
	Physical Collocation - Security Escort for Premium Time - outside															
	of scheduled work day, per half hour			CLORS	PE1PT		54.54	34.09								
Adja	cent Remote Site Collocation			Ta	1							1			1	
	Remote Site-Adjacent Collocation-Application Fee		<u> </u>	CLORS	PE1RU		755.62	755.62								
	Demote Cite Adiocent Collegetics - De-LE-total			CLODE	DE4DT	0.404										
	Remote Site-Adjacent Collocation - Real Estate, per square foot		<u> </u>	CLORS	PE1RT	0.134			-		 			-		
1	Remote Site-Adjacent Collocation - AC Power, per breaker amp	l		CLORS	PE1RS	6.27			I						l	
NOT	E: If Security Escort and/or Add'l Engineering Fees become necess	sary for	adiace				e appropriate ra	ites.	I.	1	1			1	I	
	al Remote Site Collocation	, 101			are r are		pp pridic 16									
1	Virtual Collocation in the Remote Site - Application Fee		1	VE1RS	VE1RB		617.78		338.89							
				1	T		20		222.00						İ	†
	Virtual Collocation in the Remote Site - Per Bay/Rack of Space	l		VE1RS	VE1RC	219.67			I						l	
	Virtual Collocation in the Remote Site - Space Availability Report															1
	per Premises requested	l		VE1RS	VE1RR		232.64		I						l	
	Virtual Collocation in the Remote Site - Remote Site CLLI Code															
	Virtual Collocation in the Remote Site - Remote Site CLLI Code Request, per CLLI Code Requested COLLOCATION			VE1RS	VE1RL		75.40							<u></u>		

COLLOCAT	ION - Kentucky												Att: 4 Exh: B			
CATEGORY	RATE ELEMENTS	Interim	Zone	BCS	usoc			RATES(\$)				Submitted		Incremental Charge - Manual Svc Order vs. Electronic- Add'I	Incremental Charge - Manual Svc Order vs. Electronic- Disc 1st	Charge -
						Rec	Nonrec	urring	Nonrecurring	Disconnect			oss	Rates(\$)		
						Rec	First	Add'l	First	Add'l	SOMEC	SOMAN	SOMAN	SOMAN	SOMAN	SOMAN
	Adjacent Collocation - Space Charge per Sq. Ft.			CLOAC	PE1JA	0.0173										1
	Adjacent Collocation - Electrical Facility Charge per Linear Ft.			CLOAC	PE1JC	5.35										
	Adjacent Collocation - 2-Wire Cross-Connects Adjacent Collocation - 4-Wire Cross-Connects Adjacent Collocation - DS1 Cross-Connects Adjacent Collocation - DS3 Cross-Connects Adjacent Collocation - 2-Friber Cross-Connect			UEANL,UEQ,UEA,U CL, UAL, UHL, UDN UEA,UHL,UDL,UCL USL UE3 CLOAC	PE1JE PE1JF PE1JG PE1JH PE1JJ	0.0258 0.0515 1.37 18.61 3.15	24.68 24.88 44.23 41.93 41.93	23.68 23.82 31.98 30.51 30.51	12.14 12.77 12.81 14.75	10.95 11.46 11.57 11.83 11.84						
	Adjacent Collocation - 4-Fiber Cross-Connect			CLOAC	PE1JK	6.02	51.29	39.87	19.41	16.49						
	Adjacent Collocation - Application Fee			CLOAC	PE1JB		3,165.50									
	Adjacent Collocation - 120V, Single Phase Standby Power Rate per AC Breaker Amp			CLOAC	PE1JL	5.44										
	Adjacent Collocation - 240V, Single Phase Standby Power Rate per AC Breaker Amp			CLOAC	PE1JM	10.88										
	Adjacent Collocation - 120V, Three Phase Standby Power Rate per AC Breaker Amp			CLOAC	PE1JN	16.32										
	Adjacent Collocation - 277V, Three Phase Standby Power Rate per AC Breaker Amp			CLOAC	PE1JO	37.68		·		•						

COLLOCAT	ION - Louisiana												Att: 4 Exh: B			
CATEGORY		Interim	Zone	BCS	usoc			RATES(\$)	I Norman (S)			Svc Order Submitted Manually per LSR	Incremental Charge - Manual Svc Order vs. Electronic- 1st	Incremental Charge - Manual Svc Order vs. Electronic- Add'l	Incremental Charge - Manual Svc Order vs. Electronic- Disc 1st	Incremental Charge - Manual Svc Order vs. Electronic- Disc Add'l
						Rec	Nonred First	curring Add'l	Nonrecurring Disco	Add'I	SOMEC	SOMAN	SOMAN	Rates(\$) SOMAN	SOMAN	SOMAN
			1				LIISI	Addi	FIISL	Auu i	SOIVIEC	JUMAN	SOWAN	SOWAN	SOWAN	SOWAN
PHYSICAL COL	LOCATION															ī
Applica																
	Physical Collocation - Initial Application Fee			CLO	PE1BA		1,837.24									
 	Physical Collocation - Subsequent Application Fee			CLO	PE1CA		1,533.41									
	Physical Collocation - Co-Carrier Cross Connects/Direct Connect, Application Fee, per application			CLO	PE1DT		583.30									ł
	Physical Collocation Administrative Only - Application Fee		1	CLO	PE1BL		741.97									
	Physical Collocation - Application Cost, Simple Augment			CLO	PE1KS		596.35		1.22							í
	Physical Collocation - Application Cost, Minor Augment			CLO	PE1KM		836.18		1.22							
	Physical Collocation - Application Cost, Intermediate Augment			CLO	PE1K1		1,061.00		1.22							
	Physical Collocation - Application Cost - Major Augment			CLO	PE1KJ		2,418.00		1.22							ı
Space	Preparation Physical Collocation - Floor Space, per sq feet			CLO	PE1PJ	5.30	1		1	1						
	Physical Collocation - Ploof Space, per sq reet Physical Collocation - Space Enclosure, welded wire, first 50		t	010	1 L 11 J	0.30			 							ſ
	square feet			CLO	PE1BX	166.40										ł
	Physical Collocation - Space enclosure, welded wire, first 100									ĺ						1
	square feet			CLO	PE1BW	184.50										
	Physical Collocation - Space enclosure, welded wire, each			0.0	DE 40111	40.40										ł
 	additional 50 square feet Physical Collocation - Space Preparation - C.O. Modification per			CLO	PE1CW	18.10										
	square ft.			CLO	PE1SK	2.31										ł
-	Physical Collocation - Space Preparation, Common Systems		1	CLO	LION	2.51			 							f
	Modifications-Cageless, per square foot			CLO	PE1SL	2.70										ł
	Physical Collocation - Space Preparation - Common Systems															
	Modifications-Caged, per cage			CLO	PE1SM	91.60										
																ł
h + +	Physical Collocation - Space Preparation - Firm Order Processing			CLO	PE1SJ		583.33									
	Physical Collocation - Space Availability Report, per Central Office Requested			CLO	PE1SR		1,044.07									ł
Power	reducated		1	OLO	I L TOIL	1	1,044.07		1							-
	Physical Collocation - Power, -48V DC Power - per Fused Amp															í
	Requested			CLO	PE1PL	8.32										<u> </u>
	Physical Collocation - Power, 120V AC Power, Single Phase, per															ł
	Breaker Amp			CLO	PE1FB	5.45										
	Physical Collocation - Power, 240V AC Power, Single Phase, per Breaker Amp			CLO	PE1FD	10.92										í
-	Physical Collocation - Power, 120V AC Power, Three Phase, per		1	CLO	ILIID	10.32			 							f
	Breaker Amp			CLO	PE1FE	16.37										ł
	Physical Collocation - Power, 277V AC Power, Three Phase, per															
	Breaker Amp			CLO	PE1FG	37.80										
Cross C	Connects (Cross Connects, Co-Carrier Cross Connects, and Por	ts)		UEANL,UEQ,	1	, ,	1		1	1	1	1				
				UEANL,UEQ, UNCNX, UEA, UCL,	1]										i
				UAL, UHL, UDN,												i
	Physical Collocation - 2-wire cross-connect, loop, provisioning			UNCVX	PE1P2	0.0318	11.94	11.46								i
	, , , ,			UEA, UHL, UNCVX,												i
	Physical Collocation - 4-wire cross-connect, loop, provisioning		<u> </u>	UNCDX, UCL, UDL	PE1P4	0.0636	12.04	11.53								ļ
				WDS1L, WDS1S,	1	1				T						
				UXTD1, ULDD1, USLEL, UNLD1,	1]										i
				USLEL, UNLD1, U1TD1, UNC1X,	1]										i
				UEPSR, UEPSB,	1]										i
				UEPSE, UEPSP,												i
	Physical Collocation -DS1 Cross-Connect for Physical			USL, UEPEX,]										i
	Collocation, provisioning		<u> </u>	UEPDX	PE1P1	1.04	21.39	15.47	 							
				UE3, U1TD3, UXTD3, UXTS1,	1]										i
				UNC3X, UNCSX.	1]										i
				ULDD3, U1TS1,												i
				ULDS1, UNLD3,	1]										i
				UEPEX, UEPDX,												i
	D			UEPSR, UEPSB,	DE 4 D -											i
	Physical Collocation - DS3 Cross-Connect, provisioning			UEPSE, UEPSP	PE1P3	13.21	20.28	14.76								

COLLOCAT	ION - Louisiana												Att: 4 Exh: B			
CATEGORY	RATE ELEMENTS	Interim	Zone	BCS	USOC		Nouse	RATES(\$)	Nonrecurring	Diagonact	Svc Order Submitted Elec per LSR	Svc Order Submitted Manually per LSR	Incremental Charge - Manual Svc Order vs. Electronic- 1st	Incremental Charge - Manual Svc Order vs. Electronic- Add'I	Incremental Charge - Manual Svc Order vs. Electronic- Disc 1st	Incremental Charge - Manual Svc Order vs. Electronic- Disc Add'l
-+					-	Rec	Nonrec First	Add'l	First	Add'l	SOMEC	SOMAN	SOMAN	Rates(\$) SOMAN	SOMAN	SOMAN
	Physical Collocation - 2-Fiber Cross-Connect			CLO, ULDO3, ULD12, ULD48, U1TO3, U1T12, U1T48, UDLO3, UDL12, UDF ULDO3, ULD12,	PE1F2	2.62	20.28	14.76	THS	Addi	JOINEC	JOHIAN	SOMAN	JOMAN	SOMAR	SOMAN
	Physical Collocation - 4-Fiber Cross-Connect			ULD48, U1TO3, U1T12, U1T48, UDLO3, UDL12, UDF, UDFCX	PE1F4	4.65	24.81	19.29								
	Physical Collocation - Co-Carrier Cross Connects/Direct Connect - Fiber Cable Support Structure, per linear foot, per cable.			CLO	PE1ES	0.001										
	Physical Collocation - Co-Carrier Cross Connect/Direct Connect - Copper/Coax Cable Support Structure, per linear foot, per cable.			CLO UEPSR, UEPSP,	PE1DS	0.0015										
	Physical Collocation 2-Wire Cross Connect, Port Physical Collocation 4-Wire Cross Connect, Port			UEPSK, UEPSP, UEPSK, UEPSB, UEPSX, UEP2C UEPEX, UEPDD	PE1R2 PE1R4	0.0318 0.0636	11.94 12.04	11.46 11.53								
Securit			l	UEPEX, UEPDD	PE IR4	0.0030	12.04	11.53			1	l .		l		L
Securit	Physical Collocation - Security Escort for Basic Time - normally			CLO	PE1BT		16.44	10.42								
	scheduled work, per half hour Physical Collocation - Security Escort for Overtime - outside of normally scheduled working hours on a scheduled work day, per			CLO	PETBI		16.44	10.42								
	half hour Physical Collocation - Security Escort for Premium Time - outside		<u> </u>	CLO	PE1OT		21.41	13.45								-
	of scheduled work day, per half hour Physical Collocation - Security Access System - Security System			CLO	PE1PT		26.38	16.49								
	per Central Office, per Sq. Ft. Physical Collocation -Security Access System - New Card			CLO	PE1AY	0.0224										-
	Activation, per Card Activation (First), per State			CLO	PE1A1	0.0579	27.50									—
	Physical Collocation-Security Access System-Administrative Change, existing Access Card, per Request, per State, per Card			CLO	PE1AA		7.74									
	Physical Collocation - Security Access System - Replace Lost or Stolen Card, per Card			CLO	PE1AR		22.64									
	Physical Collocation - Security Access - Initial Key, per Key			CLO	PE1AK		13.01									
	Physical Collocation - Security Access - Key, Replace Lost or Stolen Key, per Key			CLO	PE1AL		13.01									
CFA	Physical Collocation - CFA Information Resend Request, per		I	I					1	1	1	1				T
Cable I	premises, per arrangement, per request		<u> </u>	CLO	PE1C9		77.43									
Ouble I	Recurring Collocation Cable Records - per request			CLO	PE1CU	10.97	J									
	Recurring Collocation Cable Records - VG/DS0 Cable, per cable record			CLO	PE1CE	5.29										
	Recurring Collocation Cable Records - VG/DS0 Cable, per each 100 pair			CLO	PE1CT	0.08										
	Recurring Collocation Cable Records - DS1, per T1TIE		<u> </u>	CLO	PE1C2	0.04										
	Recurring Collocation Cable Records - DS3, per T3TIE Recurring Collocation Cable Records - Fiber Cable, per 99 fiber		 	CLO	PE1C4	0.13					1					
	records Physical Collocation, Cable Records,CAT5/RJ45		<u> </u>	CLO CLO	PE1CG PE1C6	1.37 0.04										
	to Physical	1		10-0	, L100	0.04					1					
	Physical Collocation - Virtual to Physical Collocation Relocation, per Voice Grade Circuit			CLO	PE1BV		33.00									
	Physical Collocation - Virtual to Physical Collocation Relocation, per DSO Circuit			CLO	PE1BO		33.00									1
	Physical Collocation - Virtual to Physical Collocation Relocation, per DS1 Circuit			CLO	PE1B1		52.00									
	Physical Collocation - Virtual to Physical Collocation Relocation, per DS3 Circuit			CLO	PE1B3		52.00									1

COLLOCAT	ION - Louisiana												Att: 4 Exh: B			
CATEGORY	RATE ELEMENTS	Interim	Zone	BCS	usoc			Svc Order Submitted Elec per LSR	Svc Order Submitted Manually per LSR	Incremental Charge - Manual Svc Order vs. Electronic- 1st	Incremental Charge - Manual Svc Order vs. Electronic- Add'I	Incremental Charge - Manual Svc Order vs. Electronic- Disc 1st	Incremental Charge - Manual Svc Order vs. Electronic- Disc Add'l			
						Rec	Nonre		Nonrecurring					Rates(\$)		
-	Dhariad Callagatica, Vistorias Blanciad Callagatica in Disco.						First	Add'l	First	Add'l	SOMEC	SOMAN	SOMAN	SOMAN	SOMAN	SOMAN
	Physical Collocation - Virtual to Physical Collocation In-Place, Per Voice Grade Circuit			CLO	PE1BR		22.52									
	Physical Collocation Virtual to Physical Collocation In-Place, Per DSO Circuit			CLO	PE1BP		22.52									
	Physical Collocation - Virtual to Physical Collocation In-Place, Per DS1 Circuit			CLO	PE1BS		32.74									
	Physical Collocation - Virtual to Physical Collocation In-Place, per DS3 Circuit			CLO	PE1BE		32.74									
Entran	ce Cable															
	Physical Collocation - Fiber Cable Installation, Pricing, non- recurring charge, per Entrance Cable			CLO	PE1BD		841.54									
	Physical Collocation - Fiber Cable Support Structure, per Entrance Cable			CLO	PE1PM	18.31										
	Physical Collocation - Fiber Entrance Cable Installation, per Fiber			CLO	PE1ED		3.88									
VIRTUAL COL																
Applica																
\vdash	Virtual Collocation - Application Fee		<u> </u>	AMTFS	EAF		1,770.40		ļ		<u> </u>					
	Virtual Collocation - Co-Carrier Cross Connects/Direct Connect,			AMTFS	VE1CA		583.30									
 	Application Fee, per application Virtual Collocation Administrative Only - Application Fee		-	AMTFS	VE1CA VE1AF	1	741.97		 		 					
Space	Preparation	1		71111110	VE1/11		141.01		1	ı	1	I				
	Virtual Collocation - Floor Space, per sq. ft.			AMTFS	ESPVX	5.30										
Power		_	_		EOD:::											
0.00	Virtual Collocation - Power, per fused amp Connects (Cross Connects, Co-Carrier Cross Connects, and Pol	rtc)	1	AMTFS	ESPAX	8.32			l	<u> </u>	<u> </u>	<u> </u>				<u> </u>
	Virtual Collocation - 2-wire cross-connect, loop, provisioning			UEANL, UEA, UDN, UAL, UHL, UCL, UEQ, UNCVX, UNCDX, UNCNX UEA, UHL, UCL,	UEAC2	0.0296	11.94	11.46								
	Virtual Collocation - 4-wire cross-connect, loop, provisioning			UDL, UNCVX, UNCDX	UEAC4	0.0591	12.04	11.53								
	Virtual collocation - Special Access & UNE, cross-connect per DS1			ULR, UXTD1, UNC1X, ULDD1, U1TD1, USLEL, UNLD1, USL, UEPEX, UEPDX	CNC1X	1.04	21.39	15.47								
	Virtual collocation - Special Access & UNE, cross-connect per DS3			USL, UE3, U1TD3, UXTS1, UXTD3, UNC3X, UNCSX, ULDD3, U1TS1, ULDS1, UDLSX, UNLD3, XDEST	CND3X	13.21	20.28	14.76								
	Virtual Collocation - 2-Fiber Cross Connects			UDL12, UDLO3, U1T48, U1T12, U1TO3, ULDO3, ULD12, ULD48, UDF	CNC2F	2.65	20.29	14.76								
	Virtual Collocation - 4-Fiber Cross Connects			UDL12, UDLO3, U1T48, U1T12, U1TO3, ULDO3, ULD12, ULD48, UDF	E CNC4F	5.31	24.81	19.29								
	Virtual Collocation - Co-Carrier Cross Connects/Direct Connect - Fiber Cable Support Structure, per linear foot, per cable			AMTFS	VE1CB	0.001	201	10.20								
	Virtual Collocation - Co-Carrier Cross Connects/Direct Connect - Copper/Coax Cable Support Structure, per linear foot, per cable			AMTFS	VE1CD	0.0015										
				UEPSX, UEPSB, UEPSE, UEPSP,		2.22.0										
	Virtual Collocation 2-Wire Cross Connect, Port			UEPSR, UEP2C	VE1R2	0.0296	11.94	11.46								
—	Virtual Collocation 4-Wire Cross Connect, Port	1	1	UEPDD, UEPEX	VE1R4	0.0591	12.04	11.53		l		1	l	l	l	l

COLLOCA	TION - Louisiana												Att: 4 Exh: B			
ATEGORY	RATE ELEMENTS	Interim	Zone	e BCS	USOC			RATES(\$)			Svc Order Submitted Elec per LSR	Svc Order Submitted Manually per LSR	Incremental Charge - Manual Svc Order vs. Electronic- 1st	Incremental Charge - Manual Svc Order vs.	Incremental Charge - Manual Svc Order vs. Electronic- Disc 1st	Charge -
						Rec	First	curring	Nonrecurring		COMEC	SOMAN		Rates(\$) SOMAN	COMAN	SOMAN
CFA							First	Add'l	First	Add'l	SOMEC	SOMAN	SOMAN	SOMAN	SOMAN	SOMAN
CFA	Virtual Collocation - CFA Information Resend Request, per	1			1	I			1		1					T
	Premises, per Arrangement, per request			AMTFS	VE1QR		77.43									
Cable	e Records	l	1	/ WITT O	VETQI		77.40				1					-
	Virtual Collocation Cable Records - per request(LA only)			AMTFS	VE1BG	10.97										Ĭ
	Virtual Collocation Cable Records - VG/DS0 Cable, per cable															
	record(LA only)			AMTFS	VE1BH	5.29										
	Virtual Collocation Cable Records - VG/DS0 Cable, per each 100															
	pair(LA only)			AMTFS	VE1BJ	0.08										ļ
	Virtual Collocation Cable Records - DS1, per T1TIE(LA only)			AMTFS	VE1BK	0.04										
	Virtual Collocation Cable Records - DS3, per T3TIE(LA only)			AMTFS	VE1BL	0.13										
	Virtual Collocation Cable Records - Fiber Cable, per 99 fiber			AMTFS	VE1BM	1.37										
	records(LA only) Virtual Collocation Cable Records - CAT 5/RJ45 (LA only)	-	 	AMTFS	VE1BM VE1B6	0.04			-	 	 					
Secu		·		/ WITT 0	A F 150	0.04		1	1	1	·					
Jecu	Virtual collocation - Security escort, basic time, normally scheduled															1
	work hours			AMTFS	SPTBX		16.44	10.42								
	Virtual collocation - Security escort, overtime, outside of normally				1				İ	1						
	scheduled work hours on a normal working day	<u> </u>		AMTFS	SPTOX		21.41	13.45	<u> </u>	<u> </u>	<u> </u>					<u></u>
	Virtual collocation - Security escort, premium time, outside of a															
	scheduled work day			AMTFS	SPTPX		26.38	16.49								
Maint	tenance															
	Virtual collocation - Maintenance in CO - Basic, per half hour			AMTFS	CTRLX		27.12	10.42								
	Virtual collocation - Maintenance in CO - Overtime, per half hour			AMTFS	SPTOM		35.42	13.45								
					0.07.014		40.70	40.40								
Futue	Virtual collocation - Maintenance in CO - Premium per half hour ance Cable			AMTFS	SPTPM		43.72	16.49			1					<u> </u>
Entra	Virtual Collocation - Cable Installation Charge, per cable	ı —		AMTFS	ESPCX		841.54				1					T
	Virtual Collocation - Cable Installation Charge, per cable Virtual Collocation - Cable Support Structure, per cable			AMTFS	ESPSX	16.02	041.34									
OLLOCATIO	ON IN THE REMOTE SITE			,	20.0%	10.02										
	ical Remote Site Collocation						L.			··						
	Physical Collocation in the Remote Site - Application Fee			CLORS	PE1RA		298.80									
	Cabinet Space in the Remote Site per Bay/ Rack			CLORS	PE1RB	225.39										
	Physical Collocation in the Remote Site - Security Access - Key			CLORS	PE1RD		13.01									
	Physical Collocation in the Remote Site - Space Availability Report															
	per Premises Requested			CLORS	PE1SR		112.52									
	Physical Collocation in the Remote Site - Remote Site CLLI Code			01.000	DEADE		00.47									
	Request, per CLLI Code Requested			CLORS	PE1RE PE1RR		36.47			-	1					-
	Remote Site DLEC Data (BRSDD), per Compact Disk, per CO Physical Collocation - Security Escort for Basic Time - normally		-	CLORS	PEIKK		233.21		 	1	<u> </u>					\vdash
	scheduled work, per half hour	l		CLORS	PE1BT		16.44	10.42	l	1						1
	Physical Collocation - Security Escort for Overtime - outside of				1			10.12	1	1						
	normally scheduled working hours on a scheduled work day, per	l														
	half hour	l		CLORS	PE1OT		21.41	13.45								
	Physical Collocation - Security Escort for Premium Time - outside															
	of scheduled work day, per half hour			CLORS	PE1PT		26.38	16.49								
Adjad	cent Remote Site Collocation															
	Remote Site-Adjacent Collocation-Application Fee			CLORS	PE1RU		755.62	755.62								
				01.000	5545-											
	Remote Site-Adjacent Collocation - Real Estate, per square foot	!		CLORS	PE1RT	0.134					ļ					<u> </u>
	Bernata Cita Adianast Callagadian AC Barran	l		01.000	DE4D0	0.07			l	1						1
NOT	Remote Site-Adjacent Collocation - AC Power, per breaker amp E: If Security Escort and/or Add'l Engineering Fees become necess	any for	adiaco	CLORS	PE1RS	6.27	annronriato r	atoc	l	I	<u> </u>					
	E: if Security Escort and/or Add Engineering Fees become necess al Remote Site Collocation	Jany 101	uujatel	in remote site collot	oution, the Falli	oo wiii negotiate	appropriate is									
v ii tuc	Virtual Collocation in the Remote Site - Application Fee			VE1RS	VE1RB	I	298.80									
-	Tonocadoriii do Norrotto Otto Tippilodiio III co	1					200.00		 	t	1					
	Virtual Collocation in the Remote Site - Per Bay/Rack of Space	l		VE1RS	VE1RC	225.39			l	1						1
	Virtual Collocation in the Remote Site - Space Availability Report			-												
	per Premises requested			VE1RS	VE1RR		112.52		<u> </u>	<u> </u>	<u> </u>					
												_	_			
_	Virtual Collocation in the Remote Site - Remote Site CLLI Code															
\pm				VE1RS	VE1RL		36.47									

COLLOCAT	ION - Louisiana												Att: 4 Exh: B			
CATEGORY	RATE ELEMENTS Interim Zone BCS USOC RATES(\$)										Submitted	Charge -	Incremental Charge - Manual Svc Order vs. Electronic- Add'I	Incremental Charge - Manual Svc Order vs. Electronic- Disc 1st	Charge -	
						Rec	Nonrecurring		Nonrecurring Disconnect			•	OSS Rates(\$)		•	
						Kec	First	Add'l	First	Add'l	SOMEC	SOMAN	SOMAN	SOMAN	SOMAN	SOMAN
	Adjacent Collocation - Space Charge per Sq. Ft.			CLOAC	PE1JA	0.0552										1
	Adjacent Collocation - Electrical Facility Charge per Linear Ft.			CLOAC	PE1JC	5.61										
	Adjacent Collocation - 2-Wire Cross-Connects Adjacent Collocation - 4-Wire Cross-Connects Adjacent Collocation - DSI Cross-Connects			UEANL,UEQ,UEA,U CL, UAL, UHL, UDN UEA,UHL,UDL,UCL USL	PE1JE PE1JF PE1JG	0.0245 0.0491 0.9605	11.94 12.04 21.39	11.46 11.53 15.47								
	Adjacent Collocation - DS1 Cross-Connects			UE3	PE1JH	13.01	20.28	14.76								+
-	Adjacent Collocation - DS3 Cross-Connect	1	1	CLOAC	PE1JJ	2.20	20.28	14.76			1					+
	Adjacent Collocation - 4-Fiber Cross-Connect			CLOAC	PE1JK	4.21	24.81	19.29			-					
	Adjacent Collocation - Application Fee			CLOAC	PE1JB		1.543.20									
	Adjacent Collocation - 120V, Single Phase Standby Power Rate per AC Breaker Amp				PE1JL	5.45	,									
	Adjacent Collocation - 240V, Single Phase Standby Power Rate per AC Breaker Amp			CLOAC	PE1JM	10.92										
	Adjacent Collocation - 120V, Three Phase Standby Power Rate per AC Breaker Amp			CLOAC	PE1JN	16.37										
	Adjacent Collocation - 277V, Three Phase Standby Power Rate per AC Breaker Amp			CLOAC	PE1JO	37.80										

COLLOCAT	ION - Mississippi												Att: 4 Exh: B			
CATEGORY	RATE ELEMENTS	Interim	Zone	BCS	usoc		RATES(\$)					Svc Order Submitted Manually per LSR	Incremental Charge - Manual Svc Order vs. Electronic- 1st	Incremental Charge - Manual Svc Order vs. Electronic- Add'l	Incremental Charge - Manual Svc Order vs. Electronic- Disc 1st	Incremental Charge - Manual Svo Order vs. Electronic- Disc Add'l
							Nonred	curring	Nonrecurring	Disconnect			088	Rates(\$)		<u> </u>
						Rec	First	Add'l	First	Add'l	SOMEC	SOMAN	SOMAN	SOMAN	SOMAN	SOMAN
PHYSICAL CO Applica																
Друпос	Physical Collocation - Initial Application Fee			CLO	PE1BA		1,890.38									
	Physical Collocation - Subsequent Application Fee			CLO	PE1CA		1,575.69									
	Physical Collocation - Co-Carrier Cross Connects/Direct Connect, Application Fee, per application			CLO	PE1DT		583.13									
	Physical Collocation Administrative Only - Application Fee			CLO	PE1BL		740.76									
	Physical Collocation - Application Cost, Simple Augment			CLO	PE1KS PE1KM		597.34		1.22							
+	Physical Collocation - Application Cost, Minor Augment Physical Collocation - Application Cost, Intermediate Augment			CLO CLO	PE1KM PE1K1		837.57 1,063.00		1.22 1.22							
	Physical Collocation - Application Cost - Major Augment			CLO	PE1KJ		2,422.00		1.22							
Space	Preparation				DE4D!		-		1	1				1		
	Physical Collocation - Floor Space, per sq feet Physical Collocation - Space Enclosure, welded wire, first 50			CLO	PE1PJ	5.74										
	square feet			CLO	PE1BX	165.23										
	Physical Collocation - Space enclosure, welded wire, first 100			CLO	PE1BW	183.20										
	square feet Physical Collocation - Space enclosure, welded wire, each			CLO	PEIBW	183.20										
	additional 50 square feet			CLO	PE1CW	17.97										
	Physical Collocation - Space Preparation - C.O. Modification per square ft.			CLO	PE1SK	2.30										
	Physical Collocation - Space Preparation, Common Systems Modifications-Cageless, per square foot			CLO	PE1SL	2.52										
	Physical Collocation - Space Preparation - Common Systems Modifications-Caged, per cage			CLO	PE1SM	85.67										
	Physical Collocation - Space Preparation - Firm Order Processing			CLO	PE1SJ		604.19									
	Physical Collocation - Space Availability Report, per Central Office Requested			CLO	PE1SR		1,081.40									
Power				020			1,001.10		I.	I		ı	I	I		
	Physical Collocation - Power, -48V DC Power - per Fused Amp Requested			CLO	PE1PL	7.33										
	Physical Collocation - Power, 120V AC Power, Single Phase, per Breaker Amp			CLO	PE1FB	5.29										
	Physical Collocation - Power, 240V AC Power, Single Phase, per Breaker Amp			CLO	PE1FD	10.58										
	Physical Collocation - Power, 120V AC Power, Three Phase, per Breaker Amp			CLO	PE1FE	15.87										
	Physical Collocation - Power, 277V AC Power, Three Phase, per Breaker Amp			CLO	PE1FG	36.65										
Cross	Connects (Cross Connects, Co-Carrier Cross Connects, and Por	ts)		UEANL,UEQ,	1				T	1		ı	ı	1		
	District College to a Colin control of the Colin co			UNCNX, UEA, UCL, UAL, UHL, UDN,	DE4D0	0.0000	40.07	44.07	0.04	5.45						
	Physical Collocation - 2-wire cross-connect, loop, provisioning			UNCVX UEA, UHL, UNCVX,	PE1P2	0.0288	12.37	11.87	6.04	5.45						
	Physical Collocation - 4-wire cross-connect, loop, provisioning			UNCDX, UCL, UDL WDS1L, WDS1S, UXTD1, ULDD1, USLEL, UNLD1, U1TD1, UNC1X, UEPSR, UEPSB, UEPSE, UEPSP,	PE1P4	0.0576	12.47	11.94	6.59	5.91						
	Physical Collocation -DS1 Cross-Connect for Physical Collocation, provisioning			USL, UEPEX, UEPDX UE3, U1TD3,	PE1P1	1.14	22.16	16.02	6.60	5.97						
	Physical Collocation - DS3 Cross-Connect, provisioning			UXTD3, UXTS1, UNC3X, UNCSX, ULDD3, U1TS1, ULDS1, UNLD3, UEPEX, UEPDX, UEPSR, UEPSB, UEPSE, UEPSP	PE1P3	14.49	21.01	15.29	7.61	6.10						

COLLOCA	TION - Mississippi												Att: 4 Exh: B			
COLLOCA	TION - Mississippi	1			1	ı					Svc Order	Svc Order	Incremental	Incremental	Incremental	Incremental
												Submitted	Charge -	Charge -	Charge -	Charge -
											Elec	Manually	Manual Svc	Manual Svc	Manual Svc	
CATEGORY	RATE ELEMENTS	Interim	Zone	BCS	usoc			RATES(\$)			per LSR	per LSR	Order vs.	Order vs.	Order vs.	Order vs.
	= ===										per LOIX	per Lor	Electronic-	Electronic-	Electronic-	Electronic-
													1st	Add'l	Disc 1st	Disc Add'l
					-	1	Nonre	curring	Nonrecurring	Disconnect			088	Rates(\$)		L
—					-	Rec	First	Add'l	First	Add'l	SOMEC	SOMAN	SOMAN	SOMAN	SOMAN	SOMAN
			1	CLO, ULDO3,			11131	Auu i	11130	Addi	COME	COMPAN	COMPAN	COMPAR	COMPAN	CONFIN
				ULD12, ULD48,												
				U1TO3, U1T12,												
				U1T48, UDLO3,												
	Physical Collocation - 2-Fiber Cross-Connect			UDL12, UDF	PE1F2	2.87	21.01	15.29	7.61	6.10						
	i nysical collocation - 2-i ibel cross-connect			ULDO3, ULD12,	ILIIZ	2.01	21.01	13.23	7.01	0.10						
				ULD48, U1TO3,												
				U1T12, U1T48,												
				UDLO3, UDL12,												
	Physical Collocation - 4-Fiber Cross-Connect			UDF, UDFCX	PE1F4	5.10	25.70	19.97	10.01	8.50						
-	Friysical Collocation - 4-Fiber Cross-Connect			ODF, ODFCX	FE IF4	5.10	25.70	19.97	10.01	6.50						
1 1	Physical Collegation Co Carrier Cross Connects (Direct Connects	1		İ	1				1]]			1		
	Physical Collocation - Co-Carrier Cross Connects/Direct Connect -	1		CLO	PE1ES	0.001								1		
 	Fiber Cable Support Structure, per linear foot, per cable.	1		OLU	LE IES	0.001										
	Disconsideral Collegation Co. Courier Cross Connect/Disconsiderate			1	1									1		
	Physical Collocation - Co-Carrier Cross Connect/Direct Connect -	1		CLO	DE4D0	0.0045			l					İ		
\vdash	Copper/Coax Cable Support Structure, per linear foot, per cable.	1		CLO	PE1DS	0.0015										
				UEPSR, UEPSP, UEPSE, UEPSB,	1									1		
	Dhariad Callegation C.Wiss Course Courset Dark				DE4D0	0.0000	40.07	44.07	0.04	5.45		45.75				
-	Physical Collocation 2-Wire Cross Connect, Port			UEPSX, UEP2C	PE1R2	0.0288	12.37	11.87	6.04	5.45		15.75				
0	Physical Collocation 4-Wire Cross Connect, Port			UEPEX, UEPDD	PE1R4	0.0576	12.47	11.94	6.59	5.91		15.75				
Secu				T .	1				T	1	1	1		T .	1	1
	Physical Collocation - Security Escort for Basic Time - normally			01.0	DEADT		47.00	40.70								
	scheduled work, per half hour			CLO	PE1BT		17.02	10.79								
	Physical Collocation - Security Escort for Overtime - outside of															
	normally scheduled working hours on a scheduled work day, per			0.0	DE 40T											
	half hour			CLO	PE1OT		22.17	13.94								
	Physical Collocation - Security Escort for Premium Time - outside			0.0	DE 4 DE		07.00	47.00								
	of scheduled work day, per half hour			CLO	PE1PT		27.32	17.08								
	Physical Collocation - Security Access System, Security System,			0.0	554414	75.00										
-	per Central Office			CLO	PE1AX	75.23										
	Physical Collocation -Security Access System - New Card			0.0	55444	0.0570										
	Activation, per Card Activation (First), per State			CLO	PE1A1	0.0576	27.95									
	Physical Collocation-Security Access System-Administrative															
	Change, existing Access Card, per Request, per State, per Card			CLO	PE1AA		7.84									
	Physical Collocation - Security Access System - Replace Lost or															
	Stolen Card, per Card			CLO	PE1AR		22.91									
	Physical Collocation - Security Access - Initial Key, per Key			CLO	PE1AK		13.17									
	Physical Collocation - Security Access - Key, Replace Lost or			0.0	l		40 :-							1		
	Stolen Key, per Key	1	ı	CLO	PE1AL	ıl	13.17		I	I	1			l		1
CFA	Division College for OFA Information December 1	1	1	1	1	, ,		ı	1		1			1	1	
1	Physical Collocation - CFA Information Resend Request, per			01.0	DE400									1		
0	premises, per arrangement, per request	Latine III	L	CLO	PE1C9		77.41		I	I	1			l		1
Cable	Records - Note: The rates in the First & Additional columns will a	ectually b	oe billed			respectively	700.00	0 400 04	400 ==		1			1	1	
 	Physical Collocation - Cable Records, per request	1	1	CLO	PE1CR		763.69	S 490.94	133.77	-						1
	Physical Collocation, Cable Records, VG/DS0 Cable, per cable	1		01.0	DE465]								İ		
\vdash	record (maximum 3600 records)	<u> </u>	<u> </u>	CLO	PE1CD		328.81		190.22							
1 1	Physical Collocation, Cable Records, VG/DS0 Cable, per each	1		L	L				_]]			1		
\vdash	100 pair	!	!	CLO	PE1CO		4.84		5.93							
\vdash	Physical Collocation, Cable Records, DS1, per T1 TIE	ļ	ļ	CLO	PE1C1		2.27		2.78							
\vdash	Physical Collocation, Cable Records, DS3, per T3 TIE	ļ	<u> </u>	CLO	PE1C3		7.92		9.72							
1 1	Physical Collocation - Cable Records, Fiber Cable, per cable	1		L	L				1]]			1		
$\vdash \vdash$	record (maximum 99 records)	<u> </u>		CLO	PE1CB		84.98		77.58					ļ		-
100	Physical Collocation, Cable Records,CAT5/RJ45	1		CLO	PE1C5	l	2.27		2.78	l	l .			l		l
Virtua	al to Physical			1	1	, ,		1	1		1			1	1	
	Physical Collocation - Virtual to Physical Collocation Relocation,	1		0.0	DE 45.]			İ					İ		
\vdash	per Voice Grade Circuit	!	!	CLO	PE1BV		33.00									
1 1	Physical Collocation - Virtual to Physical Collocation Relocation,	1		L	L				1]]			1		
\vdash	per DSO Circuit	ļ	ļ	CLO	PE1BO		33.00									
1 1	Physical Collocation - Virtual to Physical Collocation Relocation,	1		l	L]			İ					İ		
	per DS1 Circuit	<u> </u>		CLO	PE1B1		52.00									1
1 1	Physical Collocation - Virtual to Physical Collocation Relocation, per DS3 Circuit	1		CLO	L]			1]]			1		
					PE1B3		52.00		•							

COLLOCAT	ION - Mississippi												Att: 4 Exh: B			
CATEGORY	RATE ELEMENTS	Interim	Zone	BCS	USOC			RATES(\$)			Svc Order Submitted Elec per LSR		Incremental Charge - Manual Svc Order vs. Electronic- 1st	Incremental Charge - Manual Svc Order vs. Electronic- Add'l	Incremental Charge - Manual Svc Order vs. Electronic- Disc 1st	Incrementa Charge - Manual Svo Order vs. Electronic- Disc Add'l
						Rec	Nonrec		Nonrecurring					Rates(\$)		•
						1100	First	Add'l	First	Add'l	SOMEC	SOMAN	SOMAN	SOMAN	SOMAN	SOMAN
	Physical Collocation - Virtual to Physical Collocation In-Place, Per Voice Grade Circuit			CLO	PE1BR		22.54									
	Physical Collocation Virtual to Physical Collocation In-Place, Per DSO Circuit			CLO	PE1BP		22.54									
	Physical Collocation - Virtual to Physical Collocation In-Place, Per DS1 Circuit			CLO	PE1BS		32.78									
	Physical Collocation - Virtual to Physical Collocation In-Place, per DS3 Circuit			CLO	PE1BE		32.78									
Entran	ce Cable			ı	1											ı
	Physical Collocation - Fiber Cable Installation, Pricing, non- recurring charge, per Entrance Cable			CLO	PE1BD		926.27		22.62							
	Physical Collocation - Fiber Cable Support Structure, per Entrance Cable			CLO	PE1PM	17.42										
	Physical Collocation - Fiber Entrance Cable Installation, per Fiber			CLO	PE1ED		3.89									_
VIRTUAL COL		<u> </u>														
Applica	Virtual Collocation - Application Fee	1		AMTFS	EAF	Т	1,212.25		0.51	1	1	1	1	ı	1	
	Virtual Collocation - Co-Carrier Cross Connects/Direct Connect,			AMTES	VE1CA		583.13		0.51							
	Application Fee, per application Virtual Collocation Administrative Only - Application Fee Preparation			AMTFS	VE1AF		740.76									
Space	Virtual Collocation - Floor Space, per sq. ft.			AMTFS	ESPVX	5.74										
Power				•									l.		l.	
	Virtual Collocation - Power, per fused amp Connects (Cross Connects, Co-Carrier Cross Connects, and Po	L		AMTFS	ESPAX	7.33										
	Virtual Collocation - 2-wire cross-connect, loop, provisioning			UEANL, UEA, UDN, UAL, UHL, UCL, UEQ, UNCVX, UNCDX, UNCNX UEA, UHL, UCL,	UEAC2	0.0268	12.37	11.87	6.04	5.45						
	Virtual Collocation - 4-wire cross-connect, loop, provisioning			UDL, UNCVX, UNCDX	UEAC4	0.0536	12.47	11.94	6.59	5.91						
	Virtual Collocation - Special Access & UNE, cross-connect per DS1			ULR, UXTD1, UNC1X, ULDD1, U1TD1, USLEL, UNLD1, USL, UEPEX, UEPDX USL, UE3, U1TD3,	CNC1X	1.14	22.16	16.02	6.60	5.97						
	Virtual collocation - Special Access & UNE, cross-connect per DS3			UXTS1, UXTD3, UNC3X, UNCSX, ULDD3, U1TS1, ULDS1, UDLSX, UNLD3, XDEST	CND3X	14.49	21.01	15.29	7.61	6.10						
	Virtual Collocation - 2-Fiber Cross Connects			UDL12, UDLO3, U1T48, U1T12, U1TO3, ULDO3, ULD12, ULD48, UDF	CNC2F	2.91	21.01	15.29	7.61	6.10						
	Virtual Collocation - 4-Fiber Cross Connects			UDL12, UDLO3, U1T48, U1T12, U1TO3, ULDO3, ULD12, ULD48, UDF	CNC4F	5.82	25.70	19.97	10.01	8.50						
	Virtual Collocation - Co-Carrier Cross Connects/Direct Connect - Fiber Cable Support Structure, per linear foot, per cable			AMTFS	VE1CB	0.001										
	Virtual Collocation - Co-Carrier Cross Connects/Direct Connect - Copper/Coax Cable Support Structure, per linear foot, per cable			AMTFS UEPSX, UEPSB,	VE1CD	0.0015										
	Virtual Collocation 2-Wire Cross Connect, Port Virtual Collocation 4-Wire Cross Connect, Port			UEPSR, UEPSB, UEPSR, UEP2C UEPDD, UEPEX	VE1R2 VE1R4	0.0268 0.0536	12.37 12.47	11.87 11.94	6.04 6.59	5.45 5.91						

	TION - Mississippi												Att: 4 Exh: B			
ATEGORY	RATE ELEMENTS	Interim	Zone	BCS	usoc			RATES(\$)			Svc Order Submitted Elec per LSR		Incremental Charge - Manual Svc Order vs. Electronic- 1st	Incremental Charge - Manual Svc Order vs. Electronic- Add'l	Incremental Charge - Manual Svc Order vs. Electronic- Disc 1st	Incrementa Charge - Manual Svo Order vs. Electronic Disc Add'l
-+-						Rec	Nonrec		Nonrecurring		00450	001441		Rates(\$)	001411	0011411
			<u> </u>				First	Add'l	First	Add'l	SOMEC	SOMAN	SOMAN	SOMAN	SOMAN	SOMAN
CFA	Virtual Callegation CEA Information Decord Decues now		1	1	_	1							-		1	1
	Virtual Collocation - CFA Information Resend Request, per Premises, per Arrangement, per request			AMTFS	VE1QR		77.41									
Cable	Records - Note: The rates in the First & Additional columns will a	ctually k	o billor			enactivaly	77.41		l l		l				l .	
Cabic	Virtual Collocation Cable Records - per request	Ctually s	l	AMTFS	VE1BA	Specialities	763.69	S 490.94	133.77							
	Virtual Collocation Cable Records - VG/DS0 Cable, per cable					1										
	record			AMTFS	VE1BB		328.81		190.22							
	Virtual Collocation Cable Records - VG/DS0 Cable, per each 100															
	pair			AMTFS	VE1BC		4.84		5.93							
	Virtual Collocation Cable Records - DS1, per T1TIE			AMTFS	VE1BD		2.27		2.78							
	Virtual Collocation Cable Records - DS3, per T3TIE			AMTFS	VE1BE		7.92		9.72							
	Virtual Collocation Cable Records - Fiber Cable, per 99 fiber			AMTEO	VE455]										
	records Virtual Callagation Cable Bassards, CAT F/D IAF	-	-	AMTES	VE1BF	 	84.98		77.58							
C	Virtual Collocation Cable Records - CAT 5/RJ45	l	<u> </u>	AMTFS	VE1B5	<u> </u>	2.27		2.78						l .	
Securi			1			1										
	Virtual collocation - Security escort, basic time, normally scheduled work hours			AMTFS	SPTBX		17.02	10.79								
	Virtual collocation - Security escort, overtime, outside of normally			/ WITT O	OI IBX	1	17.02	10.75								
	scheduled work hours on a normal working day			AMTFS	SPTOX		22.17	13.94								
	Virtual collocation - Security escort, premium time, outside of a															
	scheduled work day			AMTFS	SPTPX		27.32	17.08								
Mainte	enance				L-								L.	J.		
	Virtual collocation - Maintenance in CO - Basic, per half hour			AMTFS	CTRLX		28.09	10.79								
	Virtual collocation - Maintenance in CO - Overtime, per half hour			AMTFS	SPTOM		36.69	13.94								
	Virtual collocation - Maintenance in CO - Premium per half hour			AMTFS	SPTPM		45.28	17.08								
Entran	nce Cable			I												
_	Virtual Collocation - Cable Installation Charge, per cable		-	AMTFS AMTFS	ESPCX ESPSX	15,24	926.27		22.62							
LLOCATIO	Virtual Collocation - Cable Support Structure, per cable N IN THE REMOTE SITE		<u> </u>	AMITES	ESPSX	15.24										
	cal Remote Site Collocation		l			l I					l I					
rilysic	Physical Collocation in the Remote Site - Application Fee		1	CLORS	PE1RA		309.48		168.63						l	
	Cabinet Space in the Remote Site per Bay/ Rack		†	CLORS	PE1RB	210.05	000.10		100.00							
	Physical Collocation in the Remote Site - Security Access - Key			CLORS	PE1RD		13.17									
	Physical Collocation in the Remote Site - Space Availability Report															
	per Premises Requested			CLORS	PE1SR		116.54									
	Physical Collocation in the Remote Site - Remote Site CLLI Code															
	Request, per CLLI Code Requested			CLORS	PE1RE		37.77									
	Remote Site DLEC Data (BRSDD), per Compact Disk, per CO			CLORS	PE1RR		233.14									
	Remote Site DLEC Data (BRSDD), per Compact Disk, per CO Physical Collocation - Security Escort for Basic Time - normally			CLORS			233.14									
	Remote Site DLEC Data (BRSDD), per Compact Disk, per CO Physical Collocation - Security Escort for Basic Time - normally scheduled work, per half hour				PE1RR PE1BT			10.79								
	Remote Site DLEC Data (BRSDD), per Compact Disk, per CO Physical Collocation - Security Escort for Basic Time - normally scheduled work, per half hour Physical Collocation - Security Escort for Overtime - outside of			CLORS			233.14	10.79								
	Remote Site DLEC Data (BRSDD), per Compact Disk, per CO Physical Collocation - Security Escort for Basic Time - normally scheduled work, per half hour Physical Collocation - Security Escort for Overtime - outside of normally scheduled working hours on a scheduled work day, per			CLORS	PE1BT		233.14 17.02									
	Remote Site DLEC Data (BRSDD), per Compact Disk, per CO Physical Collocation - Security Escort for Basic Time - normally scheduled work, per half hour Physical Collocation - Security Escort for Overtime - outside of normally scheduled working hours on a scheduled work day, per half hour			CLORS			233.14	10.79								
	Remote Site DLEC Data (BRSDD), per Compact Disk, per CO Physical Collocation - Security Escort for Basic Time - normally scheduled work, per half hour Physical Collocation - Security Escort for Overtime - outside of normally scheduled working hours on a scheduled work day, per half hour Physical Collocation - Security Escort for Premium Time - outside			CLORS CLORS	PE1BT		233.14 17.02 22.17	13.94								
Adjace	Remote Site DLEC Data (BRSDD), per Compact Disk, per CO Physical Collocation - Security Escort for Basic Time - normally scheduled work, per half hour Physical Collocation - Security Escort for Overtime - outside of normally scheduled working hours on a scheduled work day, per half hour Physical Collocation - Security Escort for Premium Time - outside of scheduled work day, per half hour			CLORS	PE1BT		233.14 17.02									
Adjace	Remote Site DLEC Data (BRSDD), per Compact Disk, per CO Physical Collocation - Security Escort for Basic Time - normally scheduled work, per half hour Physical Collocation - Security Escort for Overtime - outside of normally scheduled working hours on a scheduled work day, per half hour Physical Collocation - Security Escort for Premium Time - outside of scheduled work day, per half hour ent Remote Site Collocation			CLORS CLORS CLORS	PE1BT PE1OT PE1PT		233.14 17.02 22.17 27.32	13.94 17.08								
Adjace	Remote Site DLEC Data (BRSDD), per Compact Disk, per CO Physical Collocation - Security Escort for Basic Time - normally scheduled work, per half hour Physical Collocation - Security Escort for Overtime - outside of normally scheduled working hours on a scheduled work day, per half hour Physical Collocation - Security Escort for Premium Time - outside of scheduled work day, per half hour			CLORS CLORS	PE1BT		233.14 17.02 22.17	13.94								
Adjace	Remote Site DLEC Data (BRSDD), per Compact Disk, per CO Physical Collocation - Security Escort for Basic Time - normally scheduled work, per half hour Physical Collocation - Security Escort for Overtime - outside of normally scheduled working hours on a scheduled work day, per half hour Physical Collocation - Security Escort for Premium Time - outside of scheduled work day, per half hour ent Remote Site Collocation			CLORS CLORS CLORS	PE1BT PE1OT PE1PT	0.134	233.14 17.02 22.17 27.32	13.94 17.08								
Adjace	Remote Site DLEC Data (BRSDD), per Compact Disk, per CO Physical Collocation - Security Escort for Basic Time - normally scheduled work, per half hour Physical Collocation - Security Escort for Overtime - outside of normally scheduled working hours on a scheduled work day, per half hour Physical Collocation - Security Escort for Premium Time - outside of scheduled work day, per half hour ent Remote Site Collocation Remote Site-Adjacent Collocation-Application Fee			CLORS CLORS CLORS CLORS CLORS	PE10T PE1PT PE1RU PE1RT	0.134	233.14 17.02 22.17 27.32	13.94 17.08								
	Remote Site DLEC Data (BRSDD), per Compact Disk, per CO Physical Collocation - Security Escort for Basic Time - normally scheduled work, per half hour Physical Collocation - Security Escort for Overtime - outside of normally scheduled working hours on a scheduled work day, per half hour Physical Collocation - Security Escort for Premium Time - outside of scheduled work day, per half hour ent Remote Site Collocation Remote Site-Adjacent Collocation-Application Fee Remote Site-Adjacent Collocation - Real Estate, per square foot Remote Site-Adjacent Collocation - AC Power, per breaker amp			CLORS CLORS CLORS CLORS CLORS CLORS CLORS CLORS	PE1DT PE1PT PE1RU PE1RT PE1RS	6.27	233.14 17.02 22.17 27.32 755.62	13.94 17.08 755.62								
NOTE	Remote Site DLEC Data (BRSDD), per Compact Disk, per CO Physical Collocation - Security Escort for Basic Time - normally scheduled work, per half hour Physical Collocation - Security Escort for Overtime - outside of normally scheduled working hours on a scheduled work day, per half hour Physical Collocation - Security Escort for Premium Time - outside of scheduled work day, per half hour ent Remote Site Collocation Remote Site-Adjacent Collocation-Application Fee Remote Site-Adjacent Collocation - Real Estate, per square foot Remote Site-Adjacent Collocation - AC Power, per breaker amp : If Security Escort and/or Add'l Engineering Fees become necess	sary for	adjacei	CLORS CLORS CLORS CLORS CLORS CLORS CLORS CLORS	PE1DT PE1PT PE1RU PE1RT PE1RS	6.27	233.14 17.02 22.17 27.32 755.62	13.94 17.08 755.62								
NOTE	Remote Site DLEC Data (BRSDD), per Compact Disk, per CO Physical Collocation - Security Escort for Basic Time - normally scheduled work, per half hour Physical Collocation - Security Escort for Overtime - outside of normally scheduled working hours on a scheduled work day, per half hour Physical Collocation - Security Escort for Premium Time - outside of scheduled work day, per half hour ent Remote Site Collocation Remote Site-Adjacent Collocation-Application Fee Remote Site-Adjacent Collocation - Real Estate, per square foot Remote Site-Adjacent Collocation - AC Power, per breaker amp : If Security Escort and/or Add'l Engineering Fees become necess I Remote Site Collocation	sary for	adjacei	CLORS the Part	6.27	233.14 17.02 22.17 27.32 755.62	13.94 17.08 755.62									
NOTE	Remote Site DLEC Data (BRSDD), per Compact Disk, per CO Physical Collocation - Security Escort for Basic Time - normally scheduled work, per half hour Physical Collocation - Security Escort for Overtime - outside of normally scheduled working hours on a scheduled work day, per half hour Physical Collocation - Security Escort for Premium Time - outside of scheduled work day, per half hour ent Remote Site Collocation Remote Site-Adjacent Collocation-Application Fee Remote Site-Adjacent Collocation - Real Estate, per square foot Remote Site-Adjacent Collocation - AC Power, per breaker amp : If Security Escort and/or Add'l Engineering Fees become necess	sary for	adjacei	CLORS CLORS CLORS CLORS CLORS CLORS CLORS CLORS	PE1DT PE1PT PE1RU PE1RT PE1RS	6.27	233.14 17.02 22.17 27.32 755.62	13.94 17.08 755.62	168.63							
NOTE	Remote Site DLEC Data (BRSDD), per Compact Disk, per CO Physical Collocation - Security Escort for Basic Time - normally scheduled work, per half hour Physical Collocation - Security Escort for Overtime - outside of normally scheduled working hours on a scheduled work day, per half hour Physical Collocation - Security Escort for Premium Time - outside of scheduled work day, per half hour ent Remote Site Collocation Remote Site-Adjacent Collocation-Application Fee Remote Site-Adjacent Collocation - Real Estate, per square foot Remote Site-Adjacent Collocation - AC Power, per breaker amp : If Security Escort and/or Add'l Engineering Fees become necess I Remote Site Collocation Virtual Collocation in the Remote Site - Application Fee	sary for	adjacei	CLORS the Part	6.27 ies will negotiate	233.14 17.02 22.17 27.32 755.62	13.94 17.08 755.62	168.63								
NOTE	Remote Site DLEC Data (BRSDD), per Compact Disk, per CO Physical Collocation - Security Escort for Basic Time - normally scheduled work, per half hour Physical Collocation - Security Escort for Overtime - outside of normally scheduled working hours on a scheduled work day, per half hour Physical Collocation - Security Escort for Premium Time - outside of scheduled work day, per half hour ent Remote Site Collocation Remote Site-Adjacent Collocation-Application Fee Remote Site-Adjacent Collocation - Real Estate, per square foot Remote Site-Adjacent Collocation - AC Power, per breaker amp : If Security Escort and/or Add'l Engineering Fees become necess I Remote Site Collocation Virtual Collocation in the Remote Site - Application Fee Virtual Collocation in the Remote Site - Per Bay/Rack of Space	sary for	adjacei	CLORS CLORS CLORS CLORS CLORS CLORS CLORS CLORS CLORS CLORS cremote site collections	PE1BT PE1OT PE1PT PE1RU PE1RT PE1RS pe1RS penton, the Part	6.27	233.14 17.02 22.17 27.32 755.62	13.94 17.08 755.62	168.63							
NOTE	Remote Site DLEC Data (BRSDD), per Compact Disk, per CO Physical Collocation - Security Escort for Basic Time - normally scheduled work, per half hour Physical Collocation - Security Escort for Overtime - outside of normally scheduled working hours on a scheduled work day, per half hour Physical Collocation - Security Escort for Premium Time - outside of scheduled work day, per half hour ent Remote Site Collocation Remote Site-Adjacent Collocation-Application Fee Remote Site-Adjacent Collocation - Real Estate, per square foot Remote Site-Adjacent Collocation - AC Power, per breaker amp : If Security Escort and/or Add'l Engineering Fees become necess I Remote Site Collocation Virtual Collocation in the Remote Site - Application Fee Virtual Collocation in the Remote Site - Per Bay/Rack of Space Virtual Collocation in the Remote Site - Space Availability Report	sary for	adjacei	CLORS CLORS CLORS CLORS CLORS CLORS CLORS CLORS CLORS Tremote site colloc	PE1BT PE1OT PE1PT PE1RU PE1RT PE1RS pation, the Part VE1RB VE1RC	6.27 ies will negotiate	233.14 17.02 22.17 27.32 755.62 appropriate ra 309.48	13.94 17.08 755.62	168.63							
NOTE	Remote Site DLEC Data (BRSDD), per Compact Disk, per CO Physical Collocation - Security Escort for Basic Time - normally scheduled work, per half hour Physical Collocation - Security Escort for Overtime - outside of normally scheduled working hours on a scheduled work day, per half hour Physical Collocation - Security Escort for Premium Time - outside of scheduled work day, per half hour ent Remote Site Collocation Remote Site-Adjacent Collocation-Application Fee Remote Site-Adjacent Collocation - Real Estate, per square foot Remote Site-Adjacent Collocation - AC Power, per breaker amp : If Security Escort and/or Add'l Engineering Fees become necess IR Remote Site Collocation Virtual Collocation in the Remote Site - Application Fee Virtual Collocation in the Remote Site - Per Bay/Rack of Space Virtual Collocation in the Remote Site - Space Availability Report per Premises requested	sary for	adjacei	CLORS CLORS CLORS CLORS CLORS CLORS CLORS CLORS CLORS CLORS CLORS Tremote site colloc	PE1BT PE1OT PE1PT PE1RU PE1RT PE1RS pation, the Part	6.27 ies will negotiate	233.14 17.02 22.17 27.32 755.62	13.94 17.08 755.62	168.63							
NOTE	Remote Site DLEC Data (BRSDD), per Compact Disk, per CO Physical Collocation - Security Escort for Basic Time - normally scheduled work, per half hour Physical Collocation - Security Escort for Overtime - outside of normally scheduled working hours on a scheduled work day, per half hour Physical Collocation - Security Escort for Premium Time - outside of scheduled work day, per half hour ent Remote Site Collocation Remote Site-Adjacent Collocation-Application Fee Remote Site-Adjacent Collocation - Real Estate, per square foot Remote Site-Adjacent Collocation - AC Power, per breaker amp : If Security Escort and/or Add'l Engineering Fees become necess I Remote Site Collocation Virtual Collocation in the Remote Site - Application Fee Virtual Collocation in the Remote Site - Per Bay/Rack of Space Virtual Collocation in the Remote Site - Space Availability Report	sary for	adjacei	CLORS CLORS CLORS CLORS CLORS CLORS CLORS CLORS CLORS Tremote site colloc	PE1BT PE1OT PE1PT PE1RU PE1RT PE1RS pation, the Part VE1RB VE1RC	6.27 ies will negotiate	233.14 17.02 22.17 27.32 755.62 appropriate ra 309.48	13.94 17.08 755.62	168.63							

COLLOCAT	ION - Mississippi												Att: 4 Exh: B			
CATEGORY	RATE ELEMENTS	Interim	Zone	BCS	usoc			RATES(\$)				Submitted		Incremental Charge - Manual Svc Order vs. Electronic- Add'I	Incremental Charge - Manual Svc Order vs. Electronic- Disc 1st	Charge -
						Rec	Nonrec	urring	Nonrecurring	Disconnect			oss	Rates(\$)		
						Kec	First	Add'l	First	Add'l	SOMEC	SOMAN	SOMAN	SOMAN	SOMAN	SOMAN
	Adjacent Collocation - Space Charge per Sq. Ft.			CLOAC	PE1JA	0.0678										1
	Adjacent Collocation - Electrical Facility Charge per Linear Ft.			CLOAC	PE1JC	4.68										
	Adjacent Collocation - 2-Wire Cross-Connects Adjacent Collocation - 4-Wire Cross-Connects Adjacent Collocation - DS1 Cross-Connects Adjacent Collocation - DS3 Cross-Connects			UEANL,UEQ,UEA,U CL, UAL, UHL, UDN UEA,UHL,UDL,UCL USL UE3	PE1JE PE1JF PE1JG PE1JH	0.0223 0.0446 1.05 14.27	12.37 12.47 22.16 21.01	11.87 11.94 16.02 15.29	6.04 6.59 6.60 7.61	5.45 5.91 5.97 6.10						
	Adjacent Collocation - D33 Cross-Connect			CLOAC	PE1JJ	2.42	21.01	15.29	7.61	6.10						+
	Adjacent Collocation - 4-Fiber Cross-Connect Adjacent Collocation - Application Fee			CLOAC CLOAC	PE1JK PE1JB	4.62	25.70 1,585.83	19.97	10.01	8.50						
	Adjacent Collocation - 120V, Single Phase Standby Power Rate per AC Breaker Amp			CLOAC	PE1JL	5.29	-									
	Adjacent Collocation - 240V, Single Phase Standby Power Rate per AC Breaker Amp			CLOAC	PE1JM	10.58										
	Adjacent Collocation - 120V, Three Phase Standby Power Rate per AC Breaker Amp			CLOAC	PE1JN	15.87										
	Adjacent Collocation - 277V, Three Phase Standby Power Rate per AC Breaker Amp			CLOAC	PE1JO	36.65										

COLLOCAT	ON - North Carolina											Att: 4 Exh: B			
CATEGORY		Interim	Zone	BCS	usoc			RATES(\$)	I Name of St	Svc Order Submitted Elec per LSR	Submitted Manually	Incremental Charge - Manual Svc Order vs. Electronic- 1st	Charge - Manual Svc Order vs. Electronic- Add'l	Incremental Charge - Manual Svc Order vs. Electronic- Disc 1st	Incremental Charge - Manual Svc Order vs. Electronic- Disc Add'l
						Rec	First	curring Add'l	Nonrecurring Disconne First Add'		SOMAN	SOMAN	Rates(\$) SOMAN	SOMAN	SOMAN
							FIISL	Add I	First Auu	SOWIEC	JOIVIAIN	SOWAN	SOWAN	SOWAN	SOWAN
PHYSICAL COL	LOCATION														
Applica					•	,		1							,
	Physical Collocation - Initial Application Fee			CLO	PE1BA		2,322.00 2,311.00								+
	Physical Collocation - Subsequent Application Fee Physical Collocation - Co-Carrier Cross Connects/Direct Connect,			CLO	PE1CA	1	2,311.00			-					-
	Application Fee, per application			CLO	PE1DT		317.20								i
	Physical Collocation Administrative Only - Application Fee			CLO	PE1BL		741.44								
	Physical Collocation - Application Cost, Simple Augment			CLO	PE1KS		269.83		1.15						Ĺ
-	Physical Collocation - Application Cost, Minor Augment			CLO CLO	PE1KM PE1K1		493.40 1,012.00		1.15 1.15						
	Physical Collocation - Application Cost, Intermediate Augment Physical Collocation - Application Cost - Major Augment			CLO	PE1K1 PE1KJ		2.343.00		1.15						+
	Preparation			020	II E III O	1	2,040.00		1.10	1	1	1	ı		
	Physical Collocation - Floor Space, per sq feet			CLO	PE1PJ	2.69									
	Physical Collocation - Space Enclosure, welded wire, first 50														
	square feet			CLO	PE1BX		534.44								+
	Physical Collocation - Space enclosure, welded wire, first 100 square feet		1	CLO	PE1BW		559.81								1
	Physical Collocation - Space enclosure, welded wire, each			CLO	I LIDW		339.01								—
	additional 50 square feet			CLO	PE1CW		25.37								i
	Physical Collocation - Space Preparation - C.O. Modification per														[
	square ft.			CLO	PE1SK	2.42									
	Physical Collocation - Space Preparation, Common Systems Modifications-Cageless, per square foot			CLO	PE1SL	2.88									ĺ
	Physical Collocation - Space Preparation - Common Systems			CLO	FEIOL	2.00				+					
	Modifications-Caged, per cage			CLO	PE1SM	97.98									i
	Physical Collocation - Space Preparation - Firm Order Processing			CLO	PE1SJ		1,196.00								
	Physical Collocation - Space Availability Report, per Central Office Requested			CLO	PE1SR		2,140.00								ĺ
Power	Requested			CLO	FEION		2,140.00		<u> </u>			1	l		1
	Physical Collocation - Power, -48V DC Power - per Fused Amp														
	Requested			CLO	PE1PL	7.65									<u> </u>
	Physical Collocation - Power, 120V AC Power, Single Phase, per														i
	Breaker Amp			CLO	PE1FB	5.50									
	Physical Collocation - Power, 240V AC Power, Single Phase, per Breaker Amp			CLO	PE1FD	11.01									i
	Physical Collocation - Power, 120V AC Power, Three Phase, per			OLO	ILIID	11.01									
	Breaker Amp			CLO	PE1FE	16.51									İ
	Physical Collocation - Power, 277V AC Power, Three Phase, per														i
Crean	Breaker Amp Connects (Cross Connects, Co-Carrier Cross Connects, and Por	4-1		CLO	PE1FG	38.12									1
Cross C	connects (Cross Connects, Co-Carrier Cross Connects, and Por	13)	1	UEANL,UEQ,											
			1	UNCNX, UEA, UCL,											1
				UAL, UHL, UDN,											ĺ
\vdash	Physical Collocation - 2-wire cross-connect, loop, provisioning		<u> </u>	UNCVX	PE1P2	0.0309	19.77	14.95							
	Physical Collocation - 4-wire cross-connect, loop, provisioning			UEA, UHL, UNCVX, UNCDX, UCL, UDL	PE1P4	0.0618	19.95	15.05							ĺ
	i nysical collocation - 4-wire cross-confiect, loop, provisioning			WDS1L, WDS1S,		0.0016	19.90	13.03			1				
				UXTD1, ULDD1, USLEL, UNLD1, U1TD1, UNC1X, UEPSR, UEPSB, UEPSE, UEPSP,											
	Physical Collocation -DS1 Cross-Connect for Physical			USL, UEPEX,											1
	Collocation, provisioning			UEPDX	PE1P1	1.38	39.15	23.20							!
	Physical Collocation - DS3 Cross-Connect, provisioning			UE3, U1TD3, UXTD3, UXTS1, UNC3X, UNCSX, ULDD3, U1TS1, ULDS1, UNLD3, UEPEX, UEPDX, UEPSR, UEPSB, UEPSE, UEPSP	PE1P3	17.62	38.25	21.94							
	r nysicai collocation - Dos Cross-Connect, provisioning		1	ULFOE, UEPOP	II E IF3	17.02	30.25	21.94	1		1	1	l .		

COLLOCAT	ION - North Carolina												Att: 4 Exh: B			
CATEGORY	RATE ELEMENTS	Interim	Zone	BCS	usoc			RATES(\$)			Svc Order Submitted Elec per LSR		Incremental Charge - Manual Svc Order vs. Electronic- 1st	Incremental Charge - Manual Svc Order vs. Electronic- Add'I	Incremental Charge - Manual Svc Order vs. Electronic- Disc 1st	Incremental Charge - Manual Svc Order vs. Electronic- Disc Add'l
			<u> </u>		-	Rec	Nonrec First	urring Add'l	Nonrecurring First	Add'l	SOMEC	SOMAN	SOMAN	Rates(\$) SOMAN	SOMAN	SOMAN
	Physical Collocation - 2-Fiber Cross-Connect			CLO, ULDO3, ULD12, ULD48, U1TO3, U1T12, U1T48, UDLO3, UDL12, UDF	PE1F2	3.50	38.25	21.94	Filst	Audi	SOMEC	SOWAN	SOMAN	SOWAR	SOWAN	SOWAN
	Physical Collocation - 4-Fiber Cross-Connect			ULDO3, ULD12, ULD48, U1TO3, U1T12, U1T48, UDLO3, UDL12, UDF, UDFCX	PE1F4	6.20	43.96	26.17								
	Physical Collocation - Co-Carrier Cross Connects/Direct Connect - Fiber Cable Support Structure, per linear foot, per cable.			CLO	PE1ES	0.0028										
	Physical Collocation - Co-Carrier Cross Connect/Direct Connect - Copper/Coax Cable Support Structure, per linear foot, per cable.			CLO	PE1DS	0.0041										
	Physical Collocation 2-Wire Cross Connect, Port			UEPSR, UEPSP, UEPSE, UEPSB, UEPSX, UEP2C	PE1R2	0.0309	19.77	14.95					26.94	12.76		
	Physical Collocation 4-Wire Cross Connect, Port	l	<u> </u>	UEPEX, UEPDD	PE1R4	0.0618	19.95	15.05	I	I	1		26.94	12.76		l
Securit	Physical Collocation - Security Escort for Basic Time - normally															
	scheduled work, per half hour Physical Collocation - Security Escort for Overtime - outside of			CLO	PE1BT		33.68	21.34								
	normally scheduled working hours on a scheduled work day, per half hour			CLO	PE1OT		43.87	27.57								
	Physical Collocation - Security Escort for Premium Time - outside of scheduled work day, per half hour			CLO	PE1PT		54.06	33.80								
	Physical Collocation - Security Access System - Security System per Central Office, per Sq. Ft.			CLO	PE1AY	0.0135										
	Physical Collocation -Security Access System - New Card Activation, per Card Activation (First), per State			CLO	PE1A1	0.0622	15.00									
	Physical Collocation-Security Access System-Administrative Change, existing Access Card, per Request, per State, per Card Physical Collocation - Security Access System - Replace Lost or			CLO	PE1AA		15.51									
	Stolen Card, per Card			CLO	PE1AR		15.00									
	Physical Collocation - Security Access - Initial Key, per Key			CLO	PE1AK		15.00									
	Physical Collocation - Security Access - Key, Replace Lost or Stolen Key, per Key			CLO	PE1AL		15.00									
CFA	Physical Collocation - CFA Information Resend Request, per premises, per arrangement, per request			CLO	PE1C9		77.48									
Cable F	Records - Note: The rates in the First & Additional columns will a	ctually b	oe billed			respectively	1450.00	0.027.00	045.00	045.00	1		1	1	1	1
	Physical Collocation - Cable Records, per request Physical Collocation, Cable Records, VG/DS0 Cable, per cable record (maximum 3600 records)			CLO	PE1CR PE1CD		1458.00 622.69	622.69	245.00 346.35	245.00 346.35						
	Physical Collocation, Cable Records, VG/DS0 Cable, per each 100 pair			CLO	PE1CO		8.77	8.77	10.32	10.32						
	Physical Collocation, Cable Records, DS1, per T1 TIE Physical Collocation, Cable Records, DS3, per T3 TIE			CLO CLO	PE1C1 PE1C3		4.35 15.22	4.35 15.22	5.11 17.90	5.11 17.90	1				· · · · ·	
	Physical Collocation - Cable Records, 503, per 15 Tiz. Physical Collocation - Cable Records, Fiber Cable, per cable record (maximum 99 records)			CLO	PE1CB		163.61	163.61	143.32	143.32						
	Physical Collocation, Cable Records, CAT5/RJ45			CLO	PE1C5		2.27	103.01	2.78	143.32						
Virtual	to Physical Physical Collocation - Virtual to Physical Collocation Relocation, per Voice Grade Circuit			CLO	PE1BV		33.00									
	Physical Collocation - Virtual to Physical Collocation Relocation, per DSO Circuit			CLO	PE1BO		33.00									
	Physical Collocation - Virtual to Physical Collocation Relocation, per DS1 Circuit			CLO	PE1B0		52.00									
	Physical Collocation - Virtual to Physical Collocation Relocation,		1		1					i						Ì

	TION - North Carolina												Att: 4 Exh: B			
CATEGORY	RATE ELEMENTS	Interim	Zone	BCS	usoc			RATES(\$)				Svc Order Submitted Manually per LSR	Incremental Charge - Manual Svc Order vs. Electronic- 1st	Incremental Charge - Manual Svc Order vs. Electronic- Add'I	Incremental Charge - Manual Svc Order vs. Electronic- Disc 1st	Incrementa Charge - Manual Svo Order vs. Electronic- Disc Add'l
						Rec	Nonred		Nonrecurring		001450	0011411		Rates(\$)	0011411	001111
	Physical Collocation - Virtual to Physical Collocation In-Place, Per Voice Grade Circuit			CLO	PE1BR		First 69.51	Add'I 20.45	First	Add'l	SOMEC	SUMAN	SOMAN	SOMAN	SOMAN	SOMAN
	Physical Collocation Virtual to Physical Collocation In-Place, Per DSO Circuit			CLO	PE1BP		69.51	20.45								
	Physical Collocation - Virtual to Physical Collocation In-Place, Per DS1 Circuit			CLO	PE1BS		78.93	29.87								
	Physical Collocation - Virtual to Physical Collocation In-Place, per DS3 Circuit			CLO	PE1BE		75.11	26.04								
Entra	nce Cable															
	Physical Collocation - Fiber Cable Installation, Pricing, non- recurring charge, per Entrance Cable			CLO	PE1BD		1,233.00									
	Physical Collocation - Fiber Cable Support Structure, per Entrance Cable			CLO	PE1PM	20.57										
	Physical Collocation - Fiber Entrance Cable Installation, per Fiber			CLO	PE1ED		7.79									
	LLOCATION										l .					
Аррік	virtual Collocation - Application Fee	1		AMTFS	EAF	1	1,195.00		1	1						
	Virtual Collocation - Co-Carrier Cross Connects/Direct Connect, Application Fee, per application			AMTFS	VE1CA		317.20									
0	Virtual Collocation Administrative Only - Application Fee			AMTFS	VE1AF		741.44									
	e Preparation Virtual Collocation - Floor Space, per sq. ft.	I		AMTFS	ESPVX	2.69										
Powe																
	Virtual Collocation - Power, per fused amp s Connects (Cross Connects, Co-Carrier Cross Connects, and Po			AMTFS	ESPAX	7.65										
	Virtual Collocation - 2-wire cross-connect, loop, provisioning			UEANL, UEA, UDN, UAL, UHL, UCL, UEQ, UNCVX,	LIEAGO	0.0005	40.77	14.95								
				UNCDX, UNCNX UEA, UHL, UCL, UDL, UNCVX.	UEAC2	0.0225	19.77	14.95								
	Virtual Collocation - 4-wire cross-connect, loop, provisioning			UEA, UHL, UCL, UDL, UNCVX, UNCDX ULR, UXTD1,	UEAC4	0.0449	19.77	15.05								
	Virtual Collocation - 4-wire cross-connect, loop, provisioning Virtual collocation - Special Access & UNE, cross-connect per DS1			UEA, UHL, UCL, UDL, UNCVX, UNCDX												
	Virtual collocation - Special Access & UNE, cross-connect per			UEA, UHL, UCL, UDL, UNCVX, UNCDX ULR, UXTD1, UNC1X, ULDD1, UNC1X, ULDD1, U1TD1, USLEL, UNLD1, USL, UEPEX, UEPDX	UEAC4	0.0449	19.95	15.05								
	Virtual collocation - Special Access & UNE, cross-connect per DS1 Virtual collocation - Special Access & UNE, cross-connect per			UEA, UHL, UCL, UDL, UNCVX, UNCDX ULR, UXTD1, UNCTX, ULDD1, U1TD1, USLEL, UNLD1, USL, UEPEX, UEPDX USL, UES, U1TD3, UXTS1, UXTD3, UNC3X, UNCSX, ULDD3, U1TS1, ULDS1, UDLSX,	UEAC4 CNC1X CND3X	0.0449	19.95 39.15	15.05 23.20								
	Virtual collocation - Special Access & UNE, cross-connect per DS1 Virtual collocation - Special Access & UNE, cross-connect per DS3 Virtual Collocation - 2-Fiber Cross Connects			UEA, UHL, UCL, UDL, UNCOX, UNCOX, ULR, UXTD1, UNC1X, ULDD1, U1TD1, USLEL, UNLD1, USL, UEPEX, UEPDX USL, UE3, U1TD3, UXTS1, UXTD3, UTS1, ULDS1, UTS1, ULDS1, UDLSX, UNLD3, UTS1, ULDS1, UDLSX, UNLD3, UTS1, ULDS1, UDLSX, UNLD3, UTS1, ULDS1, UDLSX, UNLD3, UTS1, ULDS1, UDLSX, UNLD3, UTS4, UTS3, ULDS3, ULD12, ULD48, UTS3, ULD12, ULD48, UDF12, UDL03, UTT48, UTT12, UTT03, ULD03, UTT48, UTT12, UTT03, ULD03, UTT48, UTT12, UTT03, ULD03, UTT48, UTT12, UTT03, ULD03, UTT49, UTT03, ULD03, UTT03, ULD03, UTT03, ULD03, UTT03, ULD03, ULT03, ULD03, ULT03, ULD03, ULT03, ULD03, ULT03, ULD03, ULT03, ULD03, ULT03, ULD03, ULT03, ULD03, ULT03, ULD03, ULT03, ULD03, ULT03, ULD03, ULT03, ULD03, ULT03, ULD03, ULT03, ULD03, ULT03, ULD03, ULT04, UNT05, ULT05, ULD03, ULD03, ULT05, ULD03, ULT05, ULD03, ULT05, ULD03,	UEAC4 CNC1X CND3X CND2F	0.0449 0.4195 4.41	39.15 38.25	23.20 21.94 21.94								
	Virtual collocation - Special Access & UNE, cross-connect per DS1 Virtual collocation - Special Access & UNE, cross-connect per DS3			UEA, UHL, UCL, UDL, UNCOX, UNCOX, ULR, UXTD1, UNC1X, ULDD1, U1TD1, USLEL, UNLD1, USL, UEPEX, UEPDX USL, UE3, U1TD3, UNC3X, UNCSX, UNCSX, UNCD3, U1TS1, ULDS1, UDSS, UTS1, ULDS1, UDS, UDS, UDS, UDS, UDS, UDS, UDS, UDS	UEAC4 CNC1X CND3X CND3X CNC2F	0.0449 0.4195 4.41 1.96	19.95 39.15 38.25	23.20								
	Virtual collocation - Special Access & UNE, cross-connect per DS1 Virtual collocation - Special Access & UNE, cross-connect per DS3 Virtual Collocation - 2-Fiber Cross Connects Virtual Collocation - 4-Fiber Cross Connects Virtual Collocation - Co-Carrier Cross Connects/Direct Connect - Fiber Cable Support Structure, per linear foot, per cable			UEA, UHL, UCL, UDL, UNCOX, UNCOX, ULR, UXTD1, UNC1X, ULDD1, U1TD1, USLEL, UNLD1, USL, UEPEX, UEPDX USL, UE3, U1TD3, UXTS1, UXTD3, UTS1, ULDS1, UTS1, ULDS1, UDLSX, UNLD3, UTS1, ULDS1, UDLSX, UNLD3, UTS1, ULDS1, UDLSX, UNLD3, UTS1, ULDS1, UDLSX, UNLD3, UTS1, ULDS1, UDLSX, UNLD3, UTS4, UTS3, ULDS3, ULD12, ULD48, UTS3, ULD12, ULD48, UDF12, UDL03, UTT48, UTT12, UTT03, ULD03, UTT48, UTT12, UTT03, ULD03, UTT48, UTT12, UTT03, ULD03, UTT48, UTT12, UTT03, ULD03, UTT49, UTT03, ULD03, UTT03, ULD03, UTT03, ULD03, UTT03, ULD03, ULT03, ULD03, ULT03, ULD03, ULT03, ULD03, ULT03, ULD03, ULT03, ULD03, ULT03, ULD03, ULT03, ULD03, ULT03, ULD03, ULT03, ULD03, ULT03, ULD03, ULT03, ULD03, ULT03, ULD03, ULT03, ULD03, ULT03, ULD03, ULT04, UNT05, ULT05, ULD03, ULD03, ULT05, ULD03, ULT05, ULD03, ULT05, ULD03,	UEAC4 CNC1X CND3X CND2F	0.0449 0.4195 4.41	39.15 38.25	23.20 21.94 21.94								
	Virtual collocation - Special Access & UNE, cross-connect per DS1 Virtual collocation - Special Access & UNE, cross-connect per DS3 Virtual Collocation - 2-Fiber Cross Connects Virtual Collocation - 4-Fiber Cross Connects Virtual Collocation - Co-Carrier Cross Connects/Direct Connect -			UEA, UHL, UCL, UDL, UNCVX, UNCDX ULR, UXTD1, UNCYX, ULDD1, U1TD1, USLEL, UNLD1, USLEL, UNLD1, USL, UEPEX, UEPDX USL, UE3, U1TD3, UXTS1, UXTD3, UNC3X, UNCSX, UNCD3, U1TD3, USST UDL12, UDL03, U1T48, U1T12, ULD31, ULD03, ULD03, ULD03, ULD03, ULD03, ULD03, ULD03, ULD03, ULD03, ULD03, ULD03, ULD03, ULD04, UDF12, ULD03, ULD12, ULD03, ULD12, ULD03, ULD12, ULD04, UDF14, UDF14, ULD04, UDF14, ULD04, UDF14, ULD04, UDF14, ULD04, UDF15, ULD04, UDF15, ULD04, UDF15, ULD04, UDF15, ULD04, UDF15, ULD04, UDF15, ULD04, UDF15, ULD04, UDF15, ULD04, UDF15, ULD04, UDF15, ULD04, UDF15, UNCO, UN	UEAC4 CNC1X CND3X CND3X CNC2F	0.0449 0.4195 4.41 1.96	39.15 38.25	23.20 21.94 21.94								
	Virtual collocation - Special Access & UNE, cross-connect per DS1 Virtual collocation - Special Access & UNE, cross-connect per DS3 Virtual Collocation - 2-Fiber Cross Connects Virtual Collocation - 4-Fiber Cross Connects Virtual Collocation - Co-Carrier Cross Connects/Direct Connect - Fiber Cable Support Structure, per linear foot, per cable Virtual Collocation - Co-Carrier Cross Connects/Direct Connect -			UEA, UHL, UCL, UDL, UNCOX, UNCOX, UNCOX, ULR, UXTD1, UNTD1, USLEL, UNLD1, USL, UEPEX, UEPDX USL, UE3, U1TD3, UNC3X, UNCSX, UNCSX, UNCSX, UNCSX, UNLD3, UTS1, ULDS1, UDS1, UEST, UDS1, UDS1, UDS3, UTS1, ULDS1, UDS3, UNC3X, UNLD3, UTS1, ULDS1, UDLSX, UNLD3, UTS4, UTS2, UDL12, UDL03, UD1748, UTS2, UDD12, ULD48, UDF148, UTS2, ULD03, ULD12, ULD48, UDF1703, ULD03, ULD12, ULD48, UDF1703, ULD03, ULD12, ULD48, UDF1703, ULD03, ULD12, ULD48, UDF18, UTS3, ULD03, ULD12, ULD48, UDF18, UDF19, UDL12, ULD48, UDF19, UDL12, ULD48, UDF19, UDL12, ULD48, UDF19, UDL12, ULD48, UDF19, UDL12, ULD48, UDF19, UDL12, ULD48, UDF19, UDS3, ULD12, ULD48, UDF19, UNTS3, ULD03, ULD12, ULD48, UDF19, UNTS3, ULD03, ULD15, ULD48, UDF19, UNTS5	UEAC4 CNC1X CND3X CND3X CNC2F CNC4F VE1CB	0.0449 0.4195 4.41 1.96 3.93	39.15 38.25	23.20 21.94 21.94								

COLLOCA	TION - North Carolina												Att: 4 Exh: B			
ATEGORY	RATE ELEMENTS	Interim	Zone	BCS	usoc			RATES(\$)			Svc Order Submitted Elec per LSR		Incremental Charge - Manual Svc Order vs. Electronic- 1st	Incremental Charge - Manual Svc Order vs. Electronic- Add'I	Incremental Charge - Manual Svc Order vs. Electronic- Disc 1st	Incrementa Charge - Manual Sv Order vs. Electronic Disc Add
						Rec	Nonrec		Nonrecurring					Rates(\$)		
							First	Add'l	First	Add'l	SOMEC	SOMAN	SOMAN	SOMAN	SOMAN	SOMAN
CFA	Vistual Callegation CEA Information December December 1			1	1	1			1	-				ı — —	1	1
	Virtual Collocation - CFA Information Resend Request, per Premises, per Arrangement, per request			AMTFS	VE1QR		77.48									
Cable	Records - Note: The rates in the First & Additional columns will a	ctually b	ne billed			spectively	77.40		L					l .		
Oubic	Virtual Collocation Cable Records - per request	l ctually s	I DIRECT	AMTFS	VE1BA	Specialiticity	I 1458.00	S 937.29	245.00	245.00						
	Virtual Collocation Cable Records - VG/DS0 Cable, per cable															
	record			AMTFS	VE1BB		622.69	622.69	346.35	346.35						
	Virtual Collocation Cable Records - VG/DS0 Cable, per each 100															
	pair			AMTFS	VE1BC		8.77	8.77	10.32	10.32						
	Virtual Collocation Cable Records - DS1, per T1TIE			AMTFS	VE1BD		4.35	4.35	5.11	5.11						
	Virtual Collocation Cable Records - DS3, per T3TIE			AMTFS	VE1BE		15.22	15.22	17.90	17.90						
	Virtual Collocation Cable Records - Fiber Cable, per 99 fiber				\/E.LDE		400.04		440.00	4 40 00						
	records	-	<u> </u>	AMTES	VE1BF	 	163.61	163.61	143.32	143.32				-		
Securi	Virtual Collocation Cable Records - CAT 5/RJ45	L	L	AMTFS	VE1B5	<u> </u>	4.35	4.35	5.11	5.11				l		
Securi	Virtual collocation - Security escort, basic time, normally scheduled		1	1		1								I		
	work hours			AMTFS	SPTBX		33.68	21.34								
	Virtual collocation - Security escort, overtime, outside of normally			,	0. 15/		00.00	21.01								
	scheduled work hours on a normal working day			AMTFS	SPTOX		43.87	27.57								
	Virtual collocation - Security escort, premium time, outside of a															
	scheduled work day			AMTFS	SPTPX		54.06	33.80								
Mainte	enance															
	Virtual collocation - Maintenance in CO - Basic, per half hour			AMTFS	CTRLX		52.03	21.22								
	Virtual collocation - Maintenance in CO - Overtime, per half hour			AMTFS	SPTOM		69.48	27.81								
	Virtual collocation - Maintenance in CO - Premium per half hour			AMTFS	SPTPM		86.94	34.40								
Entran	nce Cable			I==0	FOROV		4 000 00									
$-\!\!\!\!+\!\!\!\!-$	Virtual Collocation - Cable Installation Charge, per cable Virtual Collocation - Cable Support Structure, per cable		-	AMTFS AMTFS	ESPCX ESPSX	13.28	1,233.00									
LLOCATIO	ON IN THE REMOTE SITE			AWITES	ESFSX	13.20										
	cal Remote Site Collocation		1	l	L	l l			L. L	<u> </u>				l		
,	Physical Collocation in the Remote Site - Application Fee			CLORS	PE1RA		589.38		258.38							
	Cabinet Space in the Remote Site per Bay/ Rack			CLORS	PE1RB	218.07										
	Physical Collocation in the Remote Site - Security Access - Key			CLORS	PE1RD		15.00									
	Physical Collocation in the Remote Site - Space Availability Report															
	per Premises Requested			CLORS	PE1SR		215.55									
	Physical Collocation in the Remote Site - Remote Site CLLI Code															
	Request, per CLLI Code Requested			CLORS	PE1RE		70.65									
	Remote Site DLEC Data (BRSDD), per Compact Disk, per CO			CLORS	PE1RR		232.94									
	Physical Collocation - Security Escort for Basic Time - normally				DEADT		33.68	21.34								
								21.34								
	scheduled work, per half hour			CLORS	PE1BT		00.00									
	scheduled work, per half hour Physical Collocation - Security Escort for Overtime - outside of			CLORS	PEIRI		00.00									
	scheduled work, per half hour Physical Collocation - Security Escort for Overtime - outside of normally scheduled working hours on a scheduled work day, per															
	scheduled work, per half hour Physical Collocation - Security Escort for Overtime - outside of normally scheduled working hours on a scheduled work day, per half hour			CLORS	PE10T		43.87	27.57								
	scheduled work, per half hour Physical Collocation - Security Escort for Overtime - outside of normally scheduled working hours on a scheduled work day, per half hour Physical Collocation - Security Escort for Premium Time - outside			CLORS	PE1OT		43.87	27.57								
Adiace	scheduled work, per half hour Physical Collocation - Security Escort for Overtime - outside of normally scheduled working hours on a scheduled work day, per half hour Physical Collocation - Security Escort for Premium Time - outside of scheduled work day, per half hour															
Adjace	scheduled work, per half hour Physical Collocation - Security Escort for Overtime - outside of normally scheduled working hours on a scheduled work day, per half hour Physical Collocation - Security Escort for Premium Time - outside of scheduled work day, per half hour ent Remote Site Collocation			CLORS	PE1OT PE1PT		43.87 54.06	27.57 33.80								
Adjace	scheduled work, per half hour Physical Collocation - Security Escort for Overtime - outside of normally scheduled working hours on a scheduled work day, per half hour Physical Collocation - Security Escort for Premium Time - outside of scheduled work day, per half hour ent Remote Site Collocation Remote Site-Adjacent Collocation-Application Fee			CLORS CLORS	PE1PT PE1RU		43.87	27.57								
Adjace	scheduled work, per half hour Physical Collocation - Security Escort for Overtime - outside of normally scheduled working hours on a scheduled work day, per half hour Physical Collocation - Security Escort for Premium Time - outside of scheduled work day, per half hour ent Remote Site Collocation			CLORS	PE1OT PE1PT	0.134	43.87 54.06	27.57 33.80								
Adjace	scheduled work, per half hour Physical Collocation - Security Escort for Overtime - outside of normally scheduled working hours on a scheduled work day, per half hour Physical Collocation - Security Escort for Premium Time - outside of scheduled work day, per half hour ent Remote Site Collocation Remote Site-Adjacent Collocation-Application Fee Remote Site-Adjacent Collocation - Real Estate, per square foot			CLORS CLORS CLORS CLORS	PE1OT PE1PT PE1RU PE1RT	İ	43.87 54.06	27.57 33.80								
	scheduled work, per half hour Physical Collocation - Security Escort for Overtime - outside of normally scheduled working hours on a scheduled work day, per half hour Physical Collocation - Security Escort for Premium Time - outside of scheduled work day, per half hour ent Remote Site Collocation Remote Site-Adjacent Collocation-Application Fee Remote Site-Adjacent Collocation - Real Estate, per square foot Remote Site-Adjacent Collocation - AC Power, per breaker amp			CLORS CLORS CLORS CLORS CLORS	PE1OT PE1PT PE1RU PE1RT PE1RS	6.27	43.87 54.06 755.62	27.57 33.80 755.62								
NOTE	scheduled work, per half hour Physical Collocation - Security Escort for Overtime - outside of normally scheduled working hours on a scheduled work day, per half hour Physical Collocation - Security Escort for Premium Time - outside of scheduled work day, per half hour ent Remote Site Collocation Remote Site-Adjacent Collocation-Application Fee Remote Site-Adjacent Collocation - Real Estate, per square foot Remote Site-Adjacent Collocation - AC Power, per breaker amp :: If Security Escort and/or Add'l Engineering Fees become necess	sary for	adjacei	CLORS CLORS CLORS CLORS CLORS	PE1OT PE1PT PE1RU PE1RT PE1RS	6.27	43.87 54.06 755.62	27.57 33.80 755.62								
NOTE	scheduled work, per half hour Physical Collocation - Security Escort for Overtime - outside of normally scheduled working hours on a scheduled work day, per half hour Physical Collocation - Security Escort for Premium Time - outside of scheduled work day, per half hour ent Remote Site Collocation Remote Site-Adjacent Collocation-Application Fee Remote Site-Adjacent Collocation - Real Estate, per square foot Remote Site-Adjacent Collocation - AC Power, per breaker amp E: If Security Escort and/or Add'l Engineering Fees become necessil Remote Site Collocation	sary for	adjacer	CLORS CLORS CLORS CLORS CLORS CLORS cremote site colloc	PE1OT PE1PT PE1RU PE1RT PE1RS cation, the Part	6.27	43.87 54.06 755.62 e appropriate ra	27.57 33.80 755.62								
NOTE	scheduled work, per half hour Physical Collocation - Security Escort for Overtime - outside of normally scheduled working hours on a scheduled work day, per half hour Physical Collocation - Security Escort for Premium Time - outside of scheduled work day, per half hour ent Remote Site Collocation Remote Site-Adjacent Collocation-Application Fee Remote Site-Adjacent Collocation - Real Estate, per square foot Remote Site-Adjacent Collocation - AC Power, per breaker amp :: If Security Escort and/or Add'l Engineering Fees become necess	sary for	adjacei	CLORS CLORS CLORS CLORS CLORS	PE1OT PE1PT PE1RU PE1RT PE1RS	6.27	43.87 54.06 755.62	27.57 33.80 755.62	258.38							
NOTE	scheduled work, per half hour Physical Collocation - Security Escort for Overtime - outside of normally scheduled working hours on a scheduled work day, per half hour Physical Collocation - Security Escort for Premium Time - outside of scheduled work day, per half hour ent Remote Site Collocation Remote Site-Adjacent Collocation-Application Fee Remote Site-Adjacent Collocation - Real Estate, per square foot Remote Site-Adjacent Collocation - AC Power, per breaker amp E: If Security Escort and/or Add'I Engineering Fees become neces: If Remote Site Collocation Virtual Collocation in the Remote Site - Application Fee	sary for	adjacei	CLORS CLORS CLORS CLORS CLORS CLORS CLORS tremote site colloc	PE1OT PE1PT PE1RU PE1RT PE1RS cation, the Part	6.27 ies will negotiate	43.87 54.06 755.62 e appropriate ra	27.57 33.80 755.62	258.38							
NOTE	scheduled work, per half hour Physical Collocation - Security Escort for Overtime - outside of normally scheduled working hours on a scheduled work day, per half hour Physical Collocation - Security Escort for Premium Time - outside of scheduled work day, per half hour ent Remote Site Collocation Remote Site-Adjacent Collocation-Application Fee Remote Site-Adjacent Collocation - Real Estate, per square foot Remote Site-Adjacent Collocation - AC Power, per breaker amp Estaeurity Escort and/or Add'I Engineering Fees become necess Remote Site Collocation Virtual Collocation in the Remote Site - Application Fee Virtual Collocation in the Remote Site - Per Bay/Rack of Space	sary for	adjacei	CLORS CLORS CLORS CLORS CLORS CLORS cremote site colloc	PE1OT PE1PT PE1RU PE1RT PE1RS cation, the Part	6.27	43.87 54.06 755.62 e appropriate ra	27.57 33.80 755.62	258.38							
NOTE	scheduled work, per half hour Physical Collocation - Security Escort for Overtime - outside of normally scheduled working hours on a scheduled work day, per half hour Physical Collocation - Security Escort for Premium Time - outside of scheduled work day, per half hour ent Remote Site Collocation Remote Site-Adjacent Collocation-Application Fee Remote Site-Adjacent Collocation - Real Estate, per square foot Remote Site-Adjacent Collocation - AC Power, per breaker amp E: If Security Escort and/or Add'l Engineering Fees become necess I Remote Site Collocation Virtual Collocation in the Remote Site - Application Fee Virtual Collocation in the Remote Site - Per Bay/Rack of Space Virtual Collocation in the Remote Site - Space Availability Report	sary for	adjacei	CLORS CLORS CLORS CLORS CLORS Tremote site colloc	PE1OT PE1PT PE1RU PE1RT PE1RS cation, the Part VE1RB	6.27 ies will negotiate	43.87 54.06 755.62 e appropriate ra 589.38	27.57 33.80 755.62	258.38							
NOTE	scheduled work, per half hour Physical Collocation - Security Escort for Overtime - outside of normally scheduled working hours on a scheduled work day, per half hour Physical Collocation - Security Escort for Premium Time - outside of scheduled work day, per half hour ent Remote Site Collocation Remote Site-Adjacent Collocation-Application Fee Remote Site-Adjacent Collocation - Real Estate, per square foot Remote Site-Adjacent Collocation - AC Power, per breaker amp is if Security Escort and/or Add'l Engineering Fees become necess I Remote Site Collocation Virtual Collocation in the Remote Site - Application Fee Virtual Collocation in the Remote Site - Per Bay/Rack of Space Virtual Collocation in the Remote Site - Space Availability Report per Premises requested	sary for	adjacei	CLORS CLORS CLORS CLORS CLORS CLORS CLORS tremote site colloc	PE1OT PE1PT PE1RU PE1RT PE1RS cation, the Part	6.27 ies will negotiate	43.87 54.06 755.62 e appropriate ra	27.57 33.80 755.62	258.38							
NOTE	scheduled work, per half hour Physical Collocation - Security Escort for Overtime - outside of normally scheduled working hours on a scheduled work day, per half hour Physical Collocation - Security Escort for Premium Time - outside of scheduled work day, per half hour ent Remote Site Collocation Remote Site-Adjacent Collocation-Application Fee Remote Site-Adjacent Collocation - Real Estate, per square foot Remote Site-Adjacent Collocation - AC Power, per breaker amp E: If Security Escort and/or Add'l Engineering Fees become necess I Remote Site Collocation Virtual Collocation in the Remote Site - Application Fee Virtual Collocation in the Remote Site - Per Bay/Rack of Space Virtual Collocation in the Remote Site - Space Availability Report	sary for	adjacei	CLORS CLORS CLORS CLORS CLORS Tremote site colloc	PE1OT PE1PT PE1RU PE1RT PE1RS cation, the Part VE1RB	6.27 ies will negotiate	43.87 54.06 755.62 e appropriate ra 589.38	27.57 33.80 755.62	258.38							

COLLOCAT	FION - North Carolina												Att: 4 Exh: B			
CATEGORY	RATE ELEMENTS	Interim	Zone	BCS	usoc			RATES(\$)				Svc Order Submitted Manually per LSR	Incremental Charge - Manual Svc Order vs. Electronic- 1st	Incremental Charge - Manual Svc Order vs. Electronic- Add'I	Charge -	Charge -
						5	Nonrec	urring	Nonrecurring	Disconnect			oss	Rates(\$)		
						Rec	First	Add'l	First	Add'l	SOMEC	SOMAN	SOMAN	SOMAN	SOMAN	SOMAN
	Adjacent Collocation - Space Charge per Sq. Ft.		1	CLOAC	PE1JA	0.1555										1
	Adjacent Collocation - Electrical Facility Charge per Linear Ft.			CLOAC	PE1JC	5.78										
	Adjacent Collocation - 2-Wire Cross-Connects Adjacent Collocation - 4-Wire Cross-Connects Adjacent Collocation - DSI Cross-Connects Adjacent Collocation - DS3 Cross-Connects Adjacent Collocation - 2-Fiber Cross-Connect Adjacent Collocation - 4-Fiber Cross-Connect Adjacent Collocation - 4-Fiber Cross-Connect			UEANL,UEQ,UEA,U CL, UAL, UHL, UDN UEA,UHL,UDL,UCL USL UE3 CLOAC	PE1JE PE1JF PE1JG PE1JH PE1JJ PE1JK	0.0239 0.0477 1.28 17.35 2.94 5.62	19.77 19.95 39.15 38.25 38.25 43.96	14.95 15.05 23.20 21.94 21.94 26.17								
	Adjacent Collocation - 4-Fiber Cross-Connect Adjacent Collocation - Application Fee		-	CLOAC	PE1JK PE1JB	5.62	2,266,00	26.17	0.5842		-					
	Adjacent Collocation - 120V, Single Phase Standby Power Rate per AC Breaker Amp Adjacent Collocation - 240V, Single Phase Standby Power Rate			CLOAC	PE1JL	5.50	2,200.00		0.0042							
	per AC Breaker Amp			CLOAC	PE1JM	11.01										
	Adjacent Collocation - 120V, Three Phase Standby Power Rate per AC Breaker Amp			CLOAC	PE1JN	16.51										
	Adjacent Collocation - 277V, Three Phase Standby Power Rate per AC Breaker Amp			CLOAC	PE1JO	38.12										
Note:	Rates displaying an "I" in Interim column are interim as a result of	f a Com	missio	n order.												

COLLOCAT	ION - South Carolina												Att: 4 Exh: B			
COLLOCAT	ION - South Carolina					1					Svc Order	Svc Order	Incremental	Incremental	Incremental	Incrementa
CATEGORY	RATE ELEMENTS	Interim	Zone	BCS	usoc			RATES(\$)			Submitted Elec per LSR	Submitted Manually per LSR	Charge - Manual Svc Order vs. Electronic- 1st	Charge - Manual Svc Order vs. Electronic- Add'I	Charge - Manual Svc Order vs. Electronic- Disc 1st	Charge - Manual Svo Order vs. Electronic- Disc Add'l
1						_ 1	Nonred	curring	Nonrecurring	Disconnect		<u> </u>	OSS	Rates(\$)		L
						Rec	First	Add'l	First	Add'I	SOMEC	SOMAN	SOMAN	SOMAN	SOMAN	SOMAN
PHYSICAL CO																<u> </u>
Applica	Physical Collocation - Initial Application Fee		1	CLO	PE1BA		1,883.67		0.51	ı		1	ı	1	ı	
	Physical Collocation - Initial Application Fee Physical Collocation - Subsequent Application Fee			CLO	PE1CA		1,570.10		0.51							
	Physical Collocation - Co-Carrier Cross Connects/Direct Connect,						.,									
	Application Fee, per application			CLO	PE1DT		584.42									
	Physical Collocation Administrative Only - Application Fee			CLO	PE1BL		743.66		4.04							<u> </u>
	Physical Collocation - Application Cost, Simple Augment Physical Collocation - Application Cost, Minor Augment			CLO CLO	PE1KS PE1KM		594.27 833.26		1.21							
	Physical Collocation - Application Cost, Intermediate Augment			CLO	PE1K1		1,058.00		1.21							
	Physical Collocation - Application Cost - Major Augment			CLO	PE1KJ		2,409.00		1.21							
Space	Preparation					,										1
	Physical Collocation - Floor Space, per sq feet			CLO	PE1PJ	3.95			1		-	-				—
	Physical Collocation - Space Enclosure, welded wire, first 50 square feet			CLO	PE1BX	197.69										ĺ
	Physical Collocation - Space enclosure, welded wire, first 100			OLO	LIDA	107.00										
	square feet			CLO	PE1BW	219.19										1
	Physical Collocation - Space enclosure, welded wire, each			0.0	DE (0) ()	04.50										ĺ
-	additional 50 square feet Physical Collocation - Space Preparation - C.O. Modification per			CLO	PE1CW	21.50										
	square ft.			CLO	PE1SK	2.75										
	Physical Collocation - Space Preparation, Common Systems Modifications-Cageless, per square foot			CLO	PE1SL	3.24										
	Physical Collocation - Space Preparation - Common Systems Modifications-Caged, per cage			CLO	PE1SM	110.16										
	Modifications-Caged, per cage			CLO	PEISW	110.16										
	Physical Collocation - Space Preparation - Firm Order Processing			CLO	PE1SJ		602.05									
	Physical Collocation - Space Availability Report, per Central Office Requested			CLO	PE1SR		1,077.57									
Power								•	•	•			•	•	•	
	Physical Collocation - Power, -48V DC Power - per Fused Amp Requested			CLO	PE1PL	9.19										
	Physical Collocation - Power, 120V AC Power, Single Phase, per															
	Breaker Amp Physical Collocation - Power, 240V AC Power, Single Phase, per			CLO	PE1FB	5.67										
	Breaker Amp			CLO	PE1FD	11.36										
	Physical Collocation - Power, 120V AC Power, Three Phase, per Breaker Amp			CLO	PE1FE	17.03										1
	Physical Collocation - Power, 277V AC Power, Three Phase, per Breaker Amp			CLO	PE1FG	39.33										
Cross	Connects (Cross Connects, Co-Carrier Cross Connects, and Por	ts)	I	CLO	FEIFG	39.33			II.	l		l	l		l	
				UEANL,UEQ,												
				UNCNX, UEA, UCL, UAL, UHL, UDN,								1				1
	Physical Collocation - 2-wire cross-connect, loop, provisioning			UNCVX	PE1P2	0.0341	12.32	11.83	6.04	5.45						1
				UEA, UHL, UNCVX,												
	Physical Collocation - 4-wire cross-connect, loop, provisioning			UNCDX, UCL, UDL WDS1L, WDS1S,	PE1P4	0.0682	12.42	11.90	6.40	5.74	 					
				UXTD1, ULDD1, USLEL, UNLD1, U1TD1, UNC1X, UEPSR, UEPSB, UEPSE, UEPSP,												
	Physical Collocation -DS1 Cross-Connect for Physical Collocation, provisioning			USL, UEPEX, UEPDX	PE1P1	1.12	22.08	15.96	6.42	5.80						İ
				UE3, U1TD3, UXTD3, UXTS1, UNC3X, UNCSX, ULDD3, U1TS1, ULDS1, UNLD3, UEPEX, UEPDX, UEPSR, UEPSB,												
1	Physical Collocation - DS3 Cross-Connect, provisioning			UEPSE, UEPSP	PE1P3	14.21	20.94	15.23	7.39	5.93		l	l		l	

CATEGORY	ION - South Carolina RATE ELEMENTS										Svc Order	Svc Order	Att: 4 Exh: B	Incremental	Incremental	Incremental
CATEGORY	RATE ELEMENTS															
CATEGORY	RATE ELEMENTS											Submitted	Charge -	Charge -	Charge -	Charge -
CATEGORY	RATE ELEMENTS										Elec	Manually	Manual Svc	Manual Svc	Manual Svc	
		Interim	Zone	BCS	usoc			RATES(\$)			per LSR	per LSR	Order vs.	Order vs.	Order vs.	Order vs.
								- (.,			per Lore	per Lore	Electronic-	Electronic-	Electronic-	Electronic-
													1st	Add'l	Disc 1st	Disc Add'l
													131	Addi	DISC 1St	Disc Add I
						_	Nonred	currina	Nonrecurring	Disconnect			oss	Rates(\$)		
						Rec	First	Add'l	First	Add'l	SOMEC	SOMAN	SOMAN	SOMAN	SOMAN	SOMAN
ļ				CLO, ULDO3,												
1				ULD12, ULD48,												
1 I				U1TO3, U1T12,												
i				U1T48, UDLO3,												
1	Physical Collocation - 2-Fiber Cross-Connect			UDL12, UDF	PE1F2	2.82	20.94	15.23	7.40	5.93						
				ULDO3, ULD12,												
i				ULD48, U1TO3,												
1				U1T12, U1T48,												
i				UDLO3, UDL12,												
i	Physical Collocation - 4-Fiber Cross-Connect			UDF, UDFCX	PE1F4	5.01	25.61	19.90	9.73	8.26						
1 l	Physical Collocation - Co-Carrier Cross Connects/Direct Connect -	ł			1				l							
<u></u>	Fiber Cable Support Structure, per linear foot, per cable.	<u>L_</u>	<u>L</u>	CLO	PE1ES	0.001			<u> </u>						<u></u>	<u> </u>
						j										
1 l	Physical Collocation - Co-Carrier Cross Connect/Direct Connect -	1			1				l							
<u></u>	Copper/Coax Cable Support Structure, per linear foot, per cable.	<u> </u>	<u> </u>	CLO	PE1DS	0.0015			<u> </u>							
1				UEPSR, UEPSP,												
1 l		1		UEPSE, UEPSB,	1				l							
	Physical Collocation 2-Wire Cross Connect, Port			UEPSX, UEP2C	PE1R2	0.0341	12.32	11.83	6.04	5.45		15.69				
	Physical Collocation 4-Wire Cross Connect, Port			UEPEX, UEPDD	PE1R4	0.0682	12.42	11.90	6.40	5.74		15.69				
Securi																
1	Physical Collocation - Security Escort for Basic Time - normally															
	scheduled work, per half hour			CLO	PE1BT		16.96	10.75								
1	Physical Collocation - Security Escort for Overtime - outside of															
i	normally scheduled working hours on a scheduled work day, per															
	half hour			CLO	PE1OT		22.10	13.89								
i	Physical Collocation - Security Escort for Premium Time - outside															
	of scheduled work day, per half hour			CLO	PE1PT		27.23	17.02								
i	Physical Collocation - Security Access System, Security System,															
ullet	per Central Office			CLO	PE1AX	74.72										
i	Physical Collocation -Security Access System - New Card															
ullet	Activation, per Card Activation (First), per State			CLO	PE1A1	0.0601	27.85									
i																
i	Physical Collocation-Security Access System-Administrative															
\vdash	Change, existing Access Card, per Request, per State, per Card			CLO	PE1AA		7.81									ļ
i	Physical Collocation - Security Access System - Replace Lost or															
$\vdash \vdash \vdash$	Stolen Card, per Card			CLO	PE1AR		22.83									
	Physical Collocation - Security Access - Initial Key, per Key	 	1	CLO	PE1AK		13.13		 							
1	Physical Collocation - Security Access - Key, Replace Lost or			CLO	DE4AL		40.40									
CFA	Stolen Key, per Key		1 1	ULU	PE1AL		13.13		1							1
CFA	Physical Collocation - CFA Information Resend Request, per	ı	1 1		1		1		1				1			1
ı I	premises, per arrangement, per request			CLO	PE1C9		77.71									
Capio	premises, per arrangement, per request Records - Note: The rates in the First & Additional columns will a	ctually b	no billed			respectively	11.11		1							1
Cable	Physical Collocation - Cable Records, per request	cually D	e niilea	CLO	PE1CR	i eapectively	760.98	S 489.20	133.29							
	Physical Collocation - Cable Records, per request Physical Collocation, Cable Records, VG/DS0 Cable, per cable	 	\vdash	020	LION		100.80	U 403.20	133.29							
1 l	record (maximum 3600 records)	1		CLO	PE1CD		327.65		189.54							
-	Physical Collocation, Cable Records, VG/DS0 Cable, per each	 		OLO	IEIUD		321.03		109.54							+
1	100 pair			CLO	PE1CO		4.82		5.91							
	Physical Collocation, Cable Records, DS1, per T1 TIE	1		CLO	PE1C0	 	2.26		2.77							
	Physical Collocation, Cable Records, DS1, per 11 TIE Physical Collocation, Cable Records, DS3, per T3 TIE	 		CLO	PE1C1		7.90		9.68							+
	Physical Collocation - Cable Records, Fiber Cable, per cable	 	\vdash	010	1 1 103	l	1.80		9.00							
1	record (maximum 99 records)			CLO	PE1CB		84.68		77.30							
	Physical Collocation, Cable Records,CAT5/RJ45			CLO	PE1C5	 	2.26		2.77							†
Virtual	to Physical		•	0.0	I. L 100	l l	2.20	1	2.11	1			l l		1	1
1	Physical Collocation - Virtual to Physical Collocation Relocation,															
1 l	per Voice Grade Circuit	1		CLO	PE1BV		33.00		l							
	Physical Collocation - Virtual to Physical Collocation Relocation,	1			1		55.56		1							1
ı l	per DSO Circuit			CLO	PE1BO		33.00									
\Box	Physical Collocation - Virtual to Physical Collocation Relocation,			-	T	İ			İ							
ı l	per DS1 Circuit			CLO	PE1B1		52.00									
	Physical Collocation - Virtual to Physical Collocation Relocation,				1											
1	per DS3 Circuit	1	1	CLO	PE1B3		52.00		1							

COLLOCAT	TION - South Carolina												Att: 4 Exh: B			
CATEGORY	RATE ELEMENTS	Interim	Zone	BCS	usoc			RATES(\$)			Svc Order Submitted Elec per LSR	Svc Order	Incremental Charge - Manual Svc Order vs. Electronic- 1st	Incremental Charge - Manual Svc Order vs. Electronic- Add'I	Incremental Charge - Manual Svc Order vs. Electronic- Disc 1st	Incrementa Charge - Manual Svo Order vs. Electronic- Disc Add'l
						Rec	Nonred		Nonrecurring		001150			Rates(\$)		
	Physical Collocation - Virtual to Physical Collocation In-Place, Per	-					First	Add'l	First	Add'l	SOMEC	SOMAN	SOMAN	SOMAN	SOMAN	SOMAN
	Voice Grade Circuit			CLO	PE1BR		22.43									
	Physical Collocation Virtual to Physical Collocation In-Place, Per DSO Circuit			CLO	PE1BP		22.43									
	Physical Collocation - Virtual to Physical Collocation In-Place, Per DS1 Circuit			CLO	PE1BS		32.61									
	Physical Collocation - Virtual to Physical Collocation In-Place, per DS3 Circuit			CLO	PE1BE		32.61									
Entran	ice Cable			1	1	1				ı				ı		
	Physical Collocation - Fiber Cable Installation, Pricing, non- recurring charge, per Entrance Cable			CLO	PE1BD		794.22		22.54							
	Physical Collocation - Fiber Cable Support Structure, per Entrance Cable			CLO	PE1PM	21.33										
	Physical Collocation - Fiber Entrance Cable Installation, per Fiber			CLO	PE1ED	21.00	3.87									
VIRTUAL COL				CLO	PETED		3.07									
Applic		·		1		1			1	1				1	1	1
, spilot	Virtual Collocation - Application Fee			AMTFS	EAF		1,207.95		0.51							
	Virtual Collocation - Co-Carrier Cross Connects/Direct Connect,														İ	
	Application Fee, per application			AMTFS	VE1CA		584.42									
	Virtual Collocation Administrative Only - Application Fee			AMTFS	VE1AF		743.66									
Space	Preparation 5			LILITEO	Isosuu.	0.05				1			1	1		
Power	Virtual Collocation - Floor Space, per sq. ft.	l	1	AMTFS	ESPVX	3.95			1	l	l			l	l	l
Power	Virtual Collocation - Power, per fused amp	ı	1	AMTFS	ESPAX	9.19	1		1	I	l					1
Cross	Connects (Cross Connects, Co-Carrier Cross Connects, and Po	rts)	1	NIVITO	LOFAX	9.19		1	ı	I	·			l	1	l
	Virtual Collocation - 2-wire cross-connect, loop, provisioning			UEANL, UEA, UDN, UAL, UHL, UCL, UEQ, UNCVX, UNCDX, UNCNX UEA, UHL, UCL,	UEAC2	0.0317	12.32	11.83	6.04	5.45						
	Virtual Collocation - 4-wire cross-connect, loop, provisioning			UDL, UNCVX, UNCDX	UEAC4	0.0634	12.42	11.90	6.40	5.74						
	Virtual collocation - Special Access & UNE, cross-connect per DS1			ULR, UXTD1, UNC1X, ULDD1, U1TD1, USLEL, UNLD1, USL, UEPEX, UEPDX USL, UE3, U1TD3,	CNC1X	1.12	22.08	15.96	6.42	5.80						
	Virtual collocation - Special Access & UNE, cross-connect per DS3			UXTS1, UXTD3, UNC3X, UNCSX, ULDD3, U1TS1, ULDS1, UDLSX, UNLD3, XDEST	CND3X	14.21	20.94	15.23	7.39	5.93						
	Virtual Collocation - 2-Fiber Cross Connects			UDL12, UDLO3, U1T48, U1T12, U1TO3, ULDO3, ULD12, ULD48, UDF	CNC2F	2.86	20.94	15.23	7.40	5.93						
	Virtual Collocation - 4-Fiber Cross Connects			UDL12, UDLO3, U1T48, U1T12, U1TO3, ULDO3, ULD12, ULD48, UDF	CNC4E	5.71	25.61	19.90	9.73	8.26						
	Virtual Collocation - 4-Fiber Cross Connects Virtual Collocation - Co-Carrier Cross Connects/Direct Connect -			JOLD 12, OLD48, UDF	CINC4F	5./1	∠5.61	19.90	9.73	8.26						
	Fiber Cable Support Structure, per linear foot, per cable			AMTFS	VE1CB	0.001										
	Virtual Collocation - Co-Carrier Cross Connects/Direct Connect - Copper/Coax Cable Support Structure, per linear foot, per cable			AMTFS	VE1CD	0.0015										
				UEPSX, UEPSB, UEPSE, UEPSP,												
	Virtual Collocation 2-Wire Cross Connect, Port	<u></u>	<u></u>	UEPSR, UEP2C	VE1R2	0.0317	12.32	11.83	6.04	5.45				<u></u>		
	Virtual Collocation 4-Wire Cross Connect, Port			UEPDD, UEPEX	VE1R4	0.0634	12.42	11.90	6.40	5.74						

COLLOCA.	TION - South Carolina												Att: 4 Exh: B			
ATEGORY	RATE ELEMENTS	Interim	Zone	BCS	usoc			RATES(\$)			Svc Order Submitted Elec per LSR	Svc Order	Incremental Charge - Manual Svc Order vs. Electronic- 1st	Incremental Charge - Manual Svc Order vs. Electronic- Add'l	Incremental Charge - Manual Svc Order vs. Electronic- Disc 1st	Charge -
						Rec	Nonred		Nonrecurring		COMEO	001111		Rates(\$)	001111	001111
			<u> </u>				First	Add'l	First	Add'l	SOMEC	SOMAN	SOMAN	SOMAN	SOMAN	SOMAN
CFA	Vistoria Callagation CEA Information December Description		1			1	-				1	1				
	Virtual Collocation - CFA Information Resend Request, per Premises, per Arrangement, per request			AMTFS	VE1QR		77.71									
Cable	Records - Note: The rates in the First & Additional columns will a	ctually b	o billor			enactivaly	11.11				1					<u> </u>
Cable	Virtual Collocation Cable Records - per request	ctually k	Dillec	AMTFS	VE1BA	spectively	I 760.98	S 489.20	133.29							1
	Virtual Collocation Cable Records - VG/DS0 Cable, per cable				1											1
	record			AMTFS	VE1BB		327.65		189.54							
	Virtual Collocation Cable Records - VG/DS0 Cable, per each 100															
	pair			AMTFS	VE1BC		4.82		5.91							
	Virtual Collocation Cable Records - DS1, per T1TIE			AMTFS	VE1BD		2.26		2.77							
	Virtual Collocation Cable Records - DS3, per T3TIE			AMTFS	VE1BE		7.90		9.68							
	Virtual Collocation Cable Records - Fiber Cable, per 99 fiber	l		AMTFS	VE1BF		04.00		77.30							1
	records Virtual Collocation Cable Records - CAT 5/RJ45		1	AMTFS AMTFS	VE1BF VE1B5		84.68 2.26		77.30 2.77		 					
Secur			<u> </u>	AIVI I FO	VEIDO		2.26		2.77		<u> </u>					
Secui	Virtual collocation - Security escort, basic time, normally scheduled															
	work hours			AMTFS	SPTBX		16.96	10.75								
	Virtual collocation - Security escort, overtime, outside of normally				1											
	scheduled work hours on a normal working day			AMTFS	SPTOX		22.10	13.89								
	Virtual collocation - Security escort, premium time, outside of a															
	scheduled work day			AMTFS	SPTPX		27.23	17.02								
Mainte	enance										•				•	
	Virtual collocation - Maintenance in CO - Basic, per half hour		<u> </u>	AMTFS	CTRLX		27.99	10.75								ļ
	Virtual collocation - Maintenance in CO - Overtime, per half hour			AMTFS	SPTOM		36.56	13.89								
	Virtual collocation - Maintenance in CO - Premium per half hour			AMTFS	SPTPM		45.12	17.02								
Entra	nce Cable		1	7	10		10.12	17.02			1					L
	Virtual Collocation - Cable Installation Charge, per cable			AMTFS	ESPCX		794.22		22.54							
	Virtual Collocation - Cable Support Structure, per cable			AMTFS	ESPSX	18.66										
	ON IN THE REMOTE SITE															
Physi	cal Remote Site Collocation										•				•	
	Physical Collocation in the Remote Site - Application Fee		<u> </u>	CLORS	PE1RA	242.44	308.38		168.60							
	Cabinet Space in the Remote Site per Bay/ Rack			CLORS	PE1RB	246.44					1					
	Physical Collocation in the Remote Site - Security Access - Key			CLORS	PE1RD		13.13									
	Physical Collocation in the Remote Site - Security Access - Rey			CLORS	FEIRD		13.13									
	per Premises Requested			CLORS	PE1SR		116.13									
	Physical Collocation in the Remote Site - Remote Site CLLI Code		†	CLORG			110.10									-
	Request, per CLLI Code Requested			CLORS	PE1RE		37.64									
	Remote Site DLEC Data (BRSDD), per Compact Disk, per CO			CLORS	PE1RR		234.50									
	Physical Collocation - Security Escort for Basic Time - normally		1				-									
	scheduled work, per half hour		<u> </u>	CLORS	PE1BT		16.96	10.75			ļ					<u> </u>
	Physical Collocation - Security Escort for Overtime - outside of			ĺ					[]							
	normally scheduled working hours on a scheduled work day, per			0.000	DE 40T		00.40	40.00								
	half hour Physical Collocation - Security Escort for Premium Time - outside		<u> </u>	CLORS	PE10T		22.10	13.89								
	of scheduled work day, per half hour			CLORS	PE1PT		27.23	17.02								
Adiac	cent Remote Site Collocation		l	CLORS	PEIPI		21.23	17.02			1					J
Aujuo	Remote Site-Adjacent Collocation-Application Fee			CLORS	PE1RU		755.62	755.62								
					1											
	Remote Site-Adjacent Collocation - Real Estate, per square foot			CLORS	PE1RT	0.134										
	=															
	Remote Site-Adjacent Collocation - AC Power, per breaker amp			CLORS	PE1RS	6.27			L							
	: If Security Escort and/or Add'l Engineering Fees become necess	sary for	adjacei	nt remote site collo	cation, the Part	ies will negotiate	e appropriate ra	ates.								
Virtua	al Remote Site Collocation			VE4D0	V/E4E5	, ,	010 =-	1	007.1-							т
	Virtual Collocation in the Remote Site - Application Fee		<u> </u>	VE1RS	VE1RB		616.76		337.19		<u> </u>					₩
	Virtual Collocation in the Remote Site - Per Bay/Rack of Space			VE1RS	VE1RC	246.44										
	Virtual Collocation in the Remote Site - Space Availability Report															
	per Premises requested			VE1RS	VE1RR		232.25				ļ					
	Virtual Collocation in the Remote Site - Remote Site CLLI Code		1	l	L				[
											1					
	Request, per CLLI Code Requested			VE1RS	VE1RL		75.27									

COLLOCAT	ION - South Carolina												Att: 4 Exh: B			
CATEGORY	RATE ELEMENTS	Interim	Zone	BCS	usoc			RATES(\$)				Submitted	Charge -	Charge -	Incremental Charge - Manual Svc Order vs. Electronic- Disc 1st	Charge -
						D	Nonrec	urring	Nonrecurring	Disconnect		•	oss	Rates(\$)	•	
						Rec	First	Add'l	First	Add'l	SOMEC	SOMAN	SOMAN	SOMAN	SOMAN	SOMAN
	Adjacent Collocation - Space Charge per Sq. Ft.			CLOAC	PE1JA	0.0939										
	Adjacent Collocation - Electrical Facility Charge per Linear Ft.			CLOAC	PE1JC	6.40										
	Adjacent Collocation - 2-Wire Cross-Connects Adjacent Collocation - 4-Wire Cross-Connects Adjacent Collocation - DSI Cross-Connects			UEANL,UEQ,UEA,U CL, UAL, UHL, UDN UEA,UHL,UDL,UCL USL	PE1JF	0.0264 0.0527 1.03	12.32 12.42 22.08	11.83 11.90 15.96	6.04 6.40 6.42	5.45 5.74 5.80						
	Adjacent Collocation - DS1 Cross-Connects			UE3	PE1JG PE1JH	14.00	20.94	15.23	7.39	5.00						
	Adjacent Collocation - DS3 Cross-Connect			CLOAC	PE1JJ	2.37	20.94	15.23	7.39	5.93		 				-
	Adjacent Collocation - 4-Fiber Cross-Connect				PE1JK	4.53	25.61	19.90	9.73	8.26						
	Adjacent Collocation - Application Fee			CLOAC	PE1JB	4.55	1.580.20	19.90	3.13	0.20						
	Adjacent Collocation - 120V, Single Phase Standby Power Rate per AC Breaker Amp				PE1JL	5.67	1,000.20									
	Adjacent Collocation - 240V, Single Phase Standby Power Rate per AC Breaker Amp			CLOAC	PE1JM	11.36		·								
	Adjacent Collocation - 120V, Three Phase Standby Power Rate per AC Breaker Amp			CLOAC	PE1JN	17.03										
	Adjacent Collocation - 277V, Three Phase Standby Power Rate per AC Breaker Amp			CLOAC	PE1JO	39.33										

COLLOCAT	ION - Tennessee												Att: 4 Exh: B			
CATEGORY	RATE ELEMENTS	Interim	Zone	BCS	USOC			RATES(\$)			Svc Order Submitted Elec per LSR		Incremental Charge - Manual Svc Order vs. Electronic- 1st	Incremental Charge - Manual Svc Order vs. Electronic- Add'I	Incremental Charge - Manual Svc Order vs. Electronic- Disc 1st	Incremental Charge - Manual Svc Order vs. Electronic- Disc Add'l
						Rec	Nonrecurring		Nonrecurring					Rates(\$)		
						NCC .	First	Add'l	First	Add'l	SOMEC	SOMAN	SOMAN	SOMAN	SOMAN	SOMAN
PHYSICAL CO	LOCATION															
Applica		l	1	l	I				ı	1	<u> </u>			1		
	Physical Collocation - Initial Application Fee			CLO	PE1BA		1,285.98									
	Physical Collocation - Subsequent Application Fee			CLO	PE1CA		1,085.48									
	Physical Collocation - Co-Carrier Cross Connects/Direct Connect,			CLO	PE1DT		585.09									ł
—	Application Fee, per application Physical Collocation - Power Reconfiguration Only, Application			CLO	PEIDI		585.09			1						
	Fee			CLO	PE1PR		400.10									ł
	Physical Collocation Administrative Only - Application Fee			CLO	PE1BL		743.25									
Space	Preparation										,					
	Physical Collocation - Floor Space, per sq feet			CLO	PE1PJ	5.94										
	Physical Collocation - Space Enclosure, welded wire, first 50 square feet			CLO	PE1BX	197.09										i
	Physical Collocation - Space enclosure, welded wire, first 100			CLO	LIDA	197.09										ſ
	square feet			CLO	PE1BW	218.53										1
	Physical Collocation - Space enclosure, welded wire, each			0.0	DE 40111											ł
-	additional 50 square feet Physical Collocation - Space Preparation - C.O. Modification per			CLO	PE1CW	21.44			 							
	square ft.			CLO	PE1SK	2.74										ł
	Physical Collocation - Space Preparation, Common Systems															i
	Modifications-Cageless, per square foot			CLO	PE1SL	2.95										
	Physical Collocation - Space Preparation - Common Systems			CLO	PE1SM	400.44										ł
	Modifications-Caged, per cage	-		CLO	PETSM	100.14										
	Physical Collocation - Space Preparation - Firm Order Processing			CLO	PE1SJ		1,204.00									ł
	Physical Collocation - Space Availability Report, per Central Office															1
	Requested	- 1		CLO	PE1SR		2,027.00									L
Power	Physical Collocation - Power, -48V DC Power - per Fused Amp			ı	1	ı	1		1		1			1		
	Requested			CLO	PE1PL	8.87										ł
	Physical Collocation - Power, 120V AC Power, Single Phase, per															ī
	Breaker Amp			CLO	PE1FB	5.60										
	Physical Collocation - Power, 240V AC Power, Single Phase, per			CLO	PE1FD	11.22										ł
	Breaker Amp Physical Collocation - Power, 120V AC Power, Three Phase, per			CLO	PEIFU	11.22										
	Breaker Amp			CLO	PE1FE	16.82										ł
	Physical Collocation - Power, 277V AC Power, Three Phase, per															
	Breaker Amp	L		CLO	PE1FG	38.84										
Cross	Connects (Cross Connects, Co-Carrier Cross Connects, and Por	ts)		UEANL,UEQ,	1	1	ı		1		T			1		
				UNCNX, UEA, UCL,												l
				UAL, UHL, UDN,												ł
	Physical Collocation - 2-wire cross-connect, loop, provisioning			UNCVX	PE1P2	0.033	33.82	31.92								L
	Dhariad Oalla askina Andra assault lana assaintia			UEA, UHL, UNCVX,	DE4D4	0.000	20.04	04.05								ł
-	Physical Collocation - 4-wire cross-connect, loop, provisioning			UNCDX, UCL, UDL WDS1L, WDS1S,	PE1P4	0.066	33.94	31.95	 							
				UXTD1, ULDD1, USLEL, UNLD1, U1TD1, UNC1X, UEPSR, UEPSB, UEPSE, UEPSP,												
	Physical Collocation -DS1 Cross-Connect for Physical			USL, UEPEX,	1					I						i
	Collocation, provisioning			UEPDX	PE1P1	1.51	53.27	40.16								
	Physical Callacation DCG Cases Connect acquisit-			UE3, U1TD3, UXTD3, UXTS1, UNC3X, UNCSX, ULDD3, U1TS1, ULDS1, UNLD3, UEPEX, UEPDX, UEPSR, UEPSB,	DE4D2	40.00	52.27	20.00								
	Physical Collocation - DS3 Cross-Connect, provisioning		1	UEPSE, UEPSP	PE1P3	19.26	52.37	38.89	l	1	1					

COLLOCAT	ION - Tennessee												Att: 4 Exh: B			
CATEGORY	RATE ELEMENTS	Interim	Zone	BCS	usoc			RATES(\$)			Svc Order Submitted Elec per LSR	Svc Order Submitted Manually per LSR	Incremental Charge - Manual Svc Order vs. Electronic- 1st	Incremental Charge - Manual Svc Order vs. Electronic- Add'I	Incremental Charge - Manual Svc Order vs. Electronic- Disc 1st	Charge -
						Rec	Nonrecurring		Nonrecurring					Rates(\$)		
	Physical Collocation - 2-Fiber Cross-Connect			CLO, ULDO3, ULD12, ULD48, U1TO3, U1T12, U1T48, UDLO3, UDL12, UDF	PE1F2	15.64	First 41.56	Add'I 29.82	First 12.96	Add'l	SOMEC	SOMAN	2.69	SOMAN 2.69	SOMAN 1.56	1.56
	Physical Collocation - 4-Fiber Cross-Connect			ULDO3, ULD12, ULD48, U1TO3, U1T12, U1T48, UDLO3, UDL12, UDF, UDFCX	PE1F4	28.11	50.53	38.78	16.97	14.35			2.69	2.69	1.56	1.56
	Physical Collocation - Co-Carrier Cross Connects/Direct Connect - Fiber Cable Support Structure, per linear foot, per cable.			CLO	PE1ES	0.0013										
	Physical Collocation - Co-Carrier Cross Connect/Direct Connect - Copper/Coax Cable Support Structure, per linear foot, per cable.			CLO	PE1DS	0.0019										
	Physical Collocation 2-Wire Cross Connect, Port			UEPSR, UEPSP, UEPSE, UEPSB, UEPSX, UEP2C	PE1R2	0.033	33.82	31.92					20.35	10.54	13.32	
Securit	Physical Collocation 4-Wire Cross Connect, Port		1	UEPEX, UEPDD	PE1R4	0.066	33.94	31.95	I	i	<u> </u>	<u> </u>	20.35	10.54	13.32	1.40
Securi	Physical Collocation - Security Escort for Basic Time - normally scheduled work, per half hour			CLO	PE1BT		33.91	21.49								
	Physical Collocation - Security Escort for Overtime - outside of normally scheduled working hours on a scheduled work day, per half hour			CLO	PE1OT		44.17	27.76								
	Physical Collocation - Security Escort for Premium Time - outside of scheduled work day, per half hour			CLO	PE1PT		54.42	34.02								
	Physical Collocation - Security Access System - Security System per Central Office Physical Collocation - Security Access System - New Card			CLO	PE1AX	55.99										
	Activation, per Card Activation (First), per State			CLO	PE1A1	0.059	55.67									
	Physical Collocation-Security Access System-Administrative Change, existing Access Card, per Request, per State, per Card Physical Collocation - Security Access System - Replace Lost or			CLO	PE1AA		15.61									
	Stolen Card, per Card			CLO	PE1AR		45.64									
	Physical Collocation - Security Access - Initial Key, per Key Physical Collocation - Security Access - Key, Replace Lost or			CLO	PE1AK		26.24									
CFA	Stolen Key, per Key			CLO	PE1AL		26.24									
	Physical Collocation - CFA Information Resend Request, per premises, per arrangement, per request			CLO	PE1C9		77.67									
Cable	Physical Collocation - Cable Records, per request			CLO	PE1CR	1	1,711.00							ı	ı	1
	Physical Collocation, Cable Records, VG/DS0 Cable, per cable record (maximum 3600 records)			CLO	PE1CD		925.06									
	Physical Collocation, Cable Records, VG/DS0 Cable, per each 100 pair			CLO	PE1CO		18.05									
	Physical Collocation, Cable Records, DS1, per T1 TIE Physical Collocation, Cable Records, DS3, per T3 TIE			CLO CLO	PE1C1 PE1C3		8.45 29.57									
	Physical Collocation - Cable Records, Fiber Cable, per cable record (maximum 99 records)			CLO	PE1CB		279.42									
Virtual	Physical Collocation, Cable Records,CAT5/RJ45 to Physical]	CLO	PE1C5		8.45		<u> </u>							
	Physical Collocation - Virtual to Physical Collocation Relocation, per Voice Grade Circuit Physical Collocation - Virtual to Physical Collocation Relocation,			CLO	PE1BV		33.00									
	per DSO Circuit Physical Collocation - Virtual to Physical Collocation Relocation, Physical Collocation - Virtual to Physical Collocation Relocation,			CLO	PE1BO		33.00									
	per DS1 Circuit Physical Collocation - Virtual to Physical Collocation Relocation,			CLO	PE1B1		52.00									
	per DS3 Circuit		<u> </u>	CLO	PE1B3		52.00									

## CATEGORY RATE ELEMENTS Note BCS USOC Secretary Solution Soluti	COLLOCAT	TION - Tennessee												Att: 4 Exh: B			
Physical Colocoton: What is Physical Colocoton Prizos, Per CLD PRI INS SPINE			Interim	Zone	всѕ	usoc			RATES(\$)			Submitted Elec	Submitted Manually	Incremental Charge - Manual Svc Order vs. Electronic-	Charge - Manual Svc Order vs. Electronic-	Charge - Manual Svc Order vs. Electronic-	Incrementa Charge - Manual Svo Order vs. Electronic- Disc Add'l
Process Concentration of Process Concentration Process Process Concentration Process Process Concentration Process Process Concentration Process Process Concentration Process Process Concentration Process Process Concentration Process Process Process Concentration Process Pro							Rec										
Vision Classes Circles								First	Add'l	First	Add'l	SOMEC	SOMAN	SOMAN	SOMAN	SOMAN	SOMAN
BSD Cross BSD		Voice Grade Circuit			CLO	PE1BR		21.11									
DSI Climat Physical Colosions - Virual to Physical Colosions - Pract, per Physical Colosions - Pract Physical Physical Physical Colosions - Pract Physical Physical Physical Physical Physical Colosions - Pract Physical Physical Physical Physical Physical Colosions - Pract Physical Phys		DSO Circuit			CLO	PE1BP		21.11									
SSI Creat Created City September September City September City September City Septembe		DS1 Circuit			CLO	PE1BS		30.69									
Project Coloration - Fiber Castle Support Structure, per Enterview Co.C.C. PE.IPM 19.80		DS3 Circuit			CLO	PE1BE		30.69									
Cable Personal Collocation - Fiber Enterior Cable per Cable (CO CLO PE FED 1,071.00 43.10	Entrar																
Provide To Quarter to vanish register)		Cable			CLO	PE1PM	19.80										
NRTUAL COLUCION NATION N					CLO	PE1EC		1,071.00		43.10							
Application					CLO	PE1ED		7.29									
Virtual Colocation - Ageleation Fee																	
Virtual Colocation - Co-Carrier Cross Cornects (Pross Cornect (Pros Cornect (Pros Cor	Applic				IAMTEC	IFAF	T	0.000.00		T		1	ı	0.00	000	0.07	1.4
Application Fe.p. per application AMTFS VEICA 588.08			├	 	AWITS	EAF	1	∠,633.00		1		_	-	2.07	2.81	0.67	1.4
Name Coloration Administrative (only - Ageleasion Feet AMTES ESPVX 3.91					AMTES	VE1CA		585.09					1				
Space Preparation Natifies Septical Septical Content of Provided Collection - Floor Space per sq. ft. AMTES ESPAX 3.91							1			1							
Nivinal Colocation - Power, per fused amp	Space						•			•	•	•		•	•	•	•
AMTES ESPAX 6.79					AMTFS	ESPVX	3.91										
Cross Connects, Cross Connects, Gross Connects, and Ports	Powe				IAMETEO.	IEODAY.	0.70	1	1	T							1
UEANL_UEA, UN. UEAC	Cross		rte\	<u> </u>	AMIFS	ESPAX	6.79	l		L	L	l	l	<u> </u>	l	L	l
Virtual Collocation - 4-wire cross-connect, bop, provisioning		Virtual Collocation - 2-wire cross-connect, loop, provisioning			UAL, UHL, UCL, UEQ, UNCVX, UNCDX, UNCNX	UEAC2	0.57	11.62	9.90	10.38	8.66			2.07	2.81	0.67	1.4
UNC1X, ULD1, USLE, UNLD1, USLE, UNLD1, USLE, UNLD1, USLE, UNLD1, USLE, UNLD1, USLE, UNLD1, USLE, UNLD1, USLE, UNLD1, USLE, UNLD1, USLE, UNLD1, USLE, UNLD1, USLE, UNLD1, USLE, UNLD1, USLE, UNLD1, USLE, UNLD1, USLE, UNLD1, USLE, UNLD1, USLE, UNLD1, UNC3X, UNC5X, UNLD3, UNC3X, UNC5X, UNLD3, UNC3X, UNC5X, UNLD3, UNC3X, UNC5X, UNLD3, UNLD1		Virtual Collocation - 4-wire cross-connect, loop, provisioning				UEAC4	0.57	11.81	10.04	10.44	8.67			2.07	2.81	0.67	1.4
UXTS, UXTS, UNCSX, UNCSX, UNCSX, UNCSX, UNDS, UNCSX, ULDS, UNLD					UNC1X, ULDD1, U1TD1, USLEL, UNLD1, USL, UEPEX, UEPDX	CNC1X	1.32	32.22	17.76	10.46	8.75			2.07	2.81	0.67	1.4
UDL12, UDL03, U1T48, U1T12, U1T03, ULD03, ULD12, ULD48, UDF CNC2F 3.03 41.56 29.82 12.96 10.34 2.69 2.69 1.56		Virtual collocation - Special Acess & UNE, cross-connect per DS3			UXTS1, UXTD3, UNC3X, UNCSX, ULDD3, U1TS1, ULDS1, UDLSX,	CND3X	12.32	29.97	16.30	12.03	8,99			2.07	2.81	0.67	1.4
Virtual Collocation - 4-Fiber Cross Connects Virtual Collocation - Co-Carrier Cross Connects Virtual Collocation - Co-Carrier Cross Connects/Direct Connect - Fiber Cable Support Structure, per linear foot, per cable Virtual Collocation - Co-Carrier Cross Connects/Direct Connect - Copper/Coax Cable Support Structure, per linear foot, per cable VE1CD 0.0019 AMTFS VE1CD 0.0019 UEPSE, UEPSP, U					UDL12, UDLO3, U1T48, U1T12, U1TO3, ULDO3,												1.5
Virtual Collocation - Co-Carrier Cross Connects/Direct Connect - Fiber Cable Support Structure, per linear foot, per cable Virtual Collocation - Co-Carrier Cross Connects/Direct Connect - Copper/Coax Cable Support Structure, per linear foot, per cable MMTFS VE1CB 0.0013 AMTFS VE1CD 0.0019 UEPSX, UEPSB, UEPSB, UEPSB, UEPSP,					UDL12, UDLO3, U1T48, U1T12, U1TO3, ULDO3,												
Fiber Cable Support Structure, per linear foot, per cable Virtual Collocation - Co-Carrier Cross Connects/Direct Connect - Copper/Coax Cable Support Structure, per linear foot, per cable UEPSX, UEPSB, UEPSE, UEPSP, UEPSE, UEPSP,		Virtual Collocation - 4-Fiber Cross Connects			ULD12, ULD48, UDF	CNC4F	6.06	50.53	38.78	16.97	14.35			2.69	2.69	1.56	1.5
Copper/Coax Cable Support Structure, per linear foot, per cable AMTFS VE1CD 0.0019 UEPSX, UEPSB, UEPSP, UE					AMTFS	VE1CB	0.0013										
UEPSX, UEPSB, UEPSE, UEPSP,																	
		Copper/Coax Cable Support Structure, per linear foot, per cable			UEPSX, UEPSB,	VE1CD	0.0019										
Virtual Collocation 2-wine Cross Connect, Port UEPDS, UEPEX VETR4 0.57 11.82 9.90 10.58 6.60 20.35 10.54 13.32 10.54 13.32 10.54 13.32 10.54 10.55 10.		Virtual Collocation 2-Wire Cross Connect, Port			UEPSR, UEP2C	VE1R2	0.57	11.62	9.90	10.38	8.66			20.35	10.54	13.32	1.4

COLLOCA	TION - Tennessee			·			·						Att: 4 Exh: B			
ATEGORY	RATE ELEMENTS	Interim	Zone	BCS	usoc			RATES(\$)			Svc Order Submitted Elec per LSR		Incremental Charge - Manual Svc Order vs. Electronic- 1st	Incremental Charge - Manual Svc Order vs. Electronic- Add'l	Incremental Charge - Manual Svc Order vs. Electronic- Disc 1st	Charge -
						Rec	Nonrecurring	A -1 -111	Nonrecurring		00450	001111		Rates(\$)	201111	000000
054							First	Add'l	First	Add'l	SOMEC	SOMAN	SOMAN	SOMAN	SOMAN	SOMAN
CFA	Vistral Callagation CEA Information December Description				_					1	1	1		ı — —		
	Virtual Collocation - CFA Information Resend Request, per Premises, per Arrangement, per request			AMTFS	VE1QR		77.67								1	
Cable	e Records		1	AWITIO	VETQI		11.01			1	1			l .		ь
Cabie	Virtual Collocation Cable Records - per request			AMTFS	VE1BA		1,711.00									Ī
	Virtual Collocation Cable Records - VG/DS0 Cable, per cable															
	record			AMTFS	VE1BB		925.06									
	Virtual Collocation Cable Records - VG/DS0 Cable, per each 100														į į	
	pair			AMTFS	VE1BC		18.05									
	Virtual Collocation Cable Records - DS1, per T1TIE			AMTFS	VE1BD		8.45									ļ
	Virtual Collocation Cable Records - DS3, per T3TIE			AMTFS	VE1BE		29.57									
	Virtual Collocation Cable Records - Fiber Cable, per 99 fiber			AAATEO	VE4DE		070.40								1	
	records Virtual Collocation Cable Records - CAT 5/RJ45		<u> </u>	AMTFS AMTFS	VE1BF VE1B5		279.42 8.45			-	-			-		
Secu		1	1	NINITO	VEIDO		0.40		ı	1	1			l .		
Jecu	Virtual collocation - Security escort, basic time, normally scheduled													l		1
	work hours			AMTFS	SPTBX		33.15	20.44					2.07	2.81	0.67	1.4
	Virtual collocation - Security escort, overtime, outside of normally														, , , , , , , , , , , , , , , , , , ,	<u> </u>
	scheduled work hours on a normal working day			AMTFS	SPTOX		41.50	25.61					2.07	2.81	0.67	1.4
	Virtual collocation - Security escort, premium time, outside of a														1	
	scheduled work day			AMTFS	SPTPX		49.86	30.79					2.07	2.81	0.67	1.4
Maint	tenance															
	Virtual collocation - Maintenance in CO - Basic, per half hour			AMTFS	CTRLX		30.64						2.07	2.81	0.67	1.4
															1	
	Virtual collocation - Maintenance in CO - Overtime, per half hour			AMTFS	SPTOM		35.77						2.07	2.81	0.67	1.4
	Vistoria al III andiana Mariatana and in CO. Baraniana and half have			AMTEO	ODTDM		40.00						2.07	0.04	0.07	
Entre	Virtual collocation - Maintenance in CO - Premium per half hour ance Cable			AMTFS	SPTPM		40.90				1		2.07	2.81	0.67	1.41
Entra	Virtual Collocation - Cable Installation Charge, per cable			AMTFS	ESPCX		1,749.00				1		2.07	2.81	0.67	1.41
	Virtual Collocation - Cable Installation Charge, per Cable Virtual Collocation - Cable Support Structure, per cable			AMTFS	ESPSX	17.87	1,743.00				+		2.07	2.01	0.07	1.41
OLLOCATION	ON IN THE REMOTE SITE														·	
	ical Remote Site Collocation			•					•	•	•					
	Physical Collocation in the Remote Site - Application Fee			CLORS	PE1RA		580.20		312.76							
	Cabinet Space in the Remote Site per Bay/ Rack			CLORS	PE1RB	220.41										
															1	
	Physical Collocation in the Remote Site - Security Access - Key			CLORS	PE1RD		24.69									
	Physical Collocation in the Remote Site - Space Availability Report			01.000	DE 400		040.40								1	
	per Premises Requested			CLORS	PE1SR		218.49				1				\vdash	
	Physical Collocation in the Remote Site - Remote Site CLLI Code Request, per CLLI Code Requested			CLORS	PE1RE		70.04								1	
	Remote Site DLEC Data (BRSDD), per Compact Disk, per CO			CLORS	PE1RE PE1RR		70.81 234.15									+
	Physical Collocation - Security Escort for Basic Time - normally			CLORG	I LIKK		234.13				+					†
	scheduled work, per half hour			CLORS	PE1BT		33.91	21.49							1	
	Physical Collocation - Security Escort for Overtime - outside of														(1
	normally scheduled working hours on a scheduled work day, per														1	
	half hour			CLORS	PE1OT		44.17	27.76							1	
	Physical Collocation - Security Escort for Premium Time - outside														į į	
	of scheduled work day, per half hour			CLORS	PE1PT		54.42	34.02								
Adjac	cent Remote Site Collocation									•						
	Remote Site-Adjacent Collocation-Application Fee			CLORS	PE1RU		755.62	755.62							<u> </u>	ļ
	Demote Cite Adiagont Collegetics - Deal Estate			CLODE	DEADT	0.401			1						ί '	
	Remote Site-Adjacent Collocation - Real Estate, per square foot	-	1	CLORS	PE1RT	0.134	 		-		 			-		
	Remote Site-Adjacent Collocation - AC Power, per breaker amp			CLORS	PE1RS	6.27			I	l					i '	
NOT	E: If Security Escort and/or Add'l Engineering Fees become necess	sarv for	adiace				te appropriate ra	tes.			1					
	al Remote Site Collocation	,	,		,	9-114	11	-								
	Virtual Collocation in the Remote Site - Application Fee			VE1RS	VE1RB		580.20		312.76						ſ ,	
	·						j								ĺ	
ĺ	Virtual Collocation in the Remote Site - Per Bay/Rack of Space			VE1RS	VE1RC	220.41									<u> </u>	
	Virtual Collocation in the Remote Site - Space Availability Report														i —	
					D/E4DD		040.40		1	1				ı	, ,	1
	per Premises requested			VE1RS	VE1RR		218.49									
	Virtual Collocation in the Remote Site - Remote Site CLLI Code						Ì									
				VE1RS VE1RS	VE1RK VE1RL		70.81									

COLLOCAT	ION - Tennessee RATE ELEMENTS	Interim	Zone	BCS	USOC			RATES(\$)					Att: 4 Exh: B Incremental Charge - Manual Svc Order vs. Electronic- 1st	Incremental Charge - Manual Svc Order vs. Electronic- Add'l	Incremental Charge - Manual Svc Order vs. Electronic- Disc 1st	Charge -
1							Nonrecurring		Nonrecurring	Disconnect			000	Rates(\$)		
		1				Rec	First	Add'l	First	Add'l	SOMEC	SOMAN	SOMAN	SOMAN	SOMAN	SOMAN
	Adjacent Collocation - Space Charge per Sq. Ft.	1	1	CLOAC	PE1JA	0.0656	1 11 31	Auu	1 1131	Addi	JONEO	CONTAIN	COMPAN	COMPIN	COMAN	CONTAIN
	Adjacent Collocation - Electrical Facility Charge per Linear Ft.		1	CLOAC	PE1JC	5.53										t
	Adjacent Collocation - 2-Wire Cross-Connects Adjacent Collocation - 4-Wire Cross-Connects Adjacent Collocation - DS1 Cross-Connects Adjacent Collocation - DS3 Cross-Connects Adjacent Collocation - 2-Fiber Cross-Connect Adjacent Collocation - 4-Fiber Cross-Connect Adjacent Collocation - 4-Fiber Cross-Connect Adjacent Collocation - 4-Fiber Cross-Connect			UEANL,UEQ,UEA,U CL, UAL, UHL, UDN UEA,UHL,UDL,UCL USL UE3 CLOAC CLOAC		0.34 0.33 1.70 19.03 3.49 6.50	11.12 11.30 28.39 26.23 26.23 29.75 2.973.00	10.18 10.31 16.88 15.51 15.51 19.02	11.33 11.62 11.65 13.40 13.41 17.60 0.95	10.23 10.44 10.54 10.77 10.78 14.97			1.77 1.77 1.77 1.77 1.77 1.77 0.00	1.77 1.77 1.77 1.77 1.77 1.77 0.00	1.12 1.12 1.12 1.12 1.12 1.12 0.00	1.12 1.12 1.12 1.12 1.12
	Adjacent Collocation - 120V, Single Phase Standby Power Rate per AC Breaker Amp Adjacent Collocation - 240V, Single Phase Standby Power Rate per AC Breaker Amp			CLOAC	PE1JL PE1JM	5.81 11.64	2,010.00		0.30				0.00	0.00	0.00	0.00
	Adjacent Collocation - 120V, Three Phase Standby Power Rate per AC Breaker Amp Adjacent Collocation - 277V, Three Phase Standby Power Rate per AC Breaker Amp			CLOAC	PE1JN PE1JO	17.45 40.30										
Note:	Rates displaying an "I" in Interim column are interim as a result o	of a Com	missio	n order.												

Attachment 5

Access to Numbers and Number Portability

Version: 4Q06 Standard ICA

TABLE OF CONTENTS

1.	Non-Discriminatory Access to Telephone Numbers	3
	v i	
2.	Local Number Portability	4
_,		
3.	Service Order Charges	5

Version: 4Q06 Standard ICA

ACCESS TO NUMBERS AND NUMBER PORTABILITY

1. Non-Discriminatory Access to Telephone Numbers

- During the term of this Agreement, where Think 12 is utilizing its own switch, Think 12 shall contact the North American Numbering Plan Administrator (NANPA), or, where applicable, the relevant Number Pool Administrator for the assignment of numbering resources.
- 1.2 Where BellSouth provides resold services to Think 12, BellSouth will provide Think 12 with online access to available telephone numbers as defined by applicable FCC rules and regulations on a first come first served basis. Think 12 acknowledges that such access to numbers shall be in accordance with the appropriate FCC rules and regulations. Think 12 may designate up to a forecasted six (6) months supply of available numbers as intermediate (an available number provided to Think 12) telephone numbers per rate center if the following conditions are met:
- 1.2.1 Think 12 must: (1) indicate that all of the intermediate numbers currently held by Think 12 in each rate center where Think 12 will be requesting intermediate telephone numbers have six (6) or less months to exhaust; (2) supply projected monthly telephone number demand on a rate center basis for the coming twelve (12) months for each rate center where Think 12 will be requesting intermediate telephone numbers; and, (3) demonstrate that the utilization level on current intermediate numbers held by Think 12 in the rate center where Think 12 is requesting telephone numbers has reached at least seventy-five percent (75%).
- 1.2.2 The above information will be provided by Think 12 by submitting to BellSouth a fully completed "CO Code Assignments Months To Exhaust Certification Worksheet TN Level" (MTE Worksheet), Appendix B to the Central Office Code (NXX) Assignments Guidelines, INC 95-0407-008 for each rate center where Think 12 will be requesting intermediate telephone numbers. The utilization level is calculated by dividing all intermediate numbers currently assigned by Think 12 to customers by the total number of intermediate numbers held by Think 12 in the rate center and multiplying the result by one hundred (100).
- 1.2.3 If fulfilling Think 12's request for intermediate numbers results in BellSouth having to submit a request for additional telephone numbers to a national numbering administrator (either NANPA CO Code Administration or NeuStar Pooling Administration or their successors), BellSouth will submit the required numbering request to the national numbering administrator to satisfy Think 12's request for intermediate numbers. BellSouth will also pursue all appropriate steps (including

Version: 4Q06 Standard ICA

submitting a safety valve request (petition) to the appropriate Commission if the numbering request is denied by the national administrator) to satisfy Think 12's request for intermediate numbers. In these cases, BellSouth is not obligated to fulfill the request by Think 12 for intermediate numbers unless, and until, BellSouth's request for additional numbering resources is granted.

- 1.2.4 Think 12 agrees to supply supporting information for any numbering request and/or safety valve request that BellSouth files pursuant to Section 1.2.3 above.
- 1.3 Think 12 acknowledges that there may be instances where there is an industry shortage of available telephone numbers in a number plan area (NPA). These instances occur where a jeopardy status has been declared by NANPA and the industry has determined that limiting the assignment of new numbers is the appropriate method to employ until the jeopardy can be alleviated. In such NPA jeopardy situations where assignment of new numbers is restricted per the jeopardy guidelines developed by the industry, BellSouth may request that Think 12 cancel all or a portion of its unassigned intermediate numbers. Think 12's consent to BellSouth's request shall not be unreasonably withheld.

2. Local Number Portability

- 2.1 The Parties will offer LNP in accordance with rules, regulations and guidelines adopted by the Commission, the FCC and industry fora.
- 2.2 <u>Service Management System (SMS) Administration.</u> The Parties will work cooperatively with other local service providers to establish and maintain contracts for the LNP SMS.
- 2.3 <u>Network Architecture.</u> The Parties agree to adhere to applicable FCC rules and orders governing LNP network architecture.
- 2.4 <u>Signaling.</u> In connection with LNP, each Party agrees to use SS7 signaling in accordance with applicable FCC rules and orders.
- 2.5 N-1 Query. The Parties agree to adhere to applicable FCC rules and orders governing LNP N-1 queries.
- 2.6 Porting of Reserved Numbers and Suspended Lines. Customers of each Party may port numbers, via LNP, that are in a denied state or that are on suspend status. In addition, customers of each Party may port reserved numbers that the customer has paid to reserve. Portable reserved numbers are identified on the Customer Service Record (CSR). In anticipation of porting from one Party to the other Party, a Party's customer may reserve additional telephone numbers and include them with the numbers that are subsequently ported to the other Party. It is not necessary to restore a denied number before it is ported.
- 2.7 <u>Splitting of Number Groups.</u> The Parties shall permit blocks of subscriber numbers (including, but not limited to, Direct Inward Dial (DID) numbers and

Version: 4Q06 Standard ICA

MultiServ groups) to be split in connection with an LNP request. BellSouth and Think 12 shall permit customers who port a portion of DID numbers to retain DID service on the remaining portion of numbers. If a Party requests porting a range of DID numbers smaller than a whole block, that Party shall pay the applicable charges for doing so as set forth in Attachment 2. In the event no rate is set forth in Attachment 2, then the Parties shall negotiate a rate for such services.

- 2.8 The Parties will set Location Routing Number (LRN) unconditional or ten (10) digit triggers where applicable. Where triggers are set, the porting Party will remove the ported number at the same time the trigger is removed.
- A trigger order is a service order issued in advance of the porting of a number. A trigger order 1) initiates call queries to the AIN SS7 network in advance of the number being ported; and 2) provides for the new service provider to be in control of when a number ports.
- 2.10 Where triggers are not set, the Parties shall coordinate the porting of the number between service providers so as to minimize service interruptions to the customer.
- 2.11 BellSouth and Think 12 will work cooperatively to implement changes to LNP process flows ordered by the FCC or as recommended by standard industry foras addressing LNP.
- Where Think 12 utilizes BellSouth's LNP Query Service, BellSouth shall bill and Think 12 shall pay the query charge associated with LNP Query Service as set forth in Attachment 2. To receive the LNP Query Service charge set forth in Attachment 2, Think 12 shall fill out and submit the Interconnection data sheet for BellSouth LNP Query Service. The form can be obtained on BellSouth's Interconnection Web site under BellSouth LNP Query Service and click on forms. Once the form has been filled out and submitted the LNP Query charge will take effect on the approved date. This charge is not subject to the resale discount set forth in Attachment 1.

3. Service Order Charges

3.1 The terms, conditions and rates for OSS utilized in connection with LNP are as set forth in Attachment 6 and Exhibit A of Attachment 2.

Version: 4Q06 Standard ICA

Attachment 6

Pre-Ordering, Ordering, Provisioning, Maintenance and Repair

Version: 4Q06 Standard ICA

TABLE OF CONTENTS

1.	Quality of Pre-Ordering, Ordering, Provisioning, Maintenance and Repair	.3
2.	Access to Operations Support Systems	.3
3.	Miscellaneous	.8

Version: 4Q06 Standard ICA

PRE-ORDERING, ORDERING, PROVISIONING, MAINTENANCE AND REPAIR

1. Quality of Pre-Ordering, Ordering, Provisioning, Maintenance and Repair

1.1 BellSouth shall provide to Think 12 nondiscriminatory access to its OSS and the necessary information contained therein in order that Think 12 can perform the functions of pre-ordering, ordering, provisioning, maintenance and repair, and billing. BellSouth shall provide Think 12 with all relevant documentation (manuals, user guides, specifications, etc.) regarding business rules and other formatting information as well as practices and procedures necessary to ensure requests are efficiently processed. All documentation will be readily accessible at BellSouth's Interconnection Web site. BellSouth shall ensure that its OSS are designed to accommodate requests for both current and projected demands of Think 12 and other CLECs in the aggregate.

2. Access to Operations Support Systems

- 2.1 BellSouth shall provide to Think 12 nondiscriminatory access to its OSS and the necessary information contained therein in order that Think 12 can perform the functions of pre-ordering, ordering, provisioning, maintenance and repair, and billing. BellSouth shall provide nondiscriminatory access to the OSS through manual and/or electronic interfaces as described in this Attachment. It is the sole responsibility of Think 12 to obtain the technical capability to access and utilize BellSouth's OSS interfaces. Specifications for Think 12's access and use of BellSouth's electronic interfaces are set forth at BellSouth's Interconnection Web site.
- 2.1.1 Think 12 agrees to comply with the provisions of the OSS Interconnection Volume Guidelines as set forth at BellSouth's Interconnection Web site.

2.2 Pre-Ordering

2.2.1 BellSouth will provide electronic access to its OSS and the information contained therein in order that Think 12 can perform the following pre-ordering functions: service address validation, telephone number selection, service and feature availability, due date information, customer record information and loop makeup information. Mechanized access is provided by electronic interfaces whose specifications for access and use are set forth at BellSouth's Interconnection Web site. The process by which the Parties will manage these electronic interfaces to include the development and introduction of new interfaces will be governed by the change management process as described in Section 2.7 below.

Version: 4Q06 Standard ICA

- 2.2.2 BellSouth shall provide to Think 12 electronic access to customer service record information in accordance with the applicable performance intervals referenced in Attachment 9. If electronic access is not available, BellSouth shall provide to Think 12 such information within twenty-four (24) hours. Think 12 shall provide to BellSouth access to customer record information, including circuit numbers associated with each telephone number where applicable. Think 12 shall provide such information within four (4) hours after request via electronic access where available. If electronic access is not available, Think 12 shall provide to BellSouth paper copies of customer record information, including circuit numbers associated with each telephone number where applicable. Think 12 shall provide to BellSouth such customer service records within twenty-four (24) hours of a valid request, exclusive of Saturdays, Sundays and holidays.
- 2.2.3 The Parties agree not to view, copy, or otherwise obtain access to the other Party's customer record information about any of the other Party's customers without that customer's permission. Think 12 will obtain access to customer record information only in strict compliance with applicable laws, rules, or regulations of the state in which the service is provided. BellSouth reserves the right to audit Think 12's access to customer record information. If BellSouth has reason to believe, through its audit or by any other means, that Think 12 is accessing customer record information without having obtained the proper customer authorization, BellSouth upon reasonable notice to Think 12 may take corrective action, including but not limited to suspending or terminating Think 12's access to BellSouth's pre-ordering and ordering OSS, and the provisioning of pending and existing services.

2.3 Ordering

- 2.3.1 BellSouth will make available to Think 12 electronic interfaces for the purpose of exchanging order information, including order status and completion notification, for non-complex and certain complex resale requests and certain network elements. Specifications for access and use of BellSouth's electronic interfaces are set forth at BellSouth's Interconnection Web site. The process by which the Parties will manage these electronic interfaces to include the development and introduction of new interfaces will be governed by the change management process as described in Section 2.7 below.
- 2.3.2 Think 12 shall place orders for services by submitting a LSR to BellSouth. BellSouth shall bill Think 12 an electronic service order charge at the rate set forth in the applicable Attachment to this Agreement for each LSR submitted by means of an electronic interface. BellSouth shall bill Think 12 a manual service order charge at the rate set forth in the applicable Attachment to this Agreement for each LSR submitted by means other than the electronic Interfaces (e.g., mail, fax, courier, etc.). An individual LSR will be identified for billing purposes by its PON.

Version: 4Q06 Standard ICA

- 2.3.2.1 Think 12 may submit an LSR to request that a customer's service be temporarily suspended, denied, or restored. Alternatively, Think 12 may submit a list of such customers if Think 12 provides a separate PON for each location on the list. BellSouth will bill an electronic or manual service order charge for each location.
- 2.3.2.2 BellSouth will bill the electronic or manual service order charge, as applicable, for an LSR, regardless of whether that LSR is later supplemented, clarified or cancelled.
- 2.3.2.3 Notwithstanding the foregoing, BellSouth will not bill an additional electronic or manual service order charge for supplements to any LSR submitted to clarify, correct, change or cancel a previously submitted LSR.
- 2.3.2.4 BellSouth shall return a Firm Order Confirmation (FOC) or LSR clarification in accordance with the applicable performance intervals referenced in Attachment 9. Think 12 shall provide to BellSouth a FOC within twenty-four (24) hours of the receipt from BellSouth of a complete and accurate LSR, exclusive of Saturdays, Sundays and holidays. Think 12 shall provide to BellSouth an LSR clarification within twenty-four (24) hours of the receipt from BellSouth of an incomplete and inaccurate LSR, exclusive of Saturdays, Sundays and holidays.

2.4 <u>Provisioning</u>

- 2.4.1 BellSouth shall provision services during its regular working hours. To the extent Think 12 requests provisioning of service to be performed outside BellSouth's regular working hours, or the work so requested requires BellSouth's technicians or project managers to work outside of regular working hours, overtime charges set forth in BellSouth's intrastate Access Services Tariff, Section E13.2, shall apply. Notwithstanding the foregoing, if such work is performed outside of regular working hours by a BellSouth technician or project manager during his or her scheduled shift and BellSouth does not incur any overtime charges in performing the work on behalf of Think 12, BellSouth will not assess Think 12 additional charges beyond the rates and charges specified in this Agreement.
- 2.4.2 In the event BellSouth must dispatch to the customer's location more than once due to incorrect or incomplete information provided by Think 12 (e.g., incomplete address, incorrect contact name/number, etc.), BellSouth will bill Think 12 for each additional dispatch required to provision the circuit due to the incorrect/incomplete information provided. BellSouth will assess the applicable Maintenance of Service rates from BellSouth's FCC No. 1 Tariff, Section 13.3.1.
- 2.4.3 <u>Cancellation Charges.</u> If Think 12 cancels an LSR for network elements or resold services subsequent to BellSouth's generation of a service order, any costs incurred by BellSouth in conjunction with provisioning of Services as requested on the cancelled LSR will be recovered in accordance with the cancellation methodology set forth in the Cancellation Charge Percentage Chart found on BellSouth's

Version: 4Q06 Standard ICA

Interconnection Web site. In addition, BellSouth reserves the right to assess cancellation charges if Think 12 fails to respond within nine (9) business days to a Missed Appointment order notification.

- 2.4.3.1 Notwithstanding the foregoing, if Think 12 places an LSR based upon BellSouth's loop makeup information, and such information is inaccurate resulting in the inability of BellSouth to provision the network elements requested and another spare compatible facility cannot be found with the transmission characteristics of the network elements originally requested, cancellation charges described in this Section shall not apply. Where Think 12 places a single LSR for multiple network elements or services based upon loop makeup information, and information as to some, but not all, of the network elements or services is inaccurate, if BellSouth cannot provision the network elements or services that were the subject of the inaccurate loop makeup information, Think 12 may cancel its request for those network elements or services without incurring cancellation charges as described in this Section. In such instance, should Think 12 elect to cancel the entire LSR, cancellation charges as described in this Section shall apply to those elements and services that were not the subject of inaccurate loop makeup.
- 2.4.4 <u>Service Date Advancement Charges (Expedites).</u> For Service Date Advancement requests by Think 12, Service Date Advancement charges will apply for intervals less than the standard interval as outlined in the BellSouth Product and Services Interval Guide. The charges are as set forth in Exhibit A of Attachment 2.
- 2.4.5 Order Modification Charges. If Think 12 modifies an order after being sent a FOC from BellSouth, the Order Modification Charge (OMC) or Order Modification Charge Additional Dispatch (OMCAD) will be paid by Think 12 in accordance with Exhibit A of Attachment 2.

2.5 Maintenance and Repair

- 2.5.1 BellSouth will make available to Think 12 electronic interfaces for the purpose of reporting and monitoring service troubles. Specifications for access and use of BellSouth's maintenance and repair electronic interfaces are set forth at BellSouth's Interconnection Web site. The process by which the Parties will manage these electronic interfaces to include the development and introduction of new interfaces will be governed by the change management process as described in Section 2.7 below. Requests for trouble repair are billed in accordance with the provisions of this Agreement. BellSouth and Think 12 agree to adhere to BellSouth's Operational Understanding. The Operational Understanding may be accessed via BellSouth's Interconnection Web site.
- 2.5.2 If Think 12 reports a trouble on a BellSouth Network Element and no trouble is found in BellSouth's network, BellSouth will charge Think 12 a Maintenance of Service Charge for any dispatching and testing (both inside and outside the CO)

Version: 4Q06 Standard ICA

required by BellSouth in order to confirm the working status. BellSouth will assess the Maintenance of Service rates as set forth in BellSouth's FCC No. 1 Tariff, Section 13.3.1.

- 2.5.2.1 In the event BellSouth must dispatch to the customer's location more than once due to incorrect or incomplete information provided by Think 12 (e.g., incomplete address, incorrect contact name/number, etc.), BellSouth will bill Think 12 for each additional dispatch required to repair the circuit due to the incorrect/incomplete information provided. BellSouth will assess the Maintenance of Service rates as set forth in BellSouth's FCC No. 1 Tariff, Section 13.3.1.
- 2.5.3 If Think 12 reports a trouble on a or a resold service and no trouble is found in BellSouth's network, BellSouth will charge Think 12 a Trouble Determination Charge or a Trouble Location Charge for any dispatching and testing (both inside and outside the CO) required by BellSouth in order to confirm the working status. BellSouth will assess the Trouble Determination Charge or Trouble Location Charge from the applicable BellSouth tariff.
- 2.5.3.1 In the event BellSouth must dispatch to the customer's location more than once due to incorrect or incomplete information provided by Think 12 (e.g., incomplete address, incorrect contact name/number, etc.), BellSouth will bill Think 12 for each additional dispatch required to repair the circuit due to the incorrect/incomplete information provided. BellSouth will assess the Trouble Determination Charge or Trouble Location Charge from the applicable BellSouth tariff.
- 2.6 <u>Billing.</u> BellSouth will provide Think 12 nondiscriminatory access to billing information as specified in Attachment 7.
- 2.7 <u>Change Management.</u> The Parties agree that the collaborative change management process known as the Change Control Process (CCP) will be used to manage changes to existing interfaces, introduction of new interfaces and retirement of interfaces. The Parties agree to comply with the provisions of the documented CCP as may be amended from time to time and incorporated herein by reference. The change management process will cover changes to BellSouth's electronic interfaces, BellSouth's testing environment, associated manual process improvements, and relevant documentation. The process will define a procedure for resolution of change management disputes. Documentation of the CCP as well as related information and processes will be clearly organized and readily accessible to Think 12 at BellSouth's Interconnection Web site.
- 2.8 <u>Rates.</u> Unless otherwise specified herein, charges for the use of BellSouth's OSS, and other charges applicable to pre-ordering, ordering, provisioning and maintenance and repair, shall be at the rates set forth in the applicable Attachment of this Agreement.

Version: 4Q06 Standard ICA

The Commissions in some states have ordered per element manual additive nonrecurring charges for Network Elements and Other Services ordered by means other than one of the interactive interfaces. These ordered Network Elements and Other Services manual additive nonrecurring charges will apply in these states, rather than the charge per LSR. The per element charges are listed in Exhibit A of Attachment 2.

3. Miscellaneous

- Pending Orders. To the extent that Think 12 submits an LSR with incomplete, incorrect or conflicting information, BellSouth will return the LSR to Think 12 for clarification. Think 12 shall respond to the request for clarification within thirty (30) days by submitting a supplemental LSR. If Think 12 does not submit a supplement LSR within thirty (30) days, BellSouth will cancel the original LSR and Think 12 shall be required to submit a new LSR, with a new PON.
- 3.2 Single Point of Contact. Think 12 will be the single point of contact with BellSouth for ordering activity for network elements and other services used by Think 12 to provide services to its customers, except that BellSouth may accept a request directly from another CLEC, or BellSouth, acting with authorization of the affected customer. Think 12 and BellSouth shall each execute a blanket LOA with respect to customer requests so that prior proof of customer authorization will not be necessary with every request (except in the case of a local service freeze). The Parties shall each be entitled to adopt their own internal processes for verification of customer authorization for requests, provided, however, that such processes shall comply with applicable state and federal law and industry and regulatory guidelines. Pursuant to a request from another carrier, BellSouth may disconnect any network element being used by Think 12 to provide service to that customer and may reuse such network elements or facilities to enable such other carrier to provide service to the customer. BellSouth will notify Think 12 that such a request has been processed but will not be required to notify Think 12 in advance of such processing.
- 3.2.1 Neither Party shall prevent or delay a customer from migrating to another carrier because of unpaid bills, denied service, or contract terms.
- 3.2.2 <u>Use of Facilities.</u> When a customer of Think 12 elects to discontinue service and to transfer service to another local exchange carrier, including BellSouth, BellSouth shall have the right to reuse the facilities provided to Think 12, regardless whether those facilities are provided as Network Elements or as part of a resold service, and regardless of whether the end user served with such facilities has paid all charges to Think 12 or has been denied service for nonpayment or otherwise. BellSouth will notify Think 12 that such a request has been processed after the disconnect order has been completed.

Version: 4Q06 Standard ICA

- 3.3 Contact Numbers. The Parties agree to provide one another with toll-free nation-wide (50 states) contact numbers for the purpose of ordering, provisioning and maintenance of services. Contact numbers for maintenance/repair of services shall be staffed twenty-four (24) hours per day, seven (7) days per week. BellSouth will close trouble tickets after making a reasonable effort to contact Think 12 for authorization to close a ticket. BellSouth will place trouble tickets in delayed maintenance status after making a reasonable effort to contact Think 12 to request additional information or to request authorization for additional work deemed necessary by BellSouth.
- 3.4 <u>Subscription Functions.</u> In cases where BellSouth performs subscription functions for an IXC (i.e., PIC and LPIC changes via Customer Account Record Exchange (CARE)), BellSouth will in all possible instances provide the affected IXCs with the OCN of the local provider for the purpose of obtaining customer billing account and other customer information required under subscription requirements.
- 3.4.1 When Think 12's customer, served by resale or loop and port combinations, changes its PIC or LPIC, and per BellSouth's FCC or state tariff the interexchange carrier elects to charge the customer the PIC or LPIC change charge, BellSouth will bill the PIC or LPIC change charge to Think 12, which has the billing relationship with that customer, and Think 12 may pass such charge to the customer.

Version: 4Q06 Standard ICA

Attachment 7

Billing

Version: 4Q06 Standard ICA

TABLE OF CONTENTS

1.	Payment and Billing Arrangements	3
	- ··, g g	
2.	Billing Disputes	9
3.	Non-Intercompany Settlements	10

Version: 4Q06 Standard ICA

BILLING

1. Payment and Billing Arrangements

The terms and conditions set forth in this Attachment shall apply to all services ordered and provisioned pursuant to this Agreement.

- BellSouth will bill through the Carrier Access Billing System (CABS), Integrated Billing System (IBS) and/or the Customer Records Information Systems (CRIS) depending on the particular service(s) provided to Think 12 under this Agreement. BellSouth will use its best efforts to format bills in CABS Billing Output Specification (CBOS) standard format. BellSouth's billing format may change in accordance with applicable industry standards; provided, however, that BellSouth may, in some instances, not apply CBOS standard format for certain types of billing for certain products and services. Billing in a format other than CBOS shall not be the basis of any Think 12 dispute or withholding of payment.
- 1.1.1 For any service(s) BellSouth receives from Think 12, Think 12 shall bill BellSouth in CBOS format.
- 1.1.2 Any switched access charges associated with interexchange carrier access to the resold local exchange lines will be billed by, and due to BellSouth.
- 1.1.3 BellSouth will render bills each month on established bill days for each of Think 12's accounts. If either Party requests multiple billing media or additional copies of the bills, the billing Party will provide these at the rates set forth in BellSouth's FCC No. 1 Tariff, Section 13.3.6.3, except for resold services which shall be at the rates set forth in BellSouth's Non-Regulated Services Pricing List N6.
- 1.1.4 BellSouth will bill Think 12 in advance for all services to be provided during the ensuing billing period except charges associated with service usage and nonrecurring charges, which will be billed in arrears.
- 1.1.4.1 For resold services, charges for services will be calculated on an individual customer account level, including, if applicable, any charge for usage or usage allowances. BellSouth will also bill Think 12, and Think 12 will be responsible for and remit to BellSouth, all charges applicable to said services including but not limited to 911 and E911 charges, EUCL charges, federal subscriber line charges, telecommunications relay charges, and franchise fees, unless otherwise ordered by a Commission.
- 1.1.5 BellSouth will not perform billing and collection services for Think 12 as a result of the execution of this Agreement.
- 1.2 <u>Establishing Accounts and Subsequent State Certifications.</u> After submitting a credit profile and deposit, if required, and after receiving certification as a local exchange carrier from the appropriate Commission, Think 12 will provide the appropriate BellSouth Local Contract Manager responsible for new CLEC

Version: 4Q06 Standard ICA

activation, the necessary documentation to enable BellSouth to establish accounts for Local Interconnection, Network Elements and Other Services and/or resold services. Such documentation shall include the Application for Master Account, if applicable, proof of authority to provide Telecommunications Services, the appropriate OCN for each state as assigned by the NECA, CIC, if applicable, ACNA, if applicable, BellSouth's blanket form LOA, Misdirected Number form, and a tax exemption certificate, if applicable. Notwithstanding anything to the contrary in this Agreement, Think 12 may not order services under a new account and/or subsequent state certification, established in accordance with this Section until thirty (30) days after all information specified in this Section is received from Think 12.

- 1.2.1 <u>ACNAs.</u> Think 12 shall provide BellSouth with documentation from Telcordia identifying the ACNA assigned to it by Telcordia (as applicable) in the same legal name as reflected in the preamble to this Agreement. Such ACNA will be used by Think 12 to order services pursuant to this Agreement and will not be shared by Think 12 with another entity.
- 1.2.2 Company Identifiers. If Think 12 needs to change, add to, eliminate or convert its OCN(s), ACNAs and other identifying codes (collectively "Company Identifiers") under which it operates when Think 12 has already been conducting business utilizing those Company Identifiers, Think 12 shall follow the Mergers and Acquisitions Process as described on BellSouth's Interconnection Web site, and shall be subject to separately negotiated rates, terms and conditions.
- 1.2.3 Tax Exemption. It is the responsibility of Think 12 to provide BellSouth with a properly completed tax exemption certificate in the current version of the form customarily used by BellSouth and at intervals required by the appropriate taxing authorities or reasonably requested by BellSouth. A tax exemption certificate must be supplied for each individual Think 12 entity purchasing Services under this Agreement. Upon BellSouth's receipt of a properly completed tax exemption certificate, subsequent billings to Think 12 will not include those taxes or fees from which Think 12 is exempt. Prior to receipt of a properly completed exemption certificate, BellSouth shall bill, and Think 12 shall pay all applicable taxes and fees. In the event that Think 12 believes that it is entitled to an exemption from and refund of taxes with respect to the amount billed prior to BellSouth's receipt of a properly completed exemption certificate, BellSouth shall assign to Think 12 its rights to claim a refund of such taxes. If applicable law prohibits the assignment of tax refund rights or requires the claim for refund of such taxes to be filed by BellSouth, BellSouth shall, after receiving a written request from Think 12 and at Think 12's sole expense, pursue such refund claim on behalf of Think 12, provided that Think 12 promptly reimburses BellSouth for any costs and expenses incurred by BellSouth in pursuing such refund claim; and, provided further, that BellSouth shall have the right to deduct any such outstanding costs and expenses from the amount of any refund obtained prior to remitting such refund to Think 12 or to deduct any such outstanding costs and expenses from any amounts owed by

Version: 4Q06 Standard ICA

BellSouth to Think 12 if no refund is obtained. Think 12 shall be solely responsible for the computation, tracking, reporting and payment of all taxes and fees associated with the services provided by Think 12 to its customers.

- Deposit Policy. Prior to the inauguration of service or, thereafter, upon BellSouth's request, Think 12 shall complete the BellSouth Credit Profile (BellSouth form) and provide information to BellSouth regarding Think 12's credit and financial condition. Based on BellSouth's analysis of the BellSouth Credit Profile and other relevant information regarding Think 12's credit and financial condition, BellSouth reserves the right to require Think 12 to provide BellSouth with a suitable form of security deposit for Think 12's account(s). If, in BellSouth's sole discretion, circumstances so warrant and/or Think 12's gross monthly billing has increased, BellSouth reserves the right to request additional security (or to require a security deposit if none was previously requested) and/or file a Uniform Commercial Code (UCC-1) security interest in Think 12's "accounts receivables and proceeds".
- 1.3.1 Security deposit shall take the form of cash, an irrevocable letter of credit (BellSouth form), surety bond (BellSouth form) or, in BellSouth's sole discretion, some other form of security proposed by Think 12 and accepted by BellSouth. Any such security deposit shall in no way release Think 12 from its obligation to make complete and timely payments of its bill(s). If BellSouth requires Think 12 to provide a security deposit, Think 12 shall provide such security deposit prior to the inauguration of service or within fifteen (15) days of BellSouth's request, as applicable. Security deposit request notices will be sent to Think 12 via certified mail or overnight delivery. Such notice period will start the day after the deposit request notice is rendered by certified mail or overnight delivery. Interest on a cash security deposit shall accrue and be applied or refunded in accordance with the terms in BellSouth's GSST.
- 1.3.2 Security deposits collected under this Section shall not exceed two (2) months' estimated billing for services pursuant to this Agreement. Estimated billings are calculated based upon the monthly average of the previous six (6) months current billings, if Think 12 has received service from BellSouth during such period at a level comparable to that anticipated to occur over the next six (6) months. If either Think 12 or BellSouth has reason to believe that the level of service to be received during the next six (6) months will be materially higher or lower than received in the previous six (6) months, Think 12 and BellSouth shall agree on a level of estimated billings based on all relevant information.
- 1.3.3 In the event Think 12 fails to provide BellSouth with a suitable form of security deposit or additional security deposit as required herein, defaults on its account(s), or otherwise fails to make any payment or payments required under this Agreement in the manner and within the time required, service to Think 12 may be Suspended, Discontinued or Terminated in accordance with the terms of Section 1.5 below. Upon Termination of services, BellSouth shall apply any security

Version: 4Q06 Standard ICA

deposit to Think 12's final bill for its account(s). If no bill is rendered to Think 12, BellSouth shall, nevertheless, apply any security deposit to Think 12's outstanding balance.

- 1.3.3.1 At least seven (7) days prior to the expiration of any letter of credit provided by Think 12 as security under this Agreement, Think 12 shall renew such letter of credit or provide BellSouth with evidence that Think 12 has obtained a suitable replacement for the letter of credit. If Think 12 fails to comply with the foregoing, BellSouth shall thereafter be authorized, in its sole discretion, to draw down the full amount of such letter of credit and utilize the cash proceeds as security for Think 12 accounts(s). If Think 12 provides a security deposit or additional security deposit in the form of a surety bond as required herein, Think 12 shall renew the surety bond or provide BellSouth with evidence that Think 12 has obtained a suitable replacement for the surety bond at least seven (7) days prior to the cancellation date of the surety bond. If Think 12 fails to comply with the foregoing, BellSouth shall thereafter be authorized, in its sole discretion, to take action on the surety bond and utilize the cash proceeds as security for Think 12's account(s). If the credit rating of any bonding company that has provided Think 12 with a surety bond provided as security hereunder has fallen below B, BellSouth will provide written notice to Think 12 that Think 12 must provide a replacement bond or other suitable security within fifteen (15) days of BellSouth's written notice. If Think 12 fails to comply with the foregoing, BellSouth shall thereafter be authorized, in its sole discretion, to take action on the surety bond and utilize the cash proceeds as security for Think 12's account(s). Notwithstanding anything contained in this Agreement to the contrary, BellSouth shall be authorized, in its sole discretion, to draw down the full amount of any letter of credit or take action on any surety bond provided by Think 12 as security hereunder if Think 12 defaults on its account(s) or otherwise fails to make any payment or payments required under this Agreement in the manner and within the time, as required herein and apply the cash proceeds to any outstanding balance on Think 12's accounts and utilize any remaining cash proceeds as security for Think 12's account(s).
- 1.4 Payment Responsibility. Payment of all charges will be the responsibility of Think 12. Think 12 shall pay invoices by utilizing wire transfer services or automatic clearing house services. Think 12 shall make payment to BellSouth for all services billed including disputed amounts. BellSouth will not become involved in billing disputes that may arise between Think 12 and Think 12's customer.
- 1.4.1 Payment Due. Payment for services provided by BellSouth, including disputed charges, is due on or before the next bill date. Information required to apply payments must accompany the payment. The information must notify BellSouth of Billing Account Numbers (BAN) paid; invoices paid and the amount to be applied to each BAN and invoice (Remittance Information). Payment is considered to have been made when the payment and Remittance Information are received by BellSouth. If the Remittance Information is not received with payment, BellSouth

Version: 4Q06 Standard ICA

will be unable to apply amounts paid to Think 12's accounts. In such event, BellSouth shall hold such funds until the Remittance Information is received. If BellSouth does not receive the Remittance Information by the payment due date for any account(s), late payment charges shall apply.

- 1.4.1.1 <u>Due Dates.</u> If the payment due date falls on a Sunday or on a holiday that is observed on a Monday, the payment due date shall be the first non-holiday day following such Sunday or holiday. If the payment due date falls on a Saturday or on a holiday which is observed on Tuesday, Wednesday, Thursday, or Friday, the payment due date shall be the last non-holiday day preceding such Saturday or holiday. If payment is not received by the payment due date, a late payment charge, as set forth in Section 1.4.1.2, below, shall apply.
- 1.4.1.2 <u>Late Payment.</u> If any portion of the payment is not received by BellSouth on or before the payment due date as set forth above, or if any portion of the payment is received by BellSouth in funds that are not immediately available to BellSouth, then a late payment and/or interest charge shall be due to BellSouth. The late payment and/or interest charge shall apply to the portion of the payment not received and shall be assessed as set forth in Section A2 of BellSouth's GSST, Section B2 of the Private Line Service Tariff or Section E2 of the BellSouth intrastate Access Services Tariff, or pursuant to the applicable state law as determined by BellSouth. In addition to any applicable late payment and/or interest charges, Think 12 may be charged a fee for all returned checks at the rate set forth in Section A2 of BellSouth's GSST or pursuant to the applicable state law.
- 1.5 <u>Discontinuing Service to Think 12.</u> The procedures for discontinuing service to Think 12 are as follows:
- 1.5.1 In order of severity, Suspend/Suspension, Discontinue/Discontinuance and Terminate/Termination are defined as follows for the purposes of this Attachment:
- 1.5.1.1 Suspend/Suspension is the temporary restriction of the billed Party's access to the ordering systems and/or access to the billed Party's ability to initiate PIC-related changes. In addition, during Suspension, pending orders may not be completed and orders for new service or changes to existing services may not be accepted.
- 1.5.1.2 Discontinue/Discontinuance is the denial of service by the billing Party to the billed Party that will result in the disruption and discontinuation of service to the billed Party's customers. Additionally, at the time of Discontinuance, BellSouth will remove any Local Service Freezes in place on the billed Party's customers.
- 1.5.1.3 Terminate/Termination is the disconnection of service by the billing Party to the billed Party.
- 1.5.2 BellSouth reserves the right to Suspend, Discontinue or Terminate service in the event of prohibited, unlawful or improper use of BellSouth facilities or service,

Version: 4Q06 Standard ICA

abuse of BellSouth facilities, or any other violation or noncompliance by Think 12 of the rules and regulations of BellSouth's tariffs.

- 1.5.3 Suspension. If payment of amounts due as described herein is not received by the bill date in the month after the original bill date, or fifteen (15) days from the date of a deposit request in the case of security deposits, BellSouth will provide written notice to Think 12 that services will be Suspended if payment of such amounts, and all other amounts that become past due before Suspension, is not received by wire transfer, automatic clearing house or cashier's check in the manner set forth in Section 1.4.1 above, or in the case of a security deposit request, in the manner set forth in Section 1.3.1 above: (1) within seven (7) days following such notice for CABS billed services; (2) within fifteen (15) days following such notice for security deposit requests.
- 1.5.3.1 The Suspension notice shall also provide that all past due charges for CRIS and IBS billed services, and all other amounts that become past due for such services before Discontinuance, must be paid within thirty (30) days from the date of the Suspension notice to avoid Discontinuance of CRIS and IBS billed services.
- 1.5.3.2 For CABS billed services, BellSouth will provide a Discontinuance notice that is separate from the Suspension notice, that all past due charges for CABS billed Services, and all other amounts that become past due for such services before Discontinuance, must be paid within thirty (30) days from the date of the Suspension notice to avoid Discontinuance of CABS billed services. This Discontinuance notice may be provided at the same time that BellSouth provides the Suspension notice.
- 1.5.4 <u>Discontinuance.</u> If payment of amounts due as described herein is not received by the bill date in the month after the original bill date, BellSouth will provide written notice that BellSouth may Discontinue the provision of existing services to Think 12 if payment of such amounts, and all other amounts that become past due before Discontinuance, including requested security deposits, is not received by wire transfer, automatic clearing house or cashier's check in the manner set forth in Section 1.4.1 above or in the case of a deposit in accordance with Section 1.3.1 above, within thirty (30) days following such written notice; provided, however, that BellSouth may provide written notice that such existing services may be Discontinued within fifteen (15) days following such notice, subject to the criteria described in Section 1.5.4.1 below.
- 1.5.4.1 BellSouth may take the action to Discontinue the provision of existing service upon fifteen (15) days from the day after BellSouth provides written notice of such Discontinuance if (a) such notice is sent by certified mail or overnight delivery; (b) Think 12 has not paid all amounts due pursuant to a subject bill(s), or has not provided adequate security pursuant to a deposit request; and (c) either:

Version: 4Q06 Standard ICA

- (1) BellSouth has sent the subject bill(s) to Think 12 within seven (7) business days of the bill date(s), verifiable by records maintained by BellSouth:
 - i. in paper or CDROM form via the United States Postal Service (USPS), or
 - ii. in magnetic tape form via overnight delivery, or
 - iii. via electronic transmission; or
- (2) BellSouth has sent the subject bill(s) to Think 12, using one of the media described in (1) above, more than thirty (30) days before notice to Discontinue service has been rendered.
- 1.5.4.2 In the case of Discontinuance of services, all billed charges, as well as applicable disconnect charges, shall become due.
- 1.5.4.3 Think 12 is solely responsible for notifying the customer of the Discontinuance of service. If, within seven (7) days after Think 12's services have been Discontinued, Think 12 pays, by wire transfer, automatic clearing house or cashier's check, all past due charges, including late payment charges, outstanding security deposit request amounts if applicable and any applicable restoral charges as set forth in Section A4 of BellSouth's GSST, then BellSouth will reestablish service for Think 12.
- 1.5.5 <u>Termination.</u> If within seven (7) days after Think 12's service has been Discontinued and Think 12 has failed to pay all past due charges as described above, then Think 12's service will be Terminated.

2. Billing Disputes

- 2.1 Think 12 shall electronically submit all billing disputes to BellSouth using the form specified by BellSouth. In the event of a billing dispute, the Parties will endeavor to resolve the dispute within sixty (60) days of the notification date. Within five (5) business days of BellSouth's denial, or partial denial, of the billing dispute, if Think 12 is not satisfied with BellSouth's resolution of the billing dispute or if no response to the billing dispute has been received by Think 12 by such sixtieth (60th) day, Think 12 must pursue the escalation process as outlined in the Billing Dispute Escalation Matrix, set forth on BellSouth's Interconnection Services Web site, or the billing dispute shall be considered denied and closed. If, after escalation, the Parties are unable to reach resolution, then the aggrieved Party, if it elects to pursue the dispute shall pursue dispute resolution in accordance with General Terms and Conditions.
- For purposes of this Section 2, a billing dispute means a reported dispute submitted pursuant to Section 2.1 above of a specific amount of money actually billed by BellSouth within twelve (12) months of the submission of such dispute. Think 12 agrees to not submit billing disputes for amounts billed more than twelve

Version: 4Q06 Standard ICA

(12) months prior to submission of a billing dispute filed for amounts billed. The billing dispute must be clearly explained by Think 12 and supported by written documentation, which clearly shows the basis for disputing charges. The determination as to whether the billing dispute is clearly explained or clearly shows the basis for disputing charges shall be within BellSouth's sole reasonable discretion. Disputes that are not clearly explained or those that do not provide complete information may be rejected by BellSouth. Claims by Think 12 for damages of any kind will not be considered a billing dispute for purposes of this Section. If BellSouth resolves the billing dispute, in whole or in part, in favor of Think 12, any credits and interest due to Think 12 as a result therof shall be applied to Think 12's account by BellSouth upon resolution of the billing dispute.

3. Non-InterCompany Settlements

- 3.1 Direct Participants are Telecommunications carriers that exchange data directly with other Direct Participants via the Centralized Message Distribution System (CMDS) Data Center (Direct Participant) and may act as host companies (Host) for those Telecommunications carriers that do not exchange data directly via the CMDS Data Center.
- The Non-InterCompany Settlements (NICS) is the national system administered by Telcordia that is used in the settlement of revenues for calls that are originated and billed by two (2) different local exchange carriers (LEC) within a single Direct Participant's territory to another for billing. NICS applies to calls involving another LEC where the Earning Company and the Billing Company are located within BellSouth's territory.
- In association with message distribution service, BellSouth will provide Think 12 with associated intercompany settlements reports as appropriate.
- 3.4 Notwithstanding anything in this Agreement to the contrary, in no case shall either Party be liable to the other for any direct or consequential damages incurred as a result of the obligations set out in this Section 3.
- 3.5 Intercompany Settlements Messages
- 3.5.1 Intercompany Settlements Messages facilitate the settlement of revenues associated with traffic originated from or billed by Think 12 as a facilities based provider of local exchange Telecommunications Services.
- 3.5.2 BellSouth will receive the monthly NICS reports from Telcordia on behalf of Think 12 and will distribute copies of these reports to Think 12 on a monthly basis.
- 3.5.3 Through NICS, BellSouth will collect the revenue earned by Think 12 within the BellSouth territory from another LEC also within the BellSouth territory where the messages are billed, less a per message billing and collection fee of five cents (\$0.05), on behalf of Think 12. BellSouth will remit the revenue billed by Think

Version: 4Q06 Standard ICA

12 within the BellSouth region to the LEC also within the BellSouth region, where the messages originated, less a per message billing and collection fee of five cents (\$0.05). These two (2) amounts will be netted together by BellSouth and the resulting charge or credit issued to Think 12 via a CABS miscellaneous bill on a monthly basis in arrears.

3.5.4 BellSouth and Think 12 agree that monthly netted amounts of less than fifty dollars (\$50.00) will not be settled.

Version: 4Q06 Standard ICA

Attachment 8

Rights-of-Way, Conduits and Pole Attachments

Version: 4Q06 Standard ICA

Rights-of-Way, Conduits and Pole Attachments

BellSouth will provide nondiscriminatory access to any pole, duct, conduit, or right-of-way owned or controlled by BellSouth pursuant to 47 U.S.C. § 224, as amended by the Act, pursuant to terms and conditions of a separate license agreement negotiated with BellSouth.

Version: 4Q06 Standard ICA

Attachment 9

Service Quality Measurements

Version: 4Q06 Standard ICA

SERVICE QUALITY MEASUREMENTS

Upon a particular Commission's issuance of an order pertaining to Service Quality Measurements in a proceeding expressly applicable to all CLECs generally, BellSouth shall implement in that state such Service Quality Measurements as of the date specified by the Commission. Service Quality Measurements that have been ordered in a particular state can currently be accessed via the internet at http://pmap.bellsouth.com.

Version: 4Q06 Standard ICA

Attachment 10

BellSouth Disaster Recovery Plan

CON	TENTS	<u>S</u>		PAGE
1.0	Purpo	se		2
2.0	Single Point of Contact			2
3.0	Identifying the Problem			2
	3.1			3
	3.2	Environ	nmental Concerns	4
4.0	The Emergency Control Center (ECC)			4
5.0	Recovery Procedures			5
	5.1	CLEC C	Outage	5
	5.2 BellSouth Outage		5	
		5.2.1	Loss of Central Office	6
		5.2.2	Loss of a Central Office with Serving Wire Center Functions	6
		5.2.3	Loss of a Central Office with Tandem Functions	6
		5.2.4	Loss of a Facility Hub	7
	5.3 Combined Outage (CLEC and BellSouth Equipment)		7	
6.0	T1 Identification Procedures			7
7.0	Acronyms			8

Version: 4Q06 Standard ICA

1.0 PURPOSE

In the unlikely event of a disaster occurring that affects BellSouth's long-term ability to deliver traffic to a CLEC, general procedures have been developed by BellSouth to hasten the recovery process in accordance with the Telecommunications Service Priority (TSP) Program established by the FCC to identify and prioritize telecommunication services that support national security or emergency preparedness (NS/EP) missions. A description of the TSP Program as it may be amended from time to time is available on BellSouth's Interconnection Services Web site. Since each location is different and could be affected by an assortment of potential problems, a detailed recovery plan is impractical. However, in the process of reviewing recovery activities for specific locations, some basic procedures emerge that appear to be common in most cases.

These general procedures should apply to any disaster that affects the delivery of traffic for an extended time period. Each CLEC will be given the same consideration during an outage, and service will be restored as quickly as possible.

This document will cover the basic recovery procedures that would apply to every CLEC.

2.0 SINGLE POINT OF CONTACT

When a problem is experienced, regardless of the severity, the BellSouth Network Management Center (NMC) will observe traffic anomalies and begin monitoring the situation. Controls will be appropriately applied to insure the sanity of BellSouth's network; and, in the event that a switch or facility node is lost, the NMC will attempt to circumvent the failure using available reroutes.

BellSouth's NMC will remain in control of the restoration efforts until the problem has been identified as being a long-term outage. At that time, the NMC will contact BellSouth's ECC and relinquish control of the recovery efforts. Even though the ECC may take charge of the situation, the NMC will continue to monitor the circumstances and restore traffic as soon as damaged network elements are revitalized.

The telephone number for the BellSouth Network Management Center in Atlanta, as published in Telcordia's National Network Management Directory, is 404-321-2516.

3.0 IDENTIFYING THE PROBLEM

During the early stages of problem detection, the NMC will be able to tell which CLECs are affected by the catastrophe. Further analysis and/or first hand observation will determine if the disaster has affected CLEC equipment only, BellSouth equipment only or a combination. The initial restoration activity will be largely determined by the equipment that is affected.

Once the nature of the disaster is determined and after verifying the cause of the problem, the NMC will initiate reroutes and/or transfers that are jointly agreed upon by the affected CLECs' Network Management Center and the BellSouth NMC. The type and percentage of controls used will depend upon available network capacity. Controls necessary to stabilize the situation will be invoked and the NMC will attempt to re-establish as much traffic as possible.

Version: 4Q06 Standard ICA

For long-term outages, recovery efforts will be coordinated by the ECC. Traffic controls will continue to be applied by the NMC until facilities are re-established. As equipment is made available for service, the ECC will instruct the NMC to begin removing the controls and allow traffic to resume.

3.1 SITE CONTROL

In the total loss of building use scenario, what likely exists will be a smoking pile of rubble. This rubble will contain many components that could be dangerous. It could also contain any personnel on the premises at the time of the disaster. For these reasons, the local fire marshal with the assistance of the police will control the site until the building is no longer a threat to surrounding properties and the companies have secured the site from the general public.

During this time, the majority owner of the building should be arranging for a demolition contractor to mobilize to the site with the primary objective of reaching the cable entrance facility for a damage assessment. The results of this assessment would then dictate immediate plans for restoration, both short term and permanent.

In a less catastrophic event, i.e., the building is still standing and the cable entrance facility is usable, the situation is more complex. The site will initially be controlled by local authorities until the threat to adjacent property has diminished. Once the site is returned to the control of the companies, the following events should occur.

An initial assessment of the main building infrastructure systems (mechanical, electrical, fire and life safety, elevators, and others) will establish building needs. Once these needs are determined, the majority owner should lead the building restoration efforts. There may be situations where the site will not be totally restored within the confines of the building. The companies must individually determine their needs and jointly assess the cost of permanent restoration to determine the overall plan of action.

Multiple restoration trailers from each company will result in the need for designated space and installation order. This layout and control is required to maximize the amount of restoration equipment that can be placed at the site, and the priority of placements.

Care must be taken in this planning to ensure other restoration efforts have logistical access to the building. Major components of telephone and building equipment will need to be removed and replaced. A priority for this equipment must also be jointly established to facilitate overall site restoration. (Example: If the AC switchgear has sustained damage, this would be of the highest priority in order to regain power, lighting, and HVAC throughout the building.)

If the site will not accommodate the required restoration equipment, the companies would then need to quickly arrange with local authorities for street closures, rights of way or other possible options available.

Version: 4Q06 Standard ICA

3.2 ENVIRONMENTAL CONCERNS

In the worse case scenario, many environmental concerns must be addressed. Along with the police and fire marshal, the state environmental protection department will be on site to monitor the situation.

Items to be concerned with in a large central office building could include:

- 1. Emergency engine fuel supply. Damage to the standby equipment and the fuel handling equipment could have created "spill" conditions that have to be handled within state and federal regulations.
- 2. Asbestos-containing materials that may be spread throughout the wreckage. Asbestos could be in many components of building, electrical, mechanical, outside plant distribution, and telephone systems.
- 3. Lead and acid. These materials could be present in potentially large quantities depending upon the extent of damage to the power room.
- 4. Mercury and other regulated compounds resident in telephone equipment.
- 5. Other compounds produced by the fire or heat.

Once a total loss event occurs at a large site, local authorities will control immediate clean up (water placed on the wreckage by the fire department) and site access.

At some point, the companies will become involved with local authorities in the overall planning associated with site clean up and restoration. Depending on the clean up approach taken, delays in the restoration of several hours to several days may occur.

In a less severe disaster, items listed above are more defined and can be addressed individually depending on the damage.

In each case, the majority owner should coordinate building and environmental restoration as well as maintain proper planning and site control.

4.0 THE ECC

The ECC is located in the Midtown 1 Building in Atlanta, Georgia. During an emergency, the ECC staff will convene a group of pre-selected experts to inventory the damage and initiate corrective actions. These experts have regional access to BellSouth's personnel and equipment and will assume control of the restoration activity anywhere in the nine-state area.

In the past, the ECC has been involved with restoration activities resulting from hurricanes, ice storms and floods. They have demonstrated their capabilities during these calamities as well as

Version: 4Q06 Standard ICA

during outages caused by human error or equipment failures. This group has an excellent record of restoring service as quickly as possible.

During a major disaster, the ECC may move emergency equipment to the affected location, direct recovery efforts of local personnel and coordinate service restoration activities with the CLECs. The ECC will attempt to restore service as quickly as possible using whatever means is available, leaving permanent solutions, such as the replacement of damaged buildings or equipment, for local personnel to administer.

Part of the ECC's responsibility, after temporary equipment is in place, is to support the NMC efforts to return service to the CLECs. Once service has been restored, the ECC will return control of the network to normal operational organizations. Any long-term changes required after service is restored will be made in an orderly fashion and will be conducted as normal activity.

5.0 RECOVERY PROCEDURES

The nature and severity of any disaster will influence the recovery procedures. One crucial factor in determining how BellSouth will proceed with restoration is whether or not BellSouth's equipment is incapacitated. Regardless of whose equipment is out of service, BellSouth will move as quickly as possible to aid with service recovery; however, the approach that will be taken may differ depending upon the location of the problem.

5.1 CLEC OUTAGE

For a problem limited to one CLEC (or a building with multiple CLECs), BellSouth has several options available for restoring service quickly. For those CLECs that have agreements with other CLECs, BellSouth can immediately start directing traffic to a provisional CLEC for completion. This alternative is dependent upon BellSouth having concurrence from the affected CLECs.

Whether or not the affected CLECs have requested a traffic transfer to another CLEC will not impact BellSouth's resolve to re-establish traffic to the original destination as quickly as possible.

5.2 BELLSOUTH OUTAGE

Because BellSouth's equipment has varying degrees of impact on the service provided to the CLECs, restoring service from damaged BellSouth equipment is different. The outage will probably impact a number of Carriers simultaneously. However, the ECC will be able to initiate immediate actions to correct the problem.

A disaster involving any of BellSouth's equipment locations could impact the CLECs, some more than others. A disaster at a Central Office (CO) would only impact the delivery of traffic to and from that one location, but the incident could affect many Carriers. If the CO is a Serving Wire Center (SWC), then traffic from the entire area to those Carriers served from that switch would also be impacted. If the switch functions as an Access Tandem, or there is a tandem in the building, traffic from every CO to every CLEC could be interrupted. A disaster that destroys a facility hub could disrupt various traffic flows, even though the switching equipment may be unaffected.

Version: 4Q06 Standard ICA

The NMC would be the first group to observe a problem involving BellSouth's equipment. Shortly after a disaster, the NMC will begin applying controls and finding re-routes for the completion of as much traffic as possible. These reroutes may involve delivering traffic to alternate Carriers upon receiving approval from the CLECs involved. In some cases, changes in translations will be required. If the outage is caused by the destruction of equipment, then the ECC will assume control of the restoration.

5.2.1 Loss of a CO

When BellSouth loses a CO, the ECC will

- a) Place specialists and emergency equipment on notice;
- b) Inventory the damage to determine what equipment and/or functions are lost;
- c) Move containerized emergency equipment and facility equipment to the stricken area, if necessary;
- d) Begin reconnecting service on a parity basis for Hospitals, Police and other emergency agencies or customers served by BellSouth or CLEC in accordance with the TSP priority restoration coding scheme entered in the BellSouth Maintenance database prior to the emergency.

5.2.2 Loss of a CO with SWC Functions

The loss of a CO that also serves as a SWC will be restored as described in Section 5.2.1.

5.2.3 Loss of a CO with Tandem Functions

When BellSouth loses a CO building that serves as an Access Tandem and as a SWC, the ECC will

- a) Place specialists and emergency equipment on notice;
- b) Inventory the damage to determine what equipment and/or functions are lost;
- c) Move containerized emergency equipment and facility equipment to the stricken area, if necessary;
- d) Begin reconnecting service on a parity basis for Hospitals, Police and other emergency agencies or customers served by BellSouth or CLEC in accordance with the TSP priority restoration coding scheme entered in the BellSouth Maintenance database prior to the emergency;
- e) Re-direct as much traffic as possible to the alternate access tandem (if available) for delivery to those CLECs utilizing a different location as a SWC;
- f) Begin aggregating traffic to a location near the damaged building. From this location, begin re-establishing trunk groups to the CLECs for the delivery of traffic normally

Version: 4Q06 Standard ICA

found on the direct trunk groups. (This aggregation point may be the alternate access tandem location or another CO on a primary facility route.)

5.2.4 Loss of a Facility Hub

In the event that BellSouth loses a facility hub, the recovery process is much the same as above. Once the NMC has observed the problem and administered the appropriate controls, the ECC will assume authority for the repairs. The recovery effort will include

- a) Placing specialists and emergency equipment on notice;
- b) Inventorying the damage to determine what equipment and/or functions are lost;
- c) Moving containerized emergency equipment to the stricken area, if necessary;
- d) Reconnecting service on a parity basis for Hospitals, Police and other emergency agencies or customers served by BellSouth or CLEC in accordance with the TSP priority restoration coding scheme entered in the BellSouth Maintenance database prior to the emergency; and
- e) If necessary, BellSouth will aggregate the traffic at another location and build temporary facilities. This alternative would be viable for a location that is destroyed and building repairs are required.

5.3 COMBINED OUTAGE (CLEC AND BELLSOUTH EQUIPMENT)

In some instances, a disaster may impact BellSouth's equipment as well as the CLECs'. This situation will be handled in much the same way as described in Section 5.2.3. Since BellSouth and the CLECs will be utilizing temporary equipment, close coordination will be required.

6.0 T1 IDENTIFICATION PROCEDURES

During the restoration of service after a disaster, BellSouth may be forced to aggregate traffic for delivery to a CLEC. During this process, T1 traffic may be consolidated onto DS3s and may become unidentifiable to the Carrier. Because resources will be limited, BellSouth may be forced to "package" this traffic entirely differently than normally received by the CLECs. Therefore, a method for identifying the T1 traffic on the DS3s and providing the information to the Carriers is required.

Version: 4Q06 Standard ICA

7.0 ACRONYMS

CLEC - Competitive Local Exchange Carrier

CO - Central Office (BellSouth)

DS3 - Facility that carries 28 T1s (672 circuits)

ECC - Emergency Control Center (BellSouth)

NMC - Network Management Center

SWC - Serving Wire Center (BellSouth switch)

T1 - Facility that carries 24 circuits

TSP - Telecommunications Service Priority

Version: 4Q06 Standard ICA

Hurricane Information

During a hurricane, BellSouth will make every effort to keep CLECs updated on the status of our network. Information centers will be set up throughout BellSouth Telecommunications. These centers are not intended to be used for escalations, but rather to keep the CLEC informed of network related issues, area damages and dispatch conditions, etc.

Hurricane-related information can also be found on BellSouth's Interconnection Web site by clicking on the link "Relief Information" in the special alert box located on the Web page. Additionally, information concerning Mechanized Disaster Reports can also be found by clicking on the link "Click here for information concerning Disaster Recovery Reports" on the Hurricane Relief page.

BST Disaster Management Plan

BellSouth maintenance centers have geographical and redundant communication capabilities. In the event of a disaster removing any maintenance center from service another geographical center would assume maintenance responsibilities. The contact numbers will not change and the transfer will be transparent to the CLEC.

Version: 4Q06 Standard ICA

Attachment 11

Bona Fide Request and New Business Request Process

Version: 4Q06 Standard ICA

BONA FIDE REQUEST AND NEW BUSINESS REQUEST PROCESS

1. **Bona Fide Request**

- 1.1 The Parties agree that Think 12 is entitled to order any Network Element, interconnection option or service option required to be made available by FCC or Commission requirements pursuant to the Act. A Bona Fide Request (BFR) is to be used when Think 12 makes a request of BellSouth to provide a new or modified Network Element, interconnection option or other service option pursuant to the Act that was not previously provided for in this Agreement.
- 1.2 A BFR shall be submitted in writing by Think 12 and shall specifically identify the requested service date, technical requirements, space requirements and/or such other specifications that clearly define the request such that BellSouth has sufficient information to analyze and prepare a response. Such a request shall also include Think 12's designation of the request as being pursuant to the Telecommunications Act of 1996 (i.e., a BFR). The request shall be sent to Think 12's designated BellSouth Sales contact or Local Contract Manager (LCM).
- 1.3 Within two (2) business days of receipt of a BFR, BellSouth shall acknowledge in writing its receipt and identify a single point of contact responsible for responding to the BFR and shall request any additional information needed to process the request to the extent known at that time. Notwithstanding the foregoing, BellSouth may reasonably request additional information from Think 12 at any time during the processing of the BFR.
- 1.4 Within thirty (30) business days of BellSouth's receipt of the BFR, if the preliminary analysis of the requested BFR is not of such complexity that it will cause BellSouth to expend extraordinary resources to evaluate the BFR, BellSouth shall respond to Think 12 by providing a preliminary analysis of the new or modified Network Element or interconnection option not ordered by the FCC or Commission that is the subject of the BFR. The preliminary analysis shall either confirm that BellSouth will offer access to the new or modified Network Element, interconnection option or service option or confirm that BellSouth will not offer the new or modified Network Element, interconnection option or service option.
- For any new or modified Network Element, interconnection option or service option not ordered by the FCC or Commission, if the preliminary analysis states that BellSouth will offer the new or modified Network Element, interconnection option or service option, the preliminary analysis will include an estimate of the costs of utilizing existing resources, both personnel and systems, in the development including, but not limited to,

Version: 4Q06 Standard ICA

request parameters analysis, determination of impacted BellSouth departments, determination of required resources, project management resources, etc. (Development Rate) including a general breakdown of such costs associated with the Network Element, interconnection option or service option and the date the request can be met. If the preliminary analysis states that BellSouth will not offer the new or modified Network Element, interconnection option or service option, BellSouth will provide an explanation of why the request is not technically feasible, does not qualify as a BFR for the new or modified Network Element, interconnection option or service option, should actually be submitted as a New Business Request (NBR) or is otherwise not required to be provided under the Act. If BellSouth cannot provide the Network Element, interconnection option or service option by the requested date, BellSouth shall provide an alternative proposed date together with a detailed explanation as to why BellSouth is not able to meet Think 12's requested date.

1.6 For any new or modified Network Element, interconnection option or service option not ordered by the FCC or Commission, if BellSouth determines that the preliminary analysis of the requested BFR is of such complexity that it will cause BellSouth to expend extraordinary resources to evaluate the BFR, BellSouth shall notify Think 12 within ten (10) business days of BellSouth's receipt of BFR that a fee will be required prior to the preliminary evaluation of the BFR. Such fee shall be limited to BellSouth's extraordinary expenses directly related to the complex request that require the allocation and engagement of additional resources above the existing allocated resources used on BFR cost development which include, but are not limited to, expenditure of funds to develop feasibility studies, specific resources that are required to determine request requirements (such as operation support system analysts, technical managers, software developers), software impact analysis by specific software developers; software architecture development, hardware impact analysis by specific system analysts, etc. and the request for such fee shall be accompanied with a general breakdown of such costs. If Think 12 accepts the complex request evaluation fee proposed by BellSouth, Think 12 shall submit such fee within thirty (30) business days of BellSouth's notice that a complex request evaluation fee is required. Within thirty (30) business days of BellSouth's receipt of the complex request evaluation fee, BellSouth shall respond to Think 12 by providing a preliminary analysis, consistent with Section 1.4 above.

1.7 Think 12 may cancel a BFR at any time up until thirty (30) business days after receiving BellSouth's preliminary analysis. If Think 12 cancels the BFR within thirty (30) business days after receipt of BellSouth's preliminary analysis, BellSouth shall be entitled to keep any complex request evaluation fee submitted in accordance with Section 1.6 above,

Version: 4Q06 Standard ICA

minus those costs included in the fee that have not been incurred as of the date of cancellation.

- 1.8 Think 12 will have thirty (30) business days from receipt of preliminary analysis to accept the preliminary analysis or cancel the BFR. If Think 12 fails to respond within this thirty (30) business day period, the BFR will be deemed cancelled. Acceptance of the preliminary analysis must be in writing and accompanied by the estimated Development Rate for the new or modified Network Element, interconnection option or service option quoted in the preliminary analysis.
- 1.9 Notwithstanding any other provision of this Agreement, BellSouth shall propose a firm price quote, including the firm Development Rate, the firm nonrecurring rate and the firm recurring rate, and a detailed implementation plan within ten (10) business days of receipt of Think 12's accurate BFR application for a Network Element, interconnection option or service option that is operational at the time of the request; thirty (30) business days of receipt of Think 12's accurate BFR application for a new or modified Network Element, interconnection option or service option ordered by the FCC or Commission; and within sixty (60) business days of receipt of Think 12's accurate BFR application for a new or modified Network Element, interconnection option or service option not ordered by the FCC or Commission or not operational at the time of the request. The firm nonrecurring rate will not include any of the Development Rate or the complex request evaluation fee, if required, in the calculation of this rate. Such firm price quote shall not exceed the estimate provided with the preliminary analysis by more than twenty-five percent (25%).
- 1.10 Think 12 shall have thirty (30) business days from receipt of firm price quote to accept or deny the firm price quote and submit any additional Development or nonrecurring rates quoted in the firm price quote.
- 1.11 Unless Think 12 agrees otherwise, all prices shall be consistent with the applicable pricing principles and provisions of the Act.
- 1.12 If Think 12 believes that BellSouth's firm price quote is not consistent with the requirements of the Act, either Party may seek dispute resolution in accordance with the dispute resolution provisions set forth in General Terms and Conditions.
- 1.13 Upon agreement to the rates, terms and conditions of a BFR, the Parties shall negotiate in good faith an amendment to this Agreement.

2 New Business Request

Version: 4Q06 Standard ICA

- Think 12 also shall be permitted to request the development of new or modified facilities or service options which may not be required by the Act. Procedures applicable to requesting the addition of such elements, services and options are specified in this Attachment. A NBR is to be used by Think 12 to make a request of BellSouth for a new or modified feature or capability of an existing product or service, a new product or service that is not deployed within the BellSouth network or operations and business support systems, or a new or modified service option that was not previously included in this Agreement (Requested NBR Services) and is not required by the Act.
- An NBR shall be submitted in writing by Think 12 and shall specifically identify the requested service date, technical requirements, space requirements and/or such specifications that clearly define the request such that BellSouth has sufficient information to analyze and prepare a response. The request shall be sent to Think 12's designated BellSouth Sales contact or LCM.
- 2.3 Within two (2) business days of receipt of an NBR, BellSouth shall acknowledge in writing its receipt and identify a single point of contact responsible for responding to the NBR and shall request any additional information needed to process the request to the extent known at that time. Notwithstanding the foregoing, BellSouth may reasonably request additional information from Think 12 at any time during the processing of the NBR.
- 2.4 If the preliminary analysis of the requested NBR is not of such complexity that it will cause BellSouth to expend extraordinary resources to evaluate the NBR, within thirty (30) business days of its receipt of the NBR, BellSouth shall respond to Think 12 by providing a preliminary analysis of such Requested NBR Services that are the subject of the NBR. The preliminary analysis shall either confirm that BellSouth will offer access to the Requested NBR Services or confirm that BellSouth will not offer the Requested NBR Services.
- 2.5 If the preliminary analysis states that BellSouth will offer the Requested NBR Services, the preliminary analysis will include an estimate of the Development Rate including a general breakdown of costs and the date the request can be met. If BellSouth cannot provide the Requested NBR Service by the requested date, it shall provide an alternative proposed date together with a detailed explanation as to why BellSouth is not able to meet Think 12's requested date.
- 2.6 If BellSouth determines that the preliminary analysis of the requested NBR is of such complexity that it will cause BellSouth to expend extraordinary resources to evaluate the NBR, BellSouth shall notify Think

Version: 4Q06 Standard ICA

12 within ten (10) business days of BellSouth's notice that a complex request evaluation fee is required prior to the evaluation of the NBR. Such fee shall be limited to BellSouth's extraordinary expenses directly related to the complex request. If Think 12 accepts the complex request evaluation fee amount proposed by BellSouth, Think 12 shall submit such complex request evaluation fee within thirty (30) business days of BellSouth's notice that a complex request evaluation fee is required.

- 2.7 Within thirty (30) business days of BellSouth's receipt of the complex request evaluation fee, BellSouth shall respond to Think 12 by providing a preliminary analysis of such Requested NBR Services.
- Think 12 may cancel an NBR at any time. If Think 12 cancels the request more than ten (10) business days after submitting it, Think 12 shall pay BellSouth's reasonable and demonstrable costs of processing and/or implementing the NBR up to the date of cancellation in addition to any fee submitted in accordance with Section 1.6 above.
- 2.9 Think 12 will have thirty (30) business days from receipt of the preliminary analysis to accept the preliminary analysis or cancel the NBR. If Think 12 fails to respond within this thirty (30) business day period, the NBR will be deemed cancelled.
- 2.10 Acceptance of the preliminary analysis must be in writing and accompanied by the estimated Development Rate for the Requested NBR Services quoted in the preliminary analysis.
- BellSouth shall propose a firm price quote including the firm
 Development Rate, the firm nonrecurring rate, and the firm recurring rate,
 and a detailed implementation plan within ten (10) business days of
 receipt of Think 12's accurate NBR application for a Requested NBR
 Service that is operational at the time of the request and within sixty (60)
 business days of receipt of Think 12's accurate NBR application for the
 Requested NBR Services not operational at the time of the request. The
 firm nonrecurring rate will not include any of the Development Rate or the
 complex request evaluation fee, if required, in the calculation of this rate.
 Such firm price quote shall not exceed the estimate provided with the
 preliminary analysis by more than twenty-five percent (25%).
- Think 12 shall have thirty (30) business days from receipt of the firm price quote to accept or deny the firm price quote and submit any additional nonrecurring, non-refundable fees quoted in the firm price quote. If the firm price quote is less than the preliminary analysis' estimate of the Development Rate, BellSouth will credit Think 12's account for the difference.

Version: 4Q06 Standard ICA

2.13 Upon agreement to the rates, terms and conditions of a NBR, an amendment to this Agreement, or a separate agreement, may be required and the Parties shall negotiate such agreement or amendment in good faith.

Version: 4Q06 Standard ICA