# BELLSOUTH® / CLEC Agreement

# Customer Name: Louisville Telephone Company, LLC

Louisville Telephone Company, LLC Interconnection Agreement	2
Table of Contents	3
General Terms and Conditions	5
Att 1 - Resale	25
ATT01 RATES	52
Att 2 - UNEs	54
ATT02 RATES	128
Att 3 - Network Interconnection	165
ATT03 RATES	194
Att 4 - Collocation - Central Office	196
Att 4 - Collocation - Remote Site	238
ATT 04 RATES	276
Att 5 - Interim Number Portability	278
ATT 05 RATES	285
Att 6 - Ordering	286
Att 7 - Billing	292
ATT 07 RATES	308
Att 8 - Rights of Way	309
Att 9 - Performance Measurements	311
Att 10 - Disaster Recovery Plan	313
Att 11 - BFR and NBR Process	322
Louisville Telephone Company, LLC	325

Note: This page is not part of the actual signed contract/amendment, but is present for record keeping purposes only.

# INTERCONNECTION AGREEMENT BETWEEN BELLSOUTH TELECOMMUNICATIONS INC. AND

Louisville Telephone Company, LLC

# TABLE OF CONTENTS

#### **General Terms and Conditions**

**Definitions** 

- 1. CLEC Certification
- 2. Term of the Agreement
- 3. Operational Support Systems
- 4. Parity
- 5. White Pages Listings
- 6. Court Ordered Requests for Call Detail Records and Other Subscriber Information
- 7. Liability and Indemnification
- 8. Intellectual Property Rights and Indemnification
- 9. Proprietary and Confidential Information
- 10. Resolution of Disputes
- 11. Taxes
- 12. Force Majeure
- 13. Adoption of Agreements
- 14. Modification of Agreement
- 15. Non-waiver of Legal Rights
- 16. Indivisibility
- 17. Waivers
- 18. Governing Law
- 19. Arm's Length Negotiations
- 20. Notices
- 21. Rule of Construction
- 22. Headings of No Force or Effect
- 23. Multiple Counterparts
- 24. Implementation of Agreement
- 25. Filing of Agreement
- 26. Compliance with Applicable Law
- 27. Necessary Approvals
- 28. Good Faith Performance
- 29. Nonexclusive Dealings
- 30. Rate True-Up
- 31. Survival
- 32. Establishment of Service
- 33. Entire Agreement

Version 4Q01: 12/01/01

# **TABLE OF CONTENTS (cont'd)**

- **Attachment 1 Resale**
- **Attachment 2 Network Elements and Other Services**
- **Attachment 3 Network Interconnection**
- **Attachment 4 Physical Collocation**
- **Attachment 5 Access to Numbers and Number Portability**
- Attachment 6 Pre-Ordering, Ordering and Provisioning, Maintenance and Repair
- **Attachment 7 Billing**
- Attachment 8 Rights-of-Way, Conduits and Pole Attachments
- **Attachment 9 Performance Measurements**
- **Attachment 10- BellSouth Disaster Recovery Plan**
- **Attachment 11–Bona Fide Request/New Business Request Process**

Version 4Q01: 12/01/01

# AGREEMENT GENERAL TERMS AND CONDITIONS

**THIS AGREEMENT** is made by and between BellSouth Telecommunications, Inc., ("BellSouth"), a Georgia corporation, and Louisville Telephone Company, LLC, ("Louisville Telephone"), a Kentucky limited liability company, and shall be deemed effective ten business days following the date of the last signature of both Parties ("Effective Date"). This Agreement may refer to either BellSouth or Louisville Telephone or both as a "Party" or "Parties."

#### WITNESSETH

WHEREAS, BellSouth is a local exchange telecommunications company authorized to provide telecommunications services in the states of Alabama, Florida, Georgia, Kentucky, Louisiana, Mississippi, North Carolina, South Carolina and Tennessee; and

**WHEREAS**, Louisville Telephone is or seeks to become a CLEC authorized to provide telecommunications services in the state of Kentucky; and

**WHEREAS**, Louisville Telephone wishes to resell BellSouth's telecommunications services and purchase network elements and other services, and, solely in connection therewith, may wish to utilize Collocation Space or space available pursuant to Adjacent Arrangement (all as defined in Attachment 4 of this Agreement); and

**WHEREAS**, the Parties wish to interconnect their facilities and exchange traffic pursuant to Sections 251 and 252 of the Act.

**NOW THEREFORE**, in consideration of the mutual agreements contained herein, BellSouth and Louisville Telephone agree as follows:

#### **Definitions**

**Affiliate** is defined as a person that (directly or indirectly) owns or controls, is owned or controlled by, or is under common ownership or control with, another person. For purposes of this paragraph, the term "own" means to own an equity interest (or equivalent thereof) of more than 10 percent.

**Commission** is defined as the appropriate regulatory agency in each of BellSouth's nine-state region, Alabama, Florida, Georgia, Kentucky, Louisiana, Mississippi, North Carolina, South Carolina, and Tennessee.

Competitive Local Exchange Carrier (CLEC) means a telephone company certificated by the Commission to provide local exchange service within BellSouth's franchised area.

**End User** means the ultimate user of the Telecommunications Service.

**FCC** means the Federal Communication Commission.

**General Terms and Conditions** means this document including all of the terms, provisions and conditions set forth herein.

**Telecommunications** means the transmission, between or among points specified by the user, of information of the user's choosing, without change in the form or content of the information as sent and received.

**Telecommunications Service** means the offering of telecommunications for a fee directly to the public, or to such classes of users as to be effectively available directly to the public, regardless of the facilities used.

**Telecommunications Act of 1996 ("Act")** means Public Law 104-104 of the United States Congress effective February 8, 1996. The Act amended the Communications Act of 1934 (47 U.S.C. Section 1 et. seq.).

#### 1. CLEC Certification

- 1.1 Louisville Telephone agrees to provide BellSouth in writing the certificate number or docket number, for the docket pending certification, for all states covered by this Agreement except Kentucky prior to BellSouth filing this Agreement with the appropriate commission for approval.
- 1.2 Additionally, Louisville Telephone will notify BellSouth in writing when it becomes certified or has a docket pending certification to operate in any other state in the BellSouth region. Upon notification, BellSouth will file this Agreement with the appropriate commission for approval.

#### 2. Term of the Agreement

- 2.1 The term of this Agreement shall be three years, beginning on the Effective Date and shall apply to the BellSouth territory in the state of Kentucky.
- 2.2 The Parties agree that by no earlier than two hundred seventy (270) days and no later than one hundred and eighty (180) days prior to the expiration of this Agreement, they shall commence negotiations for a new agreement to be effective beginning on the expiration date of this Agreement ("Subsequent Agreement").
- 2.3 If, within one hundred and thirty-five (135) days of commencing the negotiation referred to in Section 2.2 above, the Parties are unable to negotiate new terms, conditions and prices for a Subsequent Agreement, either Party may petition the Commission to establish appropriate terms, conditions and prices for the Subsequent Agreement pursuant to 47 U.S.C. 252.

2.4 If as of the expiration of this Agreement, a Subsequent Agreement has not been executed by the Parties, this Agreement shall terminate. Upon termination of this Agreement, BellSouth shall continue to offer services to Louisville Telephone pursuant to the terms, conditions and rates set forth in BellSouth's then current standard interconnection agreement. In the event that BellSouth's standard interconnection agreement becomes effective as between the Parties, the Parties may continue to negotiate a Subsequent Agreement or arbitrate disputed issues to reach a Subsequent Agreement as set forth in Section 2.3 above, and the terms of such Subsequent Agreement shall be effective as of the date of its execution.

# 3. Operational Support Systems

Louisville Telephone shall pay charges for Operational Support Systems (OSS) as set forth in this Agreement in Attachment 1 and/or in Attachments 2, 3 and 5, as applicable.

# 4. Parity

When Louisville Telephone purchases, pursuant to Attachment 1 of this Agreement, telecommunications services from BellSouth for the purposes of resale to end users, BellSouth shall provide said services so that the services are equal in quality, subject to the same conditions, and provided within the same provisioning time intervals that BellSouth provides to its affiliates, subsidiaries and end users. To the extent technically feasible, the quality of a Network Element, as well as the quality of the access to such Network Element provided by BellSouth to Louisville Telephone shall be at least equal in quality to that which BellSouth provides to itself, its affiliates or any other telecommunications carrier. The quality of the interconnection between the networks of BellSouth and the network of Louisville Telephone shall be at a level that is equal to that which BellSouth provides itself, a subsidiary, an Affiliate, or any other party. The interconnection facilities shall be designed to meet the same technical criteria and service standards that are used within BellSouth's network and shall extend to a consideration of service quality as perceived by BellSouth's end users and service quality as perceived by Louisville Telephone.

# 5. White Pages Listings

- 5.1 BellSouth shall provide Louisville Telephone and their customers access to white pages directory listings under the following terms:
- 5.2 <u>Listings</u>. Louisville Telephone shall provide all new, changed and deleted listings on a timely basis and BellSouth or its agent will include Louisville Telephone residential and business customer listings in the appropriate White Pages (residential and business) or alphabetical directories. Directory listings will make no distinction between Louisville Telephone and BellSouth subscribers.
- 5.2.1 <u>Rates.</u> So long as Louisville Telephone provides subscriber listing information to BellSouth in accordance with Section 5.3 below, BellSouth shall provide to Louisville Telephone one (1) primary White Pages listing per Louisville Telephone

subscriber at no charge other than applicable service order charges as set forth in BellSouth's tariffs.

- 5.3 Procedures for Submitting Louisville Telephone Subscriber Information are found in The BellSouth Business Rules for Local Ordering.
- 5.4 Notwithstanding any provision(s) to the contrary, Louisville Telephone shall provide to BellSouth, and BellSouth shall accept, Louisville Telephone's Subscriber Listing Information (SLI) relating to Louisville Telephone's customers in the geographic area(s) covered by this Interconnection Agreement. Louisville Telephone authorizes BellSouth to release all such Louisville Telephone SLI provided to BellSouth by Louisville Telephone to qualifying third parties via either license agreement or BellSouth's Directory Publishers Database Service (DPDS), General Subscriber Services Tariff (GSST), Section A38.2, as the same may be amended from time to time. Such Louisville Telephone SLI shall be intermingled with BellSouth's own customer listings and listings of any other CLEC that has authorized a similar release of SLI. Where necessary, BellSouth will use good faith efforts to obtain Commission approval of any necessary modifications to Section A38.2 of its tariff to provide for release of third party directory listings, including modifications regarding listings to be released pursuant to such tariff and BellSouth's liability thereunder. BellSouth's obligation pursuant to this Section shall not arise in any particular state until the Commission of such state has approved modifications to such tariff.
- No compensation shall be paid to Louisville Telephone for BellSouth's receipt of Louisville Telephone SLI, or for the subsequent release to third parties of such SLI. In addition, to the extent BellSouth incurs costs to modify its systems to enable the release of Louisville Telephone's SLI, or costs on an ongoing basis to administer the release of Louisville Telephone SLI, Louisville Telephone shall pay to BellSouth its proportionate share of the reasonable costs associated therewith. At any time that costs may be incurred to administer the release of Louisville Telephone does not wish to pay its proportionate share of these reasonable costs, Louisville Telephone may instruct BellSouth that it does not wish to release its SLI to independent publishers, and Louisville Telephone may amend its interconnection agreement accordingly. Such amendment would become effective at such time that both Parties have signed, and Louisville Telephone will be liable for all costs incurred up to that time.
- Neither BellSouth nor any agent shall be liable for the content or accuracy of any SLI provided by Louisville Telephone under this Agreement. Louisville Telephone shall indemnify, hold harmless and defend BellSouth and its agents from and against any damages, losses, liabilities, demands, claims, suits, judgments, costs and expenses (including but not limited to reasonable attorneys' fees and expenses) arising from BellSouth's tariff obligations or otherwise and resulting from or arising out of any third party's claim of inaccurate Louisville Telephone listings or use of the SLI provided pursuant to this Agreement. BellSouth may forward to

Louisville Telephone any complaints received by BellSouth relating to the accuracy or quality of Louisville Telephone listings.

- 5.4.3 Listings and subsequent updates will be released consistent with BellSouth system changes and/or update scheduling requirements.
- 5.5 <u>Unlisted/Non-Published Subscribers</u>. Louisville Telephone will be required to provide to BellSouth the names, addresses and telephone numbers of all Louisville Telephone customers who wish to be omitted from directories. Unlisted/Non-Published Subscriber listings will be offered at tariff rates as set forth in the GSST.
- 5.6 Inclusion of Louisville Telephone Customers in Directory Assistance Database.

  BellSouth will include and maintain Louisville Telephone subscriber listings in BellSouth's Directory Assistance databases at no recurring charge and Louisville Telephone shall provide such Directory Assistance listings at no recurring charge. BellSouth and Louisville Telephone will formulate appropriate procedures regarding lead-time, timeliness, format and content of listing information.
- 5.7 <u>Listing Information Confidentiality</u>. BellSouth will accord Louisville Telephone's directory listing information the same level of confidentiality that BellSouth accords its own directory listing information, and BellSouth shall limit access to Louisville Telephone's customer proprietary confidential directory information to those BellSouth employees or agents who are involved in the preparation of listings or directories.
- 5.8 <u>Additional and Designer Listings</u>. Additional and designer listings will be offered by BellSouth at tariffed rates as set forth in the General Subscriber Services Tariff.
- 5.9 <u>Directories</u>. BellSouth or its agent shall make available White Pages directories to Louisville Telephone subscribers at no charge or as specified in a separate BAPCO agreement.

# 6. Court Ordered Requests for Call Detail Records and Other Subscriber Information

- 6.1 Subpoenas Directed to BellSouth. Where BellSouth provides resold services or local switching for Louisville Telephone, BellSouth shall respond to subpoenas and court ordered requests delivered directly to BellSouth for the purpose of providing call detail records when the targeted telephone numbers belong to Louisville Telephone end users. Billing for such requests will be generated by BellSouth and directed to the law enforcement agency initiating the request. BellSouth shall maintain such information for Louisville Telephone end users for the same length of time it maintains such information for its own end users.
- 6.2 <u>Subpoenas Directed to Louisville Telephone</u>. Where BellSouth is providing to Louisville Telephone telecommunications services for resale or providing to Louisville Telephone the local switching function, then Louisville Telephone agrees that in those cases where Louisville Telephone receives subpoenas or court

ordered requests regarding targeted telephone numbers belonging to Louisville Telephone end users, and where Louisville Telephone does not have the requested information, Louisville Telephone will advise the law enforcement agency initiating the request to redirect the subpoena or court ordered request to BellSouth for handling in accordance with 6.1 above.

In all other instances, where either Party receives a request for information involving the other Party's end user, the Party receiving the request will advise the law enforcement agency initiating the request to redirect such request to the other Party.

# 7. Liability and Indemnification

- 7.1 <u>Louisville Telephone Liability</u>. In the event that Louisville Telephone consists of two (2) or more separate entities as set forth in this Agreement and/or any Amendments hereto, all such entities shall be jointly and severally liable for the obligations of Louisville Telephone under this Agreement.
- 7.2 <u>Liability for Acts or Omissions of Third Parties</u>. BellSouth shall not be liable to Louisville Telephone for any act or omission of another telecommunications company providing services to Louisville Telephone.

# 7.3 <u>Limitation of Liability</u>

- 7.3.1 Except for any indemnification obligations of the Parties hereunder, each Party's liability to the other for any loss, cost, claim, injury or liability or expense, including reasonable attorneys' fees relating to or arising out of any negligent act or omission in its performance of this Agreement whether in contract or in tort, shall be limited to a credit for the actual cost of the services or functions not performed or improperly performed.
- 7.3.2 <u>Limitations in Tariffs.</u> A Party may, in its sole discretion, provide in its tariffs and contracts with its End Users and third parties that relate to any service, product or function provided or contemplated under this Agreement, that to the maximum extent permitted by Applicable Law, such Party shall not be liable to the End User or third party for (i) any loss relating to or arising out of this Agreement, whether in contract, tort or otherwise, that exceeds the amount such Party would have charged that applicable person for the service, product or function that gave rise to such loss and (ii) Consequential Damages. To the extent that a Party elects not to place in its tariffs or contracts such limitations of liability, and the other Party incurs a loss as a result thereof, such Party shall indemnify and reimburse the other Party for that portion of the loss that would have been limited had the first Party included in its tariffs and contracts the limitations of liability that such other Party included in its own tariffs at the time of such loss.
- 7.3.3 Neither BellSouth nor Louisville Telephone shall be liable for damages to the other Party's terminal location, equipment or End User premises resulting from the furnishing of a service, including, but not limited to, the installation and removal of

equipment or associated wiring, except to the extent caused by a Party's negligence or willful misconduct or by a Party's failure to ground properly a local loop after disconnection.

- 7.3.4 Under no circumstance shall a Party be responsible or liable for indirect, incidental, or consequential damages, including, but not limited to, economic loss or lost business or profits, damages arising from the use or performance of equipment or software, or the loss of use of software or equipment, or accessories attached thereto, delay, error, or loss of data. In connection with this limitation of liability, each Party recognizes that the other Party may, from time to time, provide advice, make recommendations, or supply other analyses related to the Services, or facilities described in this Agreement, and, while each Party shall use diligent efforts in this regard, the Parties acknowledge and agree that this limitation of liability shall apply to provision of such advice, recommendations, and analyses.
- 7.3.5 To the extent any specific provision of this Agreement purports to impose liability, or limitation of liability, on either Party different from or in conflict with the liability or limitation of liability set forth in this Section, then with respect to any facts or circumstances covered by such specific provisions, the liability or limitation of liability contained in such specific provision shall apply.
- Indemnification for Certain Claims. The Party providing services hereunder, its affiliates and its parent company, shall be indemnified, defended and held harmless by the Party receiving services hereunder against any claim, loss or damage arising from the receiving company's use of the services provided under this Agreement pertaining to (1) claims for libel, slander or invasion of privacy arising from the content of the receiving company's own communications, or (2) any claim, loss or damage claimed by the End User of the Party receiving services arising from such company's use or reliance on the providing company's services, actions, duties, or obligations arising out of this Agreement.
- 7.5 <u>Disclaimer</u>. EXCEPT AS SPECIFICALLY PROVIDED TO THE CONTRARY IN THIS AGREEMENT, NEITHER PARTY MAKES ANY REPRESENTATIONS OR WARRANTIES TO THE OTHER PARTY CONCERNING THE SPECIFIC QUALITY OF ANY SERVICES, OR FACILITIES PROVIDED UNDER THIS AGREEMENT. THE PARTIES DISCLAIM, WITHOUT LIMITATION, ANY WARRANTY OR GUARANTEE OF MERCHANTABILITY OR FITNESS FOR A PARTICULAR PURPOSE, ARISING FROM COURSE OF PERFORMANCE, COURSE OF DEALING, OR FROM USAGES OF TRADE.

# 8. Intellectual Property Rights and Indemnification

8.1 <u>No License.</u> No patent, copyright, trademark or other proprietary right is licensed, granted or otherwise transferred by this Agreement. Louisville Telephone is strictly prohibited from any use, including but not limited to in sales, in marketing or advertising of telecommunications services, of any BellSouth name, service

mark or trademark (collectively, the "Marks"). The Marks of BellSouth include those Marks owned directly by BellSouth and those Marks that BellSouth has a legal and valid license to use.

- 8.2 Ownership of Intellectual Property. Any intellectual property that originates from or is developed by a Party shall remain the exclusive property of that Party. Except for a limited license to use patents or copyrights to the extent necessary for the Parties to use any facilities or equipment (including software) or to receive any service solely as provided under this Agreement, no license in patent, copyright, trademark or trade secret, or other proprietary or intellectual property right now or hereafter owned, controlled or licensable by a Party, is granted to the other Party or shall be implied or arise by estoppel. It is the responsibility of each Party to ensure at no additional cost to the other Party that it has obtained any necessary licenses in relation to intellectual property of third Parties used in its network that may be required to enable the other Party to use any facilities or equipment (including software), to receive any service, or to perform its respective obligations under this Agreement.
- 8.3 <u>Indemnification</u>. The Party providing a service pursuant to this Agreement will defend the Party receiving such service or data provided as a result of such service against claims of infringement arising solely from the use by the receiving Party of such service in the manner contemplated under this Agreement and will indemnify the receiving Party for any damages awarded based solely on such claims in accordance with Section 7 preceding.
- 8.4 <u>Claim of Infringement</u>. In the event that use of any facilities or equipment (including software), becomes, or in the reasonable judgment of the Party who owns the affected network is likely to become, the subject of a claim, action, suit, or proceeding based on intellectual property infringement, then said Party shall promptly and at its sole expense and sole option, but subject to the limitations of liability set forth below:
- 8.4.1 modify or replace the applicable facilities or equipment (including software) while maintaining form and function, or
- 8.4.2 obtain a license sufficient to allow such use to continue.
- 8.4.3 In the event Section 8.4.1 or 8.4.2 are commercially unreasonable, then said Party may, terminate, upon reasonable notice, this contract with respect to use of, or services provided through use of, the affected facilities or equipment (including software), but solely to the extent required to avoid the infringement claim.
- 8.5 <u>Exception to Obligations</u>. Neither Party's obligations under this Section shall apply to the extent the infringement is caused by: (i) modification of the facilities or equipment (including software) by the indemnitee; (ii) use by the indemnitee of the facilities or equipment (including software) in combination with equipment or facilities (including software) not provided or authorized by the indemnitor,

provided the facilities or equipment (including software) would not be infringing if used alone; (iii) conformance to specifications of the indemnitee which would necessarily result in infringement; or (iv) continued use by the indemnitee of the affected facilities or equipment (including software) after being placed on notice to discontinue use as set forth herein.

- 8.6 <u>Exclusive Remedy</u>. The foregoing shall constitute the Parties' sole and exclusive remedies and obligations with respect to a third party claim of intellectual property infringement arising out of the conduct of business under this Agreement.
- 8.7 <u>Dispute Resolution.</u> Any claim arising under this Section 8 shall be excluded from the dispute resolution procedures set forth in Section 10 and shall be brought in a court of competent jurisdiction.

# 9. Proprietary and Confidential Information

- 9.1 Proprietary and Confidential Information. It may be necessary for BellSouth and Louisville Telephone, each as the "Discloser," to provide to the other Party, as "Recipient," certain proprietary and confidential information (including trade secret information) including but not limited to technical, financial, marketing, staffing and business plans and information, strategic information, proposals, request for proposals, specifications, drawings, maps, prices, costs, costing methodologies, procedures, processes, business systems, software programs, techniques, customer account data, call detail records and like information (collectively the "Information"). All such Information conveyed in writing or other tangible form shall be clearly marked with a confidential or proprietary legend. Information conveyed orally by the Discloser to Recipient shall be designated as proprietary and confidential at the time of such oral conveyance, shall be reduced to writing by the Discloser within forty-five (45) days thereafter, and shall be clearly marked with a confidential or proprietary legend.
- 9.2 <u>Use and Protection of Information.</u> Recipient agrees to protect such Information of the Discloser provided to Recipient from whatever source from distribution, disclosure or dissemination to anyone except employees of Recipient with a need to know such Information solely in conjunction with Recipient's analysis of the Information and for no other purpose except as authorized herein or as otherwise authorized in writing by the Discloser. Recipient will not make any copies of the Information inspected by it.
- 9.3 <u>Exceptions</u>. Recipient will not have an obligation to protect any portion of the Information which:
- 9.3.1 (a) is made publicly available by the Discloser or lawfully by a nonparty to this Agreement; (b) is lawfully obtained by Recipient from any source other than Discloser; (c) is previously known to Recipient without an obligation to keep it confidential; or (d) is released from the terms of this Agreement by Discloser upon written notice to Recipient.

- 9.4 Recipient agrees to use the Information solely for the purposes of negotiations pursuant to 47 U.S.C. 251 or in performing its obligations under this Agreement and for no other entity or purpose, except as may be otherwise agreed to in writing by the Parties. Nothing herein shall prohibit Recipient from providing information requested by the FCC or a state regulatory agency with jurisdiction over this matter, or to support a request for arbitration or an allegation of failure to negotiate in good faith.
- 9.5 Recipient agrees not to publish or use the Information for any advertising, sales promotions, press releases, or publicity matters that refer either directly or indirectly to the Information or to the Discloser or any of its affiliated companies.
- 9.6 The disclosure of Information neither grants nor implies any license to the Recipient under any trademark, patent, copyright, or application that is now or may hereafter be owned by the Discloser.
- 9.7 <u>Survival of Confidentiality Obligations.</u> The Parties' rights and obligations under this Section 9 shall survive and continue in effect until two (2) years after the expiration or termination date of this Agreement with regard to all Information exchanged during the term of this Agreement. Thereafter, the Parties' rights and obligations hereunder survive and continue in effect with respect to any Information that is a trade secret under applicable law.
- 9.8 Assignments. Any assignment by either Party to any non-affiliated entity of any right, obligation or duty, or of any other interest hereunder, in whole or in part, without the prior written consent of the other Party shall be void. A Party may assign this Agreement or any right, obligation, duty or other interest hereunder to an Affiliate of the Party without the consent of the other Party; provided, however, that the assigning Party shall notify the other Party in writing of such assignment thirty (30) days prior to the Effective Date thereof and, provided further, if the assignee is an assignee of Louisville Telephone, the assignee must provide evidence of Commission CLEC certification. The Parties shall amend this Agreement to reflect such assignments and shall work cooperatively to implement any changes required due to such assignment. All obligations and duties of any Party under this Agreement shall be binding on all successors in interest and assigns of such Party. No assignment or delegation hereof shall relieve the assignor of its obligations under this Agreement in the event that the assignee fails to perform such obligations.

# 10. Resolution of Disputes

Except as otherwise stated in this Agreement, if any dispute arises as to the interpretation of any provision of this Agreement or as to the proper implementation of this Agreement, the aggrieved Party shall petition the Commission for a resolution of the dispute. However, each Party reserves any rights it may have to seek judicial review of any ruling made by the Commission concerning this Agreement.

#### 11. Taxes

- 11.1 <u>Definition</u>. For purposes of this Section, the terms "taxes" and "fees" shall include but not be limited to federal, state or local sales, use, excise, gross receipts or other taxes or tax-like fees of whatever nature and however designated (including tariff surcharges and any fees, charges or other payments, contractual or otherwise, for the use of public streets or rights of way, whether designated as franchise fees or otherwise) imposed, or sought to be imposed, on or with respect to the services furnished hereunder or measured by the charges or payments therefore, excluding any taxes levied on income.
- 11.2 <u>Taxes and Fees Imposed Directly On Either Providing Party or Purchasing Party.</u>
- Taxes and fees imposed on the providing Party, which are not permitted or required to be passed on by the providing Party to its customer, shall be borne and paid by the providing Party.
- Taxes and fees imposed on the purchasing Party, which are not required to be collected and/or remitted by the providing Party, shall be borne and paid by the purchasing Party.
- 11.3 <u>Taxes and Fees Imposed on Purchasing Party But Collected And Remitted By Providing Party.</u>
- Taxes and fees imposed on the purchasing Party shall be borne by the purchasing Party, even if the obligation to collect and/or remit such taxes or fees is placed on the providing Party.
- To the extent permitted by applicable law, any such taxes and/or fees shall be shown as separate items on applicable billing documents between the Parties. Notwithstanding the foregoing, the purchasing Party shall remain liable for any such taxes and fees regardless of whether they are actually billed by the providing Party at the time that the respective service is billed.
- 11.3.3 If the purchasing Party determines that in its opinion any such taxes or fees are not payable, the providing Party shall not bill such taxes or fees to the purchasing Party if the purchasing Party provides written certification, reasonably satisfactory to the providing Party, stating that it is exempt or otherwise not subject to the tax or fee, setting forth the basis therefor, and satisfying any other requirements under applicable law. If any authority seeks to collect any such tax or fee that the purchasing Party has determined and certified not to be payable, or any such tax or fee that was not billed by the providing Party, the purchasing Party may contest the same in good faith, at its own expense. In any such contest, the purchasing Party shall promptly furnish the providing Party with copies of all filings in any proceeding, protest, or legal challenge, all rulings issued in connection therewith, and all correspondence between the purchasing Party and the taxing authority.

- In the event that all or any portion of an amount sought to be collected must be paid in order to contest the imposition of any such tax or fee, or to avoid the existence of a lien on the assets of the providing Party during the pendency of such contest, the purchasing Party shall be responsible for such payment and shall be entitled to the benefit of any refund or recovery.
- 11.3.5 If it is ultimately determined that any additional amount of such a tax or fee is due to the imposing authority, the purchasing Party shall pay such additional amount, including any interest and penalties thereon.
- 11.3.6 Notwithstanding any provision to the contrary, the purchasing Party shall protect, indemnify and hold harmless (and defend at the purchasing Party's expense) the providing Party from and against any such tax or fee, interest or penalties thereon, or other charges or payable expenses (including reasonable attorney fees) with respect thereto, which are incurred by the providing Party in connection with any claim for or contest of any such tax or fee.
- 11.3.7 Each Party shall notify the other Party in writing of any assessment, proposed assessment or other claim for any additional amount of such a tax or fee by a taxing authority; such notice to be provided, if possible, at least ten (10) days prior to the date by which a response, protest or other appeal must be filed, but in no event later than thirty (30) days after receipt of such assessment, proposed assessment or claim.
- 11.4 <u>Taxes and Fees Imposed on Providing Party But Passed On To Purchasing Party.</u>
- 11.4.1 Taxes and fees imposed on the providing Party, which are permitted or required to be passed on by the providing Party to its customer, shall be borne by the purchasing Party.
- To the extent permitted by applicable law, any such taxes and/or fees shall be shown as separate items on applicable billing documents between the Parties. Notwithstanding the foregoing, the purchasing Party shall remain liable for any such taxes and fees regardless of whether they are actually billed by the providing Party at the time that the respective service is billed.
- 11.4.3 If the purchasing Party disagrees with the providing Party's determination as to the application or basis for any such tax or fee, the Parties shall consult with respect to the imposition and billing of such tax or fee. Notwithstanding the foregoing, the providing Party shall retain ultimate responsibility for determining whether and to what extent any such taxes or fees are applicable, and the purchasing Party shall abide by such determination and pay such taxes or fees to the providing Party. The providing Party shall further retain ultimate responsibility for determining whether and how to contest the imposition of such taxes and fees; provided, however, that any such contest undertaken at the request of the purchasing Party shall be at the purchasing Party's expense.

- In the event that all or any portion of an amount sought to be collected must be paid in order to contest the imposition of any such tax or fee, or to avoid the existence of a lien on the assets of the providing Party during the pendency of such contest, the purchasing Party shall be responsible for such payment and shall be entitled to the benefit of any refund or recovery.
- 11.4.5 If it is ultimately determined that any additional amount of such a tax or fee is due to the imposing authority, the purchasing Party shall pay such additional amount, including any interest and penalties thereon.
- 11.4.6 Notwithstanding any provision to the contrary, the purchasing Party shall protect, indemnify and hold harmless (and defend at the purchasing Party's expense) the providing Party from and against any such tax or fee, interest or penalties thereon, or other reasonable charges or payable expenses (including reasonable attorneys' fees) with respect thereto, which are incurred by the providing Party in connection with any claim for or contest of any such tax or fee.
- 11.4.7 Each Party shall notify the other Party in writing of any assessment, proposed assessment or other claim for any additional amount of such a tax or fee by a taxing authority; such notice to be provided, if possible, at least ten (10) days prior to the date by which a response, protest or other appeal must be filed, but in no event later than thirty (30) days after receipt of such assessment, proposed assessment or claim.
- Mutual Cooperation. In any contest of a tax or fee by one Party, the other Party shall cooperate fully by providing records, testimony and such additional information or assistance as may reasonably be necessary to pursue the contest. Further, the other Party shall be reimbursed for any reasonable and necessary out-of-pocket copying and travel expenses incurred in assisting in such contest.

# 12. Force Majeure

In the event performance of this Agreement, or any obligation hereunder, is either directly or indirectly prevented, restricted, or interfered with by reason of fire, flood, earthquake or like acts of God, wars, revolution, civil commotion, explosion, acts of public enemy, embargo, acts of the government in its sovereign capacity, labor difficulties, including without limitation, strikes, slowdowns, picketing, or boycotts, unavailability of equipment from vendor, changes requested by Customer, or any other circumstances beyond the reasonable control and without the fault or negligence of the Party affected, the Party affected, upon giving prompt notice to the other Party, shall be excused from such performance on a day-to-day basis to the extent of such prevention, restriction, or interference (and the other Party shall likewise be excused from performance of its obligations on a day-to-day basis until the delay, restriction or interference has ceased); provided however, that the Party so affected shall use diligent efforts to avoid or remove such causes of non-performance and both Parties shall proceed whenever such causes are removed or cease.

# 13. Adoption of Agreements

BellSouth shall make available, pursuant to 47 USC § 252 and the FCC rules and regulations regarding such availability, to Louisville Telephone any interconnection, service, or network element provided under any other agreement filed and approved pursuant to 47 USC § 252, provided a minimum of six months remains on the term of such agreement. The Parties shall adopt all rates, terms and conditions concerning such other interconnection, service or network element and any other rates, terms and conditions that are legitimately related to or were negotiated in exchange for or in conjunction with the interconnection, service or network element being adopted. The adopted interconnection, service, or network element and agreement shall apply to the same states as such other agreement. The term of the adopted agreement or provisions shall expire on the same date as set forth in the agreement that was adopted.

# 14. Modification of Agreement

- 14.1 If Louisville Telephone changes its name or makes changes to its company structure or identity due to a merger, acquisition, transfer or any other reason, it is the responsibility of Louisville Telephone to notify BellSouth of said change and request that an amendment to this Agreement, if necessary, be executed to reflect said change.
- 14.2 No modification, amendment, supplement to, or waiver of the Agreement or any of its provisions shall be effective and binding upon the Parties unless it is made in writing and duly signed by the Parties.
- In the event that any effective legislative, regulatory, judicial or other legal action materially affects any material terms of this Agreement, or the ability of Louisville Telephone or BellSouth to perform any material terms of this Agreement, Louisville Telephone or BellSouth may, on thirty (30) days' written notice require that such terms be renegotiated, and the Parties shall renegotiate in good faith such mutually acceptable new terms as may be required. In the event that such new terms are not renegotiated within ninety (90) days after such notice, the Dispute shall be referred to the Dispute Resolution procedure set forth in this Agreement.

#### 15. Non-waiver of Legal Rights

Execution of this Agreement by either Party does not confirm or imply that the executing Party agrees with any decision(s) issued pursuant to the Telecommunications Act of 1996 and the consequences of those decisions on specific language in this Agreement. Neither Party waives its rights to appeal or otherwise challenge any such decision(s) and each Party reserves all of its rights to pursue any and all legal and/or equitable remedies, including appeals of any such decision(s).

#### 16. Indivisibility

The Parties intend that this Agreement be indivisible and nonseverable, and each of the Parties acknowledges that it has assented to all of the covenants and promises in this Agreement as a single whole and that all of such covenants and promises, taken as a whole, constitute the essence of the contract. Without limiting the generality of the foregoing, each of the Parties acknowledges that any provision by BellSouth of Collocation Space (or space pursuant to Adjacent Arrangement) under this Agreement is solely for the purpose of facilitating the provision of other services under this Agreement and that neither Party would have contracted with respect to the provisioning of Collocation Space (or space pursuant to Adjacent Arrangement) if the covenants and promises of the other Party with respect to the other services provided for under this Agreement had not been made. The Parties further acknowledge that this Agreement is intended to constitute a single transaction, that the obligations of the Parties under this Agreement are intended to be recoupable against other payment obligations under this Agreement.

#### 17. Waivers

A failure or delay of either Party to enforce any of the provisions hereof, to exercise any option which is herein provided, or to require performance of any of the provisions hereof shall in no way be construed to be a waiver of such provisions or options, and each Party, notwithstanding such failure, shall have the right thereafter to insist upon the performance of any and all of the provisions of this Agreement.

#### 18. Governing Law

This Agreement shall be governed by, and construed and enforced in accordance with, the laws of the State of Georgia, without regard to its conflict of laws principles.

# 19. Arm's Length Negotiations

This Agreement was executed after arm's length negotiations between the undersigned Parties and reflects the conclusion of the undersigned that this Agreement is in the best interests of all Parties.

#### 20. Notices

20.1 Every notice, consent, approval, or other communications required or contemplated by this Agreement shall be in writing and shall be delivered by hand, by overnight courier or by US mail postage prepaid, address to:

#### **BellSouth Telecommunications, Inc.**

Account Team 600 North 19<sup>th</sup> Street

Birmingham, Alabama 35203

and

General Attorney - COU Suite 4300 675 W. Peachtree St. Atlanta, GA 30375

# Louisville Telephone Company, LLC

P.O. Box 221066 Louisville, Kentucky 40252-1066 Attn: Barbara J. McDowell, President

or at such other address as the intended recipient previously shall have designated by written notice to the other Party.

- Unless otherwise provided in this Agreement, notice by mail shall be effective on the date it is officially recorded as delivered by return receipt or equivalent, and in the absence of such record of delivery, it shall be presumed to have been delivered the fifth day, or next business day after the fifth day, after it was deposited in the mails.
- Notwithstanding the foregoing, BellSouth may provide Louisville Telephone notice via Internet posting of price changes, changes to the terms and conditions of services available for resale per Commission Orders. BellSouth will also post changes to business processes and policies, notices of new service offerings, and changes to service offerings not requiring an amendment to this Agreement, notices required to be posted to BellSouth's website, and any other information of general applicability to CLECs.

#### 21. Rule of Construction

No rule of construction requiring interpretation against the drafting Party hereof shall apply in the interpretation of this Agreement.

#### 22. Headings of No Force or Effect

The headings of Articles and Sections of this Agreement are for convenience of reference only, and shall in no way define, modify or restrict the meaning or interpretation of the terms or provisions of this Agreement.

#### 23. Multiple Counterparts

This Agreement may be executed in multiple counterparts, each of which shall be deemed an original, but all of which shall together constitute but one and the same document.

# 24. Implementation of Agreement

If Louisville Telephone is a facilities based provider or a facilities based and resale provider, this section shall apply. Within 60 days of the execution of this Agreement, the Parties may adopt a schedule for the implementation of the Agreement. The schedule shall state with specificity time frames for submission of including but not limited to, network design, interconnection points, collocation arrangement requests, pre-sales testing and full operational time frames for the business and residential markets.

# 25. Filing of Agreement

Upon execution of this Agreement it shall be filed with the appropriate state regulatory agency pursuant to the requirements of Section 252 of the Act, and the Parties shall share equally any filing fees therefor. If the regulatory agency imposes any filing or public interest notice fees regarding the filing or approval of the Agreement, Louisville Telephone shall be responsible for publishing the required notice and the publication and/or notice costs shall be borne by Louisville Telephone. Notwithstanding the foregoing, this Agreement shall not be submitted for approval by the appropriate state regulatory agency unless and until such time as Louisville Telephone is duly certified as a local exchange carrier in such state, except as otherwise required by a Commission.

# 26. Compliance with Applicable Law

Each Party shall comply at its own expense with Applicable Law.

# 27. Necessary Approvals

Each Party shall be responsible for obtaining and keeping in effect all approvals from, and rights granted by, governmental authorities, building and property owners, other carriers, and any other persons that may be required in connection with the performance of its obligations under this Agreement. Each Party shall reasonably cooperate with the other Party in obtaining and maintaining any required approvals and rights for which such Party is responsible.

#### 28. Good Faith Performance

Each Party shall act in good faith in its performance under this Agreement and, in each case in which a Party's consent or agreement is required or requested hereunder, such Party shall not unreasonably withhold or delay such consent or agreement.

# 29. Nonexclusive Dealings

This Agreement does not prevent either Party from providing or purchasing services to or from any other person nor, except as provided in Section 252(i) of

the Act, does it obligate either Party to provide or purchase any services (except insofar as the Parties are obligated to provide access to Interconnection, services and Network Elements to Louisville Telephone as a requesting carrier under the Act).

# 30. Rate True-Up

- This section applies to Network Interconnection and/or Unbundled Network Elements and Other Services rates that are interim or expressly subject to true-up under this Agreement.
- The interim prices for Network Elements and Other Services and Network Interconnection shall be subject to true-up according to the following procedures:
- 30.3 The interim prices shall be trued-up, either up or down, based on final prices determined either by further agreement between the Parties, or by a final order (including any appeals) of the Commission. The Parties shall implement the true-up by comparing the actual volumes and demand for each item, together with interim prices for each item, with the final prices determined for each item. Each Party shall keep its own records upon which the true-up can be based, and any final payment from one Party to the other shall be in an amount agreed upon by the Parties based on such records. In the event of any disagreement as between the records or the Parties regarding the amount of such true-up, the Parties agree that the body having jurisdiction over the matter shall be called upon to resolve such differences, or the Parties may mutually agree to submit the matter to the Dispute Resolution process in accordance with the provisions of Section 10 of the General Terms and Conditions and Attachment 1 of this Agreement.
- The Parties may continue to negotiate toward final prices, but in the event that no such Agreement is reached within nine (9) months, either Party may petition the Commission to resolve such disputes and to determine final prices for each item. Alternatively, upon mutual agreement, the Parties may submit the matter to the Dispute Resolution Process set forth in Section 10 of the General Terms and Conditions and Attachment 1 of this Agreement, so long as they file the resulting Agreement with the Commission as a "negotiated Agreement" under Section 252(e) of the Act.
- An effective order of the Commission that forms the basis of a true-up shall be based upon cost studies submitted by either or both Parties to the Commission and shall be binding upon BellSouth and Louisville Telephone specifically or upon all carriers generally, such as a generic cost proceeding.

#### 31. Survival

The Parties' obligations under this Agreement which by their nature are intended to continue beyond the termination or expiration of this Agreement shall survive

the termination or expiration of this Agreement.

#### 32. Establishment of Service

If BellSouth is informed that an unauthorized change in local service to Louisville Telephone has occurred, BellSouth will reestablish service with the appropriate local service provider and will assess Louisville Telephone as the CLEC initiating the alleged unauthorized change, the appropriate nonrecurring charges, as set forth in Section A4 of the General Subscriber Service Tariff. In accordance with FCC Slamming Liability Rules, the relevant governmental agency will determine if an unauthorized change has occurred. Resolution of all relevant issues shall be handled directly with the authorized CLEC and Louisville Telephone.

# 33. Entire Agreement

This Agreement means the General Terms and Conditions and the Attachments identified in Section 33.2 below, all of which, when taken together, are intended to constitute one indivisible agreement. This Agreement sets forth the entire understanding and supersedes prior agreements between the Parties relating to the subject matter contained in this Agreement and merges all prior discussions between them. Any orders placed under prior agreements between the Parties shall be governed by the terms of this Agreement. Neither Party shall be bound by any definition, condition, provision, representation, warranty, covenant or promise other than as expressly stated in this Agreement or as is contemporaneously or subsequently set forth in writing and executed by a duly authorized officer or representative of the Party to be bound thereby.

This Agreement includes Attachments with provisions for the following:

Resale

Network Elements and Other Services

**Network Interconnection** 

Collocation

Access to Numbers and Number Portability

Pre-Ordering, Ordering and Provisioning, Maintenance and Repair

Billing and Billing Accuracy Certification

Rights-of-Way, Conduits and Pole Attachments

Performance Measurements

BellSouth Disaster Recovery Plan

Bona Fide Request/New Business Request Process

The following services are included as options for purchase by Louisville Telephone pursuant to the terms and conditions set forth in this Agreement.

Louisville Telephone may elect to purchase said services by written request to its Account Manager if applicable:

Optional Daily Usage File (ODUF)
Enhanced Optional Daily Usage File (EODUF)
Access Daily Usage File (ADUF)
Line Information Database (LIDB) Storage
Centralized Message Distribution Service (CMDS)
Calling Name (CNAM)
LNP Data Base Query Service

IN WITNESS WHEREOF, the Parties have executed this Agreement the day and year written below.

<b>BellSouth Telecommunications, Inc.</b>	Louisville Telephone Company, LLC
By:	By:
Name:	Name:
Title:	Title:
Date:	Date:

Attachment	1
Page	1

# **Attachment 1**

Resale

# **Table of Contents**

l. Discount Rates	3
2. Definition of Terms	3
3. General Provisions	4
1. BellSouth's Provision of Services to Louisville Telephone	8
5. Maintenance of Services	9
6. Establishment of Service	9
7. Discontinuance of Service	10
3. Operator Services (Operator Call Processing and Directory Assistance).	10
D. Line Information Database (LIDB)	14
0. RAO Hosting	14
11. Optional Daily Usage File (ODUF)	14
2. Enhanced Optional Daily Usage File (EODUF)	14
Resale Restrictions	Exhibit A
Line Information Database (LIDB) Storage Agreemt	Exhibit B
Optional Daily Usage File (ODUF)	Exhibit C
Enhanced Option Daily Usage File (EODUF)	Exhibit D
Resale Discounts and Rates	Exhibit E

#### RESALE

#### 1. Discount Rates

- 1.1 The discount rates applied to Louisville Telephone purchases of BellSouth Telecommunications Services for the purpose of resale shall be as set forth in Exhibit E. Such discounts have been determined by the applicable Commission to reflect the costs avoided by BellSouth when selling a service for wholesale purposes.
- The telecommunications services available for purchase by Louisville Telephone for the purposes of resale to Louisville Telephone's End Users shall be available at BellSouth's tariffed rates less the discount set forth in Exhibit E to this Agreement and subject to the exclusions and limitations set forth in Exhibit A to this Agreement.

#### 2. Definition of Terms

- 2.1 COMPETITIVE LOCAL EXCHANGE COMPANY (CLEC) means a telephone company certificated by the Commission to provide local exchange service within BellSouth's franchised area.
- 2.2 CUSTOMER OF RECORD means the entity responsible for placing application for service; requesting additions, rearrangements, maintenance or discontinuance of service; payment in full of charges incurred such as non-recurring, monthly recurring, toll, directory assistance, etc.
- 2.3 DEPOSIT means assurance provided by a customer in the form of cash, surety bond or bank letter of credit to be held by BellSouth.
- 2.4 END USER means the ultimate user of the Telecommunications Service.
- 2.5 END USER CUSTOMER LOCATION means the physical location of the premises where an End User makes use of the telecommunications services.
- 2.6 NEW SERVICES means functions, features or capabilities that are not currently offered by BellSouth. This includes packaging of existing services or combining a new function, feature or capability with an existing service.
- 2.7 RESALE means an activity wherein a certificated CLEC, such as Louisville Telephone, subscribes to the telecommunications services of BellSouth and then offers those telecommunications services to the public.

#### 3. General Provisions

- 3.1 All of the negotiated rates, terms and conditions set forth in this Attachment pertain to the resale of BellSouth's retail telecommunications services and other services specified in this Attachment. Subject to effective and applicable FCC and Commission rules and orders, BellSouth shall make available to Louisville Telephone for resale those telecommunications services BellSouth makes available, pursuant to its General Subscriber Services Tariff and Private Line Services Tariff, to customers who are not telecommunications carriers.
- 3.1.1 When Louisville Telephone provides Resale service in a cross boundary area (areas that are part of the local serving area of another state's exchange) the rates, regulations and discounts for the tariffing state will apply. Billing will be from the serving state.
- 3.1.2 In Tennessee, if Louisville Telephone provides its own operator services and directory services, the discount shall be 21.56%. Louisville Telephone must provide written notification to BellSouth within 30 days prior to providing its own operator services and directory services to qualify for the higher discount rate of 21.56%.
- 3.2 Louisville Telephone may purchase resale services from BellSouth for their own use in operating their business. The resale discount will apply to those services under the following conditions:
- 3.2.1 Louisville Telephone must resell services to other End Users.
- 3.2.2 Louisville Telephone cannot be a competitive local exchange telecommunications company for the single purpose of selling to themselves.
- 3.3 Louisville Telephone will be the customer of record for all services purchased from BellSouth. Except as specified herein, BellSouth will take orders from, bill and receive payment from Louisville Telephone for said services.
- 3.4 Louisville Telephone will be BellSouth's single point of contact for all services purchased pursuant to this Agreement. BellSouth shall have no contact with the End User except to the extent provided for herein. Each Party shall provide to the other a nation wide (50 states) toll-free contact number for purposes of repair and maintenance.
- 3.5 BellSouth will continue to bill the End User for any services that the End User specifies it wishes to receive directly from BellSouth. BellSouth maintains the right to serve directly any End User within the service area of Louisville Telephone. BellSouth will continue to market directly its own telecommunications products and services and in doing so may establish independent relationships with End Users of Louisville Telephone. Neither Party shall interfere with the right of any person or entity to obtain service directly from the other Party.

- 3.5.1 When a subscriber of Louisville Telephone or BellSouth elects to change his/her carrier to the other Party, both Parties agree to release the subscriber's service to the other Party concurrent with the due date of the service order, which shall be established based on the standard interval for the subscriber's requested service as set forth in the BellSouth Product and Services Interval Guide.
- 3.5.2 BellSouth and Louisville Telephone will refrain from contacting subscribers who have placed or whose selected carrier has placed on their behalf an order to change his/her service provider from BellSouth or Louisville Telephone to the other Party until such time that the order for service has been completed.
- 3.6 Current telephone numbers may normally be retained by the End User and are assigned to the service furnished. However, neither Party nor the End User has a property right to the telephone number or any other call number designation associated with services furnished by BellSouth, and no right to the continuance of service through any particular central office. BellSouth reserves the right to change such numbers, or the central office designation associated with such numbers, or both, whenever BellSouth deems it necessary to do so in the conduct of its business and in accordance with BellSouth practices and procedures on a nondiscriminatory basis.
- 3.7 Where BellSouth provides local switching or resold services to Louisville Telephone, BellSouth will provide Louisville Telephone with on line access to intermediate telephone numbers as defined by applicable FCC rules and regulations on a first come first served basis. Louisville Telephone acknowledges that such access to numbers shall be in accordance with the appropriate FCC rules and regulations. Louisville Telephone acknowledges that there may be instances where there is a shortage of telephone numbers in a particular Common Language Location Identifier Code (CLLIC); and in such instances, Louisville Telephone shall return unused intermediate telephone numbers to BellSouth upon BellSouth's request. BellSouth shall make all such requests on a nondiscriminatory basis.
- 3.8 BellSouth will allow Louisville Telephone to designate up to 100 intermediate telephone numbers per CLLIC, for Louisville Telephone's sole use. Assignment, reservation and use of telephone numbers shall be governed by applicable FCC rules and regulations. Louisville Telephone acknowledges that there may be instances where there is a shortage of telephone numbers in a particular CLLIC and BellSouth has the right to limit access to blocks of intermediate telephone numbers. These instances include: 1) where jeopardy status has been declared by the North American Numbering Plan (NANP) for a particular Numbering Plan Area (NPA); or 2) where a rate center has less than six months supply of numbering resources.
- 3.9 Service is furnished subject to the condition that it will not be used for any unlawful purpose.

- 3.10 Service will be discontinued if any law enforcement agency advises that the service being used is in violation of the law.
- 3.11 BellSouth can refuse service when it has grounds to believe that service will be used in violation of the law.
- 3.12 BellSouth will cooperate with law enforcement agencies with subpoenas and court orders relating to Louisville Telephone's End Users, pursuant to Section 7 of the General Terms and Conditions.
- 3.13 If Louisville Telephone or its End Users utilize a BellSouth resold telecommunications service in a manner other than that for which the service was originally intended as described in BellSouth's retail tariffs, Louisville Telephone has the responsibility to notify BellSouth. BellSouth will only provision and maintain said service consistent with the terms and conditions of the tariff describing said service.
- Facilities and/or equipment utilized by BellSouth to provide service to Louisville Telephone remain the property of BellSouth.
- White page directory listings for Louisville Telephone End Users will be provided in accordance with Section 5 of the General Terms and Conditions.
- 3.16 Service Ordering and Operational Support Systems (OSS)
- 3.16.1 Louisville Telephone must order services through resale interfaces, i.e., the Local Carrier Service Center (LCSC) and/or appropriate Resale Account Teams pursuant to this Agreement. BellSouth has developed and made available interactive interfaces by which Louisville Telephone may submit LSRs electronically as set forth in Attachment 6 of this Agreement. Service orders will be in a standard format designated by BellSouth.
- 3.16.2 LSRs submitted by means of one of these interactive interfaces will incur an OSS electronic charge as set forth in Exhibit E to this Agreement. An individual LSR will be identified for billing purposes by its Purchase Order Number (PON). LSRs submitted by means other than one of these interactive interfaces (Mail, fax, courier, etc.) will incur a manual order charge as set forth in Exhibit E to this Agreement. Supplements or clarifications to a previously billed LSR will not incur another OSS charge.
- 3.16.3 <u>Denial/Restoral OSS Charge.</u> In the event Louisville Telephone provides a list of customers to be denied and restored, rather than an LSR, each location on the list will require a separate PON and therefore will be billed as one LSR per location.
- 3.16.4 Cancellation OSS Charge. Louisville Telephone will incur an OSS charge for an accepted LSR that is later canceled.

- 3.16.5 Threshold Billing Plan. Louisville Telephone will incur the mechanized rate for all LSRs, both mechanized and manual, if the percentage of mechanized LSRs to total LSRs meets or exceeds the threshold percentage of 90% in the year 2001. The threshold plan will be discontinued in 2002.
- 3.16.5.1 BellSouth will track the total LSR volume for each CLEC for each quarter. At the end of that time period, a Percent Electronic LSR calculation will be made for that quarter based on the LSR data tracked in the LCSC. If this percentage exceeds the threshold volume, all of that CLEC's future manual LSRs for the following quarter will be billed at the mechanized LSR rate. To allow time for obtaining and analyzing the data and updating the billing system, this billing change will take place on the first day of the second month following the end of the quarter (e.g. May 1 for 1Q, Aug 1 for 2Q, etc.). There will be no adjustments to the amount billed for previously billed LSRs.
- 3.17 Where available to BellSouth's End Users, BellSouth shall provide the following telecommunications services at a discount to allow for voice mail services:
  - Message Waiting Indicator ("MWI"), stutter dialtone and message waiting light feature capabilities
  - Call Forward Busy Line ("CF/B")
  - Call Forward Don't Answer ("CF/DA")

Further, BellSouth messaging services set forth in BellSouth's Messaging Service Information Package shall be made available for resale without the wholesale discount.

- 3.19 BellSouth shall provide branding for, or shall unbrand, voice mail services for Louisville Telephone per the Bona Fide Request/New Business Request process as set forth in Section 6 of the General Terms and Conditions.
- 3.20 BellSouth's Inside Wire Maintenance Service Plan is available for resale at rates, terms and conditions as set forth by BellSouth and without the wholesale discount.
- 3.21 In the event Louisville Telephone acquires an end user whose service is provided pursuant to a BellSouth Special Assembly, BellSouth shall make available to Louisville Telephone that Special Assembly at the wholesale discount at Louisville Telephone's option. Louisville Telephone shall be responsible for all terms and conditions of such Special Assembly including but not limited to termination liability if applicable.
- 3.22 BellSouth shall provide 911/E911 for Louisville Telephone customers in the same manner that it is provided to BellSouth customers. BellSouth shall provide and validate Louisville Telephone customer information to the PSAP. BellSouth shall use its service order process to update and maintain, on the same schedule that it

uses for its customers, the Louisville Telephone customer service information in the ALI/DMS (Automatic Location Identification/Location Information) databases used to support 911/E911 services.

- 3.23 BellSouth shall bill, and Louisville Telephone shall pay, the End User line charge associated with implementing Number Portability as set forth in BellSouth's FCC No. 1 tariff. This charge is not subject to the wholesale discount.
- 3.24 Pursuant to 47 CFR Section 51.617, BellSouth will bill to Louisville Telephone, and Louisville Telephone shall pay, End User common line charges identical to the End User common line charges BellSouth bills its End Users.

# 4. BellSouth's Provision of Services to Louisville Telephone

- 4.1 Resale of BellSouth services shall be as follows:
- 4.1.1 The resale of telecommunications services shall be limited to users and uses conforming to the class of service restrictions.
- 4.1.2 Hotel and Hospital PBX services are the only telecommunications services available for resale to Hotel/Motel and Hospital End Users, respectively. Similarly, Access Line Service for Customer Provided Coin Telephones is the only local service available for resale to Payphone Service Provider (PSP) customers. Shared Tenant Service customers can only be sold those local exchange access services available in BellSouth's A23 Shared Tenant Service Tariff in the states of Florida, Georgia, North Carolina and South Carolina, and in A27 in the states of Alabama, Kentucky, Louisiana, Mississippi and Tennessee.
- 4.1.3 BellSouth reserves the right to periodically audit services purchased by Louisville Telephone to establish authenticity of use. Such audit shall not occur more than once in a calendar year. Louisville Telephone shall make any and all records and data available to BellSouth or BellSouth's auditors on a reasonable basis. BellSouth shall bear the cost of said audit. Any information provided by Louisville Telephone for purposes of such audit shall be deemed Confidential Information pursuant to the General Terms and Conditions of this Agreement.
- 4.2 Subject to Exhibit A hereto, resold services can only be used in the same manner as specified in BellSouth's Tariffs. Resold services are subject to the same terms and conditions as are specified for such services when furnished to an individual End User of BellSouth in the appropriate section of BellSouth's Tariffs. Specific tariff features (e.g. a usage allowance per month) shall not be aggregated across multiple resold services.
- 4.3 Louisville Telephone may resell services only within the specific service area as defined in its certificate of operation approved by the Commission.

4.4 If Louisville Telephone cancels an order for resold services, any costs incurred by BellSouth in conjunction with provisioning of such order will be recovered in accordance with BellSouth's General Subscriber Services Tariffs and Private Line Services Tariffs.

#### 5. Maintenance of Services

- 5.1 Services resold pursuant to this Attachment and BellSouth's General Subscriber Service Tariff and Private Line Service Tariff and facilities and equipment provided by BellSouth shall be maintained by BellSouth.
- 5.2 Louisville Telephone or its End Users may not rearrange, move, disconnect, remove or attempt to repair any facilities owned by BellSouth except with the written consent of BellSouth.
- 5.3 Louisville Telephone accepts responsibility to notify BellSouth of situations that arise that may result in a service problem.
- 5.4 Louisville Telephone will contact the appropriate repair centers in accordance with procedures established by BellSouth.
- For all repair requests, Louisville Telephone shall adhere to BellSouth's prescreening guidelines prior to referring the trouble to BellSouth.
- BellSouth will bill Louisville Telephone for handling troubles that are found not to be in BellSouth's network pursuant to its standard time and material charges. The standard time and material charges will be no more than what BellSouth charges to its retail customers for the same services.
- 5.7 BellSouth reserves the right to contact Louisville Telephone's End Users, if deemed necessary, for maintenance purposes.

#### 6. Establishment of Service

- After receiving certification as a local exchange company from the appropriate regulatory agency, Louisville Telephone will provide the appropriate BellSouth service center the necessary documentation to enable BellSouth to establish a master account for Louisville Telephone's resold services. Such documentation shall include the Application for Master Account, proof of authority to provide telecommunications services, an Operating Company Number ("OCN") assigned by the National Exchange Carriers Association ("NECA") and a tax exemption certificate, if applicable.
- 6.1.2 Louisville Telephone shall provide to BellSouth a blanket letter of authorization ("LOA") certifying that Louisville Telephone will have End User authorization prior to viewing the End User's customer service record or switching the End User's service. BellSouth will not require End User confirmation prior to

establishing service for Louisville Telephone's End User customer. Louisville Telephone must, however, be able to demonstrate End User authorization upon request.

BellSouth will accept a request directly from the End User for conversion of the End User's service from Louisville Telephone to BellSouth or will accept a request from another CLEC for conversion of the End User's service from Louisville Telephone to such other CLEC. Upon completion of the conversion BellSouth will notify Louisville Telephone that such conversion has been completed.

# 7. Discontinuance of Service

- 7.1 The procedures for discontinuing service to an End User are as follows:
- 7.1.1 BellSouth will deny service to Louisville Telephone's End User on behalf of, and at the request of, Louisville Telephone. Upon restoration of the End User's service, restoral charges will apply and will be the responsibility of Louisville Telephone.
- 7.1.2 At the request of Louisville Telephone, BellSouth will disconnect a Louisville Telephone End User customer.
- 7.1.3 All requests by Louisville Telephone for denial or disconnection of an End User for nonpayment must be in writing.
- 7.1.4 Louisville Telephone will be made solely responsible for notifying the End User of the proposed disconnection of the service.
- 7.1.5 BellSouth will continue to process calls made to the Annoyance Call Center and will advise Louisville Telephone when it is determined that annoyance calls are originated from one of its End User's locations. BellSouth shall be indemnified, defended and held harmless by Louisville Telephone and/or the End User against any claim, loss or damage arising from providing this information to Louisville Telephone. It is the responsibility of Louisville Telephone to take the corrective action necessary with its End Users who make annoying calls. (Failure to do so will result in BellSouth's disconnecting the End User's service.)

# 8.0 Operator Services (Operator Call Processing and Directory Assistance)

- 8.1 Operator Services provides: (1) operator handling for call completion (for example, collect, third number billing, and manual calling-card calls). (2) operator or automated assistance for billing after the end user has dialed the called number (for example, calling card calls); and (3) special services including but not limited to Busy Line Verification and Emergency Line Interrupt (ELI), Emergency Agency Call and Operator-assisted Directory Assistance.
- 8.2 Upon request for BellSouth Operator Call Processing, BellSouth shall:

8.2.1	Process 0+ and 0- dialed local calls
8.2.2	Process 0+ and 0- intraLATA toll calls.
8.2.3	Process calls that are billed to Louisville Telephone end user's calling card that can be validated by BellSouth.
8.2.4	Process person-to-person calls.
8.2.5	Process collect calls.
8.2.6	Provide the capability for callers to bill a third party and shall also process such calls.
8.2.7	Process station-to-station calls.
8.2.8	Process Busy Line Verify and Emergency Line Interrupt requests.
8.2.9	Process emergency call trace originated by Public Safety Answering Points.
8.2.10	Process operator-assisted directory assistance calls.
8.2.11	Adhere to equal access requirements, providing Louisville Telephone local end users the same IXC access that BellSouth provides its own operator service.
8.2.12	Exercise at least the same level of fraud control in providing Operator Service to Louisville Telephone that BellSouth provides for its own operator service.
8.2.13	Perform Billed Number Screening when handling Collect, Person-to-Person, and Billed-To-Third-Party calls.
8.2.14	Direct customer account and other similar inquiries to the customer service center designated by Louisville Telephone.
8.2.15	Provide call records to Louisville Telephone in accordance with ODUF standards.
8.2.16	The interface requirements shall conform to the interface specifications for the platform used to provide Operator Services as long as the interface conforms to industry standards.
8.3	Directory Assistance Service
8.3.1	Directory Assistance Service provides local end user telephone number listings with the option to complete the call at the caller's direction separate and distinct from local switching.
8.3.2	Directory Assistance Service shall provide up to two listing requests per call. If available and if requested by Louisville Telephone's end user. BellSouth shall

provide caller-optional directory assistance call completion service at rates contained in Exhibit E to one of the provided listings.

- 8.3.3 Directory Assistance Service Updates
- 8.3.3.1 BellSouth shall update end user listings changes daily. These changes include:
- 8.3.3.1.1 New end user connections
- 8.3.3.1.2 End user disconnections
- 8.3.3.1.3 End user address changes
- 8.3.3.2 These updates shall also be provided for non-listed and non-published numbers for use in emergencies.
- 8.4 Branding for Operator Call Processing and Directory Assistance
- 8.4.1 BellSouth's branding feature provides a definable announcement to Louisville Telephone end users using Directory Assistance (DA)/ Operator Call Processing (OCP) prior to placing such end users in queue or connecting them to an available operator or automated operator system. This feature allows Louisville Telephone's name on whose behalf BellSouth is providing Directory Assistance and/or Operator Call Processing. Rates for the branding features are set forth in Exhibit E.
- 8.4.2 BellSouth offers three (3) service levels of branding to Louisville Telephone when ordering BellSouth's Directory Assistance and Operator Call Processing.
- 8.4.2.1 Service Level 1 BellSouth Branding
- 8.4.2.2 Service Level 2 Unbranding
- 8.4.2.3 Service Level 3 Custom Branding
- 8.4.3 Where Louisville Telephone resells BellSouth's services and utilizes an operator services provider other than BellSouth, BellSouth will route Louisville Telephone's end user calls to that provider through Selective Carrier Routing.
- 8.4.4 Branding Options
- 8.4.4.1 Selective Call Routing using Line Class Codes (SCR-LCC) provides the capability for Louisville Telephone to have its OCP/DA calls routed to BellSouth's OCP/DA platform for BellSouth provided Custom Branded or Unbranded OCP/DA or to its own or an alternate OCP/DA platform for Self-Branded OCP/DA. SCR-LCC is only available if line class code capacity is available in the requested BellSouth end office switches.

- 8.4.4.2 Custom Branding for Directory Assistance is not available for certain classes of service, including but not limited to Hotel/Motel services, WATS service and certain PBX services.
- Where available, Louisville Telephone specific and unique line class codes are programmed in each BellSouth end office switch were Louisville Telephone intends to service end users with customized OCP/DA branding. The line class codes specifically identify Louisville Telephone's end users so OCP/DA calls can be routed over the appropriate trunk group to the request OCP/DA platform. Additional line class codes are required in each end office if the end office serves multiple NPAs (i.e., a unique LCC is required per NPA), and/or if the end office switch serves multiple rate areas and Louisville Telephone intends to provide Louisville Telephone-branded OCP/DA to its end users in these multiple rate areas.
- 8.4.4.4 BellSouth Branding is the Default Service Level.
- 8.4.4.5 SCR-LCC supporting Custom Branding and Self Branding require Louisville Telephone to order dedicated trunking from each BellSouth end office identified by Louisville Telephone, either to the BellSouth Traffic Operator Position System (TOPS) for Custom Branding or to the Louisville Telephone Operator Service Provider for Self Branding. Separate trunk groups are required for Operator Services and for Directory Assistance. Rates for trunks are set for in applicable BellSouth Tariffs.
- 8.4.4.6 Unbranding-Unbranded Directory Assistance and/or Operator Call Processing calls ride common trunk groups provisioned by BellSouth from those end offices identified by Louisville Telephone to the BellSouth Tops. The calls are routed to "No Announcement."
- 8.4.4.7 The rates for SCR-LCC are as set forth in Exhibit E of this Attachment. There is a nonrecurring charge for the establishment of each Line Class Code in each BellSouth central office.
- 8.4.4.8 In addition to the branding methods described in this Section, Unbranding and Custom Branding are also available for Directory Assistance, Operator Call Processing or both via Originating Line Number Screening (OLNS) software. When utilizing this method of Unbranding or Custom Branding, Louisville Telephone shall not be required to purchase direct trunking.
- 8.4.4.9 For Bellsouth to provide Unbranding or Custom Branding via OLNS software for Operator Call Processing or for Directory Assitance, Louisville Telephone must have its Operating Company Number ("OCN(s)") and telephone numbers reside in BellSouth's LIDB; however, a BellSouth LIDB Storage Agreement is not required. To implement Unbranding and Custom Branding via OLNS software, Louisville Telephone must submit a manual order form which requires, among other things,

Louisville Telephone's OCN and a forecast for the traffic volume anticipated for each BellSouth TOPS during the peak busy hour. Louisville Telephone shall provide updates to such forecast on a quarterly basis and at any time such forecasted traffic volumes are expected to change significantly. Upon Louisville Telephone's purchase of Unbranding or Custom Branding using OLNS software for any particular TOPS, all Louisville Telephone end users served by that TOPS will receive the Unbranded "no announcement" or the Custom Branded announcement.

8.4.4.10 Rates for Unbranding and Custom Branding via OLNS software for Directory Assistance and for Operator Call Processing are as set forth in Exhibit E of this Attachment. Notwithstanding anything to the contrary in this Agreement, to the extent BellSouth is unable to bill Louisville Telephone applicable charges currently, BellSouth shall track such charges and will bill the same retroactively at such time as a billing process is implemented. In addition to the charges for Unbranding and Custom Branding via OLNS software, Louisville Telephone shall continue to pay BellSouth applicable labor and other charges for the use of BellSouth's Directory Assistance and Operator Call Processing platforms as set forth in Exhibit E of this Attachment.

## 9. Line Information Database (LIDB)

- 9.1 BellSouth will store in its Line Information Database (LIDB) records relating to service only in the BellSouth region. The LIDB Storage Agreement is included in this Attachment as Exhibit B.
- 9.2 BellSouth will provide LIDB Storage upon written request to Louisville Telephone's Account Manager stating a requested activation date.

### 10. RAO Hosting

10.1 RAO Hosting is not required for resale in the BellSouth region.

### 11. Optional Daily Usage File (ODUF)

- 11.1 The Optional Daily Usage File (ODUF) Agreement with terms and conditions is included in this Attachment as Exhibit C. Rates for ODUF are as set forth in Exhibit E of this Attachment.
- BellSouth will provide ODUF service upon written request to its Account Manager stating a requested activation date.

### 12. Enhanced Optional Daily Usage File (EODUF)

The Enhanced Optional Daily Usage File (EODUF) service Agreement with terms and conditions is included in this Attachment as Exhibit D. Rates for EODUF are as set forth in Exhibit E of this Attachment.

BellSouth will provide EODUF service upon written request to its Account Manager stating a requested activation date.

# **EXCLUSIONS AND LIMITATIONS ON SERVICES AVAILABLE FOR RESALE (Note 5)**

Type of Service		AL		FL		GA		KY		LA		MS		NC		SC		TN	
	Type of Service	Resale	Discount	Resale	Discount	Resale	Discount	Resale	Discount	Resale	Discount	Resale	Discount	Resale	Discount	Resale	Discount	Resale	Discount
1	Grandfathered	Yes	Yes	Yes	Yes	Yes	Yes	Yes	Yes	Yes	Yes	Yes	Yes	Yes	Yes	Yes	Yes	Yes	Yes
	Services (Note 1)																		
2	Promotions - > 90	Yes	Yes	Yes	Yes	Yes	Yes	Yes	Yes	Yes	Yes	Yes	Yes	Yes	Yes	Yes	Yes	Yes	Note 3
_	Days(Note 2)																		
3	Promotions - $\leq$ 90 Days (Note 2)	Yes	No	Yes	No	Yes	No	Yes	No	Yes	No	Yes	No	Yes	No	Yes	No	Yes	No
4	Lifeline/Link Up Services	Yes	Yes	Yes	Yes	Yes	Yes	Yes	Note 4	Yes	Yes	Yes	Yes	Yes	Yes	Yes	Yes	Yes	Yes
5	911/E911 Services	Yes	Yes	Yes	Yes	Yes	Yes	Yes	Yes	No	No	Yes	Yes	Yes	Yes	Yes	Yes	Yes	Yes
6	N11 Services	Yes	Yes	Yes	Yes	Yes	Yes	No	No	No	No	Yes	Yes	Yes	Yes	No	No	Yes	Yes
7	MemoryCall <sup>®</sup> Service	Yes	No	Yes	No	Yes	No	Yes	No	Yes	No	Yes	No	Yes	No	Yes	No	Yes	No
8	Mobile Services	Yes	No	Yes	No	Yes	No	Yes	No	Yes	No	Yes	No	Yes	No	Yes	No	Yes	No
9	Federal Subscriber Line Charges	Yes	No	Yes	No	Yes	No	Yes	No	Yes	No	Yes	No	Yes	No	Yes	No	Yes	No
10	Non-RecurCharges	Yes	Yes	Yes	Yes	Yes	Yes	Yes	Yes	Yes	Yes	Yes	Yes	Yes	Yes	Yes	Yes	Yes	No
11	End User Line Chg- Number Portability	Yes	No	Yes	No	Yes	No	Yes	No	Yes	No	Yes	No	Yes	No	Yes	No	Yes	No
12	Public Telephone Access Svc(PTAS)	Yes	Yes	Yes	Yes	Yes	Yes	Yes	Yes	Yes	Yes	Yes	Yes	Yes	Yes	Yes	No	Yes	Yes
13	Inside Wire Maint	Yes	No	Yes	No	Yes	No	Yes	No	Yes	No	Yes	No	Yes	No	Yes	No	Yes	No
	Service Plan																		
	Applicable No																		
		. Grandfathered services can be resold only to existing subscribers of the grandfathered service.																	
		Where available for resale, <b>promotions</b> will be made available only to End Users who would have qualified for the promotion had it been provided by BellSouth directly.																	
		In Tennessee, long-term <b>promotions</b> (offered for more than ninety (90) days) may be obtained at one of the following rates:																	
	(a) the state	(a) the stated tariff rate, less the wholesale discount;																	
	` ′ 1	(b) the promotional rate (the promotional rate offered by BellSouth will not be discounted further by the wholesale discount rate)																	
	4. Lifeline/Link l								t the crite	ria that	BellSouth	current	ly applies	to subsc	cribers of t	hese sei	vices as s	et forth	in
	Sections A3 and A4 of the BellSouth General Subscriber Services Tariff.																		
	5. Some of BellSo	outh's lo	cal exchar	ige and	toll teleco	mmunio	cations ser	vices are	e not avail	able in	certain cer	ntral off	ices and ar	reas.					

### LINE INFORMATION DATA BASE (LIDB)

### RESALE STORAGE AGREEMENT

### I. Definitions (from Addendum)

- A. Billing number a number used by BellSouth for the purpose of identifying an account liable for charges. This number may be a line or a special billing number.
- B. Line number a ten-digit number assigned by BellSouth that identifies a telephone line associated with a resold local exchange service, or with a SPNP arrangement.
- C. Special billing number a ten-digit number that identifies a billing account established by BellSouth in connection with a resold local exchange service or with a SPNP arrangement.
- D. Calling Card number a billing number plus PIN number assigned by BellSouth.
- E. PIN number a four-digit security code assigned by BellSouth that is added to a billing number to compose a fourteen-digit calling card number.
- F. Toll billing exception indicator associated with a billing number to indicate that it is considered invalid for billing of collect calls or third number calls or both, by Louisville Telephone.
- G. Billed Number Screening refers to the activity of determining whether a toll billing exception indicator is present for a particular billing number.
- H. Calling Card Validation refers to the activity of determining whether a particular calling card number exists as stated or otherwise provided by a caller.
- I. Billing number information information about billing number or Calling Card number as assigned by BellSouth and toll billing exception indicator provided to BellSouth by Louisville Telephone.

#### II. General

A. This Agreement sets forth the terms and conditions pursuant to which BellSouth agrees to store in its LIDB certain information at the request of Louisville Telephone and pursuant to which BellSouth, its LIDB customers and Louisville Telephone shall have access to such information. In addition, this Agreement sets forth the terms and conditions for Louisville Telephone's provision of billing number information to

BellSouth for inclusion in BellSouth's LIDB. Louisville Telephone understands that BellSouth provides access to information in its LIDB to various telecommunications service providers pursuant to applicable tariffs and agrees that information stored at the request of Louisville Telephone, pursuant to this Agreement, shall be available to those telecommunications service providers. The terms and conditions contained herein shall hereby be made a part of this Interconnection/Resale Agreement upon notice to Louisville Telephone's account team to activate this LIDB Storage Agreement. The General Terms and Conditions of the Interconnection/Resale Agreement shall govern this LIDB Storage Agreement. The terms and conditions contained in the attached Addendum are hereby made a part of this LIDB Storage Agreement as if fully incorporated herein.

- B. BellSouth will provide responses to on-line, call-by-call queries to billing number information for the following purposes:
  - 1. Billed Number Screening

BellSouth is authorized to use the billing number information to determine whether Louisville Telephone has identified the billing number as one that should not be billed for collect or third number calls.

## 2. Calling Card Validation

BellSouth is authorized to validate a 14-digit Calling Card number where the first 10 digits are a line number or special billing number assigned by BellSouth, and where the last four digits (PIN) are a security code assigned by BellSouth.

### 3. Fraud Control

BellSouth will provide seven days per week, 24-hours per day, fraud monitoring on Calling Cards, bill-to-third and collect calls made to numbers in BellSouth's LIDB, provided that such information is included in the LIDB query. BellSouth will establish fraud alert thresholds and will notify Louisville Telephone of fraud alerts so that Louisville Telephone may take action it deems appropriate.

### III. Responsibilities of the Parties

- A. BellSouth will administer all data stored in the LIDB, including the data provided by Louisville Telephone pursuant to this Agreement, in the same manner as BellSouth's data for BellSouth's End User customers. BellSouth shall not be responsible to Louisville Telephone for any lost revenue which may result from BellSouth's administration of the LIDB pursuant to its established practices and procedures as they exist and as they may be changed by BellSouth in its sole discretion from time to time.
- B. Billing and Collection Customers

BellSouth currently has in effect numerous billing and collection agreements with various interexchange carriers and billing clearing houses and as such these billing and collection customers ("B&C Customers") query BellSouth's LIDB to determine whether to accept various billing options from End Users. Until such time as BellSouth implements in its LIDB and its supporting systems the means to differentiate Louisville Telephone's data from BellSouth's data, the following shall apply:

- (1) Louisville Telephone will accept responsibility for telecommunications services billed by BellSouth for its B&C Customers for Louisville Telephone's End User accounts which are resident in LIDB pursuant to this Agreement. Louisville Telephone authorizes BellSouth to place such charges on Louisville Telephone's bill from BellSouth and shall pay all such charges, including, but are not limited to, collect and third number calls.
- (2) Charges for such services shall appear on a separate BellSouth bill page identified with the name of the B&C Customers for which BellSouth is billing the charge.
- (3) Louisville Telephone shall have the responsibility to render a billing statement to its End Users for these charges, but Louisville Telephone shall pay BellSouth for the charges billed regardless of whether Louisville Telephone collects from Louisville Telephone's End Users.
- (4) BellSouth shall have no obligation to become involved in any disputes between Louisville Telephone and B&C Customers. BellSouth will not issue adjustments for charges billed on behalf of any B&C Customer to Louisville Telephone. It shall be the responsibility of Louisville Telephone and the B&C Customers to negotiate and arrange for any appropriate adjustments.

## C. SPNP ARRANGEMENTS

- BellSouth will include billing number information associated with resold exchange lines or SPNP arrangements in its LIDB. Louisville Telephone will request any toll billing exceptions via the Local Service Request (LSR) form used to order resold exchange lines, or the SPNP service request form used to order SPNP arrangements.
- 2. Under normal operating conditions, BellSouth shall include the billing number information in its LIDB upon completion of the service order establishing either the resold local exchange service or the SPNP arrangement, provided that BellSouth shall not be held responsible for any delay or failure in performance to the extent such delay or failure is caused by circumstances or conditions beyond BellSouth's reasonable control. BellSouth will store in its LIDB an unlimited volume of the working telephone numbers associated with either the resold local exchange lines or the SPNP arrangements. For resold local exchange lines or for SPNP arrangements, BellSouth will issue line-based calling cards only in the name

of Louisville Telephone. BellSouth will not issue line-based calling cards in the name of Louisville Telephone's individual End Users. In the event that Louisville Telephone wants to include calling card numbers assigned by Louisville Telephone in the BellSouth LIDB, a separate agreement is required.

### IV. Fees for Service and Taxes

- A. Louisville Telephone will not be charged a fee for storage services provided by BellSouth to Louisville Telephone, as described in this LIDB Resale Storage Agreement.
- B. Sales, use and all other taxes (excluding taxes on BellSouth's income) determined by BellSouth or any taxing authority to be due to any federal, state or local taxing jurisdiction with respect to the provision of the service set forth herein will be paid by Louisville Telephone in accordance with the tax provisions set forth in the General Terms and Conditions of this Agreement.

### **Optional Daily Usage File**

- 1. Upon written request from Louisville Telephone, BellSouth will provide the Optional Daily Usage File (ODUF) service to Louisville Telephone pursuant to the terms and conditions set forth in this section.
- 2. Louisville Telephone shall furnish all relevant information required by BellSouth for the provision of the Optional Daily Usage File.
- 3. The ODUF feed will contain billable messages that were carried over the BellSouth Network and processed in the BellSouth Billing System, but billed to a Louisville Telephone customer.
  - Charges for delivery of the Optional Daily Usage File will appear on Louisville Telephone's monthly bills. The charges are as set forth in Exhibit E to this Attachment.
- 4. The ODUF feed will contain both rated and unrated messages. All messages will be in the standard Alliance for Telecommunications Industry Solutions (ATIS) EMI record format.
- 5. Messages that error in Louisville Telephone's billing system will be the responsibility of Louisville Telephone. If, however, Louisville Telephone should encounter significant volumes of errored messages that prevent processing by Louisville Telephone within its systems, BellSouth will work with Louisville Telephone to determine the source of the errors and the appropriate resolution.
- 6. The following specifications shall apply to the ODUF feed.
- 6.1 Usage To Be Transmitted
- 6.1.1 The following messages recorded by BellSouth will be transmitted to Louisville Telephone:
  - Message recording for per use/per activation type services (examples: Three Way Calling, Verify, Interrupt, Call Return, etc.)
  - Measured billable Local
  - Directory Assistance messages
  - IntraLATA Toll

- WATS and 800 Service
- N11
- Information Service Provider Messages
- Operator Services Messages
- Operator Services Message Attempted Calls (UNE only)
- Credit/Cancel Records
- Usage for Voice Mail Message Service
- 6.1.2 Rated Incollects (originated in BellSouth and from other companies) can also be on Optional Daily Usage File. Rated Incollects will be intermingled with BellSouth recorded rated and unrated usage. Rated Incollects will not be packed separately.
- 6.1.3 BellSouth will perform duplicate record checks on records processed to Optional Daily Usage File. Any duplicate messages detected will be deleted and not sent to Louisville Telephone.
- 6.1.4 In the event that Louisville Telephone detects a duplicate on Optional Daily Usage File they receive from BellSouth, Louisville Telephone will drop the duplicate message (Louisville Telephone will not return the duplicate to BellSouth).
- 6.2 Physical File Characteristics
- 6.2.1 The Optional Daily Usage File will be distributed to Louisville Telephone via an agreed medium with CONNECT:Direct being the preferred transport method. The ODUF feed will be a variable block format (2476) with an LRECL of 2472. The data on the ODUF feed will be in a non-compacted EMI format (175 byte format plus modules). It will be created on a daily basis (Monday through Friday except holidays). Details such as dataset name and delivery schedule will be addressed during negotiations of the distribution medium. There will be a maximum of one dataset per workday per OCN.
- Data circuits (private line or dial-up) will be required between BellSouth and Louisville Telephone for the purpose of data transmission. Where a dedicated line is required, Louisville Telephone will be responsible for ordering the circuit, overseeing its installation and coordinating the installation with BellSouth. Louisville Telephone will also be responsible for any charges associated with this line. Equipment required on the BellSouth end to attach the line to the mainframe computer and to transmit successfully ongoing will be negotiated on an individual case basis. Where a dial-up facility is required, dial circuits will be installed in the BellSouth data center by BellSouth and the associated charges assessed to Louisville Telephone. Additionally,

all message toll charges associated with the use of the dial circuit by Louisville Telephone will be the responsibility of Louisville Telephone. Associated equipment on the BellSouth end, including a modem, will be negotiated on an individual case basis between the Parties. All equipment, including modems and software, that is required on Louisville Telephone end for the purpose of data transmission will be the responsibility of Louisville Telephone.

## 6.3 <u>Packing Specifications</u>

- 6.3.1 A pack will contain a minimum of one message record or a maximum of 99,999 message records plus a pack header record and a pack trailer record. One transmission can contain a maximum of 99 packs and a minimum of one pack.
- 6.3.2 The OCN, From RAO, and Invoice Number will control the invoice sequencing. The From RAO will be used to identify to Louisville Telephone which BellSouth RAO is sending the message. BellSouth and Louisville Telephone will use the invoice sequencing to control data exchange. BellSouth will be notified of sequence failures identified by Louisville Telephone and resend the data as appropriate.

### THE DATA WILL BE PACKED USING ATIS EMI RECORDS.

## 6.4 Pack Rejection

6.4.1 Louisville Telephone will notify BellSouth within one business day of rejected packs (via the mutually agreed medium). Packs could be rejected because of pack sequencing discrepancies or a critical edit failure on the Pack Header or Pack Trailer records (i.e. out-of-balance condition on grand totals, invalid data populated). Standard ATIS EMI Error Codes will be used. Louisville Telephone will not be required to return the actual rejected data to BellSouth. Rejected packs will be corrected and retransmitted to Louisville Telephone by BellSouth.

### 6.5 Control Data

Louisville Telephone will send one confirmation record per pack that is received from BellSouth. This confirmation record will indicate Louisville Telephone received the pack and the acceptance or rejection of the pack. Pack Status Code(s) will be populated using standard ATIS EMI error codes for packs that were rejected by Louisville Telephone for reasons stated in the above section.

## 6.6 <u>Testing</u>

6.6.1 Upon request from Louisville Telephone, BellSouth shall send test files to Louisville Telephone for the Optional Daily Usage File. The Parties agree to review and discuss the file's content and/or format. For testing of usage results, BellSouth shall request that Louisville Telephone set up a production (LIVE) file. The live test may consist of Louisville Telephone's employees making test calls for the types of services Louisville

Attachment 1 Page 24 Exhibit C

Telephone requests on the Optional Daily Usage File. These test calls are logged by Louisville Telephone, and the logs are provided to BellSouth. These logs will be used to verify the files. Testing will be completed within 30 calendar days from the date on which the initial test file was sent.

## **Enhanced Optional Daily Usage File**

- 1. Upon written request from Louisville Telephone, BellSouth will provide the Enhanced Optional Daily Usage File (EODUF) service to Louisville Telephone pursuant to the terms and conditions set forth in this section. EODUF will only be sent to existing ODUF subscribers who request the EODUF option.
- 2. Louisville Telephone shall furnish all relevant information required by BellSouth for the provision of the Enhanced Optional Daily Usage File.
- 3. The Enhanced Optional Daily Usage File (EODUF) will provide usage data for local calls originating from resold Flat Rate Business and Residential Lines.
- 4. Charges for delivery of the Enhanced Optional Daily Usage File will appear on Louisville Telephone's monthly bills. The charges are as set forth in Exhibit E to this Attachment.
- 5. All messages will be in the standard Alliance for Telecommunications Industry Solutions (ATIS) EMI record format.
- 6. Messages that error in the billing system of Louisville Telephone will be the responsibility of Louisville Telephone. If, however, Louisville Telephone should encounter significant volumes of errored messages that prevent processing by Louisville Telephone within its systems, BellSouth will work with Louisville Telephone to determine the source of the errors and the appropriate resolution.
- 7. The following specifications shall apply to the ODUF feed.
- 7.1 <u>Usage To Be Transmitted</u>
- 7.1.1 The following messages recorded by BellSouth will be transmitted to Louisville Telephone:

Customer usage data for flat rated local call originating from Louisville Telephone's End User lines (1FB or 1FR). The EODUF record for flat rate messages will include:

Date of Call

From Number

To Number

Connect Time

Version 4Q01 12/01/01

**Conversation Time** 

Method of Recording

From RAO

Rate Class

Message Type

**Billing Indicators** 

Bill to Number

- 7.1.2 BellSouth will perform duplicate record checks on EODUF records processed to Optional Daily Usage File. Any duplicate messages detected will be deleted and not sent to Louisville Telephone.
- 7.1.3 In the event that Louisville Telephone detects a duplicate on Enhanced Optional Daily Usage File they receive from BellSouth, Louisville Telephone will drop the duplicate message (Louisville Telephone will not return the duplicate to BellSouth).
- 7.2 <u>Physical File Characteristics</u>
- 7.2.1 The EODUF feed will be distributed to Louisville Telephone over their existing Optional Daily Usage File (ODUF) feed. The EODUF messages will be intermingled among Louisville Telephone's Optional Daily Usage File (ODUF) messages. The EODUF will be a variable block format (2476) with an LRECL of 2472. The data on the EODUF will be in a non-compacted EMI format (175 byte format plus modules). It will be created on a daily basis (Monday through Friday except holidays).
- 7.2.2 Data circuits (private line or dial-up) may be required between BellSouth and Louisville Telephone for the purpose of data transmission. Where a dedicated line is required, Louisville Telephone will be responsible for ordering the circuit, overseeing its installation and coordinating the installation with BellSouth. Louisville Telephone will also be responsible for any charges associated with this line. Equipment required on the BellSouth end to attach the line to the mainframe computer and to transmit successfully ongoing will be negotiated on an individual case basis. Where a dial-up facility is required, dial circuits will be installed in the BellSouth data center by BellSouth and the associated charges assessed to Louisville Telephone. Additionally, all message toll charges associated with the use of the dial circuit by Louisville Telephone will be the responsibility of Louisville Telephone. Associated equipment on the BellSouth end, including a modem, will be negotiated on an individual case basis

Version 4Q01 12/01/01

between the Parties. All equipment, including modems and software, that is required on Louisville Telephone's end for the purpose of data transmission will be the responsibility of Louisville Telephone.

- 7.3 <u>Packing Specifications</u>
- 7.3.1 A pack will contain a minimum of one message record or a maximum of 99,999 message records plus a pack header record and a pack trailer record. One transmission can contain a maximum of 99 packs and a minimum of one pack.
- 7.3.2 The Operating Company Number (OCN), From Revenue Accounting Office (RAO), and Invoice Number will control the invoice sequencing. The From RAO will be used to identify to Louisville Telephone which BellSouth RAO is sending the message. BellSouth and Louisville Telephone will use the invoice sequencing to control data exchange. BellSouth will be notified of sequence failures identified by Louisville Telephone and resend the data as appropriate.

THE DATA WILL BE PACKED USING ATIS EMI RECORDS.

# RESALE DISCOUNTS AND RATES

		KENTUCKY					
APPLICABLE DISCOUNTS							
RESIDENCE		16.79%					
BUSINESS		15.54%					
CSAs*							
* Unless noted in this row, the discount	for Business will be the applicable discount rate for CSAs.						
OPERATIONAL SUPPORT S	YSTEMS (OSS) RATES						
<u>ELEMENT</u>	<u>USOC</u>						
Electronic LSR	SOMEC	\$3.50					
Manual LSR	SOMAN	\$19.99					
ODUF/EODUF/CMDS RATES							
ENHANCED OPTION DAILY USA	GE FILE (EODUF)						
EODUF: Message Processing, p	er message	\$0.235889					
OPTIONAL DAILY USAGE FILE (	DUF)						
ODUF: Recording, per message		\$0.0000136					
ODUF: Message Processing, per messa	ge	\$0.0025060					
ODUF: Message Processing, per Magno	tic Tape provisioned	\$35.90					
ODUF: Data Transmission (CONNECT	:DIRECT), per msg	\$0.00010372					

Version 4Q01: 01/31/02

# RESALE DISCOUNTS AND RATES

		KENTUCKY
CUSTOM BRANDING AN	INOLINCEMENT (CRA)	
DIRECTORY ASSISTANCE (D.		
Recording of DA CBA		\$3,000.00
Loading of DA CBA per DRAM C	ard/Switch per OCN	\$1,700.00
DIRECTORY ASSISTANCE (D.	A) UNBRANDING via OLNS SOFTWARE	
Loading of DA per OCN (1	OCN per Order)	\$420.00
Loading of DA per Switch, per G	OCN	\$16.00
OPERATOR ASSISTANCE (OA	A) CBA via OLNS SOFTWARE	
<u>ELEMENT</u>	<u>USOC</u>	
Recording of OA CBA	CBAOS	\$7,000.00
Loading of OA CBA per shelf/		
NAV per OCN	CBAOL	\$500.00
Loading of DA CBA per DRAM C	ard/Switch per OCN	\$1,170.00
OPERATOR ASSISTANCE (OA	A) UNBRANDING via OLNS SOFTWARE	
Loading of OA per OCN - Region	al	\$1,200.00

Version 4Q01: 01/31/02

# **Attachment 2**

**Network Elements and Other Services** 

Version 4Q01: 12/17/01

# **TABLE OF CONTENTS**

1	INTRODUCTION	3
2	UNBUNDLED LOOPS	4
3	HIGH FREQUENCY SPECTRUM NETWORK ELEMENT	25
4	LOCAL SWITCHING	31
5	UNBUNDLED NETWORK ELEMENT COMBINATIONS	38
6	TRANSPORT, CHANNELIZATION AND DARK FIBER	45
7 SCR	BELLSOUTH SWITCHED ACCESS ("SWA") 8XX TOLL FREE DIALING TEN DIGIT REENING SERVICE	50
8	LINE INFORMATION DATABASE (LIDB)	51
9	SIGNALING	54
10	OPERATOR SERVICE AND DIRECTORY ASSISTANCE	60
11	AUTOMATIC LOCATION IDENTIFICATION/DATA MANAGEMENT SYSTEM (ALI/DMS).	65
12	CALLING NAME (CNAM) DATABASE SERVICE	66
13 ADV	SERVICE CREATION ENVIRONMENT AND SERVICE MANAGEMENT SYSTEM (SCE/SM VANCED INTELLIGENT NETWORK (AIN) ACCESS	,
14	BASIC 911 AND E911	68
15	OPERATIONAL SUPPORT SYSTEMS (OSS)	69
LII	OB Storage Agreement Exhi	bit A
Rat	tes Exhi	bit B

### ACCESS TO NETWORK ELEMENTS AND OTHER SERVICES

### 1 Introduction

- This Attachment sets forth rates, terms and conditions for Network Elements and combinations of Network Elements that BellSouth agrees to offer to Louisville Telephone in accordance with its obligations under Section 251(c)(3) of the Act. Additionally, this Attachment sets forth the rates, terms and conditions for other services BellSouth makes available to Louisville Telephone. The price for each Network Element and combination of Network Elements and other services are set forth in Exhibit B of this Agreement. Additionally, the provision of a particular Network Element or service may require Louisville Telephone to purchase other Network Elements or services.
- 1.2 For purposes of this Agreement, "Network Element" is defined to mean a facility or equipment Louisville Telephone used in the provision of a telecommunications service. For purposes of this Agreement, combinations of Network Elements shall be referred to as "Combinations."
- 1.3 BellSouth shall, upon request of Louisville Telephone, and to the extent technically feasible, provide to Louisville Telephone access to its Network Elements for the provision of Louisville Telephone's telecommunications services. If no rate is identified in this Agreement, the rate for the specific service or function will be as set forth in the applicable BellSouth tariff or as negotiated by the Parties upon request by either Party.
- 1.4 Louisville Telephone may purchase Network Elements and other services from BellSouth for the purpose of combining such network elements in any manner Louisville Telephone chooses to provide telecommunication services to its intended users, including recreating existing BellSouth services. With the exception of the sub-loop Network Elements which are located outside of the central office, BellSouth shall deliver the Network Elements purchased by Louisville Telephone to the designated Louisville Telephone collocation space.
- 1.5 BellSouth shall comply with the requirements as set forth in the technical references within this Attachment 2.

### 1.6 Rates

1.6.1 The prices that Louisville Telephone shall pay to BellSouth for Network Elements and Other Services are set forth in Exhibit B to this Attachment. If Louisville Telephone purchases a service(s) from a tariff, all terms and conditions and rates as set forth in such tariff shall apply.

- 1.6.2 Rates, terms and conditions for order cancellation charges and Service Date Advancement Charges will apply in accordance with Attachment 6 and are incorporated herein by this reference.
- 1.6.3 If Louisville Telephone modifies an order (Order Modification Charge (OMC)) after being sent a Firm Order Confirmation (FOC) from BellSouth, any costs incurred by BellSouth to accommodate the modification will be paid by Louisville Telephone in accordance with FCC No. 1 Tariff, Section 5.
- 1.6.4 A one-month minimum billing period shall apply to all UNE conversions or new installations.

## 2 Unbundled Loops

- 2.1 General
- 2.1.1 The local loop Network Element ("Loop") is defined as a transmission facility between a distribution frame (or its equivalent) in BellSouth's central office and the loop demarcation point at an end-user customer premises, including inside wire owned by BellSouth. The local loop Network Element includes all features, functions, and capabilities of the transmission facilities, including dark fiber and attached electronics (except those used for the provision of advanced services, such as Digital Subscriber Line Access Multiplexers) and line conditioning.
- 2.1.2 The provisioning of a Loop to Louisville Telephone's collocation space will require cross-office cabling and cross-connections within the central office to connect the Loop to a local switch or to other transmission equipment. These cross-connects are separate components, that are not considered a part of the Loop, and thus, have a separate charge.
- 2.1.3 To the extent available within BellSouth's network at a particular location, BellSouth will offer Loops capable of supporting telecommunications services. If a requested loop type is not available, and cannot be made available through BellSouth's Unbundled Loop Modification process, then Louisville Telephone can use the Special Construction process to request that BellSouth place facilities in order to meet Louisville Telephone's loop requirements. Standard Loop intervals shall not apply to the Special Construction process.
- Where facilities are available, BellSouth will install Loops in compliance with BellSouth's Products and Services Interval Guide available at the website at <a href="http://www.interconnection.bellsouth.com">http://www.interconnection.bellsouth.com</a>. For orders of 15 or more Loops, the installation and any applicable Order Coordination as described below will be handled on a project basis, and the intervals will be set by the BellSouth project manager for that order. When Loops require a Service Inquiry (SI) prior to issuing the order to determine if facilities are available, the interval for the SI process is separate from the installation interval.

- 2.1.5 The Loop shall be provided to Louisville Telephone in accordance with BellSouth's TR73600 Unbundled Local Loop Technical Specification and applicable industry standard technical references.
- 2.1.6 Louisville Telephone may utilize the unbundled Loops to provide any telecommunications service it wishes, so long as such services are consistent with industry standards and BellSouth's TR73600.
- 2.1.7 BellSouth will only provision, maintain and repair the Loops to the standards that are consistent with the type of Loop ordered. In those cases where Louisville Telephone has requested that BellSouth modify a Loop so that it no longer meets the technical parameters of the original Loop type (e.g., voice grade, ISDN, ADSL, etc.) the resulting Loop will be maintained as an unbundled copper Loop (UCL), and Louisville Telephone shall pay the recurring and non-recurring charges for a UCL. For non-service specific loops (e.g. UCL, Loops modified by Louisville Telephone using the Unbundled Loop Modification (ULM) process), BellSouth will only support that the Loop has copper continuity and balanced tip-and-ring.

## 2.1.8 <u>Loop Testing/Trouble Reporting</u>

- 2.1.8.1 Louisville Telephone will be responsible for testing and isolating troubles on the Loops. Louisville Telephone must test and isolate trouble to the BellSouth portion of a designed unbundled loop (e.g., UVL-SL2, UCL-D, etc.) before reporting repair to the UNE Center. At the time of the trouble report, Louisville Telephone will be required to provide the results of the Louisville Telephone test which indicate a problem on the BellSouth provided loop.
- 2.1.8.2 Once Louisville Telephone has isolated a trouble to the BellSouth provided Loop, and had issued a trouble report to BellSouth on the Loop, BellSouth will take the actions necessary to repair the Loop if a trouble actually exists. BellSouth will repair these Loops in the same time frames that BellSouth repairs similarly situated Loops to its end users.
- 2.1.8.3 If Louisville Telephone reports a trouble on a non-designed loop (e.g., UVL-SL1, UCL-ND, etc.) and no trouble actually exists, BellSouth will charge Louisville Telephone for any dispatching and testing (both inside and outside the CO) required by BellSouth in order to confirm the loop's working status. If Louisville Telephone reports trouble on a designed loop and no trouble is found, BellSouth will charge Louisville Telephone for any dispatch and testing outside the central office.

### 2.1.9 <u>Order Coordination and Order Coordination-Time Specific</u>

2.1.9.1 "Order Coordination" (OC) allows BellSouth and Louisville Telephone to coordinate the installation of the SL2 Loops, Unbundled Digital Loops (UDL) and

other Loops where OC may be purchased as an option, to Louisville Telephone's facilities to limit end user service outage. OC is available when the Loop is provisioned over an existing circuit that is currently providing service to the end user. OC for physical conversions will be scheduled at BellSouth's discretion during normal working hours on the committed due date. OC shall be provided in accordance with the chart set forth below.

2.1.9.2 "Order Coordination – Time Specific" (OC-TS) allows Louisville Telephone to order a specific time for OC to take place. BellSouth will make every effort to accommodate Louisville Telephone's specific conversion time request. However, BellSouth reserves the right to negotiate with Louisville Telephone a conversion time based on load and appointment control when necessary. This OC-TS is a chargeable option for all Loops except Unbundled Copper Loops (UCL) and Universal Digital Channel (UDC), and is billed in addition to the OC charge. Louisville Telephone may specify a time between 9:00 a.m. and 4:00 p.m. (location time) Monday through Friday (excluding holidays). If Louisville Telephone specifies a time outside this window, or selects a time or quantity of Loops that requires BellSouth technicians to work outside normal work hours, overtime charges will apply in addition to the OC and OC-TS charges. Overtime charges will be applied based on the amount of overtime worked and in accordance with the rates established in the Access Services Tariff, Section E13.2, for each state. The OC-TS charges for an order due on the same day at the same location will be applied on a per Local Service Request (LSR) basis.

## 2.1.10 CLEC to CLEC Conversions for Unbundled Loops

- 2.1.10.1 The CLEC to CLEC conversion process for unbundled Loops may be used by Louisville Telephone when converting an existing unbundled Loop from another CLEC for the same end user. The Loop type being converted must be included in Louisville Telephone's Interconnection Agreement before requesting a conversion.
- 2.1.10.2 To utilize the CLEC to CLEC conversion process, the Loop being converted must be the same Loop type with no requested changes to the Loop, must serve the same end user location from the same serving wire center, and must not require an outside dispatch to provision.
- 2.1.10.3 The Loops converted to Louisville Telephone pursuant to the CLEC to CLEC conversion process shall be provisioned in the same manner and with the same functionality and options as described in this Attachment for the specific Loop type.

	Order Coordination (OC)	Order Coordination  - Time Specific (OC-TS)	Test Points	DLR	Charge for Dispatch and Testing if No Trouble Found	
SL-1	Chargeable Option	Chargeable Option	Not available	Chargeable Option – ordered as Engineering Information Document	Charged for Dispatch inside and outside Central Office	
UCL-ND	Chargeable Option	Not Available	Not Available	Chargeable Option – ordered as Engineering Information Document	Charged for Dispatch inside and outside Central Office	
Unbundled Voice Loops - SL-2 (including 2- and 4-wire UVL)	Included	Chargeable Option	Included	Included	Charged for Dispatch outside Central Office	
Unbundled Digital Loop	Included	Chargeable Option (except on Universal Digital Channel)	Included (where appropriate)		Charged for Dispatch outside Central Office	
Unbundled Copper Loop	Chargeable in accordance with Section 2	Not available	Included	Included	Charged for Dispatch outside Central Office	

For UVL-SL1 and UCLs, Louisville Telephone must order and will be billed for both OC and OC-TS if requesting OC-TS.

# 2.2 <u>Unbundled Voice Loops (UVLs)</u>

- 2.2.1 BellSouth shall make available the following UVLs:
- 2.2.1.1 2-wire Analog Voice Grade Loop SL1 (Non-Designed)
- 2.2.1.2 2-wire Analog Voice Grade Loop SL2 (Designed)
- 2.2.1.3 4-wire Analog Voice Grade Loop (Designed)

- Unbundled Voice Loops (UVL) may be provisioned using any type of facility that will support voice grade services. This may include loaded copper, non-loaded copper, digital loop carrier systems, fiber or a combination of any of these facilities. BellSouth, in the normal course of maintaining, repairing, and configuring its network, may also change the facilities that are used to provide any given voice grade circuit. This change may occur at any time. In these situations, BellSouth will only ensure that the newly provided facility will support voice grade services. BellSouth will not guarantee that Louisville Telephone will be able to continue to provide any advanced services over the new facility. BellSouth will offer UVL in two different service levels Service Level One (SL1) and Service Level Two (SL2).
- 2.2.3 Unbundled Voice Loop SL1 (UVL-SL1) loops are 2-wire loop start circuits, will be non-designed, and will not have remote access test points. OC will be offered as a chargeable option on SLI loops when reuse of existing facilities has been requested by Louisville Telephone. Louisville Telephone may also order OC-TS when a specified conversion time is requested. OC-TS is a chargeable option for any coordinated order and is billed in addition to the OC charge. An Engineering Information (EI) document can be ordered as chargeable option. The EI document provides loop make up information which is similar to the information normally provided in a Design Layout Record. Upon issuance of a non-coordinated order in the service order system, SL1 loops will be activated on the due date in the same manner and time frames that BellSouth normally activates POTS-type loops for its end users.
- 2.2.4 For an additional charge BellSouth will make available Loop Testing so that Louisville Telephone may request further testing on UVL-SL1 loops. Loop Testing is available for new and reuse of BellSouth facilities. Rates for Loop Testing are as set forth in Exhibit B of this Attachment.
- 2.2.5 Unbundled Voice Loop SL2 (UVL-SL2) loops may be 2-wire or 4-wire circuits, shall have remote access test points, and will be designed with a Design Layout Record provided to Louisville Telephone. SL2 circuits can be provisioned with loop start, ground start or reverse battery signaling. OC is provided as a standard feature on SL2 loops. The OC feature will allow Louisville Telephone to coordinate the installation of the loop with the disconnect of an existing customer's service and/or number portability service. In these cases, BellSouth will perform the order conversion with standard order coordination at its discretion during normal work hours.

### 2.3 <u>Unbundled Digital Loops</u>

2.3.1 BellSouth will offer Unbundled Digital Loops (UDL). UDLs are service specific, will be designed, will be provisioned with test points (where appropriate), and will come standard with OC and a Design Layout Record (DLR). The various UDLs are intended to support a specific digital transmission scheme or service.

2.3.2 BellSouth shall make available the following UDLs: 2.3.2.1 2-wire Unbundled ISDN Digital Loop 2.3.2.2 2-wire Universal Digital Channel (IDSL Compatible) 2.3.2.3 2-wire Unbundled ADSL Compatible Loop 2.3.2.4 2-wire Unbundled HDSL Compatible Loop 2.3.2.5 4-wire Unbundled HDSL Compatible Loop 2.3.2.6 4-wire Unbundled DS1 Digital Loop 2.3.2.7 4-wire Unbundled Digital Loop/DS0 – 64 kbps, 56 kbps and below 2.3.2.8 DS3 Loop 2.3.2.9 STS-1 Loop 2.3.2.10 OC3 Loop 2.3.2.11 OC12 Loop 2.3.2.12 OC48 Loop 2.3.3 2-Wire Unbundled ISDN Digital Loops will be provisioned according to industry standards for 2-Wire Basic Rate ISDN services and will come standard with a test point, Order Coordination, and a DLR. Louisville Telephone will be responsible for providing BellSouth with a Service Profile Identifier (SPID) associated with a particular ISDN-capable loop and end user. With the SPID, BellSouth will be able to adequately test the circuit and ensure that it properly supports ISDN service. BellSouth will not reconfigure its ISDN-capable loop to support IDSL service. 2.3.3.1 The Universal Digital Channel (UDC) (also known as IDSL-compatible Loop) is intended to be compatible with IDSL service and has the same physical characteristics and transmission specifications as BellSouth's ISDN-capable loop. These specifications are listed in BellSouth's TR73600. 2.3.3.2 The UDC may be provisioned on copper or through a Digital Loop Carrier (DLC) system. When UDC Loops are provisioned using a DLC system, the Loops will be provisioned on time slots that are compatible with data-only services such as IDSL. 2.3.4 2-Wire ADSL-Compatible Loop. This is a designed loop that is provisioned according to Revised Resistance Design (RRD) criteria and may be up to 18kft long and may have up to 6kft of bridged tap (inclusive of loop length). The loop is

- a 2-wire circuit and will come standard with a test point, Order Coordination, and a DLR.
- 2.3.5 2-Wire or 4-Wire HDSL-Compatible Loop. This is a designed loop that is provisioned according to Carrier Serving Area (CSA) criteria and may be up to 12,000 feet long and may have up to 2,500 feet of bridged tap (inclusive of loop length). It may be a 2-wire or 4-wire circuit and will come standard with a test point, Order Coordination, and a DLR.
- 2.3.6 4-Wire Unbundled DS1 Digital Loop. This is a designed 4-wire loop that is provisioned according to industry standards for DS1 or Primary Rate ISDN services and will come standard with a test point, Order Coordination, and a DLR.
- 4-Wire Unbundled Digital/DS0 Loop. These are designed 4-wire loops that may configured as 64kbps, 56kbps, 19kbps, and other sub-rate speeds associated with digital data services and will come standard with a test point, Order Coordination, and a DLR.
- 2.3.8 DS3 Loop. DS3 Loop is a two-point digital transmission path, which provides for simultaneous two-way transmission of serial, bipolar, return-to-zero isochronous digital electrical signals at a transmission rate of 44.736 megabits per second (Mbps) that is dedicated to the use of the ordering CLEC in its provisioning of local exchange and associated exchange access services. It may provide transport for twenty-eight (28) DS1 channels, each of which provides the digital equivalent of twenty-four analog voice grade channels. The interface to unbundled dedicated DS3 transport is a metallic-based electrical interface.
- 2.3.9 STS-1 Loop. STS-1 Loop is a high-capacity digital transmission path with SONET VT1.5 mapping that is dedicated for the use of the ordering customer for the purpose of provisioning local exchange and associated exchange access services. It is a two-point digital transmission path, which provides for simultaneous two-way transmission of serial bipolar return-to-zero synchronous digital electrical signals at a transmission rate of 51.84 megabits per second (Mbps). It may provide transport for twenty-eight (28) DS1 channels, each of which provides the digital equivalent of twenty-four analog voice grade channels. The interface to unbundled dedicated STS-1 transport is a metallic-based electrical interface.
- 2.3.10 OC3 Loop/OC12 Loop/OC48 Loop. OC3/OC-12/OC-48 Loops are optical two-point transmission paths that are dedicated to the use of the ordering CLEC in its provisioning of local exchange and associated exchange access services. The physical interface for all optical transport is optical fiber. This interface standard allows for transport of many different digital signals using a basic building block or base transmission rate of 51.84 megabits per second (Mbps). Higher rates are

direct multiples of the base rate. The following rates are applicable: OC-3 - 155.52 Mbps; OC12 - 622.08 Mbps; and OC-48 - 2488 Mbps.

2.3.11 DS3 and above services come with a test point and a DLR. Mileage is airline miles, rounded up and a minimum of one mile applies. BellSouth TR 73501 LightGate<sup>®</sup> Service Interface and Performance Specifications, Issue D, June 1995 applies to DS3 and above services.

## 2.4 <u>Unbundled Copper Loops (UCL)</u>

2.4.1 BellSouth shall make available Unbundled Copper Loops (UCLs). The UCL is a copper twisted pair Loop that is unencumbered by any intervening equipment (e.g., filters, load coils, range extenders, digital loop carrier, or repeaters) and is not intended to support any particular telecommunications service. The UCL will be offered in two types – Designed and Non-Designed.

## 2.4.2 <u>Unbundled Copper Loop – Designed (UCL-D)</u>

- 2.4.2.1 The UCL-D will be provisioned as a dry copper twisted pair loop that is unencumbered by any intervening equipment (e.g., filters, load coils, range extenders, digital loop carrier, or repeaters). The UCL-D will be offered in two versions Short and Long.
- 2.4.2.2 A short UCL-D (18,000 feet or less) is provisioned according to Resistance Design parameters, may have up to 6,000 feet of bridged tap and will have up to 1300 ohms of resistance.
- 2.4.2.3 The long UCL-D (beyond 18,000 feet) is provisioned as a dry copper twisted pair longer than 18,000 feet and may have up to 12,000 feet of bridged tap and up to 2800 ohms of resistance.
- 2.4.2.4 The UCL-D is a designed circuit, is provisioned with a test point and comes standard with a DLR. OC is required on UCLs where a reuse of existing facilities has been requested by Louisville Telephone.
- 2.4.2.5 These loops are not intended to support any particular services and may be utilized by Louisville Telephone to provide a wide-range of telecommunications services so long as those services do not adversely affect BellSouth's network. This facility will include a Network Interface Device (NID) at the customer's location for the purpose of connecting the loop to the customer's inside wire.
- 2.4.2.6 BellSouth will make available the following UCL-Ds:
- 2.4.2.6.1 2-Wire UCL-D/short
- 2.4.2.6.2 2-Wire UCL-D/long

- 2.4.2.6.3 4-Wire UCL-D/short
- 2.4.2.6.4 4-Wire UCL-D/long

## 2.4.3 <u>Unbundled Copper Loop – Non-Designed (UCL-ND)</u>

- 2.4.3.1 The UCL–ND is provisioned as a dedicated 2-wire metallic transmission facility from BellSouth's Main Distribution Frame to a customer's premises (including the NID). The UCL-ND will be a "dry copper" facility in that it will not have any intervening equipment such as load coils, repeaters, or digital access main lines ("DAMLs"), and may have up to 6,000 feet of bridged tap between the end user's premises and the serving wire center. The UCL-ND typically will be 1300 Ohms resistance and in most cases will not exceed 18,000 feet in length, although the UCL-ND will not have a specific length limitation. For loops less than 18,000 feet and with less than 1300 Ohms resistance, the loop will provide a voice grade transmission channel suitable for loop start signaling and the transport of analog voice grade signals. The UCL-ND will not be designed and will not be provisioned with either a DLR or a test point.
- 2.4.3.2 The UCL-ND facilities may be mechanically assigned using BellSouth's assignment systems. Therefore, the Loop Make Up process is not required to order and provision the UCL-ND. However, Louisville Telephone can request Loop Make Up for which additional charges would apply.
- 2.4.3.3 At an additional charge, BellSouth also will make available Loop Testing so that Louisville Telephone may request further testing on the UCL-ND. Rates for Loop Testing are as set forth in Exhibit B of this Attachment.
- 2.4.3.4 UCL-ND loops are not intended to support any particular service and may be utilized by Louisville Telephone to provide a wide-range of telecommunications services so long as those services do not adversely affect BellSouth's network. The UCL-ND will include a Network Interface Device (NID) at the customer's location for the purpose of connecting the loop to the customer's inside wire.
- 2.4.3.5 Order Coordination (OC) will be provided as a chargeable option and may be utilized when the UCL-ND provisioning is associated with the reuse of BellSouth facilities. Order Coordination -Time Specific (OC-TS) does not apply to this product.
- 2.4.3.6 Louisville Telephone may use BellSouth's Unbundled Loop Modification (ULM) offering to remove bridge tap and/or load coils from any loop within the BellSouth network. Therefore, some loops that would not qualify as UCL-ND could be transformed into loops that do qualify, using the ULM process.

### 2.5 Unbundled Loop Modifications (Line Conditioning)

- 2.5.1 Line Conditioning is defined as the removal from the Loop of any devices that may diminish the capability of the Loop to deliver high-speed switched wireline telecommunications capability, including xDSL service. Such devices include, but are not limited to, load coils, bridged taps, low pass filters, and range extenders.
- 2.5.2 BellSouth shall condition Loops, as requested by Louisville Telephone, whether or not BellSouth offers advanced services to the End User on that Loop.
- 2.5.3 In some instances, Louisville Telephone will require access to a copper twisted pair loop unfettered by any intervening equipment (e.g., filters, load coils, range extenders, etc.), so that Louisville Telephone can use the loop for a variety of services by attaching appropriate terminal equipment at the ends. Louisville Telephone will determine the type of service that will be provided over the loop. BellSouth's Unbundled Loop Modifications (ULM) process will be used to determine the costs and feasibility of conditioning the loops as requested. Rates for ULM are as set forth in Exhibit B of this Attachment.
- 2.5.4 In those cases where Louisville Telephone has requested that BellSouth modify a Loop so that it no longer meets the technical parameters of the original Loop type (e.g., voice grade, ISDN, ADSL, etc.) the resulting modified Loop will be ordered and maintained as a UCL.
- 2.5.5 The Unbundled Loop Modifications (ULM) offering provides the following elements: 1) removal of devices on 2-wire or 4-wire Loops equal to or less than 18,000 feet; 2) removal of devices on 2-wire or 4-wire Loops longer than 18,000 feet; and 3) removal of bridged-taps on loops of any length.
- 2.5.6 Louisville Telephone shall request Loop make up information pursuant to this Attachment prior to submitting a service inquiry and/or a LSR for the Loop type that Louisville Telephone desires BellSouth to condition.

### 2.6 Loop Provisioning Involving Integrated Digital Loop Carriers

- 2.6.1 Where Louisville Telephone has requested an Unbundled Loop and BellSouth uses Integrated Digital Loop Carrier (IDLC) systems to provide the local service to the end user and BellSouth has a suitable alternate facility available, BellSouth will make such alternative facilities available to Louisville Telephone. If a suitable alternative facility is not available, then to the extent it is technically feasible, BellSouth will make alternative arrangements available to Louisville Telephone (e.g. hairpinning).
- 2.6.2 BellSouth will select one of the following arrangements:
  - 1. Roll the circuit(s) from the IDLC to any spare copper that exists to the customer premises.
  - 2. Roll the circuit(s) from the IDLC to an existing DLC that is not integrated.
  - 3. If capacity exists, provide "side-door" porting through the switch.

- 4. If capacity exists, provide "DACS-door" porting (if the IDLC routes through a DACS prior to integration into the switch).
- 2.6.3 Arrangements 3 and 4 above require the use of a designed circuit. Therefore, non-designed loops such as the SL1 voice grade and UCL-ND may not be ordered in these cases.
- 2.6.4 If no alternate facility is available, BellSouth will utilize its Special Construction (SC) process to determine the additional costs required to provision the loop facilities. Louisville Telephone will then have the option of paying the one-time SC rates to place the loop.

# 2.7 <u>Network Interface Device (NID)</u>

- 2.7.1 The NID is defined as any means of interconnection of end-user customer premises wiring to BellSouth's distribution plant, such as a cross-connect device used for that purpose. The NID is a single-line termination device or that portion of a multiple-line termination device required to terminate a single line or circuit at the premises. The NID features two independent chambers or divisions that separate the service provider's network from the end user's customer-premises wiring. Each chamber or division contains the appropriate connection points or posts to which the service provider and the end user each make their connections. The NID provides a protective ground connection and is capable of terminating cables such as twisted pair cable.
- 2.7.1.1 BellSouth shall permit Louisville Telephone to connect Louisville Telephone's Loop facilities the end-user's customer-premises wiring through the BellSouth NID or at any other technically feasible point.

### 2.7.2 Access to NID

- 2.7.2.1 Louisville Telephone may access the end user's customer-premises wiring by any of the following means and Louisville Telephone shall not disturb the existing form of electrical protection and shall maintain the physical integrity of the NID:
- 2.7.2.1.1 1) BellSouth shall allow Louisville Telephone to connect its loops directly to BellSouth's multi-line residential NID enclosures that have additional space and are not used by BellSouth or any other telecommunications carriers to provide service to the premises.
- 2.7.2.1.2 2) Where an adequate length of the end user's customer premises wiring is present and environmental conditions permit, either Party may remove the customer premises wiring from the other Party's NID and connect such wiring to that Party's own NID;
- 2.7.2.1.3 3) Enter the subscriber access chamber or dual chamber NID enclosures for the purpose of extending a connect divisioned or spliced jumper wire from the

customer premises wiring through a suitable "punch-out" hole of such NID enclosures; or

- 2.7.2.1.4 4) Request BellSouth to make other rearrangements to the end user customer premises wiring terminations or terminal enclosure on a time and materials cost basis.
- 2.7.2.2 In no case shall either Party remove or disconnect the other Party's loop facilities from either Party's NIDs, enclosures, or protectors unless the applicable Commission has expressly permitted the same and the disconnecting Party provides prior notice to the other Party. In such cases, it shall be the responsibility of the Party disconnecting loop facilities to leave undisturbed the existing form of electrical protection and to maintain the physical integrity of the NID. It will be Louisville Telephone's responsibility to ensure there is no safety hazard and will hold BellSouth harmless for any liability associated with the removal of the BellSouth loop from the BellSouth NID. Furthermore, it shall be the responsibility of the disconnecting Party, once the other Party's loop has been disconnected from the NID, to reconnect the disconnected loop to a nationally recognized testing laboratory listed station protector, which has been grounded as per Article 800 of the National Electrical Code. If no spare station protector exists in the NID, the disconnected loop must be appropriately cleared, capped and stored.
- 2.7.2.3 In no case shall either Party remove or disconnect ground wires from BellSouth's NIDs, enclosures, or protectors.
- 2.7.2.4 In no case shall either Party remove or disconnect NID modules, protectors, or terminals from BellSouth's NID enclosures.
- 2.7.2.5 Due to the wide variety of NID enclosures and outside plant environments, BellSouth will work with Louisville Telephone to develop specific procedures to establish the most effective means of implementing this section if the procedures set forth herein do not apply to the NID in question.
- 2.7.3 Technical Requirements
- 2.7.3.1 The NID shall provide an accessible point of interconnection and shall maintain a connection to ground.
- 2.7.3.2 If an existing NID is accessed, it shall be capable of transferring electrical analog or digital signals between the end user's customer premises and the Distribution Media and/or cross connect to Louisville Telephone's NID.
- 2.7.3.3 Existing BellSouth NIDS will be provided in "as is" condition. Louisville Telephone may request BellSouth do additional work to the NID on a time and material basis. When Louisville Telephone deploys its own local loops with respect to multiple-line termination devices, Louisville Telephone shall specify the quantity of NIDs connections that it requires within such device.

## 2.8 **Sub-loop Elements**

2.8.1 Where facilities permit, BellSouth shall offer access to its Unbundled Sub-Loop (USL) and Unbundled Sub-loop Concentration (USLC) System.

### 2.8.2 **Unbundled Sub-Loop Distribution**

2.8.2.1 The unbundled sub-loop distribution facility is a dedicated transmission facility that BellSouth provides from an end user's point of demarcation to a BellSouth crossconnect device. The BellSouth cross-connect device may be located within a remote terminal (RT) or a stand-alone cross-box in the field or in the equipment room of a building. The unbundled sub-loop distribution media is a copper twisted pair that can be provisioned as a 2 Wire or 4 Wire facility. BellSouth will make the following available sub-loop distribution offerings where facilities permit:

Unbundled Sub-Loop Distribution – Voice Grade
Unbundled Copper Sub-Loop
Unbundled Sub-Loop Distribution – Intrabuilding Network Cable (aka riser cable)

- 2.8.2.2 Unbundled Sub-Loop Distribution Voice Grade (USLD-VG) is a sub-loop facility from the cross-box in the field up to and including the point of demarcation, at the end user's premises and may have load coils.
- 2.8.2.3 Unbundled Copper Sub-Loop (UCSL) is a copper facility of any length provided from the cross-box in the field up to and including the end-user's point of demarcation. If available, this facility will not have any intervening equipment such as load coils between the end-user and the cross-box.
- 2.8.2.4 If Louisville Telephone requests a UCSL and it is not available, Louisville Telephone may request the Sub-Loop facility be modified pursuant to the ULM process request to remove load coils and/or bridged taps. If load coils and/or bridged taps are removed, the facility will be classified as a UCSL.
- 2.8.2.5 Unbundled Sub-Loop Distribution Intrabuilding Network Cable (USLD-INC) is the distribution facility inside a building or between buildings on the same continuous property which is not separated by a public street or road. USLD-INC includes the facility from the cross-connect device in the building equipment room up to and including the point of demarcation, at the end user's premises.
- 2.8.2.6 BellSouth will install a cross connect panel in the building equipment room for the purpose of accessing USLD-INC pairs from a building equipment room. The cross-connect panel will function as a single point of interconnection (SPOI) for USLD-INC and will be accessible by multiple carriers as space permits. BellSouth will place cross-connect blocks in 25-pair increments for Louisville Telephone's use on this cross-connect panel. Louisville Telephone will be responsible for connecting its facilities to the 25-pair cross-connect block(s).

- 2.8.2.7 Unbundled Sub-Loop distribution facilities shall support functions associated with provisioning, maintenance and testing of the Unbundled Sub-Loop. For access to Voice Grade USLD and UCSL, Louisville Telephone shall install a cable to the BellSouth cross-box pursuant to the terms and conditions for physical collocation for remote sites set forth in this Agreement. This cable would be connected by a BellSouth technician within the BellSouth cross-box during the set-up process. Louisville Telephone's cable pairs can then be connected to BellSouth's USL within the BellSouth cross-box by the BellSouth technician.
- 2.8.2.8 Through the Service Inquiry (SI) process, BellSouth will determine whether access to Unbundled Sub-Loops at the location requested by Louisville Telephone is technically feasible and whether sufficient capacity exists in the cross-box. If existing capacity is sufficient to meet Louisville Telephone's request, then BellSouth will perform the site set-up as described in Section 2.8.2.9. If any work must be done to modify existing BellSouth facilities or add new facilities (other than adding the cross-connect panel in a building equipment room as noted in Section 2.8.2.9) to accommodate Louisville Telephone's request for Unbundled Sub-Loops, Louisville Telephone may request BellSouth's Special Construction (SC) process to determine additional costs required to provision the Unbundled Sub-Loops. Louisville Telephone will have the option to proceed under the SC process to modify the BellSouth facilities.
- 2.8.2.9 The site set-up must be completed before Louisville Telephone can order sub-loop pairs. For the site set-up in a BellSouth cross-connect box in the field, BellSouth will perform the necessary work to splice Louisville Telephone's cable into the cross-connect box. For the site set-up inside a building equipment room, BellSouth will perform the necessary work to install the cross-connect panel and the connecting block(s) that will be used to provide access to the requested USLs.
- 2.8.2.10 Once the site set-up is complete, Louisville Telephone will request sub-loop pairs through submission of a Local Service Request (LSR) form to the Local Carrier Service Center (LCSC). Order Coordination is required with USL pair provisioning when Louisville Telephone requests reuse of an existing facility and is in addition to the USL pair rate. For expedite requests by Louisville Telephone for sub-loop pairs, expedite charges will apply for intervals less than 5 days.
- 2.8.2.11 Unbundled Sub-Loops will be provided in accordance with technical reference TR73600.

### 2.8.3 Unbundled Network Terminating Wire (UNTW)

2.8.3.1 Unbundled Network Terminating Wire (UNTW) is unshielded twisted copper wiring that is used to extend circuits from an intra-building network cable terminal or from a building entrance terminal to an individual customer's point of demarcation. It is the final portion of the Loop which, in multi-subscriber

configurations, represents the point at which the network branches out to serve individual subscribers.

- 2.8.3.2 This element will be provided in Multi-Dwelling Units (MDUs) and/or Multi-Tenants Units (MTUs) where BellSouth owns wiring all the way to the end-users premises. BellSouth will not provide this element in those locations where the property owner provides its own wiring to the end-user's premises, where a third party owns the wiring to the end-user's premises or where the property owner will not allow BellSouth to place its facilities to the end user.
- 2.8.3.3 Requirements
- 2.8.3.3.1 On a multi-unit premises, upon request of the other Party ("Requesting Party"), the Party owning the network terminating wire will provide access to UNTW pairs on an Access Terminal that is suitable for use by multiple carriers at each Garden Terminal or Wiring Closet.
- 2.8.3.3.2 The Provisioning Party shall not be required to install new or additional NTW beyond existing NTW to provision the services of the Requesting Party.
- 2.8.3.3.3 Upon receipt of the UNTW Service Inquiry (SI) requesting access to the Provisioning Party's UNTW pairs at a multi-unit premises, representatives of both Parties will participate in a meeting at the site of the requested access. The purpose of the site visit will include discussion of the procedures for installation and location of the Access Terminals. By request of the Requesting Party, an Access Terminal will be installed either adjacent to each Provisioning Party's Garden Terminal or inside each Wiring Closet. Requesting Party will deliver and connect its central office facilities to the UNTW pairs within the Access Terminal. Requesting Party may access any available pair on an Access Terminal. A pair is available when a pair is not being utilized to provide service or where the end user has requested a change in its local service provider to the Requesting Party. Prior to connecting Requesting Party's service on a pair previously used by Provisioning Party, Requesting Party is responsible for ensuring the end-user is no longer using Provisioning Party's service or another CLEC's service before accessing UNTW pairs.
- 2.8.3.3.4 Access Terminal installation intervals will be established on an individual case basis.
- 2.8.3.3.5 Requesting Party is responsible for obtaining the property owner's permission for Provisioning Party to install an Access Terminal(s) on behalf of the Requesting Party. The submission of the SI by the Requesting Party will serve as certification by the Requesting Party that such permission has been obtained. If the property owner objects to Access Terminal installations that are in progress or subsequent to completion and demands removal of Access Terminals, Requesting Party will be

responsible for costs associated with removing Access Terminals and restoring property to its original state prior to Access Terminals being installed.

- 2.8.3.3.6 The Requesting Party shall indemnify and hold harmless the Provisioning Party against any claims of any kind that may arise out of the Requesting Party's failure to obtain the property owner's permission. Requesting Party will be billed for non-recurring and recurring charges for accessing UNTW pairs at the time the Requesting Party activates the pair(s). The Requesting Party will notify the Provisioning Party each time it activates UNTW pairs using the LSR form.
- 2.8.3.3.7 Requesting Party will isolate and report troubles in the manner specified by the Provisioning Party. Requesting Party must tag the UNTW pair that requires repair. If Provisioning Party dispatches a technician on a reported trouble call and no UNTW trouble is found, Provisioning Party will charge Requesting Party for time spent on the dispatch and testing the UNTW pair(s).
- 2.8.3.3.8 If Requesting Party initiates the Access Terminal installation and the Requesting Party has not activated at least one pair on the Access Terminal installed pursuant to Requesting Party's request for an Access Terminal within 6 months of installation of the Access Terminal, Provisioning Party will bill Requesting Party a non-recurring charge equal to the actual cost of provisioning the Access Terminal.
- 2.8.3.3.9 If Provisioning Party determines that Requesting Party is using the UNTW pairs without reporting the activation of the pairs, the following charges shall apply:
- 2.8.3.3.9.1 If Requesting Party issued a LSR to disconnect an end-user from Provisioning Party in order to use a UNTW pair, Requesting Party will be billed for the use of the pair back to the disconnect order date.
- 2.8.3.3.9.2 If Requesting Party activated a UNTW pair on which Provisioning Party was not previously providing service, Requesting Party will be billed for the use of that pair back to the date the end-user began receiving service using that pair. Upon request, Requesting Party will provide copies of its billing record to substantiate such date. If Requesting Party fails to provide such records, then Provisioning Party will bill the Requesting Party back to the date of the Access Terminal installation.

## 2.8.4 <u>Unbundled Sub-Loop Feeder</u>

- 2.8.4.1 Unbundled Sub-Loop Feeder (USLF) provides connectivity between BellSouth's central office and cross-box (or other access point) that serves an end user location.
- 2.8.4.2 USLF utilized for voice traffic can be configured as 2-wire voice (USLF-2W/V) or 4-wire voice (USLF-4W/V).

- 2.8.4.3 USLF utilized for digital traffic can be configured as 2-wire ISDN (USLF-2W/I); 2-wire Copper (USLF-2W/C); 4-wire Copper (USLF-4W/C); 4-wire DS0 level loop (USLF-4W/D0); or 4-wire DS1 and ISDN (USLF-4W/DI).
- 2.8.4.4 USLF will provide access to both the equipment and the features in the BellSouth central office and BellSouth cross box necessary to provide a 2W or 4W communications pathway from the BellSouth central office to the BellSouth cross-box. This element will allow for the connection of Louisville Telephone's loop distribution elements onto BellSouth's feeder system.

## 2.8.4.5 Requirements

- 2.8.4.5.1 Louisville Telephone will extend a compatible cable to BellSouth's cross-box. BellSouth will connect the cable to a panel inside the BellSouth cross-box to the requested level of feeder element. In those cases when there is no room in the BellSouth cross-box to accommodate the additional cross-connect panels mentioned above, BellSouth will utilize its Special Construction process to determine the costs to provide the sub-loop feeder element to Louisville Telephone. Louisville Telephone will then have the option of paying the special construction charges or canceling the order.
- 2.8.4.5.2 USLF will be a designed circuit and BellSouth will provide a Design Layout Record (DLR) for this element.
- 2.8.4.5.3 BellSouth will provide USLF elements in accordance with applicable industry standards for these types of facilities. Where industry standards do not exist, BellSouth's TR73600 will be used to determine performance parameters.
- 2.8.4.6 Unbundled Sub-Loop Feeder (USLF DS3 and above)
- 2.8.4.6.1 USLF DS3 and above provides connectivity between a BellSouth Serving Wire Center (SWC) and the Remote Terminal (RT) associated with that SWC that serves an end user location.
- 2.8.4.6.2 The sub-loop feeder is intended to be utilized for voice traffic and digital traffic. It can be configured at DS3, STS-1, OC-3, OC-12, or OC-48 transmission capacities.
- 2.8.4.6.3 The OC-48 Sub-Loop Feeder will consist of four (4) OC12 interfaces.
- 2.8.4.6.4 Both 2-fiber and 4-fiber-protect applications will be supported for OC-3 level and higher.
- 2.8.4.7 Requirements
- 2.8.4.7.1 Access in the SWC and RT will be via a Collocation cross-connect.

- 2.8.4.7.2 USLF DS3 and above will be a designed circuit. BellSouth will provide a Design Layout Record (DLR) for this network element.
- 2.8.4.7.3 Rates. Rates for these services are as set forth in Exhibit B of this Attachment. Mileage is based on airline miles.
- 2.8.4.7.4 BellSouth will provide USLF DS3 and above elements in accordance with applicable industry standards.

# 2.8.5 <u>Unbundled Loop Concentration (ULC)</u>

- 2.8.5.1 BellSouth will provide to Louisville Telephone Unbundled Loop Concentration (ULC). Loop concentration systems in the central office concentrate the signals transmitted over local loops onto a digital loop carrier system. The concentration device is placed inside a BellSouth central office. BellSouth will offer ULC with a TR008 interface or a TR303 interface.
- 2.8.5.2 ULC will be offered in two system options. System A will allow up to 96
  BellSouth loops to be concentrated onto two or more DS1s. The high-speed
  connection from the concentrator will be at the electrical DS1 level and will
  connect to Louisville Telephone at Louisville Telephone's collocation site. System
  B will allow up to 192 BellSouth loops to be concentrated onto 4 or more DS1s.
  System A may be upgraded to a System B. A minimum of two DS1s is required
  for each system (i.e., System A requires two DS1s and System B would require an
  additional two DS1s or four in total). All DS1 interfaces will terminate to
  Louisville Telephone's collocation space. ULC service is offered with
  concentration (2 DS1s for 96 channels) or without concentration (4 DS1s for 96
  channels) and with or without protection. A Loop Interface element will be
  required for each loop that is terminated onto the ULC system.

## 2.8.6 <u>Unbundled Sub-Loop Concentration (USLC)</u>

- 2.8.6.1 Where facilities permit, Louisville Telephone may concentrate its sub-loops onto multiple DS1s back to the BellSouth Central Office.
- USLC, using the Lucent Series 5 equipment, will be offered in two system options. System A will allow up to 96 of Louisville Telephone's sub-loops to be concentrated onto two or more DS1s. System B will allow an additional 96 of Louisville Telephone's sub-loops to be concentrated onto two or more additional DS1s. One System A may be supplemented with one System B and they both must be physically located in a single Series 5 dual channel bank. A minimum of two DS1s is required for each system (i.e., System A requires two DS1s and System B would require an additional two DS1s or four in total). The DS1 level facility that connects the Remote Terminal site with the serving wire center is known as a Feeder Interface. All DS1 Feeder Interfaces will terminate to Louisville Telephone's demarcation point associated with Louisville Telephone's

collocation space within the SWC that serves the remote terminal (RT). USLC service is offered with or without concentration and with or without a protection DS1.

2.8.6.3 Louisville Telephone is required to deliver its sub-loops to its own cross-box, RT, or other similar device and deliver a single cable to the BellSouth RT. This cable shall be connected, by a BellSouth technician, to a cross-connect panel within the BellSouth RT/cross-box and shall allow Louisville Telephone's sub-loops to be placed on the USLC and transported to Louisville Telephone's collocation space at a DS1 level.

# 2.8.7 **Dark Fiber Loop**

- 2.8.7.1 Dark Fiber Loop is an unused optical transmission facility without attached signal regeneration, multiplexing, aggregation or other electronics that connects two points within BellSouth's network. Dark Fiber Loops may be strands of optical fiber existing in aerial or underground structure. BellSouth will not provide line terminating elements, regeneration or other electronics necessary for Louisville Telephone to utilize Dark Fiber Loops.
- 2.8.7.2 A Dark Fiber Loop is a point to point arrangement from an end user's premises connected via a cross connect to the demarcation point associated with Louisville Telephone's collocation space in the end user's serving wire center.
- 2.8.7.3 Dark Fiber Loop rates are differentiated between Local Channel, Interoffice Channel and Local Loop.

### 2.8.7.4 Requirements

- 2.8.7.4.1 BellSouth shall make available Dark Fiber Loop where it exists in BellSouth's network and where, as a result of future building or deployment, it becomes available. Dark Fiber Loop will not be deemed available if: (1) it is used by BellSouth for maintenance and repair purposes; (2) it is designated for use pursuant to a firm order placed by another customer; (3) it is restricted for use by all carriers, including BellSouth, because of transmission problems or because it is scheduled for removal due to documented changes to roads and infrastructure; or (4) BellSouth has plans to use the fiber within a two-year planning period. BellSouth is not required to place the fiber for Dark Fiber Loop if none is available.
- 2.8.7.4.2 If the requested Dark Fiber Loop has any lightwave repeater equipment interspliced to it, BellSouth will remove such equipment at Louisville Telephone's request subject to time and materials charges.
- 2.8.7.4.3 Louisville Telephone is solely responsible for testing the quality of the Dark Fiber to determine its usability and performance specifications.

- 2.8.7.4.4 BellSouth shall use its commercially reasonable efforts to provide to Louisville Telephone information regarding the location, availability and performance of Dark Fiber Loop within ten (10) business days after receiving a Service Inquiry ("SI") from Louisville Telephone.
- 2.8.7.4.5 If the requested Dark Fiber Loop is available, BellSouth shall use commercially reasonable efforts to provision the Dark Fiber Loop to Louisville Telephone within twenty (20) business days after Louisville Telephone submits a valid, error free LSR. Provisioning includes identification of appropriate connection points (e.g., Light Guide Interconnection (LGX) or splice points) to enable Louisville Telephone to connect or splice Louisville Telephone provided transmission media (e.g., optical fiber) or equipment to the Dark Fiber Loop.

## 2.9 **Loop Makeup (LMU)**

- 2.9.1 Description of Service
- 2.9.1.1 BellSouth shall make available to Louisville Telephone (LMU) information so that Louisville Telephone can make an independent judgment about whether the Loop is capable of supporting the advanced services equipment Louisville Telephone intends to install and the services Louisville Telephone wishes to provide. This section addresses LMU as a preordering transaction, distinct from Louisville Telephone ordering any other service(s). Loop Makeup Service Inquiries (LMUSI) for preordering loop makeup are likewise unique from other preordering functions with associated service inquiries (SI) as described in this Agreement.
- 2.9.1.2 BellSouth will provide Louisville Telephone LMU information consisting of the composition of the loop material (copper/fiber); the existence, location and type of equipment on the Loop, including but not limited to digital loop carrier or other remote concentration devices, feeder/distribution interfaces, bridged taps, load coils, pair-gain devices; the loop length; the wire gauge and electrical parameters.
- 2.9.1.3 BellSouth's LMU information is provided to Louisville Telephone as it exists either in BellSouth's databases or in its hard copy facility records. BellSouth does not guarantee accuracy or reliability of the LMU information provided.
- 2.9.1.4 Louisville Telephone may choose to use equipment that it deems will enable it to provide a certain type and level of service over a particular BellSouth Loop. The determination shall be made solely by Louisville Telephone and BellSouth shall not be liable in any way for the performance of the advanced data services provisioned over said Loop. The specific Loop type (ADSL, HDSL, or otherwise) ordered on the LSR must match the LMU of the loop reserved taking into consideration any requisite line conditioning. The LMU data is provided for informational purposes only and does not guarantee Louisville Telephone's ability to provide advanced data services over the ordered loop type. Further, if Louisville Telephone orders loops that are not intended to support advanced services (such as UV-SL1, UV-

SL2, or ISDN compatible loops) and that are not inventoried as advanced services loops, the LMU information for such loops is subject to change at any time due to modifications and/or upgrades to BellSouth's network. Louisville Telephone is fully responsible for any of its service configurations that may differ from BellSouth's technical standard for the loop type ordered.

# 2.9.2 <u>Submitting Loop Makeup Service Inquiries</u>

- 2.9.2.1 Louisville Telephone may obtain LMU information by submitting a LMU Service Inquiry (LMUSI) mechanically or manually. Mechanized LMUSIs should be submitted through BellSouth's Operational Support Systems interfaces. After obtaining the Loop information from the mechanized LMUSI process, if Louisville Telephone needs further loop information in order to determine loop service capability, Louisville Telephone may initiate a separate Manual Service Inquiry for a separate nonrecurring charge as set forth in Exhibit B of this Attachment.
- 2.9.2.2 Manual LMUSIs shall be submitted by electronic mail to BellSouth's Complex Resale Support Group (CRSG)/Account Team utilizing the Preordering Loop Makeup Service Inquiry form. The service interval for the return of a Loop Makeup Manual Service Inquiry is three business days. Manual LMUSIs are not subject to expedite requests. This service interval is distinct from the interval applied to the subsequent service order.

## 2.9.3 **Loop Reservations**

- 2.9.3.1 For a Mechanized LMUSI, Louisville Telephone may reserve up to ten Loop facilities. For a Manual LMUSI, Louisville Telephone may reserve up to three Loop facilities.
- 2.9.3.2 Louisville Telephone may reserve facilities for up to four (4) business days for each facility requested on a LMUSI from the time the LMU information is returned to Louisville Telephone. During and prior to Louisville Telephone placing an LSR, the reserved facilities are rendered unavailable to other customers, including BellSouth. If Louisville Telephone does not submit an LSR for a UNE service on a reserved facility within the four-day reservation timeframe, the reservation of that spare facility will become invalid and the facility will be released.
- 2.9.3.3 Charges for preordering LMUSI are separate from any charges associated with ordering other services from BellSouth.

### 2.9.4 Ordering of Other UNE Services

2.9.4.1 All LSRs issued for reserved facilities shall reference the facility reservation number as provided by BellSouth. Louisville Telephone will not be billed any additional LMU charges for the loop ordered on such LSR. If, however, Louisville Telephone does not reserve facilities upon an initial LMUSI, Louisville

Telephone's placement of an order for an advanced data service type facility will incur the appropriate billing charges to include service inquiry and reservation per Exhibit B of this Attachment.

2.9.4.2 Where Louisville Telephone has reserved multiple Loop facilities on a single reservation, Louisville Telephone may not specify which facility shall be provisioned when submitting the LSR. For those occasions, BellSouth will assign to Louisville Telephone, subject to availability, a facility that meets the BellSouth technical standards of the BellSouth type Loop as ordered by Louisville Telephone. If the ordered Loop type is not available, Louisville Telephone may utilize the Unbundled Loop Modification process or the Special Construction process, as applicable, to obtain the Loop type ordered.

# 3 High Frequency Spectrum Network Element

- 3.1 General
- 3.1.1 BellSouth shall provide Louisville Telephone access to the high frequency spectrum of the local loop as an unbundled network element only where BellSouth is the voice service provider to the end user at the rates set forth in this Attachment.
- 3.1.2 The High Frequency Spectrum is defined as the frequency range above the voiceband on a copper loop facility carrying analog circuit-switched voiceband transmissions. Access to the High Frequency Spectrum is intended to allow Louisville Telephone the ability to provide Digital Subscriber Line ("xDSL") data services to the end user for which BellSouth provides voice services. The High Frequency Spectrum shall be available for any version of xDSL complying with Spectrum Management Class 5 of ANSI T1.417, American National Standard for Telecommunications, Spectrum Management for Loop Transmission Systems. BellSouth will continue to have access to the low frequency portion of the loop spectrum (from 300 Hertz to at least 3000 Hertz, and potentially up to 3400 Hertz, depending on equipment and facilities) for the purposes of providing voice service. Louisville Telephone shall only use xDSL technology that is within the PSD mask for Spectrum Management Class 5 as found in the above-mentioned document.
- 3.1.3 Access to the High Frequency Spectrum requires an unloaded, 2-wire copper Loop. An unloaded Loop is a copper Loop with no load coils, low-pass filters, range extenders, DAMLs, or similar devices and minimal bridged taps consistent with ANSI T1.413 and T1.601.
- 3.1.4 BellSouth will provide Loop Modification to Louisville Telephone on an existing Loop in accordance with procedures developed in the Line Sharing Collaborative. High Frequency Spectrum (Central Office Based) Unbundled Loop Modification is a separate distinct service from Unbundled Loop Modification set forth in Section

2.5 of this Attachment. Procedures for High Frequency Spectrum (Central Office Based) Unbundled Loop Modification were developed in the Line Sharing Collaborative and may be found posted to the web at <a href="http://www.interconnection.bellsouth.com/html/unes.html">http://www.interconnection.bellsouth.com/html/unes.html</a>. Nonrecurring rates for this UNE offering may be found in Exhibit B of this Attachment. BellSouth is not required to modify a Loop for access to the High Frequency spectrum if modification of that Loop significantly degrades BellSouth's voice service. If Louisville Telephone requests that BellSouth modify a Loop longer than 18,000 ft. and such modification significantly degrades the voice services on the Loop, Louisville Telephone shall pay for the Loop to be restored to its original state.

# 3.2 <u>Provisioning of High Frequency Spectrum and Splitter Space</u>

- 3.2.1 BellSouth will provide Louisville Telephone with access to the High Frequency Spectrum as follows:
- 3.2.1.1 To order High Frequency Spectrum on a particular Loop, Louisville Telephone must have a Digital Subscriber Line Access Multiplexer (DSLAM) collocated in the central office that serves the end-user of such Loop.
- 3.2.1.2 Louisville Telephone may provide its own splitters or may order splitters in a central office once it has installed its DSLAM in that central office. BellSouth will install splitters within thirty-six (36) calendar days of Louisville Telephone's submission of an error free Line Splitter Ordering Document ("LSOD") to the BellSouth Complex Resale Support Group.
- 3.2.1.3 Once a splitter is installed on behalf of Louisville Telephone in a central office in which Louisville Telephone is located, Louisville Telephone shall be entitled to order the High Frequency Spectrum on lines served out of that central office. BellSouth will bill and Louisville Telephone shall pay the electronic or manual ordering charges as applicable when Louisville Telephone orders High Frequency Spectrum for end-user service.
- 3.2.1.4 BellSouth will select, purchase, install, and maintain a central office POTS splitter and provide Louisville Telephone access to data ports on the splitter. The splitter will route the High Frequency Spectrum on the circuit to Louisville Telephone's xDSL equipment in Louisville Telephone's collocation space. At least 30 days before making a change in splitter suppliers, BellSouth will provide Louisville Telephone with a carrier notification letter, informing Louisville Telephone of change. Louisville Telephone shall purchase ports on the splitter in increments of 8 or 24 ports.
- 3.2.1.5 BellSouth will install the splitter in (i) a common area close to Louisville Telephone's collocation area, if possible; or (ii) in a BellSouth relay rack as close to Louisville Telephone's DS0 termination point as possible. Louisville Telephone shall have access to the splitter for test purposes, regardless of where the splitter is

placed in the BellSouth premises. For purposes of this section, a common area is defined as an area in the central office in which both Parties have access to a common test access point. A Termination Point is defined as the point of termination for Louisville Telephone on the toll main distributing frame in the central office and is not the demarcation point set forth in Attachment 4 of this Agreement. BellSouth will cross-connect the splitter data ports to a specified Louisville Telephone DS0 at such time that a Louisville Telephone end user's service is established.

- 3.2.1.6 Louisville Telephone may at its option purchase, install and maintain central office POTS splitters in its collocation arrangements. Louisville Telephone may use such splitters for access to its customers and to provide digital line subscriber services to its customers using the High Frequency Spectrum. Existing Collocation rules and procedures shall apply.
- 3.2.1.7 Any splitters installed by Louisville Telephone in its collocation arrangement shall comply with ANSI T1.413, Annex E, or any future ANSI splitter Standards. Louisville Telephone may install any splitters that BellSouth deploys or permits to be deployed for itself or any BellSouth affiliate.
- 3.2.1.8 The High Frequency Spectrum shall only be available on Loops on which BellSouth is also providing, and continues to provide, analog voice service directly to the end user. In the event the end-user terminates its BellSouth provided voice service for any reason, or in the event BellSouth disconnects the end user's voice service pursuant to its tariffs or applicable law, and Louisville Telephone desires to continue providing xDSL service on such Loop, Louisville Telephone shall be required to purchase a full stand-alone Loop unbundled network element. To the extent commercially practicable, BellSouth shall give Louisville Telephone notice in a reasonable time prior to disconnect, which notice shall give Louisville Telephone an adequate opportunity to notify BellSouth of its intent to purchase such Loop. In those cases in which BellSouth no longer provides voice service to the end user and Louisville Telephone purchases the full stand-alone Loop, Louisville Telephone may elect the type of loop it will purchase. Louisville Telephone will pay the appropriate recurring and non-recurring rates for such Loop as set forth in Exhibit B to this Attachment. In the event Louisville Telephone purchases a voice grade Loop, Louisville Telephone acknowledges that such Loop may not remain xDSL compatible.
- 3.2.1.9 Only one competitive local exchange carrier shall be permitted access to the High Frequency Spectrum of any particular loop.

# 3.2.2 **Ordering**

3.2.2.1 Louisville Telephone shall use BellSouth's Line Splitter Ordering Document ("LSOD") to order splitters from BellSouth and to activate and deactivate DS0

Collocation Connecting Facility Assignments (CFA) for use with High Frequency Spectrum.

- 3.2.2.2 BellSouth will provide Louisville Telephone the Local Service Request ("LSR") format to be used when ordering the High Frequency Spectrum.
- 3.2.2.2.1 BellSouth will provision High Frequency Spectrum in compliance with BellSouth's Products and Services Interval Guide available at the website at http://www.interconnection.bellsouth.com.
- 3.2.2.2.2 BellSouth will provide Louisville Telephone access to Preordering Loop Makeup (LMU), in accordance with the terms of this Agreement. BellSouth shall bill and Louisville Telephone shall pay the rates for such services, as described in Exhibit B.
- 3.2.2.2.3 BellSouth shall test the data portion of the loop to ensure the continuity of the wiring for Louisville Telephone's data.

# 3.2.3 **Maintenance and Repair**

- 3.2.3.1 Louisville Telephone shall have access for repair and maintenance purposes, to any loop for which it has access to the High Frequency Spectrum. If Louisville Telephone is using a BellSouth owned splitter, Louisville Telephone may access the loop at the point where the combined voice and data signal exits the central office splitter via a bantam test jack. If Louisville Telephone provides its own splitter, it may test from the collocation space or the Termination Point.
- 3.2.3.2 BellSouth will be responsible for repairing voice services and the physical line between the network interface device at the customer's premises and the Termination Point. Louisville Telephone will be responsible for repairing data services. Each Party will be responsible for maintaining its own equipment.
- 3.2.3.3 Louisville Telephone shall inform its end users to direct data problems to Louisville Telephone, unless both voice and data services are impaired, in which event the end users should call BellSouth.
- 3.2.3.4 Once a Party has isolated a trouble to the other Party's portion of the loop, the Party isolating the trouble shall notify the end user that the trouble is on the other Party's portion of the Loop.
- 3.2.3.5 Notwithstanding anything else to the contrary in this Agreement, when BellSouth receives a voice trouble and isolates the trouble to the physical collocation arrangement belonging to Louisville Telephone, BellSouth will notify Louisville Telephone. Louisville Telephone will provide no more than two (2) verbal connecting facility assignments (CFA) pair changes to BellSouth in an attempt to resolve the voice trouble. In the event a CFA pair change resolves the voice trouble, Louisville Telephone will provide BellSouth an LSR with the new CFA

pair information within 24 hours. If the owner of the collocation space fails to resolve the trouble by providing BellSouth with the verbal CFA pair changes, BellSouth may discontinue Louisville Telephone's access to the High Frequency Spectrum on such loop. BellSouth will not be responsible for any loss of data as a result of this action.

## 3.2.4 Line Splitting.

## 3.2.4.1 **General**

- 3.2.4.2 Line Splitting allows a provider of data services (a "Data LEC") and a provider of voice services (a "Voice CLEC") to deliver voice and data service to end users over the same loop. The Voice CLEC and Data LEC may be the same or different carriers. Louisville Telephone shall provide BellSouth with a signed Letter of Authorization ("LOA") between it and the Data LEC or Voice CLEC with which it desires to provision Line Splitting services.
- 3.2.4.3 The splitter may be provided by the Data LEC, Voice CLEC or BellSouth. When Louisville Telephone or its authorized agent owns the splitter, Line Splitting requires the following: a non-designed analog loop from the serving wire center to the network interface device (NID) at the end user's location; a collocation cross connection connecting the loop to the collocation space; a second collocation cross connection from the collocation space connected to a voice port; and a splitter. The loop and port cannot be a loop and port combination (i.e. UNE-P), but must be individual stand-alone network elements. When BellSouth owns the splitter, Line Splitting requires the following: a non designed analog loop from the serving wire center to the network interface device (NID) at the end user's location with CFA and splitter port assignments, and a collocation cross connection from the collocation space connected to a voice port.
- 3.2.4.4 An unloaded 2-wire copper loop must serve the end user. The meet point for the Voice CLEC and the Data LEC is the point of termination on the MDF for the Data LEC's cable and pairs.
- 3.2.4.5 End Users currently receiving voice service from a Voice CLEC through a UNE platform (UNE-P) may be converted to Line Splitting arrangements by Louisville Telephone or its authorized agent ordering Line Splitting Service. If the CLEC wishes to provide the splitter, the UNE-P arrangement will be converted to a stand-alone UNE loop, a UNE port and two collocation cross connects. If BellSouth owns the splitter, the UNE-P arrangement will be converted to a stand-alone UNE loop, port, and one collocation cross connection.
- 3.2.4.6 When end users using High Frequency Spectrum CO Based line sharing service convert to Line Splitting, BellSouth will discontinue billing for the upper spectrum. BellSouth will continue to bill the Data LEC for all associated splitter charges if

the Data LEC continues to use a BellSouth splitter. It is the responsibility of Louisville Telephone or its authorized agent to determine if the loop is compatible for Line Splitting Service. Louisville Telephone or its authorized agent may use the existing loop unless it is not compatible with the Data LEC's data service and < customer\_name> or its authorized agent submits an LSR to BellSouth to change the loop.

3.2.4.7 The foregoing procedures are applicable to migration to Line Splitting Service from a UNE-P arrangement. Where a UNE-P arrangement does not already exist, BellSouth will work cooperatively with CLECs to develop methods and procedures to develop a process whereby a Voice CLEC and a Data LEC may provide services over the same loop.

## **3.2.4.8 Ordering**

- 3.2.4.9 Louisville Telephone shall use BellSouth's Line Splitter Ordering Document ("LSOD") to order splitters from BellSouth and to activate and deactivate DS0 Collocation Connecting Facility Assignments (CFA) for use with Line Splitting.
- 3.2.4.10 BellSouth shall provide Louisville Telephone the Local Service Request ("LSR") format to be used when ordering Line Splitting service.
- 3.2.4.11 BellSouth will provision Line Splitting service in compliance with BellSouth's Products and Services Interval Guide available at the website at http://www.interconnection.bellsouth.com.
- 3.2.4.12 BellSouth will provide Louisville Telephone access to Preordering Loop Makeup (LMU) in accordance with the terms of this Agreement. BellSouth shall bill and Louisville Telephone shall pay the rates for such services as described in Exhibit B.
- 3.2.4.13 BellSouth will provide loop modification to Louisville Telephone on an existing loop in accordance with procedures developed in the Line Sharing Collaborative. High Frequency Spectrum (CO Based) Unbundled Loop Modification is a separate distinct service from Unbundled Loop Modification set forth in Section 2.5 of this Attachment. Procedures for High Frequency Spectrum (CO Based) Unbundled Loop Modification may be found on the web at: HTTP://www.interconnection.bellsouth.com/html/unes.html. Nonrecurring rates for this UNE offering may be found in Exhibit B of this Attachment.

#### **3.2.4.14 Maintenance**

3.2.4.15 BellSouth will be responsible for repairing voice services and the physical line between the network interface device at the customer's premises and the Termination Point. Louisville Telephone will be responsible for repairing data services. Each Party will be responsible for maintaining its own equipment.

- 3.2.4.16 Louisville Telephone shall inform its end users to direct data problems to Louisville Telephone, unless both voice and data services are impaired, in which event the end users should call BellSouth.
- 3.2.4.17 Once a Party has isolated a trouble to the other Party's portion of the loop, the Party isolating the trouble shall notify the end user that the trouble is on the other Party's portion of the Loop.
- 3.2.4.18 When BellSouth receives a voice trouble and isolates the trouble to the physical collocation arrangement belonging to owner of the collocation space, BellSouth will notify the owner of the collocation space. The owner of the collocation space will provide no more than two (2) verbal CFA pair changes to BellSouth in an attempt to resolve the voice trouble. In the event the CFA pair is changed, the owner of the collocation space will provide BellSouth an LSR with the new CFA pair information within 24 hours. If the owner of the collocation space fails to resolve the trouble by providing BellSouth with the verbal CFA pair changes, BellSouth may discontinue the owner of the collocation space access to the High Frequency Spectrum on such loop.
- 3.2.4.19 If Louisville Telephone is not the data provider, Louisville Telephone shall indemnify, defend and hold harmless BellSouth from and against any claims, losses, actions, causes of action, suits, demands, damages, injury, and costs including reasonable attorney fees which arise out of actions related to the data provider.

# 3.2.5 Remote Site High Frequency Spectrum

3.2.6 Remote Site Line Sharing is being developed by the Line Sharing Collaborative, as described on the BellSouth website at <a href="www.interconnection.BellSouth.com">www.interconnection.BellSouth.com</a>. Processes, rates, terms, or conditions for ordering or provisioning of this product have not been finalized. BellSouth and Louisville Telephone shall work within the Line Sharing Collaborative to develop the processes, terms, and conditions required to implement Remote Site Line Sharing. Upon finalization of the appropriate and required processes, rates, terms, and conditions, the Parties shall amend the Agreement to incorporate those processes, rates, terms, and conditions.

# 4 Local Switching

4.1 BellSouth shall provide non-discriminatory access to local circuit switching capability and local tandem switching capability on an unbundled basis, except as set forth in the Sections below to Louisville Telephone for the provision of a telecommunications service. BellSouth shall provide non-discriminatory access to packet switching capability on an unbundled basis to Louisville Telephone for the provision of a telecommunications service only in the limited circumstance described below in Section 4.5.

## 4.2 <u>Local Circuit Switching Capability, including Tandem Switching Capability</u>

- 4.2.1 Local circuit switching capability is defined as: (A) line-side facilities, which include, but are not limited to, the connection between a loop termination at a main distribution frame and a switch line card; (B) trunk-side facilities, which include, but are not limited to, the connection between trunk termination at a trunk-side cross-connect panel and a switch trunk card; (C) switching provided by remote switching modules; and (D) all features, functions, and capabilities of the switch, which include, but are not limited to: (1) the basic switching function of connecting lines to lines, line to trunks, trunks to lines, and trunks to trunks, as well as the same basic capabilities made available to BellSouth's customers, such as a telephone number, white page listings, and dial tone; and (2) all other features that the switch is capable of providing, including but not limited to customer calling, customer local area signaling service features, and Centrex, as well as any technically feasible customized routing functions provided by the switch. Any features that are not currently available but are technically feasible through the switch can be requested through the BFR/NBR process.
- 4.2.2 Notwithstanding BellSouth's general duty to unbundle local circuit switching, BellSouth shall not be required to unbundle local circuit switching for Louisville Telephone when Louisville Telephone serves an end-user with four (4) or more voice-grade (DS-0) equivalents or lines served by BellSouth in one of the following MSAs: Atlanta, GA; Miami, FL; Orlando, FL; Ft. Lauderdale, FL; Charlotte-Gastonia-Rock Hill, NC; Greensboro-Winston Salem-High Point, NC; Nashville, TN; and New Orleans, LA, and BellSouth has provided non-discriminatory cost based access to the Enhanced Extended Link (EEL) throughout Density Zone 1 as determined by NECA Tariff No. 4 as in effect on January 1, 1999.
- 4.2.3 In the event that Louisville Telephone orders local circuit switching for an end user with four (4) or more DS0 equivalent lines within Density Zone 1 in an MSA listed above, BellSouth shall charge Louisville Telephone the market based rates in Exhibit B for use of the local circuit switching functionality for the affected facilities.
- 4.2.4 Unbundled Local Switching consists of three separate unbundled elements:
  Unbundled Ports, End Office Switching Functionality, and End Office Interoffice
  Trunk Ports.
- 4.2.5 Unbundled Local Switching combined with Common Transport and, if necessary, Tandem Switching provides to Louisville Telephone's end user local calling and the ability to presubscribe to a primary carrier for intraLATA and/or to presubscribe to a primary carrier for interLATA toll service.
- 4.2.6 Provided that Louisville Telephone purchases unbundled local switching from BellSouth and uses the BellSouth CIC for its end users' LPIC or if a BellSouth

local end user selects BellSouth as its LPIC, then the Parties will consider as local any calls originated by an Louisville Telephone local end user, or originated by a BellSouth local end user and terminated to an Louisville Telephone local end user, where such calls originate and terminate in the same LATA, except for those calls originated and terminated through switched access arrangements (i.e., calls that are transported by a party other than BellSouth). For such calls, BellSouth will charge Louisville Telephone the UNE elements for the BellSouth facilities utilized. Neither Party shall bill the other originating or terminating switched access charges for such calls. Intercarrier compensation for local calls between BellSouth and Louisville Telephone shall be as described in BellSouth's UNE Local Call Flows set forth on BellSouth's web site.

- 4.2.7 BellSouth shall assess Louisville Telephone retroactive charges for UNE transport and switching associated with using the BellSouth LPIC if Louisville Telephone has been able to previously select BellSouth as the end user LPIC prior to the option allowing the selection of a BellSouth provided LATA-wide local calling area being offered.
- Where Louisville Telephone purchases unbundled local switching from BellSouth but does not use the BellSouth CIC for its end users' LPIC, BellSouth will consider as local those direct dialed telephone calls that originate from an Louisville Telephone end user and terminate within the basic local calling area or within the extended local calling areas and that are dialed using 7 or 10 digits as defined and specified in Section A3 of BellSouth's General Subscriber Services Tariffs. For such local calls, BellSouth will charge Louisville Telephone the UNE elements for the BellSouth facilities utilized. Intercarrier compensation for local calls between BellSouth and Louisville Telephone shall be as described in BellSouth's UNE Local Call Flows set forth on BellSouth's web site.
- 4.2.9 For any calls that originate and terminate through switched access arrangements (i.e., calls that are transported by a party other than BellSouth), BellSouth shall bill Louisville Telephone the UNE elements for the BellSouth facilities utilized. Each Party may bill the toll provider originating or terminating switched access charges, as appropriate.
- 4.2.10 Reverse billed toll calls, such as intraLATA 800 calls, calling card calls and third party billed calls, where BellSouth is the carrier shall also be considered as local calls and Louisville Telephone shall not bill BellSouth originating or terminating switched access for such calls.

### 4.2.11 **Unbundled Port Features**

4.2.11.1 Charges for Unbundled Port are as set forth in Exhibit B, and as specified in such exhibit, may or may not include individual features.

- 4.2.11.2 Where applicable and available, non-switch-based services may be ordered with the Unbundled Port at BellSouth's retail rates.
- 4.2.11.3 Any features that are not currently available but are technically feasible through the switch can be requested through the BFR/NBR process.
- 4.2.11.4 BellSouth will provide to Louisville Telephone selective routing of calls to a requested Operator System platform pursuant to Section 10 of Attachment 2. Any other routing requests by Louisville Telephone will be made pursuant to the BFR/NBR Process as set forth in Attachment 12.

# 4.2.12 **Provision for Local Switching**

- 4.2.12.1 BellSouth shall perform routine testing (e.g., Mechanized Loop Tests (MLT) and test calls such as 105, 107 and 108 type calls) and fault isolation on a mutually agreed upon schedule.
- 4.2.12.2 BellSouth shall control congestion points such as those caused by radio station call-ins, and network routing abnormalities. All traffic shall be restricted in a non-discriminatory manner.
- 4.2.12.3 BellSouth shall perform manual call trace and permit customer originated call trace. BellSouth shall provide Switching Service Point (SSP) capabilities and signaling software to interconnect the signaling links destined to the Signaling Transfer Point Switch (STPS). These capabilities shall adhere to the technical specifications set forth in the applicable industry standard technical references.
- 4.2.12.4 BellSouth shall provide interfaces to adjuncts through Telcordia standard interfaces. These adjuncts can include, but are not limited to, the Service Circuit Node and Automatic Call Distributors. BellSouth shall offer to Louisville Telephone all AIN triggers in connection with its SMS/SCE offering.
- 4.2.12.5 BellSouth shall provide access to SS7 Signaling Network or Multi-Frequency trunking if requested by Louisville Telephone.

# 4.2.13 **Local Switching Interfaces**.

- 4.2.13.1 Louisville Telephone shall order ports and associated interfaces compatible with the services it wishes to provide, as listed in Exhibit B. BellSouth shall provide the following local switching interfaces:
- 4.2.13.1.1 Standard Tip/Ring interface including loopstart or groundstart, on-hook signaling (e.g., for calling number, calling name and message waiting lamp);
- 4.2.13.1.2 Coin phone signaling;

- 4.2.13.1.3 Basic Rate Interface ISDN adhering to appropriate Telcordia Technical Requirements;
- 4.2.13.1.4 Two-wire analog interface to PBX;
- 4.2.13.1.5 Four-wire analog interface to PBX;
- 4.2.13.1.6 Four-wire DS1 interface to PBX or customer provided equipment (e.g. computers and voice response systems);
- 4.2.13.1.7 Primary Rate ISDN to PBX adhering to ANSI standards Q.931, Q.932 and appropriate Telcordia Technical Requirements;
- 4.2.13.1.8 Switched Fractional DS1 with capabilities to configure Nx64 channels (where N = 1 to 24); and
- 4.2.13.1.9 Loops adhering to Telcordia TR-NWT-08 and TR-NWT-303 specifications to interconnect Digital Loop Carriers.

# 4.3 **Tandem Switching**

4.3.1 The Tandem Switching capability Network Element is defined as: (i) trunk-connect facilities, which include, but are not limited to, the connection between trunk termination at a cross connect panel and switch trunk card; (ii) the basic switch trunk function of connecting trunks to trunks; and (iii) the functions that are centralized in the Tandem Switches (as distinguished from separate end office switches), including but not limited to call recording, the routing of calls to operator services and signaling conversion features.

### 4.3.2 Technical Requirements

- 4.3.2.1 Tandem Switching shall have the same capabilities or equivalent capabilities as those described in Telcordia TR-TSY-000540 Issue 2R2, Tandem Supplement, 6/1/90. The requirements for Tandem Switching include, but are not limited to the following:
- 4.3.2.1.1 Tandem Switching shall provide signaling to establish a tandem connection;
- 4.3.2.1.2 Tandem Switching will provide screening as jointly agreed to by Louisville Telephone and BellSouth;
- 4.3.2.1.3 Tandem Switching shall provide Advanced Intelligent Network triggers supporting AIN features where such routing is not available from the originating end office switch, to the extent such Tandem switch has such capability;
- 4.3.2.1.4 Tandem Switching shall provide access to Toll Free number database;

- 4.3.2.1.5 Tandem Switching shall provide connectivity to PSAPs where 911 solutions are deployed and the tandem is used for 911; and
- 4.3.2.1.6 Where appropriate, Tandem Switching shall provide connectivity for the purpose of routing transit traffic to and from other carriers.
- 4.3.2.2 BellSouth may perform testing and fault isolation on the underlying switch that is providing Tandem Switching. Such testing shall be testing routinely performed by BellSouth. The results and reports of the testing shall be made available to Louisville Telephone.
- 4.3.2.3 BellSouth shall control congestion points and network abnormalities. All traffic will be restricted in a non-discriminatory manner.
- 4.3.2.4 Tandem Switching shall process originating toll-free traffic received from Louisville Telephone's local switch.
- 4.3.2.5 In support of AIN triggers and features, Tandem Switching shall provide SSP capabilities when these capabilities are not available from the Local Switching Network Element, to the extent such Tandem Switch has such capability.
- 4.3.3 Upon Louisville Telephone's purchase of overflow trunk groups, Tandem Switching shall provide an alternate routing pattern for Louisville Telephone's traffic overflowing from direct end office high usage trunk groups.
- 4.4 <u>AIN Selective Carrier Routing for Operator Services, Directory Assistance</u> and Repair Centers
- 4.4.1 BellSouth will provide AIN Selective Carrier Routing at the request of Louisville Telephone. AIN Selective Carrier Routing will provide Louisville Telephone with the capability of routing operator calls, 0+ and 0- and 0+ NPA (LNPA) 555-1212 directory assistance, 1+411 directory assistance and 611 repair center calls to preselected destinations.
- 4.4.2 Louisville Telephone shall order AIN Selective Carrier Routing through its Account Team. AIN Selective Carrier Routing must first be established regionally and then on a per central office, per state basis.
- 4.4.3 AIN Selective Carrier Routing is not available in DMS 10 switches.
- 4.4.4 Where AIN Selective Carrier Routing is utilized by Louisville Telephone, the routing of Louisville Telephone's end user calls shall be pursuant to information provided by Louisville Telephone and stored in BellSouth's AIN Selective Carrier Routing Service Control Point database. AIN Selective Carrier Routing shall utilize a set of Line Class Codes (LCCs) unique to a basic class of service assigned on an 'as needed' basis. The same LCCs will be assigned in each central office where AIN Selective Carrier Routing is established.

- 4.4.5 Upon ordering of AIN Selective Carrier Routing Regional Service, Louisville Telephone shall remit to BellSouth the Regional Service Order non-recurring charges set forth in Exhibit B of this Attachment. There shall be a non-recurring End Office Establishment Charge per office due at the addition of each central office where AIN Selective Carrier Routing will be utilized. Said non-recurring charge shall be as set forth in Exhibit B of this Attachment. For each Louisville Telephone end user activated, there shall be a non-recurring End User Establishment charge as set forth in Exhibit B of this Attachment. Louisville Telephone shall pay the AIN Selective Carrier Routing Per Query Charge set forth in Exhibit B of this Attachment.
- 4.4.6 This Regional Service Order non-recurring charge will be non-refundable and will be paid with 1/2 due up-front with the submission of all fully completed required forms, including: Regional Selective Carrier Routing (SCR) Order Request-Form A, Central Office AIN Selective Carrier Routing (SCR) Order Request Form B, AIN\_SCR Central Office Identification Form Form C, AIN\_SCR Routing Options Selection Form Form D, and Routing Combinations Table Form E. BellSouth has 30 days to respond to Louisville Telephone's fully completed firm order as a Regional Service Order. With the delivery of this firm order response to Louisville Telephone, BellSouth considers that the delivery schedule of this service commences. The remaining 1/2 of the Regional Service Order payment must be paid when at least 90% of the Central Offices listed on the original order have been turned up for the service.
- 4.4.7 The non-recurring End Office Establishment Charge will be billed to Louisville Telephone following BellSouth's normal monthly billing cycle for this type of order.
- 4.4.8 End-User Establishment Orders will not be turned-up until the second payment is received for the Regional Service Order. The non-recurring End-User Establishment Charges will be billed to Louisville Telephone following BellSouth's normal monthly billing cycle for this type of order.
- 4.4.9 Additionally, the AIN Selective Carrier Routing Per Query Charge will be billed to Louisville Telephone following the normal billing cycle for per query charges.
- 4.4.10 All other network components needed, for example, unbundled switching and unbundled local transport, etc, will be billed per contracted rates.

#### 4.5 **Packet Switching Capability**

4.5.1 The packet switching capability network element is defined as the function of routing or forwarding packets, frames, cells or other data units based on address or other routing information contained in the packets, frames, cells or other data units.

- 4.5.2 BellSouth shall be required to provide non-discriminatory access to unbundled packet switching capability only where each of the following conditions are satisfied:
- 4.5.2.1 BellSouth has deployed digital loop carrier systems, including but not limited to, integrated digital loop carrier or universal digital loop carrier systems; or has deployed any other system in which fiber optic facilities replace copper facilities in the distribution section (e.g., end office to remote terminal, pedestal or environmentally controlled vault);
- 4.5.2.2 There are no spare copper loops capable of supporting the xDSL services Louisville Telephone seeks to offer;
- 4.5.2.3 BellSouth has not permitted Louisville Telephone to deploy a DSLAM at the remote terminal, pedestal or environmentally controlled vault or other interconnection point, nor has Louisville Telephone obtained a virtual collocation arrangement at these sub-loop interconnection points as defined by 47 CFR § 51.319 (b); and
- 4.5.2.4 BellSouth has deployed packet switching capability for its own use.
- 4.5.3 If there is a dispute as to whether BellSouth must provide Packet Switching, such dispute will be resolved according to the dispute resolution process set forth in Section 12 of the General Terms and Conditions of this Agreement, incorporated herein by this reference.

# 4.6 <u>Interoffice Transmission Facilities</u>

4.6.1 BellSouth shall provide nondiscriminatory access, in accordance with FCC Rule 51.311 and Section 251(c)(3) of the Act, to interoffice transmission facilities on an unbundled basis to Louisville Telephone for the provision of a telecommunications service.

#### 5 Unbundled Network Element Combinations

- 5.1 Unbundled Network Element Combinations shall include: 1) Enhanced Extended Links (EELs); 2) Other Non-Switched Transport Combinations; 3) UNE Loop/Special Access Combinations; and 4) UNE Loop/Port Combinations.
- For purposes of this Section, references to "Currently Combined" network elements shall mean that such network elements are in fact already combined by BellSouth in the BellSouth network to provide service to a particular end user at a particular location.

# 5.3 <u>Enhanced Extended Links (EELs)</u>

- Where facilities permit and where necessary to comply with an effective FCC and/or State Commission order, or as otherwise mutually agreed by the Parties, BellSouth shall offer access to loop and transport combinations, also known as the Enhanced Extended Link ("EEL") as defined in Section 5.3.2 below.
- Subject to Section 5.3.4 below, BellSouth will provide access to the EEL in the combinations set forth in Section 5.3.5 following. Louisville Telephone shall provide to BellSouth a letter certifying that Louisville Telephone is providing a significant amount of local exchange service (as described in Sections 5.3.7.2, 5.3.7.3, 5.3.7.4, or 5.3.7.5) over such combinations. This offering is intended to provide connectivity from an end user's location through that end user's SWC to Louisville Telephone's POP serving wire center. The circuit must be connected to Louisville Telephone's switch for the purpose of provisioning telephone exchange service to Louisville Telephone's end-user customers. The EEL will be connected to Louisville Telephone's facilities in Louisville Telephone's collocation space at the POP SWC, or Louisville Telephone may purchase BellSouth's access facilities between Louisville Telephone's POP and Louisville Telephone's collocation space at the POP SWC.
- When ordering EEL combinations, Louisville Telephone shall provide to BellSouth a letter certifying that Louisville Telephone will provide a significant amount of local exchange service over the requested combination, as described in Section 5.3.6 below, and shall indicate under what local usage option Louisville Telephone seeks to qualify. Louisville Telephone shall be deemed to be providing a significant amount of local exchange service if one of the three (3) options set forth in Sections 5.3.7.2 through 5.3.7.4 is met. BellSouth shall have the right to audit Louisville Telephone's records to verify that Louisville Telephone is meeting the applicable local usage requirements. Such audit shall comply with the terms of Section 5.3.7.6 of this Attachment.
- 5.3.4 BellSouth shall provide EEL combinations to Louisville Telephone in Georgia, Kentucky, Louisiana, Mississippi, South Carolina and Tennessee regardless of whether or not such EELs are Currently Combined. In all other states, BellSouth shall make available to Louisville Telephone those EEL combinations described in Section 5.3.5 below only to the extent such combinations are Currently Combined. Furthermore, BellSouth will make available new EEL combinations to Louisville Telephone in density Zone 1, as defined in 47 CFR 69.123 as of January 1, 1999, in the Atlanta, GA; Miami, FL; Orlando, FL; Ft. Lauderdale, FL; Charlotte-Gastonia-Rock Hill, NC; Greensboro-Winston Salem-High Point, NC; Nashville, TN; and New Orleans, LA, MSAs. Except as stated above, EELs will be provided to Louisville Telephone only to the extent such network elements are Currently Combined.

#### 5.3.5 **EEL Combinations**

5.3.5.1 DS1 Interoffice Channel + DS1 Channelization + 2-wire VG Local Loop

- 5.3.5.2 DS1 Interoffice Channel + DS1 Channelization + 4-wire VG Local Loop 5.3.5.3 DS1 Interoffice Channel + DS1 Channelization + 2-wire ISDN Local Loop 5.3.5.4 DS1 Interoffice Channel + DS1 Channelization + 4-wire 56 kbps Local Loop 5.3.5.5 DS1 Interoffice Channel + DS1 Channelization + 4-wire 64 kbps Local Loop 5.3.5.6 DS1 Interoffice Channel + DS1 Local Loop 5.3.5.7 DS3 Interoffice Channel + DS3 Local Loop 5.3.5.8 STS-1 Interoffice Channel + STS-1 Local Loop 5.3.5.9 DS3 Interoffice Channel + DS3 Channelization + DS1 Local Loop 5.3.5.10 STS-1 Interoffice Channel + DS3 Channelization + DS1 Local Loop 5.3.5.11 2-wire VG Interoffice Channel + 2-wire VG Local Loop 5.3.5.12 4wire VG Interoffice Channel + 4-wire VG Local Loop 5.3.5.13 4-wire 56 kbps Interoffice Channel + 4-wire 56 kbps Local Loop 5.3.5.14 4-wire 64 kbps Interoffice Channel + 4-wire 64 kbps Local Loop 5.3.6 To order EELs Louisville Telephone must meet the requirements in Section 5.3.7.2 or 5.3.7.3. 5.3.7 **Special Access Service Conversions** 5.3.7.1
- Louisville Telephone may not convert special access services to combinations of loop and transport network elements, whether or not Louisville Telephone self-provides its entrance facilities (or obtains entrance facilities from a third party), unless Louisville Telephone uses the combination to provide a significant amount of local exchange service, in addition to exchange access service, to a particular customer. To the extent Louisville Telephone requests to convert any special access services to combinations of loop and transport network elements at UNE prices, Louisville Telephone shall provide to BellSouth a letter certifying that Louisville Telephone is providing a significant amount of local exchange service (as described in this Section) over such combinations. The certification letter shall also indicate under what local usage option Louisville Telephone seeks to qualify for conversion of special access circuits. Louisville Telephone shall be deemed to be providing a significant amount of local exchange service over such combinations if one of the following options is met:
- 5.3.7.2 Louisville Telephone certifies that it is the exclusive provider of an end user's local exchange service. The loop-transport combinations must terminate at Louisville

Telephone's collocation arrangement in at least one BellSouth central office. This option does not allow loop-transport combinations to be connected to BellSouth's tariffed services. Under this option, Louisville Telephone is the end user's only local service provider, and thus, is providing more than a significant amount of local exchange service. Louisville Telephone can then use the loop-transport combinations that serve the end user to carry any type of traffic, including using them to carry 100 percent interstate access traffic; or

- 5.3.7.3 Louisville Telephone certifies that it provides local exchange and exchange access service to the end user customer's premises and handles at least one third of the end user customer's local traffic measured as a percent of total end user customer local dialtone lines; and for DS1 circuits and above, at least 50 percent of the activated channels on the loop portion of the loop-transport combination have at least 5 percent local voice traffic individually, and the entire loop facility has at least 10 percent local voice traffic. When a loop-transport combination includes multiplexing, each of the individual DS1 circuits must meet these criteria. The loop-transport combination must terminate at Louisville Telephone's collocation arrangement in at least one BellSouth central office. This option does not allow loop-transport combinations to be connected to BellSouth tariffed services; or
- 5.3.7.4 Louisville Telephone certifies that at least 50 percent of the activated channels on a circuit are used to provide originating and terminating local dialtone service and at least 50 percent of the traffic on each of these local dialtone channels is local voice traffic, and that the entire loop facility has at least 33 percent local voice traffic. When a loop-transport combination includes multiplexing, each of the individual DS1 circuits must meet these criteria. This option does not allow loop-transport combinations to be connected to BellSouth's tariffed services. Under this option, collocation is not required. Louisville Telephone does not need to provide a defined portion of the end user's local service, but the active channels on any loop-transport combination, and the entire facility, must carry the amount of local exchange traffic specified in this option.
- 5.3.7.5 In addition, there may be extraordinary circumstances where Louisville Telephone is providing a significant amount of local exchange service, but does not qualify under any of the three options set forth in Section 5.3.7. In such case, Louisville Telephone may petition the FCC for a waiver of the local usage options set forth in the June 2, 2000 Order. If a waiver is granted, then upon Louisville Telephone's request the Parties shall amend this Agreement to the extent necessary to incorporate the terms of such waiver for such extraordinary circumstance.
- 5.3.7.6 BellSouth may at its sole discretion audit Louisville Telephone records in order to verify the type of traffic being transmitted over combinations of loop and transport network elements. The audit shall be conducted by a third party independent auditor, and Louisville Telephone shall be given thirty days written notice of scheduled audit. Such audit shall occur no more than one time in a calendar year, unless results of an audit find noncompliance with the significant amount of local

exchange service requirement. In the event of noncompliance, Louisville Telephone shall reimburse BellSouth for the cost of the audit. If, based on its audits, BellSouth concludes that Louisville Telephone is not providing a significant amount of local exchange traffic over the combinations of loop and transport network elements, BellSouth may file a complaint with the appropriate Commission, pursuant to the dispute resolution process as set forth in the Interconnection Agreement. In the event that BellSouth prevails, BellSouth may convert such combinations of loop and transport network elements to special access services and may seek appropriate retroactive reimbursement from Louisville Telephone.

- 5.3.7.7 Louisville Telephone may convert special access circuits to combinations of loop and transport UNEs pursuant to the terms of this Section and subject to the termination provisions in the applicable special access tariffs, if any.
- 5.3.8 **Rates**
- 5.3.8.1 Georgia, Kentucky, Louisiana, Mississippi, South Carolina and Tennessee
- 5.3.8.1.1 The non-recurring and recurring rates for the EEL Combinations of network elements set forth in 5.3.4, whether Currently Combined or new, are as set forth in Exhibit B of this Attachment.
- 5.3.8.1.2 For combinations of loop and transport network elements not set forth in Section 5.3.5, where the elements are not Currently Combined but are ordinarily combined in BellSouth's network, the non-recurring and recurring charges for such UNE combinations shall be the sum of the stand-alone non-recurring and recurring charges of the network elements which make up the combination.
- 5.3.8.1.3 To the extent that Louisville Telephone seeks to obtain other combinations of network elements that BellSouth ordinarily combines in its network which have not been specifically priced by the Commission when purchased in combined form, Louisville Telephone, at its option, can request that such rates be determined pursuant to the BFR/NBR process set forth in this Agreement.
- 5.3.8.2 All Other States
- 5.3.8.2.1 Subject to the preceding sections, for all other states, the non-recurring and recurring rates for the Currently Combined EEL combinations set forth in Section 5.3.5 and other Currently Combined network elements will be the sum of the recurring rates for the individual network elements plus a non recurring charge set forth in Exhibit B of this Attachment.
- 5.3.9 **Multiplexing**

5.3.9.1 Where multiplexing functionality is required in connection with loop and transport combinations, such multiplexing will be provided at the rates and on the terms set forth in this Agreement.

## 5.4 Other Non-Switched Combinations

- In the states of Georgia, Kentucky, Louisiana, Mississippi, South Carolina and Tennessee, BellSouth shall make available to Louisville Telephone, in accordance with Section 5.4.2.1 below: (1) combinations of network elements other than EELs that are Currently Combined; and (2) combinations of network elements other than EELs that are not Currently Combined but that BellSouth ordinarily combines in its network. In all other states, BellSouth shall make available to Louisville Telephone, in accordance with Section 5.4.2.2 below, combinations of network elements other than EELs only to the extent such combinations are Currently Combined.
- 5.4.2 Rates
- 5.4.2.1 Georgia, Kentucky, Louisiana, Mississippi, South Carolina and Tennessee
- 5.4.2.1.1 The non-recurring and recurring rates for Other Network Element combinations, whether Currently Combined or new, are as set forth in Exhibit B of this Attachment.
- 5.4.2.1.2 For Other Network Element combinations where the elements are not Currently Combined but are ordinarily combined in BellSouth's network, the non-recurring and recurring charges for such UNE combinations shall be the sum of the standalone non-recurring and recurring charges of the network elements that make up the combination.
- 5.4.2.1.3 To the extent that Louisville Telephone seeks to obtain other combinations of network elements that BellSouth ordinarily combines in its network which have not been specifically priced by the Commission when purchased in combined form, Louisville Telephone, at its option, can request that such rates be determined pursuant to the BFR/NBR process set forth in this Agreement.
- 5.4.2.2 All Other States
- 5.4.2.2.1 For all other states, the non-recurring and recurring rates for the Other Network Element Combinations that are Currently Combined will be the sum of the recurring rates for the individual network elements plus a non-recurring charge set forth in Exhibit B of this Attachment.
- 5.5 <u>UNE Loop/Special Access Combinations</u>
- 5.5.1 BellSouth shall make available to Louisville Telephone a new combination of an unbundled loop and tariffed special access interoffice facilities. To the extent

Louisville Telephone will require multiplexing functionality in connection with such combination, BellSouth will provide access to multiplexing within the central office pursuant to the terms, conditions and rates set forth in its Access Services Tariffs. The tariffed special access interoffice facilities and any associated tariffed services, including but not limited to multiplexing, shall not be eligible for conversion to UNEs as described in Section 5.3.7.

#### 5.5.2 Rates

- 5.5.2.1 The non-recurring and recurring rates for UNE/Special Access Combinations will be the sum of the unbundled loop rates as set forth in Exhibit B and the interoffice transport rates and multiplexing rates as set forth in the Access Services Tariff.
- 5.6 UNE Port/Loop Combinations
- 5.6.1 Combinations of port and loop unbundled network elements along with switching and transport unbundled network elements provide local exchange service for the origination or termination of calls. Port/loop combinations support the same local calling and feature requirements as described in the Unbundled Local Switching or Port section of this Attachment 2 and the ability to presubscribe to a primary carrier for interLATA and/or to presubscribe to a primary carrier for interLATA toll service.
- 5.6.2 BellSouth shall make available UNE port/loop combinations, regardless of whether such combinations are Currently Combined, so long as such combinations are ordinarily combined in BellSouth's network.
- 5.6.2.1 Except as set forth in section 5.6.3 below, in Georgia, Kentucky, Louisiana, Mississippi, South Carolina and Tennessee, BellSouth shall provide UNE port/loop combinations that are ordinarily combined in BellSouth's network, regardless of whether such combinations are Currently Combined at the cost-based rates in Exhibit B.
- 5.6.2.2 In Alabama, Florida, and North Carolina, BellSouth shall provide UNE port/loop combinations that are not Currently Combined but that are ordinarily combined in BellSouth's network at the market rates in Exhibit B.
- 5.6.2.3 In Alabama, Florida, and North Carolina, BellSouth shall provide UNE port/loop combinations that are Currently Combined at the cost-based rates in Exhibit B.
- 5.6.3 BellSouth is not required to provide combinations of port and loop network elements on an unbundled basis in locations where, pursuant to FCC rules, BellSouth is not required to provide circuit switching as an unbundled network element.
- 5.6.3.1 BellSouth shall not be required to provide local circuit switching as an unbundled network element in density Zone 1, as defined in 47 CFR 69.123 as of January 1,

1999 of the Atlanta, GA; Miami, FL; Orlando, FL; Ft. Lauderdale, FL; Charlotte-Gastonia-Rock Hill, NC; Greensboro-Winston Salem-High Point, NC; Nashville, TN; and New Orleans, LA, MSAs to Louisville Telephone if Louisville Telephone's customer has 4 or more DS0 equivalent lines.

- Notwithstanding the foregoing, BellSouth shall provide combinations of port and loop network elements on an unbundled basis where, pursuant to FCC rules, BellSouth is not required to provide local circuit switching as an unbundled network element and shall do so at the market rates in Exhibit B.
- 5.6.4 Combination Offerings
- 5.6.4.1 2-wire voice grade port, voice grade loop, unbundled end office switching, unbundled end office trunk port, common transport per mile per MOU, common transport facilities termination, tandem switching, and tandem trunk port.
- 5.6.4.2 2-wire voice grade Coin port, voice grade loop, unbundled end office switching, unbundled end office trunk port, common transport per mile per MOU, common transport facilities termination, tandem switching, and tandem trunk port.
- 5.6.4.3 2-wire voice grade DID port, voice grade loop, unbundled end office switching, unbundled end office trunk port, common transport per mile per MOU, common transport facilities termination, tandem switching, and tandem trunk port.
- 2-wire CENTREX port, voice grade loop, CENTREX intercom functionality, unbundled end office switching, unbundled end office trunk port, common transport per mile per MOU, common transport facilities termination, tandem switching, and tandem trunk port.
- 5.6.4.5 2-wire ISDN Basic Rate Interface, voice grade loop, unbundled end office switching, unbundled end office trunk port, common transport per mile per MOU, common transport facilities termination, tandem switching, and tandem trunk port.
- 5.6.4.6 4-wire ISDN Primary Rate Interface, DS1 loop, unbundled end office switching, unbundled end office trunk port, common transport per mile per MOU, common transport facilities termination, tandem switching, and tandem trunk port.
- 4-wire DS1 Trunk port, DS1 Loop, unbundled end office switching, unbundled end office trunk port, common transport per mile per MOU, common transport facilities termination, tandem switching, and tandem trunk port.
- 4-wire DS1 Loop with normal serving wire center channelization interface, 2-wire voice grade ports (PBX), 2-wire DID ports, unbundled end office switching, unbundled end office trunk port, common transport per mile per MOU, common transport facilities termination, tandem switching, and tandem trunk port.

# 6 Transport, Channelization and Dark Fiber

# 6.1 **Transport**

- 6.1.1 Interoffice transmission facility network elements include:
- 6.1.1.1 Dedicated transport, defined as BellSouth's transmission facilities, is dedicated to a particular customer or carrier that provides telecommunications between wire centers or switches owned by BellSouth, or between wire centers and switches owned by BellSouth and Louisville Telephone.
- Dark Fiber transport, defined as BellSouth's optical transmission facilities without attached signal regeneration, multiplexing, aggregation or other electronics;
- 6.1.1.3 Common (Shared) transport, defined as transmission facilities shared by more than one carrier, including BellSouth, between end office switches, between end office switches and tandem switches, and between tandem switches, in BellSouth's network. Where BellSouth Network Elements are connected by intraoffice wiring, such wiring is provided as part of the Network Element and is not Common (Shared) Transport.
- 6.1.2 BellSouth shall:
- Provide Louisville Telephone exclusive use of interoffice transmission facilities dedicated to a particular customer or carrier, or shared use of the features, functions, and capabilities of interoffice transmission facilities shared by more than one customer or carrier;
- 6.1.2.2 Provide all technically feasible transmission facilities, features, functions, and capabilities of the transport facility for the provision of telecommunications services;
- 6.1.2.3 Permit, to the extent technically feasible, Louisville Telephone to connect such interoffice facilities to equipment designated by Louisville Telephone, including but not limited to, Louisville Telephone's collocated facilities; and
- 6.1.2.4 Permit, to the extent technically feasible, Louisville Telephone to obtain the functionality provided by BellSouth's digital cross-connect systems.
- 6.1.3 Technical Requirements of Common (Shared) Transport
- 6.1.3.1 Common (Shared) Transport provided on DS1 or VT1.5 circuits, shall, at a minimum, meet the performance, availability, jitter, and delay requirements specified for Central Office to Central Office ("CO to CO") connections in the applicable industry standards.
- 6.1.3.2 Common (Shared) Transport provided on DS3 circuits, STS-1 circuits, and higher transmission bit rate circuits, shall, at a minimum, meet the performance,

- availability, jitter, and delay requirements specified for CO to CO connections in the applicable industry standards.
- 6.1.3.3 BellSouth shall be responsible for the engineering, provisioning, and maintenance of the underlying equipment and facilities that are used to provide Common (Shared) Transport.
- 6.1.3.4 At a minimum, Common (Shared) Transport shall meet all of the requirements set forth in the applicable industry standards.

## 6.2 **Dedicated Transport**

- 6.2.1 Dedicated Transport is composed of the following Unbundled Network Elements:
- Unbundled Local Channel, defined as the dedicated transmission path between Louisville Telephone's Point of Presence ("POP") and Louisville Telephone's collocation space in the BellSouth Serving Wire Center for Louisville Telephone's POP, and
- 6.2.1.2 Unbundled Interoffice Channel, defined as the dedicated transmission path that provides telecommunication between BellSouth's Serving Wire Centers' collocations.
- 6.2.1.3 BellSouth shall offer Dedicated Transport in each of the following ways:
- 6.2.1.3.1 As capacity on a shared UNE facility.
- 6.2.1.3.2 As a circuit (e.g., DS0, DS1, DS3) dedicated to Louisville Telephone.
- 6.2.1.4 Dedicated Transport may be provided over facilities such as optical fiber, copper twisted pair, and coaxial cable, and shall include transmission equipment such as, line terminating equipment, amplifiers, and regenerators.
- 6.2.2 Technical Requirements
- 6.2.2.1 The entire designated transmission service (e.g., DS0, DS1, DS3) shall be dedicated to Louisville Telephone designated traffic.
- For DS1 or VT1.5 circuits, Dedicated Transport shall, at a minimum, meet the performance, availability, jitter, and delay requirements specified for Customer Interface to Central Office ("CI to CO") connections in the applicable industry standards.
- 6.2.2.3 For DS3 circuits, Dedicated Transport shall, at a minimum, meet the performance, availability, jitter, and delay requirements specified for CI to CO connections in the applicable industry standards.

- 6.2.2.4 BellSouth shall offer the following interface transmission rates for Dedicated Transport:
- 6.2.2.4.1 DS0 Equivalent;
- 6.2.2.4.2 DS1;
- 6.2.2.4.3 DS3; and
- 6.2.2.4.4 SDH (Synchronous Digital Hierarchy) Standard interface rates in accordance with International Telecommunications Union (ITU) Recommendation G.707 and Plesiochronous Digital Hierarchy (PDH) rates per ITU Recommendation G.704.
- 6.2.2.5 BellSouth shall design Dedicated Transport according to its network infrastructure. Louisville Telephone shall specify the termination points for Dedicated Transport.
- At a minimum, Dedicated Transport shall meet each of the requirements set forth in the applicable industry technical references.
- 6.2.2.7 BellSouth Technical References:
- 6.2.2.7.1 TR-TSY-000191 Alarm Indication Signals Requirements and Objectives, Issue 1, May 1986.
- 6.2.2.7.2 TR 73501 LightGate<sup>®</sup> Service Interface and Performance Specifications, Issue D, June 1995.
- 6.2.2.7.3 TR 73525 MegaLink® Service, MegaLink Channel Service and MegaLink Plus Service Interface and Performance Specifications, Issue C, May 1996.

# 6.3 <u>Unbundled Channelization (Multiplexing)</u>

- 6.3.1 Unbundled Channelization (UC) provides the multiplexing capability that will allow a DS1 (1.544 Mbps) or DS3 (44.736 Mbps) or STS-1 (51.84 Mbps) Unbundled Network Element (UNE) or collocation cross-connect to be multiplexed or channelized at a BellSouth central office. Channelization will be offered with both the high and low speed sides to be connected to collocation. Channelization can be accomplished through the use of a stand-alone multiplexer or a digital cross-connect system at the discretion of BellSouth. Once UC has been installed, Louisville Telephone may request channel activation on an as-needed basis and BellSouth shall connect the requested facilities via Central Office Channel Interfaces (COCIs). The COCI must be compatible with the lower capacity facility and ordered with the lower capacity facility.
- 6.3.2 BellSouth shall make available the following channelization systems:

6.3.2.1 DS3/STS-1 Channelization System: channelizes a DS3 signal into 28 DS1s. 6.3.2.2 DS1 Channelization System: channelizes a DS1 signal into 24 DS0s. 6.3.3 BellSouth shall make available the following 6.3.3.1 Central Office Channel Interfaces (COCI): 6.3.3.2 DS1 COCI, which can be activated on a DS3 Channelization System. 6.3.3.3 Voice Grade and Digital Data COCI, which can be activated on a DS1 Channelization System. 6.3.3.4 Data COCI, which can be activated on a DS1 Channelization System. 6.3.3.5 AMI and B8ZS line coding with either Super Frame (SF) and Extended Super Frame (ESF) framing formats will be supported as options. 6.3.4 **Technical Requirements** 6.3.4.1 In order to assure proper operation with BellSouth provided central office multiplexing functionality, Louisville Telephone's channelization equipment must adhere strictly to form and protocol standards. Louisville Telephone must also adhere to such applicable industry standards for the multiplex channel bank, for voice frequency encoding, for various signaling schemes, and for sub rate digital access. 6.3.4.2 DS0 to DS1 Channelization 6.3.4.2.1 The DS1 signal must be framed utilizing the framing structure defined in ANSI T1.107, Digital Hierarchy Formats Specifications and ANSI T1.403.02, DS1 Robbed-bit Signaling State Definitions. 6.3.4.3 DS1 to DS3 Channelization 6.3.4.3.1 The DS3 signal must be framed utilizing the framing structure define in ANSI T1.107, Digital Hierarchy Formats Specifications. The asynchronous M13 multiplex format (combination of M12 and M23 formats) is specified for terminal equipment that multiplexes 28 DS1s into a DS3. 6.3.4.4 DS1 to STS Channelization 6.3.4.4.1 The STS-1 signal must be framed utilizing the framing structure define in ANSI T1.105, Synchronous Optical Network (SONET) – Basic Description Including Multiplex Structure, Rates and Formats and T1.105.02, Synchronous Optical Network (SONET) – Payload Mappings. 6.4 **Dark Fiber Transport** 

Version 4O01: 12/17/01

- Dark Fiber Transport is an unused optical transmission facility without attached signal regeneration, multiplexing, aggregation or other electronics that connects two points within BellSouth's network. It may be strands of optical fiber existing in aerial or underground structure. BellSouth will not provide line terminating elements, regeneration or other electronics necessary for Louisville Telephone to utilize Dark Fiber Transport.
- Dark Fiber Transport rates are differentiated between Local Channel, Interoffice Channel and Local Loop.
- 6.4.3 Requirements
- BellSouth shall make available Dark Fiber Transport where it exists in BellSouth's network and where, as a result of future building or deployment, it becomes available. Dark Fiber Transport will not be deemed available if (1) it is used by BellSouth for maintenance and repair purposes, (2) it is designated for use pursuant to a firm order placed by another customer, (3) it is restricted for use by all carriers, including BellSouth, because of transmission problems or because it is scheduled for removal due to documented changes to roads and infrastructure, or (4) BellSouth has plans to use the fiber within a two-year planning period. BellSouth is not required to place fibers for Dark Fiber Transport if there are none available.
- 6.4.3.2 If the requested Dark Fiber Transport has any lightwave repeater equipment interspliced to it, BellSouth will remove such equipment at Louisville Telephone's request subject to time and materials charges.
- 6.4.3.3 Louisville Telephone is solely responsible for testing the quality of the Dark Fiber Transport to determine its usability and performance specifications.
- 6.4.3.4 BellSouth shall use its best efforts to provide to Louisville Telephone information regarding the location, availability and performance of Dark Fiber Transport within ten (10) business days after receiving a request from Louisville Telephone. Within such time period, BellSouth shall send written confirmation of availability of the Dark Fiber Transport.
- 6.4.3.5 If the requested Dark Fiber Transport is available, BellSouth shall use its commercially reasonable efforts to provision the Dark Fiber Transport to Louisville Telephone within twenty (20) business days after Louisville Telephone submits a valid, error free LSR. Provisioning includes identification of appropriate connection points (e.g., Light Guide Interconnection (LGX)) to enable Louisville Telephone to connect or splice Louisville Telephone provided transmission media (e.g., optical fiber) or equipment to the Dark Fiber Transport.
- 7 BellSouth Switched Access ("SWA") 8XX Toll Free Dialing Ten Digit Screening Service

- 7.1 The BellSouth SWA 8XX Toll Free Dialing Ten Digit Screening Service database ("8XX SCP Database") is a Signaling control Point ("SCP") that contains customer record information and the functionality to provide call-handling instructions for 8XX calls. The 8XX SCP IN software stores data downloaded from the national SMS/8XX database and provides the routing instructions in response to queries from the Switching Service Point ("SSP") or tandem. The BellSouth SWA 8XX Toll Free Dialing Ten Digit Screening Service ("8XX TFD Service") utilizes the 8XX SCP Database to provide identification and routing of the 8XX calls, based on the ten digits dialed. At Louisville Telephone's option, 8XX TFD Service is provided with or without POTS number delivery, dialing number delivery, and other optional complex features as selected by Louisville Telephone.
- 7.2 The 8XX SCP Database is designated to receive and respond to queries using the ANSI Specification of Signaling System Seven (SS7) protocol.

### **8** Line Information Database (LIDB)

- 8.1 The Line Information Database (LIDB) is a transaction-oriented database accessible through Common Channel Signaling (CCS) networks. For access to LIDB, Louisville Telephone must purchase appropriate signaling links pursuant to Section 9 of this Attachment. LIDB contains records associated with end user Line Numbers and Special Billing Numbers. LIDB accepts queries from other Network Elements and provides appropriate responses. The query originator need not be the owner of LIDB data. LIDB queries include functions such as screening billed numbers that provides the ability to accept Collect or Third Number Billing calls and validation of Telephone Line Number based non-proprietary calling cards. The interface for the LIDB functionality is the interface between BellSouth's CCS network and other CCS networks. LIDB also interfaces to administrative systems.
- 8.2 Technical Requirements
- 8.2.1 BellSouth will offer to Louisville Telephone any additional capabilities that are developed for LIDB during the life of this Agreement.
- 8.2.2 BellSouth shall process Louisville Telephone's Customer records in LIDB at least at parity with BellSouth customer records, with respect to other LIDB functions. BellSouth shall indicate to Louisville Telephone what additional functions (if any) are performed by LIDB in the BellSouth network.
- 8.2.3 Within two (2) weeks after a request by Louisville Telephone, BellSouth shall provide Louisville Telephone with a list of the customer data items, which Louisville Telephone would have to provide in order to support each required LIDB function. The list shall indicate which data items are essential to LIDB function, and which are required only to support certain services. For each data

item, the list shall show the data formats, the acceptable values of the data item and the meaning of those values.

- 8.2.4 BellSouth shall provide LIDB systems for which operating deficiencies that would result in calls being blocked shall not exceed 30 minutes per year.
- 8.2.5 BellSouth shall provide LIDB systems for which operating deficiencies that would not result in calls being blocked shall not exceed 12 hours per year.
- 8.2.6 BellSouth shall provide LIDB systems for which the LIDB function shall be in overload no more than 12 hours per year.
- 8.2.7 All additions, updates and deletions of Louisville Telephone data to the LIDB shall be solely at the direction of Louisville Telephone. Such direction from Louisville Telephone will not be required where the addition, update or deletion is necessary to perform standard fraud control measures (e.g., calling card auto-deactivation).
- 8.2.8 BellSouth shall provide priority updates to LIDB for Louisville Telephone data upon Louisville Telephone's request (e.g., to support fraud detection), via password-protected telephone card, facsimile, or electronic mail within one hour of notice from the established BellSouth contact.
- 8.2.9 BellSouth shall provide LIDB systems such that no more than 0.01% of Louisville Telephone customer records will be missing from LIDB, as measured by Louisville Telephone audits. BellSouth will audit Louisville Telephone records in LIDB against DBAS to identify record mismatches and provide this data to a designated Louisville Telephone contact person to resolve the status of the records and BellSouth will update system appropriately. BellSouth will refer record of mismatches to Louisville Telephone within one business day of audit. Once reconciled records are received back from Louisville Telephone, BellSouth will update LIDB the same business day if less than 500 records are received before 1:00PM Central Time. If more than 500 records are received, BellSouth will contact Louisville Telephone to negotiate a time frame for the updates, not to exceed three business days.
- 8.2.10 BellSouth shall perform backup and recovery of all of Louisville Telephone's data in LIDB including sending to LIDB all changes made since the date of the most recent backup copy, in at least the same time frame BellSouth performs backup and recovery of BellSouth data in LIDB for itself. Currently, BellSouth performs backups of the LIDB for itself on a weekly basis and when a new software release is scheduled, a backup is performed prior to loading the new release.
- 8.2.11 BellSouth shall provide Louisville Telephone with LIDB reports of data, which are missing or contain errors, as well as any misrouted errors, within a reasonable time period as negotiated between Louisville Telephone and BellSouth.

- 8.2.12 BellSouth shall prevent any access to or use of Louisville Telephone data in LIDB by BellSouth personnel that are outside of established administrative and fraud control personnel, or by any other Party that is not authorized by Louisville Telephone in writing.
- 8.2.13 BellSouth shall provide Louisville Telephone performance of the LIDB Data Screening function, which allows a LIDB to completely or partially deny specific query originators access to LIDB data owned by specific data owners, for Customer Data that is part of an NPA-NXX or RAO-0/1XX wholly or partially owned by Louisville Telephone at least at parity with BellSouth Customer Data. BellSouth shall obtain from Louisville Telephone the screening information associated with LIDB Data Screening of Louisville Telephone data in accordance with this requirement. BellSouth currently does not have LIDB Data Screening capabilities. When such capability is available, BellSouth shall offer it to Louisville Telephone under the BFR/NBR process as set forth in Attachment 12.
- 8.2.14 BellSouth shall accept queries to LIDB associated with Louisville Telephone customer records, and shall return responses in accordance with industry standards.
- 8.2.15 BellSouth shall provide mean processing time at the LIDB within 0.50 seconds under normal conditions as defined in industry standards.
- 8.2.16 BellSouth shall provide processing time at the LIDB within 1 second for 99% of all messages under normal conditions as defined in industry standards.
- 8.3 Interface Requirements
- 8.3.1 BellSouth shall offer LIDB in accordance with the requirements of this subsection.
- 8.3.2 The interface to LIDB shall be in accordance with the technical references contained within.
- 8.3.3 The CCS interface to LIDB shall be the standard interface described herein.
- 8.3.4 The LIDB Data Base interpretation of the ANSI-TCAP messages shall comply with the technical reference herein. Global Title Translation shall be maintained in the signaling network in order to support signaling network routing to the LIDB.
- 8.3.5 The application of the LIDB rates contained in Exhibit B to this Attachment will be based on a Percent CLEC LIDB Usage ("PCLU") factor. Louisville Telephone shall provide BellSouth a PCLU. The PCLU will be applied to determine the percentage of total LIDB usage to be billed to the other Party at local rates. Louisville Telephone shall update its PCLU on the first of January, April, July and October and shall send it to BellSouth to be received no later than thirty (30) calendar days after the first of each such month based on local usage for the past three months ending the last day of December, March, June and September,

respectively. Requirements associated with PCLU calculation and reporting shall be as set forth in BellSouth's Jurisdictional Factors Reporting Guide, as it is amended from time to time.

## 9 Signaling

9.1 BellSouth shall offer access to signaling and access to BellSouth's signaling databases subject to compatibility testing and at the rates set forth in this Attachment. BellSouth may provide mediated access to BellSouth signaling systems and databases. Available signaling elements include signaling links, signal transfer points and service control points. Signaling functionality will be available with both A-link and B-link connectivity.

## 9.2 **Signaling Link Transport**

- 9.2.1 Signaling Link Transport is a set of two or four dedicated 56 kbps transmission paths between Louisville Telephone-designated Signaling Points of Interconnection that provide appropriate physical diversity.
- 9.2.2 Technical Requirements
- 9.2.3 Signaling Link Transport shall consist of full duplex mode 56 kbps transmission paths and shall perform in the following two ways:
- 9.2.3.1 As an "A-link" Signaling Link Transport is a connection between a switch or SCP and a home Signaling Transfer Point switch pair; and
- 9.2.3.2 As a "B-link" Signaling Link Transport is a connection between two Signaling Transfer Point switch pairs in different company networks (e.g., between two Signaling Transfer Point switch pairs for two CLECs).
- 9.2.4 Signaling Link Transport shall consist of two or more signaling link layers as follows:
- 9.2.4.1 An A-link layer shall consist of two links.
- 9.2.4.2 A B-link layer shall consist of four links.
- 9.2.4.3 A signaling link layer shall satisfy interoffice and intraoffice diversity of facilities and equipment, such that:
- 9.2.4.4 No single failure of facilities or equipment causes the failure of both links in an A-link layer (i.e., the links should be provided on a minimum of two separate physical paths end-to-end); and

- 9.2.4.5 No two concurrent failures of facilities or equipment shall cause the failure of all four links in a B-link layer (i.e., the links should be provided on a minimum of three separate physical paths end-to-end).
- 9.2.5 Interface Requirements
- 9.2.5.1 There shall be a DS1 (1.544 Mbps) interface at Louisville Telephone's designated SPOIs. Each 56 kbps transmission path shall appear as a DS0 channel within the DS1 interface.
- 9.3 **Signaling Transfer Points (STPs)**
- 9.3.1 A Signaling Transfer Point is a signaling network function that includes all of the capabilities provided by the signaling transfer point switches (STPs) and their associated signaling links that enables the exchange of SS7 messages among and between switching elements, database elements and signaling transfer point switches.
- 9.3.2 Technical Requirements
- 9.3.2.1 Signaling Transfer Point s shall provide access to BellSouth Local Switching or Tandem Switching and to BellSouth Service Control Points/Databases connected to BellSouth SS7 network. Signaling Transfer Point also provide access to third-party local or tandem switching and Third-party-provided Signaling Transfer Points.
- 9.3.2.2 The connectivity provided by Signaling Transfer Points shall fully support the functions of all other Network Elements connected to the BellSouth SS7 network. This includes the use of the BellSouth SS7 network to convey messages that neither originate nor terminate at a signaling end point directly connected to the BellSouth SS7 network (i.e., transit messages). When the BellSouth SS7 network is used to convey transit messages, there shall be no alteration of the Integrated Services Digital Network User Part or Transaction Capabilities Application Part (TCAP) user data that constitutes the content of the message.
- 9.3.2.3 If a BellSouth tandem switch routes traffic, based on dialed or translated digits, on SS7 trunks between a Louisville Telephone local switch and third party local switch, the BellSouth SS7 network shall convey the TCAP messages that are necessary to provide Call Management features (Automatic Callback, Automatic Recall, and Screening List Editing) between Louisville Telephone local STPs and the STPs that provide connectivity with the third party local switch, even if the third party local switch is not directly connected to BellSouth STPs.
- 9.3.2.4 STPs shall provide all functions of the SCCP necessary for Class 0 (basic connectionless) service, as defined in Telcordia ANSI Interconnection Requirements. This includes Global Title Translation (GTT) and SCCP Management procedures, as specified in ANSI T1.112.4. Where the destination

signaling point is a Louisville Telephone or third party local or tandem switching system directly connected to BellSouth SS7 network, BellSouth shall perform final GTT of messages to the destination and SCCP Subsystem Management of the destination. In all other cases, BellSouth shall perform intermediate GTT of messages to a gateway pair of STPs in an SS7 network connected with BellSouth SS7 network, and shall not perform SCCP Subsystem Management of the destination. If BellSouth performs final GTT to a Louisville Telephone database, then Louisville Telephone agrees to provide BellSouth with the Destination Point Code for Louisville Telephone database.

- 9.3.2.5 STPs shall provide all functions of the OMAP as specified in applicable industry standard technical references, which may include, where available in BellSouth's network, MTP Routing Verification Test (MRVT); and SCCP Routing Verification Test (SRVT).
- 9.3.2.6 Where the destination signaling point is a BellSouth local or tandem switching system or database, or is a Louisville Telephone or third party local or tandem switching system directly connected to the BellSouth SS7 network, STPs shall perform MRVT and SRVT to the destination signaling point. In all other cases, STPs shall perform MRVT and SRVT to a gateway pair of STPs in an SS7 network connected with the BellSouth SS7 network. This requirement may be superseded by the specifications for Internetwork MRVT and SRVT when these become approved ANSI standards and available capabilities of BellSouth STPs.

# 9.4 SS7 Advanced Intelligent Network (AIN) Access

- 9.4.1 When technically feasible and upon request by Louisville Telephone, SS7 AIN Access shall be made available in association with switching. SS7 AIN Access is the provisioning of AIN 0.1 triggers in an equipped BellSouth local switch and interconnection of the BellSouth SS7 network with Louisville Telephone's SS7 network to exchange TCAP queries and responses with a Louisville Telephone SCP.
- 9.4.2 SS7 AIN Access shall provide Louisville Telephone SCP access to an equipped BellSouth local switch via interconnection of BellSouth's SS7 and Louisville Telephone SS7 Networks. BellSouth shall offer SS7 AIN Access through its STPs. If BellSouth requires a mediation device on any part of its network specific to this form of access, BellSouth must route its messages in the same manner. The interconnection arrangement shall result in the BellSouth local switch recognizing the Louisville Telephone SCP as at least at parity with BellSouth's SCPs in terms of interfaces, performance and capabilities.
- 9.4.3 Interface Requirements

- 9.4.3.1 BellSouth shall provide the following STP options to connect Louisville Telephone or Louisville Telephone-designated local switching systems to the BellSouth SS7 network:
- 9.4.3.1.1 An A-link interface from Louisville Telephone local switching systems; and,
- 9.4.3.1.2 A B-link interface from Louisville Telephone local STPs.
- 9.4.3.2 Each type of interface shall be provided by one or more layers of signaling links.
- 9.4.3.3 The Signaling Point of Interconnection for each link shall be located at a cross-connect element in the Central Office (CO) where the BellSouth STP is located. There shall be a DS1 or higher rate transport interface at each of the SPOIs. Each signaling link shall appear as a DS0 channel within the DS1 or higher rate interface.
- 9.4.3.4 BellSouth shall provide intraoffice diversity between the Signaling Point of Interconnection and BellSouth STPs, so that no single failure of intraoffice facilities or equipment shall cause the failure of both B-links in a layer connecting to a BellSouth STP.
- 9.4.3.5 STPs shall provide all functions of the MTP as defined in the applicable industry standard technical references.
- 9.4.4 Message Screening
- 9.4.4.1 BellSouth shall set message screening parameters so as to accept valid messages from Louisville Telephone local or tandem switching systems destined to any signaling point within BellSouth's SS7 network where the Louisville Telephone switching system has a valid signaling relationship.
- 9.4.4.2 BellSouth shall set message screening parameters so as to pass valid messages from Louisville Telephone local or tandem switching systems destined to any signaling point or network accessed through BellSouth's SS7 network where the Louisville Telephone switching system has a valid signaling relationship.
- 9.4.4.3 BellSouth shall set message screening parameters so as to accept and pass/send valid messages destined to and from Louisville Telephone from any signaling point or network interconnected through BellSouth's SS7 network where the Louisville Telephone SCP has a valid signaling relationship.

### 9.5 <u>Service Control Points/Databases</u>

9.5.1 Call Related Databases provide the storage of, access to, and manipulation of information required to offer a particular service and/or capability. BellSouth shall provide access to the following Databases: Local Number Portability, LIDB, Toll Free Number Database, Automatic Location Identification/Data Management

System, and Calling Name Database. BellSouth also provides access to Service Creation Environment and Service Management System (SCE/SMS) application databases and Directory Assistance.

- 9.5.2 A Service Control Point (SCP) is deployed in a SS7 network that executes service application logic in response to SS7 queries sent to it by a switching system also connected to the SS7 network. Service Management Systems provide operational interfaces to allow for provisioning, administration and maintenance of subscriber data and service application data stored in SCPs.
- 9.5.3 Technical Requirements for SCPs/Databases
- 9.5.3.1 BellSouth shall provide physical access to SCPs through the SS7 network and protocols with TCAP as the application layer protocol.
- 9.5.3.2 BellSouth shall provide physical interconnection to databases via industry standard interfaces and protocols (e.g. SS7, ISDN and X.25).
- 9.5.3.3 The reliability of interconnection options shall be consistent with requirements for diversity and survivability.

### 9.6 **Local Number Portability Database**

9.6.1 The Permanent Number Portability (PNP) database supplies routing numbers for calls involving numbers that have been ported from one local service provider to another. BellSouth agrees to provide access to the PNP database at rates, terms and conditions as set forth by BellSouth and in accordance with an effective FCC or Commission directive.

### 9.7 **SS7 Network Interconnection**

- 9.7.1 SS7 Network Interconnection is the interconnection of Louisville Telephone local signaling transfer point switches or Louisville Telephone local or tandem switching systems with BellSouth signaling transfer point switches. This interconnection provides connectivity that enables the exchange of SS7 messages among BellSouth switching systems and databases, Louisville Telephone local or tandem switching systems, and other third-party switching systems directly connected to the BellSouth SS7 network.
- 9.7.2 The connectivity provided by SS7 Network Interconnection shall fully support the functions of BellSouth switching systems and databases and Louisville Telephone or other third-party switching systems with A-link access to the BellSouth SS7 network.
- 9.7.3 If traffic is routed based on dialed or translated digits between a Louisville Telephone local switching system and a BellSouth or other third-party local switching system, either directly or via a BellSouth tandem switching system, then

it is a requirement that the BellSouth SS7 network convey via SS7 Network Interconnection the TCAP messages that are necessary to provide Call Management services (Automatic Callback, Automatic Recall, and Screening List Editing) between the Louisville Telephone local signaling transfer point switches and BellSouth or other third-party local switch.

- 9.7.4 SS7 Network Interconnection shall provide:
- 9.7.4.1 Signaling Data Link functions, as specified in ANSI T1.111.2;
- 9.7.4.2 Signaling Link functions, as specified in ANSI T1.111.3; and
- 9.7.4.3 Signaling Network Management functions, as specified in ANSI T1.111.4.
- 9.7.5 SS7 Network Interconnection shall provide all functions of the SCCP necessary for Class 0 (basic connectionless) service, as specified in ANSI T1.112. This includes Global Title Translation (GTT) and SCCP Management procedures, as specified in ANSI T1.112.4. Where the destination signaling point is a BellSouth switching system or DB, or is another third-party local or tandem switching system directly connected to the BellSouth SS7 network, SS7 Network Interconnection shall include final GTT of messages to the destination and SCCP Subsystem Management of the destination. Where the destination signaling point is a Louisville Telephone local or tandem switching system, SS7 Network Interconnection shall include intermediate GTT of messages to a gateway pair of Louisville Telephone local STPs, and shall not include SCCP Subsystem Management of the destination.
- 9.7.6 SS7 Network Interconnection shall provide all functions of the Integrated Services Digital Network User Part, as specified in ANSI T1.113.
- 9.7.7 SS7 Network Interconnection shall provide all functions of the TCAP, as specified in ANSI T1.114.
- 9.7.8 If Internetwork MRVT and SRVT become approved ANSI standards and available capabilities of BellSouth STPs, SS7 Network Interconnection may provide these functions of the OMAP.
- 9.7.9 Interface Requirements
- 9.7.9.1 The following SS7 Network Interconnection interface options are available to connect Louisville Telephone or Louisville Telephone-designated local or tandem switching systems or signaling transfer point switches to the BellSouth SS7 network:
- 9.7.9.1.1 A-link interface from Louisville Telephone local or tandem switching systems; and
- 9.7.9.1.2 B-link interface from Louisville Telephone STPs.

- 9.7.9.2 The Signaling Point of Interconnection for each link shall be located at a cross-connect element in the central office where the BellSouth STP is located. There shall be a DS1 or higher rate transport interface at each of the Signaling Points of interconnection. Each signaling link shall appear as a DS0 channel within the DS1 or higher rate interface.
- 9.7.9.3 BellSouth shall provide intraoffice diversity between the Signaling Points of Interconnection and the BellSouth STP, so that no single failure of intraoffice facilities or equipment shall cause the failure of both B-links in a layer connecting to a BellSouth STP.
- 9.7.9.4 The protocol interface requirements for SS7 Network Interconnection include the MTP, ISDNUP, SCCP, and TCAP. These protocol interfaces shall conform to the applicable industry standard technical references.
- 9.7.9.5 BellSouth shall set message screening parameters to accept messages from Louisville Telephone local or tandem switching systems destined to any signaling point in the BellSouth SS7 network with which the Louisville Telephone switching system has a valid signaling relationship.

## 10 Operator Service and Directory Assistance

- Operator Service provides: (1) operator handling for call completion (for example, collect, third number billing, and manual calling-card calls), (2) operator or automated assistance for billing after the end user has dialed the called number (for example, calling card calls); and (3) special services including but not limited to Busy Line Verification and Emergency Line Interrupt (ELI), Emergency Agency Call, and Operator-assisted Directory Assistance.
- 10.2 Upon request for BellSouth Operator Services, BellSouth shall:
- 10.2.1 Process 0+ and 0- dialed local calls.
- 10.2.2 Process 0+ and 0- intraLATA toll calls.
- 10.2.3 Process calls that are billed to Louisville Telephone end user's calling card that can be validated by BellSouth.
- 10.2.4 Process person-to-person calls.
- 10.2.5 Process collect calls.
- 10.2.6 Provide the capability for callers to bill to a third party and shall also process such calls.
- 10.2.7 Process station-to-station calls.

10.2.8 Process Busy Line Verify and Emergency Line Interrupt requests. 10.2.9 Process emergency call trace originated by Public Safety Answering Points. 10.2.10 Process operator-assisted directory assistance calls. 10.2.11 Adhere to equal access requirements, providing Louisville Telephone local end users the same IXC access as provided to BellSouth end users. 10.2.12 Exercise at least the same level of fraud control in providing Operator Service to Louisville Telephone that BellSouth provides for its own operator service. 10.2.13 Perform Billed Number Screening when handling Collect, Person-to-Person, and Billed-to-Third-Party calls. 10.2.14 Direct customer account and other similar inquiries to the customer service center designated by Louisville Telephone. 10.2.15 Provide call records to Louisville Telephone in accordance with ODUF standards specified in Attachment 7. 10.2.16 The interface requirements shall conform to the interface specifications for the platform used to provide Operator Services as long as the interface conforms to industry standards. 10.3 **Directory Assistance Service** 10.3.1 Directory Assistance Service provides local end user telephone number listings with the option to complete the call at the caller's direction separate and distinct from local switching. 10.3.2 Directory Assistance Service shall provide up to two listing requests per call. If available and if requested by Louisville Telephone's end user, BellSouth shall provide caller-optional directory assistance call completion service at rates contained in this Attachment to one of the provided listings. 10.3.3 **Directory Assistance Service Updates** 10.3.3.1 BellSouth shall update end user listings changes daily. These changes include: 10.3.3.1.1 New end user connections 10.3.3.1.2 End user disconnections 10.3.3.1.3 End user address changes 10.3.3.2 These updates shall also be provided for non-listed and non-published numbers for use in emergencies.

### 10.4 Branding for Operator Call Processing and Directory Assistance

- 10.4.1 BellSouth's branding feature provides a definable announcement to Louisville Telephone end users using Directory Assistance (DA)/Operator Call Processing (OCP) prior to placing such end users in queue or connecting them to an available operator or automated operator system. This feature allows Louisville Telephone to have its calls custom branded with Louisville Telephone's name on whose behalf BellSouth is providing Directory Assistance and/or Operator Call Processing. Rates for the branding features are set forth in this Attachment.
- BellSouth offers three (3) service levels of branding to Louisville Telephone when ordering BellSouth's Directory Assistance and Operator Call Processing.
- 10.4.2.1 Service Level 1 BellSouth Branding
- 10.4.2.2 Service Level 2 Unbranding
- 10.4.2.3 Service Level 3 Custom Branding
- Where Louisville Telephone resells BellSouth's services or purchases unbundled local switching from BellSouth, and utilizes a directory assistance provider and operator services provider other than BellSouth, BellSouth will route Louisville Telephone's end user calls to that provider through Selective Carrier Routing.

#### 10.4.4 For Use with an Unbundled Port

- 10.4.4.1 Selective Call Routing using Line Class Codes (SCR-LCC) provides the capability for Louisville Telephone to have its OS/DA calls routed to BellSouth's OS/DA platform for BellSouth provided Custom Branded or Unbranded OS/DA or to its own or an alternate OS/DA platform for Self-Branded OS/DA. SCR-LCC is only available if line class code capacity is available in the requested BellSouth end office switches.
- 10.4.4.2 Custom Branding for Directory Assistance is not available for certain classes of service, including but not limited to Hotel/Motel services, WATS service, and certain PBX services.
- Where available, Louisville Telephone specific and unique line class codes are programmed in each BellSouth end office switch where Louisville Telephone intends to serve end users with customized OS/DA branding. The line class codes specifically identify Louisville Telephone's end users so OS/DA calls can be routed over the appropriate trunk group to the requested OS/DA platform. Additional line class codes are required in each end office if the end office serves multiple NPAs (i.e., a unique LCC is required per NPA), and/or if the end office switch serves multiple rate areas and Louisville Telephone intends to provide Louisville Telephone -branded OS/DA to its end users in these multiple rate areas.

- 10.4.4.4 BellSouth Branding is the Default Service Level.
- 10.4.4.5 SCR-LCC supporting Custom Branding and Self Branding require Louisville Telephone to order dedicated trunking from each BellSouth end office identified by Louisville Telephone, either to the BellSouth Traffic Operator Position System (TOPS) for Custom Branding or to the Louisville Telephone Operator Service Provider for Self Branding. Separate trunk groups are required for Operator Services and for Directory Assistance. Rates for trunks are set forth in applicable BellSouth tariffs.
- 10.4.4.6 Unbranding Unbranded Directory Assistance and/or Operator Call Processing calls ride common trunk groups provisioned by BellSouth from those end offices identified by Louisville Telephone to the BellSouth TOPS. These calls are routed to "No Announcement."
- 10.4.4.7 The Rates for SCR-LCC are as set forth in this Attachment. There is a nonrecurring charge for the establishment of each Line Class Code in each BellSouth central office. Furthermore, for Unbranded and Custom Branded OS/DA provided by BellSouth Operator Services with unbundled ports and unbundled port/loop switch combinations, monthly recurring usage charges shall apply for the UNEs necessary to provide the service, such as end office and tandem switching and common transport. A flat rated end office switching charge shall apply to Self-Branded OS/DA when used in conjunction with unbundled ports and unbundled port/loop switch combinations.
- In addition to the branding methods described in this Section, Unbranding and Custom Branding are also available for Directory Assistance, Operator Call Processing or both via Originating Line Number Screening (OLNS) software. When utilizing this method of Unbranding or Custom Branding, Louisville Telephone shall not be required to purchase dedicated trunking.
- 10.4.4.9 For BellSouth to provide Unbranding or Custom Branding via OLNS software for Operator Call Processing or for Directory Assistance, Louisville Telephone must have its Operating Company Number ("OCN(s)") and telephone numbers reside in BellSouth's LIDB; however, a BellSouth LIDB Storage Agreement is not required. To implement Unbranding and Custom Branding via OLNS software, Louisville Telephone must submit a manual order form which requires, among other things, Louisville Telephone's OCN and a forecast for the traffic volume anticipated for each BellSouth TOPS during the peak busy hour. Louisville Telephone shall provide updates to such forecast on a quarterly basis and at any time such forecasted traffic volumes are expected to change significantly. Upon Louisville Telephone's purchase of Unbranding or Custom Branding using OLNS software for any particular TOPS, all Louisville Telephone end users served by that TOPS will receive the Unbranded "no announcement" or the Custom Branded announcement.

10.4.4.10 Rates for Unbranding and Custom Branding via OLNS software for Directory Assistance and for Operator Call Processing are as set forth in this Attachment. Notwithstanding anything to the contrary in this Agreement, to the extent BellSouth is unable to bill Louisville Telephone applicable charges currently, BellSouth shall track such charges and will bill the same retroactively at such time as a billing process is implemented. In addition to the charges for Unbranding and Custom Branding via OLNS software, Louisville Telephone shall continue to pay BellSouth applicable labor and other charges for the use of BellSouth's Directory Assistance and Operator Call Processing platforms as set forth in this Attachment. Further, where Louisville Telephone is purchasing unbundled local switching from BellSouth, UNE usage charges for end office switching, tandem switching and transport, as applicable, shall continue to apply.

#### 10.4.5 For Facilities Based Carriers

- 10.4.5.1 All Service Levels require Louisville Telephone to order dedicated trunking from their end office(s) point of interface to the BellSouth TOPS Switches. Rates for trunks are set forth in applicable BellSouth tariffs.
- 10.4.5.2 Customized Branding includes charges for the recording of the branding announcement and the loading of the audio units in each TOPS Switch and Network Applications Vehicle (NAV) equipment for which Louisville Telephone requires service.
- 10.4.5.3 Directory Assistance customized branding uses:
- 10.4.5.3.1 the recording of Louisville Telephone;
- 10.4.5.3.2 the front-end loading of the Digital Recorded Announcement Machine (DRAM) in each TOPS switch.
- 10.4.5.4 Operator Call Processing customized branding uses:
- 10.4.5.4.1 the recording of Louisville Telephone;
- 10.4.5.4.2 the front-end loading of the DRAM in the TOPS Switch;
- the 0- automation loading for the audio units in the Enhanced Billing and Access Service (EBAS) in the Network Applications Vehicle (NAV).

# 10.5 <u>Directory Assistance Database Service (DADS)</u>

10.5.1 BellSouth shall make its Directory Assistance Database Service (DADS) available at the rates set forth in this Attachment solely for the expressed purpose of providing Directory Assistance type services to Louisville Telephone end users. The term "end user" denotes any entity that obtains Directory Assistance type services for its own use from a DADS customer. Directory Assistance type

service is defined as Voice Directory Assistance (DA Operator assisted) and Electronic Directory Assistance (Data System assisted). Louisville Telephone agrees that DADS will not be used for any purpose that violates federal or state laws, statutes, regulatory orders or tariffs. For the purposes of provisioning a Directory Assistance type service, all terms and conditions of GSST A38 apply and are incorporated by reference herein. Except for the permitted uses, Louisville Telephone agrees not to disclose DADS to others and shall provide due care in providing for the security and confidentiality of DADS.

- 10.5.2 BellSouth shall initially provide Louisville Telephone with a Base File of subscriber listings via magnetic tape. DADS is available and may be ordered on a Business, Residence or combined Business and Residence listings basis for each central office requested. BellSouth will require approximately 30- 45 days after receiving an order from Louisville Telephone to prepare the Base File.
- BellSouth will provide updates on either a daily or weekly basis reflecting all listing change activity occurring since Louisville Telephone's previous update. Delivery of updates will commence immediately after Louisville Telephone receives the Base File. Updates will be provided via magnetic tape unless BellSouth and Louisville Telephone mutually develop CONNECT: Direct TM electronic connectivity. Louisville Telephone will pay all costs associated with CONNECT: Direct TM connectivity, which will vary depending upon volume and mileage.
- 10.5.4 Louisville Telephone authorizes the inclusion of Louisville Telephone Directory Assistance listings in the BellSouth Directory Assistance products, including but not limited to DADS. Any other use is not authorized.

### 10.6 **Direct Access to Directory Assistance Service**

- 10.6.1 Direct Access to Directory Assistance Service (DADAS) will provide Louisville Telephone's directory assistance operators with the ability to search all available BellSouth subscriber listings using the Directory Assistance search format. DADAS will also provide Louisville Telephone with the ability to search all available subscriber listings in BellSouth's out-of-region listing database. Subscription to DADAS will allow Louisville Telephone to utilize its own switch, operator workstations and optional audio subsystems.
- 10.6.2 Rates, terms and conditions for provisioning DADAS are as set forth in the FCC tariff No. 1.

### 11 Automatic Location Identification/Data Management System (ALI/DMS)

11.1 The ALI/DMS Database contains end user information (including name, address, telephone information, and sometimes special information from the local service provider or end user) used to determine to which Public Safety Answering Point

("PSAP") to route the call. The ALI/DMS database is used to provide enhanced routing flexibility for E911.

### 11.2 Technical Requirements

- 11.2.1 BellSouth shall provide Louisville Telephone a data link to the ALI/DMS database or permit Louisville Telephone to provide its own data link to the ALI/DMS database. BellSouth shall provide error reports from the ALI/DMS database to Louisville Telephone after Louisville Telephone inputs end user information into the ALI/DMS database. Alternately, Louisville Telephone may request that BellSouth enter Louisville Telephone's end user information into the database, and validate end user information.
- When BellSouth is responsible for administering the ALI/DMS database in its entirety, ported number NXXs entries for the ported numbers should be maintained unless Louisville Telephone requests otherwise and shall be updated if Louisville Telephone requests, provided Louisville Telephone supplies BellSouth with the updates.
- When Remote Call Forwarding (RCF) is used to provide number portability to the local end user and a remark or other appropriate field information is available in the database, the shadow or "forwarded-to" number and an indication that the number is ported shall be added to the customer record.
- 11.2.4 If BellSouth is responsible for configuring PSAP features (for cases when the PSAP or BellSouth supports an ISDN interface) it shall ensure that CLASS Automatic Recall (Call Return) is not used to call back to the ported number. Although BellSouth currently does not have ISDN interface, BellSouth agrees to comply with this requirement once ISDN interfaces are in place.
- 11.3 Interface Requirements
- 11.3.1 The interface between the E911 Switch or Tandem and the ALI/DMS database for Louisville Telephone end users shall meet industry standards.

#### 12 Calling Name (CNAM) Database Service

- 12.1 CNAM is the ability to associate a name with the calling party number, allowing the end user (to which a call is being terminated) to view the calling party's name before the call is answered. This service also provides Louisville Telephone the opportunity to load and store its subscriber names in the BellSouth CNAM SCPs.
- 12.2 Louisville Telephone shall submit to BellSouth a notice of its intent to access and utilize BellSouth CNAM Database Services. Said notice shall be in writing, no less than 60 days prior to Louisville Telephone's access to BellSouth's CNAM Database Services and shall be addressed to Louisville Telephone's Account Manager.

- BellSouth's provision of CNAM Database Services to Louisville Telephone requires interconnection from Louisville Telephone to BellSouth CNAM Service Control Points (SCPs). Such interconnections shall be established pursuant to Attachment 3 of this Agreement, incorporated herein by this reference.
- In order to formulate a CNAM query to be sent to the BellSouth CNAM SCP, Louisville Telephone shall provide its own CNAM SSP. Louisville Telephone's CNAM SSPs must be compliant with TR-NWT-001188, "CLASS Calling Name Delivery Generic Requirements".
- 12.5 If Louisville Telephone elects to access the BellSouth CNAM SCP via a third party CCS7 transport provider, the third party CCS7 provider shall interconnect with the BellSouth CCS7 network according to BellSouth's Common Channel Signaling Interconnection Guidelines and Telcordia's CCS Network Interface Specification document, TR-TSV-000905. In addition, the third party provider shall establish CCS7 interconnection at the BellSouth Local Signal Transfer Points (LSTPs) serving the BellSouth CNAM SCPs that Louisville Telephone desires to query.
- 12.6 If Louisville Telephone queries the BellSouth CNAM SCP via a third party national SS7 transport provider, the third party SS7 provider shall interconnect with the BellSouth CCS7 network according to BellSouth's Common Channel Signaling Interconnection Guidelines and Telcordia's CCS Network Interface Specification document, TR-TSV-000905. In addition, the third party provider shall establish SS7 interconnection at one or more of the BellSouth Gateway Signal Transfer Points (STPs). The payment of all costs associated with the transport of SS7 signals via a third party will be established by mutual agreement of the Parties and this Agreement shall be amended in accordance with modification of the General Terms and Conditions incorporated herein by this reference.
- 12.7 The mechanism to be used by Louisville Telephone for initial CNAM record load and/or updates shall be determined by mutual agreement. The initial load and all updates shall be provided by Louisville Telephone in the BellSouth specified format and shall contain records for every working telephone number that can originate phone calls. It is the responsibility of Louisville Telephone to provide accurate information to BellSouth on a current basis.
- 12.8 Updates to the SMS shall occur no less than once a week, reflect service order activity affecting either name or telephone number, and involve only record additions, deletions or changes.
- Louisville Telephone CNAM records provided for storage in the BellSouth CNAM SCP shall be available, on a SCP query basis only, to all Parties querying the BellSouth CNAM SCP. Further, CNAM service shall be provided by each Party consistent with state and/or federal regulation.

- Service Creation Environment and Service Management System (SCE/SMS)
  Advanced Intelligent Network (AIN) Access
- BellSouth's Service Creation Environment and Service Management System (SCE/SMS) Advanced Intelligent Network (AIN) Access shall provide Louisville Telephone the capability to create service applications in a BellSouth SCE and deploy those applications in a BellSouth SMS to a BellSouth SCP.
- BellSouth's SCE/SMS AIN Access shall provide access to SCE hardware, software, testing and technical support (e.g., help desk, system administrator) resources available to Louisville Telephone. Training, documentation, and technical support will address use of SCE and SMS access and administrative functions, but will not include support for the creation of a specific service application.
- 13.3 BellSouth SCP shall partition and protect Louisville Telephone service logic and data from unauthorized access.
- When Louisville Telephone selects SCE/SMS AIN Access, BellSouth shall provide training, documentation, and technical support to enable Louisville Telephone to use BellSouth's SCE/SMS AIN Access to create and administer applications.
- 13.5 Louisville Telephone access will be provided via remote data connection (e.g., dial-in, ISDN).
- 13.6 BellSouth shall allow Louisville Telephone to download data forms and/or tables to BellSouth SCP via BellSouth SMS without intervention from BellSouth.

#### 14 Basic 911 and E911

- 14.1 Basic 911 and E911 provides a caller access to the applicable emergency service bureau by dialing 911.
- 14.2 <u>Basic 911 Service Provisioning.</u> BellSouth will provide to Louisville Telephone a list consisting of each municipality that subscribes to Basic 911 service. The list will also provide, if known, the E911 conversion date for each municipality and, for network routing purposes, a ten-digit directory number representing the appropriate emergency answering position for each municipality subscribing to 911. Louisville Telephone will be required to arrange to accept 911 calls from its end users in municipalities that subscribe to Basic 911 service and translate the 911 call to the appropriate 10-digit directory number as stated on the list provided by BellSouth. Louisville Telephone will be required to route that call to BellSouth at the appropriate tandem or end office. When a municipality converts to E911 service, Louisville Telephone will be required to begin using E911 procedures.

- 14.3 E911 Service Provisioning. Louisville Telephone shall install a minimum of two dedicated trunks originating from the Louisville Telephone serving wire center and terminating to the appropriate E911 tandem. The dedicated trunks shall be, at a minimum, DS-0 level trunks configured either as a 2-wire analog interface or as part of a digital (1.544 Mb/s) interface. Either configuration shall use CAMA-type signaling with multifrequency ("MF") pulsing that will deliver automatic number identification ("ANI") with the voice portion of the call. If the user interface is digital, MF pulses, as well as other AC signals, shall be encoded per the u-255 Law convention. Louisville Telephone will be required to provide BellSouth daily updates to the E911 database. Louisville Telephone will be required to forward 911 calls to the appropriate E911 tandem, along with ANI, based upon the current E911 end office to tandem homing arrangement as provided by BellSouth. If the E911 tandem trunks are not available, Louisville Telephone will be required to route the call to a designated 7-digit local number residing in the appropriate Public Service Answering Point ("PSAP"). This call will be transported over BellSouth's interoffice network and will not carry the ANI of the calling party. Louisville Telephone shall be responsible for providing BellSouth with complete and accurate data for submission to the 911/E911 database for the purpose of providing 911/E911 to its end users.
- 14.4 <u>Rates.</u> Charges for 911/E911 service are borne by the municipality purchasing the service. BellSouth will impose no charge on Louisville Telephone beyond applicable charges for BellSouth trunking arrangements.
- 14.5 Basic 911 and E911 functions provided to Louisville Telephone shall be at least at parity with the support and services that BellSouth provides to its end users for such similar functionality.
- 14.6 The detailed practices and procedures for 911/E911 services are contained in the E911 Local Exchange Carrier Guide For Facility-Based Providers as amended from time to time during the term of this Agreement.

### 15 Operational Support Systems (OSS)

BellSouth has developed and made available the following electronic interfaces by which Louisville Telephone may submit LSRs electronically.

LENS Local Exchange Navigation System

EDI Electronic Data Interchange

TAG Telecommunications Access Gateway

LSRs submitted by means of one of these electronic interfaces will incur an OSS electronic ordering charge. An individual LSR will be identified for billing purposes by its Purchase Order Number (PON). LSRs submitted by means other than one of these interactive interfaces (mail, fax, courier, etc.) will incur a manual order charge. All OSS charges are specified in Rate Exhibit B of this Attachment 2.

- 15.3 Denial/Restoral OSS Charge
- 15.3.1 In the event Louisville Telephone provides a list of customers to be denied and restored, rather than an LSR, each location on the list will require a separate PON and, therefore will be billed as one LSR per location.
- 15.4 Cancellation OSS Charge
- 15.4.1 Louisville Telephone will incur an OSS charge for an accepted LSR that is later canceled.
- Supplements or clarifications to a previously billed LSR will not incur another OSS charge.
- 15.4.3 Network Elements and Other Services Manual Additive
- 15.4.3.1 The Commissions in some states have ordered per-element manual additive non-recurring charges (NRC) for Network Elements and Other Services ordered by means other than one of the interactive interfaces. These ordered Network Elements and Other Services manual additive NRCs will apply in these states, rather than the charge per LSR. The per-element charges are listed on the Rate Tables in Exhibit B.

#### **EXHIBIT A**

#### LINE INFORMATION DATA BASE (LIDB)

#### FACILITIES BASED STORAGE AGREEMENT

#### I. Definitions

- A. Billing number a number that Louisville Telephone creates for the purpose of identifying an account liable for charges. This number may be a line or a special billing number.
- B. Line number a ten-digit number that identifies a telephone line administered by Louisville Telephone.
- C. Special billing number a ten-digit number that identifies a billing account established by Louisville Telephone.
- D. Calling Card number a billing number plus PIN number.
- E. PIN number a four-digit security code assigned by Louisville Telephone that is added to a billing number to compose a fourteen-digit calling card number.
- F. Toll billing exception indicator associated with a billing number to indicate that it is considered invalid for billing of collect calls or third number calls or both, by Louisville Telephone.
- G. Billed Number Screening refers to the activity of determining whether a toll billing exception indicator is present for a particular billing number.
- H. Calling Card Validation refers to the activity of determining whether a particular calling card number exists as stated or otherwise provided by a caller.
- I. Billing number information information about billing number, Calling Card number and toll billing exception indicator provided to BellSouth by Louisville Telephone.

#### II. General

A. This Agreement sets forth the terms and conditions pursuant to which BellSouth agrees to store in its LIDB certain information at the request of Louisville Telephone and pursuant to which BellSouth, its LIDB customers and Louisville Telephone shall have access to such information. In addition, this Agreement sets forth the terms and conditions for Louisville Telephone's provision of billing number information to BellSouth for inclusion in BellSouth's LIDB. Louisville Telephone understands that BellSouth provides access to information in its LIDB to various telecommunications service providers pursuant to applicable tariffs and agrees that information stored at the request of Louisville Telephone, pursuant to this Agreement, shall be available to those telecommunications service providers. The terms and conditions contained

herein shall hereby be made a part of this Interconnection Agreement upon notice to Louisville Telephone's account team to activate this LIDB Storage Agreement. The General Terms and Conditions of the Interconnection/Resale Agreement shall govern this LIDB Storage Agreement.

B. BellSouth will provide responses to on-line, call-by-call queries to billing number information for the following purposes:

## 1. Billed Number Screening

BellSouth is authorized to use the billing number information to determine whether Louisville Telephone has identified the billing number as one that should not be billed for collect or third number calls.

### 2. Calling Card Validation

BellSouth is authorized to validate a 14-digit Calling Card number where the first 10 digits are a line number or special billing number assigned by BellSouth and where the last four digits (PIN) are a security code assigned by BellSouth.

#### 3. Fraud Control

BellSouth will provide seven days per week, 24-hours per day, fraud monitoring on Calling Cards, bill-to-third and collect calls made to numbers in BellSouth's LIDB, provided that such information is included in the LIDB query. BellSouth will establish fraud alert thresholds and will notify Louisville Telephone of fraud alerts so that Louisville Telephone may take action it deems appropriate.

### III. Responsibilities of the Parties

A. BellSouth will administer all data stored in the LIDB, including the data provided by Louisville Telephone pursuant to this Agreement, in the same manner as BellSouth's data for BellSouth's end user customers. BellSouth shall not be responsible to Louisville Telephone for any lost revenue which may result from BellSouth's administration of the LIDB pursuant to its established practices and procedures as they exist and as they may be changed by BellSouth in its sole discretion from time to time.

### B. Billing and Collection Customers

BellSouth currently has in effect numerous billing and collection agreements with various interexchange carriers and billing clearinghouses and as such these billing and collection customers ("B&C Customers") query BellSouth's LIDB to determine whether to accept various billing options from end users. Until such time as BellSouth implements in its LIDB and its supporting systems the means to differentiate Louisville Telephone's data from BellSouth's data, the following terms and conditions shall apply:

- Louisville Telephone will accept responsibility for telecommunications services billed by BellSouth for its B&C Customers for Louisville Telephone's End User accounts which are resident in LIDB pursuant to this Agreement. Louisville Telephone authorizes BellSouth to place such charges on Louisville Telephone's bill from BellSouth and shall pay all such charges including, but not limited to, collect and third number calls.
- 2. Charges for such services shall appear on a separate BellSouth bill page identified with the name of the B&C Customers for which BellSouth is billing the charge.
- 3. Louisville Telephone shall have the responsibility to render a billing statement to its End Users for these charges, but Louisville Telephone shall pay BellSouth for the charges billed regardless of whether Louisville Telephone collects from Louisville Telephone's End Users.
- 4. BellSouth shall have no obligation to become involved in any disputes between Louisville Telephone and B&C Customers. BellSouth will not issue adjustments for charges billed on behalf of any B&C Customer to Louisville Telephone. It shall be the responsibility of Louisville Telephone and the B&C Customers to negotiate and arrange for any appropriate adjustments.

# C. SPNP Arrangements

- 1. BellSouth will include billing number information associated with exchange lines or SPNP arrangements in its LIDB. Louisville Telephone will request any toll billing exceptions via the Local Service Request (LSR) form used to order exchange lines, or the SPNP service request form used to order SPNP arrangements.
- 2. Under normal operating conditions, BellSouth shall include the billing number information in its LIDB upon completion of the service order establishing either the local exchange service or the SPNP arrangement, provided that BellSouth shall not be held responsible for any delay or failure in performance to the extent such delay or failure is caused by circumstances or conditions beyond BellSouth's reasonable control. BellSouth will store in its LIDB an unlimited volume of the working telephone numbers associated with either the local exchange lines or the SPNP arrangements. For local exchange lines or for SPNP arrangements, BellSouth will issue line-based calling cards only in the name of Louisville Telephone. BellSouth will not issue line-based calling cards in the name of Louisville Telephone wants to include calling card numbers assigned by Louisville Telephone in the BellSouth LIDB, a separate agreement is required.

#### V. Fees for Service and Taxes

- A. Louisville Telephone will not be charged a fee for storage services provided by BellSouth to Louisville Telephone, as described in this LIDB Facilities Based Storage Agreement.
- B. Sales, use and all other taxes (excluding taxes on BellSouth's income) determined by BellSouth or any taxing authority to be due to any federal, state or local taxing jurisdiction with respect to the provision of the service set forth herein will be paid by Louisville Telephone in accordance with the tax provisions set forth in the General Terms and Conditions of this Agreement.

UNBU	NDLED	NETWORK ELEMENTS - Kentucky												P	ttachment: 2		Exhibit: B
														Incremental	Incremental	Incremental	Incremental
														Charge -	Charge -	Charge -	Charge -
CATE	NOTES	RATE ELEMENTS	Interi	7	BCS	USOC			RATES(\$)			Svc Order	Svc Order	Manual Svc			Manual Svc
GORY	NOTES	RATE ELEMENTS	m	Zone	BCS	USUC			KATES(\$)			Submitted			Order vs.	Order vs.	Order vs.
												Elec	Manually	Electronic-		Electronic-	Electronic-
												per LSR		1st	Add'l	Disc 1st	Disc Add'l
							Rec	Nonrec	urring	Nonrecurring	Disconnect				RATES (\$)		
								First	Add'l	First	Add'l			SOMAN		SOMAN	SOMAN
		e" shown in the sections for stand-alone loops or loops as p				graphically	Deaveraged UN	E Zones. To v	iew Geograph	ically Deaverag	ged UNE Zone	Designation	ns by Centra	al Office, refe	r to Internet V	lebsite:	
		ww.interconnection.bellsouth.com/become_a_clec/html/inter	connec	tion.ht	m		1								1		
OPERA	HONAL	SUPPORT SYSTEMS															
	NOTE: /	1) Electronic Corvice Order. CLEC should contect its control	4 222	iotor it	it profess the state of	nacifia alaat	rania sarrias a	rdorina oborac	o oo ordorod b	w the State Co	mmissians T	ha alaatran	ia carriica ar	rdorina obora	o ourrontly of	ntained in thi	io roto
		<ol> <li>Electronic Service Order: CLEC should contact its contract s the BellSouth regional electronic service ordering charge.</li> </ol>															is rate
-		s the bensouth regional electronic service ordering charge.  2) Any element that can be ordered electronically will be bille															ly For
		ements that cannot be ordered electronically at present per t															
		charge, SOMAN, will be applied to a CLECs bill when it sub				σαιοί	, ,	go mat v				y oap		10	Siomen		
		Manual Service Order Charge, per LSR, Disconnect Only (KY)				SOMAN				0.99							
		Electronic OSS Charge, per LSR, submitted via BST's OSS															
	i	nteractive interfaces (Regional)				SOMEC		3.50									
		KCHANGE ACCESS LOOP															
		ANALOG VOICE GRADE LOOP			LIFANI	LIEALO	10.50	40.00	20.55	20.0=	7.0-		7.00				
-		2-Wire Analog Voice Grade Loop - Service Level 1- Zone 1		2	UEANL UEANL	UEAL2 UEAL2	10.56 15.34	46.66 46.66	22.57 22.57	26.65 26.65	7.65 7.65		7.86 7.86				
_		2-Wire Analog Voice Grade Loop - Service Level 1- Zone 2 2-Wire Analog Voice Grade Loop - Service Level 1- Zone 3			UEANL	UEAL2	31.11	46.66	22.57	26.65	7.65		7.86				
_		Loop Testing - Basic 1st Half Hour		3	UEANL	URET1	31.11	46.88	46.88	26.03	7.05		7.86				
		Loop Testing Basic 1st Hall Hour			UEANL	URETA		24.16	24.16				7.86				
		Engineering Information Document (EI)			UEANL			13.49	13.49								
		Manual Order Coordination for UVL-SL1s (per loop)			UEANL	UEAMC		9.00	9.00								
		Order Coordination for Specified Conversion Time for UVL-SL1															
		(per LSR)			UEANL	OCOSL		23.01	23.01								
		Unbundled COPPER LOOP			LIEO	LIEGOV	40.50	44.07	00.00	05.04	0.05		7.00				
-	- 1	2-Wire Unbundled Copper Loop - Non-Designed Zone 1			UEQ UEQ	UEQ2X UEQ2X	10.58 11.51	44.97 44.97	20.89 20.89	25.64 25.64	6.65 6.65		7.86 7.86				
_		2 Wire Unbundled Copper Loop - Non-Designed - Zone 2 2 Wire Unbundled Copper Loop - Non-Designed - Zone 3	-		UEQ	UEQ2X UEQ2X	13.19	44.97	20.89	25.64	6.65		7.86				
		Order Coordination 2 Wire Unbundled Copper Loop - Non-	-	3	ULQ	ULQZX	13.19	44.57	20.09	23.04	0.05		7.00				
		Designed (per loop)			UEQ	USBMC		9.00	9.00								
		Engineering Information Document			UEQ			13.49	13.49								
		Loop Testing - Basic 1st Half Hour			UEQ	URET1		46.88	46.88				7.86				
		Loop Testing - Basic Additional Half Hour			UEQ	URETA		24.16	24.16				7.86				
		KCHANGE ACCESS LOOP															
		ANALOG VOICE GRADE LOOP															
		2 Wire Analog Voice Grade Loop-Service Level 1-Line Splitting- Zone 1		1	UEPSR UEPSB	UEALS	10.56	46.66	22.57	26.65	7.65		7.86				
		2 Wire Analog Voice Grade Loop-Service Level 1-Line Splitting-		+-	OLI OK OLFOD	ULALO	10.30	40.00	22.31	20.03	7.05		7.00		1	<del> </del>	
		Zone 1	1	1	UEPSR UEPSB	UEABS	10.56	46.66	22.57	26.65	7.65		7.86				
		2 Wire Analog Voice Grade Loop- Service Level 1-Line Splitting-				-											
		Zone 2	- 1	2	UEPSR UEPSB	UEALS	15.34	46.66	22.57	26.65	7.65		7.86			<u> </u>	
		Wire Analog Voice Grade Loop- Service Level 1-Line Splitting-							· · · · · · · · · · · · · · · · · · ·							1	-
		Zone 2	I	2	UEPSR UEPSB	UEABS	15.34	46.66	22.57	26.65	7.65		7.86				
		2 Wire Analog Voice Grade Loop-Service Level 1-Line Splitting-		2	LIEDOD LIEDOD	LIEALO	04.44	40.00	20.57	20.05	7.05		7.00				
-		Zone 3  2 Wire Analog Voice Grade Loop-Service Level 1-Line Splitting-	- 1	3	UEPSR UEPSB	UEALS	31.11	46.66	22.57	26.65	7.65		7.86		-		
		Zone 3	1	3	UEPSR UEPSB	UEABS	31.11	46.66	22.57	26.65	7.65		7.86				
UNBUN		KCHANGE ACCESS LOOP			CL. OIL OLI OD	22,100	01.11	40.00	22.01	20.00	7.00		7.50				
		ANALOG VOICE GRADE LOOP														İ	
		CLEC to CLEC Conversion Charge without outside dispatch														1	
		(UVL-SL1)			UEANL	UREWO		48.12	22.02				7.86				
		2-Wire Analog Voice Grade Loop - Service Level 2 w/Loop or															
		Ground Start Signaling - Zone 1		1	UEA	UEAL2	12.67	134.89	81.87	73.65	14.88		7.86				
		2-Wire Analog Voice Grade Loop - Service Level 2 w/Loop or		2	LIEA	LIEALO	47.45	404.00	04.07	70.05	44.00	1	7.00			1	
$\vdash$		Ground Start Signaling - Zone 2 2-Wire Analog Voice Grade Loop - Service Level 2 w/Loop or		2	UEA	UEAL2	17.45	134.89	81.87	73.65	14.88		7.86				
		Ground Start Signaling - Zone 3		3	UEA	UEAL2	33.22	134.89	81.87	73.65	14.88		7.86				
		Order Coordination for Specified Conversion Time (per LSR)			UEA	OCOSL	55.22	23.01	01.07	75.05	17.00		7.00		<u> </u>		
		C. 35. 555. dilitation for openined Conversion Time (per LON)			U-/ \	JUUJL		20.01				l		l		l .	

Version 4Q01: 01/31/02 Page 1 of 37

UNBUND	DLED	NETWORK ELEMENTS - Kentucky												Δ.	ttachment: 2		Exhibit: B
CATE	OTES	RATE ELEMENTS	Interi m	Zone	BCS	usoc			RATES(\$)				Submitted Manually	Incremental Charge - Manual Svc Order vs.	Incremental Charge - Manual Svc Order vs. Electronic- Add'l	Incremental Charge - Manual Svc Order vs. Electronic- Disc 1st	Incremental Charge - Manual Svo Order vs.
							Rec	Nonred First	curring Add'l	Nonrecurring First	g Disconnect Add'l	SOMEC	SOMAN	OSS	RATES (\$)	SOMAN	SOMAN
	2	2-Wire Analog Voice Grade Loop - Service Level 2 w/Reverse						FIRST	Add I	FIRST	Addi	SOMEC	SUMAN	SUMAN	SOWAN	SOWAN	SOWAN
		Battery Signaling - Zone 1		1	UEA	UEAR2	12.67	134.89	81.87	73.65	14.88		7.86				
		2-Wire Analog Voice Grade Loop - Service Level 2 w/Reverse															
		Battery Signaling - Zone 2 2-Wire Analog Voice Grade Loop - Service Level 2 w/Reverse		2	UEA	UEAR2	17.45	134.89	81.87	73.65	14.88		7.86				<u> </u>
		2-Wire Analog Voice Grade Loop - Service Level 2 Wikeverse  Battery Signaling - Zone 3		3	UEA	UEAR2	33.22	134.89	81.87	73.65	14.88		7.86				
		Order Coordination for Specified Conversion Time (per LSR)			UEA	OCOSL	00.22	23.01	01.01	70.00	1 1.00		7.00				1
		CLEC to CLEC Conversion Charge without outside dispatch			UEA	UREWO		131.85	38.28				7.86				
4-V		ANALOG VOICE GRADE LOOP															
		4-Wire Analog Voice Grade Loop - Zone 1			UEA	UEAL4	29.26	164.11	112.36	78.91	18.66		7.86				L
		1-Wire Analog Voice Grade Loop - Zone 2			UEA	UEAL4	34.25	164.11	112.36	78.91	18.66		7.86				1
		4-Wire Analog Voice Grade Loop - Zone 3		3	UEA	UEAL4	85.06	164.11	112.36	78.91	18.66		7.86				<b>.</b>
0.11		Order Coordination for Specified Conversion Time (per LSR)			UEA	OCOSL		23.01			-	1		<b> </b>	-		<del> </del>
2-V		ISDN DIGITAL GRADE LOOP		1	UDN	1141.07	18.44	146.77	95.02	71.38	13.83		7.86				
		2-Wire ISDN Digital Grade Loop - Zone 1 2-Wire ISDN Digital Grade Loop - Zone 2		2	UDN	U1L2X U1L2X	25.08	146.77	95.02	71.38	13.83	1	7.86	1	1		+
<b>—</b>		2-Wire ISBN Digital Grade Loop - Zone 2		3	UDN	U1L2X	42.87	146.77	95.02	71.38	13.83		7.86				+
-		Order Coordination For Specified Conversion Time (per LSR)		_	UDN	OCOSL	42.01	23.01	55.52	71.00	10.00		7.00				<del> </del>
		CLEC to CLEC Conversion Charge without outside dispatch			UDN	UREWO		121.19	33.09				7.86				
2-V		Universal Digital Channel (UDC) COMPATIBLE LOOP															
	2	2-Wire Universal Digital Channel (UDC) Compatible Loop - Zone															
	1	1		1	UDC	UDC2X	18.44	146.77	95.02	71.38	13.83		7.86				
	2	2-Wire Universal Digital Channel (UDC) Compatible Loop - Zone		2	UDC	UDC2X	25.08	146.77	95.02	71.38	13.83		7.86				
	3	2-Wire Universal Digital Channel (UDC) Compatible Loop - Zone		3	UDC	UDC2X	42.87	146.77	95.02	71.38	13.83		7.86				
		CLEC to CLEC Conversion Charge without outside dispatch			UDC	UREWO		121.19	33.09				7.86				
2-V		ASYMMETRICAL DIGITAL SUBSCRIBER LINE (ADSL) COMP	ATIBLE	LOOP													
	2	2 Wire Unbundled ADSL Loop including manual service inquiry & facility reservation - Zone 1		1	UAL	UAL2X	10.82	141.98	79.73	69.02	11.47		7.86				
	,	2 Wire Unbundled ADSL Loop including manual service inquiry		-1	UAL	UALZX	10.82	141.98	79.73	69.02	11.47		7.86				+
		& facility reservation - Zone 2		2	UAL	UAL2X	11.79	141.98	79.73	69.02	11.47		7.86				
		2 Wire Unbundled ADSL Loop including manual service inquiry		_	5,12	O/ ILL/		111.00	70.70	00.02			7.00				
		& facility reservation - Zone 3		3	UAL	UAL2X	12.87	141.98	79.73	69.02	11.47		7.86				
		Order Coordination for Specified Conversion Time (per LSR)			UAL	OCOSL		23.01									
		2 Wire Unbundled ADSL Loop without manual service inquiry &															
		acility reservaton - Zone 1		1	UAL	UAL2W	10.82	121.18	69.00	69.09	11.54		7.86	ļ			<b></b>
		2 Wire Unbundled ADSL Loop without manual service inquiry &		_	1141	1141 0141	44 70	101.10	20.00	00.00			7.00				
<del></del>		acility reservaton - Zone 2  Wire Unbundled ADSL Loop without manual service inquiry &		2	UAL	UAL2W	11.79	121.18	69.00	69.09	11.54	1	7.86	-			<del>                                     </del>
		acility reservaton - Zone 3		3	UAL	UAL2W	12.87	121.18	69.00	69.09	11.54		7.86	1			
<b>+</b>		Order Coordination for Specified Conversion Time (per LSR)			UAL	OCOSL	12.07	23.01	03.00	03.09	11.54		7.00				<del>                                     </del>
		CLEC to CLEC Conversion Charge without outside dispatch			UAL	UREWO		137.85	29.34			1	7.86	1	1		t
2-V		HIGH BIT RATE DIGITAL SUBSCRIBER LINE (HDSL) COMPA	TIBLE I	OOP		1									1		1
		2 Wire Unbundled HDSL Loop including manual service inquiry		4		LILILOV	0.75	454.54	00.00	CO 00	44.54		7.00				
$\vdash$		& facility reservation - Zone 1  Wire Unbundled HDSL Loop including manual service inquiry		1	UHL	UHL2X	8.75	151.54	89.29	69.09	11.54	1	7.86	<del>                                     </del>			<del> </del>
		& facility reservation - Zone 2		2	UHL	UHL2X	9.56	151.54	89.29	69.09	11.54		7.86				
<del>                                     </del>		2 Wire Unbundled HDSL Loop including manual service inquiry			OI IL	UI ILZA	9.50	151.54	09.29	69.09	11.54	1	1.00	<del> </del>			<del>                                     </del>
		& facility reservation - Zone 3		3	UHL	UHL2X	10.61	151.54	89.29	69.09	11.54		7.86				
		Order Coordination for Specified Conversion Time (per LSR)			UHL	OCOSL		23.01	55.20	55.55	54			Ì			1
		2 Wire Unbundled HDSL Loop without manual service inquiry						_									1
		and facility reservation - Zone 1		1	UHL	UHL2W	8.75	130.74	78.56	69.09	11.54		7.86				
	a	2 Wire Unbundled HDSL Loop without manual service inquiry and facility reservation - Zone 2		2	UHL	UHL2W	9.56	130.74	78.56	69.09	11.54		7.86				
		2 Wire Unbundled HDSL Loop without manual service inquiry															
		and facility reservation - Zone 3		3	UHL	UHL2W	10.61	130.74	78.56	69.09	11.54		7.86				1
	(	Order Coordination for Specified Conversion Time (per LSR)			UHL	OCOSL		23.01									

UNBL	JNDLEI	D NETWORK ELEMENTS - Kentucky												А	ttachment: 2		Exhibit: B
CATE	NOTES		Interi m	Zone	BCS	usoc			RATES(\$)				Svc Order Submitted Manually per LSR	Incremental Charge -		Incremental Charge -	Incremental Charge - Manual Svc Order vs. Electronic- Disc Add'l
							Rec	Nonrec		Nonrecurring					RATES (\$)		
		0.50						First	Add'l	First	Add'l	SOMEC		SOMAN	SOMAN	SOMAN	SOMAN
	4 WIDE	CLEC to CLEC Conversion Charge without outside dispatch	TIDLE !	000	UHL	UREWO		137.79	29.34				7.86				<b></b>
	4-WIRE	HIGH BIT RATE DIGITAL SUBSCRIBER LINE (HDSL) COMPA  4 Wire Unbundled HDSL Loop including manual service inquiry	TIBLE	LOOP		_											<del> </del>
		and facility reservation - Zone 1		1	UHL	UHL4X	13.95	185.75	123.50	74.95	14.69		7.86				
		4-Wire Unbundled HDSL Loop including manual service inquiry			OTIL	OTILAX	10.50	100.70	120.00	74.00	14.00		7.00				
		and facility reservation - Zone 2	- 1	2	UHL	UHL4X	15.68	185.75	123.50	74.95	14.69		7.86				
		4-Wire Unbundled HDSL Loop including manual service inquiry															
		and facility reservation - Zone 3		3	UHL	UHL4X	16.98	185.75	123.50	74.95	14.69		7.86				
		Order Coordination for Specified Conversion Time (per LSR)			UHL	OCOSL		23.01									
	1	4-Wire Unbundled HDSL Loop without manual service inquiry		١.	l	L		,									
	<u> </u>	and facility reservation - Zone 1		1	UHL	UHL4W	13.95	164.95	114.04	77.32	15.80		7.86				<b></b>
		4-Wire Unbundled HDSL Loop without manual service inquiry		2	l	11111 4147	45.00	104.05	444.04	77.00	45.00		7.00			1	
<b> </b>	+	and facility reservation - Zone 2  4-Wire Unbundled HDSL Loop without manual service inquiry		- 2	UHL	UHL4W	15.68	164.95	114.04	77.32	15.80		7.86		-	<del></del>	1
1		and facility reservation - Zone 3		3	UHL	UHL4W	16.98	164.95	114.04	77.32	15.80		7.86				
<b>-</b>		Order Coordination for Specified Conversion Time (per LSR)		3	UHL	OCOSL	10.90	23.01	117.04	11.32	15.60		7.00			<b>-</b>	<del>                                     </del>
		CLEC to CLEC Conversion Charge without outside dispatch			UHL	UREWO		137.79	29.34				7.86				
	4-WIRE	DS1 DIGITAL LOOP			_												
		4-Wire DS1 Digital Loop - Zone 1		1	USL	USLXX	86.47	306.69	174.44	65.83	14.55		7.86				
		4-Wire DS1 Digital Loop - Zone 2		2	USL	USLXX	114.10	306.69	174.44	65.83	14.55		7.86				
		4-Wire DS1 Digital Loop - Zone 3		3	USL	USLXX	297.76	306.69	174.44	65.83	14.55		7.86				
		Order Coordination for Specified Conversion Time (per LSR)			USL	OCOSL		23.01									
		CLEC to CLEC Conversion Charge without outside dispatch			USL	UREWO		130.27	40.05								
		19.2, 56 OR 64 KBPS DIGITAL GRADE LOOP		_	LIBI	LIDI 40	07.50	457.04	100.00	78.91	10.00		7.00				
		4 Wire Unbundled Digital 19.2 Kbps 4 Wire Unbundled Digital 19.2 Kbps		1 2	UDL UDL	UDL19 UDL19	27.59 32.48	157.81 157.81	106.06 106.06	78.91 78.91	18.66 18.66		7.86 7.86				
		4 Wire Unbundled Digital 19.2 Kbps			UDL	UDL19	36.37	157.81	106.06	78.91	18.66		7.86			-	
		4 Wire Unbundled Digital Loop 56 Kbps - Zone 1			UDL	UDL56	27.59	157.81	106.06	78.91	18.66		7.86				
		4 Wire Unbundled Digital Loop 56 Kbps - Zone 2			UDL	UDL56	32.48	157.81	106.06	78.91	18.66		7.86			1	
		4 Wire Unbundled Digital Loop 56 Kbps - Zone 3		3	UDL	UDL56	36.37	157.81	106.06	78.91	18.66		7.86				
		Order Coordination for Specified Conversion Time (per LSR)			UDL	OCOSL		23.01									
		4 Wire Unbundled Digital Loop 64 Kbps - Zone 1		1	UDL	UDL64	27.59	157.81	106.06	78.91	18.66		7.86				
		4 Wire Unbundled Digital Loop 64 Kbps - Zone 2		2	UDL	UDL64	32.48	157.81	106.06	78.91	18.66		7.86				
		4 Wire Unbundled Digital Loop 64 Kbps - Zone 3		3	UDL	UDL64	36.37	157.81	106.06	78.91	18.66		7.86				
	1	Order Coordination for Specified Conversion Time (per LSR)			UDL	OCOSL	ļ <u></u>	23.01	20.00				7.00				<del> </del>
	2-WIDE	CLEC to CLEC Conversion Charge without outside dispatch Unbundled COPPER LOOP			UDL	UREWO	<b> </b>	131.69	38.69				7.86				
	Z-VVIKE	2-Wire Unbundled Copper Loop/Short including manual service		<del>                                     </del>	<del> </del>	+	<del>                                     </del>								1	<del> </del>	+
		inquiry & facility reservation - Zone 1		1	UCL	UCLPB	10.82	140.95	78.70	69.09	11.54		7.86			1	
	1	2-Wire Unbundled Copper Loop/Short including manual service		<u> </u>	1 - 1 -	1	.5.52	7 .0.00		55.55	54				Ì	1	1
	1	inquiry & facility reservation - Zone 2		2	UCL	UCLPB	11.79	140.95	78.70	69.09	11.54		7.86				
		2 Wire Unbundled Copper Loop/Short including manual service															
	1	inquiry & facility reservation - Zone 3		3	UCL	UCLPB	12.87	140.95	78.70	69.09	11.54		7.86				1
		Order Coordination for Unbundled Copper Loops (per loop)			UCL	UCLMC	ļ	9.00	9.00						ļ	ļ	<u> </u>
		2-Wire Unbundled Copper Loop/Short without manual service				LICLES	40.00	400.45	07.65	20.00			7.00			1	
	1	inquiry and facility reservation - Zone 1  2-Wire Unbundled Copper Loop/Short without manual service	1	1	UCL	UCLPW	10.82	120.15	67.97	69.09	11.54		7.86		<del> </del>	1	<del> </del>
		inquiry and facility reservation - Zone 2		2	UCL	UCLPW	11.79	120.15	67.97	69.09	11.54		7.86			1	
	1	2-Wire Unbundled Copper Loop/Short without manual service			JUL	OOLF VV	11.79	120.13	01.31	09.09	11.04		1.00			t	†
	1	inquiry and facility reservation - Zone 3		3	UCL	UCLPW	12.87	120.15	67.97	69.09	11.54		7.86				
		Order Coordination for Unbundled Copper Loops (per loop)			UCL	UCLMC		9.00	9.00								1
	1	2-Wire Unbundled Copper Loop/Long - includes manual srvc.	1				1								1		1
		inquiry and facility reservation - Zone 1		1	UCL	UCL2L	24.91	140.95	78.70	69.09	11.54		7.86				
1		2-Wire Unbundled Copper Loop/Long - includes manual svc.			l	I		. 7								_	
	1	inquiry and facility reservation - Zone 2		2	UCL	UCL2L	36.94	140.95	78.70	69.09	11.54		7.86			ļ	<b>.</b>
	1	2-Wire Unbundled Copper Loop/Long - includes manual svc.		_	LICI	LICLC	20.0-	440.05	70.70	20.00			7.00				
	1	inquiry and facility reservation - Zone 3		3	UCL	UCL2L UCLMC	69.95	140.95 9.00	78.70 9.00	69.09	11.54		7.86		<b> </b>	<b>!</b>	<del> </del>
	1	Order Coordination for Unbundled Copper Loops (per loop)	l	<u> </u>	JUUL	UCLIVIC	L	9.00	9.00			ı			ı	1	

Version 4Q01: 01/31/02 Page 3 of 37

I														T			
UNBU	NDLE	NETWORK ELEMENTS - Kentucky					1					1	1	Α	ttachment: 2		Exhibit: B
CATE GORY	NOTES	RATE ELEMENTS	Interi m	Zone	BCS	usoc			RATES(\$)				Svc Order Submitted Manually per LSR	Incremental Charge - Manual Svc Order vs. Electronic- 1st	Incremental Charge - Manual Svc Order vs. Electronic- Add'I	Incremental Charge - Manual Svc Order vs. Electronic- Disc 1st	Incremental Charge - Manual Svc Order vs. Electronic- Disc Add'l
							Rec	Nonrec	urrina	Nonrecurring	Disconnect			oss	RATES (\$)		
								First	Add'l	First	Add'l	SOMEC	SOMAN	SOMAN	SOMAN	SOMAN	SOMAN
		2-Wire Unbundled Copper Loop/Long - without manual service															
<b>—</b>		nquiry and facility reservation - Zone 1		1	UCL	UCL2W	24.91	120.15	67.97	69.09	11.54		7.86				
		2-Wire Unbundled Copper Loop/Long - without manual service nquiry and facility reservation - Zone 2		2	UCL	UCL2W	36.94	120.15	67.97	69.09	11.54		7.86				
		2-Wire Unbundled Copper Loop/Long - without manual service		3	UCL	LICLOW	69.95	100.15	67.07	69.09	11.54		7.86				
		nquiry and facility reservation - Zone 3  Order Coordination for Unbundled Copper Loops (per loop)	-	3	UCL	UCL2W UCLMC	69.95	120.15 9.00	67.97 9.00	69.09	11.54		7.80				
		CLEC to CLEC Conversion Charge without outside dispatch			002	OOLINO		0.00	0.00								
		(UCL-Des)			UCL	UREWO		148.88	31.42				7.86				
		CLEC to CLEC Conversion Charge without outside dispatch															
	4 WIDE	(UCL-ND) COPPER LOOP			UEQ	UREWO		44.69	22.02				7.86				
-		4-Wire Copper Loop/Short - including manual service inquiry															
		and facility reservation - Zone 1		1	UCL	UCL4S	16.92	170.31	108.06	74.95	14.69		7.86				
		4-Wire Copper Loop/Short - including manual service inquiry and facility reservation - Zone 2		2	UCL	UCL4S	17.36	170.31	108.06	74.95	14.69		7.86				
		4-Wire Copper Loop/Short - including manual service inquiry			002	002-10	17.00	170.01	100.00	74.50	14.00		7.00				
		and facility reservation - Zone 3		3	UCL	UCL4S	28.10	170.31	108.06	74.95	14.69		7.86				
		Order Coordination for Unbundled Copper Loops (per loop)			UCL	UCLMC		9.00	9.00								
		4-Wire Copper Loop/Short - without manual service inquiry and			UCL	1101 414	40.00	440.50	07.00	74.05	44.00		7.00				
-		facility reservation - Zone 1 4-Wire Copper Loop/Short - without manual service inquiry and		1	UCL	UCL4W	16.92	149.52	97.33	74.95	14.69		7.86				
		facility reservation - Zone 2		2	UCL	UCL4W	17.36	149.52	97.33	74.95	14.69		7.86				
		4-Wire Copper Loop/Short - without manual service inquiry and															
		facility reservation - Zone 3		3	UCL	UCL4W	28.10	149.52	97.33	74.95	14.69		7.86				
		Order Coordination for Unbundled Copper Loops (per loop)			UCL	UCLMC		9.00	9.00								
		4-Wire Unbundled Copper Loop/Long - includes manual svc. inquiry and facility reservation - Zone 1		1	UCL	UCL4L	46.91	170.31	108.06	74.95	14.69		7.86				
		4-Wire Unbundled Copper Loop/Long - includes manual svc.			OCL	UCL4L	40.91	170.31	100.00	74.53	14.09		7.00				
		nquiry and facility reservation - Zone 2		2	UCL	UCL4L	45.78	170.31	108.06	74.95	14.69		7.86				
		4-Wire Unbundled Copper Loop/Long - includes manual svc.															
		nquiry and facility reservation - Zone 3		3	UCL	UCL4L	171.34	170.31	108.06	74.95	14.69		7.86				
		Order Coordination for Unbundled Copper Loops (per loop) 4-Wire Unbundled Copper Loop/Long - without manual svc.			UCL	UCLMC		9.00	9.00								
		nquiry and facility reservation - Zone 1		1	UCL	UCL4O	46.91	149.52	97.33	74.95	14.69		7.86				
		4-Wire Unbundled Copper Loop/Long - without manual svc.							000								
		nquiry and facility reservation - Zone 2		2	UCL	UCL4O	45.78	149.52	97.33	74.95	14.69		7.86				
	Ţ	4-Wire Unbundled Copper Loop/Long - without manual svc.				1101.40	474.0.	440 =0	07.00	74.0-	44.00		7.00				
$\vdash$		nquiry and facility reservation - Zone 3  Order Coordination for Unbundled Copper Loops (per loop)		3	UCL UCL	UCL4O UCLMC	171.34	149.52 9.00	97.33 9.00	74.95	14.69		7.86				
		CLEC to CLEC Conversion Charge without outside dispatch			OOL	OCLIVIC		9.00	9.00								
		(UCL-Des)			UCL	UREWO		148.88	31.42				7.86				
LOOP N																	
	Ţ	Unbundled Loop Modification, Removal of Load Coils - 2 Wire					1										
-		pair less than or equal to 18k ft Unbundled Loop Modification, Removal of Load Coils - 2 wire			UAL, UHL, UCL, UEC	ULM2L	<del>                                     </del>	9.24	9.24				7.86				
		greater than 18k ft			UCL. ULS	ULM2G		342.24	342.24				7.86				
		Unbundled Loop Modification Removal of Load Coils - 4 Wire	1		, 020		†	3 .Z.Z-	J .L.L-1								
		ess than or equal to 18K ft			UHL, UCL	ULM4L		9.24	9.24				7.86				
		Unbundled Loop Modification Removal of Load Coils - 4 Wire pair greater than 18k ft			UCL	ULM4G		342.24	342.24				7.86				
		Unbundled Loop Modification Removal of Bridged Tap Removal,															
		per unbundled loop	ļ		UAL, UHL, UCL, UEC	ULMBT		10.47	10.47				7.86				
SUB-LC		pp Distribution															
		Sub-Loop - Per Cross Box Location - CLEC Feeder Facility Set-					<del>                                     </del>										
		Up	- 1		UEANL	USBSA		207.91	207.91				7.86				
			•	•										•			•

UNBUNDLE	D NETWORK ELEMENTS - Kentucky												Ι Α	ttachment: 2		Exhibit: B
CATE GORY NOTE:		Interi m	Zone	BCS	USOC			RATES(\$)				Svc Order Submitted Manually per LSR	Incremental Charge - Manual Svc Order vs.	Incremental Charge - Manual Svc Order vs. Electronic- Add'l	Incremental Charge - Manual Svc Order vs. Electronic- Disc 1st	Incremental Charge - Manual Svo Order vs.
						Rec	Nonre		Nonrecurring		201150			RATES (\$)	001141	Looman
							First	Add'l	First	Add'l	SOMEC	SOMAN	SOMAN	SOMAN	SOMAN	SOMAN
	Sub-Loop - Per Cross Box Location - Per 25 Pair Panel Set-Up	1		UEANL	USBSB		12.50	12.50				7.86				
	Sub-Loop - Per Building Equipment Room - CLEC Feeder															
	Facility Set-Up Sub-Loop - Per Building Equipment Room - Per 25 Pair Panel	I		UEANL	USBSC		80.87	80.87				7.86				-
	Set-Up	1		UEANL	USBSD		45.04	45.04				7.86				
	Sub-Loop Distribution Per 2-Wire Analog Voice Grade Loop - Zone 1	1	1	UEANL	USBN2	6.34	85.03	39.05	59.81	7.90		7.86				
	Sub-Loop Distribution Per 2-Wire Analog Voice Grade Loop -	١.	2		LIODNIO	0.00	05.00	00.05	50.04	7.00		7.00				
	Zone 2 Sub-Loop Distribution Per 2-Wire Analog Voice Grade Loop -	ı	2	UEANL	USBN2	9.06	85.03	39.05	59.81	7.90		7.86				
	Zone 3	1	3	UEANL	USBN2	14.82	85.03	39.05	59.81	7.90		7.86				
	Order Coordination for Unbundled Sub-Loops, per sub-loop pair			UEANL	USBMC		9.00	9.00								
	Sub-Loop Distribution Per 4-Wire Analog Voice Grade Loop -			02/11/2			0.00	0.00								
	Zone 1		1	UEANL	USBN4	8.14	102.31	56.32	65.24	10.88		7.86				<u> </u>
	Sub-Loop Distribution Per 4-Wire Analog Voice Grade Loop - Zone 2		2	UEANL	USBN4	8.63	102.31	56.32	65.24	10.88		7.86				
	Sub-Loop Distribution Per 4-Wire Analog Voice Grade Loop - Zone 3		3	UEANL	USBN4	25.60	102.31	56.32	65.24	10.88		7.86				
	Order Coordination for Unbundled Sub-Loops, per sub-loop pair Sub-Loop 2-Wire Intrabuilding Network Cable (INC)			UEANL UEANL	USBMC USBR2	2.57	9.00 68.35	9.00 22.36	59.81	7.90		7.86				-
	Sub-Loop 2-vviile intrabuliding Network Gable (INC)	-		CEAINE	OODINZ	2.51	00.55	22.50	39.01	7.90		7.00				
	Order Coordination for Unbundled Sub-Loops, per sub-loop pair			UEANL	USBMC		9.00	9.00								
	Sub-Loop 4-Wire Intrabuilding Network Cable (INC)	I		UEANL	USBR4	4.98	76.49	30.51	65.24	10.88		7.86				-
	Order Coordination for Unbundled Sub-Loops, per sub-loop pair			UEANL	USBMC		9.00	9.00								
	2 Wire Copper Unbundled Sub-Loop Distribution - Zone 1	ı	1	UEF	UCS2X	5.45	85.03	39.05	59.81	7.90		7.86				
	2 Wire Copper Unbundled Sub-Loop Distribution - Zone 2	ı		UEF	UCS2X	7.06	85.03	39.05	59.81	7.90		7.86				
	2 Wire Copper Unbundled Sub-Loop Distribution - Zone 3	I	3	UEF	UCS2X	9.67	85.03	39.05	59.81	7.90		7.86				ļ
	Order Coordination for Unbundled Sub-Loops, per sub-loop pair			UEF	USBMC		9.00	9.00								
	4 Wire Copper Unbundled Sub-Loop Distribution - Zone 1	1	1		UCS4X	7.09	102.31	56.32	65.24	10.88		7.86				
	4 Wire Copper Unbundled Sub-Loop Distribution - Zone 2	i	2	UEF	UCS4X	8.66	102.31	56.32	65.24	10.88		7.86				
	4 Wire Copper Unbundled Sub-Loop Distribution - Zone 3	ı	3	UEF	UCS4X	19.40	102.31	56.32	65.24	10.88		7.86				
	Only On the Control of the Late of the Control of t			use	HODAYO										-	
Unhuu	Order Coordination for Unbundled Sub-Loops, per sub-loop pair added Sub-Loop Modification			UEF	USBMC		9.00	9.00								<u> </u>
Ulibui	Unbundled Sub-Loop Modification - 2-W Copper Dist Load										<del>                                     </del>					<del>                                     </del>
	Coil/Equip Removal per 2-W PR			UEF	ULM2X		5.23	5.23				7.86				
	Unbundled Sub-loop Modification - 4-W Copper Dist Load Coil/Equip Removal per 4-W PR			UEF	ULM4X		5.23	5.23				7.86				
	Unbundled Sub-loop Modification - 2-w/4-w Copper Dist Bridged															1
	Tap Removal, per PR unloaded		<u> </u>	UEF	ULM4T		7.97	7.97				7.86				ļ
Unbu	Indled Network Terminating Wire (UNTW) Unbundled Network Terminating Wire (UNTW) per Pair		<u> </u>	UENTW	UENPP	0.53	23.51	23.51			ļ	7.86				<del>                                     </del>
Netwo	ork Interface Device (NID)		<b>-</b>	OFINIAN	OLINFF	0.53	23.31	23.31		1	1	7.00	1	1		+
INGLWC	Network Interface Device (NID) - 1-2 lines			UENTW	UND12		73.53	49.47				7.86				+
	Network Interface Device (NID) - 1-2 lines			UENTW	UND16		115.96	91.91				7.86	1			<u> </u>
	Network Interface Device Cross Connect - 2 W				UNDC2		8.56	8.56				7.86				1
	Network Interface Device Cross Connect - 4W				UNDC4		8.56	8.56				7.86				
SUB-LOOPS																
Sub-L	oop Feeder		ļ													<u> </u>
	USL-Feeder, DS0 Set-up per Cross Box location - CLEC Distribution Facility set-up			UEA, UDN,UCL,UDL,	USBFW		207.91					7.86				
	USL Feeder - DS0 Set-up per Cross Box location - per 25 pair set-up			UEA, UDN,UCL,UDL,	USBFX		12.50	12.50				7.86				

UNBUNDLE	D NETWORK ELEMENTS - Kentucky												А	ttachment: 2		Exhibit: B
CATE GORY NOTES	RATE ELEMENTS	Interi m	Zone	BCS	USOC			RATES(\$)	I			Svc Order Submitted Manually per LSR	Incremental Charge - Manual Svc Order vs.	Incremental Charge - Manual Svc Order vs. Electronic- Add'l	Incremental Charge - Manual Svc Order vs. Electronic- Disc 1st	Charge - Manual Svo Order vs.
						Rec	Nonred First	curring Add'l	Nonrecurring First	Disconnect	SOMEC	SOMAN		RATES (\$)	SOMAN	SOMAN
	USL Feeder DS1 Set-up at DSX location, per DS1 termination			USL	USBFZ		527.98	11.32	FIISL	Add I	SOMEC	7.86	SOWAN	SOWAN	SOWAN	SOWAN
	Unbundled Sub-Loop Feeder Loop, 2 Wire Ground Start, Voice Grade - Zone 1		1	UEA	USBFA	7.67	114.83	64.61	72.34	17.21		7.86				
	Unbundled Sub-Loop Feeder Loop, 2 Wire Ground-Start, Voice Grade - Zone 2		2	UEA	USBFA	9.70	114.83	64.61	72.34	17.21		7.86				
	Unbundled Sub-Loop Feeder Loop, Per 2 Wire Ground-Start, Voice Grade - Zone 3		3	UEA	USBFA	19.53	114.83	64.61	72.34	17.21		7.86				
	Order Coordination for Specified Conversion Time, per LSR			UEA	OCOSL		23.01									
	Unbundlde Sub-Loop Feeder Loop, 2 Wire Loop-Start, Voice															
	Grade - Zone 1 Unbundled Sub-Loop Feeder Loop, 2 Wire Loop-Start, Voice		1	UEA	USBFB	7.67	114.83	64.61	72.34	17.21		7.86				
	Grade - Zone 2 Unbundled Sub-Loop Feeder Loop, 2 Wire Start Loop, Voice		2	UEA	USBFB	9.70	114.83	64.61	72.34	17.21		7.86				
	Grade - Zone 3		3	UEA	USBFB	19.53	114.83	64.61	72.34	17.21		7.86				
	Order Coordination for Specified Time Conversion, per LSR			UEA	OCOSL		23.01									ļ
	Unbundled Sub-Loop Feeder Loop, 2 Wire Reverse Battery, Voice Grade - Zone 1		1	UEA	USBFC	7.67	114.83	64.61	72.34	17.21		7.86				
	Unbundled Sub-Loop Feeder Loop, 2 Wire Reverse Battery, Voice Grade - Zone 2		2	UEA	USBFC	9.70	114.83	64.61	72.34	17.21		7.86				
	Unbundled Sub-Loop Feeder Loop, 2 Wire Analog Reverse Battery, Voice Grade - Zone 3		3	UEA	USBFC	19.53	114.83	64.61	72.34	17.21		7.86				
	Order Coordination For Specified Conversion Time, per LSR		3	UEA	OCOSL	19.55	23.01	04.01	72.54	17.21		7.00				+
	Unbundled Sub-Loop Feeder Loop, 4 Wire Ground-Start, Voice Grade - Zone 1		1	UEA	USBFD	22.82	131.73	79.98	81.82	51.56		7.86				
	Unbundled Sub-Loop Feeder Loop, 4 Wire Ground-Start, Voice Grade - Zone 2		2	UEA	USBFD	27.24	131.73	79.98	81.82	51.56		7.86				
	Unbundled Sub-Loop Feeder Loop, 4 Wire Ground Start, Voice Grade - Zone 3		3	UEA	USBFD	61.41	131.73	79.98	81.82	51.56		7.86				
	Order Coordination For Specified Conversion Time, Per LSR			UEA	OCOSL		23.01									
	Unbundled Sub-Loop Feeder Loop, 4 Wire Loop-Start, Voice Grade - Zone 1		1	UEA	USBFE	22.82	131.73	79.98	81.82	51.56		7.86				
	Unbundled Sub-Loop Feeder Loop, 4 Wire Loop-Start, Voice Grade - Zone 2		2	UEA	USBFE	27.24	131.73	79.98	81.82	51.56		7.86				
	Unbundled Sub-Loop Feeder Loop, 4 Wire Loop-Start, Voice Grade - Zone 3		3	UEA	USBFE	61.41	131.73	79.98	81.82	51.56		7.86				
	Order Coordination For Specified Conversion Time, Per LSR			UEA	OCOSL	01.41	23.01	13.30	01.02	31.30		7.00				
	Unbundled Sub-Loop Feeder Loop, 2 Wire ISDN BRI - Zone 1		1	UDN	USBFF	13.00	131.79	80.04	74.16	16.60		7.86				
	Unbundled Sub-Loop Feeder Loop, 2-Wire ISDN BRI - Zone 2			UDN	USBFF	16.95	131.79	80.04	74.16	16.60		7.86				
	Unbundled Sub-Loop Feeder Loop, 2-Wire ISDN BRI - Zone 3		3	UDN	USBFF	28.95	131.79	80.04	74.16	16.60		7.86				<u> </u>
	Order Coordination For Specified Conversion Time, Per LSR Unbundled Sub-Loop Feeder, 2 Wire UDC (IDSL compatible)		1	UDN UDC	OCOSL USBFS	13.00	23.01 131.79	80.04	74.16	16.60		7.86				<del> </del>
	Unbundled Sub-Loop Feeder, 2 Wire UDC (IDSL compatible)			UDC	USBFS	16.95	131.79	80.04	74.16	16.60		7.86	1			-
	Unbundled Sub-Loop Feeder, 2 Wire UDC (IDSL compatible)			UDC	USBFS	28.95	131.79	80.04	74.16	16.60		7.86				
	Unbundled Sub-Loop Feeder Loop, 4-Wire DS1 - Zone 1		1	USL	USBFG	62.57	125.43	73.68	81.82	21.56		7.86				
	Unbundled Sub-Loop Feeder Loop, 4-Wire DS1 - Zone 2		2	USL	USBFG	87.71	125.43	73.68	81.82	21.56		7.86				
	Unbundled Sub-Loop Feeder Loop, 4-Wire DS1 - Zone 3		3	USL	USBFG	273.33	125.43	73.68	81.82	21.56		7.86				<u> </u>
	Order Coordination For Specified Conversion Time, Per LSR Unbundled Sub-Loop Feeder, 2-Wire Copper Loop - Zone 1		1	USL UCL	OCOSL USBFH	6.44	23.01 105.31	53.57	71.16	13.61		7.86				-
	Unbundled Sub-Loop Feeder, 2-Wire Copper Loop - Zone 1 Unbundled Sub-Loop Feeder Loop, 2-Wire Copper Loop - Zone															
	2 Unbundled Sub-Loop Feeder Loop, 2-Wire Copper Loop - Zone		2	UCL UCL	USBFH	5.78	105.31	53.57	71.16	13.61		7.86				
	3 Order Coordination For Specified Conversion Time, per LSR		3	UCL	USBFH OCOSL	4.25	105.31 23.01	53.57	71.16	13.61	-	7.86				-
	Sub-Loop Feeder - Per 4-Wire Copper Loop - Zone 1		1	UCL	USBFJ	11.33	125.55	73.80	77.12	16.86		7.86	1			<u> </u>
	Sub-Loop Feeder - Per 4-Wire Copper Loop - Zone 2		2	UCL	USBFJ	10.18	125.55	73.80	77.12	16.86		7.86				
	Sub-Loop Feeder - Per 4-Wire Copper Loop - Zone 3		3	UCL	USBFJ	10.32	125.55	73.80	77.12	16.86		7.86				
	Order Coordination For Specified Conversion Time, per LSR			UCL	OCOSL	ļļ	23.01									ļ
	Sub-Loop Feeder - Per 4-Wire 19.2 Kbps Digital Grade Loop		1	UDL	USBFN	20.78	125.43	73.68	81.82	21.56		7.86	l			<u> </u>

UNBU	JNDLEI	NETWORK ELEMENTS - Kentucky												А	ttachment: 2		Exhibit: B
CATE GORY			Interi m	Zone	BCS	USOC			RATES(\$)			1	Svc Order Submitted Manually per LSR	Incremental Charge -		Incremental Charge - Manual Svc Order vs. Electronic- Disc 1st	Incremental Charge - Manual Svc Order vs. Electronic- Disc Add'l
							Rec	Nonrec		Nonrecurring			1		RATES (\$)		
							20.44	First	Add'I	First	Add'l	SOMEC		SOMAN	SOMAN	SOMAN	SOMAN
		Sub-Loop Feeder - Per 4-Wire 19.2 Kbps Digital Grade Loop			UDL	USBFN	26.41	125.43	73.68	81.82	21.56 21.56		7.86				
		Sub-Loop Feeder - Per 4-Wire 19.2 Kbps Digital Grade Loop		3	UDL	USBFN	23.10	125.43	73.68	81.82	21.56		7.86			-	-
		Sub-Loop Feeder - Per 4-Wire 56 Kbps Digital Grade Loop - Zone 1		1	UDL	USBFO	20.78	125.43	73.68	81.82	21.56		7.86				
		Sub-Loop Feeder - Per 4-Wire 56 Kbps Digital Grade Loop - Zone 2		2	UDL	USBFO	26.41	125.43	73.68	81.82	21.56		7.86				
		Sub-Loop Feeder - Per 4-Wire 56 Kbps Digital Grade Loop -			ODE	CODI C	20.41	120.40	70.00	01.02	21.00		7.00				
		Zone 3		3	UDL	USBFO	23.10	125.43	73.68	81.82	21.56		7.86				
		Order Coordination For Specified Time Conversion, per LSR			UDL	OCOSL		23.01									
		Sub-Loop Feeder - Per 4-Wire 64 Kbps Digital Grade Loop -															
		Zone 1		1	UDL	USBFP	20.78	125.43	73.68	81.82	21.56		7.86				
		Sub-Loop Feeder - Per 4-Wire 64 Kbps Digital Grade Loop -				_								_	_		
		Zone 2	<u> </u>	2	UDL	USBFP	26.41	125.43	73.68	81.82	21.56		7.86			1	1
		Sub-Loop Feeder - Per 4-Wire 64 Kbps Digital Grade Loop - Zone 3		3	UDL	USBFP	23.10	125.43	73.68	81.82	21.56		7.86				
		Order Coordination For Specified Conversion Time, per LSR			UDL	OCOSL		23.01			·						
SUB-L																	
		op Feeder															
		Sub Loop Feeder - DS3 - Per Mile Per Month	<u> </u>	<u> </u>	UE3	1L5SL	15.38			100.00							
		Sub Loop Feeder - DS3 - Facility Termination Per Month			UE3	USBF1	346.30	3,386.00	407.14	160.86	91.19		7.86				
		Sub Loop Feeder – STS-1 – Per Mile Per Month Sub Loop Feeder - STS-1 - Facility Termination Per Month		-	UDLSX UDLSX	1L5SL USBF7	15.38 372.80	3,386.00	407.14	160.86	91.19		7.86				
		Sub Loop Feeder - OC-3 - Per Mile Per Month			UDLO3	1L5SL	11.67	3,300.00	407.14	100.00	91.19		7.00				
		Sub Loop Feeder - OC-3 - Fer Mile Fer World  Sub Loop Feeder - OC-3 - Facility Termination Protection Per			UDLO3	ILSSL	11.07			+							
		Month			UDLO3	USBF5	58.27										
		Sub Loop Feeder - OC-3 - Facility Termination Per Month			UDLO3	USBF2	564.68	3.386.00	407.14	160.86	91.19		7.86				
		Sub Loop Feeder - OC-12 - Per Mile Per Month			UDL12	1L5SL	14.36	0,000.00								1	1
		Sub Loop Feeder - OC-12 - Facility Termination Protection Per															
		Month			UDL12	USBF6	658.35										
		Sub Loop Feeder - OC-12 - Facility Termination Per Month			UDL12	USBF3	1,778.00	3,386.00	407.14	160.86	91.19		7.86				
		Sub Loop Feeder - OC-48 - Per Mile Per Month			UDL48	1L5SL	47.11										
		Sub Loop Feeder - OC-48 - Facility Termination Protection Per															
		Month			UDL48	USBF9	330.39										
		Sub Loop Feeder - OC-48 - Facility Termination Per Month	<u> </u>	<u> </u>	UDL48	USBF4	1,533.00	3,571.00	407.14	160.86	91.19		7.86				
LINIDA		Sub Loop Feeder - OC-12 Interface On OC-48 OOP CONCENTRATION	<del>                                     </del>	1	UDL48	USBF8	372.76	788.37	407.14	160.86	91.19	-	7.86		<del>                                     </del>	<del>                                     </del>	<del>                                     </del>
UNBUR		Unbundled Loop Concentration - System A (TR008)	<del>                                     </del>	<u> </u>	ULC	UCT8A	423.72	359.34	359.34	<del>                                     </del>			7.86			<b>-</b>	<b>-</b>
1	1	Unbundled Loop Concentration - System A (TR008)  Unbundled Loop Concentration - System B (TR008)	1	1	ULC	UCT8B	423.72 51.60	149.72	149.72	+		1	7.86		1	<del> </del>	<del> </del>
<b>-</b>		Unbundled Loop Concentration - System A (TR303)	<del>                                     </del>		ULC	UCT3A	460.27	359.34	359.34	<del>                                     </del>			7.86		<del> </del>	<del>                                     </del>	<del>                                     </del>
		Unbundled Loop Concentration - System A (17303)			ULC	UCT3B	86.95	149.72	149.72				7.86			1	1
		Unbundled Loop Concentration - DS1 Loop Interface Card			ULC	UCTCO	4.90	71.69	51.51	22.99	6.00		7.86				
		Unbundled Loop Concentration - ISDN Loop Interface (Brite															
		Card)	<u></u>		UDN	ULCC1	7.78	16.59	16.50	8.42	8.37		7.86				
		Unbundled Loop Concentration - UDC Loop Interface (Brite															
		Card)			UDC	ULCCU	7.78	16.59	16.50	8.42	8.37		7.86				
l		Unbundled Loop Concentration2 Wire Voice-Loop Start or			L											1	1
	ļ	Ground Start Loop Interface (POTS Card)	ļ	<u> </u>	UEA	ULCC2	1.95	16.59	16.50	8.42	8.37		7.86			ļ	ļ
		Unbundled Loop Concentration - 2 Wire Voice - Reverse Battery Loop Interface (SPOTS Card)			UEA	ULCCR	11.58	16.59	16.50	8.42	8.37		7.86				
		Unbundled Loop Concentration - 4 Wire Voice Loop Interface			L											1	1
ļ	ļ	(Specials Card)	ļ		UEA	ULCC4	6.90	16.59	16.50	8.42	8.37		7.86		ļ	ļ	ļ
<b></b>		Unbundled Loop Concentration - TEST CIRCUIT Card	ļ	<u> </u>	ULC	UCTTC	33.74	16.59	16.50	8.42	8.37		7.86				
1		Unbundled Loop Concentration - Digital 19.2 Kbps Data Loop		1	Libi	007	40.00	40.50	40 ===		0.00		7.00		1	I	I
<b> </b>		Interface	<b> </b>	<del>                                     </del>	UDL	ULCC7	10.23	16.59	16.50	8.42	8.37		7.86		1	<b>!</b>	<b>!</b>
		Unbundled Loop Concentration - Digital 56 Kbps Data Loop Interface			UDL	ULCC5	10.23	16.59	16.50	8.42	8.37		7.86				
		Unbundled Loop Concentration - Digital 64 Kbps Data Loop Interface			UDL	ULCC6	10.23	16.59	16.50	8.42	8.37		7.86			1	1

IINRI	INDI FI	D NETWORK ELEMENTS - Kentucky												Δ.	ttachment: 2		Exhibit: B
OIND	MULEI	NETWORK ELEMENTS - Rentucky															
CATE		RATE ELEMENTS	Interi m	Zone	BCS	USOC			RATES(\$)				Submitted Manually	Order vs.	Incremental Charge - Manual Svc Order vs. Electronic- Add'I	Charge -	Incrementa Charge - Manual Svo Order vs. Electronic- Disc Add'l
							Rec	Name		Name and accounting	. Diacommont			000	RATES (\$)		
							Rec	Nonred First	Add'I	Nonrecurring First	Add'l	SOMEC	SOMAN		SOMAN	SOMAN	SOMAN
									7144	1	71441	0020					
UNE O	THER, P	ROVISIONING ONLY - NO RATE															
		NID - Dispatch and Service Order for NID installation				UNDBX											
		UNTW Circuit Id Establishment, Provisioning Only - No Rate				UENCE											
LINE	TUED D	Unbundled Contract Name, Provisioning Only - No Rate ROVISIONING ONLY - NO RATE			UEANL,UEF,UEQ,UE	UNECN											
ONE O	THEK, P	Unbundled Contact Name, Provisioning Only - no rate			UAL,UCL,UDC,UDL,U	LINECN	0.00	0.00									
		Unbundled Sub-Loop Feeder-2 Wire Cross Box Jumper - no			0712,002,000,002,0	ONLON	0.00	0.00									
		rate			UEA,UDN,UCL,UDC	USBFQ	0.00	0.00									
		Unbundled Sub-Loop Feeder-4 Wire Cross Box Jumper - no															
		rate				USBFR	0.00	0.00									
		Unbundled DS1 Loop - Superframe Format Option - no rate			USL	CCOSF	0.00	0.00				1					1
		Unbundled DS1 Loop - Expanded Superframe Format option -			USL	CCOEF	0.00	0.00									
нен 4	CAPACIT	no rate Y UNBUNDLED LOCAL LOOP		-	UOL	CCUEF	0.00	0.00				}					<b>-</b>
		4 month minimum billing period															
	12.12	High Capacity Unbundled Local Loop - DS3 - Per Mile per															
	<u> </u>	month		<u>L</u>	UE3	1L5ND	9.25										
		High Capacity Unbundled Local Loop - DS3 - Facility															
		Termination per month			UE3	UE3PX	308.31	551.38	338.08	173.00	120.42		7.86				
		High Capacity Unbundled Local Loop - STS-1 - Per Mile per month			UDLSX	1L5ND	9.25										
		High Capacity Unbundled Local Loop - STS-1 - Facility			ODLOX	ILSIND	9.25										
		Termination per month			UDLSX	UDLS1	320.51	551.38	338.08	173.00	120.42		7.86				
LOOP	MAKE-U						0_0.0.		333.55								
		Loop Makeup - Preordering Without Reservation, per working or															
		spare facility queried (Manual).			UMK	UMKLW		23.40	23.40								
		Loop Makeup - Preordering With Reservation, per spare facility			UMK	UMKLP		24.85	24.85								
		queried (Manual). Loop MakeupWith or Without Reservation, per working or			UMK	UMKLP		24.85	24.85								
		spare facility queried (Mechanized)			UMK	PSUMK		0.67	0.67								
HIGH I	FREQUE	NCY SPECTRUM			O.V.II.C	. 00		0.01	0.0.								
	SPLITT	ERS-CENTRAL OFFICE BASED															
		Line Sharing Splitter, per System 96 Line Capacity	ı			ULSDA	198.83	379.05	0.00	358.55	0.00		7.86				
		Line Sharing Splitter, per System 24 Line Capacity	Ţ			ULSDB	49.71	379.05	0.00	358.55	0.00	1	7.86				1
	1	Line Sharing Splitter, Per System, 8 Line Capacity	ı		ULS	ULSD8	16.94	377.71	0.00	357.29	0.00		7.86				<del>                                     </del>
		Line Sharing-DLEC Owned Splitter in CO-CFA activaton- deactivation (per LSOD)			ULS	ULSDG		173.62		100.40			7.86				
	END US	SER ORDERING-CENTRAL OFFICE BASED-HIGH FREQUENCY	SPEC	TRUM		02000		173.02		100.40		1	1.00				<del>                                     </del>
		Line Sharing - per Line Activation (BST Owned Splitter)	1			ULSDC	7.43	37.16	21.28	20.17	9.90		7.86				<u> </u>
							_										
		Line Sharing - per Subsequent Activity per Line Rearrangement	I			ULSDS		32.90	16.43				7.86				
		Line Sharing - per Line Activation (DLEC owned Splitter)	!		ULS	ULSCC	0.61	47.44	19.31	20.67	12.74	1	7.86				1
		Line Splitting - per line activation DLEC owned splitter	- 1	<u> </u>		UREOS	0.61	27.00	04.00	24.42	9.87		7.86				<u> </u>
<b>-</b>		Line Splitting - per line activation BST owned - physical Line Splitting - per line activation BST owned - virtual	-	-		UREBP UREBV	0.647 0.645	37.02 37.02	21.20 21.20	21.10 21.10	9.87		7.86	-	-	-	
UNBUI		RANSPORT	-	1	OLI ON OLF OD	OILEDA	0.045	31.02	21.20	21.10	9.07		1.00	1			
320		DFFICE CHANNEL - DEDICATED TRANSPORT - VOICE GRADE												1			
		Interoffice Channel - Dedicated Transport - 2-Wire Voice Grade -															
		Per Mile per month			U1TVX	1L5XX	0.01										
		Interoffice Channel - Dedicated Transport- 2- Wire Voice Grade -															
	1	Facility Termination per month			U1TVX	U1TV2	29.11	47.34	31.78	22.77	8.75		7.86				<del>                                     </del>
		Interoffice Channel - Dedicated Transpor t- 2-Wire Voice Grade Rev Bat Per Mile per month			U1TVX	1L5XX	0.01										
	1	Interoffice Channel - Dedicated Transport- 2- Wire VG Rev Bat			OIIVA	ILUAA	0.01					<del>                                     </del>					<del>                                     </del>
		Facility Termination per month			U1TVX	U1TR2	29.11	47.34	31.78	22.77	8.75		7.86				
		Interoffice Channel - Dedicated Transport - 4-Wire Voice Grade -															
		Per Mile per month			U1TVX	1L5XX	0.01										

IINRI	INDI FI	NETWORK ELEMENTS - Kentucky	1											I .	ttachment: 2	1	Exhibit: B
CATE			Interi m	Zone	BCS	USOC			RATES(\$)			Svc Order Submitted	Submitted	Incremental Charge - Manual Svc Order vs.			
												Elec per LSR	Manually per LSR	Electronic- 1st	Electronic- Add'l	Electronic- Disc 1st	Electronic- Disc Add'l
							Rec	Nonrec	urring	Nonrecurring	Disconnect			oss	RATES (\$)		
		Little (fire Character De little LT annual A Mine Ville Contra						First	Add'l	First	Add'l	SOMEC	SOMAN	SOMAN	SOMAN	SOMAN	SOMAN
		Interoffice Channel - Dedicated Transport - 4- Wire Voice Grade - Facility Termination per month			U1TVX	U1TV4	25.86	47.34	31.78	22.77	8.75		7.86				
		Interoffice Channel - Dedicated Transport - 56 kbps - per mile						-									
		per month Interoffice Channel - Dedicated Transport - 56 kbps - Facility			U1TDX	1L5XX	0.0115										
		Termination per month			U1TDX	U1TD5	20.97	47.35	31.78	22.77	8.75		7.86				
		Interoffice Channel - Dedicated Transport - 64 kbps - per mile			LIATOV	41.5307	0.0445										
		per month Interoffice Channel - Dedicated Transport - 64 kbps - Facility			U1TDX	1L5XX	0.0115			1							
		Termination per month			U1TDX	U1TD6	20.97	47.35	31.78	22.77	8.75		7.86				
	INTERC	PFICE CHANNEL - DEDICATED TRANSPORT - DS1 Interoffice Channel - Dedicated Channel - DS1 - Per Mile per	-														
		month			U1TD1	1L5XX	0.23										
		Interoffice Channel - Dedicated Tranport - DS1 - Facility															
	INTER	Termination per month DFFICE CHANNEL - DEDICATED TRANSPORT- DS3			U1TD1	U1TF1	96.04	105.52	98.46	23.09	20.49		7.86				1
	IIVI ZIXX	Interoffice Channel - Dedicated Transport - DS3 - Per Mile per															
		month Paris III Paris III			U1TD3	1L5XX	4.97										
		Interoffice Channel - Dedicated Transport - DS3 - Facility Termination per month			U1TD3	U1TF3	1,175.15	335.40	219.24	89.57	87.75		7.86				
		OFFICE CHANNEL - DEDICATED TRANSPORT- STS-1			01120	01110	1,170.10	000.40	210.24	00.07	01.10		7.00				
		Interoffice Channel - Dedicated Transport - STS-1 - Per Mile per				41 =>04											
		month Interoffice Channel - Dedicated Transport - STS-1 - Facility			U1TS1	1L5XX	4.97										1
		Termination per month			U1TS1	U1TFS	1,149.51	335.40	219.24	89.57	87.75		7.86				
		CHANNEL - DEDICATED TRANSPORT			DC2	DC2 and ab											
	NOTE:	LOCAL CHANNEL DEDICATED TRANSPORT - minimum billin Local Channel - Dedicated - 2-Wire Voice Grade Per Month	g perio	a - bei	ULDVX	ULDV2	18.57	265.78	46.96	46.79	4.98		7.86				
		Local Channel - Dedicated - 2-Wire Voice Grade Rev Bat per															
		month			ULDVX UNDVX	ULDR2 ULDV4	18.57	265.78	46.96	46.79	4.98		7.86				
	1	Local Channel - Dedicated - 4-Wire Voice Grade per month Local Channel - Dedicated - DS1 per month - Zone 1		1	ULDD1	ULDV4	19.86 40.46	266.48 209.60	47.65 176.51	47.54 30.21	5.73 21.07		7.86 7.86				
		Local Channel - Dedicated - DS1 per month - Zone 2		2	ULDD1	ULDF1	43.39	209.60	176.51	30.21	21.07		7.86				1
		Local Channel - Dedicated - DS1 per month - Zone 3		3	ULDD1	ULDF1	164.50	209.60	176.51	30.21	21.07		7.86				
		Local Channel - Dedicated - DS3 - Per Mile per month			ULDD3	1L5NC	8.74										
		Local Channel - Dedicated - DS3 - Facility Termination per month			ULDD3	ULDF3	576.05	551.38	338.08	173.00	120.42		7.86				
		Local Channel - Dedicated - STS-1- Per Mile per month			ULDS1	1L5NC	8.74	331.30	330.00	173.00	120.42		7.00				
		Local Channel - Dedicated - STS-1 - Facility Termination per															
MIII TI	PLEXER	month			ULDS1	ULDFS	543.24	551.38	338.08	173.00	120.42		7.86				
WIOLII		Channelization - DS1 to DS0 Channel System			UXTD1	MQ1	113.33	101.40	71.60	13.79	13.04		7.86				+
		OCU-DP COCI (data) - DS1 to DS0 Channel System - per									-						
		month (2.4-64kbs) 2-wire ISDN COCI (BRITE) - DS1 to DS0 Channel Systsem - per			UDL	1D1DD	1.32	10.07	7.08				7.86				
		z-wire ison coci (BRTE) - bs i to bso channel system - per month			UDN	UC1CA	2.84	10.07	7.08				7.86				
		Voice Grade COCI - DS1 to DS0 Channel System - per month			UEA	1D1VG	0.6228	10.07	7.08				7.86				
		DS3 to DS1 Channel System per month	ļ	<u> </u>	UXTD3	MQ3	158.20	199.23	118.62	50.16	48.59		7.86				
<u> </u>	<b> </b>	STS1 to DS1 Channel System per month DS3 Interface Unit (DS1 COCI) used with Loop per month	<del>                                     </del>	<u> </u>	UXTS1	MQ3 UC1D1	158.20 11.80	199.23 10.07	118.62 7.08	50.16	48.59		7.86 7.86	-	<del>                                     </del>	<b>-</b>	<del> </del>
DARK		used with Loop per month		1	USL	OCIDI	11.80	10.07	7.08	<del> </del>		<del>                                     </del>	7.86		<del>                                     </del>	<del>                                     </del>	<del>                                     </del>
		Dark Fiber, Four Fiber Strands, Per Route Mile or Fraction		1			1			1							
	<u> </u>	Thereof per month - Local Channel			UDF	1L5DC	47.01										ļ
-	1	NRC Dark Fiber - Local Channel Dark Fiber, Four Fiber Strands, Per Route Mile or Fraction	-	<u> </u>	UDF	UDFC4	1	732.53	192.67	377.27	241.67	1	7.86		-		1
		Thereof per month - Interoffice Channel			UDF	1L5DF	30.74										
	1	NRC Dark Fiber - Interoffice Channel			UDF	UDF14		732.53	192.67	377.27	241.67		7.86				1

UNBL	JNDLE	NETWORK ELEMENTS - Kentucky												Δ	ttachment: 2		Exhibit: B
CATE			Interi m	Zone	BCS	USOC			RATES(\$)				Svc Order Submitted Manually per LSR	Incremental Charge - Manual Svc Order vs. Electronic- 1st		Incremental Charge -	Incremental Charge - Manual Svc Order vs. Electronic- Disc Add'l
							Rec	Nonrec		Nonrecurring					RATES (\$)		
								First	Add'l	First	Add'l	SOMEC	SOMAN	SOMAN	SOMAN	SOMAN	SOMAN
		Dark Fiber, Four Fiber Strands, Per Route Mile or Fraction Thereof per month - Local Loop			UDF	1L5DL	47.01										
		NRC Dark Fiber - Local Loop			UDF	UDFL4	47.01	732.53	192.67	377.27	241.67		7.86				<del>                                     </del>
TRANS	SPORT O				ОВІ	ODI L4		732.33	132.07	311.21	241.07		7.00				
		EN DIGIT SCREENING															
		8XX Access Ten Digit Screening, Per Call			OHD		0.0006478										
		8XX Access Ten Digit Screening, Reservation Charge Per 8XX															
		Number Reserved			OHD	N8R1X		4.14	0.70				7.86				
		8XX Access Ten Digit Screening, Per 8XX No. Established W/O POTS Translations			OHD			8.78	1.18	7.08	0.86		7.86				
		8XX Access Ten Digit Screening, Per 8XX No. Established With															
		POTS Translations		<u> </u>	OHD	N8FTX	ļ	8.78	1.18	7.08	0.86		7.86				<u> </u>
		8XX Access Ten Digit Screening, Customized Area of Service Per 8XX Number			OHD	N8FCX		4.14	2.07				7.86				
		8XX Access Ten Digit Screening, Multiple InterLATA CXR		<u> </u>	טו וט	INOFUA	+	4.14	2.07				7.00		1	<del> </del>	+
		Routing Per CXR Requested Per 8XX No.		1	OHD	N8FMX		4.85	2.78				7.86				
		8XX Access Ten Digit Screening, Change Charge Per Request			OHD	N8FAX		4.85	0.70				7.86				
		8XX Access Ten Digit Screening, Call Handling and Destination															
		Features			OHD	N8FDX		4.14	4.14				7.86				
		8XX Access Ten Digit Screening w/ 8FL No. Delivery,			OHD		0.0006478										
LINE		8XX Access Ten Digit Screening, w/ POTS No. Delivery, TION DATA BASE ACCESS (LIDB)			OHD		0.0006478										ļ
LINE		LIDB Common Transport Per Query			OQT	_	0.000023									-	+
		LIDB Validation Per Query		1	OQU		0.000023										+
		LIDB Originating Point Code Establishment or Change			OQT, OQU	NRPBX	0.0101022	55.12		67.59			7.86			İ	
SIGNA	LING (C	CS7)															
		CCS7 Signaling Connection, Per 56 Kbps Facility			UDB	TPP++	20.71	43.56	43.56	22.45	22.45						
		CCS7 Signaling Termination, Per STP Port			UDB	PT8SX	151.39										
		CCS7 Signaling Usage, Per TCAP Message			UDB UDB	TPP++	0.0000656	43.56	43.56	22,45	22.45		7.86				
		CCS7 Signaling Connection, Per link (A link) CCS7 Signaling Connection, Per link (B link) (also known as D			UDB	IPP++	20.71	43.56	43.36	22.45	22.45		7.86				1
		link)			UDB	TPP++	20.71	43.56	43.56	22.45	22.45		7.86				
		CCS7 Signaling Usage, Per ISUP Message			UDB		0.0000164										
		CCS7 Signaling Usage Surrogate, per link per LATA			UDB	STU56	751.08										
		CCS7 Signaling Point Code, per Originating Point Code			LIDD	00480		40.00	40.00	50.40	50.40		7.00				
		Establishment or Change, per STP affected CCS7 Signaling Point Code, per Destination Point Code			UDB	CCAPO		46.02	46.02	56.43	56.43		7.86				
		Establishment or Change, Per Stp Affected			UDB	CCAPD		46.02	46.02	56.43	56.43		7.86				
E911 S	SERVICE					30, 2		.5.52	.0.02	33.40	33.40		50		İ	1	<u> </u>
		Local Channel - Dedicated - 2-wr Voice Grade					18.57	265.78	46.96	46.79	4.98			18.94	18.94		
		Interoffice Transport - Dedicated - 2-wr Voice Grade Per Mile					0.0115										
		Interoffice Transport - Dedicated - 2-wr Voice Grade Per Facility												40		1	
		Termination Local Channel - Dedicated - DS1 - Zone 1	-	<u> </u>		+	29.11 40.46	47.34 209.60	31.78 176.51	22.77 30.21	8.75 21.07			18.94 18.94	18.94 18.94	1	<u> </u>
		Local Channel - Dedicated - DS1 - Zone 1 Local Channel - Dedicated - DS1 - Zone 2		<del>                                     </del>		1	40.46	209.60	176.51	30.21	21.07			18.94	18.94		<del>                                     </del>
		Local Channel - Dedicated - DS1 - Zone 2  Local Channel - Dedicated - DS1 - Zone 3		<u> </u>		1	164.50	209.60	176.51	30.21	21.07			18.94	18.94		
		Interoffice Transport - Dedicated - DS1 Per Mile					0.23				,						
CALLI		Interoffice Transport - Dedicated - DS1 Per Facility Termination					96.04	105.52	98.46	23.09	20.49			18.94	18.94		
		CNAM For DB Owners - Service Establishment			OQV			25.34	25.34	23.30	23.30		7.86				
		CNAM For Non DB Owners - Service Establishment			OQV			25.34	25.34	23.30	23.30		7.86				
l		CNAM For DB Owners - Service Provisioning With Point Code															
		Establishment CNAM For Non DB Owners - Service Provisioning With Point			OQV			1,591.54	1,177.08	431.95	317.61		7.86				
		Code Establishment			OQV			546.40	393.74	438.93	317.61		7.86				<u> </u>
		CNAM for DB Owners, Per Query			OQV		0.0010348									1	<b>↓</b>
		CNAM for Non DB Owners, Per Query			OQV		0.0010348										l

UNBUI	NDLE	NETWORK ELEMENTS - Kentucky												A	ttachment: 2		Exhibit: I
CATE	NOTES	RATE ELEMENTS	Interi m	Zone	BCS	USOC			RATES(\$)	Ι			Submitted Manually	Incremental Charge - Manual Svc Order vs.	Incremental Charge - Manual Svc Order vs. Electronic- Add'l	Incremental Charge - Manual Svc Order vs. Electronic- Disc 1st	Incrementa Charge -
							Rec	Nonrec		Nonrecurring					RATES (\$)		
		ONAM (New Portal of Course) NIPO constitute to the course of the						First	Add'l	First	Add'l	SOMEC	SOMAN	SOMAN	SOMAN	SOMAN	SOMAN
		CNAM (Non-Databs Owner), NRC, applies when using the Character Based User Interface (CHUI)			oqv	CDDCH		595.00	595.00				7.86				
LNP Qu					04.	0000	1	555.55	000.00				7.00				
		LNP Charge Per query					0.0008695										
		LNP Service Establishment Manual						13.82	13.82	12.71	12.71		7.86				
		LNP Service Provisioning with Point Code Establishment						953.27	487.00	431.95	317.61		7.86				
OPERA		LL PROCESSING															
		Oper. Call Processing - Oper. Provided, Per Min Using BST LIDB					1.20										
		Oper. Call Processing - Oper. Provided, Per Min Using Foreign LIDB					1.24										
		Oper. Call Processing - Fully Automated, per Call - Using BST LIDB					0.20										
		Oper. Call Processing - Fully Automated, per Call - Using															
INIVAZADE		Foreign LIDB ATOR SERVICES					0.20										
INVVARL		Inward Operator Services - Verification, Per Call					1.00										
		Inward Operator Services - Verification and Emergency Interrupt - Per Call					1.95										
BRANDI	ING - O	PERATOR CALL PROCESSING					1.95										-
DITA ILD		Recording of Custom Branded OA Announcement				CBAOS		7,000.00	7,000.00				7.86				
		Loading of Custom Branded OA Announcement per shelf/NAV				CBAOL		500.00	500.00				7.86				
		ding via OLNS for UNEP CLEC															
		Loading of OA per OCN (Regional)						1,200.00	1,200.00				7.86				
		SSISTANCE SERVICES ORY ASSISTANCE ACCESS SERVICE															
		Directory Assistance Access Service Calls, Charge Per Call					0.275										
		ORY ASSISTANCE CALL COMPLETION ACCESS SERVICE (D	ACC)				0.275										1
i i		Directory Assistance Call Completion Access Service (DACC),	лоој														
		Per Call Attempt					0.10										
		ORY TRANSPORT															
		SWA Common transport per Directory Assistance Access Service Call					0.000178										
		SWA Common Transport per Directory Assistance Access Service Call Mile					0.000017										
		Access Tandem Switching per Directory Assistance Access Service Call					0.000287										
		Directory Assistance Interconnection per Directory Assistance					0.000287										
		Access Service Call					0.00										
		DS3 to DS1 Multiplexer per DA Access Service Call					0.00018										
		SSISTANCE SERVICES															
$\vdash \vdash \downarrow$		ORY ASSISTANCE DATA BASE SERVICE (DADS)				-	201										<del>                                     </del>
		Directory Assistance Data Base Service Charge Per Listing				DBSOF	0.04 150.00										
BRANDI		Directory Assistance Data Base Service, per month RECTORY ASSISTANCE				DBOOL	150.00					1					
		Based CLEC				1											
		Recording and Provisioning of DA Custom Branded Announcement			AMT	CBADA		6.000.00	6.000.00								
		Loading of Custom Branded Announcement per DRAM						-,	,,,,,,,,,,,,,,,,,,,,,,,,,,,,,,,,,,,,,,,								
<u> </u>		Card/Switch		-	AMT	CBADC		1,170.00	1,170.00			1					ļ
	UNEP C	Recording of DA Custom Branded Announcement		<del>                                     </del>		+	<del>                                     </del>	3,000.00	3,000.00			-					<del>                                     </del>
<del>                                     </del>		Loading of DA Custom Branded Announcement per DRAM		1		+		3,000.00	3,000.00					1			
		Card/Switch per OCN					1	1,170.00	1,170.00								
j j		ding via OLNS for UNEP CLEC				1		,	,						1	1	
		Loading of DA per OCN (1 OCN per Order)						420.00	420.00								
		Loading of DA per Switch per OCN						16.00	16.00								
SELECT	TIVE RO	UTING										1			]	1	1

UNBL	JNDLE	D NETWORK ELEMENTS - Kentucky												Α	ttachment: 2		Exhibit: B
CATE			Interi m	Zone	BCS	USOC			RATES(\$)			Svc Order Submitted Elec per LSR	Submitted Manually	Incremental Charge - Manual Svc Order vs. Electronic- 1st	Incremental Charge -	Incremental Charge -	Incremental Charge - Manual Svc Order vs. Electronic- Disc Add'l
							Rec	Nonrec		Nonrecurring					RATES (\$)		
		Selective Routing Per Unique Line Class Code Per Request Per						First	Add'l	First	Add'l	SOMEC	SOMAN	SOMAN	SOMAN	SOMAN	SOMAN
		Switch				USRCR		93.53	93.53	15.58	15.58		7.86				
VIRTU		OCATION						0.440.00		1.01							
		Virtual Collocation - Application Cost Virtual Collocation - Cable Installation Cost, per cable			AMTFS AMTFS	EAF ESPCX	-	2,419.86 1,729.11	2,419.86 1,729.11	1.01 45.16	1.01 45.16						
		Virtual Collocation - Cable Installation Cost, per cable Virtual Collocation - Floor Space, per sq. ft.			AMTFS	ESPVX	7.99	1,729.11	1,729.11	45.16	45.16		-				
		Virtual Collocation - Power, per breaker amp			AMTFS	ESPAX	8.06										
		Virtual Collocation - Cable Support Structure, per entrance		1	7	201701	0.00										
		cable			AMTFS	ESPSX	17.38										
		Virtual Collocation - 2-wire Cross Connects (loop)			ueanl,uea,udn,udc,u	JEAC2	0.0309	24.68	23.68	12.14	10.95		19.99		<u> </u>	İ	
		Virtual Collocation - 4-wire Cross Connects (loop)			uea,uhl,ucl,udl,AMTf		0.0619	24.88	23.82	12.77	11.46		19.99				
		Virtual Collocation - 2-Fiber Cross Connects			AMTFS	CNC2F	3.80	41.94	30.51	14.76	11.84			19.99	19.99	19.99	19.99
		Virtual Collocation - 4-Fiber Cross Connects			AMTFS	CNC4F	7.59	51.29	39.87	19.41	16.49			19.99	19.99	19.99	19.99
		Virtual collocation - DS1 Cross Connects			USL,ULC,AMTFS	CNC1X	1.48	44.23	31.98	12.81	11.57						
		Virtual collocation - DS3 Cross Connects			USL,ULC,AMTFS	CND3X	18.89	41.93	30.51	14.75	11.83						ļ
		Virtual Collocation - Co-Carrier Cross Connects - Fiber Cable Support Structure, per linear foot			AMTFS	VE1CB	0.003										
		Virtual Collocation - Co-Carrier Cross Connects - Copper/Coax Cable Support Structure, per linear ft			AMTFS	VE1CC	0.0045										
		Virtual Collocation - Co-Carrier Cross Connects - Fiber Cable Support Structure,per cable			AMTFS	VE1CD		535.55									
		Virtual Collocation - Co-Carrier Cross Connects - Copper/Coax Cable Support Structure, per cable			AMTFS	VE1CE		535.55									
		Virtual collocation - Security Escort - Basic, per half hour			AMTFS	SPTBX		33.98	21.53								
		Virtual collocation - Security Escort - Overtime, per half hour			AMTFS	SPTOX		44.26	27.81								
		Virtual collocation - Security Escort - Premium, per half hour			AMTFS	SPTPX		54.54	34.09								
		Virtual collocation - Maintenance in CO - Basic, per half hour			AMTFS	CTRLX		56.07	21.53								
		Virtual collocation - Maintenance in CO - Overtime, per half hour			AMTFS	SPTOM		73.23	27.81								
		Virtual collocation - Maintenance in CO - Premium per half hour			AMTFS	SPTPM		90.39	34.09								
VIRTU		OCATION															
		Virtual Collocation - 2-wire Cross Connect, Exchange Port 2- Wire Analog - Res			UEPSR	VE1R2	0.0309	24.68	23.68	12.14	10.95		7.86				
		Virtual Collocation 2-Wire Cross Connect, Exchange Port 2- Wire Line Side PBX Trunk - Bus			UEPSP	VE1R2	0.0309	24.68	23.68	12.14	10.95		7.86				
		Virtual Collocation 2-Wire Cross Connect, Exchange Port 2-Wire Voice Grade PBX Trunk - Res			UEPSE	VE1R2	0.0309	24.68	23.68	12.14	10.95		7.86				
		Virtual Collocation 2-Wire Cross Connect, Exchange Port 2-Wire Analog Bus			UEPSB	VE1R2	0.0309	24.68	23.68	12.14	10.95		7.86				
		Virtual Collocation 2-Wire Cross Connect, Exchnage Port 2-Wire ISDN			UEPSX	VE1R2	0.0309	24.68	23.68	12.14	10.95		7.86				
		Virtual Collocation 2-Wire Cross Connect, Exchange Port 2-Wire ISDN			UEPTX	VE1R2	0.0309	24.68	23.68	12.14	10.95		7.86				
		Virtual Collocation 4-Wire Cross Connect, Exchange Port 4-Wire ISDN DS1			UEPEX	VE1R4	1.48	44.23	31.98	12.81	11.57		7.86				
VIRTU		OCATION			Ì			0	230							Ì	<b>†</b>
		Virtual Collocation-2 Wire Cross Connects (Loop) for Line Splitting			UEPSR, UEPSB	VE1LS	0.309	24.68	23.68	12.14	10.95		7.86				
AIN SE		E CARRIER ROUTING			, 52. 62		0.000	2	20.00	12.14						Ì	<b>†</b>
		Regional Service Establishment	1		SRC	SRCEC		193,401.00	193,401.00	9,483.34	9,483.34		7.86			1	
		End Office Establishment			SRC	SRCEO		194.09	194.09	0.85	0.85		7.86				
		Line/Port NRC, per end user			SRC	SRCLP		2.06	2.06		•		7.86				
		Query NRC, per query			SRC		0.0037502									ļ	
AIN - B		JTH AIN SMS ACCESS SERVICE		<u> </u>											ļ	ļ	
		AIN SMS Access Service - Service Establishment, Per State, Initial Setup			A1N	CAMSE		43.55	43.55	44.93	44.93		7.86				

IINRI	INDI FI	NETWORK ELEMENTS - Kentucky	l											l .	ttachment: 2	l	Exhibit: B
UNDU	INDLE	NETWORK ELEMENTS - Remucky															
CATE GORY	NOTES	RATE ELEMENTS	Interi m	Zone	BCS	USOC	Submitted Su Elec M					Submitted Manually	Order vs.	Incremental Charge - Manual Svc Order vs. Electronic- Add'I	Charge -	Incremental Charge - Manual Svo Order vs. Electronic- Disc Add'l	
							Rec	Nonrec		Nonrecurring	n Diagonnost			OSS RATES (\$)			
							Nec	First	Add'l	First	Add'l	SOMEC	SOMAN		SOMAN	SOMAN	SOMAN
		AIN SMS Access Service - Port Connection - Dial/Shared Access			A1N	CAMDP		8.64	8.64	10.03	10.03		7.86				
-		AIN SMS Access Service - Port Connection - ISDN Access AIN SMS Access Service - User Identification Codes - Per User			A1N	CAM1P		8.64	8.64	10.03	10.03		7.86				<del></del>
		ID Code			A1N	CAMAU		38.65	38.65	29.88	29.88		7.86				
		AIN SMS Access Service - Security Card, Per User ID Code,						33.00									
		Initial or Replacement			A1N	CAMRC		75.08	75.08	12.93	12.93		7.86				
		AIN SMS Access Service - Storage, Per Unit (100 Kilobytes)				1	0.0025 0.666										-
		AIN SMS Access Service - Session, Per Minute AIN SMS Access Service - Company Performed Session, Per				1	0.000										
		Minute					0.4608										İ
AIN - B		JTH AIN TOOLKIT SERVICE															
		AIN Toolkit Service - Service Establishment Charge, Per State, Initial Setup			CAM	BAPSC		43.55	43.55	44.93	44.93		7.00				1
-		AIN Toolkit Service - Training Session, Per Customer			CAIVI	BAPVX		43.55 8.436.93	8.436.93	44.93	44.93		7.86 7.86				<del>                                     </del>
		AIN Toolkit Service - Trigger Access Charge, Per Trigger, Per				27.11 17.1		0,100.00	0,100.00				7.00				
		DN, Term. Attempt				BAPTT		8.64	8.64	10.03	10.03		7.86				
		AIN Toolkit Service - Trigger Access Charge, Per Trigger, Per DN, Off-Hook Delay				BAPTD		8.64	8.64	10.03	10.03		7.86				
		AIN Toolkit Service - Trigger Access Charge, Per Trigger, Per															
		DN, Off-Hook Immediate				BAPTM		8.64	8.64	10.03	10.03		7.86				
		AIN Toolkit Service - Trigger Access Charge, Per Trigger, Per DN, 10-Digit PODP				ВАРТО		51.01	51.01	18.50	18.50		7.86				Ï
		AIN Toolkit Service - Trigger Access Charge, Per Trigger, Per DN. CDP				BAPTC		51.01	51.01	18.50	18.50		7.86				
		AIN Toolkit Service - Trigger Access Charge, Per Trigger, Per				BAFIC		31.01	31.01	18.30	18.30		7.00				
		DN, Feature Code				BAPTF		51.01	51.01	18.50	18.50		7.86				
		AIN Toolkit Service - Query Charge, Per Query					0.0549207										
		AIN Toolkit Service - Type 1 Node Charge, Per AIN Toolkit Subscription, Per Node, Per Query					0.0066492										
		AllN Toolkit Service - SCP Storage Charge, Per SMS Access Account, Per 100 Kilobytes					0.07										
		AIN Toolkit Service - Monthly report - Per AIN Toolkit Service			CAM	BAPMS	7.87	8.64	8.64	6.08	6.08		7.86				
		Subscription AIN Toolkit Service - Special Study - Per AIN Toolkit Service			CAIVI	BAPIVIS	7.87	8.04	8.04	6.08	6.08		7.80				<del>                                     </del>
		Subscription			CAM	BAPLS	3.26	9.56	9.56				7.86				İ
		AIN Toolkit Service - Call Event Report - Per AIN Toolkit Service Subscription			CAM	BAPDS	4.72	8.64	8.64	6.08	6.08		7.86				
		AIN Toolkit Service - Call Event Special Study - Per AIN Toolkit Service Subscription			CAM	BAPES	0.11	9.56	9.56				7.86				
	ICED EX	TENDED LINK (EELs)							0.50								
		New EELs available in GA, TN, KY, LA, MS, & SC and density															
<u> </u>		Charlotte-Gastonia-Rockhill, NC; Greensboro-Winston Salem- In all states, EEL network elements shown below also apply t							\a la Chares s	nnlies to surre	ntly combine	l facilities :	nnvorted to	LINEs /Non m		do not on::!:	<u></u>
		in all states, EEL network elements snown below also apply to In GA, TN, KY, LA, MS & SC the EEL network elements apply t							s is unarge a	ppiles to curre	nay combined	i iacinties co	Jiivertea to	ONES.(NON-PE	curring rates	uo not apply	<del>,</del>
		VOICE GRADE EXTENDED LOOP WITH DEDICATED DS1 INT						3/									
		First 2-Wire VG Loop(SL2) in a DS1 Interofficed Transport									_						
		Combination - Zone 1 First 2-Wire VG Grade Loop(SL2) in a DS1 Interofficed		1	UNCVX	UEAL2	12.67	125.22	60.48	59.69	7.84		7.86				<del></del>
		Transport Combination - Zone 2		2	UNCVX	UEAL2	17.45	125.22	60.48	59.69	7.84		7.86				<b></b>
		First 2-Wire VG Grade Loop(SL2) in a DS1 Interofficed Transport Combination - Zone 3		3	UNCVX	UEAL2	33.22	125.22	60.48	59.69	7.84		7.86				
		Interoffice Transport - Dedicated - DS1 combination - Per Mile per month			UNC1X	1L5XX	0.19										1
		Interoffice Transport - Dedicated - DS1 combination - Facility						404.01	400.70	50 =0	00.00		7.00				
	1	Termination per month DS1 Channelization System Per Month			UNC1X UNC1X	U1TF1 MQ1	79.02 113.33	181.24 57.26	123.53 14.74	56.72 1.86	22.32 1.67		7.86 7.86				<del>                                     </del>
<b>—</b>		Voice Grade COCI - DS1 To Ds0 Interface - Per Month			UNCVX	1D1VG	0.62	6.71	4.84	1.00	1.07	1	7.86				

UNBU	NDLE	NETWORK ELEMENTS - Kentucky												А	ttachment: 2		Exhibit: B
CATE	NOTES		Interi m	Zone	BCS	BCS USOC		RATES(\$)				Svc Order Submitted Manually per LSR	Incremental Charge -		Incremental Charge - Manual Svc Order vs. Electronic- Disc 1st	Incremental Charge - Manual Svc Order vs. Electronic- Disc Add'l	
							Rec	Nonrec First	Nonrecurring First	Disconnect	SOMEC	SOMAN	OSS I	RATES (\$)	SOMAN	SOMAN	
		Each Additional 2-Wire VG Loop(SL 2) in the same DS1 Interoffice Transport Combination - Zone 1		1	UNCVX	UEAL2	12.67	125.22	Add'I 60.48	59.69	7.84	0020	7.86	00	00	00	00
		Each Additional 2-Wire VG Loop(SL2) in the same DS1 Interoffice Transport Combination - Zone 2		2	UNCVX	UEAL2	17.45	125.22	60.48	59.69	7.84		7.86				
		Each Additional 2-Wire VG Loop(SL2) in the same DS1 Interoffice Transport Combination - Zone 3		3	UNCVX	UEAL2	33.22	125.22	60.48	59.69	7.84		7.86				
		Voice Grade COCI - DS1 to DS0 Channel System combination - per month			UNCVX	1D1VG	0.62	6.71	4.84				7.86				
		Nonrecurring Currently Combined Network Elements Switch -As- ls Charge			UNC1X	UNCCC		8.98	8.98	11.17	11.17		7.86				
	4-WIRE	VOICE GRADE EXTENDED LOOP WITH DEDICATED DS1 INT	EROFF	ICE TR													
		First 4-Wire Analog Voice Grade Loop in a DS1 Interoffice Transport Combination - Zone 1		1	UNCVX	UEAL4	29.26	125.22	60.48	59.69	7.84		7.86				
		First 4-Wire Analog Voice Grade Loop in a DS1 Interoffice Transport Combination - Zone 2		2	UNCVX	UEAL4	34.25	125.22	60.48	59.69	7.84		7.86				
		First 4-Wire Analog Voice Grade Loop in a DS1 Interoffice Transport Combination - Zone 3		3	UNCVX	UEAL4	85.06	125.22	60.48	59.69	7.84		7.86				
		Interoffice Transport - Dedicated - DS1 combination - Per Mile Per Month			UNC1X	1L5XX	0.19										
		Interoffice Transport - Dedicated - DS1 - Facility Termination Per Month			UNC1X	U1TF1	79.02	181.24	123.53	56.72	22.32		7.86				
		Channelization - Channel System DS1 to DS0 combination Per Month			UNC1X	MQ1	113.33	57.26	14.74	1.86	1.67		7.86				
		Voice Grade COCI - DS1 to DS0 Channel System combination - per month			UNCVX	1D1VG	0.62	6.71	4.84				7.86				
		Additional 4-Wire Analog Voice Grade Loop in same DS1 Interoffice Transport Combination - Zone 1		1	UNCVX	UEAL4	29.26	125.22	60.48	59.69	7.84		7.86				
		Additional 4-Wire Analog Voice Grade Loop in same DS1 Interoffice Transport Combination - Zone 2		2	UNCVX	UEAL4	34.25	125.22	60.48	59.69	7.84		7.86				
		Additional 4-Wire Analog Voice Grade Loop in same DS1 Interoffice Transport Combination - Zone 3		3	UNCVX	UEAL4	85.06	125.22	60.48	59.69	7.84		7.86				
		Voice Grade COCI - DS1 to DS0 Channel System combination - per month			UNCVX	1D1VG	0.62	6.71	4.84				7.86				
		Nonrecurring Currently Combined Network Elements Switch -As- Is Charge			UNC1X	UNCCC		8.98	8.98	11.17	11.17		7.86				
		56 KBPS EXTENDED DIGITAL LOOP WITH DEDICATED DS1	INTERC	FFICE	TRANSPORT (EEL)												
		First 4-Wire 56Kbps Digital Grade Loop in a DS1 Interoffice Transport Combination - Zone 1		1	UNCDX	UDL56	27.59	125.22	60.48	59.69	7.84		7.86				
		First 4-wire 56Kbps Digital Grade Loop in a DS1 Interoffice Transport Combination - Zone 2		2	UNCDX	UDL56	32.48	125.22	60.48	59.69	7.84		7.86				
		First 4-Wire 56Kbps Digital Grade Loop in a DS1 Interoffice Transport Combination - Zone 3		3	UNCDX	UDL56	36.37	125.22	60.48	59.69	7.84		7.86				
		Interoffice Transport - Dedicated - DS1 combination - Per Mile Per Month			UNC1X	1L5XX	0.19										
		Interoffice Transport - Dedicated - DS1 - combination Facility Termination Per Month			UNC1X	U1TF1	79.02	181.24	123.53	56.72	22.32		7.86				
		Channelization - Channel System DS1 to DS0 combination Per Month			UNC1X	MQ1	113.33	57.26	14.74	1.86	1.67		7.86				
		OCU-DP COCI (data) - DS1 to DS0 Channel System - per month (2.4-64kbs)			UNCDX	1D1DD	1.32	6.71	4.84				7.86				
		Additional 4-Wire 56Kbps Digital Grade Loopin same DS1 Interoffice Transport Combination - Zone 1		1	UNCDX	UDL56	27.59	125.22	60.48	59.69	7.84		7.86				
		Additional 4-Wire 56Kbps Digital Grade Loopin same DS1 Interoffice Transport Combination - Zone 2		2	UNCDX	UDL56	32.48	125.22	60.48	59.69	7.84		7.86	-			
		Additional 4-Wire 56Kbps Digital Grade Loopin same DS1 Interoffice Transport Combination - Zone 3		3	UNCDX	UDL56	36.37	125.22	60.48	59.69	7.84		7.86				
		OCU-DP COCI (data) - DS1 to DS0 Channel System - combination per month (2.4-64kbs)			UNCDX	1D1DD	1.32	6.71	4.84	23.00			7.86				

LINID	ND: FF	NETWORK ELEMENTS V												-			F.4.00 =
UNBU	NULED	NETWORK ELEMENTS - Kentucky					1					1	I		ttachment: 2		Exhibit: B
CATE GORY	NOTES	RATE ELEMENTS	Interi m	Zone	BCS	USOC			RATES(\$)				Submitted	Incremental Charge - Manual Svc Order vs. Electronic- 1st	Incremental Charge - Manual Svc Order vs. Electronic- Add'I	Incremental Charge - Manual Svc Order vs. Electronic- Disc 1st	Incremental Charge - Manual Svc Order vs. Electronic- Disc Add'l
							Rec	Nonrec		Nonrecurring		00450			RATES (\$)	0011411	0014411
-	<b> </b>	Nonrecurring Currently Combined Network Elements Switch -As-					<del>                                     </del>	First	Add'l	First	Add'l	SOMEC	SOMAN	SOMAN	SOMAN	SOMAN	SOMAN
		Is Charge			UNC1X	UNCCC		8.98	8.98	11.17	11.17		7.86				
	4-WIRE	64 KBPS EXTENDED DIGITAL LOOP WITH DEDICATED DS1	INTERC	FFICE	TRANSPORT (EEL)												
		First 4-Wire 64Kbps Digital Grade Loop in a DS1 Interoffice															
-		Transport Combination - Zone 1		1	UNCDX	UDL64	27.59	125.22	60.48	59.69	7.84		7.86		-		
		First 4-Wire 64Kbps Digital Grade Loop in a DS1 Interoffice Transport Combination - Zone 2		2	UNCDX	UDL64	32.48	125.22	60.48	59.69	7.84		7.86				
		First 4-Wire 64Kbps Digital Grade Loop in a DS1 Interoffice						-			-						
		Transport Combination - Zone 3		3	UNCDX	UDL64	36.37	125.22	60.48	59.69	7.84		7.86				
		Interoffice Transport - Dedicated - DS1 combination - Per Mile Per Month			UNC1X	1L5XX	0.19										
		Interoffice Transport - Dedicated - DS1 combination - Facility Termination Per Month			UNC1X	U1TF1	79.02	181.24	123.53	56.72	22.32		7.86				
		Channelization - Channel System DS1 to DS0 combination Per Month			UNC1X	MQ1	113.33	57.26	14.74	1.86	1.67		7.86				
		OCU-DP COCI (data) - DS1 to DS0 Channel System			ONOIA	IVIQI	113.33	31.20	14.74	1.00	1.07		1.00		<b>-</b>		
		combination - per month (2.4-64kbs)  Additional 4-Wire 64Kbps Digital Grade Loopin same DS1			UNCDX	1D1DD	1.32	6.71	4.84				7.86				
		Additional 4-Wire 64Kbps Digital Grade Loopin same DS1  Additional 4-Wire 64Kbps Digital Grade Loopin same DS1		1	UNCDX	UDL64	27.59	125.22	60.48	59.69	7.84		7.86				
		Interoffice Transport Combination - Zone 2		2	UNCDX	UDL64	32.48	125.22	60.48	59.69	7.84		7.86				
		Additional 4-Wire 64Kbps Digital Grade Loopin same DS1															
		Interoffice Transport Combination - Zone 3		3	UNCDX	UDL64	36.37	125.22	60.48	59.69	7.84		7.86				
		OCU-DP COCI (data) - DS1 to DS0 Channel System combination - per month (2.4-64kbs)			UNCDX	1D1DD	1.32	6.71	4.84				7.86				
		Nonrecurring Currently Combined Network Elements Switch -As- ls Charge			UNC1X	UNCCC		8.98	8.98	11.17	11.17		7.86				
		DS1 DIGITAL EXTENDED LOOP WITH DEDICATED DS1 INTE	ROFFI	CE TRA	NSPORT (EEL)												
		4-Wire DS1 Digital Loop in Combination with DS1 Interoffice Transport - Zone 1			UNC1X	USLXX	00.47	040.70	114.60	00.00	47.07		7.00				
		4-Wire DS1 Digital Loop in Combination with DS1 Interoffice		1	UNC1X	USLXX	86.47	210.70	114.60	63.96	17.97		7.86		1		
		Transport - Zone 2 4-Wire DS1 Digital Loop in Combination with DS1 Interoffice		2	UNC1X	USLXX	114.10	210.70	114.60	63.96	17.97		7.86				
	ŀ	Transport - Zone 3		3	UNC1X	USLXX	297.76	210.70	114.60	63.96	17.97		7.86				
		Interoffice Transport - Dedicated - DS1 combination - Per Mile Per Month			UNC1X	1L5XX	0.19										
		Interoffice Transport - Dedicated - DS1 combination - Facility Termination Per Month			UNC1X	U1TF1	79.02	181.24	123.53	56.72	22.32		7.86				
		Nonrecurring Currently Combined Network Elements Switch -As- ls Charge			UNC1X	UNCCC		8.98	8.98	11.17	11.17		7.86				
	4-WIRF	IS Charge  DS1 DIGITAL EXTENDED LOOP WITH DEDICATED DS3 INTE	EROFFI	CE TRA		DINCCC		0.98	0.98	11.17	11.17		1.80				
		First DS1Loop in DS3 Interoffice Transport Combination - Zone															
		1 First DS1Loop in DS3 Interoffice Transport Combination - Zone		1	UNC1X	USLXX	86.47	210.70	114.60	63.96	17.97		7.86				
		2 First DS1Loop in DS3 Interoffice Transport Combination - Zone		2	UNC1X	USLXX	114.10	210.70	114.60	63.96	17.97		7.86				
		3 Interoffice Transport - Dedicated - DS3 combination - Per Mile		3	UNC1X	USLXX	297.76	210.70	114.60	63.96	17.97		7.86				
		Per Month Interoffice Transport - Dedicated - DS3 combination - Per Mile Interoffice Transport - Dedicated - DS3 - Facility Termination per			UNC3X	1L5XX	4.09										
		month			UNC3X	U1TF3	966.89	350.56	141.58	48.00	23.39		7.86				
		DS3 to DS1 Channel System combination per month			UNC3X	MQ3	158.20	115.48	56.53	15.12	5.30		7.86				
		DS3 Interface Unit (DS1 COCI) combination per month  Additional DS1Loop in DS3 Interoffice Transport Combination -			UNC1X	UC1D1	11.80	6.71	4.84				7.86		-		
		Zone 1 Additional DS1Loop in DS3 Interoffice Transport Combination -		1	UNC1X	USLXX	86.47	210.70	114.60	63.96	17.97		7.86				
		Zone 2		2	UNC1X	USLXX	114.10	210.70	114.60	63.96	17.97		7.86				

	NIBI EE	NETWORK ELEMENTO. K	1											_			
UNBU	NDLEL	NETWORK ELEMENTS - Kentucky				1	ı					1	1	Α	ttachment: 2		Exhibit: B
CATE GORY	NOTES	RATE ELEMENTS	Interi m	Zone	BCS	usoc			RATES(\$)				Submitted	Incremental Charge - Manual Svc Order vs. Electronic- 1st	Incremental Charge - Manual Svc Order vs. Electronic- Add'I	Charge -	Incremental Charge - Manual Svc Order vs. Electronic- Disc Add'l
							Rec	Nonrec First	urring Add'l	Nonrecurring First	Disconnect Add'l	SOMEC	SOMAN	OSS	RATES (\$)	SOMAN	SOMAN
		Additional DS1Loop in DS3 Interoffice Transport Combination -						Filst	Add I	FIISL	Auu i	SOWIEC	JOWAN	JOWAN	JOWAN	SOWAN	JOWAN
		Zone 3		3	UNC1X	USLXX	297.76	210.70	114.60	63.96	17.97		7.86				
		DS3 Interface Unit (DS1 COCI) combination per month			UNC1X	UC1D1	11.80	6.71	4.84				7.86				
		Nonrecurring Currently Combined Network Elements Switch -As- ls Charge			UNC3X	UNCCC		8.98	8.98	11.17	11.17		7.86				
	2-WIRE	VOICE GRADE EXTENDED LOOP/ 2 WIRE VOICE GRADE INT	EROFF	ICE TR		ONCCC		0.90	0.90	11.17	11.17		7.00				
		2-WireVG Loop used with 2-wire VG Interoffice Transport															
		Combination - Zone 1		1	UNCVX	UEAL2	12.67	125.22	60.48	59.69	7.84		7.86				
		2-WireVG Loop used with 2-wire VG Interoffice Transport Combination - Zone 2		2	UNCVX	UEAL2	17.45	125.22	60.48	59.69	7.84		7.86				
		2-WireVG Loop used with 2-wire VG Interoffice Transport Combination - Zone 3		3	UNCVX	UEAL2	33.22	125.22	60.48	59.69	7.84		7.86				
		Interoffice Transport - Dedicated - 2-wire VG combination - Per		Ŭ				.20.22	55.40	55.00			7.50				
		Mile Per Month Interoffice Transport - Dedicated - 2- Wire Voice Grade			UNCVX	1L5XX	0.01										
		combination - Facility Termination per month Nonrecurring Currently Combined Network Elements Switch -As-			UNCVX	U1TV2	23.95	98.09	53.67	56.31	22.42		7.86				
		Is Charge			UNCVX	UNCCC		8.98	8.98	11.17	11.17		7.86				
		VOICE GRADE EXTENDED LOOP/ 4 WIRE VOICE GRADE INT	EROFF	ICE TR													
		4-WireVG Loop used with 4-wire VG Interoffice Transport			LINOVA		00.00	405.00	00.40	50.00	7.04		7.00				
		Combination - Zone 1 4-WireVG Loop used with 4-wire VG Interoffice Transport		1	UNCVX	UEAL4	29.26	125.22	60.48	59.69	7.84		7.86				
		Combination - Zone 2		2	UNCVX	UEAL4	34.25	125.22	60.48	59.69	7.84		7.86				
		4-WireVG Loop used with 4-wire VG Interoffice Transport Combination - Zone 3		3	UNCVX	UEAL4	85.06	125.22	60.48	59.69	7.84		7.86				
		Interoffice Transport - Dedicated - 4-wire VG combination - Per Mile Per Month			UNCVX	1L5XX	0.01										
		Interoffice Transport - Dedicated - 4- Wire Voice Grade combination - Facility Termination per month			UNCVX	U1TV4	21.28	98.09	53.67	56.31	22.42		7.86				
		Nonrecurring Currently Combined Network Elements Switch -As-			UNCVA	01174	21.20	98.09	33.07	30.31	22.42		7.00				
		ls Charge			UNCVX	UNCCC		8.98	8.98	11.17	11.17		7.86				
		SITAL EXTENDED LOOP WITH DEDICATED DS3 INTEROFFIC	E TRAI	NSPOR	T (EEL)												
		High Capacity Unbundled Local Loop - DS3 combination - Per Mile per month High Capacity Unbundled Local Loop - DS3 combination -			UNC3X	1L5ND	9.25										
		Facility Termination per month			UNC3X	UE3PX	308.31	237.36	147.69	83.43	32.67		7.86				
		Interoffice Transport - Dedicated - DS3 - Per Mile per month			UNC3X	1L5XX	4.09										
		Interoffice Transport - Dedicated - DS3 combination - Facility Termination per per month			UNC3X	U1TF3	966.89	350.56	141.58	48.00	23.39		7.86				
		Nonrecurring Currently Combined Network Elements Switch -As- ls Charge			UNC3X	UNCCC		8.98	8.98	11.17	11.17		7.86				
-	STS1 D	is Charge IGITAL EXTENDED LOOP WITH DEDICATED STS1 INTEROFI	FICE TR	ANSPO		UNCCC		0.98	0.98	11.17	11.17		1.00				
		High Capacity Unbundled Local Loop - STS1 combination - Per Mile per month			UNCSX	1L5ND	9.25										
		High Capacity Unbundled Local Loop - STS1 combination - Facility Termination per month			UNCSX	UDLS1	320.51	237.36	147.69	83.43	32.67		7.86				
		nteroffice Transport - Dedicated - STS1 combination - Per Mile per month			UNCSX	1L5XX	4.09	207.00	147.00	30.40	02.01		7.00				
		The month  Interoffice Transport - Dedicated - STS1 combination - Facility  Termination per month			UNCSX	U1TFS	945.79	350.56	141.58	48.00	23.39		7.86				
		Nonrecurring Currently Combined Network Elements Switch -As- is Charge			UNCSX	UNCCC	343.73	8.98	8.98	11.17	11.17		7.86				
	2-WIRE	ISDN EXTENDED LOOP WITH DS1 INTEROFFICE TRANSPOR	RT (EEL	)	J.135A	5.1000		0.30	0.30	11.17	11.17		7.50				
		First 2-Wire ISDN Loop in a DS1 Interoffice Combination Transport - Zone 1	,	1	UNCNX	U1L2X	18.44	125.22	60.48	59.69	7.84		7.86				
		First 2-Wire ISDN Loop in a DS1 Interoffice Combination Transport - Zone 2		2	UNCNX	U1L2X	25.08	125.22	60.48	59.69	7.84		7.86				

																T	
UNBU	NDLEL	NETWORK ELEMENTS - Kentucky				1	1						1	А	ttachment: 2		Exhibit: B
CATE GORY	NOTES	RATE ELEMENTS	Interi m	Zone	BCS	usoc			RATES(\$)				Svc Order Submitted Manually per LSR	Incremental Charge - Manual Svc Order vs. Electronic- 1st	Incremental Charge - Manual Svc Order vs. Electronic- Add'I	Incremental Charge - Manual Svc Order vs. Electronic- Disc 1st	Incremental Charge - Manual Svc Order vs. Electronic- Disc Add'l
							Rec	Nonrec First	urring Add'l	Nonrecurring First	Disconnect Add'l	SOMEC	SOMAN	OSS	RATES (\$)	SOMAN	SOMAN
-		First 2-Wire ISDN Loop in a DS1 Interoffice Combination						FIISL	Add I	FIISL	Add I	SOWIEC	SOWIAN	SOWAN	SOWAN	SOWAN	SOWAN
		Transport - Zone 3		3	UNCNX	U1L2X	42.87	125.22	60.48	59.69	7.84		7.86				
		Interoffice Transport - Dedicated - DS1 combination - Per Mile			UNC1X	1L5XX	0.19										
		Interoffice Transport - Dedicated - DS1 combintion - Facility Termination per month			UNC1X	U1TF1	79.02	181.24	123.53	56.72	22.32		7.86				
		Channelization - Channel System DS1 to DS0 combination - per month			UNC1X	MQ1	113.33	57.26	14.74	1.86	1.67		7.86				
		2-wire ISDN COCI (BRITE) - DS1 to DS0 Channel System															
		combination - per month			UNCNX	UC1CA	2.84	6.71	4.84				7.86				
		Additional 2-wire ISDN Loop in same DS1Interoffice Transport Combination - Zone 1		1	UNCNX	U1L2X	18.44	125.22	60.48	59.69	7.84		7.86				
		Additional 2-wire ISDN Loop in same DS1Interoffice Transport Combination - Zone 2		2	UNCNX	U1L2X	25.08	125.22	60.48	59.69	7.84		7.86				
		Additional 2-wire ISDN Loop in same DS1Interoffice Transport															
		Combination - Zone 3		3	UNCNX	U1L2X	42.87	125.22	60.48	59.69	7.84		7.86				
		2-wire ISDN COCI (BRITE) - DS1 to DS0 Channel System combintaion- per month			UNCNX	UC1CA	2.84	6.71	4.84				7.86				
		Nonrecurring Currently Combined Network Elements Switch -As- ls Charge			UNC1X	UNCCC		8.98	8.98	11.17	11.17		7.86				
	4-WIRE	DS1 DIGITAL EXTENDED LOOP WITH DEDICATED STS-1 IN	TEROF	FICE TI		CITOCO		0.00	0.00	11.17	11.17		7.00				
		First DS1 Loop in STS1 Interoffice Transport Combination - Zone 1		1	UNC1X	USLXX	86.47	210.70	114.60	63.96	17.97		7.86				
		First DS1 Loop in STS1 Interoffice Transport Combination -		2	LINGAV	USLXX	44440	240.70	444.00	C2 0C	47.07		7.00				
		Zone 2 First DS1 Loop in STS1 Interoffice Transport Combination - Zone 3		3	UNC1X UNC1X	USLXX	114.10 297.76	210.70	114.60 114.60	63.96 63.96	17.97 17.97		7.86 7.86				
		Per Month		3	UNCSX	1L5XX	4.09	210.70	114.00	03.90	17.97		7.00				
		Interoffice Transport - Dedicated - STS1 combination - Facility			CHOCK	TEO/O	4.00										
		Termination			UNCSX	U1TFS	945.79	350.56	141.58	48.00	23.39		7.86				
		STS1 to DS1 Channel System conbination per month DS3 Interface Unit (DS1 COCI) combination per month			UNCSX UNC1X	MQ3 UC1D1	158.20 11.80	115.48 6.71	56.53 4.84	15.12	5.30		7.86 7.86				
		Additional DS1Loop in STS1 Interoffice Transport Combination -			ONCIA	OCIDI	11.80	0.71	4.04				7.00				
		Zone 1 Additional DS1Loop in STS1 Interoffice Transport Combination -		1	UNC1X	USLXX	86.47	210.70	114.60	63.96	17.97		7.86				
		Zone 2		2	UNC1X	USLXX	114.10	210.70	114.60	63.96	17.97		7.86				
		Additional DS1Loop in STS1 Interoffice Transport Combination - Zone 3		3	UNC1X	USLXX	297.76	210.70	114.60	63.96	17.97		7.86				
		DS3 Interface Unit (DS1 COCI) combination per month			UNC1X	UC1D1	11.80	6.71	4.84	00.00	11.31		7.86				
		Nonrecurring Currently Combined Network Elements Switch -As-			LINGOV	LINIOOO		0.00	0.00	44 :-	44.1-		7.00				
-	4-WIRF	Is Charge 56 KBPS DIGITAL EXTENDED LOOP WITH 56 KBPS INTERO	FFICE T	RANSI	UNCSX PORT (FFL)	UNCCC		8.98	8.98	11.17	11.17		7.86				
	, ,,,,,,,,	4-wire 56 kbps Loop/4-wire 56 kbps Interoffice Transport			J (LLL)												
		Combination - Zone 1 4-wire 56 kbps Loop/4-wire 56 kbps Interoffice Transport		1	UNCDX	UDL56	27.59	125.22	60.48	59.69	7.84		7.86				
		Combination - Zone 2		2	UNCDX	UDL56	32.48	125.22	60.48	59.69	7.84		7.86				
		4-wire 56 kbps Loop/4-wire 56 kbps Interoffice Transport Combination - Zone 3		3	UNCDX	UDL56	36.37	125.22	60.48	59.69	7.84		7.86				
		Interoffice Transport - Dedicated - 4-wire 56 kbps combination - Per Mile			UNCDX	1L5XX	0.01										
		Interoffice Transport - Dedicated - 4-wire 56 kbps combination - Facility Termination			UNCDX	U1TD5	17.25	98.09	53.67	56.31	22.42		7.86				
		Nonrecurring Currently Combined Network Elements Switch -As- ls Charge			UNCDX	UNCCC		8.98	8.98	11.17	11.17		7.86				
	4-WIRE	64 KBPS DIGITAL EXTENDED LOOP WITH 64 KBPS INTERO	FFICE T	RANSI	PORT (EEL)												
		4-wire 64 kbps Loop/4-wire 64 kbps Interoffice Transport Combination - Zone 1		1	UNCDX	UDL64	27.59	125.22	60.48	59.69	7.84		7.86				

UNRI	INDI FI	NETWORK ELEMENTS - Kentucky												Δ	ttachment: 2		Exhibit: B
CATE		RATE ELEMENTS	Interi m	Zone	BCS	USOC			RATES(\$)				Svc Order Submitted Manually per LSR	Incremental Charge -		Incremental Charge - Manual Svc Order vs. Electronic- Disc 1st	Incremental Charge - Manual Svc Order vs. Electronic- Disc Add'l
							Rec	Nonrec First	urring Add'l	Nonrecurring First	Disconnect Add'I	SOMEC	SOMAN	OSS	RATES (\$)	SOMAN	SOMAN
		4-wire 64 kbps Loop/4-wire 64 kbps Interoffice Transport Combination - Zone 2		2	UNCDX	UDL64	32.48	125.22	60.48	59.69	7.84		7.86				
		4-wire 64 kbps Loop/4-wire 64 kbps Interoffice Transport Combination - Zone 3		3	UNCDX	UDL64	36.37	125.22	60.48	59.69	7.84		7.86				
		Interoffice Transport - Dedicated - 4-wire 64 kbps combination - Per Mile			UNCDX	1L5XX	0.01										
		Interoffice Transport - Dedicated - 4-wire 64 kbps combination - Facility Termination			UNCDX	U1TD6	17.25	98.09	53.67	56.31	22.42		7.86				
ADDIT	IONAL N	Nonrecurring Currently Combined Network Elements Switch -As- ls Charge ETWORK ELEMENTS			UNCDX	UNCCC		8.98	8.98	11.17	11.17		7.86				
ADDII		ETWORK ELEMENTS  Ised as a part of a currently combined facility, the non-recurr	na cha	race de	not apply but a S	witch Ac Ic c	hargo doos anr	N.									-
		ised as a part of a currently combined facility, the non-recurr															<del>                                     </del>
		urring Currently Combined Network Elements in Georgia, th					As is cliarge a	ues nut.						-	1	-	<del>                                     </del>
		Nonrecurring Currently Combined Network Elements Switch -As- ls Charge - 2 wire/4-Wire VG	Charge	One	UNCVX	UNCCC		8.98	8.98	11.17	11.17		7.86				
		Nonrecurring Currently Combined Network Elements Switch -As- ls Charge - 56/64 kbps			UNCDX	UNCCC		8.98	8.98	11.17	11.17		7.86				
		Nonrecurring Currently Combined Network Elements Switch -As- Is Charge - DS1			UNC1X	UNCCC		8.98	8.98	11.17	11.17		7.86				
		Nonrecurring Currently Combined Network Elements Switch -As- ls Charge - DS3			UNC3X	UNCCC		8.98	8.98	11.17	11.17		7.86				
		Nonrecurring Currently Combined Network Elements Switch -As- ls Charge - STS1		D00	UNCSX	UNCCC		8.98	8.98	11.17	11.17		7.86				
	NOTE:	Local Channel - Dedicated Transport - minimum billing period Local Channel - Dedicated - 2-Wire Voice Grade per month	i - Belo	W D53:	UNCXV	ULDV2	18.57	265.78	46.96	46.79	4.98		7.86				
	-	Local Channel - Dedicated - 2-Wire Voice Grade per month  Local Channel - Dedicated - 4-Wire Voice Grade per month			UNCXV	ULDV2	19.86	265.78	46.96	46.79	5.73		7.86				<del></del>
		Local Channel - Dedicated - 4-Wire Voice Grade per month  Local Channel - Dedicated - DS1 per month Zone 1		1	UNC1X	ULDF1	40.46	209.60	176.51	30.21	21.07		7.86				
		Local Channel - Dedicated - DS1 Per Month Zone 2		2	UNC1X	ULDF1	43.39	209.60	176.51	30.21	21.07		7.86				<del> </del>
		Local Channel - Dedicated - DS1- Per Month Zone 3		3	UNC1X	ULDF1	164.50	209.60	176.51	30.21	21.07		7.86				
		Local Channel - Dedicated - DS3 - Per Mile per month		Ŭ	UNC3X	1L5NC	8.74	200.00	170.01	00.21	21.07		7.00				
		Local Channel - Dedicated - DS3 - Facility Termination per month			UNC3X	ULDF3	576.05	551.38	338.08	173.00	120.42		7.86				
		Local Channel - Dedicated - STS-1- Per Mile per month			UNCSX	1L5NC	8.74										
		Local Channel - Dedicated - STS-1 - Facility Termination per month			UNCSX	ULDFS	543.24	551.38	338.08	173.00	120.42		7.86				
ONBU		OCAL EXCHANGE SWITCHING(PORTS)	<u> </u>			1								1		1	<b>├</b>
		ge Ports Although the Port Rate includes all available features in GA, I	(V I A	R TNI 4	he desired features	will need to !	ne ordered usin	n retail USOCa	•			-		-	<b> </b>	1	<del></del>
		VOICE GRADE LINE PORT RATES (RES)	LI, LA	۱ (۱۱۹ تع	ne desired realures	will need to I	Je ordered uSIII	y retail USUCS	•					1	1	1	<del>                                     </del>
	Z-WIKL	Exchange Ports - 2-Wire Analog Line Port- Res.			UEPSR	UEPRL	1.49	3.74	3.63	2.23	2.13		7.86				
		Exchange Ports - 2-Wire Analog Line Port with Caller ID - Res.			UEPSR	UEPRC	1.49	3.74	3.63	2.23	2.13		7.86				1
		Exchange Ports - 2-Wire Analog Line Port outgoing only - Res.  Exchange Ports - 2-Wire VG unbundled KY extended local			UEPSR	UEPRO	1.49	3.74	3.63	2.23	2.13		7.86		-		
		dialing parity Port with Caller ID - Res.  Exchange Ports - 2-Wire VG unbundled res, low usage line port			UEPSR	UEPRM	1.49	3.74	3.63	2.23	2.13		7.86				1
		with Caller ID (LUM) Subsequent Activity			UEPSR UEPSR	UEPAP USASC	1.49 0.00	3.74 0.00	3.63 0.00	2.23	2.13		7.86 7.86				
	FEATU	-															
		All Available Vertical Features			UEPSR	UEPVF	0.00	0.00	0.00				7.86				
		VOICE GRADE LINE PORT RATES (BUS)									·						
		Exchange Ports - 2-Wire Analog Line Port without Caller ID - Bus			UEPSB	UEPBL	1.49	3.74	3.63	2.23	2.13		7.86				
		Exchange Ports - 2-Wire VG unbundled Line Port with unbundled port with Caller+E484 ID - Bus.			UEPSB	UEPBC	1.49	3.74	3.63	2.23	2.13		7.86				<u> </u>

UNBL	INDLE	NETWORK ELEMENTS - Kentucky												Α	ttachment: 2		Exhibit: E
CATE		RATE ELEMENTS	Interi m	Zone	BCS	USOC			RATES(\$)				Svc Order Submitted Manually per LSR	Incremental Charge - Manual Svc Order vs.	Incremental Charge - Manual Svc Order vs. Electronic- Add'I	Incremental Charge - Manual Svc Order vs. Electronic- Disc 1st	
							Rec	Nonrec	urrina	Nonrocurrin	g Disconnect			088	RATES (\$)		
						1	i i i i	First	Add'l	First	Add'I	SOMEC	SOMAN		SOMAN	SOMAN	SOMAN
									7144		7144.						
		Exchange Ports - 2-Wire Analog Line Port outgoing only - Bus.			UEPSB	UEPBO	1.49	3.74	3.63	2.23	2.13		7.86				
		Exchange Ports - 2-Wire VG unbundled KY extended local															
		dialing parity Port with Caller ID - Bus.  Exhange Ports - 2-Wire VG unbundled incoming only port with			UEPSB	UEPBM	1.49	3.74	3.63	2.23	2.13		7.86				
		Caller ID - Bus			UEPSB	UEPB1	1.49	3.74	3.63	2.23	2.13		7.86				
		Subsequent Activity			UEPSB	USASC	0.00	0.00	0.00	2.20	20		7.86				
	FEATU	RES															
		All Available Vertical Features			UEPSB	UEPVF	0.00	0.00	0.00				7.86				
		NGE PORT RATES (DID & PBX)			LIEDOE	LIEDDD	1 10	20.05	40.47	45.00	0.00		7.00				<b>—</b>
		2-Wire VG Unbundled 2-Way PBX Trunk - Res	<b> </b>	<b>!</b>	UEPSE UEPSP	UEPRD UEPPC	1.49 1.49	39.05 39.05	18.17 18.17	15.38 15.38	0.89 0.89	<u> </u>	7.86 7.86	<del>                                     </del>	<del>                                     </del>		1
		2-Wire VG Line Side Unbundled 2-Way PBX Trunk - Bus 2-Wire VG Line Side Unbundled Outward PBX Trunk - Bus		<del>                                     </del>	UEPSP	UEPPC	1.49	39.05	18.17	15.38	0.89	<b>_</b>	7.86	1	1	-	
<del></del>		2-Wire VG Line Side Unbundled Outward PBX Trunk - Bus 2-Wire VG Line Side Unbundled Incoming PBX Trunk - Bus	<b>-</b>	<del>                                     </del>	UEPSP	UEPP0	1.49	39.05	18.17	15.38	0.89		7.86	<del> </del>	<del> </del>		<del></del>
		2-Wire Analog Long Distance Terminal PBX Trunk - Bus		<u> </u>	UEPSP	UEPLD	1.49	39.05	18.17	15.38	0.89		7.86	1	1		
		2-Wire Voice Unbundled PBX LD Terminal Ports			UEPSP	UEPLD	1.49	39.05	18.17	15.38	0.89		7.86				
		2-Wire Vice Unbundled 2-Way PBX Usage Port			UEPSP	UEPXA	1.49	39.05	18.17	15.38	0.89		7.86				
		2-Wire Voice Unbundled PBX Toll Terminal Hotel Ports			UEPSP	UEPXB	1.49	39.05	18.17	15.38	0.89		7.86				
		2-Wire Voice Unbundled PBX LD DDD Terminals Port			UEPSP	UEPXC	1.49	39.05	18.17	15.38	0.89		7.86				
		2-Wire Voice Unbundled PBX LD Terminal Switchboard Port			UEPSP	UEPXD	1.49	39.05	18.17	15.38	0.89		7.86				
		2-Wire Voice Unbundled PBX LD Terminal Switchboard IDD Capable Port			UEPSP	UEPXE	1.49	39.05	18.17	15.38	0.89		7.86				
		2-Wire Voice Unbundled 2-Way PBX Kentucky Room Area			UEPSP	UEPAE	1.49	39.05	18.17	15.38	0.89		7.80				<del></del>
		Calling Port Without LUD			UEPSP	UEPXF	1.49	39.05	18.17	15.38	0.89		7.86				
		2-Wire Voice Unbundled PBX Kentucky LUD Area Calling Port			UEPSP	UEPXG	1.49	39.05	18.17	15.38	0.89		7.86				
		2-Wire Voice Unbundled PBX Kentucky Premium Callling Port			UEPSP	UEPXH	1.49	39.05	18.17	15.38	0.89		7.86				
		2-Wire Voice Unbundled 2-Way PBX Kentucky Area Callling															
		Port Without LUD			UEPSP	UEPXJ	1.49	39.05	18.17	15.38	0.89		7.86				
		2-Wire Voice Unbundled 2-Way PBX Hotel/Hospital Economy															İ
		Administrative Calling Port			UEPSP	UEPXL	1.49	39.05	18.17	15.38	0.89		7.86				-
		2-Wire Voice Unbundled 2-Way PBX Hotel/Hospital Economy			UEPSP	UEPXM	1.49	39.05	18.17	15.38	0.89		7.86				İ
		Room Calling Port 2-Wire Voice Unbundled 1-Way Outgoing PBX Hotel/Hospital			UEPSP	UEPAM	1.49	39.05	18.17	15.38	0.89		7.80				<del></del>
		Discount Room Calling Port			UEPSP	UEPXO	1.49	39.05	18.17	15.38	0.89		7.86				
		2-Wire Voice Unbundled 1-Way Outgoing PBX Measured Port			UEPSP	UEPXS	1.49	39.05	18.17	15.38	0.89		7.86				
		Subsequent Activity			UEPSP	USASC	0.00	0.00	0.00				7.86				
	FEATU																
		All Available Vertical Features			UEPSP UEPSE	UEPVF	0.00	0.00	0.00	ļ	ļ		7.86				
		NGE PORT RATES (COIN)		<u> </u>		-	4.40	0.71	2.00	2.55	0:0	<u> </u>	7.00				
		Exchange Ports - Coin Port	<u> </u>	<del>                                     </del>		-	1.49	3.74	3.63	2.23	2.13	<b> </b>	7.86				
		Transmission/usage charges associated with POTS circuit sv	vitched	IISAGE	will also annly to c	ircuit switche	ed voice and/or	circuit switch	ed data transm	ission by R-C	l hannels assoc	iated with 2	-wire ISDN i	norts			<del>                                     </del>
		Access to B Channel or D Channel Packet capabilities will be													s Request Pro	cess	-
		Exchange port - 4-wire ISDN trunk port -all available features	_ arana		, cag Di ivitew				- acros capabi								
L		included	L	L		UEPEX	101.60	188.36	95.15	61.92	22.67	<u></u>	7.86	<u> </u>	<u> </u>	<u> </u>	<u> </u>
UNBUN		OCAL EXCHANGE SWITCHING(PORTS)															
		NGE PORT RATES (DID & PBX)				L				ļ	ļ						
	<u> </u>	Exchange Ports - 2-Wire DID Port	<u> </u>	<b>!</b>	UEPEX	UEPP2	10.51	92.18	15.82	52.16	5.30	<u> </u>	7.86	ļ	ļ		
		Exchange Ports - DDITS Port - 4-Wire DS1 Port with DID		1	UEPDD	UEPDD	74.77	164.86	77.74	60.69	3.86		7.86				
	1	capability Exchange Ports - 2-Wire ISDN Port (See Notes below.)		1	UEPDD UEPTX UEPSX	U1PMA	13.46	60.60	50.67	32.83	3.86 14.17		7.86				<del>                                     </del>
<del>                                     </del>		All Features Offered	<b>-</b>	<del>                                     </del>	UEPTX UEPSX	UEPVF	0.00	0.00	0.00	32.03	14.17	<u> </u>	1.00	<del> </del>	<del> </del>		<del></del>
		Transmission/usage charges associated with POTS circuit sv	vitched	usage						nission by B-C	hannels assoc	iated with 2	-wire ISDN i	oorts.			
		Access to B Channel or D Channel Packet capabilities will be													s Request Pro	cess.	
		Exchange Ports - 2-Wire ISDN Port Channel Profiles			UEPTX UEPSX	U1UMA	0.00	0.00	0.00								
<u> </u>		Exchange Ports - 4-Wire ISDN DS1 Port			UEPEX	UEPEX	101.60	188.36	95.15	61.92	22.67		7.86				
		OCAL SWITCHING, PORT USAGE	<u> </u>	<u> </u>		1						ļ					
	End Off	ice Switching (Port Usage)															

Version 4Q01: 01/31/02 Page 19 of 37

CATE GORY NOTES RATE ELEMENTS  RATE	UNRI	INDI FI	NETWORK ELEMENTS - Kentucky													Attachment: 2		Exhibit: B
Common   Part	ONDC	INDLL	NETWORK ELEMENTS - Remucky		1	I	1	I					ı	1		Attachinent: 2	-	EXHIBIT: B
ARTE SCATE CAME SCATE REMEMTS   More   Doc of the Book   Doc   Doc of the Book   Doc															Incremental	Incremental	Incremental	Incremental
Common   C															Charge -	Charge -	Charge -	Charge -
Court   Cour	CATE	NOTES	RATE ELEMENTS	Interi	Zone	BCS	USOC			RATES(\$)			Svc Order	Svc Order	<b>Manual Svc</b>	Manual Svc	<b>Manual Svc</b>	Manual Svc
Part	GORY		KATE EEEMENTO	m	20.10	500	0000			= = (4)			Submitted	Submitted	Order vs.	Order vs.	Order vs.	Order vs.
Proc.   Thorat (Price Section Park No.)   Price   Pr													Elec	Manually	Electronic-	Electronic-	Electronic-	Electronic-
Proc.   Thorat (Price Section Park No.)   Price   Pr													per LSR	per LSR	1st	Add'l	Disc 1st	Disc Add'l
Income Suntaining Prevalence, Nar MODIA   Income Suntaining Prevalence																		
Care College Searching Function, Fee MODI								Rec	Nonrec	urring	Nonrecurring	Disconnect			oss	RATES (\$)		
First Office Turn Per Samed, Per MOU.								1					SOMEC	SOMAN			SOMAN	SOMAN
Tentum Settlehia (Port Usage) (Local or Access Tundens)			End Office Switching Function, Per MOU					0.0011971										
Endotes Sections of Juneaus Per MCU			End Office Trunk Port - Shared, Per MOU					0.0002112										
Tested Tuck Park Shared, Per MOU   0,0002415   0,000		Tanden	Switching (Port Usage) (Local or Access Tandem)															
Common Transport   Per Mis.   Per MOU   0.000745   0.																		
Common Transport - Fee Mod. PER ADUL								0.0002416										
Common Transport - Facilities   Immanded		Commo																
Cost Based Residence are applied where Bellsouth is required by PECC and/or State Commission rule to provide Unbonded Local Switching or Switch Ports.																		
Cost Based Rates are applied where BellSouth is required by FCC and/or State Commission rule to provide Unbounded Local Smethy, and apply to the Unbounded POPULOgo Commission. Cost Based Rate section in the area manner as they are applied to the Stand-Allone Unbounded POPULOgo Combined Common Transport Usage and Common Transport Usage and Common Transport Usage and Common Transport Usage and Common Transport Usage and Common Transport Usage and Common Transport Usage and Common Transport Usage and Common Transport Usage are the PoPULOgo Combined Common Transport Usage and Common Transport Usage and Common Transport Usage are the PoPULOgo Combined Common Transport Usage and Common Transport Usage are commission or Common Commo								0.0007466										
Features shaft agopy to the Unbounded Port (Loop Combination - Coal Based Rise section in the amore namer as they are applied to the Stand-Ahone Unbounded Port section of this Rate Exhibit.	UNBU																	
For Geregic, Recrutely, Louisan, Massissiph, South Common Transport Usage rates in the Port section of this rate enhibit shall apply to Microtroph Combined and Common Combine. The For For Section of this rate enhibit shall apply to Microtroph Combined and Not Currently Combined Combos for all states. In GA, KY, LA, MS, SC and TM these nonecurring charges are commission ordered cost based rates and late for the line Market Rate school. For Currently Combined Combos in the Nature Rate school. For Currently Combined Combos in the Nature Rate school. For Currently Combined Combos in all other states, for the nature Rate and and late for the International Combined Combos in all other states, for the Nature Rate school. For Currently Combined Combos in all other states, for the Nature Rate school. For Currently Combined Combos in all other states, for the Nature Rate school. For Currently Combined Combos in all other states, for the Nature Rate school. For Currently Combined Combos in all other states, for the Nature Rate school. For Currently Combined Combos in all other states, for the Nature Rate school. For Currently Combined Combos in all other states, for the Nature Rate school. For Currently Combined Combos in all other states, for the Nature Rate school. For Currently Combined Combos in all other states, for the Nature Rate school. For Currently Combined Combos in all other States, for the Nature Rate school. For Currently Combined Combos in all other States, for the Nature Rate school. For Currently Combined Combos in all other States, for the Nature Rate school. For Currently Combined Combos in all other States, for the Nature Rate school. For Currently Combined Combos in all other States, for Currently Combined Combos in all other States, for the Nature Rate school. For Currently Combined Combos in all other States, for the Nature Rate school. For Currently Combined Combos in all other States, for the Nature Rate school. For Currently Combined Combos in all other States, for Currently Combined Combos in al																		
For Georgia, Kentucky, Louisiana, Mississippi, South Carolina and Tennessee, the recurring UNE Port and Loop charges sited apply to Currently Combined Combos. The first and additional Port nonecurring charges apply to Koluments (Carolina Charges) and the complex of the comp																		<u> </u>
None-recurring charges angly to Not Currently Combined Combos for all states. In OA, NY, LA, MS, SC and TN hese non-recurring charges are commission ordered cost based rates and in AL, PL, and NC flees non-recurring charges are Marke Rates and are also listed in the Market Rates escile. For Currently Combined Gordon.   No. 1997   No. 199																		
Marker Rates and aire and in the Marker Rate section. For Currently Combined Combos in all other states, the nonrecurring charges shall be those identified in the Nonrecurring. Currently Combined sections.																		
2-Wire VGL GRADE LOOP WITH 2-WIRE LINE PORT (RES)																charges are		
UPPRX   UPPR				rrently (	Combir	ned Combos in all of	ther states, t	he nonrecurring	g charges shall	be those ider	ntified in the No	onrecurring - 0	Currently Co	mbined sec	ctions.			
2-Wire Vol LoupProt Combo - Zone 1																		
2-Wire Vol LoopProt Combo - Zone 3		UNE Po																
2-Wire Vot Corpfort Corrido - Zone 3   3   31.74																		
UPPR   UPPR																		
EWIRE Votes Grade Loop (St.1) - Zone 1					3			31.74										
2-Wire Votoe Grade Loop (St.1) - Zone 2   2   USPRX   USPLX   14.37		UNE Lo																
2-Wire Voice Grade Loop (St.1) - Zone 3   3   UEPRX   UEPRX   30.99																		
2-Wire Voice Grade Line Port Rates (Res)																		
2-Wire voice unbundled port - residence					3	UEPRX	UEPLX	30.59										
2-Wire voice unbundled pot with Caller ID - res		2-Wire																<u> </u>
Legral   L																		
2-Wire voice Grade unbundled Kentucky extended local dialing part with Caller ID repor																		
Deptity port with Caller ID - res						UEPRX	UEPRO	1.15	21.29	15.49	2.85	2.67		7.86				<u> </u>
2-Wire voice unbundles res, low usage line port with Caller ID   ULEPRX UEPAP 1.15 21.29 15.49 2.86 2.67 7.86																		
LUM)						UEPRX	UEPRM	1.15	21.29	15.49	2.85	2.67		7.86				
FEATURES																		
All Features Offered   UEPRX   UEVF   0.00		FEATU				UEPRX	UEPAP	1.15	21.29	15.49	2.85	2.67		7.86				
LOCAL NUMBER PORTABILITY   LOCAL NUMBER PORTABILITY   LOCAL NUMBER PORTABILITY   LOCAL Number Portability (1 per port)   UEPRX						LIEDDY	LIEDVE	0.00	0.00	0.00			1	7.00		<u> </u>		<b></b>
Local Number Portability (1 per port)				-		UEPRX	UEPVF	0.00	0.00	0.00				7.86				
NONRECURRING CHARGES (NRCs) - CURRENTLY COMBINED				1		LIEDDY	LNDCV	0.05										<del> </del>
2-Wire Voice Grade Loop / Line Port Combination - Conversion - Switch-as-lis   UEPRX   USAC2   0.10   0.10   7.86				1	1	ULFKA	LINEUX	0.35					1	1		1	1	<del>                                     </del>
Switch-as-is   UEPRX   USAC2   0.10   0.10   0.10   7.86		HONKE		1			<del>                                     </del>	<del>                                     </del>			<del> </del>				<del> </del>	<del>                                     </del>	<del>                                     </del>	<del>                                     </del>
2-Wire Voice Grade Loop / Line Port Combination - Conversion   Switch with change   UEPRX						LIEPRX	LISAC2		0.10	0.10				7 96			1	1
Switch with change				<del>                                     </del>	1	021100	30,102	<del>                                     </del>	0.10	0.10	<del>                                     </del>		1	7.00	<del> </del>	<del>                                     </del>	<del>                                     </del>	
ADDITIONAL NRCS				1		LIEPRX	USACC		0.10	0.10				7.86	l		I	1
2-Wire Voice Grade Loop/Line Port Combination - Subsequent   UEPRX		ADDITI		<del>                                     </del>	1	021100	30,100		0.10	0.10			1	7.00		1	<b> </b>	<b></b>
Activity		750111		<del>                                     </del>	t		1						1			1	<b> </b>	<u> </u>
2-Wire Volcé GRADE LOOP WITH 2-WIRE LINE PORT (BUS)   UNE Port/Loop Combination Rates   UNE Port/Loop Combination Rates   UNE Port/Loop Combination Rates   UNE Port/Loop Combination Rates   UNE Port/Loop Combination Rates   UNE PORT (BUS)   UNE VOLCE COMBO - Zone 1   1   UNE PORT (BUS)   UNE VOLCE COMBO - Zone 2   2   UNIT (BUS)   UNE VOLCE GRADE LOOP (SL1) - Zone 3   3   UNE PORT (BUS)   UNE VOLCE GRADE LOOP (SL1) - Zone 2   UNE PORT (BUS)   UNE VOLCE GRADE LOOP (SL1) - Zone 2   UNE PORT (BUS)   UNE VOLCE GRADE LOOP (SL1) - Zone 3   UNE VOLCE GRADE LOOP (SL1) - Zone 3   UNE VOLCE GRADE LOOP (SL1) - Zone 3   UNE VOLCE GRADE LOOP (SL1) - Zone 3   UNE VOLCE GRADE LOOP (SL1) - Zone 3   UNE VOLCE GRADE LOOP (SL1) - Zone 3   UNE VOLCE GRADE LOOP (SL1) - Zone 3   UNE VOLCE GRADE LOOP (SL1) - Zone 3   UNE VOLCE GRADE LOOP (SL1) - Zone 3   UNE VOLCE GRADE LOOP (SL1) - Zone 3   UNE VOLCE GRADE LOOP (SL1) - ZONE 3   UNE VOLCE GRADE LOOP (				1		UEPRX	USAS2	0.00	0.00	0.00				7.86	l		I	1
UNE Port/Loop Combination Rates		2-WIRF					- 57 102	5.00	3.00	3.00						1	<b>†</b>	<b>—</b>
2-Wire VG Loop/Port Combo - Zone 1				<b>†</b>	1		i e								1	1	t	
2-Wire VG Loop/Port Combo - Zone 2   2   15.52		J 1		<b>†</b>	1		i e	10.79							1	1	t	
2-Wire VG Loop/Port Combo - Zone 3   3   31.74							İ								İ	İ	İ	
UNE Loop Rates															İ	İ	1	
2-Wire Voice Grade Loop (SL1) - Zone 1		UNE Lo		1			İ				İ				İ	İ	İ	
2-Wire Voice Grade Loop (SL1) - Zone 2   2   UEPBX   UEPLX   14.37					1	UEPBX	UEPLX	9.64										
2-Wire Voice Grade Loop (SL1) - Zone 3   3   UEPBX   UEPLX   30.59					2													
2-Wire Voice Grade Line Port (Bus)         UEPBX         UEPBL         1.15         21.29         15.49         2.85         2.67         7.86         3.86           2-Wire voice unbundled port with Caller + E484 ID - bus         UEPBX         UEPBC         1.15         21.29         15.49         2.85         2.67         7.86         1.86			2-Wire Voice Grade Loop (SL1) - Zone 3	<u></u>	3	UEPBX	UEPLX	30.59										
2-Wire voice unbundled port with Caller + E484 ID - bus UEPBX UEPBC 1.15 21.29 15.49 2.85 2.67 7.86		2-Wire																
			2-Wire voice unbundled port without Caller ID - bus	<u></u>		UEPBX	UEPBL	1.15	21.29	15.49	2.85	2.67		7.86				
2-Wire voice unbundled port outgoing only - bus   UEPBX   UEPBO   1.15   21.29   15.49   2.85   2.67   7.86			2-Wire voice unbundled port with Caller + E484 ID - bus	<u></u>		UEPBX		1.15	21.29	15.49	2.85	2.67		7.86				
			2-Wire voice unbundled port outgoing only - bus			UEPBX	UEPBO	1.15	21.29	15.49	2.85	2.67		7.86				

Version 4Q01: 01/31/02 Page 20 of 37

UNBL	JNDLE	D NETWORK ELEMENTS - Kentucky												А	ttachment: 2		Exhibit: B
CATE GORY	NOTES		Interi m	Zone	BCS	USOC			RATES(\$)				Svc Order Submitted Manually per LSR	Incremental Charge -		Incremental Charge -	Incremental Charge - Manual Svo Order vs. Electronic- Disc Add'l
							Rec	Nonrec		Nonrecurring					RATES (\$)		
		2-Wire voice Grade unbundled Kentucky extended local dialing						First	Add'l	First	Add'l	SOMEC	SOMAN	SOMAN	SOMAN	SOMAN	SOMAN
		parity port with Caller ID - bus			UEPBX	UEPBM	1.15	21.29	15.49	2.85	2.67		7.86				
		2-Wire voice unbundled incoming only port with Caller ID - Bus			UEPBX	UPEB1	1.15	21.29	15.49	2.85	2.67		7.86				
		NUMBER PORTABILITY			02. 27.	0. 22.		21.20	10.10	2.00	2.01		7.00		1	1	
		Local Number Portability (1 per port)			UEPBX	LNPCX	0.35										
	FEATU	RES															
		All Features Offered			UEPBX	UEPVF	0.00	0.00	0.00				7.86				
	NONRE	CURRING CHARGES (NRCs) - CURRENTLY COMBINED															
		2-Wire Voice Grade Loop / Line Port Combination - Conversion -															
		Switch-as-is			UEPBX	USAC2		0.10	0.10				7.86				
		2-Wire Voice Grade Loop / Line Port Combination - Conversion -															
	ADDI-	Switch with change		<u> </u>	UEPBX	USACC		0.10	0.10				7.86		1	1	<del>                                     </del>
		ONAL NRCs  2-Wire Voice Grade Loop/Line Port Combination - Subsequent		-		+						-			<del></del>	<del></del>	<del>                                     </del>
		Activity  Activity			UEPBX	USAS2		0.00	0.00				7.86		1	1	
		VOICE GRADE LOOP WITH 2-WIRE LINE PORT (RES - PBX)	<del></del>		OLI DA	JUNUZ		0.00	0.00			<del>                                     </del>	1.00		t	t	<del>                                     </del>
		ort/Loop Combination Rates															<del>                                     </del>
		2-Wire VG Loop/Port Combo - Zone 1		1			10.79										
		2-Wire VG Loop/Port Combo - Zone 2		2			15.52										
		2-Wire VG Loop/Port Combo - Zone 3		3			31.74										
		pop Rates															
		2-Wire Voice Grade Loop (SL 1) - Zone 1		1	UEPRG	UEPLX	9.64										
		2-Wire Voice Grade Loop (SL 1) - Zone 2		2	UEPRG	UEPLX	14.37										
		2-Wire Voice Grade Loop (SL 1) - Zone 3		3	UEPRG	UEPLX	30.59										
		Voice Grade Line Port Rates (RES - PBX)															
		2-Wire VG Unbundled Combination 2-Way PBX Trunk Port - Res			UEPRG	UEPRD	1.15	21.29	15.49	2.85	2.67		7.86				
		NUMBER PORTABILITY			UEFRG	UEPKD	1.15	21.29	15.49	2.00	2.07		7.00		-	-	
		Local Number Portability (1 per port)			UEPRG	LNPCP	3.15	0.00	0.00				7.86				
	FEATU				OLI IKO	LIVI OI	0.10	0.00	0.00				7.00				
		All Features Offered			UEPRG	UEPVF	0.00	0.00	0.00				7.86		1	1	
		CURRING CHARGES (NRCs) - CURRENTLY COMBINED															
		2-Wire Voice Grade Loop/ Line Port Combination (PBX) -															
		Conversion - Switch-As-Is			UEPRG	USAC2		8.45	1.91				7.86				
		2-Wire Voice Grade Loop/ Line Port Combination (PBX) -															
		Conversion - Switch with Change			UEPRG	USACC		8.45	1.91				7.86				
	ADDITI	ONAL NRCs															
		2-Wire Voice Grade Loop/ Line Port Combination (PBX) - Subsequent Activity			UEPRG	USAS2	0.00	0.00	0.00				7.86				
	+	PBX Subsequent Activity - Change/Rearrange Multiline Hunt		<del>                                     </del>	OLFING	UUNUZ	0.00	0.00	0.00			1	7.00		t	t	<del>                                     </del>
		Group						7.86	7.86				7.86		1	1	
	2-WIRE	VOICE GRADE LOOP WITH 2-WIRE LINE PORT (BUS - PBX)				İ									1	1	
		ort/Loop Combination Rates															
		2-Wire VG Loop/Port Combo - Zone 1		1			10.79										
		2-Wire VG Loop/Port Combo - Zone 2		2			15.52										
		2-Wire VG Loop/Port Combo - Zone 3		3		1	31.74								1	1	<u> </u>
	UNE Lo	pop Rates			LIEDDY	LIEDLY	0.01								-	-	<b>_</b>
	+	2-Wire Voice Grade Loop (SL 1) - Zone 1 2-Wire Voice Grade Loop (SL 1) - Zone 2		2	UEPPX UEPPX	UEPLX	9.64 14.37					1			1	1	1
	1	2-Wire Voice Grade Loop (SL 1) - Zone 2 2-Wire Voice Grade Loop (SL 1) - Zone 3		3	UEPPX	UEPLX	30.59								+	+	<del> </del>
		Voice Grade Line Port Rates (BUS - PBX)		3	OLFFA	JLFLA	30.39					1			t	t	<del>                                     </del>
	Z-44116	TOICE Grade Line I Oit Nates (DUG - FDA)		<del>                                     </del>		+						1			t	t	<del>                                     </del>
		Line Side Unbundled Combination 2-Way PBX Trunk Port - Bus			UEPPX	UEPPC	1.15	21.29	15.49	2.85	2.67		7.86		1	1	
		Line Side Unbundled Outward PBX Trunk Port - Bus			UEPPX	UEPPO	1.15	21.29	15.49	2.85	2.67		7.86		1	1	
		Line Side Unbundled Incoming PBX Trunk Port - Bus			UEPPX	UEPP1	1.15	21.29	15.49	2.85	2.67		7.86				
		2-Wire Voice Unbundled PBX LD Terminal Ports			UEPPX	UEPLD	1.15	21.29	15.49	2.85	2.67		7.86				
		2-Wire Voice Unbundled 2-Way Combination PBX Usage Port			UEPPX	UEPXA	1.15	21.29	15.49	2.85	2.67		7.86	_			
_		2-Wire Voice Unbundled PBX Toll Terminal Hotel Ports			UEPPX	UEPXB	1.15	21.29	15.49	2.85	2.67		7.86				

UNBU	JNDLEI	NETWORK ELEMENTS - Kentucky												A	ttachment: 2		Exhibit: B
CATE		RATE ELEMENTS	Interi m	Zone	BCS	usoc			RATES(\$)				Submitted	Incremental Charge - Manual Svc Order vs. Electronic- 1st	Incremental Charge - Manual Svc Order vs. Electronic- Add'l	Charge -	Incremental Charge - Manual Svc Order vs. Electronic- Disc Add'l
							Rec	Nonrec		Nonrecurring					RATES (\$)		
		2-Wire Voice Unbundled PBX LD DDD Terminals Port			UEPPX	UEPXC	1.15	First 21.29	Add'l 15.49	First 2.85	Add'l 2.67	SOMEC	<b>SOMAN</b> 7.86	SOMAN	SOMAN	SOMAN	SOMAN
<u> </u>	-	2-Wire Voice Unbundled PBX LD DDD Terminals Port 2-Wire Voice Unbundled PBX LD Terminal Switchboard Port			UEPPX	UEPXD	1.15	21.29	15.49	2.85	2.67		7.86				
		2-Wire Voice Unbundled PBX LD Terminal Switchboard IDD			UEPFA	UEPAD	1.15	21.29	15.49	2.00	2.07		7.00			-	-
		Capable Port			UEPPX	UEPXE	1.15	21.29	15.49	2.85	2.67		7.86				
		2-Wire Voice Unbundled 2-Way PBX Kentucky Room Area			OLI I X	OLI AL	1.10	21.20	10.40	2.00	2.07		7.00				
		Calling Port without LUD			UEPPX	UEPXF	1.15	21.29	15.49	2.85	2.67		7.86				
		2-Wire Voice Unbundled PBX Kentucky LUD Area Calling Port			UEPPX	UEPXG	1.15	21.29	15.49	2.85	2.67		7.86				
		2-Wire Voice Unbundled PBX Kentucky Premium Calling Port			UEPPX	UEPXH	1.15	21.29	15.49	2.85	2.67		7.86				
		2-Wire Voice Unbundled 2-Way Kentucky Area Calling Port															
		without LUD			UEPPX	UEPXJ	1.15	21.29	15.49	2.85	2.67		7.86				
		2-Wire Voice Unbundled 2-Way PBX Hotel/Hospital Economy	1									1					
<b>.</b>	1	Administrative Calling Port	ļ		UEPPX	UEPXL	1.15	21.29	15.49	2.85	2.67		7.86				
		2-Wire Voice Unbundled 2-Way PBX Hotel/Hospital Economy	1		LIEDDY	LIEDVA		04.00	45.40	0.05	0.67	1	7.00				
<b>-</b>		Room Calling Port	<del>                                     </del>		UEPPX	UEPXM	1.15	21.29	15.49	2.85	2.67		7.86		<del>                                     </del>	<del>                                     </del>	<del>                                     </del>
		2-Wire Voice Unbundled 1-Way Outgoing PBX Hotel/Hospital Discount Room Calling Port	1		UEPPX	UEPXO	1.15	21.29	15.49	2.85	2.67	1	7.86				
		2-Wire Voice Unbundled 1-Way Outgoing PBX Measured Port			UEPPX	UEPXS	1.15	21.29	15.49	2.85	2.67		7.86			-	-
	LOCAL	NUMBER PORTABILITY			OLITA	OLI AO	1.13	21.23	10.49	2.00	2.07		7.00				
		Local Number Portability (1 per port)			UEPPX	LNPCP	3.15	0.00	0.00								
	FEATU						0.10	0.00									
		All Features Offered			UEPPX	UEPVF	0.00	0.00	0.00				7.86				
	NONRE	CURRING CHARGES (NRCs) - CURRENTLY COMBINED															
		2-Wire Voice Grade Loop/ Line Port Combination (PBX) - Conversion - Switch-As-Is			UEPPX	USAC2		8.45	1.91				7.86				
		2-Wire Voice Grade Loop/ Line Port Combination (PBX) - Conversion - Switch with Change			UEPPX	USACC		8.45	1.91				7.86				
		ONAL NRCs														1	
		2-Wire Voice Grade Loop/ Line Port Combination (PBX) -															
		Subsequent Activity			UEPPX	USAS2	0.00	0.00	0.00				7.86				
		PBX Subsequent Activity - Change/Rearrange Multiline Hunt															
		Group						7.86	7.86				7.86				
		VOICE GRADE LOOP WITH 2-WIRE ANALOG LINE COIN POR	RT														
		ort/Loop Combination Rates					40.70										
	-	2-Wire VG Coin Port/Loop Combo – Zone 1 2-Wire VG Coin Port/Loop Combo – Zone 2		2		_	10.79 15.52										
		2-Wire VG Coin Port/Loop Combo – Zone 2 2-Wire VG Coin Port/Loop Combo – Zone 3		3			31.74										
		op Rates		3			31.74										
	0.12	2-Wire Voice Grade Loop (SL1) - Zone 1		1	UEPCO	UEPLX	9.64										
	1	2-Wire Voice Grade Loop (SL1) - Zone 2		2	UEPCO	UEPLX	14.37			i i							
		2-Wire Voice Grade Loop (SL1) - Zone 3		3	UEPCO	UEPLX	30.59										
		Voice Grade Line Ports (COIN)															
		2-Wire Coin 2-Way without Operator Screening and without									<u> </u>						
		Blocking (AL, KY, LA, MS)	ļ		UEPCO	UEPRF	1.15	21.29	15.49	2.85	2.67		7.86		ļ	1	1
ļ	1	2-Wire Coin 2-Way with Operator Screening (AL, KY)	<u> </u>		UEPCO	UEPRE	1.15	21.29	15.49	2.85	2.67		7.86				
		2-Wire Coin 2-Way with Operator Screening and Blocking: 011, 900/976, 1+DDD (AL, KY, LA, MS)			UEPCO	UEPRA	1.15	21.29	15.49	2.85	2.67		7.86				
		2-Wire Coin 2-Way with Operator Screening and 011 Blocking	l								-	1					
		(KY)	ļ		UEPCO	UEPKA	1.15	21.29	15.49	2.85	2.67		7.86		ļ	1	1
		2-Wire Coin 2-Way with Operator Screening & Blocking: 900/976, 1+DDD, 011+, & Local (AL, KY, LA, MS)			UEPCO	UEPCD	1.15	21.29	15.49	2.85	2.67		7.86				
		2-Wire Coin Outward without Blocking and without Operator Screening (KY, LA, MS)			UEPCO	UEPRN	1.15	21.29	15.49	2.85	2.67		7.86				
1		2-Wire Coin Outward with Operator Screening and 011 Blocking	1			02.70	1.10	21.23	10.48	2.00	2.01	<b> </b>	7.00		<b> </b>	<b>I</b>	<b>I</b>
		(GA, KY, MS)			UEPCO	UEPRJ	1.15	21.29	15.49	2.85	2.67		7.86				
		2-Wire Coin Outward with Operator Screening and Blocking: 011, 900/976, 1+DDD (AL, KY, LA, MS)			UEPCO	UEPRH	1.15	21.29	15.49	2.85	2.67		7.86				]
		2-Wire Coin Outward Operator Screening & Blocking: 900/976, 1+DDD, 011+, and Local (AL, KY, LA, MS)			UEPCO	UEPCN	1.15	21.29	15.49	2.85	2.67		7.86				

Version 4Q01: 01/31/02 Page 22 of 37

UNBU	INDLE	D NETWORK ELEMENTS - Kentucky													A	ttachment: 2		Exhibit: B
CATE GORY			Interi m	Zone	В	cs	usoc			RATES(\$)				Submitted	Incremental Charge - Manual Svc Order vs. Electronic- 1st		Incremental Charge -	Incremental Charge -
								Rec	Nonrec		Nonrecurring		201150			RATES (\$)		
		2-Wire 2-Way Smartline with 900/976 (all states except LA)			UEPCO		UEPCK	2.91	First	Add'l	First	Add'l	SOMEC	<b>SOMAN</b> 7.86	SOMAN	SOMAN	SOMAN	SOMAN
		2-Wire Coin Outward Smartline with 900/976 (all states except LA)			UEFCO		UEPCK	2.91						7.00				
		I A)			UEPCO		UEPCR	2.91						7.86				
	ADDITI	ONAL UNE COIN PORT/LOOP (RC)			02.00		02. 0.0	2.01						7.00			İ	
		UNE Coin Port/Loop Combo Usage (Flat Rate)			UEPCO		URECU	2.57	21.29	15.49	2.85	2.67						
	LOCAL	NUMBER PORTABILITY																
		Local Number Portability (1 per port)			UEPCO		LNPCX	0.35										
		CURRING CHARGES - CURRENTLY COMBINED																
		2-Wire Voice Grade Loop / Line Port Combination - Conversion -			LIEBOO		110400		0.40	0.40				7.00				
		Switch-as-is 2-Wire Voice Grade Loop / Line Port Combination - Conversion -			UEPCO		USAC2		0.10	0.10				7.86			<del>                                     </del>	1
		2-vvire voice Grade Loop / Line Port Combination - Conversion - Switch with change		1	UEPCO		USACC		0.10	0.10				7.86				
		ONAL NRCs		<del>                                     </del>	JL: 00		30,100		0.10	0.10				7.00			t	<u> </u>
		2-Wire Voice Grade Loop/Line Port Combination - Subsequent Activity			UEPCO		USAS2		0.00	0.00				7.86				
UNBUN		ORT/LOOP COMBINATIONS - COST BASED RATES							0.00									
		VOICE GRADE LOOP- BUS ONLY - WITH 2-WIRE DID TRUNK	PORT															
	UNE Po	ort/Loop Combination Rates																
		2-Wire VG Loop/2-Wire DID Trunk Port Combo - UNE Zone 1		1				21.30										
		2-Wire VG Loop/2-Wire DID Trunk Port Combo - UNE Zone 2		2				26.08										
		2-Wire VG Loop/2-Wire DID Trunk Port Combo - UNE Zone 3		3				41.85										
		pop Rates																
		2-Wire Analog Voice Grade Loop - (SL2) - UNE Zone 1		1	UEPPX		UECD1	12.67						7.86				
		2-Wire Analog Voice Grade Loop - (SL2) - UNE Zone 2 2-Wire Analog Voice Grade Loop - (SL2) - UNE Zone 3		3	UEPPX UEPPX		UECD1 UECD1	17.45 33.22						7.86 7.86				
	UNE Po			3	UEFFX		OECDI	33.22						7.00				
		Exchange Ports - 2-Wire DID Port			UEPPX		UEPD1	8.63	336.11	27.75	132.37	9.31		7.86				
		CURRING CHARGES - CURRENTLY COMBINED			OL: IX		02. 5.	0.00	000.11	2,0	102.01	0.01		7.00				
		2-Wire Voice Grade Loop / 2-Wire DID Trunk Port Conversion																
		with BellSouth Allowable Changes			UEPPX		USA1C		7.85	1.87				7.86				
		ONAL NRCs																
		2-Wire DID Subsequent Activity - Add Trunks, Per Trunk			UEPPX		USAS1		32.25	32.25				7.86				
		one Number/Trunk Group Establisment Charges																
		DID Trunk Termination (One Per Port)			UEPPX		NDT	0.00	0.00	0.00				7.86				
		Additional DID Numbers for each Group of 20 DID Numbers DID Numbers, Non-consecutive DID Numbers , Per Number		<u> </u>	UEPPX UEPPX		ND4 ND5	0.00	0.00	0.00				7.86 7.86				
		Reserve Non-Consecutive DID numbers			UEPPX		ND6	0.00	0.00	0.00				7.86			-	
		Reserve DID Numbers		<del>                                     </del>	UEPPX		NDV	0.00	0.00	0.00				7.86			t	<u> </u>
		NUMBER PORTABILITY			, , , , ,		1	5.55	3.55	0.00						Ì	1	
		Local Number Portability (1 per port)			UEPPX		LNPCP	3.15	0.00	0.00						<u> </u>		
		ISDN DIGITAL GRADE LOOP WITH 2-WIRE ISDN DIGITAL LI	NE SIDE	POR1	Ī													
		ort/Loop Combination Rates																
		2W ISDN Digital Grade Loop/2W ISDN Digital Line Side Port - UNE Zone 1		1	UEPPB	UEPPR		25.69										<u> </u>
		2W ISDN Digital Grade Loop/2W ISDN Digital Line Side Port - UNE Zone 2		2	UEPPB	UEPPR		31.92										
		2W ISDN Digital Grade Loop/2W ISDN Digital Line Side Port - UNE Zone 3		3	UEPPB	UEPPR		50.21										
		pop Rates						33.21								Ì	1	
		2-Wire ISDN Digital Grade Loop - UNE Zone 1		1	UEPPB	UEPPR	USL2X	16.10						7.86				
		2-Wire ISDN Digital Grade Loop - UNE Zone 2		2	UEPPB	UEPPR	USL2X	22.33						7.86				
		2-Wire ISDN Digital Grade Loop - UNE Zone 3		3	UEPPB	UEPPR	USL2X	40.63		•		•		7.86				
	UNE Po																	
		Exchange Port - 2-Wire ISDN Line Side Port		ļ	UEPPB	UEPPR	UEPPB	9.59	320.53	289.13	92.19	17.56		7.86				ļ
		CURRING CHARGES - CURRENTLY COMBINED		-	}		ļ									<del> </del>	1	
		2-Wire ISDN Digital Grade Loop / 2-Wire ISDN Line Side Port Combination - Conversion		1	UEPPB	LIEPPP	USACB	0.00	22.77	17.00				7.86				
							COLOD	0.00		17.00				7.00				1

UNBU	NDLED	NETWORK ELEMENTS - Kentucky													Α	ttachment: 2		Exhibit: E
CATE GORY	NOTES	RATE ELEMENTS	Interi m	Zone	вс	es	USOC			RATES(\$)	I			Submitted Manually	Incremental Charge - Manual Svc Order vs.	Incremental Charge - Manual Svc Order vs. Electronic- Add'I	Incremental Charge - Manual Svc Order vs. Electronic- Disc 1st	
								Rec	Nonrec	urring	Nonrecurrin	g Disconnect			ossi	RATES (\$)		
									First	Add'l	First	Add'l	SOMEC	SOMAN		SOMAN	SOMAN	SOMAN
	LOCAL	NUMBER PORTABILITY																
		Local Number Portability (1 per port)			UEPPB	UEPPR	LNPCX	0.35	0.00	0.00								
		INEL USER PROFILE ACCESS:																<b></b>
		CVS/CSD (DMS/5ESS)				UEPPR		0.00	0.00	0.00								<b> </b>
		CVS (EWSD) CSD				UEPPR UEPPR	U1UCB U1UCC	0.00	0.00	0.00								<del> </del>
		INEL AREA PLUS USER PROFILE ACCESS: (AL,KY,LA,MS S	CMS 8	L TNI	UEFFB	UEPPR	01000	0.00	0.00	0.00								<del>                                     </del>
		CVS/CSD (DMS/5ESS)	I	,	UEPPB	UEPPR	U1UCD	0.00	0.00	0.00								<b>—</b>
		CVS (EWSD)			UEPPB		U1UCE	0.00	0.00	0.00								
		CSD			UEPPB	UEPPR		0.00	0.00	0.00								
		ERMINAL PROFILE																1
		User Terminal Profile (EWSD only)			UEPPB	UEPPR	U1UMA	0.00	0.00	0.00	ļ	ļ			ļ	ļ		<b></b>
		AL FEATURES		<u> </u>	HEDDD	LIEDOD	HEDVE	0.00	0.00	0.00	<del>                                     </del>	<del> </del>						<del>                                     </del>
		All Vertical Features - One per Channel B User Profile		1	UEPPB	UEPPR	UEPVF	0.00	0.00	0.00	<del>                                     </del>	-						<del>                                     </del>
		Interoffice Channel mileage each, including first mile and	1	1							<del>                                     </del>	1			<del> </del>	<del> </del>		
		facilities termination			UEPPB (	UEPPR	M1GNC	29.12	47.34	31.78	22.77	8.75		7.86				ĺ
		Interoffice Channel mileage each, additional mile			UEPPB		M1GNM	0.01	0.00	0.00				7.86				
		DS1 DIGITAL LOOP WITH 4-WIRE ISDN DS1 DIGITAL TRUNK	( PORT															
		rt/Loop Combination Rates																<b></b>
		4W DS1 Digital Loop/4W ISDN DS1 Digital Trunk Port - UNE																ĺ
		Zone 1		1	UEPPP			170.06										<del>                                     </del>
		4W DS1 Digital Loop/4W ISDN DS1 Digital Trunk Port - UNE Zone 2		2	UEPPP			197.70										ĺ
		4W DS1 Digital Loop/4W ISDN DS1 Digital Trunk Port - UNE			UEFFF			197.70			1							<del>                                     </del>
		Zone 3		3	UEPPP			381.35										ĺ
		op Rates																
		4-Wire DS1 Digital Loop - UNE Zone 1		1	UEPPP		USL4P	86.47						7.86				
		4-Wire DS1 Digital Loop - UNE Zone 2		2	UEPPP		USL4P	114.10						7.86				
		4-Wire DS1 Digital Loop - UNE Zone 3		3	UEPPP		USL4P	297.76						7.86				<b>L</b>
	UNE Po							00.50	<b>300.10</b>	200 = 1	150.10	40.00		= 00				<b> </b>
		Exchange Ports - 4-Wire ISDN DS1 Port CURRING CHARGES - CURRENTLY COMBINED		1	UEPPP		UEPPP	83.59	736.16	382.74	159.48	48.82		7.86				<del>                                     </del>
		4-Wire DS1 Digital Loop / 4-Wire ISDN DS1 Digital Trunk Port		1														<del>                                     </del>
		Combination - Conversion -Switch-as-is			UEPPP		USACP	0.00	81.70	1.37				7.86				i
		ONAL NRCs			02		00/101	0.00	00					7.00				
		4-Wire DS1 Loop/4-W ISDN Digtl Trk Port - Subsqt Actvy-																
		Inward/two way tel nos within Std Allowance (except NC)			UEPPP		PR7TF		0.54					7.86				<b>!</b>
		4-Wire DS1 Loop / 4-Wire ISDN DS1 Digital Trunk Port -			L	·					_	]			1	1		1
		Outward Tel Numbers (All States except NC)		1	UEPPP		PR7TO		12.71	12.71				7.86				<del>                                     </del>
		4-Wire DS1 Loop / 4-Wire ISDN DS1 Digital Trk Port - Subsequent Inward Tel Nos Above Std Allowance			UEPPP		PR7ZT		25.41	25.41	I			7.86	1	1		i
		NUMBER PORTABILITY	1	1	UEFFF		rr/Ll		∠5.41	25.41	<del> </del>	1	1	7.86	1	1		<u> </u>
		Local Number Portability (1 per port)			UEPPP		LNPCN	1.75										
		ACE (Provsioning Only)						0			1	Ì			Ì	Ì		
		Voice/Data			UEPPP		PR71V	0.00	0.00	0.00								
		Digital Data			UEPPP		PR71D	0.00	0.00	0.00								
		Inward Data			UEPPP		PR71E	0.00	0.00	0.00	ļ	ļ			ļ	ļ		<b></b>
		Additional "B" Channel		1	HEDES		DDZD' /	0.00	45.40		-			7.00				<u> </u>
		New or Additional - Voice/Data B Channel New or Additional - Digital Data B Channel		1	UEPPP UEPPP		PR7BV PR7BF	0.00	15.48 15.48		1	1		7.86 7.86	<b> </b>	<b> </b>		<del> </del>
		New or Additional - Digital Data B Channel  New or Additional Inward Data B Channel		<u> </u>	UEPPP		PR7BD	0.00	15.48		<del>                                     </del>	-		7.86	1	1		<del>                                     </del>
	CALL T			1	OLFFF		ו ועוטט	0.00	13.40		<b>-</b>			1.00				
		Inward	1		UEPPP		PR7C1	0.00	0.00	0.00	1	1			1	1		
		Outward			UEPPP		PR7C0	0.00	0.00	0.00								
		Two-way			UEPPP		PR7CC	0.00	0.00	0.00								
	Interoffi	ice Channel Mileage																

Version 4Q01: 01/31/02 Page 24 of 37

<u>UNBUNDL</u>	ED NETWORK ELEMENTS - Kentucky												А	ttachment: 2		Exhibit: E
CATE GORY	ES RATE ELEMENTS	Interi m	Zone	BCS	usoc			RATES(\$)			1	Submitted Manually		Incremental Charge - Manual Svc Order vs. Electronic- Add'I	Incremental Charge - Manual Svc Order vs. Electronic- Disc 1st	Charge -
						Rec	Nonrec			g Disconnect	201150			RATES (\$)	001111	
	Fixed Each Including First Mile			UEPPP	1LN1A	96.27	First 105.52	<b>Add'l</b> 98.46	First 23.09	Add'l 20.49	SOMEC	<b>SOMAN</b> 7.86	SOMAN	SOMAN	SOMAN	SOMAN
	Each Airline-Fractional Additional Mile			UEPPP	1LN1B	0.23	105.52	90.40	23.09	20.49	-	7.00				ļ
4-WI	RE DS1 DIGITAL LOOP WITH 4-WIRE DDITS TRUNK PORT			OLITI	ILIVID	0.23										
	Port/Loop Combination Rates															<del>                                     </del>
-	4W DS1 Digital Loop/4W DDITS Trunk Port - UNE Zone 1		1	UEPDC		147.99										
	4W DS1 Digital Loop/4W DDITS Trunk Port - UNE Zone 2		2	UEPDC		175.62										
	4W DS1 Digital Loop/4W DDITS Trunk Port - UNE Zone 3		3	UEPDC		359.28										
UNE	Loop Rates															
	4-Wire DS1 Digital Loop - UNE Zone 1		1	UEPDC	USLDC	86.47						7.86				
	4-Wire DS1 Digital Loop - UNE Zone 2		2	UEPDC	USLDC	114.10						7.86				
	4-Wire DS1 Digital Loop - UNE Zone 3		3	UEPDC	USLDC	297.76						7.86				
UNE	Port Rate															
	4-Wire DDITS Digital Trunk Port			UEPDC	UDD1T	61.52	780.61	375.52	176.19	16.98		7.86				
NON	RECURRING CHARGES - CURRENTLY COMBINED															
	4-Wire DS1 Digital Loop / 4-Wire DDITS Trunk Port Combination	1			l								1			
	- Switch-as-is			UEPDC	USAC4		92.84	46.70				7.86				
	4-Wire DS1 Digital Loop / 4-Wire DDITS Trunk Port Combination															
	- Conversion with DS1 Changes			UEPDC	USAWA		92.84	46.70				7.86				
	4-Wire DS1 Digital Loop / 4-Wire DDITS Trunk Port Combination			LIEDDO	LICANACE		00.04	40.70				7.00				
455	- Conversion with Change - Trunk			UEPDC	USAWB		92.84	46.70				7.86				
ADD	ITIONAL NRCs 4-Wire DS1 Loop / 4-Wire DDITS Trunk Port - NRC -															
	Subsequent Channel Activation/Chan - 2-Way Trunk			UEPDC	UDTTA		15.09	15.09				7.86				
	4-Wire DS1 Loop / 4-Wire DDITS Trunk Port - Subsequent			UEPDC	UDITA		15.09	15.09				7.00				
	Channel Activation/Chan - 1-Way Outward Trunk			UEPDC	UDTTB		15.09	15.09				7.86				
	4-Wire DS1 Loop / 4-Wire DDITS Trunk Port - Subsqnt Channel			OLFDC	ODITE		13.09	15.09				7.00				
	Activation/Chan Inward Trunk w/out DID			UEPDC	UDTTC		15.09	15.09				7.86				
	4-Wire DS1 Loop / 4-Wire DDITS Trunk Port - Subsqnt Chan			OLI DO	ODITO		10.00	10.00				7.00				<del>                                     </del>
	Activation Per Chan - Inward Trunk with DID			UEPDC	UDTTD		15.09	15.09				7.86				
	4-Wire DS1 Loop / 4-Wire DDITS Trunk Port - Subsqnt Chan															
	Activation / Chan - 2-Way DID w User Trans			UEPDC	UDTTE		15.09	15.09				7.86				
BIPC	DLAR 8 ZERO SUBSTITUTION															
	B8ZS -Superframe Format			UEPDC	CCOSF		0.00	730.00				7.86				
	B8ZS - Extended Superframe Format			UEPDC	CCOEF		0.00	730.00				7.86				
Alter	nate Mark Inversion															
	AMI -Superframe Format			UEPDC	MCOSF		0.00	0.00								
	AMI - Extended SuperFrame Format			UEPDC	MCOPO		0.00	0.00								
Tele	phone Number/Trunk Group Establisment Charges															ļ
	Telephone Number for 2-Way Trunk Group			UEPDC	UDTGX	0.00	0.00	0.00				7.86				<b></b>
	Telephone Number for 1-Way Outward Trunk Group	ļ		UEPDC	UDTGY	0.00		0.00				7.86				<b>_</b>
	Telephone Number for 1-Way Inward Trunk Group Without DID	ļ		UEPDC	UDTGZ	0.00	0.00	0.00				7.86				<b>_</b>
	DID Numbers for each Group of 20 DID Numbers	<u> </u>		UEPDC	ND4	0.00	0.00	0.00				7.86				<b>!</b>
-	DID Numbers, Non- consecutive DID Numbers , Per Number	1		UEPDC	ND5	0.00	0.00	0.00				7.86	-			<del> </del>
	Reserve Non-Consecutive DID Nos. Reserve DID Numbers	-		UEPDC UEPDC	ND6 NDV	0.00	0.00	0.00				7.86 7.86				
Dodi	cated DS1 (Interoffice Channel Mileage) - FX/FCO for 4-Wire DS1	Digital	Loon			0.00	0.00	0.00	-			7.86	-	-		<del>                                     </del>
Deal	Interoffice Channel Mileage - Fixed rate 0-8 miles (Facilities	וטומום	Loop		Turik FOIL				-				-	-		<del>                                     </del>
	Termination)	1		UEPDC	1LNO1	96.04	105.52	98.46	23.09	20.49		7.86	1			
	Tommation)			OLI DO	ILINOI	30.04	100.02	30.40	23.09	20.49		1.00	<del> </del>			<del>                                     </del>
	Interoffice Channel Mileage - Additional rate per mile - 0-8 miles	1		UEPDC	1LNOA	0.23	0.00	0.00					1			
	Interoffice Channel Mileage - Fixed rate 9-25 miles (Facilities	1				0.20	0.00	0.00					1			1
	Termination)	1		UEPDC	1LNO2	0.00	0.00	0.00					1			
	Interoffice Channel Mileage - Additional rate per mile - 9-25				1		2.20	2.20					1			
	miles	1		UEPDC	1LNOB	0.45	0.00	0.00					1			
	Interoffice Channel Mileage - Fixed rate 25+ miles (Facilities															
	Termination)			UEPDC	1LNO3	0.00	0.00	0.00	0.00	<u></u>						<u> </u>
ı	Interoffice Channel Mileage - Additional rate per mile - 25+ miles	l	1	UEPDC	1LNOC	0.45	0.00	0.00	1	1	1	I	1	1		1

UNRU	INDI FE	NETWORK ELEMENTS - Kentucky												Δ.	ttachment: 2		Exhibit:
CATE		·	Interi									Sua Ordan	Svc Order	Incremental Charge -	Incremental Charge - Manual Svc	Incremental Charge - Manual Svc	Increment Charge -
GORY	NOTES	RATE ELEMENTS	m	Zone	BCS	USOC			RATES(\$)				Submitted Manually	Order vs.	Order vs. Electronic- Add'l	Order vs. Electronic- Disc 1st	Order vs. Electronic Disc Add
							Rec	Nonrec	urring	Nonrecurring	Disconnect			oss i	RATES (\$)		
								First	Add'l	First	Add'l	SOMEC	SOMAN			SOMAN	SOMAN
		Local Number Portability, per DS0 Activated			UEPDC	LNPCP	3.15	0.00	0.00	0.00							
		Central Office Termininating Point			UEPDC	CTG	0.00										
		DS1 LOOP WITH CHANNELIZATION WITH PORT															
		is 1 DS1 Loop, 1 D4 Channel Bank, and up to 24 Feature Acti															
		ystem can have up to 24 combinations of rates depending on	type ar	nd num	ber of ports used												
	UNE DS			4	LIEDMO	LICI DC	00.47	0.00	0.00								
		4-Wire DS1 Loop - UNE Zone 1		2	UEPMG UEPMG	USLDC	86.47 114.10	0.00	0.00								
		4-Wire DS1 Loop - UNE Zone 2 4-Wire DS1 Loop - UNE Zone 3		3	UEPMG	USLDC	297.76	0.00	0.00								+
		4-wire DST Loop - ONE Zone 3 O Channelization Capacities (D4 Channel Bank Configuration	ns)	3	ULFIVIG	USLDC	291.76	0.00	0.00							-	+
		24 DSO Channel Capacity - 1 per DS1	10)		UEPMG	VUM24	111.16	0.00	0.00			<b> </b>	7.86	<b> </b>			+
		48 DSO Channel Capacity - 1 per 2 DS1s			UEPMG	VUM48	222.32	0.00	0.00			<b> </b>	7.86	<b> </b>			+
		96 DSO Channel Capacity -1 per 4 DS1s	1		UEPMG	VUM96	444.64	0.00	0.00				7.86				<del>                                     </del>
		144 DS0 Channel Capacity - 1 per 6 DS1s	1		UEPMG	VUM14	666.96	0.00	0.00				7.86	1			<b>—</b>
		192 DS0 Channel Capacity -1 per 8 DS1s			UEPMG	VUM19	889.28	0.00	0.00				7.86	1			<b>†</b>
		240 DS0 Channel Capacity - 1 per 10 DS1s			UEPMG	VUM20	1,111.60	0.00	0.00				7.86			İ	1
		288 DS0 Channel Capacity - 1 per 12 DS1s			UEPMG	VUM28	1,333.92	0.00	0.00				7.86				
		384 DS0 Channel Capacity - 1 per 16 DS1s			UEPMG	VUM38	1,778.56	0.00	0.00				7.86				1
		480 DS0 Channel Capacity - 1 per 20 DS1s			UEPMG	VUM40	2,223.20	0.00	0.00				7.86				
		576 DS0 Channel Capacity -1 per 24 DS1s			UEPMG	VUM57	2,667.84	0.00	0.00				7.86				
		672 DS0 Channel Capacity - 1 per 28 DS1s			UEPMG	VUM67	3,112.48	0.00	0.00				7.86				
	Non-Re	curring Charges (NRC) Associated with 4-Wire DS1 Loop with	n Chanı	neliztio	n with Port - Conve	rsion Charge	Based on a Sy	stem									
		num System configuration is One (1) DS1, One (1) D4 Channe															
		es of this configuration functioning as one are considered Ad	ld'I afte	r the m	inimum system con	figuration is	counted.										
		NRC - Conversion (Currently Combined) with or without BellSouth Allowed Changes			UEPMG	USAC4	0.00	94.30	4.24				7.86				
		Additions at End User Locations Where 4-Wire DS1 Loop wit	th Chan	nelizat	ion with Port Comb	ination Curre	ently Exists and										
		ot Currently Combined) In GA, KY, LA, MS & TN Only															
		1 DS1/D4 Channel Bank - Add NRC for each Port and Assoc															
		Fea Activation - New GA, LA, KY, MS, &TN Only			UEPMG	VUMD4	0.00	718.89	469.86	149.83	17.77		7.86				
		8 Zero Substitution															
		Clear Channel Capability Format, superframe - Subsequent															
		Activity Only			UEPMG	CCOSF	0.00	0.00	730.00				7.86				
		Clear Channel Capability Format - Extended Superframe - Subsequent Activity Only			UEPMG	CCOEF	0.00	0.00	730.00				7.86				
		te Mark Inversion (AMI)			UEPIVIG	CCOEF	0.00	0.00	730.00				7.86				+
		Superframe Format			UEPMG	MCOSF	0.00	0.00	0.00				-				+
		Extended Superframe Format			UEPMG	MCOPO	0.00	0.00	0.00								
		ge Ports Associated with 4-Wire DS1 Loop with Channelization	on with	Port	ULFIVIG	WICOFO	0.00	0.00	0.00								+
		ge Ports	l with	l		-											
	LXOIIGII	go i oito															+
		Line Side Combination Channelized PBX Trunk Port - Business			UEPPX	UEPCX	1.15	0.00	0.00	0.00	0.00		7.86				
		Line Side Outward Channelized PBX Trunk Port - Business			UEPPX	UEPOX	1.15	0.00	0.00	0.00	0.00		7.86				1
										0.00							
		Line Side Inward Only Channelized PBX Trunk Port without DID	l		UEPPX	UEP1X	1.15	0.00	0.00	0.00	0.00		7.86				
		2-Wire Trunk Side Unbundled Channelized DID Trunk Port			UEPPX	UEPDM	8.65	0.00	0.00	0.00	0.00	İ	7.86				
		Activations - Unbundled Loop Concentration															1
		Feature (Service) Activation for each Line Side Port Terminated in D4 Bank			UEPPX	1PQWM	0.62	25.40	13.41	4.17	4.15		7.86				
		Feature (Service) Activation for each Trunk Side Port Terminated															
		in D4 Bank	l	-	UEPPX	1PQWU	0.62	78.15	19.68	59.05	11.54	1	7.86	ļ			₩
		one Number/ Group Establishment Charges for DID Service	1	<u> </u>	UEPPX	NDT	0.00	0.00	0.00			1	7.00	<del> </del>		-	+
		DID Trunk Termination (1 per Port)	<b>!</b>	<del>                                     </del>	UEPPX	ND1 ND4	0.00	0.00	0.00			<del>                                     </del>	7.86 7.86	-			+
	1	DID Numbers - groups of 20 - Valid all States	L	<b>!</b>								1	7.86	<del>                                     </del>			+
		Non Consocutive DID Numbers per symbor															
		Non-Consecutive DID Numbers - per number			UEPPX	ND5	0.00	0.00	0.00								+
		Non-Consecutive DID Numbers - per number Reserve Non-Consecutive DID Numbers Reserve DID Numbers			UEPPX UEPPX UEPPX	ND5 ND6 NDV	0.00 0.00 0.00	0.00 0.00 0.00	0.00				7.86 7.86				

Version 4Q01: 01/31/02 Page 26 of 37

CATE GORY NOTES RATE ELEMENTS Interi m Zone BCS USOC RATES(\$)  RATE SUbmitted Submitte															1			
RATE ELEMENTS    March   Zone   BCS   USOC   RATES(\$)   Sov. Cruter   Doc Creder March   Doc Creder March   Sov. Cruter   Doc Creder	UNBU	NDLE	NETWORK ELEMENTS - Kentucky				1						1		A	ttachment: 2		Exhibit: B
CATE   DATE   S. EMENTS   See   Dat															Incremental	Incremental	Incremental	Incremental
CATE   PATE   FLEMENTS   Manual State   Manual St																		Charge -
Substituted Substituted Control of Substitute		NOTES	DATE ELEMENTS	Interi	Zono	pre	HEOC			DATES(\$)			Svc Order	Svc Order				Manual Svc
Proceedings   Process	GORY	NOTES	RATE ELEMENTS	m	Zone	603	0300			(A) Ευ(ψ)			Submitted	Submitted	Order vs.	Order vs.	Order vs.	Order vs.
Rec Noncrecuring Description Control of the Control																Electronic-	Electronic-	Electronic-
Cocal Number Positionity - propriet														,				Disc Add'l
Local Switching Features of Ciferent with Line Side Perts Childy  Local Switching Features Coffeed with Line Side Perts Childy  Local Switching Features Coffeed with Line Side Perts Childy  Local Switching Features Coffeed with Line Side Perts Childy  Local Switching Features Coffeed with Line Side Perts Childy  Local Switching Features Coffeed with Line Side Perts Childy  Local Switching Features Coffeed with Line Side Perts Childy  Local Switching Features Coffeed with Line Side Perts Child																		
Execution   Company   Co								Rec										
FEATURES - Vertical and Optional Load Sentificing Ensures Offered with Lins Side Ports Only UPPY UPPY 0.00 5.00 5.00 5.00 5.00 5.00 5.00 5.0									First		First	Add'l	SOMEC	SOMAN	SOMAN	SOMAN	SOMAN	SOMAN
Local Sembning Features Critical with Lines Size Prote Deby    LICPAY   ULcpay   ULcpay   Ulcpay   ULcpay   Ulcpay   ULcpay   ULcpay   ULcpay   ULcpay   ULcpay   ULcpay   ULcpay   ULcpay   ULcpay   ULcpay   ULcpay   ULcpay   ULcpay   ULc						UEPPX	LNPCP	3.15	0.00	0.00								
Marker Research and Septiment of Personal Control of the Control																		
Rarver Rates shall apply where Bettiscult is not required to provide surbanded local authority or switch parts per FCC and/or State Commission rules.  These Scanning Commission Shall are Scanning Commission Shall as the Currently Commission of Not Currently Commission Shall are Currently Commission of Not Currently Commission Shall are Currently Commission of Not Currently Commission Shall are Currently Commission of Not Currently Commission Shall are Currently Commission of Not Currently Commission Shall are Currently Commission of Not Currently Commission Shall are Currently Commission of Not Currently Commission Shall are Currently Commission of Not Currently Commission Shall be Recommission (Not Currently Currently Shall apply to Shall apply to Shall apply to Shall commissions of Isopport network elements except for the Currently Commission Shall be Not Currently Commission Shall be Not Currently Cu																		
These scanarios includes:  1. Unbrundled portiology combinations that are Net Currenty Combined in Alabama. Ficials and North Carolins.  1. Unbrundled portiology combinations that are Net Currenty Combined in Alabama. Ficials and North Carolins.  The Top & MSAS in BellSouth's region are FL (Cotando, Pt. Ludrichia, Manny), GA (Alamato). LA (New Criseasy), NC (Greenabor Winston Staten Highpoint Charlands and Alabama. Ficial and North Carolins.  BellSouth region are FL (Cotando, Pt. Ludrichia, Manny), GA (Alamato). LA (New Criseasy), NC (Greenabor Winston Staten Highpoint Charlands and North Carolins.  Market Rates, BellSouth shall bill the rates in the Cost-Based section preceding in line of the Market Bates and reserves the right to true-up the billing difference.  The Market Net or unbrundled person trickins all available Researce and assessment the right to true-up the billing difference.  The Market Net or unbrundled person trickins all available Researce and assessment to the Market Bates and reserves the right to true-up the billing difference.  (USSC: URECU).  For Not Currently Combined scanarios where Market Bates apply, the Norte-united States and reserves the right to true-up the billing difference.  In the Market Rates and States and Common Transport Usage and secretaring sharpes are listed in the First and Additional MRS Country apply also and are categorized secretaring).  For Not Currently Combined scanarios where Market Rates apply, the Norte-order States and secretaring sharpes are listed in the NRC Combined States and a secretaring sharpes are lessed in the NRC Combined States and a secretaring sharpes are lessed fitted the NRC Combined States and a secretaring sharpes are lessed in the NRC Combined States and a secretaring sharpes are lessed in the NRC Combined States and a secretaring sharpes are lessed fitted the NRC Combined States and a secretaring sharpes are lessed fitted in the NRC Combined States and a secretaring sharpes are lessed fitted in the NRC Combined States and Associated States																		
E. Ubbundled portfolog combinations that are New Currently Combined in Carolina and North Carolina.  2. Ubbundled portfolog combinations that are Currently Combined on No. Cornettly Combined on Carolina of the Top I MSAS in BellSouth's region to rend users with 4 or more D59 equivalent lines.  The Top 8 MSAs in BellSouth's region are R. (Orlando, P. L. Landerdalle, Mann), 6A (Maternal), 44 (Mev Orleans), NC (Greenabor-Orlination Statement Principles).  The Market Rate for unbounded ports inciduated all available features in all states.  The Market Rate for unbounded ports inciduated all available features in all states.  End Office and Traden Switching Usage and Common Transport Usage rates in the Port section of this rate exhibit shall apply to all combinations of looplyon network elements accept for IMC Com PortLoop Combinations which have a filt rate to UNDOC. U				unbunc	ilea io	cal switching or swit	cn ports per	FCC and/or St	ate Commissio	n ruies.								
2. Unbounded portfoce combinations that are Currently Combined or Not Currently Combined in Zone 1 of the Top 8 MSAS in Bellistudin region are Et. (Coling Ann.) C. A. Lidential, Manim, G. A. (Minstud, A. (Memph.) Combined Such as a combined security. (Members) in the Currently of developing the billing capability to mechanically bill the recurring and non-neurring Market Rates in this section accept for non-currently combined in Al., FL and NC. In the interim where Bellistudin currently is developing the billing capability to mechanically bill the recurring and non-neurring Market Rates in this section accept for neurotry combined in Al., FL and NC. In the interim where Bellistudin currently is developing the billing difference.  In Market Rate for unburded port incident at least section in the Coling of the Currently Combined secondary.  In Market Rate for unburded port incident at least section in the Coling of the Currently Combined secondary.  In Market Rate for unburded port incident at least section in the Coling of the Currently Combined secondary.  In Market Rate for unburded port incident at least section of this rate exhibit shall apply to all combinations of loopport network elements accept for UMC Combined Secondary.  In Market Rate for unburded port to Coling Port Loop Combination of Secondary.  In Market Rate section of this Rate Ethiolia.  In Cost Based Rates are applied where Bellistudin is required by FCC and/or State Commission unlet to provide Unburded Local Search and Long Durded Local Search and Long Durded Local Search and Long Durded Local Search and Long Durded Local Search and Long Durded Local Search and Long Durded Local Search and Long Durded Local Search and Long Durded Local Search and Long Durded Local Search and Long Durded Local Search and Long Durded Local Search and Long Durded Local Search and Long Durded Local Search and Long Durded Local Search and Long Durded Local Search and Long Durded Local Search and Long Durded Local Search and Long Durded Local Search and Long Durded				od in A	laham	Elorida and North	Carolina											
The Top & MSA in BellSouth's region are FL (Orlando, Pt. Lunderdale, Manni); CA (Alberta); LA (New Orlands); KC (Greenshoov Winston Salem Hippoint/Charlette Gastonia-Rock Hill); TN (NethorHills).  BellSouth crumenty is developing the billing capability to mechanically bill the reuring and non-recurring Market Rates in this section percenting to more common the property of the common terminal of the property of the common terminal of								N 8 MSAS in Re	allSouth's regi	on for and use	re with 4 or ma	re DS0 equiva	lant lines					
BellSouth currenty is developing the billing capability to mechanically bill the recurring and non-recurring Market Rates in this section except for nonrecurring charges for not currenty combined in Al., Fl. and NC. In the interim where BellSouth to Market Rates and reserves the right to true billing difference.  The Market Rate for unbundled ports includes all available features in all states.  End Office and Tradees Switching Usage and Common Transport Usage rate in the Port section of this rate exhibit shall apply to all combinations of loop/port network elements except for UNE Coin PortI-cop Combinations which have a flat rate (USC). URCO).  URSUNCED CENTREY, PORTICOP COMBINATIONS - COST BASED RATES  1. Cost Based Rates are applied where BellSouth is required by FCC and/or State Commission rule to provide Unbundled Port section of this Rate Exhibit.  1. Cost Based Rates are applied where BellSouth is required by FCC and/or State Commission rule to provide Unbundled Port section of this Rate Exhibit.  2. Features shall apply to the Unbundled PortI-cop Combinations.—Cost Based Rate section in the same manner as they are applied to the Stand-Alareo Unbundled Port section of this Rate Exhibit.  Combined Combos for all states. In GA, KY, L, MS and TN these nonrecurring charges are commission ordered cost based rates and in AL, FL, NC and SC these nonrecurring charges are Market Rates and are Ested in the Market Rates and in AL, FL, NC and SC these nonrecurring charges are will be reposited on an individual Case Basis, until further notice.  1. Where Combined Combos for all states. In GA, KY, L, MS and TN these nonrecurring charges are commission ordered cost based rates and in AL, FL, NC and SC these nonrecurring charges are Market Rates and are listed in the Market Rates section. For Combined Combos for all states. In GA, FL, NC and SC these nonrecurring charges are Market Rates and are listed in the Market Rates and are listed in the Market Rates and are listed in the Market Rates and are listed in the Market														e)				
Market Rates, BellSouth shall bill the rates in the Cost-Based section preceding in level of the Market Rates and reserves the right to true-up the billing difference.  The Market Rate for unbinded prost includes all real states.  End Office and Tandem Switching Usage and Common Transport Usage rates in the Port section of this rate chibit shall apply to all combinations of loop/port network elements except for UNE Coin Port/Loop Combinations which have a flat rate of the Control of Combined Section. Additional RNCs may apply also and sec categorized accordingly.  UNEVINICED CENTREY FORT/LOOP COMBINATIONS—OCOMB	<b>—</b>							•					_		INC In the i	nterim where	ReliSouth car	not hill
The Market Rase for unbundled ports includes all available features in all states.  End Office and Tradem Swinking Bases and Common Transport Usage rates in the Prot section of this rate exhibit shall apply to all combinations of loop/port network elements except for UNE Coin PortLoop Combinations which have a flat rate is (USSO: URECU).  For Not Currently Combined scenarios where Market States apply, the Nonrecurring charges are listed in the First and Additional NRC columns for each Port USO. For Currently Combined scenarios, the Nonrecurring charges are listed in the NRC  UNESINGED CENTREX PORTLOOP COMBINATIONS - COST BASES DATES  1, Cost Based Rates are applied where Bellicant is required by FCC and/or State Commission rule to provide Unbundled Local Switching or Switch Ports.  2, Features shall apply to the Unbundled PortLoop Combinations.  3. End Offices and Tandem Switching Usage and Common Transport Usage are list the Port and Switching or Switch Ports.  Combined Combos of all states. In GA, NY, LA, MS and TN these nonrecurring charges are commission ordered cost based rates are switching Usage and Common Transport Usage are since the Port Loop Combinations.  S. Market Bases for Unbundled Port section of this are except for USE Combinations.  S. Market Bases for Unbundled Port section of this are except for USE Combinations of Depole Interview Extension Except for USE Combinations of Combined Combos in all other states, the nonrecurring charges are since the American Combined Combos in all other states, the nonrecurring charges are since the Switch American Combined Combos in all other states, the nonrecurring charges are since the same desired in the Nonrecurring Charges are commission ordered cost based rates and in AL, FL, NC and SC these nonrecurring charges are Market Rates section. For Combined Combos Combinations of Combinations of Combinations of Combinations of Combinations of Combinations of Combinations of Combinations of Combinations of Combinations of Combinations of Combinations of Combina	1											currently t	ombilled II	AL, I'L allu		cimi wiicie	Sonoouiii Gal	
End Office and Tandem Switching Usage and Common Transport Usage rates in the Port section of this rate exhibit shall apply to all combinations of loop/port network elements except for USE Coin Port/Loop Combination switch have a flat rate (USE).  For Not Currently Combined sensarios, when Market Rates apply, the Nonrecurring charges are listed in the Pirst and Additional NRCs outcomes for each Port USOC. For Currently Combined sensarios, the Nonrecurring charges are listed in the NRC Combination Rates (Non-Royal Activation of the National NRCs).  WINDENDLESS CENTERY TO TAXOON COMBINED AND TRANSPORT AND TRANSPO	<b> </b>					neu or the market K	ares and 1650	erves the right	to a ue-up the	Jiming uniteren		l		1	l			
USSC: URECU). For Not Currenty Combined scenarios where Market Rates apply, the Nonrecurring charges are listed in the First and Additional NRC company apply also and are categorized accordingly.  UNE Port Not Currenty Combined scenarios, the Nonrecurring charges are listed in the NRC Combined section. Additional NRCs may apply also and are categorized accordingly.  UNE Port Not Combined Section. Additional NRCs may apply also and are categorized accordingly.  UNE Port Not Combined Section. Additional NRCs may apply also and are categorized accordingly.  UNE Port Not Combined Combined and NRCs may apply also and are categorized accordingly.  UNE Port Not Combined Combin						a Port section of thi	is rata avhihi	it chall annly to	all combination	one of loon/no	rt network ele	nents excent	or LINE Coi	n Port/Loor	Combinatio	ne which have	a flat rate us	ane charge
For Not Currently Combined scenarios, where Marker Rates apply, the Nonrecurring charges are listed in the NRC Combined scenarios, the Nonrecurring charges are listed in the NRC Combined scenarios, the Nonrecurring charges are listed in the NRC Combined scenarios, the Nonrecurring charges are listed in the NRC Combined scenarios, the Nonrecurring charges are listed in the NRC Combined scenarios, the Nonrecurring charges are listed in the NRC Combined Section (NRC NRC PREX PORTILOP COMBINATIONS - COST BASED RATES				age rat	es iii ti	ie i oit section of thi	is rate exilibi	it siiaii appiy te	an combinati	)113 OI 100p/p0	it lietwork elei	nenta except	OI OIL COI	0.0.000	Combinatio	iis willeli liave	a nat rate us	age charge
Combined section. Additional NRCs may apply also and are categorized accordingly.  WINDRINDED EPCORDINATIONS - COST BASES RAYES    1. Cost Based Rates are applied where BellSouth is required by FCC and/or State Commission rule to provide Unbundled Local Switching or Switch Ports.  2. Features shall apply to the Unbundled Profund Cost Based Rate section in the same manner as they are applied to the State-Alone Unbundled Prof section of this Rate Entitlet.  2. Features shall apply to the Unbundled Profund Cost Based Rate section in the same manner as they are applied to the State-Alone Unbundled Prof section of this Rate Entitlet.  2. Features shall apply to the Unbundled Profund Cost Based Rate as existing the Unbundled Profund Cost Based Rate and Cost Based Rate and Cost Based Rate and Cost Based Rate and Cost Based Rate and Rate Rate and Cost Based Rate and Rate Rate State and Profund Combined Sections.  For Georgia, Kentucky, Louisiana, Mississippi and Tennessee, the recurring UNF Port and Loop charges Islaed apply to Commission and Rate Rates and are listed in the Market Rate section. For Combined Combos in all other states, the nonrecurring charges are commission or ordered cost based rates and in A. I. F. N. Combined Sections.  5. Market Rates for Unbundled Centres Port Comboner Combos and Cost Rates for Unbundled Centres Port Comboner Cost Rates (Publicated Control Cost Rates) in the Individual Cost Based Rates and are listed in the Market Rates and are listed in the Market Rates and are listed in the Market Rates section. For Combined Sections.  1. When Port Rates (Publicated Cost Rates Rates and Area Rates Rates and are listed in the Market Rates section. For Combined Sections and Individual Cost Rates Rates and Area Rates Rates and are listed in the Market Rates and are listed in the Market Rates and are listed in the Market Rates and are listed in the Market Rates and are listed in the Market Rates and are listed in the Market Rates and are listed in the Market Rates and are listed in the Market Rates		•	,	Monro		a charges are listed	in the First o	nd Additional	NDC solumns	ar asah Bart I	ISOC For Cur	rantly Cambin	ad acceptio	a the Nenr		ann ara liatad	in the NDC	Currently
UNBRUNCED CENTREX PORTIT.OOP COMBINATIONS - COST BASED RATES  1. Cost Based Rates are applied where BillSloude where BillSloude where BillSloude where BillSloude where BillSloude where BillSloude is required by FCC and/or State Commission rule to provide Unbundled Local Switching or Switch Ports.  2. Features shall apply to the Unbundled Port Loop Combination - Cost Based Rate section in the same manner as they are applied to the Stand-Alone Unbundled Port section of this Rate Exhibit.  5. End Office and Tandens Switching Usage and Common Transport Usage rates in this rate within that his r							in the First a	ind Additional	NKC columns	or each Port C	JSOC. For Cur	rentiy Combin	ea scenario	s, the Nonre	ecurring char	ges are listed	in the NKC -	Currently
1. Cost Based Rates are applied where BellSouth is required by FCC and/or State Commission rule to provide Unhanded Local Switching or Switch Ports.  2. Festures shall apply to the Unbanded Port Local Cost Based Rate section in the same amen as they are section in the same amen as they are section in the same amen as they are section in the same amen as they are section in the same amen as they are section in the same amen as they are section of this rate exhibit shall apply to all combinations of loop/port network elements except for UNE Combined Combination.  For Georgia, Kentucky, Loudina, Milasisalpy and Tennessee, her recurring UNE Port and Loop charges listed apply to Combined on Currenty Combined Combined and Currenty Combined Combined Sections.  Combined Combine in all charges are commission ordered cost based rates and in Currenty Combined sections.  UNEP CENTREX - TAESS - (Valid in ALF, LGAKYLAMS, ATN only)  2-Wire VG Loop/2-Wire Voice Grade Port (Central) Combined Sections.  UNEP CENTREX - TAESS - (Valid in ALF, LGAKYLAMS, ATN only)  2-Wire VG Loop/2-Wire Voice Grade Port (Central) Combined Sections.  UNEP CENTREX - TAESS - (Valid in ALF, LGAKYLAMS, ATN only)  2-Wire VG Loop/2-Wire Voice Grade Port (Central) Combined Sections.  UNEP CENTREX - TAESS - (Valid in ALF, LGAKYLAMS, ATN only)  2-Wire VG Loop/2-Wire Voice Grade Port (Central) Port Combo-Nova-Design  2-Wire VG Loop/2-Wire Voice Grade Port (Central) Port Combo-Nova-Design  2-Wire VG Loop/2-Wire Voice Grade Port (Central) Port Combo-Nova-Design  2-Wire VG Loop/2-Wire Voice Grade Port (Central) Port Combo-Design  2-Wire VG Loop/2-Wire Voice Grade Port (Central) Port Combo-Design  2-Wire VG Loop/2-Wire Voice Grade Port (Central) Port Combo-Design  2-Wire VG Loop/2-Wire Voice Grade Port (Central) Port Combo-Design  2-Wire VG Loop/2-Wire Voice Grade Port (Central) Port Combo-Design  2-Wire VG Loop/2-Wire Voice Grade Port (Central) Port Combo-Design  2-Wire VG Loop/2-Wire Voice Grade Port (Central) Port Combo-Design  2-Wire VG Loop/2-Wire Voice Grad	LINIDIIN				corain	giy.	1	ı			ı	I		ı	ı	ı	1	1
2. Features shall apply to the Unbundled Port Loop Combination - Cost Based Rate section in the same manner as they are applied to the Stand-Alone Unbundled Port section of this Rate Exhibit.  3. Field Office and Tandem Switching Usage and Common Transport Usager areas in the Port section of this rate exhibit surply to all combinations of loop/porn network elements except for VINE Coin PortLoop Combinations.  For Georgia, Kentucky, Louisiana, Mississippi and Tennessee, the recurring UNE Port and Loop charges listed apply to Currently Combined Combos. The thin First and additional Port nonrecurring charges apply to Not Combined Combos for all states. In GA, KY, LA, MS and TN these nonrecurring charges are Commission ordered cost after a set and in AL, F., Cand SC these nonrecurring charges are Market Rate section. For Combined Combos in all other states, the nonrecurring charges shall be those identified in the Nonrecurring. Currently Combined sections.  5. Market Rates for Unbundled Centrex Port Loop Combination will be negotiated on an individual Case Basis, will further notice.  9. When You Copp.2-Wire Violac Grade Port (Centrex) Port Combo Non-Design International Port Centrex Port Combo Non-Design International Port Centrex Port Combo Non-Design International Port Centrex Port Combo Non-Design International Port Centrex Port Combo Non-Design International Port Centrex Port Centre Non-Design International Port Centrex Port Centre Non-Design International Port Centrex Port Centre Non-Design International Port Centrex Port Centre Non-Design International Port Centrex Port Centre Non-Design International Port Centrex Port Centre Non-Design International Port Centrex Port Centre Non-Design International Port Centrex Port Centre Non-Design International Port Centrex Port Centre Non-Design International Port Centrex Port Centre Non-Design International Port Centrex Port Centre Non-Design International Port Centrex Port Centrex Non-Design International Port Centrex Non-Design International Port Centrex Non-Design I	UNBUI				State (	Commission rule to r	rovido Unbu	undled Lecal S	witching or Su	itch Borte								
3. Set Office and Tandem Switching Usage and Common Transport Usage prates in the Port section of this rate exhibit shall apply to Currently Combined and Not Currently Combined and Not Currently Combined Combos. The the first and additional Port nonceuring charges apply to Not Combined Combos for all states. In OA, KY, LA, MS and TN these nonrecurring charges are commission ordered cost based rates and in AL, FL, NC and SC these nonrecurring charges are Market Rates and are listed in the Market Rate section. For Combined Combos in all other states, the nonrecurring charges are Market Rates and are listed in the Market Rate section. For Combined Combos in all other states, the nonrecurring charges are Market Rates and are listed in the Market Rate section. For Combined Combos in all other states, the nonrecurring charges are Market Rates and are listed in the Market Rate section. For Combined Combos in all other states, the nonrecurring charges are Market Rates and are listed in the Market Rate section. For Combined Combos in all other states, the nonrecurring charges are Market Rates and are listed in the Market Rate section. For Combined Combos in all other states, the nonrecurring charges are Market Rates and are listed in the Market Rate section. For Combined Combos in all other states, the nonrecurring charges are Market Rates and are listed in the Market Rate section. For Combined Combos in all other states, the nonrecurring charges are Market Rates and are listed in the Market Rate section. For Combined Combos in all other states, the nonrecurring charges are Market Rates and are listed in the Market Rate section. For Combined Combos in the Market Rate section. For Combos in the Composition of the Composition Rates (Non-Design and Composition Rates (Non-Design and Composition Rates (Non-Design and Composition Rates (Non-Design and Composition Rates (Non-Design and Composition Rates (Non-Design and Composition Rates (Non-Design and Composition Rates (Non-Design and Composition Rates (Non-Design and Composi		2 Feats	ures shall apply to the Unbundled Port/Loop Combination - C	net Rae	od Pat	e section in the sam	o manner as	they are annlie	d to the Stand	-Alone Unbun	dlad Port sacti	on of this Pate	Evhibit					
For Georgia, Kentucky, Louisiana, Mississippi and Tennessee, the recurring UNE Port and Loop charges lated apply to Currently Combined and Not Currently Combined Combos. The the first and additional Port nonrecurring charges are commission ordered code and reads and in At, FL, NC and SC these nonrecurring charges are formation of the commission ordered code and the states. In GA, KYL, AM, San TN these nonrecurring charges shall be those identified in the Nonrecurring - Currently Combined sections.  S. Market Rates for Unbounded Genters, PortLoop Combination will be negotiated on an Individual Case Basis, until further notice.  UNE-P CENTREX - TAESS - (Valid in AL, FL, GA, KYL, AMS, ATN only) 2-Wire VC Loop/2-Wire Voice Grade Port (Centrex) Dent Combo-Non-Design  UNE PORTLOOP Combination Rates (Non-Design) 1 UEP91 10,79 2-Wire VG Loop/2-Wire Voice Grade Port (Centrex) Port Combo-Non-Design 2 UEP91 15,52 1 UEP91 15,52 2 UEP91 15,52 2 UEP91 15,52 3 UEP91 13,82  UNE PORTLOOP Combination Rates (Design) 2 UWE VG Loop/2-Wire Voice Grade Port (Centrex) Port Combo-Non-Design 3 UEP91 13,82 2 UEP91 13,82 2 UEP91 18,60 2 UWE VG Loop/2-Wire Voice Grade Port (Centrex) Port Combo-Design 2 UEP91 18,60 2 UWE VG Loop/2-Wire Voice Grade Port (Centrex) Port Combo-Design 3 UEP91 14,80 2 UWE VG Loop/2-Wire Voice Grade Port (Centrex) Port Combo-Design 2 UEP91 18,60 2 UWE VG Loop/2-Wire Voice Grade Port (Centrex) Port Combo-Design 3 UEP91 14,80 2 UWE VG Loop/2-Wire Voice Grade Port (Centrex) Port Combo-Design 3 UEP91 14,80 2 UWE VG Loop/2-Wire Voice Grade Port (Centrex) Port Combo-Design 3 UEP91 14,80 2 UWE VG Loop/2-Wire														oin Port/Lo	on Combinat	tions		
Combined Combos for all states. In GA, KY, LA, MS and TN these nonrecurring charges are commission ordered cost based relates and in AL, FL, NC and SC these nonrecurring charges are Market Rates and are listed in the Market Rate section. For Combined Combos in all other states, the nonrecurring charges are commission ordered cost based relates and in AL, FL, NC and SC these nonrecurring charges are Market Rates and are listed in the Market Rates and are listed in the Market Rates combon. Some charges are Market Rates and are listed in the Market Rates and are listed in																	nnly to Not C	Currently
Combined Combos in all other states, the nonrecurring charges shall be those identified in the Nonrecurring - Currently Combined sections.  5. Market Rates for Unbundled Centrex PortLoop Combination will be negotiated on an individual Case Basis, until further notice.    UNIE-P CENTREX - 1AESS - (Valid in AL,FL,GA,KYLA,MS,&TN only)																		
S. Market Rates for Unbundled Centrex Port/Loop Combination will be negotiated on an Individual Case Basis, until further notice.										,								·,
UNEP CENTREX - 1AESS - (Valid in ALF, LGAKYLA, MS, &TN only)   2-Wire VG Loop/2-Wire Voice Grade Port (Centrex) Combo																		
UNE Port/Loop Combination Rates (Non-Design)   1   UEP91   10.79																		
2-Wire VS Loop/2-Wire Voice Grade Port (Centres) Port Combo		2-Wire	VG Loop/2-Wire Voice Grade Port (Centrex) Combo															
2-Wire VS Loop/2-Wire Voice Grade Port (Centres) Port Combo																		
Non-Design   1   UEP91   10.79		UNE Po																
2-Wire VG Loop/2-Wire Voice Grade Port (Centrex)Port Combo - Non-Design   2 UEP91   15.52																		
Non-Design   2   UEP91   15.52					1	UEP91		10.79										
2-Wire VG Loop/2-Wire Voice Grade Port (Centrex)Port Combo - Non-Design   3 UEP91   31.74					_													
Non-Design   3   UEP91   31.74					2	UEP91		15.52										
UNE Port/Loop Combination Rates (Design)					2	LIEDO4		24.74										
2-Wire VG Loop/2-Wire Voice Grade Port (Centrex) Port Combo   1 UEP91   13.82   18.60   2 UEP91   18.60   2 UEP91   18.60   2 UEP91   18.60   2 UEP91   18.60   2 UEP91   18.60   2 UEP91   18.60   2 UEP91   18.60   2 UEP91   18.60   2 UEP91   18.60   2 UEP91   18.60   2 UEP91   18.60   2 UEP91   18.60   2 UEP91   2 UEC91   2 UEP91   2 UEC91   2 UEP91   2 UEC91   2 UEP91   2 UEC91   2 UEP91   2 UEC91   2 UEP91   2 UEC91   2 UEP91   2 UEC91   2 UEC91   2 UEP91   2 UEC91   2 UEC91   2 UEC91   2 UEC91   2 UEP91   2 UEC91	<u> </u>		Non-Design		3	UEF91		31.74							-	-		
2-Wire VG Loop/2-Wire Voice Grade Port (Centrex) Port Combo   1 UEP91   13.82   13.82   14.86   14.8	-	LINE Po	art/Loon Combination Rates (Design)					1			1			-	1			1
Design	<b>-</b>	SINE FO														1		<b> </b>
2-Wire VG Loop/2-Wire Voice Grade Port (Centrex)Port Combo-Design					1	UEP91		13.82						1				1
Design					<u> </u>			.0.52			Ì							1
2-Wire VG Loop/2-Wire Voice Grade Port (Centrex)Port Combo - Design   3 UEP91   34.37     34.37			Design		2	UEP91		18.60										
Design   3   UEP91   34.37																		
2-Wire Voice Grade Loop (SL 1) - Zone 1				<u></u>	3	UEP91		34.37			<u> </u>		<u> </u>	<u></u>	<u> </u>			<u></u>
2-Wire Voice Grade Loop (SL 1) - Zone 1						_												
2-Wire Voice Grade Loop (SL 1) - Zone 2   2   UEP91   UECS1   14.37     7.86																		
2-Wire Voice Grade Loop (SL 1) - Zone 3 3 UEP91 UECS1 30.59 7.86 7.86 2-Wire Voice Grade Loop (SL 2) - Zone 1 1 UEP91 UECS2 12.67 7.86 2-Wire Voice Grade Loop (SL 2) - Zone 2 2 UEP91 UECS2 17.45 7.86 2-Wire Voice Grade Loop (SL 2) - Zone 3 3 UEP91 UECS2 33.22 7.86 2-Wire Voice Grade Loop (SL 2) - Zone 3 UEP91 UECS2 33.22 7.86 2-Wire Voice Grade Loop (SL 2) - Zone 3 UEP91 UECS2 33.22 7.86 2-Wire Voice Grade Loop (SL 2) - Zone 3 UEP91 UECS2 33.22 7.86 2-Wire Voice Grade Port (Centrex) Basic Local Area UEP91 UEPYA 1.15 21.29 15.49 2.85 2.67 7.86 2-Wire Voice Grade Port (Centrex) Basic Local Area 2-Wire Voice Grade Port (Centrex) Basic Local VEP91 UEPYA 1.15 21.29 15.49 2.85 2.67 7.86 2-Wire Voice Grade Port (Centrex) Basic Local VEP91 UEPYA 1.15 21.29 15.49 2.85 2.67 7.86 2-Wire Voice Grade Port (Centrex) Basic Local VEP91 UEPYA 1.15 21.29 15.49 2.85 2.67 7.86 2-Wire Voice Grade Port (Centrex) Basic Local VEP91 UEPYA 1.15 21.29 15.49 2.85 2.67 7.86 2-Wire Voice Grade Port (Centrex) Basic Local VEP91 UEPYA 1.15 21.29 15.49 2.85 2.67 7.86 2-Wire Voice Grade Port (Centrex) Basic Local VEP91 UEPYA 1.15 21.29 15.49 2.85 2.67 7.86 2-Wire Voice Grade Port (Centrex) Basic Local VEP91 UEPYA 1.15 21.29 15.49 2.85 2.67 7.86 2-Wire Voice Grade Port (Centrex) Basic Local VEP91 UEPYA 1.15 21.29 15.49 2.85 2.67 7.86 2-Wire Voice Grade Port (Centrex) Basic Local VEP91 UEPYA 1.15 21.29 15.49 2.85 2.67 7.86 2-Wire Voice Grade Port (Centrex) Basic Local VEP91 UEPYA 1.15 21.29 15.49 2.85 2.67 7.86 2-Wire Voice Grade Port (Centrex) Basic Local VEP91 UEPYA 1.15 21.29 15.49 2.85 2.67 7.86 2-Wire Voice Grade Port (Centrex) Basic Local VEP91 UEPYA 1.15 21.29 15.49 2.85 2.67 7.86 2-Wire Voice Grade Port (Centrex) Basic Local VEP91 UEPYA 1.15 21.29 2.85 2.67 7.86 2-Wire Voice Grade Port (Centrex) Basic Local VEP91 UEPYA 1.15 21.29 2.85 2.67 7.86 2-Wire Voice Grade Port (Centrex) Basic Local VEP91 UEPYA 2.85 2.67 7.86 2-Wire Voice Grade Port (Centrex) Basic Local VEP91 UEPYA 2.85 2.85 2.67 7.86 2-Wire Voice Grade Port (Centrex) Basic Local V																		
2-Wire Voice Grade Loop (SL 2) - Zone 1											ļ							ļ
2-Wire Voice Grade Loop (SL 2) - Zone 2   2   UEP91   UECS2   17.45   7.86     2-Wire Voice Grade Loop (SL 2) - Zone 3   3   UEP91   UECS2   33.22   7.86     UNE Ports   All States (Except North Carolina)	<u> </u>	<b>.</b>	2-Wire Voice Grade Loop (SL 1) - Zone 3		3	UEP91	UECS1	30.59						7.86				<b> </b>
2-Wire Voice Grade Loop (SL 2) - Zone 2   2   UEP91   UECS2   17.45   7.86     2-Wire Voice Grade Loop (SL 2) - Zone 3   3   UEP91   UECS2   33.22   7.86     UNE Ports   All States (Except North Carolina)	<u> </u>		2 Wire Voice Crade Loop (SL 2) 7 4		4	LIEDO1	LIECCO	40.07						7.00		1		-
2-Wire Voice Grade Loop (SL 2) - Zone 3   3   UEP91   UECS2   33.22     7.86	<u> </u>										ļ				-	1		<del>                                     </del>
UNE Ports	<u> </u>														-	1		-
All States (Except North Carolina and Sout Carolina)	-		2 11110 10106 Grade Loop (OL 2) - 20116 3		J	OLI 31	OLOUZ	33.22			1			7.00	1	1		1
All States (Except North Carolina and Sout Carolina)	-	UNF Po	orts															
2-Wire Voice Grade Port (Centrex ) Basic Local Area   UEP91   UEPYA   1.15   21.29   15.49   2.85   2.67   7.86     2-Wire Voice Grade Port (Centrex 800 termination)Basic Local								1			1							1
2-Wire Voice Grade Port (Centrex 800 termination)Basic Local						UEP91	UEPYA	1.15	21.29	15.49	2.85	2.67		7.86				1
									_									
			Area			UEP91	UEPYB	1.15	21.29	15.49	2.85	2.67		7.86	<u> </u>			L

Version 4Q01: 01/31/02 Page 27 of 37

UNBUN	IDLEC	NETWORK ELEMENTS - Kentucky												A	ttachment: 2		Exhibit: I
CATE	IOTES	RATE ELEMENTS	Interi m	Zone	BCS	USOC			RATES(\$)				Submitted Manually	Incremental Charge - Manual Svc Order vs.	Incremental Charge - Manual Svc Order vs. Electronic- Add'l	Incremental Charge - Manual Svc Order vs. Electronic- Disc 1st	
							Rec	Nonrec		Nonrecurring					RATES (\$)		
		2 Wire Voice Crade Part (Centroy with Caller ID)/1 Pagin Local				-		First	Add'l	First	Add'l	SOMEC	SOMAN	SOMAN	SOMAN	SOMAN	SOMAN
		2-Wire Voice Grade Port (Centrex with Caller ID)1Basic Local Area			UEP91	UEPYH	1.15	21.29	15.49	2.85	2.67		7.86				
		2-Wire Voice Grade Port (Centrex from diff Serving Wire Center)2 Basic Local Area			UEP91	UEPYM	1.15	21.29	15.49	2.85	2.67		7.86				
		2-Wire Voice Grade Port, Diff Serving Wire Center - 800 Service Term - Basic Local Area			UEP91	UEPYZ	1.15	21.29	15.49	2.85	2.67		7.86				
		2-Wire Voice Grade Port terminated in on Megalink or equivalent - Basic Local Area			UEP91	UEPY9	1.15	21.29	15.49	2.85	2.67		7.86				
		2-Wire Voice Grade Port Terminated on 800 Service Term -															
		Basic Local Area LA, MS, & TN Only			UEP91	UEPY2	1.15	21.29	15.49	2.85	2.67		7.86 7.86				
		2-Wire Voice Grade Port (Centrex )			UEP91	UEPQA	1.15	21.29	15.49	2.85	2.67		7.86				<del>                                     </del>
		2-Wire Voice Grade Port (Centrex 800 termination)			UEP91	UEPQB	1.15	21.29	15.49	2.85	2.67		7.86				
		2-Wire Voice Grade Port (Centrex with Caller ID)1			UEP91	UEPQH	1.15	21.29	15.49	2.85	2.67		7.86				
		2-Wire Voice Grade Port (Centrex from diff Serving Wire Center)2			UEP91	UEPQM	1.15	21.29	15.49	2.85	2.67		7.86				
		2-Wire Voice Grade Port, Diff Serving Wire Center - 800 Service Term			UEP91	UEPQZ	1.15	21.29	15.49	2.85	2.67		7.86				
		2-Wire Voice Grade Port terminated in on Megalink or equivalent 2-Wire Voice Grade Port Terminated on 800 Service Term			UEP91 UEP91	UEPQ9 UEPQ2	1.15 1.15	21.29 21.29	15.49 15.49	2.85 2.85	2.67 2.67		7.86 7.86				
		2-Wile Voice Grade Fort Terminated on 800 Service Term			DEP91	UEFQZ	1.15	21.29	15.49	2.00	2.07		7.00				
L	ocal S	witching															
		Centrex Intercom Funtionality, per port			UEP91	URECS	0.8873						7.86				
L		umber Portability			LIEDO4	LNDOO	0.05										
-	eature	Local Number Portability (1 per port)			UEP91	LNPCC	0.35										
		All Standard Features Offered, per port			UEP91	UEPVF	0.00						7.86				
		All Select Features Offered, per port			UEP91	UEPVS	0.00	405.66					7.86				
		All Centrex Control Features Offered, per port			UEP91	UEPVC	0.00						7.86				
N	NARS				LIEDA	LUBOY							= 00				
-		Unbundled Network Access Register - Combination			UEP91 UEP91	UARCX UAR1X	0.00	0.00	0.00				7.86 7.86				<b>—</b>
		Unbundled Network Access Register - Indial Unbundled Network Access Register - Outdial			UEP91	UAROX	0.00	0.00	0.00				7.86				<del>                                     </del>
N		aneous Terminations			OLI 91	OAROX	0.00	0.00	0.00				7.00				
		Trunk Side															
		Trunk Side Terminations, each			UEP91	CENA6	10.51	92.18	15.82	52.16	5.30		7.86				
lı		ice Channel Mileage - 2-Wire															
		Interoffice Channel Facilities Termination - Voice Grade			UEP91 UEP91	MIGBC MIGBM	29.11 0.01						7.86 7.86				<del>                                     </del>
-		Interoffice Channel mileage, per mile or fraction of mile  Activations (DS0) Centrex Loops on Channelized DS1 Service	•		UEP91	IVIIGBIVI	0.01						7.80				<del></del>
		nnel Bank Feature Activations															<del></del>
		Feature Activation on D-4 Channel Bank Centrex Loop Slot			UEP91	1PQWS	0.62						7.86				
		Feature Activation on D-4 Channel Bank FX line Side Loop Slot			UEP91	1PQW6	0.62						7.86				
		Feature Activation on D-4 Channel Bank FX Trunk Side Loop Slot			UEP91	1PQW7	0.62						7.86				
		Feature Activation on D-4 Channel Bank Centrex Loop Slot - Different Wire Center			UEP91	1PQWP	0.62						7.86				
		Feature Activation on D-4 Channel Bank Private Line Loop Slot			UEP91	1PQWV	0.62						7.86				1
		Feature Activation on D-4 Channel Bank Tjie Line/Trunk Loop Slot			UEP91	1PQWQ	0.62						7.86				
		Feature Activation on D-4 Channel Bank WATS Loop Slot		<b>1</b>	UEP91	1PQWA	0.62						7.86	1	1	1	
N		curring Charges (NRC) Associated with UNE-P Centrex				1	0.02										
		Conversion - Currently Combined Switch-As-Is with allowed															
		changes, per port			UEP91	USAC2		0.102	0.102				7.86				
		Conversion of Existing Centrex Common Block			UEP91	USACN		18.95	8.32								1

Version 4Q01: 01/31/02 Page 28 of 37

UNN UN	NE-P ( Wire V	RATE ELEMENTS  New Centrex Standard Common Block New Centrex Customized Common Block Secondary Block, per Block NAR Establishment Charge, Per Occasion CENTREX - 5ESS (Valid in All States) 'G Loop/2-Wire Voice Grade Port (Centrex) Combo  rt/Loop Combination Rates (Non-Design)	Interi m	Zone	BCS UEP91	USOC	Rec		RATES(\$)			Svc Order Submitted Elec	Submitted	Incremental Charge - Manual Svc Order vs. Electronic-	Incremental Charge - Manual Svc Order vs. Electronic-	Incremental Charge - Manual Svc Order vs. Electronic-	Incremental Charge - Manual Svc Order vs. Electronic-
UN	NE-P ( Wire V	New Centrex Customized Common Block Secondary Block, per Block NAR Establishment Charge, Per Occasion SENTREX - 5ESS (Valid in All States) G Loop/2-Wire Voice Grade Port (Centrex) Combo rt/Loop Combination Rates (Non-Design)					Rec					per LSR	per LSR	1st	Add'l	Disc 1st	Disc Add'l
UN	NE-P ( Wire V	New Centrex Customized Common Block Secondary Block, per Block NAR Establishment Charge, Per Occasion SENTREX - 5ESS (Valid in All States) G Loop/2-Wire Voice Grade Port (Centrex) Combo rt/Loop Combination Rates (Non-Design)					1	Nonreci First	urring Add'l	Nonrecurring First		201150			RATES (\$)	SOMAN	SOMAN
UN	NE-P ( Wire V	New Centrex Customized Common Block Secondary Block, per Block NAR Establishment Charge, Per Occasion SENTREX - 5ESS (Valid in All States) G Loop/2-Wire Voice Grade Port (Centrex) Combo rt/Loop Combination Rates (Non-Design)				M1ACS	0.00	669.80	78.32	111.05	Add'l 13.27	SOMEC	<b>SOMAN</b> 7.86	SOMAN	SOMAN	SUMAN	SOWAN
UN	NE-P (	Secondary Block, per Block NAR Establishment Charge, Per Occasion  CENTREX - 5ESS (Valid in All States) G Loop/2-Wire Voice Grade Port (Centrex) Combo  rt/Loop Combination Rates (Non-Design)			UEP91	M1ACC	0.00	669.80	78.32	111.05	13.27	$\vdash$	7.86				
UN	NE-P ( Wire V NE Po	NAR Establishment Charge, Per Occasion  CENTREX - 5ESS (Valid in All States)  'G Loop/2-Wire Voice Grade Port (Centrex) Combo  rt/Loop Combination Rates (Non-Design)			UEP91	M2CC1	0.00	78.32	78.32	13.27	13.27	<del> </del>	7.86		<del>                                     </del>		
UN	NE-P C	CENTREX - 5ESS (Valid in All States) (G Loop/2-Wire Voice Grade Port (Centrex) Combo			UEP91	URECA	0.00	72.75	70.02	10.27	10.27	$\vdash$	7.86				<del> </del>
UN	Wire V	G Loop/2-Wire Voice Grade Port (Centrex) Combo rt/Loop Combination Rates (Non-Design)			02. 0.	0.12071	0.00	72.70					7.00				
UN	Wire V	G Loop/2-Wire Voice Grade Port (Centrex) Combo rt/Loop Combination Rates (Non-Design)															
	 														1		
UN	] :	2 Mins VC Loop /2 Mins Voice Crede Bort (Contract) Bort Comba															
UN	:	2-Wire VG Loop/2-Wire Voice Grade Port (Centrex) Port Combo -										1 -			1		
UN	I	Non-Design		1	UEP95		10.79								<u> </u>		
UN		2-Wire VG Loop/2-Wire Voice Grade Port (Centrex)Port Combo -		1		1						1 7			1	]	
UN		Non-Design		2	UEP95	1	15.52					igsquare			<b></b> '		Ь——
UN		2-Wire VG Loop/2-Wire Voice Grade Port (Centrex)Port Combo -										1 1			·		
UN	ļ	Non-Design		3	UEP95		31.74			ļļ		$\longmapsto$			<b> </b>		<b>↓</b>
IUN																	
		rt/Loop Combination Rates (Design)		<u> </u>								<b>└</b>			L		
		2-Wire VG Loop/2-Wire Voice Grade Port (Centrex) Port Combo -		1	LIEDOE		40.00					1 1			·		
$-\!+\!$		Design 2-Wire VG Loop/2-Wire Voice Grade Port (Centrex)Port Combo -		1	UEP95	+	13.82					<b>├</b>			<b></b>		
		2-wire vg Loop/2-wire voice Grade Port (Centrex)Port Combo - Design		2	UEP95		18.60					1 1			·		
-+		2-Wire VG Loop/2-Wire Voice Grade Port (Centrex)Port Combo -			UEP93		10.00					$\vdash$			<b>-</b>		
		Design		3	UEP95		34.37					1 1			·		
-+		Design		3	ULF 93		34.37					<del> </del>			<del>                                     </del>		
UN	NF Lo	op Rate															<del></del>
		2-Wire Voice Grade Loop (SL 1) - Zone 1		1	UEP95	UECS1	9.64						7.86				
		2-Wire Voice Grade Loop (SL 1) - Zone 2		2	UEP95	UECS1	14.37						7.86				
		2-Wire Voice Grade Loop (SL 1) - Zone 3		3	UEP95	UECS1	30.59						7.86				
		2-Wire Voice Grade Loop (SL 2) - Zone 1		1	UEP95	UECS2	12.67						7.86				
		2-Wire Voice Grade Loop (SL 2) - Zone 2		2	UEP95	UECS2	17.45						7.86		,		
	:	2-Wire Voice Grade Loop (SL 2) - Zone 3		3	UEP95	UECS2	33.22						7.86		,		
		rt Rate															
All	I State																
		2-Wire Voice Grade Port (Centrex ) Basic Local Area			UEP95	UEPYA	1.15	21.29	15.49	2.85	2.67		7.86				
—⊢		2-Wire Voice Grade Port (Centrex 800 termination)		1	UEP95	UEPYB	1.15	21.29	15.49	2.85	2.67	$\vdash$	7.86		<b></b> '		<del></del>
		2-Wire Voice Grade Port (Centrex with Caller ID)1Basic Local			LIEBOE	LIEDVII	4.45	04.00	45.40	0.05	0.07	1 1	7.00		1 '		1
$-\!\!\!+\!\!\!\!-$		Area 2-Wire Voice Grade Port (Centrex from diff Serving Wire	<b>-</b>	<del>                                     </del>	UEP95	UEPYH	1.15	21.29	15.49	2.85	2.67	$\vdash$	7.86		<del>                                     </del>	-	──
		2-vvire voice Grade Port (Centrex from diff Serving vvire Center)2 Basic Local Area		1	UEP95	UEPYM	1.15	21.29	15.49	2.85	2.67	1	7.86		1	1	I
-+		2-Wire Voice Grade Port, Diff Serving Wire Center - 800 Service			OL1 33	OLF I W	1.15	21.29	15.49	2.00	2.07	$\vdash$	1.00		<del>                                     </del>		<del></del>
		Term - Basic Local Area		1	UEP95	UEPYZ	1.15	21.29	15.49	2.85	2.67	1	7.86		1	1	I
-+		2-Wire Voice Grade Port terminated in on Megalink or equivalent			021 00	OL: 12	1.13	21.23	13.43	2.00	2.01	$\vdash$	7.00		<del>                                     </del>	<b> </b>	<del></del>
		- Basic Local Area		1	UEP95	UEPY9	1.15	21.29	15.49	2.85	2.67	1	7.86		1	1	I
-		2-Wire Voice Grade Port Terminated on 800 Service Term -				1										İ	
		Basic Local Area			UEP95	UEPY2	1.15	21.29	15.49	2.85	2.67	1 1	7.86		1 '		1
AL		LA, MS, SC, & TN Only							_								
		2-Wire Voice Grade Port (Centrex )			UEP95	UEPQA	1.15	21.29	15.49	2.85	2.67		7.86				
		2-Wire Voice Grade Port (Centrex 800 termination)			UEP95	UEPQB	1.15	21.29	15.49	2.85	2.67		7.86				
		2-Wire Voice Grade Port (Centrex with Caller ID)1			UEP95	UEPQH	1.15	21.29	15.49	2.85	2.67		7.86				
		2-Wire Voice Grade Port (Centrex from diff Serving Wire		1		1						1			1	]	
—⊢		Center)2			UEP95	UEPQM	1.15	21.29	15.49	2.85	2.67	$\vdash$	7.86		<b></b> '		
		2-Wire Voice Grade Port, Diff Serving Wire Center - 800 Service			l	1					_	1 1	[		1 '		1
—⊢		Term		1	UEP95	UEPQZ	1.15	21.29	15.49	2.85	2.67	$\vdash$	7.86		<b></b> '		<del></del>
		O.Mina Valina Conside Dont Assessing to 12 to 184 and 12 to 1			LIEBOE	LIEBOO		04.00	45.40	0.05	0.0=		7.00		1 '		1
$-\!\!\!\!-\!$		2-Wire Voice Grade Port terminated in on Megalink or equivalent 2-Wire Voice Grade Port Terminated on 800 Service Term		<u> </u>	UEP95 UEP95	UEPQ9 UEPQ2	1.15 1.15	21.29	15.49	2.85	2.67	, ,	7.86				

Version 4Q01: 01/31/02 Page 29 of 37

UNBL	JNDLE	NETWORK ELEMENTS - Kentucky												А	ttachment: 2		Exhibit: B
CATE GORY	NOTES	RATE ELEMENTS	Interi m	Zone	BCS	USOC			RATES(\$)				Svc Order Submitted Manually per LSR	Incremental Charge - Manual Svc Order vs. Electronic- 1st	Incremental Charge - Manual Svc Order vs. Electronic- Add'l	Incremental Charge - Manual Svc Order vs. Electronic- Disc 1st	Charge -
							Rec	Nonrec		Nonrecurring					RATES (\$)		
						+		First	Add'l	First	Add'l	SOMEC	SOMAN	SOMAN	SOMAN	SOMAN	SOMAN
	I ocal S	witching															<del> </del>
	LUCAI	Centrex Intercom Funtionality, per port			UEP95	URECS	0.8873						7.86		1		1
		ocitios incrooni i dinionality, per port			OLI SO	ORLOG	0.0070						7.00				
	Local N	lumber Portability															
		Local Number Portability (1 per port)			UEP95	LNPCC	0.35										
	Feature																
		All Standard Features Offered, per port			UEP95	UEPVF	0.00	105.00					7.86				
		All Select Features Offered, per port			UEP95	UEPVS	0.00	405.66					7.86				<del> </del>
	NARS	All Centrex Control Features Offered, per port		1	UEP95	UEPVC	0.00						7.86		-		<del>                                     </del>
	MANO	Unbundled Network Access Register - Combination		<del>                                     </del>	UEP95	UARCX	0.00	0.00	0.00				7.86		<del> </del>	1	+
	1	Unbundled Network Access Register - Indial		<b>1</b>	UEP95	UAR1X	0.00	0.00	0.00			1	7.86		<b>†</b>	1	<b>†</b>
		Unbundled Network Access Register - Outdial			UEP95	UAROX	0.00	0.00	0.00				7.86		1	Ì	1
	Miscell	aneous Terminations														İ	
		Trunk Side							· · · · · · · · · · · · · · · · · · ·		· · · · · · · · · · · · · · · · · · ·						
		Trunk Side Terminations, each			UEP95	CEND6	10.51	92.18	15.82	52.16	5.30		7.86				ļ
	4-Wire	Digital (1.544 Megabits)						101.00					= 00				
		DS1 Circuit Terminations, each DS0 Channels Activated, each			UEP95 UEP95	M1HD1 M1HDO	74.77 0.00	164.86 15.09	77.74	60.69	3.86		7.86 7.86				<del> </del>
		DS0 Channels Activated, each			UEP95	MIHDO	0.00	15.09					7.86		-		
	Interoff	ice Channel Mileage - 2-Wire				1	1								1		1
		Interoffice Channel Facilities Termination			UEP95	MIGBC	29.11						7.86				
		Interoffice Channel mileage, per mile or fraction of mile			UEP95	MIGBM	0.01						7.86				
		Activations (DS0) Centrex Loops on Channelized DS1 Service	е														
		nnel Bank Feature Activations				1							7.86				
		Feature Activation on D-4 Channel Bank Centrex Loop Slot			UEP95	1PQWS	0.62						7.86				ļ
		Feature Activation on D-4 Channel Bank FX line Side Loop Slot			UEP95	1PQW6	0.62						7.86				
		Feature Activation on D-4 Channel Bank FX Trunk Side Loop			ULF 95	IFQVV	0.02						7.00				
		Slot			UEP95	1PQW7	0.62						7.86				
		Feature Activation on D-4 Channel Bank Centrex Loop Slot - Different Wire Center			UEP95	1PQWP	0.62						7.86				
		Feature Activation on D-4 Channel Bank Private Line Loop Slot			UEP95	1PQWV	0.62						7.86				
		Feature Activation on D-4 Channel Bank Tjie Line/Trunk Loop									· · · · · · · · · · · · · · · · · · ·					1	
	1	Slot		<u> </u>	UEP95	1PQWQ	0.62						7.86		ļ		<b>.</b>
	1	Feature Activation on D-4 Channel Bank WATS Loop Slot		<b>!</b>	UEP95	1PQWA	0.62						7.86		-		<del>                                     </del>
	Non-Pe	curring Charges (NRC) Associated with UNE-P Centrex		<del>                                     </del>		1	<del>                                     </del>										<del>                                     </del>
		NRC Conversion Currently Combined Switch-As-Is with allowed		1		+	<del>                                     </del>								<del> </del>		†
		changes, per port		1	UEP95	USAC2	]	0.102	0.102				7.86				
	1	Conversion of Existing Centrex Common Block, each			UEP95	USACN	i i	18.95	8.32				7.86				1
		New Centrex Standard Common Block			UEP95	M1ACS	0.00	669.80	78.32	111.05	13.27		7.86				
		New Centrex Customized Common Block			UEP95	M1ACC	0.00	669.80	78.32	111.05	13.27		7.86				
	1	NAR Establishment Charge, Per Occasion		<u> </u>	UEP95	URECA	0.00	72.75					7.86				<b>.</b>
	LINES	CENTREY DMC400 (Volid in All Charles)		<u> </u>		1											<del> </del>
		CENTREX - DMS100 (Valid in All States) VG Loop/2-Wire Voice Grade Port (Centrex) Combo		<del>                                     </del>		+	+								-		+
	Z-vvire	vo Loop/2-vvite voice drade Fort (Centrex) Combo		<del>                                     </del>		+	+								<del> </del>	1	+
	UNE Po	ort/Loop Combination Rates (Non-Design)		<b>!</b>		+	<del>                                     </del>								t		†
	<del>                                     </del>	2-Wire VG Loop/2-Wire Voice Grade Port (Centrex) Port Combo -				1	†								1	Ì	1
		Non-Design		1	UEP9D	1	10.79					<u> </u>				<u> </u>	
		2-Wire VG Loop/2-Wire Voice Grade Port (Centrex)Port Combo - Non-Design		2	UEP9D		15.52										
		2-Wire VG Loop/2-Wire Voice Grade Port (Centrex)Port Combo - Non-Design		3	UEP9D		31.74										

LINDII	NDI EF	NETWORK ELEMENTS - Kentucky															Fubility D
UNBU	NULEL	NETWORK ELEMENTS - Kentucky					I								ttachment: 2		Exhibit: B
CATE GORY	NOTES	RATE ELEMENTS	Interi m	Zone	BCS	usoc		RATES(\$)					Submitted	Incremental Charge - Manual Svc Order vs. Electronic- 1st	Incremental Charge - Manual Svc Order vs. Electronic- Add'l	Incremental Charge - Manual Svc Order vs. Electronic- Disc 1st	Incremental Charge - Manual Svc Order vs. Electronic- Disc Add'l
							Rec										
							Rec	Nonrec First	urring Add'l	Nonrecurring First	Add'l	SOMEC	SOMAN	SOMAN	RATES (\$) SOMAN	SOMAN	SOMAN
		rt/Loop Combination Rates (Design)															
		2-Wire VG Loop/2-Wire Voice Grade Port (Centrex) Port Combo - Design		1	UEP9D		13.82										
		2-Wire VG Loop/2-Wire Voice Grade Port (Centrex)Port Combo					40.00										
		Design 2-Wire VG Loop/2-Wire Voice Grade Port (Centrex)Port Combo -		2	UEP9D		18.60										
		Design		3	UEP9D		34.37										
	UNE Lo	op Rate															
		2-Wire Voice Grade Loop (SL 1) - Zone 1		1	UEP9D	UECS1	9.64						7.86				
		2-Wire Voice Grade Loop (SL 1) - Zone 2			UEP9D	UECS1	14.37						7.86				
	-	2-Wire Voice Grade Loop (SL 1) - Zone 3		3	UEP9D	UECS1	30.59						7.86				
		2-Wire Voice Grade Loop (SL 2) - Zone 1		1	UEP9D	UECS2	12.67						7.86		İ		
		2-Wire Voice Grade Loop (SL 2) - Zone 2		2	UEP9D	UECS2	17.45						7.86				
		2-Wire Voice Grade Loop (SL 2) - Zone 3		3	UEP9D	UECS2	33.22						7.86				
-	UNE Po	rt Rate															
	ALL ST														İ		
		2-Wire Voice Grade Port (Centrex ) Basic Local Area			UEP9D	UEPYA	1.15	21.29	15.49	2.85	2.67		7.86				
		2-Wire Voice Grade Port (Centrex 800 termination)Basic Local Area			UEP9D	UEPYB	1.15	21.29	15.49	2.85	2.67		7.86				
		2-Wire Voice Grade Port (Centrex / EBS-PSET)3Basic Local Area			UEP9D	UEPYC	1.15	21.29	15.49	2.85	2.67		7.86				
		2-Wire Voice Grade Port (Centrex / EBS-M5009)3Basic Local Area			UEP9D	UEPYD	1.15	21.29	15.49	2.85	2.67		7.86				
		2-Wire Voice Grade Port (Centrex / EBS-M5209))3 Basic Local Area			UEP9D	UEPYE	1.15	21.29	15.49	2.85	2.67		7.86				
		2-Wire Voice Grade Port (Centrex / EBS-M5112))3 Basic Local Area			UEP9D	UEPYF	1.15	21.29	15.49	2.85	2.67		7.86				
		2-Wire Voice Grade Port (Centrex / EBS-M5312))3Basic Local Area			UEP9D	UEPYG	1.15	21.29	15.49	2.85	2.67		7.86				
		2-Wire Voice Grade Port (Centrex / EBS-M5008))3 Basic Local Area			UEP9D	UEPYT	1.15	21.29	15.49	2.85	2.67		7.86				
		2-Wire Voice Grade Port (Centrex / EBS-M5208))3 Basic Local Area			UEP9D	UEPYU	1.15	21.29	15.49	2.85	2.67		7.86				
		2-Wire Voice Grade Port (Centrex / EBS-M5216))3 Basic Local Area			UEP9D	UEPYV	1.15	21.29	15.49	2.85	2.67		7.86				
		2-Wire Voice Grade Port (Centrex / EBS-M5316))3 Basic Local Area			UEP9D	UEPY3	1.15	21.29	15.49	2.85	2.67		7.86				
		2-Wire Voice Grade Port (Centrex with Caller ID) Basic Local Area			UEP9D	UEPYH	1.15	21.29	15.49	2.85	2.67		7.86				
		2-Wire Voice Grade Port (Centrex/Caller ID/Msg Wtg Lamp Indication))3 Basic Local Area			UEP9D	UEPYW	1.15	21.29	15.49	2.85	2.67		7.86				
		2-Wire Voice Grade Port (Centrex/Msg Wtg Lamp Indication))3 Basic Local Area			UEP9D	UEPYJ	1.15	21.29	15.49	2.85	2.67		7.86				
		2-Wire Voice Grade Port (Centrex from diff Serving Wire Center) 2 Basic Local Area			UEP9D	UEPYM	1.15	21.29	15.49	2.85	2.67		7.86				
		2-Wire Voice Grade Port (Centrex/differ SWC /EBS-PSET)2, 3 Basic Local Area			UEP9D	UEPYO	1.15	21.29	15.49	2.85	2.67		7.86				
		2-Wire Voice Grade Port (Centrex/differ SWC /EBS-M5009)2, 3 Basic Local Area			UEP9D	UEPYP	1.15	21.29	15.49	2.85	2.67		7.86		1		
		2-Wire Voice Grade Port (Centrex/differ SWC /EBS-5209)2, 3 Basic Local Area			UEP9D	UEPYQ	1.15	21.29	15.49	2.85	2.67		7.86				
		2-Wire Voice Grade Port (Centrex/differ SWC /EBS-M5112)2, 3 Basic Local Area			UEP9D	UEPYR	1.15	21.29	15.49	2.85	2.67		7.86				

UNBUNDL	ED NETWORK ELEMENTS - Kentucky												Ι Δ	ttachment: 2		Exhibit: B
CATE GORY NOTE		Interi m	Zone	BCS	USOC			RATES(\$)			1	Svc Order Submitted Manually per LSR	Incremental Charge - Manual Svc Order vs.	Incremental Charge - Manual Svc Order vs. Electronic- Add'l	Incremental Charge - Manual Svc Order vs. Electronic- Disc 1st	Incremental Charge -
						Rec	Nonred First	curring Add'l	Nonrecurring First	g Disconnect Add'l	SOMEC	SOMAN	OSS RATES (\$)		SOMAN	SOMAN
	2-Wire Voice Grade Port (Centrex/differ SWC /EBS-M5312)2, 3						FIISL	Auu i	FIISL	Add I	SOMEC	SUMAN	SOWAN	SOMAN	SOWAN	SOWAN
	Basic Local Area			UEP9D	UEPYS	1.15	21.29	15.49	2.85	2.67		7.86				
	2-Wire Voice Grade Port (Centrex/differ SWC /EBS-M5008)2, 3															
	Basic Local Area 2-Wire Voice Grade Port (Centrex/differ SWC /EBS-M5208)2, 3			UEP9D	UEPY4	1.15	21.29	15.49	2.85	2.67		7.86				
	Basic Local Area			UEP9D	UEPY5	1.15	21.29	15.49	2.85	2.67		7.86				
	2-Wire Voice Grade Port (Centrex/differ SWC /EBS-M5216)2, 3 Basic Local Area			UEP9D	UEPY6	1.15	21.29	15.49	2.85	2.67		7.86				
	2-Wire Voice Grade Port (Centrex/differ SWC /EBS-M5316)2, 3															
	Basic Local Area  2-Wire Voice Grade Port, Diff Serving Wire Center - 800 Service			UEP9D	UEPY7	1.15	21.29	15.49	2.85	2.67		7.86				<u> </u>
	Term			UEP9D	UEPYZ	1.15	21.29	15.49	2.85	2.67		7.86				
	2-Wire Voice Grade Port terminated in on Megalink or equivalent Basic Local Area			UEP9D	UEPY9	1.15	21.29	15.49	2.85	2.67	<u> </u>	7.86				
	2-Wire Voice Grade Port Terminated on 800 Service Term Basic Local Area			UEP9D	UEPY2	1.15	21.29	15.49	2.85	2.67		7.86				
ΔI k	Local Area Y, LA, MS, SC, & TN Only			OLFAD	UEF12	1.15	21.29	15.49	∠.85	2.07	-	7.86	1			<del> </del>
/ ·=, ·	2-Wire Voice Grade Port (Centrex)			UEP9D	UEPQA	1.15	21.29	15.49	2.85	2.67		7.86				
	2-Wire Voice Grade Port (Centrex 800 termination)			UEP9D	UEPQB	1.15	21.29	15.49	2.85	2.67		7.86				
	2-Wire Voice Grade Port (Centrex / EBS-PSET)3			UEP9D	UEPQC	1.15	21.29	15.49	2.85	2.67		7.86				
	2-Wire Voice Grade Port (Centrex / EBS-M5009)3			UEP9D	UEPQD	1.15	21.29	15.49	2.85	2.67		7.86				
	2-Wire Voice Grade Port (Centrex / EBS-M5209)3			UEP9D	UEPQE	1.15	21.29	15.49	2.85	2.67		7.86				
	2-Wire Voice Grade Port (Centrex / EBS-M5112)3			UEP9D	UEPQF	1.15	21.29	15.49	2.85	2.67		7.86				
	2-Wire Voice Grade Port (Centrex / EBS-M5312)3			UEP9D	UEPQG	1.15	21.29	15.49	2.85	2.67		7.86				
	2-Wire Voice Grade Port (Centrex / EBS-M5008)3			UEP9D UEP9D	UEPQT	1.15	21.29 21.29	15.49 15.49	2.85 2.85	2.67 2.67		7.86 7.86				
	2-Wire Voice Grade Port (Centrex / EBS-M5208)3 2-Wire Voice Grade Port (Centrex / EBS-M5216)3			UEP9D	UEPQV	1.15 1.15	21.29	15.49	2.85	2.67		7.86				-
	2-Wire Voice Grade Port (Centrex / EBS-M5316)3			UEP9D	UEPQ3	1.15	21.29	15.49	2.85	2.67	1	7.86				
	2-Wire Voice Grade Port (Centrex / EBS-NSS16)3			UEP9D	UEPQH	1.15	21.29	15.49	2.85	2.67		7.86				1
	2-Wire Voice Grade Fort (Centrex/Caller ID/Msg Wtg Lamp			OLI 3D	OLI QII	1.13	21.23	10.40	2.00	2.07		7.00				<del>                                     </del>
	Indication)3			UEP9D	UEPQW	1.15	21.29	15.49	2.85	2.67		7.86				
	2-Wire Voice Grade Port (Centrex/Msg Wtg Lamp Indication)3			UEP9D	UEPQJ	1.15	21.29	15.49	2.85	2.67		7.86				
	2-Wire Voice Grade Port (Centrex from diff Serving Wire Center)															
	2			UEP9D	UEPQM	1.15	21.29	15.49	2.85	2.67		7.86				
	2-Wire Voice Grade Port (Centrex/differ SWC /EBS-PSET)2, 3			UEP9D	UEPQO	1.15	21.29	15.49	2.85	2.67		7.86	1			<del>                                     </del>
	2-Wire Voice Grade Port (Centrex/differ SWC /EBS-M5009)2, 3			UEP9D	UEPQP	1.15	21.29	15.49	2.85	2.67		7.86	1			
	2-Wire Voice Grade Fort (Centrex/differ SWC /EBS-5209)2, 3			UEP9D	UEPQQ	1.15	21.29	15.49	2.85	2.67	1	7.86	1			
	2-Wire Voice Grade Port (Centrex/differ SWC /EBS-M5112)2, 3			UEP9D	UEPQR	1.15	21.29	15.49	2.85	2.67		7.86				
	2-Wire Voice Grade Port (Centrex/differ SWC /EBS-M5312)2, 3			UEP9D	UEPQS	1.15	21.29	15.49	2.85	2.67		7.86				
	2-Wire Voice Grade Port (Centrex/differ SWC /EBS-M5008)2, 3			UEP9D	UEPQ4	1.15	21.29	15.49	2.85	2.67		7.86				
	2-Wire Voice Grade Port (Centrex/differ SWC /EBS-M5208)2, 3			UEP9D	UEPQ5	1.15	21.29	15.49	2.85	2.67		7.86				
	2-Wire Voice Grade Port (Centrex/differ SWC /EBS-M5216)2, 3			UEP9D	UEPQ6	1.15	21.29	15.49	2.85	2.67		7.86				
	,										<u> </u>					
	2-Wire Voice Grade Port (Centrex/differ SWC /EBS-M5316)2, 3 2-Wire Voice Grade Port, Diff Serving Wire Center - 800 Service			UEP9D	UEPQ7	1.15	21.29	15.49	2.85	2.67		7.86				
	Term			UEP9D	UEPQZ	1.15	21.29	15.49	2.85	2.67		7.86				
	2-Wire Voice Grade Port terminated in on Megalink or equivalent	l		UEP9D	UEPQ9	1.15	21.29	15.49	2.85	2.67		7.86	]			
	2-Wire Voice Grade Port terminated in on Megalink or equivalent 2-Wire Voice Grade Port Terminated on 800 Service Term			UEP9D	UEPQ9	1.15	21.29	15.49	2.85	2.67		7.86				<del>                                     </del>
	2.22 2.22 2.2. 2				7 7-	0	220	.5. 10	2.50	2.37			Ì			<b>†</b>
Loca	Switching												<u> </u>			
	Centrex Intercom Funtionality, per port			UEP9D	URECS	0.8873						7.86				

NBU	JNDLE	NETWORK ELEMENTS - Kentucky												А	ttachment: 2		Exhibit: B
CATE	NOTES	RATE ELEMENTS	Interi m	Zone	BCS	usoc			RATES(\$)				Submitted Manually	Incremental Charge - Manual Svc Order vs. Electronic- 1st	Incremental Charge - Manual Svc Order vs. Electronic- Add'I	Incremental Charge - Manual Svc Order vs. Electronic- Disc 1st	Incremental Charge - Manual Svo Order vs. Electronic- Disc Add'l
							Rec	Nonrec		Nonrecurring				oss	RATES (\$)		
								First	Add'l	First	Add'l	SOMEC	SOMAN	SOMAN	SOMAN	SOMAN	SOMAN
		umber Portability			UEP9D	LNPCC	0.05										
		Local Number Portability (1 per port)			UEP9D	LNPCC	0.35										-
	Feature	All Standard Features Offered, per port			UEP9D	UEPVF	0.00						7.86				-
		All Select Features Offered, per port			UEP9D	UEPVS	0.00	405.66					7.86				
		All Centrex Control Features Offered, per port			UEP9D	UEPVC	0.00	403.00					7.86				
	NARS	The Control Co			02. 02	02. 10	0.00						7.00				
		Unbundled Network Access Register - Combination			UEP9D	UARCX	0.00	0.00	0.00				7.86				
		Unbundled Network Access Register - Inward			UEP9D	UAR1X	0.00	0.00	0.00				7.86				
		Unbundled Network Access Register - Outdial			UEP9D	UAROX	0.00	0.00	0.00				7.86		<u> </u>	<u> </u>	
	Miscella	aneous Terminations															
		Frunk Side															
		Trunk Side Terminations, each			UEP9D	CEND6	10.51	92.18	15.82	52.16	5.30		7.86				
		Digital (1.544 Megabits)															
		DS1 Circuit Terminations, each			UEP9D	M1HD1	74.77	164.86	77.74	60.69	3.86		7.86				
		DS0 Channels Activiated per Channel			UEP9D	M1HDO	0.00	15.09					7.86				
		ce Channel Mileage - 2-Wire		<u> </u>	LIEBAB		22.11										
		Interoffice Channel Facilities Termination			UEP9D UEP9D	MIGBC MIGBM	29.11 0.01						7.86 7.86				-
		Interoffice Channel mileage, per mile or fraction of mile			UEP9D	IVIIGBIVI	0.01						7.86				
	Ecaturo	Activations (DS0) Centrex Loops on Channelized DS1 Service															
		nnel Bank Feature Activations															
		Feature Activation on D-4 Channel Bank Centrex Loop Slot			UEP9D	1PQWS	0.62						7.86				
		Today Foundation on B 4 Chamiler Bank Centrex 2009 Clot			OLI OD	ii Qwo	0.02						7.00				
		Feature Activation on D-4 Channel Bank FX line Side Loop Slot			UEP9D	1PQW6	0.62						7.86				
		Feature Activation on D-4 Channel Bank FX Trunk Side Loop															
		Slot			UEP9D	1PQW7	0.62						7.86				
		Feature Activation on D-4 Channel Bank Centrex Loop Slot -															
		Different Wire Center			UEP9D	1PQWP	0.62						7.86				
		Feature Activation on D-4 Channel Bank Private Line Loop Slot			UEP9D	1PQWV	0.62						7.86				
		Feature Activation on D-4 Channel Bank Tjie Line/Trunk Loop															
		Slot			UEP9D	1PQWQ	0.62						7.86				
		Feature Activation on D-4 Channel Bank WATS Loop Slot			UEP9D	1PQWA	0.62						7.86				
		curring Charges (NRC) Associated with UNE-P Centrex															-
		NRC Conversion Currently Combined Switch-As-Is with allowed changes, per port	l		UEP9D	USAC2		0.102	0.102				7.86				1
		Conversion of existing Centrex Common Block, each	1	<b>-</b>	UEP9D	USACZ		18.95	8.32			-	7.86		1	1	<del> </del>
		New Centrex Standard Common Block			UEP9D	M1ACS	0.00	669.80	78.32	111.05	13.27	<b> </b>	7.86		<del>                                     </del>	<del> </del>	t
		New Centrex Standard Common Block			UEP9D	M1ACC	0.00	669.80	78.32	111.05	13.27		7.86				1
		NAR Establishment Charge, Per Occasion			UEP9D	URECA	0.00	72.75	. 5.02		.0.21		7.86				1
					İ			2							Ì	İ	1
	UNE-P	CENTREX - EWSD (Valid in AL, FL, KY, LA, MS & TN)															
	2-Wire	/G Loop/2-Wire Voice Grade Port (Centrex) Combo															
									•		•						
		rt/Loop Combination Rates (Non-Design)															
		2-Wire VG Loop/2-Wire Voice Grade Port (Centrex) Port Combo -	1	1	l							1			1	1	I
		Non-Design	ļ	1	UEP9E	1	10.79										-
		2-Wire VG Loop/2-Wire Voice Grade Port (Centrex)Port Combo -	1	_	LIEDOE		45.50					1			1	1	I
		Non-Design	<del>                                     </del>	2	UEP9E	+	15.52								<del>                                     </del>	<del>                                     </del>	<del>                                     </del>
		2-Wire VG Loop/2-Wire Voice Grade Port (Centrex)Port Combo - Non-Design	1	3	UEP9E		31.74					1			1	1	1
	1	Innu-nearli	<del>                                     </del>	3	OFLAE	+	31.74					-			-	-	<del></del>
	LINE PA	rt/Loop Combination Rates (Design)	<del>                                     </del>		<del> </del>	+									1	1	<del> </del>
		2-Wire VG Loop/2-Wire Voice Grade Port (Centrex) Port Combo -	1			+											<b>-</b>
		Design	1	1	UEP9E		13.82					1			1	1	I
		2-Wire VG Loop/2-Wire Voice Grade Port (Centrex)Port Combo -			i .	İ									İ	İ	1
		Design	1	2	UEP9E		18.60			1		l	1		1	1	

CATE GORY NOTES RATE ELEMENTS  RATE	UNBUNDLI	ED NETWORK ELEMENTS - Kentucky												A	ttachment: 2		Exhibit:
Pres	CATE			Zone	BCS	USOC			RATES(\$)			Submitted Elec	Submitted Manually	Incremental Charge - Manual Svc Order vs. Electronic-	Incremental Charge - Manual Svc Order vs. Electronic-	Charge - Manual Svc Order vs. Electronic-	
Description							Rec		urring	Nonrecurring	g Disconnect						
Design   D								First	Add'l	First	Add'l	SOMEC	SOMAN	SOMAN	SOMAN	SOMAN	SOMAN
PAYNE Vision Circle For Control Cont				3	UEP9E		34.37										
PAYNE Vision Circle For Control Cont	UNF	oon Rate															<del>                                     </del>
2-Wine Vision Control Long (St. 1) - Zeno 2	OILE .			1	UEP9E	UECS1	9.64						7.86				
2-Vive Vote Contain Exp (5.9 1 - Zone 3   3   UEP9E   UEP14   1.16   2.97   1.16   1																	
SWen Vision Grante Long (R.) 27 zero 2   2 UFPSE   UFCSS   77.65					UEP9E	UECS1	30.59						7.86				
SWen Vision Grante Long (R.) 27 zero 2   2 UFPSE   UFCSS   77.65																	
EVERY VIOLE CITIEST LOSS   3   0   0   0   0   0   0   0   0   0																	
UNP POR TRATE																	<b></b>
A.F., K.Y. L.A. MS, 8.TN only   Part Vision Grade Prot (Centres () Basic Local Area   UEPSE   UEPYB   1.15   21.29   15.49   2.85   2.67   7.86		z-vvire voice Grade Loop (SL 2) - Zone 3		3	UEP9E	UECS2	33.22					<b> </b>	7.86				<del>                                     </del>
A.F., K.Y. L.A. MS, 8.TN only   Part Vision Grade Prot (Centres () Basic Local Area   UEPSE   UEPYB   1.15   21.29   15.49   2.85   2.67   7.86	LINE	Port Pata				+				-		<b>_</b>	-	-	1	1	<del>                                     </del>
2-Wine Votos Grade Port (Centres Ville Control Speak Cool Anne)   UEPPE   UEPYA   1.15   21.29   15.49   2.55   2.67   7.86						+						<b> </b>	<del>                                     </del>				<del></del>
2-Wire Votos Grade Port (Centres 800 Eternation)Basic Local   UEP9E   UEPYB   1.15   21.29   15.40   2.85   2.67   7.86	, r., r.				UEP9E	UEPYA	1.15	21.29	15.49	2.85	2.67		7.86	1			
Area																	
Avea   UEP9E   UEPYH   1.15   21.29   15.49   2.85   2.67   7.86					UEP9E	UEPYB	1.15	21.29	15.49	2.85	2.67		7.86				
Center/2 Basic Locial Area   UEPRE   UEPV2   1.15   21.29   15.49   2.85   2.67   7.86		Area			UEP9E	UEPYH	1.15	21.29	15.49	2.85	2.67		7.86				
Term - Basic Local Area		Center)2 Basic Local Area			UEP9E	UEPYM	1.15	21.29	15.49	2.85	2.67		7.86				<u> </u>
Basic Local Area		Term - Basic Local Area			UEP9E	UEPYZ	1.15	21.29	15.49	2.85	2.67		7.86				
Basic Local Area		- Basic Local Area			UEP9E	UEPY9	1.15	21.29	15.49	2.85	2.67		7.86				
2-Wire Voice Grade Port (Centrex 80) termination   UEP9E   UEPOA   1.15   21.29   15.49   2.85   2.67   7.86		Basic Local Area			UEP9E	UEPY2	1.15	21.29	15.49	2.85	2.67		7.86				
2-Wire Voice Grade Port (Centrex 800 termination)	AL, K																<b></b>
2-Wire Voice Grade Port (Centrex with Caller (D1)																	<u> </u>
2-Wire Voice Grade Port (Centrex from diff Serving Wire Center - 800 Service   UEP9E   UEPQZ   1.15   21.29   15.49   2.85   2.67   7.86																	<del></del>
Center 2					UEF9E	UEPQH	1.15	21.29	15.49	2.00	2.07	1	7.00				<del>                                     </del>
2-Wire Voice Grade Port, Diff Serving Wire Center - 800 Service   UEP9E   UEPQZ   1.15   21.29   15.49   2.85   2.67   7.86					UEP9E	UEPOM	1.15	21.29	15.49	2.85	2.67		7.86				1
2-Wire Voice Grade Port Terminated on 800 Service Term		2-Wire Voice Grade Port, Diff Serving Wire Center - 800 Service															
2-Wire Voice Grade Port Terminated on 800 Service Term		2-Wire Voice Grade Port terminated in on Megalink or equivalent															
Centrex Intercom Funtionality, per port   UEP9E   URECS   0.8873     7.86		2-Wire Voice Grade Port Terminated on 800 Service Term			UEP9E	UEPQ2	1.15	21.29	15.49	2.85	2.67		7.86				
Centrex Intercom Funtionality, per port   UEP9E   URECS   0.8873     7.86												ļ					<b>—</b>
Local Number Portability   Local Number Portab	Local				LIEDOE	LIDECS	0.0070					-	7.00				<del></del>
Local Number Portability (1 per port)	l ocal				OLFSE	UKEUS	0.0073						1.80				<del></del>
Features	Local		1		UFP9F	LNPCC	0.35					<u> </u>	7.86	<del> </del>			
All Standard Features Offered, per port	Featu		1				0.00						7.00	1			
All Select Features Offered, per port   UEP9E   UEPVS   0.00   405.66     7.86	1 2 3 1 1				UEP9E	UEPVF	0.00						7.86		1	1	
NARS   Unbundled Network Access Register - Combination   UEP9E   UARCX   0.00		All Select Features Offered, per port						405.66									
Unbundled Network Access Register - Combination					UEP9E	UEPVC	0.00						7.86				1
Unbundled Network Access Register - Indial   UEP9E   UAR1X   0.00   0.	NARS				LIEBAE												<b>—</b>
Unbundled Network Access Register - Outdial												<u> </u>		<b> </b>	-	-	<del>                                     </del>
Miscellaneous Terminations										-		<b> </b>	<del>                                     </del>				<del></del>
2-Wire Trunk Side	Misce				OLFSE	UARUA	0.00	0.00	0.00								<del></del>
Trunk Side Terminations, each						1											<del>                                     </del>
4-Wire Digital (1.544 Megabits)         LEP9E         M1HD1         74.77         164.86         77.74         60.69         3.86         7.86           DS0 Channel Activated Per Channel         UEP9E         M1HDO         0.00         15.09         7.86         7.86	2				UEP9E	CEND6	10.51	92.18	15.82	52.16	5.30		7.86	1			
DS1 Circuit Terminations, each   UEP9E   M1HD1   74.77   164.86   77.74   60.69   3.86   7.86	4-Wir											İ.,					
		DS1 Circuit Terminations, each							77.74	60.69	3.86						
					UEP9E	M1HDO	0.00	15.09			_		7.86				

UNBU	JNDLE	NETWORK ELEMENTS - Kentucky												А	ttachment: 2		Exhibit: B
CATE GORY			Interi m	Zone	BCS	USOC			RATES(\$)				Svc Order Submitted Manually per LSR	Incremental Charge - Manual Svc Order vs. Electronic- 1st	Incremental Charge -	Incremental Charge -	Incremental Charge - Manual Svc Order vs. Electronic- Disc Add'l
							Rec	Nonrec		Nonrecurring					RATES (\$)		T
		Interoffice Channel Facilities Termination			UEP9E	MIGBC	29.11	First	Add'l	First	Add'l	SOMEC		SOMAN	SOMAN	SOMAN	SOMAN
					UEP9E UEP9E	MIGBM	0.01						7.86 7.86				
		Interoffice Channel mileage, per mile or fraction of mile  Activations (DS0) Centrex Loops on Channelized DS1 Service			UEP9E	IVIIGBIVI	0.01						7.80				
		nnel Bank Feature Activations	e														1
		Feature Activation on D-4 Channel Bank Centrex Loop Slot			UEP9E	1PQWS	0.62						7.86				
		realure Activation on 5-4 Channel Bank Centrex Loop Glot			OLI SL	II QVVO	0.02						7.00				<del> </del>
		Feature Activation on D-4 Channel Bank FX line Side Loop Slot			UEP9E	1PQW6	0.62						7.86				
		Feature Activation on D-4 Channel Bank FX Trunk Side Loop			02. 02	4.1.5	0.02						7.00				1
		Slot			UEP9E	1PQW7	0.62						7.86				
		Feature Activation on D-4 Channel Bank Centrex Loop Slot -															
		Different Wire Center			UEP9E	1PQWP	0.62						7.86				
							1			1							1
		Feature Activation on D-4 Channel Bank Private Line Loop Slot	L		UEP9E	1PQWV	0.62			<u> </u>			7.86		<u> </u>	<u> </u>	
		Feature Activation on D-4 Channel Bank Tjie Line/Trunk Loop			1						-						
		Slot			UEP9E	1PQWQ	0.62						7.86				
		Feature Activation on D-4 Channel Bank WATS Loop Slot			UEP9E	1PQWA	0.62						7.86				
		curring Charges (NRC) Associated with UNE-P Centrex															
		NRC Conversion Currently Combined Switch-As-Is with allowed															
		changes, per port			UEP9E	USAC2		0.102	0.102				7.86				
		Conversion of Existing Centrex Common Block, each			UEP9E	USACN		18.95	8.32								
		New Centrex Standard Common Block			UEP9E	M1ACS	0.00	669.80	78.32	111.05	13.27		7.86				
		New Centrex Customized Common Block			UEP9E	M1ACC	0.00	669.80	78.32	111.05	13.27		7.86				
		NAR Establishment Charge, Per Occasion			UEP9E	URECA	0.00	72.75					7.86				
	LINE D	CENTREX - DCO - Valid in AL, KY, LA, MS, & TN)															
		VG Loop/2-Wire Voice Grade Port (Centrex) Combo		-						1							
	z-wire	vo Loop/2-wife voice Grade Port (Centrex) Combo								-					-	-	<del> </del>
	LINE DO	ort/Loop Combination Rates (Non-Design)					+										
		2-Wire VG Loop/2-Wire Voice Grade Port (Centrex) Port Combo -															1
		Non-Design		1	UEP93		10.79										
		2-Wire VG Loop/2-Wire Voice Grade Port (Centrex)Port Combo -			02. 00		10.10										
		Non-Design		2	UEP93		15.52										
		2-Wire VG Loop/2-Wire Voice Grade Port (Centrex)Port Combo -															
		Non-Design		3	UEP93		31.74										
		•															
	UNE Po	ort/Loop Combination Rates (Design)															
		2-Wire VG Loop/2-Wire Voice Grade Port (Centrex) Port Combo -															
		Design		1	UEP93		13.82										1
_		2-Wire VG Loop/2-Wire Voice Grade Port (Centrex)Port Combo -	1		l	1									_	_	
		Design		2	UEP93		18.60										
		2-Wire VG Loop/2-Wire Voice Grade Port (Centrex)Port Combo -	l	_	LIEBOO										1	1	
	1	Design	<b>!</b>	3	UEP93		34.37			ļ					-	-	<b></b>
	LINIT :	nan Data	<b> </b>		<b> </b>		<del>                                     </del>			ļ					<b>!</b>	<b>!</b>	<del> </del>
		oop Rate	<del>                                     </del>	1	UEP93	UECS1	9.64			<del>                                     </del>		1			<del>                                     </del>	<del>                                     </del>	<del>                                     </del>
		2-Wire Voice Grade Loop (SL 1) - Zone 1 2-Wire Voice Grade Loop (SL 1) - Zone 2	1	2	UEP93	UECS1	14.37			<del> </del>		-			<del> </del>	<del> </del>	1
		2-Wire Voice Grade Loop (SL 1) - Zone 2 2-Wire Voice Grade Loop (SL 1) - Zone 3	<del>                                     </del>	3	UEP93	UECS1	30.59			<del>                                     </del>					1	<del> </del>	+
		2 11.10 13.00 Grado Loop (GE 1) - 20116 G			02.100	02001	30.39								t	t	+
		2-Wire Voice Grade Loop (SL 2) - Zone 1	1	1	UEP93	UECS2	12.67			<del> </del>					<u> </u>	<u> </u>	<b>†</b>
		2-Wire Voice Grade Loop (SL 2) - Zone 2		2	UEP93	UECS2	17.45			†					1	1	1
		2-Wire Voice Grade Loop (SL 2) - Zone 3		3	UEP93	UECS2	33.22			†					1	İ	1
															1	1	1
	UNE Po	ort Rate															1
		, LA, MS, & TN only	<u></u>														
		2-Wire Voice Grade Port (Centrex ) Basic Local Area			UEP93	UEPYA	1.15	21.29	15.49	2.85	2.67		7.86				
		2-Wire Voice Grade Port (Centrex 800 termination)Basic Local							<u> </u>								
		Area	1		UEP93	UEPYB	1.15	21.29	15.49	2.85	2.67		7.86		1	I	

<u>UNB</u> L	JNDLE	D NETWORK ELEMENTS - Kentucky												A	ttachment: 2		Exhibit: B
CATE		RATE ELEMENTS	Interi m	Zone	BCS	usoc			RATES(\$)				Submitted Manually	Incremental Charge - Manual Svc Order vs. Electronic- 1st	Incremental Charge - Manual Svc Order vs. Electronic- Add'I	Charge -	Incrementa Charge - Manual Svo Order vs. Electronic- Disc Add'I
							Rec	Nonrec		Nonrecurring		COMEC	COMAN	OSS I	RATES (\$)	COMAN	COMAN
		2-Wire Voice Grade Port (Centrex with Caller ID)1Basic Local						First	Add'l	First	Add'l	SOMEC	SOMAN	SOMAN	SOMAN	SOMAN	SOMAN
		Area			UEP93	UEPYH	1.15	21.29	15.49	2.85	2.67		7.86				
		2-Wire Voice Grade Port (Centrex from diff Serving Wire			02. 00	02	0	21.20	10.10	2.00	2.01		7.00				
		Center)2 Basic Local Area			UEP93	UEPYM	1.15	21.29	15.49	2.85	2.67		7.86				
		2-Wire Voice Grade Port, Diff Serving Wire Center - 800 Service Term - Basic Local Area			UEP93	UEPYZ	1.15	21.29	15.49	2.85	2.67		7.86				
		2-Wire Voice Grade Port terminated in on Megalink or equivalent															
		- Basic Local Area			UEP93	UEPY9	1.15	21.29	15.49	2.85	2.67		7.86				<u> </u>
		2-Wire Voice Grade Port Terminated on 800 Service Term -			UEP93	UEPY2	1.15	21.29	15.49	2.85	2.67		7.86				
		Basic Local Area 2-Wire Voice Grade Port (Centrex )			UEP93	UEPYZ	1.15	21.29	15.49	2.85	2.67		7.86		-	-	+
		2-Wire Voice Grade Port (Centrex )  2-Wire Voice Grade Port (Centrex 800 termination)			UEP93	UEPQB	1.15	21.29	15.49	2.85	2.67		7.86				-
		2-Wire Voice Grade Port (Centrex with Caller ID)1			UEP93	UEPQH	1.15	21.29	15.49	2.85	2.67		7.86				
		2-Wire Voice Grade Port (Centrex from diff Serving Wire Center)2			UEP93	UEPQM	1.15	21.29	15.49	2.85	2.67		7.86				
		2-Wire Voice Grade Port, Diff Serving Wire Center - 800 Service															
		Term			UEP93	UEPQZ	1.15	21.29	15.49	2.85	2.67		7.86				
		2-Wire Voice Grade Port terminated in on Megalink or equivalent			UEP93	UEPQ9	1.15	21.29	15.49	2.85	2.67		7.86				
		2-Wire Voice Grade Port Terminated on 800 Service Term			UEP93	UEPQ2	1.15	21.29	15.49	2.85	2.67		7.86				
		witching															
		Centrex Intercom Funtionality, per port			UEP93	URECS	0.8873						7.86				<u> </u>
		lumber Portability Local Number Portability (1 per port)			UEP93	LNCCC	0.35								-	-	<u> </u>
	Feature				UEF93	LINCCC	0.33										<del>                                     </del>
		All Standard Features Offered, per port			UEP93	UEPVF	0.00						7.86				1
		All Centrex Control Features Offered, per port			UEP93	UEPVC	0.00						7.86				
	NARS																
		Unbundled Network Access Register - Combination			UEP93 UEP93	UARCX UAR1X	0.00	0.00	0.00								ļ
		Unbundled Network Access Register - Indial Unbundled Network Access Register - Outdial			UEP93	UAROX	0.00	0.00	0.00								<del> </del>
		aneous Terminations			OLF 93	UAROX	0.00	0.00	0.00						1	1	
		Trunk Side															
		Trunk Side Terminations, each			UEP93	CEND6	10.51	92.18	15.82	52.16	5.30		7.86				
	4-Wire	Digital (1.544 Megabits)															
		DS1 Circuit Terminations, each			UEP93	M1HD1	74.77	164.86	77.74	60.69	3.86		7.86				
		DS0 Channels Activated, Per Channel			UEP93	M1HDO	0.00	15.09					7.86				
		rice Channel Mileage - 2-Wire			UEP93	MIGBC	29.11						7.86				<del> </del>
		Interoffice Channel mileage, per mile or fraction of mile			UEP93	MIGBM	0.01						7.86				
		Activations (DS0) Centrex Loops on Channelized DS1 Service	e				0.01						7.00				
		nnel Bank Feature Activations			<u> </u>												
		Feature Activation on D-4 Channel Bank Centrex Loop Slot			UEP93	1PQWS	0.62				_		7.86				
		Feature Activation on D-4 Channel Bank FX Line Side Loop Slot			UEP93	1PQW6	0.62						7.86				
		Feature Activation on D-4 Channel Bank FX Trunk Side Loop Slot			UEP93	1PQW7	0.62						7.86	-			
		Feature Activation on D-4 Channel Bank Centrex Loop Slot - Different Wire Center			UEP93	1PQWP	0.62						7.86				
		Feature Activation on D-4 Channel Bank Private Line Loop Slot			UEP93	1PQWV	0.62						7.86				
	1	Feature Activation on D-4 Channel Bank Tie Line/Trunk Loop													1	1	1
	<u> </u>	Slot			UEP93	1PQWQ	0.62					<u> </u>	7.86		<u> </u>	<u> </u>	
		Feature Activation on D-4 Channel Bank WATS Loop Slot			UEP93	1PQWA	0.62		•		•		7.86				
	Non-Re	ecurring Charges (NRC) Associated with UNE-P Centrex				1									1	1	<b> </b>
		NRC Conversion Currently Combined Switch-As-Is with allowed changes, per port			UEP93	USAC2		0.102	0.102				7.86				

UNBL	JNDLED	NETWORK ELEMENTS - Kentucky												Α	ttachment: 2		Exhibit: B
CATE	NOTES	RATE ELEMENTS	Interi m	Zone	BCS	USOC		1.Δ1 E 3(ψ)					Submitted Manually	Charge - Manual Svc Order vs.	Charge - Manual Svc Order vs.	Electronic-	Charge - Manual Svc Order vs.
							Rec	ec Nonrecurring Nonrecurring Disconnect									
								First	Add'l	First	Add'l	SOMEC	SOMAN	SOMAN	SOMAN	SOMAN	SOMAN
		Conversion of Existing Centrex Common Block, each			UEP93	USACN		18.95	8.32				7.86				
		New Centrex Standard Common Block			UEP93	M1ACS	0.00	669.80	78.32	111.05	13.27		7.86				
		New Centrex Customized Common Block			UEP93	M1ACC	0.00	669.80	78.32	111.05	13.27		7.86				
		NAR Establishment Charge, Per Occasion			UEP93	URECA	0.00	72.75					7.86				
	Note 1 -	Required Port for Centrex Control in 1AESS, 5ESS & EWSD									•						
		- Requres Interoffice Channel Mileage															
	Note 3 -	Requires Specific Customer Premises Equipment				·			•		•						

# ATTACHMENT 3 NETWORK INTERCONNECTION

### TABLE OF CONTENTS

1.	GENERAL	
2.	DEFINITIONS: (FOR THE PURPOSE OF THIS ATTACHMENT)	3
3.	NETWORK INTERCONNECTION	4
4.	INTERCONNECTION TRUNK GROUP ARCHITECTURES	6
5.	NETWORK DESIGN AND MANAGEMENT FOR INTERCONNECTIO	N13
6.	LOCAL DIALING PARITY	16
7.	INTERCONNECTION COMPENSATION	16
8.	FRAME RELAY SERVICE INTERCONNECTION	22
9.	OPERATIONAL SUPPORT SYSTEMS (OSS)	25
Ra	ites	Exhibit A
Ba	sic Architecture	Exhibit B
Or	ne Way Architecture	Exhibit C
Tv	vo Way Architecture	Exhibit D
Su	pergroup Architecture	Exhibit E

#### NETWORK INTERCONNECTION

#### 1. GENERAL

- 1.1 The Parties shall provide interconnection with each other's networks for the transmission and routing of telephone exchange service (Local Traffic), ISP-bound Traffic, and exchange access (Switched Access Traffic) on the following terms:
- 2. DEFINITIONS: (FOR THE PURPOSE OF THIS ATTACHMENT)
- 2.1 For purposes of this attachment only, the following terms shall have the definitions set forth below:
- 2.1.1 **Call Termination** has the meaning set forth for "termination" in 47CFR § 51.701(d).
- 2.1.2 **Call Transport** has the meaning set forth for "transport" in 47 CFR § 51.701(c).
- 2.1.3 **Call Transport and Termination** is used collectively to mean the switching and transport functions from the Interconnection Point to the last point of switching.
- 2.1.4 **Common (Shared) Transport** is defined as the transport of the originating Party's traffic by the terminating Party over the terminating Party's common (shared) facilities between (1) the terminating Party's tandem switch and end office switch, (2) between the terminating Party's tandem switches, and/or (3) between the terminating Party's host and remote end office switches. All switches referred herein must be entered into the Local Exchange Routing Guide ("LERG").
- 2.1.5 **Dedicated Interoffice Facility** is defined as a switch transport facility between a Party's Serving Wire Center and the first point of switching within the LATA on the other Party's network.
- 2.1.6 **End Office Switching** is defined as the function that establishes a communications path between the trunk side and line side of the End Office switch.
- 2.1.7 **Fiber Meet** is an interconnection arrangement whereby the Parties physically interconnect their networks via an optical fiber interface at which one Party's facilities, provisioning, and maintenance responsibility begins and the other Party's responsibility ends.
- 2.1.8 **Interconnection Point ("IP")** is the physical telecommunications equipment interface that interconnects the networks of BellSouth and Louisville Telephone.
- 2.1.9 **ISP-bound Traffic** is as defined in Section 7 of this Attachment.

- 2.1.10 **Local Channel** is defined as a switched transport facility between a Party's Interconnection Point and the IP's Serving Wire Center.
- 2.1.11 **Local Traffic** is as defined in Section 7 of this Attachment.
- 2.1.12 **Serving Wire Center** is defined as the wire center owned by one Party from which the other Party would normally obtain dial tone for its IP.
- 2.1.13 **Tandem Switching** is defined as the function that establishes a communications path between two switching offices through a third switching office through the provision of trunk side to trunk side switching.
- 2.1.14 **Transit Traffic** is traffic originating on Louisville Telephone's network that is switched and/or transported by BellSouth and delivered to a third party's network, or traffic originating on a third party's network that is switched and/or transported by BellSouth and delivered to Louisville Telephone's network.

#### 3. NETWORK INTERCONNECTION

- 3.1 This Attachment pertains only to the provision of network interconnection where Louisville Telephone owns and provides its switch(es).
- 3.2 Network interconnection may be provided by the Parties at any technically feasible point within BellSouth's network. Requests to BellSouth for interconnection at points other than as set forth in this Attachment may be made through the Bona Fide Request/New Business Request process set out in this Agreement.
- 3.2.1 Each Party is responsible for providing, engineering and maintaining the network on its side of the IP. The IP must be located within BellSouth's serving territory in the LATA in which traffic is originating. The IP determines the point at which the originating Party shall pay the terminating Party for the Call Transport and Termination of Local Traffic and ISP-bound Traffic.
- Pursuant to the provisions of this Attachment, the location of the initial IP in a given LATA shall be established by mutual agreement of the Parties. Subject to the requirements for installing additional IPs, as set forth below, any IPs existing prior to the Effective Date of the Agreement will be accepted as initial IPs and will not require re-grooming. When the Parties mutually agree to utilize two-way interconnection trunk groups for the exchange of Local Traffic and ISP-bound Traffic between each other, the Parties shall mutually agree to the location of IP(s). If the Parties are unable to agree to a mutual initial IP, each Party, as originating Party, shall establish a single IP in the LATA for the delivery of its originated Local Traffic and ISP-bound Traffic to the other Party for Call Transport and Termination by the terminating Party.

When first establishing the interconnection arrangement in each LATA, the location of the IP shall be established by mutual agreement of the Parties. In selecting the IP, both Parties will act in good faith and select the point that is most efficient for both Parties. If the Parties are unable to agree on the location of the IP, each Party will designate IPs for its originated traffic. Additional IP(s) in a LATA may be established by mutual agreement of the Parties. Notwithstanding the foregoing, additional IP(s) in a particular LATA shall be established, at the request of either Party, when the Local Traffic and ISP-bound Traffic exceeds 8.9 million minutes per month for three consecutive months at the proposed location of the additional IP. BellSouth will not request the establishment of an IP where physical or virtual collocation space is not available or where BellSouth fiber connectivity is not available. When the Parties agree to utilize two-way interconnection trunk groups for the exchange of Local Traffic, the Parties must agree to the location of the IP(s).

#### 3.3 Interconnection via Dedicated Facilities

- 3.3.1 Local Channel Facilities. As part of Call Transport and Termination, the originating Party may obtain Local Channel facilities from the terminating Party. The percentage of Local Channel facilities utilized for Local Traffic shall be determined based upon the application of the Percent Local Facility (PLF) Factor on a statewide basis. The charges applied to the percentage of Local Channel facilities used for Local Traffic as determined by the PLF are as set forth in Exhibit A to this Attachment. The remaining percentage of Local Channel facilities shall be billed at BellSouth's applicable access tariff rates.
- 3.3.2 <u>Dedicated Interoffice Facilities.</u> As a part of Call Transport and Termination, the originating Party may obtain Dedicated Interoffice Facilities from the terminating Party. The percentage of Dedicated Interoffice Facilities utilized for Local Traffic shall be determined based upon the application of the Percent Local Facility (PLF) Factor on a statewide basis. The charges applied to the percentage of the Dedicated Interoffice Facilities used for Local Traffic as determined by the PLF are as set forth in Exhibit A to this Attachment. The remaining percentage of the Dedicated Interoffice Facilities shall be billed at BellSouth's applicable access tariff rates.
- 3.3.3 The facilities purchased pursuant to this Section 3 shall be ordered via the Access Service Request ("ASR") process.

#### 3.4 Fiber Meet

3.4.1 If Louisville Telephone elects to interconnect with BellSouth pursuant to a Fiber Meet, Louisville Telephone and BellSouth shall jointly engineer, operate and maintain a Synchronous Optical Network ("SONET") transmission system by which they shall interconnect their transmission and routing of Local Traffic via a Local Channel at either the DS1 or DS3 level. The Parties shall work jointly to

determine the specific transmission system. However, Louisville Telephone's SONET transmission system must be compatible with BellSouth's equipment, and the Data Communications Channel (DCC) must be turned off.

- 3.4.2 Each Party, at its own expense, shall procure, install and maintain the agreed upon SONET transmission system in its network.
- 3.4.3 The Parties shall agree to a Fiber Meet point between the BellSouth Serving Wire Center and the Louisville Telephone Serving Wire Center. The Parties shall deliver their fiber optic facilities to the Fiber Meet point with sufficient spare length to reach the fusion splice point for the Fiber Meet Point. BellSouth shall, at its own expense, provide and maintain the fusion splice point for the Fiber Meet. A building type Common Language Location Identification ("CLLI") code will be established for each Fiber Meet point. All orders for interconnection facilities from the Fiber Meet point shall indicate the Fiber Meet point as the originating point for the facility.
- 3.4.4 Upon verbal request by Louisville Telephone, BellSouth shall allow Louisville Telephone access to the fusion splice point for the Fiber Meet point for maintenance purposes on Louisville Telephone's side of the Fiber Meet point.
- 3.4.5 Neither Party shall charge the other for its Local Channel portion of the Fiber Meet facility used exclusively for Local Traffic. All other appropriate charges will apply. Louisville Telephone shall be billed for a mixed use of the Local Channel as set forth in the appropriate tariff(s) using the PIU/PLF factors supplied by Louisville Telephone. Charges for switched and special access services shall be billed in accordance with the applicable access service tariff.

#### 4. INTERCONNECTION TRUNK GROUP ARCHITECTURES

- 4.1 BellSouth and Louisville Telephone shall establish interconnecting trunk groups and trunk group configurations between networks, including the use of one-way or two-way trunks in accordance with the following provisions set forth in this Agreement. For trunking purposes, traffic will be routed based on the digits dialed by the originating end user and in accordance with the LERG.
- 4.2 Louisville Telephone shall establish an interconnection trunk group(s) to at least one BellSouth access tandem within the LATA for the delivery of Louisville Telephone's originated Local Traffic and for the receipt and delivery of Transit Traffic. To the extent Louisville Telephone desires to deliver Local Traffic and/or Transit Traffic to BellSouth access tandems within the LATA, other than the tandems(s) to which Louisville Telephone has established interconnection trunk groups, Louisville Telephone shall order Multiple Tandem Access, as described in this Attachment, to such other BellSouth access tandems.

- 4.2.1 Notwithstanding the forgoing, Louisville Telephone shall establish an interconnection trunk group(s) to all BellSouth access and local tandems in the LATA where Louisville Telephone has homed (i.e. assigned) its NPA/NXXs. Louisville Telephone shall home its NPA/NXXs on the BellSouth tandems that serve the exchange rate center areas to which the NPA/NXXs are assigned. The specified exchange rate center assigned to each BellSouth tandem is defined in the LERG. Louisville Telephone shall enter its NPA/NXX access and/or local tandem homing arrangements into the LERG.
- 4.3 Switched access traffic will be delivered to and from Interexchange Carriers (IXCs) based on Louisville Telephone's NXX access tandem homing arrangement as specified by Louisville Telephone in the LERG.
- Any Louisville Telephone interconnection request that (1) deviates from the interconnection trunk group architectures as described in this Agreement, (2) affects traffic delivered to Louisville Telephone from a BellSouth switch, and (3) requires special BellSouth switch translations and other network modifications will require Louisville Telephone to submit a Bona Fide Request/New Business Request (BFR/NBR) via the BFR/NBR Process as set forth in this Agreement.
- 4.5 Recurring and non-recurring rates associated with interconnecting trunk groups between BellSouth and Louisville Telephone are set forth in Exhibit A. To the extent a rate associated with the interconnecting trunk group is not set forth in Exhibit A, the rate shall be as set forth in the appropriate BellSouth tariff for switched access services.
- 4.6 For two-way trunk groups that carry only both Parties' Local Traffic, the Parties shall be compensated at 50% of the nonrecurring and recurring rates for dedicated trunks and facilities. Louisville Telephone shall be responsible for ordering and paying for any two-way trunks carrying Transit Traffic.
- 4.7 All trunk groups will be provisioned as Signaling System 7 (SS7) capable where technically feasible. If SS7 is not technically feasible multi-frequency (MF) protocol signaling shall be used.
- 4.8 In cases where Louisville Telephone is also an IXC, the IXC's Feature Group D (FG D) trunk group(s) must remain separate from the local interconnection trunk group(s).
- 4.9 Each Party shall order interconnection trunks and trunk group including trunk and trunk group augmentations via the ASR process. A Firm Order Confirmation (FOC) shall be returned to the ordering Party, after receipt of a valid, error free ASR, within the timeframes set forth in each state's applicable Performance Measures. Notwithstanding the foregoing, blocking situations and projects shall be managed through BellSouth's Local Interconnection Switching Center (LISC) Project Management Group and Louisville Telephone's equivalent trunking group,

and FOCs for such orders shall be returned in the timeframes applicable to the project. A project is defined as (1) a new trunk group or (2) a request for more than 96 trunks on a single or multiple group(s) in a given BellSouth local calling area.

## 4.10 Interconnection Trunk Groups for Exchange of Local Traffic and Transit Traffic

Upon mutual agreement of the Parties in a joint planning meeting, the Parties' shall exchange Local Traffic on two-way interconnection trunk group(s) with the quantity of trunks being mutually determined and the provisioning being jointly coordinated. Furthermore, the Parties shall agree upon the IP(s) for two-way interconnection trunk groups transporting both Parties' Local Traffic. Louisville Telephone shall order such two-way trunks via the Access Service Request (ASR) process. BellSouth will use the Trunk Group Service Request (TGSR) to request changes in trunking. Furthermore, the Parties shall jointly review trunk performance and forecasts on a periodic basis. The Parties' use of two-way interconnection trunk groups for the transport of Local Traffic between the Parties does not preclude either Party from establishing additional one-way interconnection trunks for the delivery of its originated Local Traffic to the other Party.

#### 4.10.1 **BellSouth Access Tandem Interconnection**

BellSouth access tandem interconnection at a single access tandem provides access to those end offices subtending that access tandem ("Intratandem Access"). Access tandem interconnection is available for any of the following access tandem architectures

#### 4.10.1.1 **Basic Architecture**

In the basic architecture, Louisville Telephone's originating Local Traffic and originating and terminating Transit Traffic is transported on a single two-way trunk group between Louisville Telephone and BellSouth access tandem(s) within a LATA to provide Intratandem Access. This trunk group carries Transit Traffic between Louisville Telephone and Independent Companies, Interexchange Carriers, other CLECs, CMRS providers that have a Meet Point Billing arrangement with BellSouth, and other network providers with which Louisville Telephone desires to exchange traffic. This trunk group also carries Louisville Telephone originated Transit Traffic transiting a single BellSouth access tandem destined to third party tandems such as an Independent Company tandem or other CLEC tandem. BellSouth originated Local Traffic is transported on a separate single one-way trunk group terminating to Louisville Telephone. Other trunk groups for operator services, directory assistance, emergency services and intercept must be established pursuant to the applicable BellSouth tariff if service is requested. The LERG contains current routing and tandem serving arrangements. The basic Architecture is illustrated in Exhibit B.

#### 4.10.1.2 **One-Way Trunk Group Architecture**

In one-way trunk group architecture, the Parties interconnect using three separate trunk groups. A one-way trunk group provides Intratandem Access for Louisville Telephone-originated Local Traffic destined for BellSouth end-users. A second one-way trunk group carries BellSouth-originated Local Traffic destined for Louisville Telephone end-users. A two-way trunk group provides Intratandem Access for Louisville Telephone's originating and terminating Transit Traffic. This trunk group carries Transit Traffic between Louisville Telephone and Independent Companies, Interexchange Carriers, other CLECs, CMRS providers that have a Meet Point Billing arrangement with BellSouth, and other network providers with which Louisville Telephone desires to exchange traffic. This trunk group also carries Louisville Telephone originated Transit Traffic transiting a single BellSouth access tandem destined to third party tandems such as an Independent Company tandem or other CLEC tandem. BellSouth originated Local Traffic is transported on a separate single one-way trunk group terminating to Louisville Telephone. Other trunk groups for operator services, directory assistance, emergency services and intercept must be established pursuant to the applicable BellSouth tariff if service is requested. The LERG contains current routing and tandem serving arrangements. The one-way trunk group architecture is illustrated in Exhibit C.

#### 4.10.1.3 **Two-Way Trunk Group Architecture**

Upon agreement of the Parties as set forth in Section 0 above, the two-way trunk group Architecture establishes one two-way trunk group to provide Intratandem Access for the exchange of Local Traffic between Louisville Telephone and BellSouth. In addition, a separate two-way transit trunk group must be established for Louisville Telephone's originating and terminating Transit Traffic. This trunk group carries Transit Traffic between Louisville Telephone and Independent Companies, Interexchange Carriers, other CLECs, CMRS providers that have a Meet Point Billing arrangement with BellSouth, and other network providers with which Louisville Telephone desires to exchange traffic. This trunk group also carries Louisville Telephone originated Transit Traffic transiting a single BellSouth access tandem destined to third party tandems such as an Independent Company tandem or other CLEC tandem. BellSouth originated traffic may, in order to prevent or remedy traffic blocking situations, be transported on a separate single one-way trunk group terminating to Louisville Telephone. However, where Louisville Telephone is responsive in a timely manner to BellSouth's transport needs for its originated traffic, BellSouth originating traffic will be placed on the two-way Local Traffic trunk group. Other trunk groups for operator services, directory assistance, emergency services and intercept must be established pursuant to the applicable BellSouth tariff if service is requested. The LERG contains current routing and tandem serving arrangements. The two-way trunk group architecture is illustrated in Exhibit D.

#### 4.10.1.4 **Supergroup Architecture**

Upon agreement of the Parties as set forth in Section 0 above, the Parties may establish a supergroup architecture. In the supergroup architecture, the Parties' Local Traffic and Louisville Telephone's Transit Traffic are exchanged on a single two-way trunk group between Louisville Telephone and BellSouth to provide Intratandem Access to Louisville Telephone. This trunk group carries Transit Traffic between Louisville Telephone and Independent Companies, Interexchange Carriers, other CLECs, CMRS providers that have a Meet Point Billing arrangement with BellSouth, and other network providers with which Louisville Telephone desires to exchange traffic. This trunk group also carries Louisville Telephone originated Transit Traffic transiting a single BellSouth access tandem destined to third party tandems such as an Independent Company tandem or other CLEC tandem. BellSouth originated traffic may, in order to prevent or remedy traffic blocking situations, be transported on a separate single one-way trunk group terminating to Louisville Telephone. However, where Louisville Telephone is responsive in a timely manner to BellSouth's transport needs for its originated traffic, BellSouth originating traffic will be placed on the Supergroup. Other trunk groups for operator services, directory assistance, emergency services and intercept must be established pursuant to the applicable BellSouth tariff if service is requested. The LERG contains current routing and tandem serving arrangements. The supergroup architecture is illustrated in Exhibit E.

#### 4.10.1.5 Multiple Tandem Access Interconnection

- 4.10.1.5.1 Where Louisville Telephone does not choose access tandem interconnection at every BellSouth access tandem within a LATA, Louisville Telephone may utilize BellSouth's multiple tandem access interconnection (MTA). To utilize MTA Louisville Telephone must establish an interconnection trunk group(s) at a BellSouth access tandem through multiple BellSouth access tandems within the LATA as required. BellSouth will route Louisville Telephone's originated Local Traffic for LATA wide transport and termination. Louisville Telephone must also establish an interconnection trunk group(s) at all BellSouth access tandems where Louisville Telephone NXXs are homed as described in Section 4.2.1 above. If Louisville Telephone does not have NXXs homed at any particular BellSouth access tandem within a LATA and elects not to establish an interconnection trunk group(s) at such BellSouth access tandem, Louisville Telephone can order MTA in each BellSouth access tandem within the LATA where it does have an interconnection trunk group(s) and BellSouth will terminate Louisville Telephone's Local Traffic to end-users served through those BellSouth access tandems where Louisville Telephone does not have an interconnection trunk group(s). MTA shall be provisioned in accordance with BellSouth's Ordering Guidelines.
- 4.10.1.5.2 Louisville Telephone may also utilize MTA to route its originated Transit Traffic; provided, however, that MTA may not be utilized to route switched access traffic that transits the BellSouth network to an Interexchange Carrier (IXC). Switched access traffic originated by or terminated to Louisville Telephone will be delivered

- to and from IXCs based on Louisville Telephone's NXX access tandem homing arrangement as specified by Louisville Telephone in the LERG.
- 4.10.1.5.3 Compensation for MTA shall be at the applicable tandem switching and transport charges specified in Exhibit A to this Attachment and shall be billed in addition to any Call Transport and Termination charges.
- 4.10.1.5.4 To the extent Louisville Telephone does not purchase MTA in a LATA served by multiple access tandems, Louisville Telephone must establish an interconnection trunk group(s) to every access tandem in the LATA to serve the entire LATA. To the extent Louisville Telephone routes its traffic in such a way that utilizes BellSouth's MTA service without properly ordering MTA, Louisville Telephone shall pay BellSouth the associated MTA charges.

#### 4.10.2 **Local Tandem Interconnection**

- 4.10.2.1 Local Tandem Interconnection arrangement allows Louisville Telephone to establish an interconnection trunk group(s) at BellSouth local tandems for: (1) the delivery of Louisville Telephone-originated Local Traffic transported and terminated by BellSouth to BellSouth end offices served by those BellSouth local tandems, and (2) for local Transit Traffic transported by BellSouth for third party network providers who have also established an interconnection trunk group(s) at those BellSouth local tandems.
- 4.10.2.2 When a specified local calling area is served by more than one BellSouth local tandem, Louisville Telephone must designate a "home" local tandem for each of its assigned NPA/NXXs and establish trunk connections to such local tandems. Additionally, Louisville Telephone may choose to establish an interconnection trunk group(s) at the BellSouth local tandems where it has no codes homing but is not required to do so. Louisville Telephone may deliver Local Traffic to a "home" BellSouth local tandem that is destined for other BellSouth or third party network provider end offices subtending other BellSouth local tandems in the same local calling area where Louisville Telephone does not choose to establish an interconnection trunk group(s). It is Louisville Telephone's responsibility to enter its own NPA/NXX local tandem homing arrangements into the LERG either directly or via a vendor in order for other third party network providers to determine appropriate traffic routing to Louisville Telephone's codes. Likewise, Louisville Telephone shall obtain its routing information from the LERG.
- 4.10.2.3 Notwithstanding establishing an interconnection trunk group(s) to BellSouth's local tandems, Louisville Telephone must also establish an interconnection trunk group(s) to BellSouth access tandems within the LATA on which Louisville Telephone has NPA/NXXs homed for the delivery of Interexchange Carrier Switched Access (SWA) and toll traffic, and traffic to Type 2A CMRS connections located at the access tandems. BellSouth shall not switch SWA traffic through more than one BellSouth access tandem. SWA, Type 2A CMRS or toll

traffic routed to the local tandem in error will not be backhauled to the BellSouth access tandem for completion. (Type 2A CMRS interconnection is defined in BellSouth's A35 General Subscriber Services Tariff).

4.10.2.4 BellSouth's provisioning of Local Tandem Interconnection assumes that Louisville Telephone has executed the necessary local interconnection agreements with the other third party network providers subtending those local tandems as required by the Act.

#### 4.10.3 **Direct End Office-to-End Office Interconnection**

- 4.10.3.1 Direct End Office-to-End Office one-way or two-way interconnection trunk groups allow for the delivery of a Party's originating Local Traffic and ISP-bound Traffic to the terminating Party on a direct end office-to-end office basis.
- 4.10.3.2 The Parties shall utilize direct end office-to-end office trunk groups under any one of the following conditions:
- 4.10.3.2.1 Tandem Exhaust If a tandem through which the Parties are interconnected is unable to, or is forecasted to be unable to support additional traffic loads for any period of time, the Parties will mutually agree on an end office trunking plan that will alleviate the tandem capacity shortage and ensure completion of traffic between Louisville Telephone and BellSouth.
- 4.10.3.2.2 Traffic Volume –To the extent either Party has the capability to measure the amount of traffic between Louisville Telephone's switch and a BellSouth end office and where such traffic exceeds or is forecasted to exceed a single DS1 of traffic per month, then the Parties shall install and retain direct end office trunking sufficient to handle such traffic volumes. Either Party will install additional capacity between such points when overflow traffic exceeds or is forecasted to exceed a single DS1 of traffic per month. In the case of one-way trunking, additional trunking shall only be required by the Party whose trunking has achieved the preceding usage threshold.
- 4.10.3.2.3 Mutual Agreement The Parties may install direct end office trunking upon mutual agreement in the absence of conditions (1) or (2) above.

#### 4.10.4 Transit Traffic Trunk Group

Transit Traffic trunks can either be two-way trunks or two one-way trunks ordered by Louisville Telephone to deliver and receive Transit Traffic. Establishing Transit Traffic trunks at BellSouth access and local tandems provides intratandem access to the third parties also interconnected at those tandems.

#### 4.10.4.1 **Toll Free Traffic**

- 4.10.4.1.1 If Louisville Telephone chooses BellSouth to perform the Service Switching Point ("SSP") Function (i.e., handle Toll Free database queries) from BellSouth's switches, all Louisville Telephone originating Toll Free traffic will be routed over the Transit Traffic Trunk Group and shall be delivered using GR-394 format. Carrier Code "0110" and Circuit Code (to be determined for each LATA) shall be used for all such calls.
- 4.10.4.1.2 Louisville Telephone may choose to perform its own Toll Free database queries from its switch. In such cases, Louisville Telephone will determine the nature (local/intraLATA/interLATA) of the Toll Free call (local/IntraLATA/InterLATA) based on the response from the database. If the call is a BellSouth local or intraLATA Toll Free call, Louisville Telephone will route the post-query local or IntraLATA converted ten-digit local number to BellSouth over the local or intraLATA trunk group. If the call is a third party (ICO, IXC, CMRS or other CLEC) local or intraLATA Toll Free call, Louisville Telephone will route the postquery local or intraLATA converted ten-digit local number to BellSouth over the Transit Traffic Trunk Group and Louisville Telephone shall provide to BellSouth a Toll Free billing record when appropriate. If the query reveals the call is an interLATA Toll Free call, Louisville Telephone will route the post-query interLATA Toll Free call (1) directly from its switch for carriers interconnected with its network or (2) over the Transit Traffic Trunk Group to carriers that are not directly connected to Louisville Telephone's network but that are connected to BellSouth's access tandem.
- 4.10.5 All post-query Toll Free calls for which Louisville Telephone performs the SSP function, if delivered to BellSouth, shall be delivered using GR-394 format for calls destined to IXCs, and GR-317 format for calls destined to end offices that directly subtend a BellSouth access tandem within the LATA.

#### 5. NETWORK DESIGN AND MANAGEMENT FOR INTERCONNECTION

- 5.1 <u>Network Management and Changes</u>. The Parties will exchange toll-free maintenance contact numbers and escalation procedures. The Parties will provide public notice of network changes in accordance with applicable federal and state rules and regulations.
- Interconnection Technical Standards. The interconnection of all networks will be based upon accepted industry/national guidelines for transmission standards and traffic blocking criteria. Interconnecting facilities shall conform, at a minimum, to the telecommunications industry standard of DS-1 pursuant to Telcordia Standard No. TR-NWT-00499. Where Louisville Telephone chooses to utilize Signaling System 7 signaling, also known as Common Channel Signaling ("SS7"), SS7 connectivity is required between the Louisville Telephone switch and the BellSouth Signaling Transfer Point ("STP"). BellSouth will provide SS7 signaling using Common Channel Signaling Access Capability in accordance with the technical specifications set forth in the BellSouth Guidelines to Technical

Publication, TR-TSV-000905. Facilities of each Party shall provide the necessary on-hook, off-hook answer and disconnect supervision and shall provide calling number ID (Calling Party Number) when technically feasible.

- Ouality of Interconnection. The local interconnection for the transmission and routing of telephone exchange service and exchange access that each Party provides to each other will be at least equal in quality to what it provides to itself and any subsidiary or affiliate, where technically feasible, or to any other Party to which each Party provides local interconnection.
- Network Management Controls. Both Parties will work cooperatively to apply sound network management principles by invoking appropriate network management controls (e.g., call gapping) to alleviate or prevent network congestion.
- SS7 Signaling. Both Parties will utilize LEC-to-LEC SS7 Signaling, where available, in conjunction with all traffic in order to enable full interoperability of CLASS features and functions except for call return. All SS7 signaling parameters will be provided, including but not limited to automatic number identification ("ANI"), originating line information ("OLI") calling company category and charge number. All privacy indicators will be honored, and the Parties will exchange Transactional Capabilities Application Part ("TCAP") messages to facilitate full interoperability of SS7-based features between the respective networks. Neither Party shall alter the SS7 parameters, or be a party to altering such parameters, or knowingly pass SS7 parameters that have been altered in order to circumvent appropriate interconnection charges.
- Signaling Call Information. BellSouth and Louisville Telephone will send and receive 10 digits for Local Traffic. Additionally, BellSouth and Louisville Telephone will exchange the proper call information, i.e. originated call company number and destination call company number, CIC, and OZZ, including all proper translations for routing between networks and any information necessary for billing.

#### 5.7 Forecasting for Trunk Provisioning

- 5.7.1 Within six (6) months after execution of this Agreement, Louisville Telephone shall provide an initial interconnection trunk group forecast for each LATA in which it plans to provide service within BellSouth's region. Upon receipt of Louisville Telephone's forecast, the Parties shall conduct a joint planning meeting to develop a joint interconnection trunk group forecast. Each forecast provided under this Section shall be deemed "Confidential Information" under the General Terms and Conditions of this Agreement.
- 5.7.1.1 At a minimum, the forecast shall include the projected quantity of Transit Trunks, Louisville Telephone-to-BellSouth one-way trunks ("Louisville Telephone

Trunks"), BellSouth-to-Louisville Telephone one-way trunks ("Reciprocal Trunks") and/or two-way interconnection trunks, if the Parties have agreed to interconnect using two-way trunking to transport the Parties' Local Traffic and IntraLATA Toll Traffic. The quantities shall be projected for a minimum of six months and shall include an estimate of the current year plus the next two years total forecasted quantities. The Parties shall mutually develop Reciprocal Trunk and/or two-way interconnection trunk forecast quantities.

- All forecasts shall include, at a minimum, Access Carrier Terminal Location ("ACTL"), trunk group type (local/intraLATA toll, Transit, Operator Services, 911, etc.), A location/Z location (CLLI codes for Louisville Telephone location and BellSouth location where the trunks shall terminate), interface type (e.g., DS1), Direction of Signaling, Trunk Group Number, if known, (commonly referred to as the 2-6 code) and forecasted trunks in service each year (cumulative).
- 5.7.2 Once initial interconnection trunk forecasts have been developed, Louisville Telephone shall continue to provide interconnection trunk forecasts on a semiannual basis or at otherwise mutually agreeable intervals. Louisville Telephone shall use its best efforts to make the forecasts as accurate as possible based on reasonable engineering criteria. The Parties shall continue to develop Reciprocal Trunk and/or two-way interconnection trunk forecasts as described in Section 5.7.1.1.
- 5.7.3 The submitting and development of interconnection trunk forecasts shall not replace the ordering process for local interconnection trunks. Each Party shall exercise its best efforts to provide the quantity of interconnection trunks mutually forecasted. However, the provision of the forecasted quantity of interconnection trunks is subject to trunk terminations and facility capacity existing at the time the trunk order is submitted. Furthermore, the receipt and development of trunk forecasts does not imply any liability for failure to perform if capacity (trunk terminations or facilities) is not available for use at the forecasted time.

#### 5.8 Trunk Utilization

BellSouth and Louisville Telephone shall monitor traffic on each interconnection trunk group that is ordered and installed. The Parties agree that within 180 days of the installation of a trunk or trunks, the trunks will be utilized at 60 percent (60%) of the time consistent busy hour utilization level. The Parties agree that within 365 days of the installation of a trunk or trunks, the trunks will be utilized at eighty percent (80%) of the time consistent busy hour utilization level. Any trunk or trunks not meeting the minimum thresholds set forth in this Section are defined as "Under-utilized" trunks. BellSouth may disconnect any Under-utilized reciprocal trunk(s) and the Party whose trunks are disconnected shall refund to the other Party associated trunk and facility charges paid by such other Party, if any.

- 5.8.1.1 BellSouth's Local Interconnection Switching Center (LISC) will notify Louisville Telephone of any under-utilized reciprocal trunk groups and the number of trunks that BellSouth wishes to disconnect. BellSouth will provide supporting information either by email or facsimile to the designated Louisville Telephone interface. Louisville Telephone will provide concurrence with the disconnection in seven (7) business days or will provide specific information supporting why the trunks should not be disconnected. Such supporting information should include expected traffic volumes (including traffic volumes generated due to Local Number Portability) and the timeframes within which Louisville Telephone expects to need such trunks. BellSouth's LISC Project Manager and Circuit Capacity Manager will discuss the information with Louisville Telephone to determine if agreement can be reached on the number of trunks to be removed. If no agreement can be reached, BellSouth will issue disconnect orders to Louisville Telephone. The due date of these orders will be four weeks after Louisville Telephone was first notified in writing of the underutilization of the trunk groups.
- 5.8.2 To the extent that any interconnection trunk group is utilized at a time-consistent busy hour of eighty percent (80%) or greater, the Parties shall negotiate in good faith for the installation of augmented facilities.

#### 6. LOCAL DIALING PARITY

6.1 BellSouth and Louisville Telephone shall provide local and toll dialing parity, as defined in FCC rules and regulations, with no unreasonable dialing delays. Dialing parity shall be provided for all originating telecommunications services that require dialing to route a call.

#### 7. INTERCONNECTION COMPENSATION

- 7.1 Compensation for Call Transportation and Termination for Local Traffic and ISP-bound Traffic
- 7.1.1 For reciprocal compensation between the Parties pursuant to this Attachment, Local Traffic is defined as any circuit switched call that is originated by an end user of one Party and terminated to an end user of the other Party within a given LATA on that other Party's network, except for those calls that are originated or terminated through switched access arrangements as established by the ruling regulatory body.
- 7.1.1.1 Additionally, Local Traffic includes any cross boundary, voice-to-voice intrastate, interLATA or interstate, interLATA calls established as a local call by the ruling regulatory body.
- 7.1.2 ISP-bound Traffic is defined as calls to an information service provider or Internet service provider ("ISP") that are dialed by using a local dialing pattern (7 or 10 digits) by a calling party in one LATA to an ISP server or modem in the same

LATA. ISP-bound Traffic is not Local Traffic subject to reciprocal compensation, but instead is information access traffic subject to the FCC's jurisdiction..

- 7.1.3 Notwithstanding the definitions of Local Traffic and ISP-bound traffic above, and pursuant to the FCC's Order on Remand and Report and Order in CC Docket 99-68 released April 27, 2001 ("ISP Order on Remand"), BellSouth and Louisville Telephone agree to the rebuttable presumption that all combined circuit switched Local and ISP-bound Traffic delivered to BellSouth or Louisville Telephone that exceeds a 3:1 ratio of terminating to originating traffic on a statewide basis shall be considered ISP-bound traffic for compensation purposes. BellSouth and Louisville Telephone further agree to the rebuttable presumption that all combined circuit switched Local and ISP-bound Traffic delivered to BellSouth or Louisville Telephone that does not exceed a 3:1 ratio of terminating to originating traffic on a statewide basis shall be considered Local Traffic for compensation purposes.
- 7.1.4 Neither Party shall pay compensation to the other Party for per minute of use rate elements associated with the Call Transport and Termination of Local Traffic or ISP-bound Traffic.
- 7.1.5 The appropriate elemental rates set forth in Exhibit A of this Attachment shall apply for Transit Traffic as described in Sections 7.6 and 7.6.1 below and to Multiple Tandem Access as described in Section 4.10.1.5 above.
- 7.1.6 Neither Party shall represent Switched Access Traffic as Local Traffic or ISP-bound Traffic for purposes of determining compensation for the call.
- 7.1.7 If Louisville Telephone assigns NPA/NXXs to specific BellSouth rate centers within the LATA and assigns numbers from those NPA/NXXs to Louisville Telephone end users physically located outside of that LATA, BellSouth traffic originating from within the LATA where the NPA/NXXs are assigned and delivered to a Louisville Telephone customer physically located outside of such LATA, shall not be deemed Local Traffic. Further, Louisville Telephone agrees to identify such interLATA traffic to BellSouth and to compensate BellSouth for originating and transporting such interLATA traffic to Louisville Telephone at BellSouth's switched access tariff rates.
- 7.2 If Louisville Telephone does not identify such interLATA traffic to BellSouth, to the best of BellSouth's ability BellSouth will determine which whole Louisville Telephone NPA/NXXs on which to charge the applicable rates for originating network access service as reflected in BellSouth's Access Service Tariff. BellSouth shall make appropriate billing adjustments if Louisville Telephone can provide sufficient information for BellSouth to determine whether or not said traffic is Local Traffic.

#### 7.3 **Jurisdictional Reporting**

- 7.3.1 Percent Local Use. Each Party shall report to the other a Percent Local Usage ("PLU") factor. The application of the PLU will determine the amount of local minutes to be billed to the other Party. For purposes of developing the PLU, each Party shall consider every local call and every long distance call, excluding Transit Traffic. Each Party shall update its PLU on the first of January, April, July and October of the year and shall send it to the other Party to be received no later than 30 days after the first of each such month based on local usage for the past three months ending the last day of December, March, June and September, respectively. Requirements associated with PLU calculation and reporting shall be as set forth in BellSouth's Jurisdictional Factors Reporting Guide, as it is amended from time to time. Notwithstanding the foregoing, where the terminating Party has message recording technology that identifies the jurisdiction of traffic terminated as defined in this Agreement, such information, in lieu of the PLU factor, shall at the terminating Party's option be utilized to determine the appropriate local usage compensation to be paid.
- 7.3.2 Percent Local Facility. Each Party shall report to the other a Percent Local Facility ("PLF") factor. The application of the PLF will determine the portion of switched dedicated transport to be billed per the local jurisdiction rates. The PLF shall be applied to Multiplexing, Local Channel and Interoffice Channel Switched Dedicated Transport utilized in the provision of local interconnection trunks. Each Party shall update its PLF on the first of January, April, July and October of the year and shall send it to the other Party to be received no later than 30 days after the first of each such month to be effective the first bill period the following month, respectively. Requirements associated with PLU and PLF calculation and reporting shall be as set forth in BellSouth's Jurisdictional Factors Reporting Guide, as it is amended from time to time.
- 7.3.3 **Percent Interstate Usage**. Each Party shall report to the other the projected Percent Interstate Usage ("PIU") factor. All jurisdictional report requirements, rules and regulations for Interexchange Carriers specified in BellSouth's Intrastate Access Services Tariff will apply to Louisville Telephone. After interstate and intrastate traffic percentages have been determined by use of PIU procedures, the PLU and PLF factors will be used for application and billing of local interconnection. Each Party shall update its PIUs on the first of January, April, July and October of the year and shall send it to the other Party to be received no later than 30 days after the first of each such month, for all services showing the percentages of use (PIUs, PLU, and PLF) for the past three months ending the last day of December, March, June and September. Notwithstanding the foregoing, where the terminating Party has message recording technology that identifies the jurisdiction of traffic terminated as defined in this Agreement, such information, in lieu of the PIU and PLU factors, shall at the terminating Party's option be utilized to determine the appropriate local usage compensation to be paid.

- 7.3.4 Notwithstanding the provisions in Section 7.3.1, 7.3.2, and 7.3.3 above, where the terminating Party has message recording technology that identifies the jurisdiction of traffic terminated as defined in this Agreement, such information shall, at the terminating Party's option, be utilized to determine the appropriate jurisdictional reporting factors (PLU, PIU, and/or PLF), in lieu of those provided by the originating Party. In the event that the terminating Party opts to utilize its own data to determine jurisdictional reporting factors, such terminating Party shall notify the originating Party at least 15 days prior to the beginning of the calendar quarter in which the terminating Party will begin to utilize its own data. Such factors shall subject to the Dispute Resolution provisions in this Agreement, as well as the Audit provisions set forth in 7.3.5 below.
- Audits. On thirty (30) days written notice, each Party must provide the other the ability and opportunity to conduct an annual audit to ensure the proper billing of traffic. BellSouth and Louisville Telephone shall retain records of call detail for a minimum of nine months from which the PLU, PLF and/or PIU can be ascertained. The audit shall be conducted during normal business hours at an office designated by the Party being audited. Audit requests shall not be submitted more frequently than one (1) time per calendar year. Audits shall be performed by a mutually acceptable independent auditor paid for by the Party requesting the audit. The PLF, PLU and/or PIU shall be adjusted based upon the audit results and shall apply for the quarter the audit was completed, for the quarter prior to the completion of the audit, and for the two quarters following the completion of the audit. If, as a result of an audit, either Party is found to have overstated the PLF, PLU and/or PIU by twenty percentage points (20%) or more, that Party shall reimburse the auditing Party for the cost of the audit.

## 7.4 Compensation for 8XX Traffic

- 7.4.1 <u>Compensation for 8XX Traffic</u>. Each Party shall pay the other the appropriate switched access charges set forth in the BellSouth intrastate or interstate switched access tariffs. Louisville Telephone will pay BellSouth the database query charge as set forth in the BellSouth intrastate or interstate switched access tariffs as applicable.
- 7.4.2 Records for 8XX Billing. Each Party will provide to the other the appropriate records necessary for billing intraLATA 8XX customers. The records provided will be in a standard EMI format.
- 7.4.3 8XX Access Screening. BellSouth's provision of 8XX Toll Free Dialing ("TFD") to Louisville Telephone requires interconnection from Louisville Telephone to BellSouth's 8XX Signal Channel Point ("SCP"). Such interconnections shall be established pursuant to BellSouth's Common Channel Signaling Interconnection Guidelines and Telcordia's CCS Network Interface Specification document, TR-TSV-000905. Louisville Telephone shall establish SSS7 interconnection at the BellSouth Local Signal Transfer Points serving the BellSouth 8XX SCPs that

Louisville Telephone desires to query. The terms and conditions for 8XX TFD are set out in BellSouth's Intrastate Access Services Tariff.

#### 7.5 Mutual Provision of Switched Access Service

- 7.5.1 Switched Access Traffic. Switched Access Traffic is described as telephone calls requiring local transmission or switching services for the purpose of the origination or termination of Telephone Toll Service. Switched Access Traffic includes, but is not limited to, the following types of traffic: Feature Group A, Feature Group B, Feature Group C, Feature Group D, toll free access (e.g., 8XX), 900 access and their successors. Additionally, any Public Switched Telephone Network interexchange telecommunications traffic, regardless of transport protocol method, where the originating and terminating points, end-to-end points, are in different LATAs, or are in the same LATA and the Parties' Switched Access services are used for the origination or termination of the call, shall be considered Switched Access Traffic. Irrespective of transport protocol method used, a call which originates in one LATA and terminates in another LATA (i.e., the end-to-end points of the call) or in which the Parties' Switched Access Services are used for the origination or termination of the call, shall not be considered Local Traffic or ISP-bound Traffic.
- 7.5.2 If the BellSouth end user chooses Louisville Telephone as their presubscribed interexchange carrier, or if the BellSouth end user uses Louisville Telephone as an interexchange carrier on a 101XXXX basis, BellSouth will charge Louisville Telephone the appropriate BellSouth tariff charges for originating switched access services.
- 7.5.3 Where the originating Party delivers a call to the terminating Party over switched access facilities, the originating Party will pay the terminating Party terminating, switched access charges as set forth in BellSouth's Intrastate or Interstate Access Services Tariff, as appropriate.
- 7.5.4 When Louisville Telephone's end office switch provides an access service connection to or from an interexchange carrier ("IXC") by a direct trunk group to the IXC utilizing BellSouth facilities, each Party will provide its own access services to the IXC and bill on a multi-bill, multi-tariff meet-point basis. Each Party will bill its own access services rates to the IXC with the exception of the interconnection charge. The interconnection charge will be billed by <customer name> as the Party providing the end office function. Each party will use the Multiple Exchange Carrier Access Billing (MECAB) guidelines to establish meet point billing for all applicable traffic. The parties shall utilize a thirty (30) day billing period.
- 7.5.4.1 When <customer name>'s end office subtends the BellSouth Access Tandem switch for receipt or delivery of switched access traffic and provides an access service connection to or from an IXC via BellSouth's Access Tandem switch,

BellSouth, as the tandem company agrees to provide to <customer name>, as the End Office Company, as defined in MECAB, at no charge, all the switched access detail usage data, recorded at the access tandem, within no more than sixty (60) days after the recording date. Each Party will notify the other when it is not feasible to meet these requirements. As business requirements change, data reporting requirements may be modified as necessary.

- 7.5.5 BellSouth, as the tandem provider company, will retain for a minimum period of sixty (60) days, access message detail sufficient to recreate any data that is lost or damaged by the tandem provider company or any third party involved in processing or transporting data.
- 7.5.6 BellSouth, as the tandem provider company, agrees to recreate the lost or damaged data within forty-eight (48) hours of notification by the other or by an authorized third party handling the data.
- 7.5.7 Any claims against BellSouth, as the tandem provider company, for unbillable or uncollectible revenue should be filed with the tandem provider company within 120 days of the usage date.
- 7.5.8 BellSouth, as the tandem provider company shall keep records of its billing activities relating to jointly-provided Intrastate and Interstate access services in sufficient detail to permit the Subsequent Billing Party to, by formal or informal review or audit, to verify the accuracy and reasonableness of the jointly-provided access billing data provided by the Initial Billing Party. Each Party agrees to cooperate in such formal or informal reviews or audits and further agrees to jointly review the findings of such reviews or audits in order to resolve any differences concerning the findings thereof.
- 7.5.9 Louisville Telephone agrees not to deliver switched access traffic to BellSouth for termination except over Louisville Telephone ordered switched access trunks and facilities.

#### 7.6 **Transit Traffic**

7.6.1 BellSouth shall provide tandem switching and transport services for Louisville Telephone's Transit Traffic. Rates for local Transit Traffic and ISP-bound Transit Traffic shall be the applicable Call Transport and Termination charges as set forth in Exhibit A to this Attachment. Rates for Switched Access Transit Traffic shall be the applicable charges as set forth in BellSouth Interstate or Intrastate Switched Access tariffs. Billing associated with all Transit Traffic shall be pursuant to MECAB guidelines. Traffic between Louisville Telephone and Wireless Type 1 third parties shall not be treated as Transit Traffic from a routing or billing perspective. Traffic between Louisville Telephone and Wireless Type 2A or a third party CLEC utilizing BellSouth switching shall not be treated as Transit Traffic from a routing or billing perspective until BellSouth and the Wireless carrier or a

third party CLEC utilizing BellSouth switching have the capability to properly meet-point-bill in accordance with MECAB guidelines.

7.6.2 The delivery of traffic that transits the BellSouth network and is transported to another carrier's network is excluded from any BellSouth billing guarantees. BellSouth agrees to deliver Transit Traffic to the terminating carrier; provided, however, that Louisville Telephone is solely responsible for negotiating and executing any appropriate contractual agreements with the terminating carrier for the exchange of Transit Traffic through the BellSouth network. BellSouth will not be liable for any compensation to the terminating carrier or to Louisville Telephone. In the event that the terminating third party carrier imposes on BellSouth any charges or costs for the delivery of Transit Traffic,Louisville Telephone shall reimburse BellSouth for such costs. Additionally, the Parties agree that any billing to a third party or other telecommunications carrier under this section shall be pursuant to MECAB procedures.

#### 8. FRAME RELAY SERVICE INTERCONNECTION

- 8.1 In addition to the Local Interconnection services set forth above, BellSouth will offer a network to network Interconnection arrangement between BellSouth's and Louisville Telephone's frame relay switches as set forth below. The following provisions will apply only to Frame Relay Service and Exchange Access Frame Relay Service and Managed Shared Frame Relay Service in those states in which Louisville Telephone is certified and providing Frame Relay Service as a Local Exchange Carrier and where traffic is being exchanged between Louisville Telephone and BellSouth Frame Relay Switches in the same LATA.
- 8.2 The Parties agree to establish two-way Frame Relay facilities between their respective Frame Relay Switches to the mutually agreed upon Frame Relay Service point(s) of interconnection ("IP(s)") within the LATA. All IPs shall be within the same Frame Relay Network Serving Areas as defined in Section A40 of BellSouth's General Subscriber Service Tariff except as set forth in this Attachment.
- 8.3 Upon the request of either Party, such interconnection will be established where BellSouth and Louisville Telephone have Frame Relay Switches in the same LATA. Where there are multiple Frame Relay switches in one central office, an interconnection with any one of the switches will be considered an interconnection with all of the switches at that central office for purposes of routing packet traffic.
- 8.4 The Parties agree to provision local and intraLATA Frame Relay Service and Exchange Access Frame Relay Service and Managed Shared Frame Relay Service (both intrastate and interstate) over Frame Relay interconnection facilities between the respective Frame Relay switches and the IPs.

- 8.5 The Parties agree to assess each other reciprocal charges for the facilities that each provides to the other according to the Percent Local Circuit Use Factor (PLCU), determined as follows:
- 8.5.1 If the data packets originate and terminate in locations in the same LATA, and are consistent with the local definitions of the Agreement, the traffic is considered local. Frame Relay framed packet data is transported within Virtual Circuits (VC). For the purposes of this Agreement, if all the data packets transported within a VC remain within the LATA, then consistent with the local definitions in this Agreement, the traffic on that VC is local ("Local VC").
- 8.5.2 If the originating and terminating locations of the two-way packet data traffic are not in the same LATA, the traffic on that VC is interLATA ("InterLATA VC").
- 8.5.3 The PLCU is determined by dividing the total number of Local VCs, by the total number of VCs on each Frame Relay facility. To facilitate implementation, Louisville Telephone may determine its PLCU in aggregate, by dividing the total number of Local VCs in a given LATA by the total number VCs in that LATA. The Parties agree to renegotiate the method for determining PLCU, at BellSouth's request, and within 90 days, if BellSouth notifies Louisville Telephone that it has found that this method does not adequately represent the PLCU.
- 8.5.4 If there are no VCs on a facility when it is billed, the PLCU will be zero.
- 8.5.5 BellSouth will provide the circuit between the Parties' respective Frame Relay Switches. The Parties will be compensated as follows: BellSouth will invoice, and Louisville Telephone will pay, the total non-recurring and recurring charges for the circuit based upon the rates set forth in BellSouth's Interstate Access Tariff, FCC No. 1. Louisville Telephone will then invoice, and BellSouth will pay, an amount calculated by multiplying the BellSouth billed charges for the circuit by one-half of Louisville Telephone's PLCU.
- The Parties agree to compensate each other for Frame Relay network-to-network interface (NNI) ports based upon the NNI rates set forth in BellSouth's Interstate Access Tariff, FCC No. 1 Compensation for each pair of NNI ports will be calculated as follows: BellSouth will invoice, and Louisville Telephone will pay, the total non-recurring and recurring charges for the NNI port. Louisville Telephone will then invoice, and BellSouth will pay, an amount calculated by multiplying the BellSouth billed non-recurring and recurring charges for the NNI port by Louisville Telephone's PLCU.
- 8.7 Each Party agrees that there will be no charges to the other Party for its own subscriber's Permanent Virtual Circuit (PVC) rate elements for the local PVC segment from its Frame Relay switch to its own subscriber's premises. PVC rate elements include the Data Link Connection Identifier (DLCI) and Committed Information Rate (CIR).

- 8.8 For the PVC segment between the Louisville Telephone and BellSouth Frame Relay switches, compensation for the PVC charges is based upon the rates in BellSouth's Interstate Access Tariff, FCC No. 1.
- 8.9 Compensation for PVC rate elements will be calculated as follows:
- 8.9.1 If Louisville Telephone orders a VC connection between a BellSouth subscriber's PVC segment and a PVC segment from the BellSouth Frame Relay switch to the Louisville Telephone Frame Relay switch, BellSouth will invoice, and Louisville Telephone will pay, the total non-recurring and recurring PVC charges for the PVC segment between the BellSouth and Louisville Telephone Frame Relay switches. If the VC is a Local VC, Louisville Telephone will then invoice and BellSouth will pay, the total nonrecurring and recurring PVC charges billed for that segment. If the VC is not local, no compensation will be paid to Louisville Telephone for the PVC segment.
- 8.9.2 If BellSouth orders a Local VC connection between a Louisville Telephone subscriber's PVC segment and a PVC segment from the Louisville Telephone Frame Relay switch to the BellSouth Frame Relay switch, BellSouth will invoice, and Louisville Telephone will pay, the total non-recurring and recurring PVC and CIR charges for the PVC segment between the BellSouth and Louisville Telephone Frame Relay switches. If the VC is a Local VC, Louisville Telephone will then invoice and BellSouth will pay the total non-recurring and recurring PVC and CIR charges billed for that segment. If the VC is not local, no compensation will be paid to Louisville Telephone for the PVC segment.
- 8.9.3 The Parties agree to compensate each other for requests to change a PVC segment or PVC service order record, according to the Feature Change charge as set forth in the BellSouth access tariff BellSouth Tariff FCC No. 1.
- 8.9.4 If Louisville Telephone requests a change, BellSouth will invoice and Louisville Telephone will pay a Feature Change charge for each affected PVC segment.
- 8.9.4.1 If BellSouth requests a change to a Local VC, Louisville Telephone will invoice and BellSouth will pay a Feature Change charge for each affected PVC segment.
- 8.9.5 The Parties agree to limit the sum of the CIR for the VCs on a DS1 NNI port to not more than three times the port speed, or not more than six times the port speed on a DS3 NNI port.
- 8.9.6 Except as expressly provided herein, this Agreement does not address or alter in any way either Party's provision of Exchange Access Frame Relay Service, Managed Shared Frame Relay Service or interLATA Frame Relay Service. All charges by each Party to the other for carriage of Exchange Access Frame Relay Service or interLATA Frame Relay Service are included in the BellSouth access tariff BellSouth Tariff FCC No. 1.

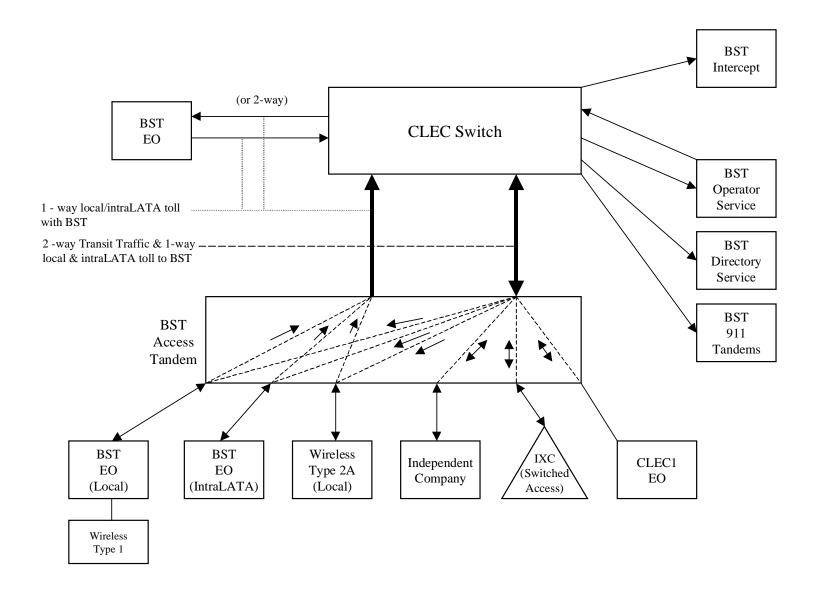
- 8.10 Louisville Telephone will identify and report quarterly to BellSouth the PLCU of the Frame Relay facilities it uses, per Section 8.5.3 above.
- 8.11 Either Party may request a review or audit of the various service components, consistent with the provisions of section E2 of the BellSouth State Access Services tariffs or Section 2 of the BellSouth FCC No.1 Tariff.

## 9. OPERATIONAL SUPPORT SYSTEMS (OSS)

9.1 The terms, conditions and rates for OSS are as set forth in FCC Tariff for Access Service Records.

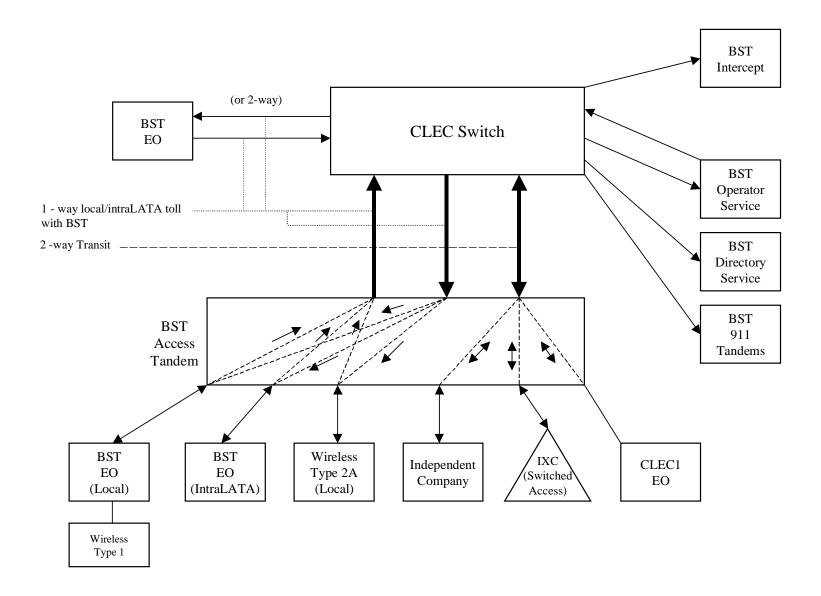
## **Basic Architecture**

Exhibit B



# **One-Way Architecture**

**Exhibit C** 



# **Two-Way Architecture**

**Exhibit D** 

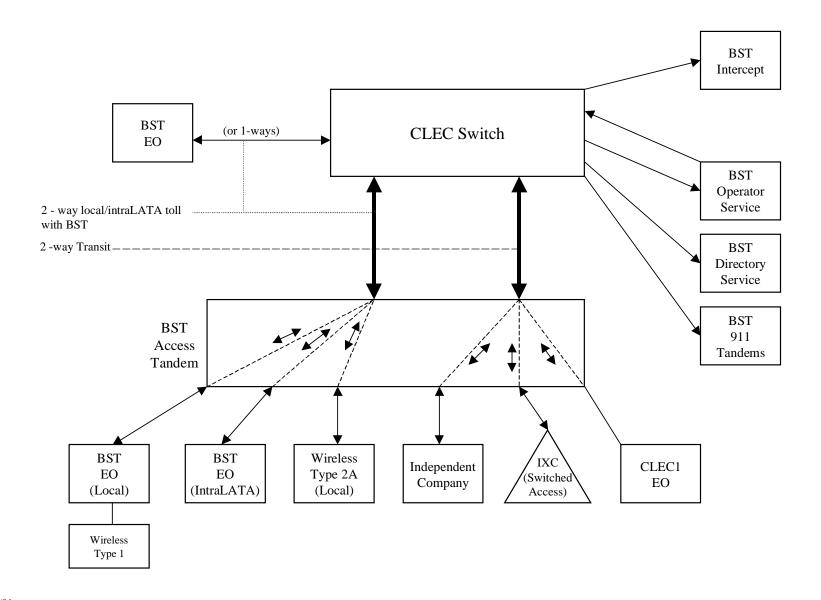
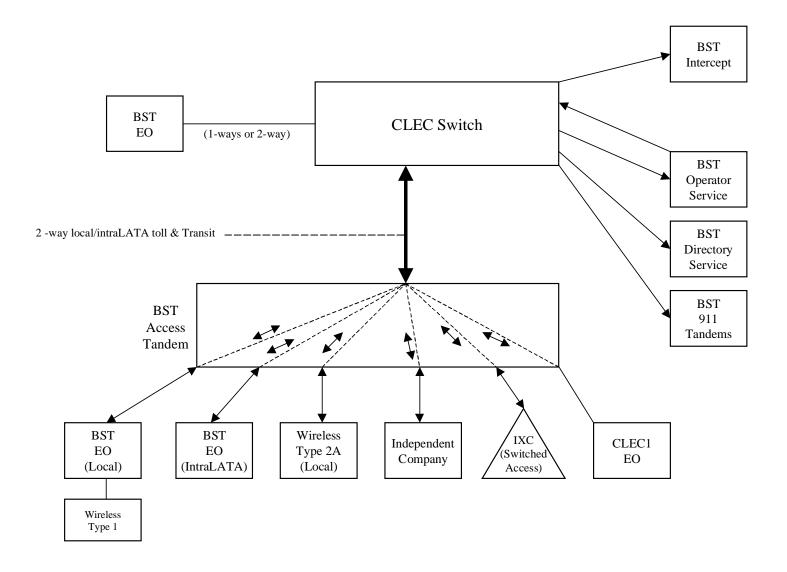


Exhibit E

# **Supergroup Architecture**



LOCA	L INTE	RCONNECTION - Kentucky												Δ	ttachment: 3		Exhibit: A
CATE GORY			Interi m	Zone	BCS	USOC	RATES(\$)						Svc Order Submitted Manually per LSR	Incremental Charge - Manual Svc Order vs. Electronic- 1st	Charge -	Incremental Charge - Manual Svc Order vs. Electronic- Disc 1st	Charge -
							Rec	Nonrecurring Nonrecu			Disconnect			OSS RATES (\$)			
								First	Add'l	First	Add'l	SOMEC	SOMAN	SOMAN	SOMAN	SOMAN	SOMAN
LOCAL	INTER	CONNECTION (CALL TRANSPORT AND TERMINATION)															<del> </del>
LOCAL		"bk" beside a rate indicates that the Parties have agreed to bi	II and k	eep fo	that element pursu	ant to the ter	rms and conditi	ons in Attachr	nent 3.								<del> </del>
		M SWITCHING				I											
		Tandem Switching Function Per MOU			OHD		0.0006772bk										
		Multiple Tandem Switching, per MOU (applies to intial tandem															
		only)			OHD		0.0006772bk										
		Tandem Intermediary Charge, per MOU*		L	OHD		0.001096										
		charge is applicable only to transit traffic and is applied in add	dition to	o appli	cable switching and	or interconi	nection charges										<del> </del>
-		CHARGE Installation Trunk Side Service - per DS0	<del>                                     </del>	<del>                                     </del>	OHD	TPP++	-	334.09	57.12			<b>_</b>			<del></del>	-	1
-		Dedicated End Office Trunk Port Service-per DS0**	1	<del>                                     </del>	OHD	TDE0P	0.00	334.09	51.12			1			<del> </del>	1	1
-	1	Dedicated End Office Trunk Port Service-per DS1**	<del>                                     </del>	<del> </del>	0H1 OH1MS	TDE1P	0.00					<b> </b>			t		†
		Dedicated Tandem Trunk Port Service-per DS0**			OHD	TDW0P	0.00					1			1		
		Dedicated Tandem Trunk Port Service-per DS1**			OH1 OH1MS	TDW1P	0.00									<u> </u>	
	** This	rate element is recovered on a per MOU basis and is included	in the	End O	fice Switching and	Tandem Swi	tching, per MOl	J rate elements	S								
		ON TRANSPORT (Shared)															
		Common Transport - Per Mile, Per MOU	ļ		OHD		0.0000030bk								ļ	ļ	ļ
		Common Transport - Facilities Termination Per MOU			OHD	ļ	0.0007466bk										
LOCAL		CONNECTION (TRANSPORT)	<u> </u>														ļ
		DFFICE CHANNEL - DEDICATED TRANSPORT - VOICE GRADE Interoffice Channel - Dedicated Transport - 2-Wire Voice Grade -	<u> </u>														
		Per Mile per month			OHL, OHM	1L5NF	0.01										
		Interoffice Channel - Dedicated Transport- 2- Wire Voice Grade -			OHL, OHIVI	ILSINF	0.01					1					1
		Facility Termination per month			OHL, OHM	1L5NF	29.11	47.34		22.77			7.86				
		OFFICE CHANNEL - DEDICATED TRANSPORT - 56/64 KBPS			0.12, 0.111	120111	20					1	7.00		1		
		Interoffice Channel - Dedicated Transport - 56 kbps - per mile															
		per month			OHL, OHM	1L5NK	0.0115										
		Interoffice Channel - Dedicated Transport - 56 kbps - Facility															
		Termination per month			OHL, OHM	1L5NK	20.97	47.35		22.77			7.86				
		Interoffice Channel - Dedicated Transport - 64 kbps - per mile															
		per month			OHL, OHM	1L5NK	0.0115										
		Interoffice Channel - Dedicated Transport - 64 kbps - Facility						4= 0=									
		Termination per month DFFICE CHANNEL - DEDICATED TRANSPORT - DS1			OHL, OHM	1L5NK	20.97	47.35		22.77		1	7.86		-		<del> </del>
		Interoffice Channel - Dedicated Transport - DS1				-											
		month			OH1, OH1MS	1L5NL	0.23										
		Interoffice Channel - Dedicated Tranport - DS1 - Facility			OTTI, OTTIMO	TEGIVE	0.20										†
		Termination per month			OH1, OH1MS	1L5NL	96.04	105.52		23.09			7.86		1		
		OFFICE CHANNEL - DEDICATED TRANSPORT- DS3														<u> </u>	1
		Interoffice Channel - Dedicated Transport - DS3 - Per Mile per															
		month			OH3, OH3MS	1L5NM	4.97										1
		Interoffice Channel - Dedicated Transport - DS3 - Facility	1			I									_		
		Termination per month		<u> </u>	OH3, OH3MS	1L5NM	1,175.15	335.40		89.57		ļ	7.86				<b></b>
-	LOCAL	CHANNEL - DEDICATED TRANSPORT	<del>                                     </del>	<u> </u>		TEFV2	18.57	265.78	46.96	40.70	4.98	<u> </u>	7.00		1	<del> </del>	<del> </del>
	<del>                                     </del>	Local Channel - Dedicated - 2-Wire Voice Grade per month Local Channel - Dedicated - 4-Wire Voice Grade per month	<u> </u>	<b>!</b>	OHL, OHM OHL, OHM	TEFV2	18.57 19.86	265.78 266.48	46.96 47.65	46.79 47.54	4.98 5.73		7.86 7.86		<del>                                     </del>		<del> </del>
<b>-</b>	1	Local Channel - Dedicated - 4-Wire Voice Grade per month  Local Channel - Dedicated - DS1 per month	1	<del>                                     </del>	OHL, OHM OH1	TEF V4	40.46	209.60	176.51	30.21	21.07		7.86		<del> </del>	1	+
		2004 Ondimor Dedicated - DOT per month	<b> </b>		0111	121110	40.40	203.00	170.51	30.21	21.07		1.00		<b>-</b>		<del>                                     </del>
1		Local Channel - Dedicated - DS3 Facility Termination per month	1		ОНЗ	TEFHJ	576.05	551.38	338.08	173.00	120.42		7.86		I	1	
	LOCAL	INTERCONNECTION MID-SPAN MEET	l													1	1
	NOTE:	If Access service ride Mid-Span Meet, one-half the tariffed ser	rvice Lo	cal Ch		ble.											
		Local Channel - Dedicated - DS1 per month			OH1MS	TEFHG	0.00	0.00			•		7.86				1
		Local Channel - Dedicated - DS3 per month			OH3MS	TEFHJ	0.00	0.00					7.86				ļ
		PLEXERS		<u> </u>	0111 0111110	0.470.4	110	101 :-		10 ==		ļ	=				<b></b>
		Channelization - DS1 to DS0 Channel System	<u> </u>	<u> </u>	OH1, OH1MS	SATN1	113.33	101.40	71.60	13.79	13.04	<u> </u>	7.86		-	ļ	4
		DS3 to DS1 Channel System per month	<del>                                     </del>	<del>                                     </del>	OH3, OH3MS	SATNS	158.20	199.23	118.62	50.16	48.59	<b> </b>	7.86		<del>                                     </del>	<del>                                     </del>	<del> </del>
		DS3 Interface Unit (DS1 COCI) per month	1	1	OH1, OH1MS	SATCO	11.80	10.07	7.08			1	7.86		1	1	<u> </u>

LOCAL INTERCONNECTION - Kentucky															Attachment: 3		Exhibit: A	
CATE	NOTES	RATE ELEMENTS	Interi m	Zone	BCS	USOC	RATES(\$)					Submitted Elec	Svc Order Submitted	Charge - Manual Svc Order vs.	Charge - Manual Svc Order vs.	Charge - Manual Svc Order vs. Electronic-	Incremental Charge - Manual Svc Order vs. Electronic- Disc Add'l	
							Rec	Nonrecurring First Add'l		Nonrecurring First	Disconnect Add'l	SOMEC	SOMAN	OSS F	RATES (\$)	SOMAN	SOMAN	
	Notes: If no rate is identified in the contract, the rates, terms, and conditions for the specific service or function will be as set forth in applicable BellSouth tariff or as negotiated by the Parties upon request by either Party.																	

## **Attachment 4**

**Physical Collocation** 

#### **BELLSOUTH**

#### PHYSICAL COLLOCATION

#### 1. Scope of Attachment

- 1.1 The rates, terms, and conditions contained within this Attachment shall only apply when Louisville Telephone is physically collocated as a sole occupant or as a Host within a Premises location pursuant to this Attachment. BellSouth Premises include BellSouth Central Offices and Serving Wire Centers (hereinafter "Premises"). This Attachment is applicable to Premises owned or leased by BellSouth. However, if the Premises occupied by BellSouth is leased by BellSouth from a third party, special considerations and intervals may apply in addition to the terms and conditions of this Attachment.
- Right to Occupy. BellSouth shall offer to Louisville Telephone collocation on rates, terms, and conditions that are just, reasonable, non-discriminatory and consistent with the rules of the Federal Communications Commission ("FCC"). Subject to the rates, terms and conditions of this Attachment where space is available and it is technically feasible, BellSouth will allow Louisville Telephone to occupy that certain area designated by BellSouth within a BellSouth Premises, or on BellSouth property upon which the BellSouth Premises is located, of a size which is specified by Louisville Telephone and agreed to by BellSouth (hereinafter "Collocation Space"). The necessary rates, terms and conditions for BellSouth locations other than BellSouth Premises shall be negotiated upon request for collocation at such location(s).
- 1.2.1 Neither BellSouth nor any of BellSouth's affiliates may reserve space for future use on more preferential terms than those set forth below.
- 1.2.1.1 In all states other than Florida, the size specified by Louisville Telephone may contemplate a request for space sufficient to accommodate Louisville Telephone's growth within a two-year period.
- 1.2.1.2 In the state of Florida, the size specified by Louisville Telephone may contemplate a request for space sufficient to accommodate Louisville Telephone's growth within an eighteen (18) month period.
- 1.3 Space Allocation. BellSouth shall attempt to accommodate <customer\_ name>'s requested preferences if any. In allocating Collocation Space, BellSouth shall not materially increase Louisville Telephone's cost or materially delay Louisville Telephone's occupation and use of the Collocation Space, shall not assign Collocation Space that will impair the quality of service or otherwise limit the service the Louisville Telephone wishes to offer, and shall not reduce unreasonably the total space available for physical collocation or preclude unreasonably physical collocation within the Premises. Space shall not be available for collocation if it is: (a) physically

occupied by non-obsolete equipment; (b) assigned to another collocator; (c) used to provide physical access to occupied space; (d) used to enable technicians to work on equipment located within occupied space; (e) properly reserved for future use, either by BellSouth or by another carrier; or (f) essential for the administration and proper functioning of BellSouth's Premises. BellSouth may segregate collocation space and require separate entrances in accordance with FCC rules.

- 1.4 <u>Space Reclamation.</u> In the event of space exhaust within a Central Office Premises, BellSouth may include in its documentation for the Petition for Waiver filing any unutilized space in the Central Office Premises. Louisville Telephone will be responsible for any justification of unutilized space within its space, if the appropriate state commission requires such justification.
- 1.5 <u>Use of Space</u>. Louisville Telephone shall use the Collocation Space for the purposes of installing, maintaining and operating Louisville Telephone's equipment (to include testing and monitoring equipment) necessary for interconnection with BellSouth services and facilities or for accessing BellSouth unbundled network elements for the provision of telecommunications services, as specifically set forth in this Attachment. The Collocation Space may be used for no other purposes except as specifically described herein or in any amendment hereto.
- 1.6 <u>Rates and Charges</u>. Louisville Telephone agrees to pay the rates and charges identified in Exhibit C attached hereto.
- 1.7 <u>Due Dates.</u> If any due date contained in this Attachment falls on a weekend or National holiday, then the due date will be the next business day thereafter.
- 1.8 The parties agree to comply with all applicable federal, state, county, local and administrative laws, rules, ordinances, regulations and codes in the performance of their obligations hereunder.

### 2. Space Availability Report

- 2.1 Space Availability Report. Upon request from Louisville Telephone, BellSouth will provide a written report ("Space Availability Report") describing in detail the space that is available for collocation and specifying the amount of Collocation Space available at the Premises requested, the number of collocators present at the Premises, any modifications in the use of the space since the last report on the Premises requested and the measures BellSouth is taking to make additional space available for collocation arrangements. A Space Availability Report does not reserve space at the Premises.
- 2.1.1 The request from Louisville Telephone for a Space Availability Report must be written and must include the Premises street address, located in the Local Exchange Routing Guide and Common Language Location Identification ("CLLI") code of the Premises.

CLLI code information is located in the National Exchange Carriers Association (NECA) Tariff FCC No. 4.

2.1.2 BellSouth will respond to a request for a Space Availability Report for a particular Premises within ten (10) calendar days of receipt of such request. BellSouth will make best efforts to respond in ten (10) calendar days to such a request when the request includes from two (2) to five (5) Premises within the same state. The response time for requests of more than five (5) Premises shall be negotiated between the Parties. If BellSouth cannot meet the ten calendar day response time, BellSouth shall notify Louisville Telephone and inform Louisville Telephone of the time frame under which it can respond.

#### 3. Collocation Options

- 3.1 <u>Cageless.</u> BellSouth shall allow Louisville Telephone to collocate Louisville Telephone's equipment and facilities without requiring the construction of a cage or similar structure. BellSouth shall allow Louisville Telephone to have direct access to Louisville Telephone's equipment and facilities. BellSouth shall make cageless collocation available in single bay increments. Except where Louisville Telephone's equipment requires special technical considerations (e.g., special cable racking, isolated ground plane, etc.), BellSouth shall assign cageless Collocation Space in conventional equipment rack lineups where feasible. For equipment requiring special technical considerations, Louisville Telephone must provide the equipment layout, including spatial dimensions for such equipment pursuant to generic requirements contained in Telcordia GR-63-Core, and shall be responsible for compliance with all special technical requirements associated with such equipment.
- 3.2 Caged. At Louisville Telephone's expense, Louisville Telephone may arrange with a Supplier certified by BellSouth ("Certified Supplier") to construct a collocation arrangement enclosure in accordance with BellSouth's guidelines and specifications prior to starting equipment installation. BellSouth will provide guidelines and specifications upon request. Where local building codes require enclosure specifications more stringent than BellSouth's standard enclosure specification, Louisville Telephone and Louisville Telephone's Certified Supplier must comply with the more stringent local building code requirements. Louisville Telephone's Certified Supplier shall be responsible for filing and receiving any and all necessary permits and/or licenses for such construction. BellSouth shall cooperate with Louisville Telephone and provide, at Louisville Telephone's expense, the documentation, including existing building architectural drawings, enclosure drawings, and specifications required and necessary for Louisville Telephone to obtain the zoning, permits and/or other licenses. Louisville Telephone's Certified Supplier shall bill Louisville Telephone directly for all work performed for Louisville Telephone pursuant to this Attachment and BellSouth shall have no liability for nor responsibility to pay such charges imposed by the Louisville Telephone's Certified Supplier.

Louisville Telephone must provide the local BellSouth building contact with two Access Keys used to enter the locked enclosure. Except in case of emergency, BellSouth will not access Louisville Telephone's locked enclosure prior to notifying Louisville Telephone. Upon request, BellSouth shall construct the enclosure for Louisville Telephone.

- 3.2.1 BellSouth may elect to review Louisville Telephone's plans and specifications prior to allowing construction to start to ensure compliance with BellSouth's guidelines and specifications. Notification to Louisville Telephone indicating BellSouth's desire to execute this review will be provided in BellSouth's response to the Initial Application, if Louisville Telephone has indicated their desire to construct their own enclosure. If Louisville Telephone's Initial Application does not indicate their desire to construct their own enclosure, but their subsequent firm order does indicate their desire to construct their own enclosure, then notification to review will be given within ten (10) calendar days after the Firm Order date. . BellSouth shall complete its review within fifteen (15) calendar days after the receipt of the plans and specifications. Regardless of whether or not BellSouth elects to review Louisville Telephone's plans and specifications, BellSouth reserves the right to inspect the enclosure after construction to make sure it is constructed according to the submitted plans and specifications and/or BellSouth's guidelines and specifications, as applicable. BellSouth shall require Louisville Telephone to remove or correct within seven (7) calendar days at Louisville Telephone's expense any structure that does not meet these plans and specifications or, where applicable, BellSouth guidelines and specifications.
- Shared (Subleased) Caged Collocation. Louisville Telephone may allow other telecommunications carriers to share Louisville Telephone's caged collocation arrangement pursuant to terms and conditions agreed to by Louisville Telephone ("Host") and other telecommunications carriers ("Guests") and pursuant to this section, except where the BellSouth Premises is located within a leased space and BellSouth is prohibited by said lease from offering such an option. Louisville Telephone shall notify BellSouth in writing upon execution of any agreement between the Host and its Guest within ten (10) calendar days of its execution and prior to any Firm Order. Further, such notice shall include the name of the Guest(s) and the term of the agreement, and shall contain a certification by Louisville Telephone that said agreement imposes upon the Guest(s) the same terms and conditions for Collocation Space as set forth in this Attachment between BellSouth and Louisville Telephone.
- 3.3.1 Louisville Telephone, as the Host shall be the sole interface and responsible Party to BellSouth for the assessment and billing of rates and charges contained within this Attachment and for the purposes of ensuring that the safety and security requirements of this Attachment are fully complied with by the Guest, its employees and agents. BellSouth shall provide Louisville Telephone with a proration of the costs of the collocation space based on the number of collocators and the space used by each. In all states other than Florida, and in addition to the foregoing, Louisville Telephone shall be the responsible party to BellSouth for the purpose of submitting Applications

for initial and additional equipment placement of Guest. In Florida the Guest may directly submit initial and additional equipment placement applications using the Host's access carrier name abbreviation (ACNA). A separate Guest application shall require the assessment of an Initial or Subsequent Application Fee, as set forth in Exhibit C. Notwithstanding the foregoing, Guest may arrange directly with BellSouth for the provision of the interconnecting facilities between BellSouth and Guest and for the provision of the services and access to unbundled network elements.

- 3.3.2 Louisville Telephone shall indemnify and hold harmless BellSouth from any and all claims, actions, causes of action, of whatever kind or nature arising out of the presence of Louisville Telephone's Guests in the Collocation Space except to the extent caused by BellSouth's sole negligence, gross negligence, or willful misconduct.
- 3.4 Adjacent Collocation. Subject to technical feasibility and space availability, BellSouth will permit adjacent collocation arrangements ("Adjacent Arrangement") on the Premises' property where physical collocation space within the Premises is legitimately exhausted, where the Adjacent Arrangement does not interfere with access to existing or planned structures or facilities on the Premises property. The Adjacent Arrangement shall be constructed or procured by Louisville Telephone and in conformance with BellSouth's design and construction specifications. Further, Louisville Telephone shall construct, procure, maintain and operate said Adjacent Arrangement(s) pursuant to all of the rates, terms and conditions set forth in this Attachment.
- 3.4.1 Should Louisville Telephone elect such option, Louisville Telephone must arrange with a Certified Supplier to construct an Adjacent Arrangement structure in accordance with BellSouth's guidelines and specifications. BellSouth will provide guidelines and specifications upon request. Where local building codes require enclosure specifications more stringent than BellSouth's standard specification, Louisville Telephone and Louisville Telephone's Certified Supplier must comply with the more stringent local building code requirements. Louisville Telephone's Certified Supplier shall be responsible for filing and receiving any and all necessary zoning, permits and/or licenses for such construction. Louisville Telephone's Certified Supplier shall bill Louisville Telephone directly for all work performed for Louisville Telephone pursuant to this Attachment and BellSouth shall have no liability for nor responsibility to pay such charges imposed by Louisville Telephone's Certified Supplier. Louisville Telephone must provide the local BellSouth building contact with two cards, keys or other access device used to enter the locked enclosure. Except in cases of emergency, BellSouth shall not access Louisville Telephone's locked enclosure prior to notifying Louisville Telephone.
- 3.4.2 Louisville Telephone must submit its plans and specifications to BellSouth with its Firm Order. BellSouth shall review Louisville Telephone's plans and specifications prior to construction of an Adjacent Arrangement(s) to ensure compliance with BellSouth's guidelines and specifications. BellSouth shall complete its review within fifteen (15) calendar days after receipt of plans and specifications. BellSouth will have

the right to inspect the Adjacent Arrangement during and after construction to make sure it is constructed according to the submitted plans and specifications. BellSouth shall require Louisville Telephone to remove or correct within seven (7) calendar days at Louisville Telephone's expense any structure that does not meet these plans and specifications or, where applicable, BellSouth's guidelines and specifications.

- 3.4.3 Louisville Telephone shall provide a concrete pad, the structure housing the arrangement, heating/ventilation/air conditioning ("HVAC"), lighting, and all facilities that connect the structure (i.e. racking, conduits, etc.) to the BellSouth point of demarcation. At Louisville Telephone's option, and where the local authority having jurisdiction permits, BellSouth shall provide an AC power source and access to physical collocation services and facilities subject to the same nondiscriminatory requirements as applicable to any other physical collocation arrangement. In Louisiana, BellSouth will provide DC power to Adjacent Collocation sites where technically feasible, as that term has been defined by the FCC. Louisville Telephone's Certified Supplier shall be responsible, at Louisville Telephone's expense, for filing and receiving any and all necessary zoning, permits and/or licenses for such arrangement. BellSouth shall allow Shared (Subleased) Caged Collocation within an Adjacent Arrangement pursuant to the terms and conditions set forth herein.
- 3.5 <u>Co-carrier cross-connect (CCXC)</u>. The primary purpose of collocating CLEC equipment is to interconnect with BellSouth's network or access BellSouth's unbundled network elements for the provision of telecommunications services. BellSouth will permit Louisville Telephone to interconnect between its virtual or physical collocation arrangements and those of another collocated CLEC whose Agreement contains co-carrier cross-connect language. At no point in time shall Louisville Telephone use the Collocation Space for the sole or primary purpose of cross-connecting to other CLECs.
- 3.5.1 The CCXC, shall be provisioned through facilities owned by Louisville Telephone. Such connections to other carriers may be made using either optical or electrical facilities. Louisville Telephone may deploy such optical or electrical connections directly between its own facilities and the facilities of other CLEC(s) without being routed through BellSouth equipment. Louisville Telephone may not self provision CCXC on any BellSouth distribution frame, Pot Bay, DSX or LGX. Louisville Telephone is responsible for ensuring the integrity of the signal.
- 3.5.2 Louisville Telephone shall be responsible for obtaining authorization from the other CLEC(s) involved. Louisville Telephone must use a BellSouth Certified Supplier to place the CCXC. There will be a recurring charge per linear foot of common cable support structure used. Louisville Telephone-provisioned CCXC shall utilize common cable support structure. In the case of two contiguous collocation arrangements, Louisville Telephone may have the option of constructing its own dedicated support structure.

#### 4. Occupancy

- 4.1 Occupancy. BellSouth will notify Louisville Telephone in writing that the Collocation Space is ready for occupancy ("Space Ready Date"). Louisville Telephone will schedule and complete an acceptance walkthrough of each Collocation Space with BellSouth within fifteen (15) days of BellSouth's notifying Louisville Telephone that the collocation space is ready for occupancy. In the event that Louisville Telephone fails to complete an acceptance walkthrough within this fifteen (15) day interval, the Collocation Space shall be deemed accepted by Louisville Telephone and billing will commence on the sixteenth day after BellSouth releases the collocation space. Louisville Telephone must notify BellSouth in writing that collocation equipment installation is complete and is operational with BellSouth's network. BellSouth may, at its option, not accept orders for cross connects until receipt of such notice. For purposes of this paragraph, Louisville Telephone's telecommunications equipment will be deemed operational when cross-connected to BellSouth's network for the purpose of service provision.
- 4.2 <u>Termination of Occupancy</u>. In addition to any other provisions addressing termination of occupancy in this Attachment, Louisville Telephone may terminate occupancy in a particular Collocation Space by submitting a Subsequent Application requesting termination of occupancy. A Subsequent Application Fee will not apply for termination of occupancy. BellSouth may terminate Louisville Telephone's right to occupy the Collocation Space in the event Louisville Telephone fails to comply with any provision of this Agreement.
- 4.2.1 Upon termination of occupancy, Louisville Telephone at its expense shall remove its equipment and other property from the Collocation Space. Louisville Telephone shall have thirty (30) calendar days from the termination date to complete such removal, including the removal of all equipment and facilities of Louisville Telephone's Guests, unless Louisville Telephone's Guest has assumed responsibility for the collocation space housing the Guest's equipment and executed the documentation required by BellSouth prior to such removal date. Louisville Telephone shall continue payment of monthly fees to BellSouth until such date as Louisville Telephone, and if applicable Louisville Telephone's Guest, has fully vacated the Collocation Space and the Space Relinquish Form has been accepted by BellSouth.. Should Louisville Telephone or Louisville Telephone's Guest fail to vacate the Collocation Space within thirty (30) calendar days from the termination date, BellSouth shall have the right to remove the equipment and other property of Louisville Telephone or Louisville Telephone's Guest at Louisville Telephone's expense and with no liability for damage or injury to Louisville Telephone or Louisville Telephone's Guest's property unless caused by the gross negligence or intentional misconduct of BellSouth. Upon termination of Louisville Telephone's right to occupy Collocation Space, Louisville Telephone shall surrender such Collocation Space to BellSouth in the same condition as when first occupied by Louisville Telephone except for ordinary wear and tear, unless otherwise agreed to by the Parties. Louisville Telephone or Louisville Telephone's BellSouth Certified Supplier shall be responsible for updating and making any necessary changes

to BellSouth's records as required by BellSouth's guidelines and specifications including but not limited to Central Office Record Drawings and ERMA Records. Louisville Telephone shall be responsible for the cost of removing any enclosure, together with all support structures (e.g., racking, conduits, power cables, etc.), at the termination of occupancy and restoring the grounds to their original condition.

#### 5. <u>Use of Collocation Space</u>

- 5.1 <u>Equipment Type</u>. BellSouth permits the collocation of any type of equipment necessary for interconnection to BellSouth's network or for access to BellSouth's unbundled network elements in the provision of telecommunications services, as the term "necessary" is defined by FCC 47 C.F.R. Section 51.323 (b). The primary purpose and function of any equipment collocated in a Premises must be for interconnection to BellSouth's network or for access to BellSouth's unbundled network elements in the provision of telecommunications services.
- 5.1.1 Examples of equipment that would not be considered necessary include but are not limited to: Traditional circuit switching equipment, equipment used exclusively for call-related databases, computer servers used exclusively for providing information services, operations support system (OSS) equipment used to support CLEC network operations, equipment that generates customer orders, manages trouble tickets or inventory, or stores customer records in centralized databases, etc. BellSouth will determine upon receipt of an application if the requested equipment is necessary based on the criteria established by the FCC. Multifunctional equipment placed on BellSouth's Premises must not place any greater relative burden on BellSouth's property than comparable single-function equipment. BellSouth reserves the right to permit collocation of any equipment on a nondiscriminatory basis.
- 5.1.2 Such equipment must at a minimum meet the following BellCore (Telcordia) Network Equipment Building Systems (NEBS) General Equipment Requirements: Criteria Level 1 requirements as outlined in the BellCore (Telcordia) Special Report SR-3580, Issue 1; equipment design spatial requirements per GR-63-CORE, Section 2; thermal heat dissipation per GR-063-CORE, Section 4, Criteria 77-79; acoustic noise per GR-063-CORE, Section 4, Criterion 128, and National Electric Code standards. Except where otherwise required by a Commission, BellSouth shall comply with the applicable FCC rules relating to denial of collocation based on Louisville Telephone's failure to comply with this section.
- 5.1.3 Louisville Telephone shall not request more DS0, DS1, DS3 and optical terminations for a collocation arrangement than the total port or termination capacity of the equipment physically installed in the arrangement. The total capacity of the equipment collocated in the arrangement will include equipment contained in the application in question as well as equipment already placed in the arrangement. If full network termination capacity of the equipment being installed is not requested in the application, additional network terminations for the installed equipment will require

the submission of another application. In the event that Louisville Telephone submits an application for terminations that exceed the total capacity of the collocated equipment, Louisville Telephone will be informed of the discrepancy and will be required to submit a revision to the application.

- 5.2 Louisville Telephone shall not use the Collocation Space for marketing purposes nor shall it place any identifying signs or markings outside the Collocation Space or on the grounds of the Premises.
- 5.3 Louisville Telephone shall place a plaque or other identification affixed to Louisville Telephone's equipment necessary to identify Louisville Telephone's equipment, including a list of emergency contacts with telephone numbers.
- 5.4 Entrance Facilities. Louisville Telephone may elect to place Louisville Telephoneowned or Louisville Telephone-leased fiber entrance facilities into the Collocation Space. BellSouth will designate the point of interconnection in close proximity to the Premises building housing the Collocation Space, such as an entrance manhole or a cable vault, which are physically accessible by both Parties. Louisville Telephone will provide and place fiber cable at the point of entrance of sufficient length to be pulled through conduit and into the splice location. Louisville Telephone will provide and install a sufficient length of fire retardant riser cable, to which the entrance cable will be spliced by BellSouth, which will extend from the splice location to Louisville Telephone's equipment in the Collocation Space. In the event Louisville Telephone utilizes a non-metallic, riser-type entrance facility, a splice will not be required. Louisville Telephone must contact BellSouth for instructions prior to placing the entrance facility cable in the manhole. Louisville Telephone is responsible for maintenance of the entrance facilities. At Louisville Telephone's option BellSouth will accommodate where technically feasible a microwave entrance facility pursuant to separately negotiated terms and conditions. In the case of adjacent collocation, unless BellSouth determines that limited space is available for the entrance facilities, copper facilities may be used between the adjacent collocation arrangement and the central office demarcation point.
- Dual Entrance. BellSouth will provide at least two interconnection points at each Premises where there are at least two such interconnection points available and where capacity exists. Upon receipt of a request for physical collocation under this Attachment, BellSouth shall provide Louisville Telephone with information regarding BellSouth's capacity to accommodate dual entrance facilities. If conduit in the serving manhole(s) is available and is not reserved for another purpose for utilization within 12 months of the receipt of an application for collocation, BellSouth will make the requested conduit space available for installing a second entrance facility to Louisville Telephone's arrangement. The location of the serving manhole(s) will be determined at the sole discretion of BellSouth. Where dual entrance is not available due to lack of capacity, BellSouth will so state in the Application Response.

- Shared Use. Louisville Telephone may utilize spare capacity on an existing interconnector entrance facility for the purpose of providing an entrance facility to Louisville Telephone's collocation arrangement within the same BellSouth Premises. BellSouth shall allow the splice, provided that the fiber is non-working fiber. Louisville Telephone must arrange with BellSouth for BellSouth to splice the Louisville Telephone provided riser cable to the spare capacity on the entrance facility. The rates set forth in Exhibit C will apply. If Louisville Telephone Louisville Telephone desires to allow another CLEC to use its entrance facilities, additional rates, terms and conditions will apply and shall be negotiated between the parties.
- 5.5 Demarcation Point. BellSouth will designate the point(s) of demarcation between Louisville Telephone's equipment and/or network and BellSouth's network. Each Party will be responsible for maintenance and operation of all equipment/facilities on its side of the demarcation point. For 2-wire and 4-wire connections to BellSouth's network, the demarcation point shall be a common block on the BellSouth designated conventional distributing frame (CDF). Louisville Telephone shall be responsible for providing, and a supplier certified by BellSouth ("Certified Supplier") shall be responsible for installing and properly labeling/stenciling, the common block, and necessary cabling pursuant to Section 6. For all other terminations BellSouth shall designate a demarcation point on a per arrangement basis. Louisville Telephone or its agent must perform all required maintenance to equipment/facilities on its side of the demarcation point, pursuant to Section 5.6, following, and may self-provision crossconnects that may be required within the Collocation Space to activate service requests. At Louisville Telephone's option and expense, a Point of Termination ("POT") bay or frame may be placed in the Collocation Space, but will not serve as the demarcation point. Louisville Telephone must make arrangements with a Certified Supplier for such placement.
- 5.5.1 In Tennessee, BellSouth will designate the point(s) of demarcation between Louisville Telephone's equipment and/or network and BellSouth's network. Each Party will be responsible for maintenance and operation of all equipment/facilities on its side of the demarcation point. For connections to BellSouth's network, the demarcation point shall be a Louisville Telephone provided Point of Termination Bay (POT Bay) in a common area within the Premises. Louisville Telephone shall be responsible for providing, and a supplier certified by BellSouth ("Louisville Telephone's Certified Supplier") shall be responsible for installing and properly labeling, the POT Bay as well as the necessary cabling between Louisville Telephone's collocation space and the demarcation point. Louisville Telephone or its agent must perform all required maintenance to equipment/facilities on its side of the demarcation point, pursuant to Section 5.6, following, and may self-provision cross-connects that may be required within the Collocation Space to activate service requests. BellSouth will negotiate alternative rates, terms and conditions related to the demarcation point in Tennessee in the event that Louisville Telephone desires to avoid the use of an intermediary device as contemplated by the Tennessee Regulatory Authority.

- by this Attachment, Louisville Telephone's Certified Supplier, is solely responsible for the design, engineering, installation, testing, provisioning, performance, monitoring, maintenance and repair of the equipment and facilities used by Louisville Telephone which must be performed in compliance with all applicable BellSouth policies and guidelines. Such equipment and facilities may include but are not limited to cable(s), equipment, and point of termination connections. Louisville Telephone and its selected Certified Supplier must follow and comply with all BellSouth requirements outlined in BellSouth's TR 73503, TR 73519, TR 73572, and TR 73564.
- BellSouth's Access to Collocation Space. From time to time BellSouth may require access to the Collocation Space. BellSouth retains the right to access such space for the purpose of making BellSouth equipment and building modifications (e.g., running, altering or removing racking, ducts, electrical wiring, HVAC, and cables). BellSouth will give notice to Louisville Telephone at least 48 hours before access to the Collocation Space is required. Louisville Telephone may elect to be present whenever BellSouth performs work in the Collocation Space. The Parties agree that Louisville Telephone will not bear any of the expense associated with this work.
- 5.8 Access. Pursuant to Section 11, Louisville Telephone shall have access to the Collocation Space twenty-four (24) hours a day, seven (7) days a week. Louisville Telephone agrees to provide the name and social security number or date of birth or driver's license number of each employee, contractor, or agents of Louisville Telephone or Louisville Telephone's Guests provided with access keys or devices ("Access Keys") prior to the issuance of said Access Keys. Key acknowledgement forms must be signed by Louisville Telephone and returned to BellSouth Access Management within 15 calendar days of Louisville Telephone's receipt. Failure to return properly acknowledged forms will result in the holding of subsequent requests until acknowledgements are current. Access Keys shall not be duplicated under any circumstances. Louisville Telephone agrees to be responsible for all Access Keys and for the return of all said Access Keys in the possession of Louisville Telephone employees, contractors, Guests, or agents after termination of the employment relationship, contractual obligation with Louisville Telephone or upon the termination of this Attachment or the termination of occupancy of an individual collocation arrangement.
- 5.8.1 BellSouth will permit one accompanied site visit to Louisville Telephone's designated collocation arrangement location after receipt of the Bona Fide Firm Order without charge to Louisville Telephone. Louisville Telephone must submit to BellSouth the completed Access Control Request Form for all employees or agents requiring access to the BellSouth Premises a minimum of 30 calendar days prior to the date Louisville Telephone desires access to the Collocation Space. In order to permit reasonable access during construction of the Collocation Space, Louisville Telephone may submit such a request at any time subsequent to BellSouth's receipt of the Bona Fide Firm Order. In the event Louisville Telephone desires access to the Collocation Space after submitting such a request but prior to access being approved, in addition to the first

accompanied free visit, BellSouth shall permit Louisville Telephone to access the Collocation Space accompanied by a security escort at Louisville Telephone's expense. Louisville Telephone must request escorted access at least three (3) business days prior to the date such access is desired.

- 5.9 <u>Lost or Stolen Access Keys</u>. Louisville Telephone shall notify BellSouth in writing within 24 hours of becoming aware in the case of lost or stolen Access Keys. Should it become necessary for BellSouth to re-key buildings or deactivate a card as a result of a lost Access Key(s) or for failure to return an Access Key(s), Louisville Telephone shall pay for all reasonable costs associated with the re-keying or deactivating the card.
- 5.10 Interference or Impairment. Notwithstanding any other provisions of this Attachment, Louisville Telephone shall not use any product or service provided under this Agreement, any other service related thereto or used in combination therewith, or place or use any equipment or facilities in any manner that 1) significantly degrades, interferes with or impairs service provided by BellSouth or by any other entity or any person's use of its telecommunications service; 2) endangers or damages the equipment, facilities or other property of BellSouth or of any other entity or person; 3) compromises the privacy of any communications; or 4) creates an unreasonable risk of injury or death to any individual or to the public. If BellSouth reasonably determines that any equipment or facilities of Louisville Telephone violates the provisions of this paragraph, BellSouth shall give written notice to Louisville Telephone, which notice shall direct Louisville Telephone to cure the violation within forty-eight (48) hours of Louisville Telephone's actual receipt of written notice or, at a minimum, to commence curative measures within 24 hours and to exercise reasonable diligence to complete such measures as soon as possible thereafter. After receipt of the notice, the Parties agree to consult immediately and, if necessary, to inspect the arrangement.
- 5.10.1 Except in the case of the deployment of an advanced service which significantly degrades the performance of other advanced services or traditional voice band services, if Louisville Telephone fails to take curative action within 48 hours or if the violation is of a character which poses an immediate and substantial threat of damage to property, injury or death to any person, or any other significant degradation, interference or impairment of BellSouth's or another entity's service, then and only in that event BellSouth may take such action as it deems appropriate to correct the violation, including without limitation the interruption of electrical power to Louisville Telephone's equipment. BellSouth will endeavor, but is not required, to provide notice to Louisville Telephone prior to taking such action and shall have no liability to Louisville Telephone for any damages arising from such action, except to the extent that such action by BellSouth constitutes willful misconduct.
- 5.10.2 For purposes of this Section, the term significantly degrade shall mean an action that noticeably impairs a service from a user's perspective. In the case of the deployment of an advanced service which significantly degrades the performance of other advanced services or traditional voice band services and Louisville Telephone fails to take curative action within 48 hours then BellSouth will establish before the relevant

Commission that the technology deployment is causing the significant degradation. Any claims of network harm presented to Louisville Telephone or, if subsequently necessary, the relevant Commission must be supported with specific and verifiable information. Where BellSouth demonstrates that a deployed technology is significantly degrading the performance of other advanced services or traditional voice band services, Louisville Telephone shall discontinue deployment of that technology and migrate its customers to technologies that will not significantly degrade the performance of other such services. Where the only degraded service itself is a known disturber, and the newly deployed technology satisfies at least one of the criteria for a presumption that is acceptable for deployment under section 47 C.F.R. 51.230, the degraded service shall not prevail against the newly-deployed technology.

- Personalty and its Removal. Facilities and equipment placed by Louisville Telephone in the Collocation Space shall not become a part of the Collocation Space, even if nailed, screwed or otherwise fastened to the Collocation Space, but shall retain their status as personal property and may be removed by Louisville Telephone at any time. Any damage caused to the Collocation Space by Louisville Telephone's employees, agents or representatives during the removal of such property shall be promptly repaired by Louisville Telephone at its expense.
- Alterations. In no case shall Louisville Telephone or any person acting on behalf of Louisville Telephone make any rearrangement, modification, improvement, addition, or other alteration which could affect in any way space, power, HVAC, and/or safety considerations to the Collocation Space or the BellSouth Premises without the written consent of BellSouth, which consent shall not be unreasonably withheld. The cost of any such specialized alterations shall be paid by Louisville Telephone. Any such material rearrangement, modification, improvement, addition, or other alteration shall require a Subsequent Application and Subsequent Application Fee.
- 5.13 <u>Janitorial Service</u>. Louisville Telephone shall be responsible for the general upkeep of the Collocation Space. Louisville Telephone shall arrange directly with a BellSouth Certified Supplier for janitorial services applicable to Caged Collocation Space. BellSouth shall provide a list of such suppliers on a site-specific basis upon request.

## 6. Ordering and Preparation of Collocation Space

- 6.1 Should any state or federal regulatory agency impose procedures or intervals applicable to Louisville Telephone that are different from procedures or intervals set forth in this section, whether now in effect or that become effective after execution of this Agreement, those procedures or intervals shall supersede the requirements set forth herein for that jurisdiction for all applications submitted for the first time after the effective date thereof.
- 6.2 <u>Initial Application</u>. For Louisville Telephone or Louisville Telephone's Guest(s) initial equipment placement, Louisville Telephone shall submit to BellSouth a Physical

Expanded Interconnection Application Document ("Application"). The Application is Bona Fide when it is complete and accurate, meaning that all required fields on the application are completed with the appropriate type of information. An application fee will apply.

- Subsequent Application. In the event Louisville Telephone or Louisville Telephone's Guest(s) desires to modify the use of the Collocation Space after Bona Fide Firm Order, Louisville Telephone shall complete an Application detailing all information regarding the modification to the Collocation Space ("Subsequent Application"). BellSouth shall determine what modifications, if any, to the Premises are required to accommodate the change requested by Louisville Telephone in the Application. Such necessary modifications to the Premises may include, but are not limited to, floor loading changes, changes necessary to meet HVAC requirements, changes to power plant requirements, equipment additions, etc.
- 6.3.1 Subsequent Application Fee. The application fee paid by Louisville Telephone for its request to modify the use of the Collocation Space shall be dependent upon the level of assessment needed for the modification requested. Where the Subsequent Application does not require assessment for provisioning or construction work by BellSouth, no Subsequent Application fee will be required. The fee for a Subsequent Application where the modification requested has limited effect (e.g., requires limited assessment and no capital expenditure by BellSouth) shall be the Subsequent Application Fee as set forth in Exhibit C. If the modification requires capital expenditure assessment, a full Application Fee shall apply. The Subsequent Application is Bona Fide when it is complete and accurate, meaning that all required fields on the Application are completed with the appropriate type of information.
- Space Preferences. If Louisville Telephone has previously requested and received a Space Availability Report for the Premises, Louisville Telephone may submit up to three (3) space preferences on their application identifying specific space identification numbers as referenced on the Space Availability Report. In the event that BellSouth can not accommodate the Louisville Telephone's preference(s), Louisville Telephone may elect to accept the space allocated by BellSouth or may cancel its application and submit another application requesting additional preferences, which will be treated as a new application and an application fee will apply.
- 6.5 Space Availability Notification.
- Unless otherwise specified, BellSouth will respond to an application within ten (10) calendar days as to whether space is available or not available within a BellSouth Premises. BellSouth will also respond as to whether the Application is Bona Fide and if it is not Bona Fide the items necessary to cause the Application to become Bona Fide. If the amount of space requested is not available, BellSouth will notify Louisville Telephone of the amount of space that is available and no Application Fee shall apply. When BellSouth's response includes an amount of space less than that requested by

Louisville Telephone, or differently configured, Louisville Telephone must resubmit its Application to reflect the actual space available.

- BellSouth will respond to a Florida Application within fifteen (15) calendar days as to whether space is available or not available within a BellSouth Premises. BellSouth will also respond as to whether the Application is Bona Fide and if it is not Bona Fide the items necessary to cause the Application to become Bona Fide. If a lesser amount of space than requested is available, BellSouth will provide an Application Response for the amount of space that is available and an Application Fee will be assessed. When BellSouth's Application Response includes an amount of space less than that requested by Louisville Telephone or differently configured, Louisville Telephone must amend its Application to reflect the actual space available prior to submitting Bona Fide Firm Order.
- BellSouth will respond to a Louisiana Application within ten (10) calendar days for space availability for one (1) to ten (10) Applications; fifteen (15) calendar days for eleven (11) to twenty (20) Applications; and for more than twenty (20) Applications, it is increased by five (5) calendar days for every five additional Applications received within five (5) business days. If the amount of space requested is not available, BellSouth will notify Louisville Telephone of the amount of space that is available and no Application Fee shall apply. When BellSouth's response includes an amount of space less than that requested by Louisville Telephone or differently configured, Louisville Telephone must resubmit its Application to reflect the actual space available. BellSouth will also respond as to whether the Application is Bona Fide and if it is not Bona Fide the items necessary to cause the Application to become Bona Fide.
- Denial of Application. If BellSouth notifies Louisville Telephone that no space is available ("Denial of Application"), BellSouth will not assess an Application Fee. After notifying Louisville Telephone that BellSouth has no available space in the requested Premises, BellSouth will allow Louisville Telephone, upon request, to tour the entire Premises within ten (10) calendar days of such Denial of Application. In order to schedule said tour within ten (10) calendar days, the request for a tour of the Premises must be received by BellSouth within five (5) calendar days of the Denial of Application.
- 6.7 <u>Filing of Petition for Waiver</u>. Upon Denial of Application BellSouth will timely file a petition with the Commission pursuant to 47 U.S.C. § 251(c)(6). BellSouth shall provide to the Commission any information requested by that Commission. Such information shall include which space, if any, BellSouth or any of BellSouth's affiliates have reserved for future use and a detailed description of the specific future uses for which the space has been reserved. Subject to an appropriate nondisclosure agreement or provision, BellSouth shall permit Louisville Telephone to inspect any floor plans or diagrams that BellSouth provides to the Commission.

- Maiting List. On a first-come, first-served basis governed by the date of receipt of an Application or Letter of Intent, BellSouth will maintain a waiting list of requesting carriers who have either received a Denial of Application or, where it is publicly known that the Premises is out of space, have submitted a Letter of Intent to collocate. BellSouth will notify the telecommunications carriers on the waiting list that can be accommodated by the amount of space that becomes available according to the position of the telecommunications carriers on said waiting list.
- 6.8.1 In Florida, on a first-come, first-served basis governed by the date of receipt of an Application or Letter of Intent, BellSouth will maintain a waiting list of requesting carriers who have either received a Denial of Application or, where it is publicly known that the Premises is out of space, have submitted a Letter of Intent to collocate. Sixty (60) days prior to space becoming available, if known, BellSouth will notify the Florida PSC and the telecommunications carriers on the waiting list by mail when space becomes available according to the position of telecommunications carrier on said waiting list. If not known sixty (60) days in advance, BellSouth shall notify the Florida PSC and the telecommunications carriers on the waiting list within two days of the determination that space is available. A CLEC that, upon denial of physical collocation, requests virtual collocation shall be automatically placed on the waiting list.
- When space becomes available, Louisville Telephone must submit an updated, complete, and correct Application to BellSouth within 30 calendar days of such notification. If Louisville Telephone has originally requested caged collocation space and cageless collocation space becomes available, Louisville Telephone may refuse such space and notify BellSouth in writing within that time that Louisville Telephone wants to maintain its place on the waiting list without accepting such space. Louisville Telephone may accept an amount of space less than its original request by submitting an Application as set forth above, and upon request, may maintain its position on the waiting list for the remaining space that was initially requested. If Louisville Telephone does not submit such an Application or notify BellSouth in writing as described above, BellSouth will offer such space to the next CLEC on the waiting list and remove Louisville Telephone from the waiting list. Upon request, BellSouth will advise Louisville Telephone as to its position on the list.
- 6.9 <u>Public Notification</u>. BellSouth will maintain on its Interconnection Services website a notification document that will indicate all Central Offices that are without available space. BellSouth shall update such document within ten (10) calendar days of the date BellSouth becomes aware that there is insufficient space to accommodate physical collocation. BellSouth will also post a document on its Interconnection Services website that contains a general notice where space has become available in a Central Office previously on the space exhaust list.
- 6.10 Application Response.

- 6.10.1 In Alabama, Kentucky and North Carolina, when space has been determined to be available, BellSouth will provide a written response ("Application Response") within twenty-three (23) business days of the receipt of a Bona Fide Application, which will include, at a minimum, the configuration of the space, the Cable Installation Fee, Cable Records Fee, and the space preparation fees, as described in Section 8.
- 6.10.2 In South Carolina and Mississippi, BellSouth will provide a written response ("Application Response") within thirty (30) calendar days of receipt of a Bona Fide Application. The Application Response will include, at a minimum, the configuration of the space, the Cable Installation Fee, Cable Records Fee, and the space preparation fees, as described in Section 8. When multiple applications are submitted in a state within a fifteen (15) calendar day window, BellSouth will respond to the Bona Fide Applications as soon as possible, but no later than the following: within thirty (30) calendar days for Bona Fide Applications one (1) to five (5); within thirty-six (36) calendar days for Bona Fide Applications six (6) to ten (10); within forty-two (42) calendar days for Bona Fide Applications eleven (11) to fifteen (15). Response intervals for multiple Bona Fide Applications submitted within the same timeframe for the same state in excess of fifteen (15) must be negotiated. All negotiations shall consider the total volume from all requests from telecommunications companies for collocation.
- 6.10.3 In Tennessee, BellSouth will provide a written response ("Application Response") within thirty (30) calendar days of receipt of a Bona Fide Application. The Application Response will include, at a minimum, the configuration of the space, the Cable Installation Fee, Cable Records Fee, and the space preparation fees, as described in Section 8.
- In Florida, within fifteen (15) calendar days of receipt of a Bona Fide Application, when space has been determined to be available or when a lesser amount of space than that requested is available, then with respect to the space available, BellSouth will provide a written response ("Application Response") including sufficient information to enable Louisville Telephone to place a Firm Order. The Application Response will include, at a minimum, the configuration of the space, the Cable Installation Fee, Cable Records Fee, and the space preparation fees, as described in Section 8. When Louisville Telephone submits ten (10) or more Applications within ten (10) calendar days, the initial fifteen (15) day response period will increase by ten (10) days for every additional ten (10) Applications or fraction thereof.
- 6.10.5 In Georgia, when space has been determined to be available for caged or cageless arrangements, BellSouth will provide a written response ("Application Response") within twenty (20) calendar days of receipt of a Bona Fide Application. The Application Response will include, at a minimum, the configuration of the space, the Cable Installation Fee, Cable Records Fee, and the space preparation fees, as described in Section 8.

6.10.6 In Louisiana, when space has been determined to be available, BellSouth will provide a written response ("Application Response") within thirty (30) calendar days for one (1) to ten (10) Applications; thirty-five (35) calendar days for eleven (11) to twenty (20) Applications; and for requests of more than twenty (20) Application it is increased by five (5) calendar days for every five (5) Applications received within five (5) business days. The Application Response will include, at a minimum, the configuration of the space, the Cable Installation Fee, Cable Records Fee, and the space preparation fees, as described in Section 8.

### 6.11 <u>Application Modifications</u>.

6.11.1 If a modification or revision is made to any information in the Bona Fide Application prior to Bona Fide Firm Order, with the exception of modifications to Customer Information, Contact Information or Billing Contact Information, either at the request of Louisville Telephone or necessitated by technical considerations, said Application shall be considered a new Application and shall be handled as a new Application with respect to response and provisioning intervals and BellSouth may charge Louisville Telephone an application fee. Where the Application Modification does not require assessment for provisioning or construction work by BellSouth, no application fee will be required. The fee for an Application Modification where the modification requested has limited effect (e.g., requires limited assessment and no capital expenditure by BellSouth) shall be the Subsequent Application Fee as set forth in Exhibit C. Major changes such as requesting additional space or adding equipment may require Louisville Telephone to submit the Application with an Application Fee.

#### 6.12 Bona Fide Firm Order.

- 6.12.1 In Alabama, Kentucky, North Carolina, and Tennessee, Louisville Telephone shall indicate its intent to proceed with equipment installation in a BellSouth Premises by submitting a Physical Expanded Interconnection Firm Order document ("Firm Order") to BellSouth. A Firm Order shall be considered Bona Fide when Louisville Telephone has completed the Application/Inquiry process described in Section 6, preceding, and has submitted the Firm Order document indicating acceptance of the Application Response provided by BellSouth. The Bona Fide Firm Order must be received by BellSouth no later than five (5) business days after BellSouth's Application Response to Louisville Telephone's Bona Fide Application.
- 6.12.2 Except as otherwise provided, in all States that have ordered provisioning intervals but not addressed Firm Order intervals, the following shall apply.\_Louisville Telephone shall indicate its intent to proceed with equipment installation in a BellSouth Premises by submitting a Firm Order to BellSouth. The Bona Fide Firm Order must be received by BellSouth no later than thirty (30) calendar days after BellSouth's Application Response to Louisville Telephone's Bona Fide Application or the Application will expire.

6.12.3 BellSouth will establish a firm order date based upon the date BellSouth is in receipt of a Bona Fide Firm Order. BellSouth will acknowledge the receipt of Louisville Telephone's Bona Fide Firm Order within seven (7) calendar days of receipt indicating that the Bona Fide Firm Order has been received. A BellSouth response to a Bona Fide Firm Order will include a Firm Order Confirmation containing the firm order date. No revisions will be made to a Bona Fide Firm Order.

## 7. <u>Construction and Provisioning</u>

- 7.1 <u>Construction and Provisioning Intervals</u>
- 7.1.1 In Alabama (Caged Only), Kentucky, and North Carolina, BellSouth will complete construction for collocation arrangements within seventy-six (76) business days from receipt of an Application or as agreed to by the Parties. Under extraordinary conditions, BellSouth will complete construction for collocation arrangements within ninety-one (91) business days. Examples of extraordinary conditions include, but are not limited to, extended license or permitting intervals; major BellSouth equipment rearrangement or addition; power plant addition or upgrade; major mechanical addition or upgrade; major upgrade for ADA compliance; environmental hazard or hazardous materials abatement; and arrangements for which equipment shipping intervals are extraordinary in length. In the event Louisville Telephone submits a forecast as described in the following section three (3) months or more prior to the application date, the above intervals shall apply. In the event Louisville Telephone submits such a forecast between two (2) months and three (3) months prior to the application date, the above intervals may be extended by one (1) additional month. In the event Louisville Telephone submits such a forecast less than two (2) months prior to the application date, the above intervals may be extended by sixty (60) calendar days. BellSouth will attempt to meet standard intervals for unforecasted requests and any interval adjustments will be discussed with Louisville Telephone at the time the application is received. Raw space, which is space lacking the necessary infrastructure to provide collocation space including but not limited to HVAC, Power, etc.), conversion time frames fall outside the normal intervals and are negotiated on an individual case basis. Additionally, installations to existing collocation arrangements for line sharing or line splitting, which include adding cable, adding cable and splitter, and adding a splitter, will be forty five (45) business days from receipt of an Application.
- 7.1.1.1 To be considered a timely and accurate forecast, Louisville Telephone must submit to BellSouth the CLEC Forecast Form, as set forth in exhibit B attached hereto, containing the following information: Central Office/Serving Wire Center CLLI, number of Caged square feet and/or Cageless bays, number of DS0, DS1, DS3 frame terminations, number of fused amps and planned application date.
- 7.1.2 In Alabama (Cageless), BellSouth will complete construction for cageless collocation arrangements under ordinary conditions as soon as possible and within a maximum of

sixty (60) calendar days from receipt of a Bona Fide Firm Order and ninety (90) calendar days for extraordinary conditions or as agreed to by the Parties. Ordinary conditions are defined as space available with only minor changes to support systems required, such as but not limited to, HVAC, cabling and the power plant(s). Extraordinary conditions are defined to include but are not limited to major BellSouth equipment rearrangement or addition; power plant addition or upgrade; major mechanical addition or upgrade; major upgrade for ADA compliance; environmental hazard or hazardous materials abatement; and arrangements for which equipment shipping intervals are extraordinary in length. The Parties may mutually agree to renegotiate an alternative provisioning interval or BellSouth may seek a waiver from this interval from the Commission.

- 7.1.3 In Florida, BellSouth will complete construction for collocation arrangements as soon as possible and within a maximum of ninety (90) calendar days from receipt of a Bona Fide Firm Order or as agreed to by the Parties. For changes to collocation space after initial space completion ("Augmentation"), BellSouth will complete construction for collocation arrangements as soon as possible and within a maximum of forty-five (45) calendar days from receipt of a Bona Fide Firm Order or as agreed to by the Parties. If BellSouth does not believe that construction will be completed within the relevant time frame and BellSouth and Louisville Telephone cannot agree upon a completion date, within forty-five (45) calendar days of receipt of the Bona Fide Firm Order for an initial request, and within thirty (30) calendar days for Augmentations, BellSouth may seek an extension from the Florida PSC.
- 7.1.4 In Georgia, BellSouth will complete construction for caged collocation arrangements under ordinary conditions as soon as possible and within a maximum of ninety (90) calendar days from receipt of a Bona Fide Firm Order or as agreed to by the Parties. BellSouth will complete construction for cageless collocation arrangements under ordinary conditions as soon as possible and within a maximum of sixty (60) calendar days from receipt of a Bona Fide Firm Order and ninety (90) calendar days for extraordinary conditions or as agreed to by the Parties. Ordinary conditions are defined as space available with only minor changes to support systems required, such as but not limited to, HVAC, cabling and the power plant(s). Extraordinary conditions are defined to include but are not limited to major BellSouth equipment rearrangement or addition; power plant addition or upgrade; major mechanical addition or upgrade; major upgrade for ADA compliance; environmental hazard or hazardous materials abatement; and arrangements for which equipment shipping intervals are extraordinary in length. The Parties may mutually agree to renegotiate an alternative provisioning interval or BellSouth may seek a waiver from this interval from the Commission.
- 7.1.5 In Louisiana, BellSouth will complete construction for collocation arrangements under ordinary conditions as soon as possible and within a maximum of ninety (90) calendar days for caged and sixty (60) calendar days for cageless from receipt of a Bona Fide Firm Order for an initial request, and within sixty (60) calendar days for an Augmentation, or as agreed to by the Parties. Ordinary conditions are defined as space available with only minor changes to support systems required, such as but not

limited to, HVAC, cabling and the power plant(s). BellSouth will complete construction of all other Collocation Space ("extraordinary conditions") within one hundred twenty (120) calendar days for caged and ninety (90) calendar days for cageless from the receipt of a Bona Fide Firm Order. Examples of extraordinary conditions include but are not limited to, extended license or permitting intervals; major BellSouth equipment rearrangement or addition; power plant addition or upgrade; major mechanical addition or upgrade; major upgrade for ADA compliance; environmental hazard or hazardous materials abatement; and arrangements for which equipment shipping intervals are extraordinary in length. The Parties may mutually agree to renegotiate an alternative provisioning interval or BellSouth may seek a waiver from this interval from the Commission.

- 7.1.6 In Mississippi, excluding the time interval required to secure the appropriate government licenses and permits, BellSouth will complete construction for collocation arrangements under ordinary conditions as soon as possible and within a maximum of ninety (90) calendar days from receipt of a Bona Fide Firm Order or as agreed to by the Parties. Ordinary conditions are defined as space available with only minor changes to support systems required, such as but not limited to, HVAC, cabling and the power plant(s). Excluding the time interval required to secure the appropriate government licenses and permits, BellSouth will complete construction of all other Collocation Space ("extraordinary conditions") within one hundred twenty (120) calendar days of the receipt of a Bona Fide Firm Order. Examples of extraordinary conditions include but are not limited to, extended license or permitting intervals; major BellSouth equipment rearrangement or addition; power plant addition or upgrade; major mechanical addition or upgrade; major upgrade for ADA compliance; environmental hazard or hazardous materials abatement; and arrangements for which equipment shipping intervals are extraordinary in length. The Parties may mutually agree to renegotiate an alternative provisioning interval or BellSouth may seek a waiver from this interval from the Commission.
- 7.1.7 In South Carolina, BellSouth will complete the construction and provisioning activities for cageless and caged collocation arrangements as soon as possible, but no later than ninety (90) calendar days from receipt of a bona fide firm order. The Parties may mutually agree to renegotiate an alternative provisioning interval or BellSouth may seek a waiver from this interval from the Commission.
- 7.1.8 In Tennessee, BellSouth will complete construction for collocation arrangements under Ordinary Conditions as follows: (i) for caged collocation arrangements, within a maximum of 90 calendar days from receipt of an Bona Fide Firm Order, or as agreed to by the Parties; (ii) for cageless collocation arrangements, within 30 calendar days from receipt of a Bona Fide Firm Order when there is conditioned space and Louisville Telephone installs the bays/racks. In no event shall the provisioning interval for cageless collocation exceed 90 calendar days from the receipt of a Bona Fide Firm Order, or as agreed to by the parties. Under extraordinary conditions, BellSouth may elect to renegotiate an alternative provisioning interval with Louisville Telephone or seek a waiver from this interval from the Commission. For the purpose of defining

conditioned space as referenced in the TRA order setting intervals for cageless collocation in Tennessee, conditioned space is defined as follows: i) floor space must be available; ii) floor space must be equipped with adequate air conditioning to accommodate equipment listed on application; iii) Cable racking, any fiber duct, riser cable support structure and power cable support structure must be in place to support equipment listed on the application; and iv) power plant capacity at BDFB or main power board must be available. If LGX or DGX equipment is requested on the application and adequate existing capacity is not available then conditioned is considered unavailable. If BellSouth is required by the application to place power cabling, conditioned space is considered unavailable.

- 7.2 <u>Joint Planning</u>. Joint planning between BellSouth and Louisville Telephone will commence within a maximum of twenty (20) calendar days from BellSouth's receipt of a Bona Fide Firm Order. BellSouth will provide the preliminary design of the Collocation Space and the equipment configuration requirements as reflected in the Bona Fide Application and affirmed in the Bona Fide Firm Order. The Collocation Space completion time period will be provided to Louisville Telephone during joint planning.
- 7.3 <u>Permits</u>. Each Party or its agents will diligently pursue filing for the permits required for the scope of work to be performed by that Party or its agents within ten (10) calendar days of the completion of finalized construction designs and specifications.
- Acceptance Walk Through. Louisville Telephone will schedule and complete an acceptance walkthrough of each Collocation Space with BellSouth within fifteen (15) days of BellSouth's notifying Louisville Telephone that the collocation space is ready for occupancy. In the event that Louisville Telephone fails to complete an acceptance walkthrough within this fifteen (15) day interval, the Collocation Space shall be deemed accepted by Louisville Telephone. BellSouth will correct any deviations to Louisville Telephone's original or jointly amended requirements within seven (7) calendar days after the walk through, unless the Parties jointly agree upon a different time frame.
- Use of BellSouth Certified Supplier. Louisville Telephone shall select a supplier which has been approved as a BellSouth Certified Supplier to perform all engineering and installation work. Louisville Telephone and Louisville Telephone's BellSouth Certified Supplier must follow and comply with all BellSouth requirements outlined in BellSouth's TR 73503, TR 73519, TR 73572, and TR 73564. In some cases, Louisville Telephone must select separate BellSouth Certified Suppliers for transmission equipment, switching equipment and power equipment. BellSouth shall provide Louisville Telephone with a list of BellSouth Certified Suppliers upon request. The BellSouth Certified Supplier(s) shall be responsible for installing Louisville Telephone's equipment and components, extending power cabling to the BellSouth power distribution frame, performing operational tests after installation is complete, and notifying BellSouth's equipment engineers and Louisville Telephone upon successful completion of installation, etc. The BellSouth Certified Supplier shall bill

Louisville Telephone directly for all work performed for Louisville Telephone pursuant to this Attachment and BellSouth shall have no liability for nor responsibility to pay such charges imposed by the BellSouth Certified Supplier. BellSouth shall consider certifying Louisville Telephone or any supplier proposed by Louisville Telephone. All work performed by or for Louisville Telephone shall conform to generally accepted industry guidelines and standards.

- Alarm and Monitoring. BellSouth shall place environmental alarms in the Premises for the protection of BellSouth equipment and facilities. Louisville Telephone shall be responsible for placement, monitoring and removal of environmental and equipment alarms used to service Louisville Telephone's Collocation Space. Upon request, BellSouth will provide Louisville Telephone with applicable tariffed service(s) to facilitate remote monitoring of collocated equipment by Louisville Telephone. Both Parties shall use best efforts to notify the other of any verified environmental condition known to that Party.
- 7.7 Virtual to Physical Collocation Relocation. In the event physical collocation space was previously denied at a location due to technical reasons or space limitations, and physical collocation space has subsequently become available, Louisville Telephone may relocate its virtual collocation arrangements to physical collocation arrangements and pay the appropriate fees for physical collocation and for the rearrangement or reconfiguration of services terminated in the virtual collocation arrangement, as outlined in the appropriate BellSouth tariffs. In the event that BellSouth knows when additional space for physical collocation may become available at the location requested by Louisville Telephone, such information will be provided to Louisville Telephone in BellSouth's written denial of physical collocation. To the extent that (i) physical Collocation Space becomes available to Louisville Telephone within 180 calendar days of BellSouth's written denial of Louisville Telephone's request for physical collocation, (ii) BellSouth had knowledge that the space was going to become available, and (iii) Louisville Telephone was not informed in the written denial that physical Collocation Space would become available within such 180 calendar days, then Louisville Telephone may relocate its virtual collocation arrangement to a physical collocation arrangement and will receive a credit for any nonrecurring charges previously paid for such virtual collocation. Louisville Telephone must arrange with a BellSouth Certified Supplier for the relocation of equipment from its virtual Collocation Space to its physical Collocation Space and will bear the cost of such relocation.
- 7.8 <u>Virtual to Physical Conversion (In Place).</u> Virtual collocation arrangements may be converted to "in-place" physical arrangements if the potential conversion meets the following four criteria: 1) there is no change in the amount of equipment or the configuration of the equipment that was in the virtual collocation arrangement; 2) the conversion of the virtual collocation arrangement will not cause the equipment or the results of that conversion to be located in a space that BellSouth has reserved for its own future needs; 3) the converted arrangement does not limit BellSouth's ability to secure its own equipment and facilities due to the location of the virtual collocation

arrangement; and 4) any changes to the arrangement can be accommodated by existing power, HVAC, and other requirements. The application fee for the conversion from virtual to in-place, physical collocation is as set forth in Exhibit C. Unless otherwise specified, BellSouth will complete virtual to in-place physical collocation conversions within sixty (60) calendar days.

- 7.8.1 In Florida, for Virtual to Physical conversions in place that require no physical changes, the only applicable charges shall cover the administrative billing and engineering records updates.
- 7.8.2 In Tennessee, BellSouth will complete Virtual to Physical conversions in place within thirty (30) calendar days.
- 7.9 <u>Cancellation</u>. If, at anytime prior to space acceptance, Louisville Telephone cancels its order for the Collocation Space(s) ("Cancellation"), BellSouth will bill the applicable non-recurring rate for any and all work processes for which work has begun. In Georgia, if Louisville Telephone cancels its order for Collocation Space at any time prior to space acceptance, BellSouth will bill Louisville Telephone for all costs incurred prior to the date of Cancellation and for any costs incurred as a direct result of the Cancellation, not to exceed the total amount that would have been due had the order not been cancelled.
- 7.10 <u>Licenses.</u> Louisville Telephone, at its own expense, will be solely responsible for obtaining from governmental authorities, and any other appropriate agency, entity, or person, all rights, privileges, and licenses necessary or required to operate as a provider of telecommunications services to the public or to occupy the Collocation Space.
- 7.11 <u>Environmental Compliance.</u> The Parties agree to utilize and adhere to the Environmental Hazard Guidelines identified as Exhibit A attached hereto.

# 8. Rates and Charges

- 8.1 BellSouth shall assess an Application Fee via a service order, which shall be issued at the time BellSouth responds that space is available pursuant to Section 2. Payment of said Application Fee will be due as dictated by Louisville Telephone's current billing cycle and is non-refundable.
- 8.1.1 In Tennessee the applicable Application Fee is the Planning Fee for both Applications and Subsequent Applications placed by Louisville Telephone.
- 8.2 Space Preparation
- 8.2.1 <u>Recurring Charges.</u> The recurring charges for space preparation begin on the date Louisville Telephone executes the written document accepting the collocation space pursuant to section 4 or on the date Louisville Telephone first occupies collocation

space, whichever is first. If Louisville Telephone fails to schedule and complete an acceptance walk through within fifteen (15) days after BellSouth releases the space for occupancy, BellSouth shall begin billing Louisville Telephone for recurring charges as of the sixteenth day after BellSouth releases the collocation space.

- 8.2.2 Space preparation fees consist of a nonrecurring charge for Firm Order Processing and monthly recurring charges for Central Office Modifications, assessed per arrangement, per square foot, and Common Systems Modifications, assessed per arrangement, per square foot for cageless collocation and per cage for caged collocation. Louisville Telephone shall remit payment of the nonrecurring Firm Order Processing Fee coincident with submission of a Bona Fide Firm Order. The charges recover the costs associated with preparing the Collocation Space, which includes survey, engineering of the Collocation Space, design and modification costs for network, building and support systems. In the event Louisville Telephone opts for cageless space, the space preparation fees will be assessed based on the total floor space dedicated to Louisville Telephone as prescribed in this Section 8.
- 8.2.3 Space Preparation Fee (Florida). Space preparation fees include a nonrecurring charge for Firm Order Processing and monthly recurring charges for Central Office Modifications, assessed per arrangement, per square foot, and Common Systems Modifications, assessed per arrangement, per square foot for cageless and per cage for caged collocation. Louisville Telephone shall remit payment of the nonrecurring Firm Order Processing Fee coincident with submission of a Bona Fide Firm Order. The charges recover the costs associated with preparing the Collocation Space, which includes survey, engineering of the Collocation Space, design and modification costs for network, building and support systems. In the event Louisville Telephone opts for cageless space, space preparation fees will be assessed based on the total floor space dedicated to Louisville Telephone as prescribed in this Section 8.
- 8.2.4 <u>Space Preparation Fee (Georgia)</u>. In Georgia, the Space Preparation Fee is a one time fee, assessed per arrangement, per location. It recovers a portion of costs associated with preparing the Collocation Space, which includes survey, engineering of the Collocation Space, design and modification costs for network, power, building and support systems. This is a set fee of \$100 per square foot as established by the Georgia Public Service Commission Order in Docket No. 7016 U. In the event Louisville Telephone opts for non enclosed space, the space preparation fee will be assessed based on the total floor space dedicated to Louisville Telephone as prescribed in Section 8 and will be billed based upon Louisville Telephone's first billing cycle after Firm Order.
- 8.2.5 <u>Space Preparation Fee (North Carolina)</u>. In North Carolina, space preparation fees consist of monthly recurring charges for Central Office Modifications, assessed per arrangement, per square foot; Common Systems Modifications, assessed per arrangement, per square foot for cageless and per cage for caged collocation; and Power, assessed per the nominal –48V DC ampere requirements specified by Louisville Telephone on the Bona Fide Application. The charges recover the costs

associated with preparing the Collocation Space, which includes survey, engineering of the Collocation Space, design and modification costs for network, building and support systems. In the event Louisville Telephone opts for cageless space, the space preparation fees will be assessed based on the total floor space dedicated to Louisville Telephone as described in this Section 8.

- 8.3 Cable Installation. Cable Installation Fee(s) are assessed per entrance cable placed.
- 8.4 Floor Space. The Floor Space Charge includes reasonable charges for lighting, HVAC, and other allocated expenses associated with maintenance of the Premises but does not recover any power-related costs incurred by BellSouth. When the Collocation Space is enclosed, Louisville Telephone shall pay floor space charges based upon the number of square feet so enclosed. When the Collocation Space is not enclosed, Louisville Telephone shall pay floor space charges based upon the following floor space calculation: [(depth of the equipment lineup in which the rack is placed) + (0.5 x maintenance aisle depth) + (0.5 x wiring aisle depth)] X (width of rack and )spacers). For purposes of this calculation, the depth of the equipment lineup shall consider the footprint of equipment racks plus any equipment overhang. BellSouth will assign unenclosed Collocation Space in conventional equipment rack lineups where feasible. In the event Louisville Telephone's collocated equipment requires special cable racking, isolated grounding or other treatment which prevents placement within conventional equipment rack lineups, Louisville Telephone shall be required to request an amount of floor space sufficient to accommodate the total equipment arrangement.
- 8.4.1 The recurring charges for floor space begin on the date Louisville Telephone executes the written document accepting the collocation space pursuant to section 4 or on the date Louisville Telephone first occupies collocation space, whichever is first. If Louisville Telephone fails to schedule and complete an acceptance walk through within fifteen (15) days after BellSouth releases the space for occupancy, BellSouth shall begin billing Louisville Telephone for recurring charges as of the sixteenth day after BellSouth releases the collocation space.
- 8.5 <u>Power.</u> BellSouth shall make available –48 Volt (-48V) DC power for Louisville Telephone's Collocation Space at a BellSouth Power Board or BellSouth Battery Distribution Fuse Bay ("BDFB") at Louisville Telephone's option within the Premises.
- 8.5.1 Recurring charges for -48V DC power will be assessed per ampere per month based upon the BellSouth Certified Supplier engineered and installed power feed fused ampere capacity. Rates include redundant feeder fuse positions (A&B) and common cable rack to Louisville Telephone's equipment or space enclosure. Recurring power charges begin on the Space Ready Date, or on the date Louisville Telephone first occupies the Collocation Space, whichever is sooner. When obtaining power from a BDFB, fuses and power cables (A&B) must be engineered (sized), and installed by Louisville Telephone's BellSouth Certified Supplier. When obtaining power from a BellSouth power board, power cables (A&B) must be engineered (sized), and installed

by Louisville Telephone's BellSouth Certified power Supplier. Louisville Telephone is responsible for contracting with a BellSouth Certified Supplier for power distribution feeder cable runs from a BellSouth BDFB or power board to Louisville Telephone's equipment. Determination of the BellSouth BDFB or BellSouth power board as the power source will be made at BellSouth's sole, but reasonable, discretion. The BellSouth Certified Supplier contracted by Louisville Telephone must provide BellSouth a copy of the engineering power specification prior to the day on which Louisville Telephone's equipment becomes operational. BellSouth will provide the common power feeder cable support structure between the BellSouth BDFB or power board and Louisville Telephone's arrangement area. Louisville Telephone shall contract with a BellSouth Certified Supplier who will be responsible for the following: dedicated power cable support structure within Louisville Telephone's arrangement, power cable feeds, and terminations of cable. Any terminations at a BellSouth power board must be performed by a BellSouth Certified power Supplier. Louisville Telephone shall comply with all applicable National Electric Code (NEC), BellSouth TR73503, Telcordia (BellCore) and ANSI Standards regarding power cabling.

- 8.5.2 If BellSouth has not previously invested in power plant capacity for collocation at a specific site, Louisville Telephone has the option to add its own dedicated power plant; provided, however, that such work shall be performed by a BellSouth Certified Supplier who shall comply with BellSouth's guidelines and specifications. Where the addition of Louisville Telephone's dedicated power plant results in construction of a new power plant room, upon termination of Louisville Telephone's right to occupy collocation space at such site, Louisville Telephone shall have the right to remove its equipment from the power plant room, but shall otherwise leave the room intact.
- 8.5.3 If Louisville Telephone elects to install its own DC Power Plant, BellSouth shall provide AC power to feed Louisville Telephone's DC Power Plant. Charges for AC power will be assessed per breaker ampere per month. Rates include the provision of commercial and standby AC power. When obtaining power from a BellSouth service panel, protection devices and power cables must be engineered (sized), and installed by Louisville Telephone's BellSouth Certified Supplier except that BellSouth shall engineer and install protection devices and power cables for Adjacent Collocation. Louisville Telephone's BellSouth Certified Supplier must also provide a copy of the engineering power specification prior to the equipment becoming operational. Charges for AC power shall be assessed pursuant to the rates specified in Exhibit C. AC power voltage and phase ratings shall be determined on a per location basis. At Louisville Telephone's option, Louisville Telephone may arrange for AC power in an Adjacent Collocation arrangement from a retail provider of electrical power.
- 8.5.4 In Tennessee, Recurring charges for -48V DC power consumption will be assessed per ampere per month based upon the engineered and installed power feed fused ampere capacity. Rates include redundant feeder fuse positions (A&B) and common cable rack to Louisville Telephone's equipment or space enclosure. Louisville Telephone shall contract with a Certified Supplier who will be responsible for the following:

Page 29

- dedicated power cable support structure within Louisville Telephone's arrangement and terminations of cable within the collocation space.
- 8.5.5 In Tennessee, Non recurring charges for –48V DC power distribution will be based on the common power feeder cable support structure between the BellSouth BDFB and Louisville Telephone's arrangement area.
- 8.5.6 In Louisiana, Louisville Telephone has the option to purchase power directly from an electric utility company. Under such an option, Louisville Telephone is responsible for contracting with the electric utility company for their own power feed and meter, and is financially responsible for purchasing all equipment necessary to accomplish the arrangement, including inverters, batteries, power boards, bus bars, BDFBs, backup power supplies and cabling. The actual work to install this arrangement must be performed by a certified vendor hired by Louisville Telephone Louisville Telephone must comply with all applicable safety codes, including the National Electric Safety Codes, in installing this power arrangement. Any floor space, cable racking, etc utilized by Louisville Telephone in provisioning said power will be billed on an ICB basis.
- 8.6 <u>Security Escort.</u> A security escort will be required whenever Louisville Telephone or its approved agent desires access to the entrance manhole or must have access to the Premises after the one accompanied site visit allowed pursuant to Section 5 prior to completing BellSouth's Security Training requirements. Rates for a security escort are assessed according to the schedule appended hereto as Exhibit C beginning with the scheduled escort time. BellSouth will wait for one-half (1/2) hour after the scheduled time for such an escort and Louisville Telephone shall pay for such half-hour charges in the event Louisville Telephone fails to show up.
- 8.7 <u>Cable Record charges.</u> These charges apply for work required to build cable records in BellSouth systems. The VG/DS0 per cable record charge is for a maximum of 3600 records. The Fiber cable record charge is for a maximum of 99 records.
- 8.8 Other. If no rate is identified in the contract, the rate for the specific service or function will be negotiated by the Parties upon request by either Party. Payment of all other charges under this Attachment shall be due thirty (30) calendar days after receipt of the bill (payment due date). Louisville Telephone will pay a late payment charge of the lessor of one and one half percent or the legal interest rate assessed monthly on any balance which remains unpaid after the payment due date.

## 9. <u>Insurance</u>

9.1 Louisville Telephone shall, at its sole cost and expense, procure, maintain, and keep in force insurance as specified in this Section 9 and underwritten by insurance companies licensed to do business in the states applicable under this Attachment and having a Best's Insurance Rating of A-.

- 9.2 Louisville Telephone shall maintain the following specific coverage:
- 9.2.1 Commercial General Liability coverage in the amount of ten million dollars (\$10,000,000.00) or a combination of Commercial General Liability and Excess/Umbrella coverage totaling not less than ten million dollars (\$10,000,000.00). BellSouth shall be named as an Additional Insured on the Commercial General Liability policy as specified herein.
- 9.2.2 Statutory Workers Compensation coverage and Employers Liability coverage in the amount of one hundred thousand dollars (\$100,000.00) each accident, one hundred thousand dollars (\$100,000.00) each employee by disease, and five hundred thousand dollars (\$500,000.00) policy limit by disease.
- 9.2.3 All Risk Property coverage on a full replacement cost basis insuring all of Louisville Telephone's real and personal property situated on or within BellSouth's Central Office location(s).
- 9.2.4 Louisville Telephone may elect to purchase business interruption and contingent business interruption insurance, having been advised that BellSouth assumes no liability for loss of profit or revenues should an interruption of service occur.
- 9.3 The limits set forth in Section 9.2 above may be increased by BellSouth from time to time during the term of this Attachment upon thirty (30) days notice to Louisville Telephone to at least such minimum limits as shall then be customary with respect to comparable occupancy of BellSouth structures.
- 9.4 All policies purchased by Louisville Telephone shall be deemed to be primary and not contributing to or in excess of any similar coverage purchased by BellSouth. All insurance must be in effect on or before the date equipment is delivered to BellSouth's Premises and shall remain in effect for the term of this Attachment or until all Louisville Telephone's property has been removed from BellSouth's Premises, whichever period is longer. If Louisville Telephone fails to maintain required coverage, BellSouth may pay the premiums thereon and seek reimbursement of same from Louisville Telephone.
- 9.5 Louisville Telephone shall submit certificates of insurance reflecting the coverage required pursuant to this Section a minimum of ten (10) business days prior to the commencement of any work in the Collocation Space. Failure to meet this interval may result in construction and equipment installation delays. Louisville Telephone shall arrange for BellSouth to receive thirty (30) business days' advance notice of cancellation from Louisville Telephone's insurance company. Louisville Telephone shall forward a certificate of insurance and notice of cancellation/non-renewal to BellSouth at the following address:

BellSouth Telecommunications, Inc. Attn.: Risk Management Coordinator

17H53 BellSouth Center

675 W. Peachtree Street Atlanta, Georgia 30375

- 9.6 Louisville Telephone must conform to recommendations made by BellSouth's fire insurance company to the extent BellSouth has agreed to, or shall hereafter agree to, such recommendations.
- 9.7 <u>Self-Insurance</u>. If Louisville Telephone's net worth exceeds five hundred million dollars (\$500,000,000), Louisville Telephone may elect to request self-insurance status in lieu of obtaining any of the insurance required in Sections 9.2.1 and 9.2.2. Louisville Telephone shall provide audited financial statements to BellSouth thirty (30) days prior to the commencement of any work in the Collocation Space. BellSouth shall then review such audited financial statements and respond in writing to Louisville Telephone in the event that self-insurance status is not granted to Louisville Telephone. If BellSouth approves Louisville Telephone for self-insurance, Louisville Telephone shall annually furnish to BellSouth, and keep current, evidence of such net worth that is attested to by one of Louisville Telephone's corporate officers. The ability to self-insure shall continue so long as the Louisville Telephone meets all of the requirements of this Section. If the Louisville Telephone subsequently no longer satisfies this Section, Louisville Telephone is required to purchase insurance as indicated by Sections 9.2.1 and 9.2.2.
- 9.8 The net worth requirements set forth in Section 9.7 may be increased by BellSouth from time to time during the term of this Attachment upon thirty (30) days' notice to Louisville Telephone to at least such minimum limits as shall then be customary with respect to comparable occupancy of BellSouth structures.
- 9.9 Failure to comply with the provisions of this Section will be deemed a material breach of this Attachment.

# 10. <u>Mechanics Liens</u>

10.1 If any mechanics lien or other liens shall be filed against property of either Party (BellSouth or Louisville Telephone), or any improvement thereon by reason of or arising out of any labor or materials furnished or alleged to have been furnished or to be furnished to or for the other Party or by reason of any changes, or additions to said property made at the request or under the direction of the other Party, the other Party directing or requesting those changes shall, within thirty (30) business days after receipt of written notice from the Party against whose property said lien has been filed, either pay such lien or cause the same to be bonded off the affected property in the manner provided by law. The Party causing said lien to be placed against the property of the other shall also defend, at its sole cost and expense, on behalf of the other, any action, suit or proceeding which may be brought for the enforcement of such liens and shall pay any damage and discharge any judgment entered thereon.

## 11. <u>Inspections</u>

BellSouth may conduct an inspection of Louisville Telephone's equipment and facilities in the Collocation Space(s) prior to the activation of facilities between Louisville Telephone's equipment and equipment of BellSouth. BellSouth may conduct an inspection if Louisville Telephone adds equipment and may otherwise conduct routine inspections at reasonable intervals mutually agreed upon by the Parties. BellSouth shall provide Louisville Telephone with a minimum of forty-eight (48) hours or two (2) business days, whichever is greater, advance notice of all such inspections. All costs of such inspection shall be borne by BellSouth.

## 12. Security and Safety Requirements

- Unless otherwise specified, Louisville Telephone will be required, at its own expense, to conduct a statewide investigation of criminal history records for each Louisville Telephone employee hired in the past five years being considered for work on the BellSouth Premises, for the states/counties where the Louisville Telephone employee has worked and lived for the past five years. Where state law does not permit statewide collection or reporting, an investigation of the applicable counties is acceptable. Louisville Telephone shall not be required to perform this investigation if an affiliated company of Louisville Telephone has performed an investigation of the Louisville Telephone employee seeking access, if such investigation meets the criteria set forth above. This requirement will not apply if Louisville Telephone has performed a pre-employment statewide investigation of criminal history records of the Louisville Telephone employee has worked and lived for the past five years or, where state law does not permit a statewide investigation, an investigation of the applicable counties.
- Louisville Telephone will be required to administer to their personnel assigned to the BellSouth Premises security training either provided by BellSouth, or meeting criteria defined by BellSouth.
- Louisville Telephone shall provide its employees and agents with picture identification, which must be worn, and visible at all times while in the Collocation Space or other areas in or around the Premises. The photo identification card shall bear, at a minimum, the employee's name and photo, and the Louisville Telephone's name. BellSouth reserves the right to remove from its premises any employee of Louisville Telephone not possessing identification issued by Louisville Telephone or who has violated any of BellSouth's policies as outlined in the CLEC Security Training documents. Louisville Telephone shall hold BellSouth harmless for any damages resulting from such removal of its personnel from BellSouth premises. Louisville Telephone shall be solely responsible for ensuring that any Guest of Louisville Telephone is in compliance with all subsections of this Section 12.

- Louisville Telephone shall not assign to the BellSouth Premises any personnel with records of felony criminal convictions. Louisville Telephone shall not assign to the BellSouth Premises any personnel with records of misdemeanor convictions, except for misdemeanor traffic violations, without advising BellSouth of the nature and gravity of the offense(s). BellSouth reserves the right to refuse building access to any Louisville Telephone personnel who have been identified to have misdemeanor criminal convictions. Notwithstanding the foregoing, in the event that Louisville Telephone chooses not to advise BellSouth of the nature and gravity of any misdemeanor conviction, Louisville Telephone may, in the alternative, certify to BellSouth that it shall not assign to the BellSouth Premises any personnel with records of misdemeanor convictions (other than misdemeanor traffic violations).
- 12.4.1 Louisville Telephone shall not knowingly assign to the BellSouth Premises any individual who was a former employee of BellSouth and whose employment with BellSouth was terminated for a criminal offense whether or not BellSouth sought prosecution of the individual for the criminal offense.
- 12.4.2 Louisville Telephone shall not knowingly assign to the BellSouth Premises any individual who was a former supplier of BellSouth and whose access to a BellSouth Premises was revoked due to commission of a criminal offense whether or not BellSouth sought prosecution of the individual for the criminal offense.
- For each Louisville Telephone employee or agent hired by Louisville Telephonewithin five years of being considered for work on the BellSouth Premises, who requires access to a BellSouth Premises pursuant to this agreement, Louisville Telephone shall furnish BellSouth, prior to an employee or agent gaining such access, a certification that the aforementioned background check and security training were completed. The certification will contain a statement that no felony convictions were found and certifying that the security training was completed by the employee. If the employee's criminal history includes misdemeanor convictions, Louisville Telephone will disclose the nature of the convictions to BellSouth at that time. In the alternative, Louisville Telephone may certify to BellSouth that it shall not assign to the BellSouth Premises any personnel with records of misdemeanor convictions other than misdemeanor traffic violations.
- 12.5.1 For all other Louisville Telephoneemployees requiring access to a BellSouth Premises pursuant to this Attachment, Louisville Telephone shall furnish BellSouth, prior to an employee gaining such access, a certification that the employee is not subject to the requirements of Section 12.5 above and that security training was completed by the employee.
- At BellSouth's request, Louisville Telephone shall promptly remove from BellSouth's Premises any employee of Louisville Telephone BellSouth does not wish to grant access to its premises 1) pursuant to any investigation conducted by BellSouth or 2) prior to the initiation of an investigation if an employee of Louisville Telephone is

- found interfering with the property or personnel of BellSouth or another CLEC, provided that an investigation shall promptly be commenced by BellSouth.
- 12.7 Notification to BellSouth. BellSouth reserves the right to interview Louisville Telephone's employees, agents, or contractors in the event of wrongdoing in or around BellSouth's property or involving BellSouth's or another CLEC's property or personnel, provided that BellSouth shall provide reasonable notice to Louisville Telephone's Security contact of such interview. Louisville Telephone and its contractors shall reasonably cooperate with BellSouth's investigation into allegations of wrongdoing or criminal conduct committed by, witnessed by, or involving Louisville Telephone's employees, agents, or contractors. Additionally, BellSouth reserves the right to bill Louisville Telephone for all reasonable costs associated with investigations involving its employees, agents, or contractors if it is established and mutually agreed in good faith that Louisville Telephone's employees, agents, or contractors are responsible for the alleged act. BellSouth shall bill Louisville Telephone for BellSouth property which is stolen or damaged where an investigation determines the culpability of Louisville Telephone's employees, agents, or contractors and where Louisville Telephone agrees, in good faith, with the results of such investigation. Louisville Telephone shall notify BellSouth in writing immediately in the event that Louisville Telephone discovers one of its employees already working on the BellSouth premises is a possible security risk. Upon request of the other Party, the Party who is the employer shall discipline consistent with its employment practices, up to and including removal from BellSouth Premises, any employee found to have violated the security and safety requirements of this section. Louisville Telephone shall hold BellSouth harmless for any damages resulting from such removal of its personnel from BellSouth premises.
- 12.8 <u>Use of Supplies</u>. Unauthorized use of telecommunications equipment or supplies by either Party, whether or not used routinely to provide telephone service (e.g. plug-in cards,) will be strictly prohibited and handled appropriately. Costs associated with such unauthorized use may be charged to the offending Party, as may be all associated investigative costs.
- 12.9 <u>Use of Official Lines</u>. Except for non-toll calls necessary in the performance of their work, neither Party shall use the telephones of the other Party on the BellSouth Premises. Charges for unauthorized telephone calls may be charged to the offending Party, as may be all associated investigative costs.
- 12.10 <u>Accountability</u>. Full compliance with the Security requirements of this section shall in no way limit the accountability of either Party to the other for the improper actions of its employees.

#### 13. Destruction of Collocation Space

13.1 In the event a Collocation Space is wholly or partially damaged by fire, windstorm, tornado, flood or by similar causes to such an extent as to be rendered wholly unsuitable for Louisville Telephone's permitted use hereunder, then either Party may elect within ten (10) business days after such damage, to terminate occupancy of the damaged Collocation Space, and if either Party shall so elect, by giving the other written notice of termination, both Parties shall stand released of and from further liability under the terms hereof. If the Collocation Space shall suffer only minor damage and shall not be rendered wholly unsuitable for Louisville Telephone's permitted use, or is damaged and the option to terminate is not exercised by either Party, BellSouth covenants and agrees to proceed promptly without expense to Louisville Telephone, except for improvements not the property of BellSouth, to repair the damage. BellSouth shall have a reasonable time within which to rebuild or make any repairs, and such rebuilding and repairing shall be subject to delays caused by storms, shortages of labor and materials, government regulations, strikes, walkouts, and causes beyond the control of BellSouth, which causes shall not be construed as limiting factors, but as exemplary only. Louisville Telephone may, at its own expense, accelerate the rebuild of its collocated space and equipment provided however that a BellSouth Certified Supplier is used and the necessary space preparation has been completed. Rebuild of equipment must be performed by a BellSouth Certified Supplier. If Louisville Telephone's acceleration of the project increases the cost of the project, then those additional charges will be incurred by Louisville Telephone. Where allowed and where practical, Louisville Telephone may erect a temporary facility while BellSouth rebuilds or makes repairs. In all cases where the Collocation Space shall be rebuilt or repaired, Louisville Telephone shall be entitled to an equitable abatement of rent and other charges, depending upon the unsuitability of the Collocation Space for Louisville Telephone's permitted use, until such Collocation Space is fully repaired and restored and Louisville Telephone's equipment installed therein (but in no event later than thirty (30) business days after the Collocation Space is fully repaired and restored). Where Louisville Telephone has placed an Adjacent Arrangement pursuant to Section 3, Louisville Telephone shall have the sole responsibility to repair or replace said Adjacent Arrangement provided herein. Pursuant to this section, BellSouth will restore the associated services to the Adjacent Arrangement.

# **Eminent Domain**

14.1 If the whole of a Collocation Space or Adjacent Arrangement shall be taken by any public authority under the power of eminent domain, then this Attachment shall terminate with respect to such Collocation Space or Adjacent Arrangement as of the day possession shall be taken by such public authority and rent and other charges for the Collocation Space or Adjacent Arrangement shall be paid up to that day with proportionate refund by BellSouth of such rent and charges as may have been paid in advance for a period subsequent to the date of the taking. If any part of the Collocation Space or Adjacent Arrangement shall be taken under eminent domain,

Page 36

BellSouth and Louisville Telephone shall each have the right to terminate this Attachment with respect to such Collocation Space or Adjacent Arrangement and declare the same null and void, by written notice of such intention to the other Party within ten (10) business days after such taking.

# 15. <u>Nonexclusivity</u>

Louisville Telephone understands that this Attachment is not exclusive and that BellSouth may enter into similar agreements with other Parties. Assignment of space pursuant to all such agreements shall be determined by space availability and made on a first come, first served basis

# ENVIRONMENTAL AND SAFETY PRINCIPLES

The following principles provide basic guidance on environmental and safety issues when applying for and establishing Physical Collocation arrangements.

#### 1. GENERAL PRINCIPLES

- 1.1 Compliance with Applicable Law. BellSouth and Louisville Telephone agree to comply with applicable federal, state, and local environmental and safety laws and regulations including U.S. Environmental Protection Agency (USEPA) regulations issued under the Clean Air Act (CAA), Clean Water Act (CWA), Resource Conservation and Recovery Act (RCRA), Comprehensive Environmental Response, Compensation and Liability Act (CERCLA), Superfund Amendments and Reauthorization Act (SARA), the Toxic Substances Control Act (TSCA), and OSHA regulations issued under the Occupational Safety and Health Act of 1970, as amended and NFPA and National Electrical Codes (NEC) and the NESC ("Applicable Laws"). Each Party shall notify the other if compliance inspections are conducted by regulatory agencies and/or citations are issued that relate to any aspect of this Attachment.
- 1.2 <u>Notice</u>. BellSouth and Louisville Telephone shall provide notice to the other, including Material Safety Data Sheets (MSDSs), of known and recognized physical hazards or Hazardous Chemicals existing on site or brought on site. Each Party is required to provide specific notice for known potential Imminent Danger conditions. Louisville Telephone should contact 1-800-743-6737 for BellSouth MSDS sheets.
- 1.3 Practices/Procedures. BellSouth may make available additional environmental control procedures for Louisville Telephone to follow when working at a BellSouth Premises (See Section 2, below). These practices/procedures will represent the regular work practices required to be followed by the employees and contractors of BellSouth for environmental protection. Louisville Telephone will require its contractors, agents and others accessing the BellSouth Premises to comply with these practices. Section 2 lists the Environmental categories where BST practices should be followed by Louisville Telephone when operating in the BellSouth Premises.
- 1.4 <u>Environmental and Safety Inspections</u>. BellSouth reserves the right to inspect the Louisville Telephone space with proper notification. BellSouth reserves the right to stop any Louisville Telephone work operation that imposes Imminent Danger to the environment, employees or other persons in the area or Facility.
- 1.5 <u>Hazardous Materials Brought On Site</u>. Any hazardous materials brought into, used, stored or abandoned at the BellSouth Premises by Louisville Telephone are owned by Louisville Telephone. Louisville Telephone will indemnify BellSouth for claims, lawsuits or damages to persons or property caused by these materials. Without prior

written BellSouth approval, no substantial new safety or environmental hazards can be created by Louisville Telephone or different hazardous materials used by Louisville Telephone at BellSouth Facility. Louisville Telephone must demonstrate adequate emergency response capabilities for its materials used or remaining at the BellSouth Facility.

- 1.6 <u>Spills and Releases</u>. When contamination is discovered at a BellSouth Premises, the Party discovering the condition must notify BellSouth. All Spills or Releases of regulated materials will immediately be reported by Louisville Telephone to BellSouth.
- 1.7 Coordinated Environmental Plans and Permits. BellSouth and Louisville Telephone will coordinate plans, permits or information required to be submitted to government agencies, such as emergency response plans, spill prevention control and countermeasures (SPCC) plans and community reporting. If fees are associated with filing, BellSouth and Louisville Telephone will develop a cost sharing procedure. If BellSouth's permit or EPA identification number must be used, Louisville Telephone must comply with all of BellSouth's permit conditions and environmental processes, including environmental "best management practices (BMP)" (see Section 2, below) and/or selection of BST disposition vendors and disposal sites.
- Environmental and Safety Indemnification. BellSouth and Louisville Telephone shall indemnify, defend and hold harmless the other Party from and against any claims (including, without limitation, third-party claims for personal injury or death or real or personal property damage), judgments, damages, (including direct and indirect damages, and punitive damages), penalties, fines, forfeitures, costs, liabilities, interest and losses arising in connection with the violation or alleged violation of any Applicable Law or contractual obligation or the presence or alleged presence of contamination arising out of the acts or omissions of the indemnifying Party, its agents, contractors, or employees concerning its operations at the Facility.

#### 2. CATEGORIES FOR CONSIDERATION OF ENVIRONMENTAL ISSUES

- When performing functions that fall under the following Environmental categories on BellSouth's Premises, Louisville Telephone agrees to comply with the applicable sections of the current issue of BellSouth's Environmental and Safety Methods and Procedures (M&Ps), incorporated herein by this reference. Louisville Telephone further agrees to cooperate with BellSouth to ensure that Louisville Telephone's employees, agents, and/or subcontractors are knowledgeable of and satisfy those provisions of BellSouth's Environmental M&Ps which apply to the specific Environmental function being performed by Louisville Telephone, its employees, agents and/or subcontractors.
- 2.2 The most current version of reference documentation must be requested from BellSouth.

ENVIRONMENTAL CATEGORIES	ENVIRONMENTAL ISSUES	ADDRESSED BY THE FOLLOWING DOCUMENTATION
Disposal of hazardous material or other regulated material (e.g., batteries, fluorescent tubes, solvents & cleaning materials)	Compliance with all applicable local, state, & federal laws and regulations  Pollution liability insurance  EVET approval of contractor	Std T&C 450 Fact Sheet Series 17000 Std T&C 660-3 Approved Environmental Vendor List (Contact E/S Management)
Emergency response	Hazmat/waste release/spill fire safety emergency	Fact Sheet Series 1700 Building Emergency Operations Plan (EOP) (specific to and located on Premises)
Contract labor/outsourcing for services with environmental implications to be performed on BellSouth Premises (e.g., disposition of hazardous material/waste; maintenance of storage tanks)  Transportation of hazardous material	Compliance with all applicable local, state, & federal laws and regulations  Performance of services in accordance with BST's environmental M&Ps  Insurance  Compliance with all applicable local, state, & federal laws and regulations  Pollution liability insurance  EVET approval of contractor	Std T&C 450  Std T&C 450-B (Contact E/S for copy of appropriate E/S M&Ps.)  Std T&C 660  Std T&C 450 Fact Sheet Series 17000  Std T&C 660-3  Approved Environmental Vendor List (Contact E/S Management)
Maintenance/operations work which may produce a waste  Other maintenance work	Compliance with all application local, state, & federal laws and regulations  Protection of BST employees and equipment	Std T&C 450  29CFR 1910.147 (OSHA Standard) 29CFR 1910 Subpart O (OSHA Standard)

	İ	1 uge 10
Janitorial services	All waste removal and disposal must conform to all applicable federal, state and local regulations	P&SM Manager - Procurement  Fact Sheet Series 17000
	All Hazardous Material and Waste  Asbestos notification and protection of employees and equipment	GU-BTEN-001BT, Chapter 3 BSP 010-170-001BS (Hazcom)
Manhole cleaning	Compliance with all applicable local, state, & federal laws and regulations  Pollution liability insurance  EVET approval of contractor	Std T&C 450 Fact Sheet 14050 BSP 620-145-011PR Issue A, August 1996 Std T&C 660-3 Approved Environmental Vendor List (Contact E/S Management)
Removing or disturbing building materials that may contain asbestos	Asbestos work practices	GU-BTEN-001BT, Chapter 3

#### 3. **DEFINITIONS**

<u>Generator</u>. Under RCRA, the person whose act produces a Hazardous Waste, as defined in 40 CFR 261, or whose act first causes a Hazardous Waste to become subject to regulation. The Generator is legally responsible for the proper management and disposal of Hazardous Wastes in accordance with regulations.

<u>Hazardous Chemical</u>. As defined in the U.S. Occupational Safety and Health (OSHA) hazard communication standard (29 CFR 1910.1200), any chemical which is a health hazard or physical hazard.

Hazardous Waste. As defined in section 1004 of RCRA.

<u>Imminent Danger</u>. Any conditions or practices at a facility which are such that a danger exists which could reasonably be expected to cause immediate death or serious harm to people or immediate significant damage to the environment or natural resources.

Spill or Release. As defined in Section 101 of CERCLA.

## 4. ACRONYMS

<u>E/S</u> – Environmental/Safety

**EVET** - Environmental Vendor Evaluation Team

 $\underline{DEC/LDEC} \text{ - Department Environmental Coordinator/Local Department Environmental Coordinator}$ 

<u>GU-BTEN-001BT</u> - BellSouth Environmental Methods and Procedures

NESC - National Electrical Safety Codes

P&SM - Property & Services Management

Std. T&C - Standard Terms & Conditions

## THREE MONTH CLEC FORECAST

CLEC NAME	DATE
-----------	------

STATE	Central Office/City	CAG ED Sq. Ft.	CAGELESS # Bays		FRAME TERMINATI ONS	CLEC Provided BDFB Amps Load		Proposed Applicatio n Date	NOTES
			Standard Bays*	Non- Standar d Bays**					

<sup>\*</sup>Standard bays are defined as racks, bays or cabinets, including equipment and cable, with measurements equal to or less than the following: Width - 26", Depth - 25". The standard height for all collocated equipment bays in BellSouth is 7'0".

**Notes**: Forecast information will be used for no other purpose than collocation planning.

Forecast with application dates greater than 3 months from the date of submission will not guarantee the reservation of space in the office requested.

<sup>\*\*</sup> Any forecast for non-standard cageless bays must include an attachment describing the quantity and width and depth measurements.

Page 1

**Remote Site Physical Collocation** 

#### BELLSOUTH

#### REMOTE SITE PHYSICAL COLLOCATION

## 1. Scope of Attachment

- 1.1 <u>Scope of Attachment.</u> The rates, terms, and conditions contained within this Attachment shall only apply when Louisville Telephone is occupying the Remote Collocation Space as a sole occupant or as a Host within a Remote Site Location.
- Right to occupy. BellSouth shall offer to Louisville Telephone Remote Site Collocation on rates, terms, and conditions that are just, reasonable, non-discriminatory and consistent with the rules of the Federal Communications Commission ("FCC"). Subject to the rates, terms, and conditions of this Attachment, BellSouth hereby grants to Louisville Telephone a right to occupy that certain area designated by BellSouth within a BellSouth Remote Site Location, of a size which is specified by Louisville Telephone and agreed to by BellSouth (hereinafter "Remote Collocation Space"). BellSouth Remote Site Locations include cabinets, huts, and controlled environmental vaults owned or leased by BellSouth that house BellSouth Network Facilities. To the extent this Attachment does not include all the necessary rates, terms and conditions for BellSouth remote locations other than cabinets, huts and controlled environmental vaults, the Parties will negotiate said rates, terms, and conditions at the request for collocation at BellSouth remote locations other than those specified above.
- 1.2.1 In all states other than Florida, the number of racks/bays specified by Louisville Telephone may contemplate a request for space sufficient to accommodate Louisville Telephone's growth within a two year period.
- 1.2.2 In the state of Florida, the number of racks/bays specified by Louisville Telephone may contemplate a request for space sufficient to accommodate Louisville Telephone's growth within an eighteen (18) month period.
- 1.2.3 Neither BellSouth nor any of BellSouth's affiliates may reserve space for future use on more preferential terms than those set forth above.
- 1.3 Third Party Property. If the Premises, or the property on which it is located, is leased by BellSouth from a third party or otherwise controlled by a third party, special considerations and intervals may apply in addition to the terms and conditions of this Agreement. Additionally, where BellSouth notifies Louisville Telephone that BellSouth's agreement with a third party does not grant BellSouth the ability to provide access and use rights to others, upon Louisville Telephone's request,

BellSouth will use its best efforts to obtain the owner's consent and to otherwise secure such rights for Louisville Telephone. Louisville Telephone agrees to reimburse BellSouth for the reasonable and demonstrable costs incurred by BellSouth in obtaining such rights for Louisville Telephone. In cases where a third party agreement does not grant BellSouth the right to provide access and use rights to others as contemplated by this Agreement and BellSouth, despite its best efforts, is unable to secure such access and use rights for Louisville Telephone as above, Louisville Telephone shall be responsible for obtaining such permission to access and use such property. BellSouth shall cooperate with Louisville Telephone in obtaining such permission.

- 1.4 <u>Space Reclamation</u>. In the event of space exhaust within a Remote Site Location, BellSouth may include in its documentation for the Petition for Waiver filing any vacant space in the Remote Site Location. Louisville Telephone will be responsible for any justification of vacant space within its Remote Collocation Space, if such justification is required by the appropriate state commission.
- 1.5 <u>Use of Space.</u> Louisville Telephone shall use the Remote Collocation Space for the purposes of installing, maintaining and operating Louisville Telephone's equipment (to include testing and monitoring equipment) necessary, for interconnection with BellSouth services and facilities, including access to unbundled network elements, for the provision of telecommunications services. The Remote Collocation Space may be used for no other purposes except as specifically described herein or as authorized in writing by BellSouth.
- 1.6 <u>Rates and charges</u>. Louisville Telephone agrees to pay the rates and charges identified in Exhibit D attached hereto.
- 1.7 <u>Due Dates</u>. In all states except Georgia, if any due date contained in this Attachment falls on a weekend or holiday, then the due date will be the next business day thereafter.

## 2. Space Availability Report

- 2.1 <u>Reporting</u>. Upon request from Louisville Telephone, BellSouth will provide a written report ("Space Availability Report") specifying the amount of Remote Collocation Space available at the Remote Site Location requested, the number of collocators present at the Remote Site Location, any modifications in the use of the space since the last report on the Remote Site Location requested and the measures BellSouth is taking to make additional space available for collocation arrangements.
- 2.1.1 The request from Louisville Telephone for a Space Availability Report must be written and must include the Common Language Location Identification ("CLLI") code for

both the Remote Site Location and the serving central office. Such information regarding the CLLI code for the serving central offices located in the National Exchange Carriers Association (NECA) Tariff FCC No. 4. If Louisville Telephone is unable to obtain the CLLI code, from for example a site visit to the remote site, Louisville Telephone may request the CLLI code from BellSouth. To obtain a CLLI code for a remote site directly from BellSouth, Louisville Telephone should submit to BellSouth a Remote Site Interconnection Request for Remote Site CLLI Code prior to submitting its request for a Space Availability Report. Louisville Telephone should complete all the requested information and submit the Request with the applicable fee to BellSouth.

2.1.2 BellSouth will respond to a request for a Space Availability Report for a particular Remote Site Location within ten (10) calendar days of receipt of such request. This interval excludes national holidays. BellSouth will make best efforts to respond in ten (10) calendar days to such a request when the request includes from two (2) to five (5) Remote Site Locations within the same state. The response time for requests of more than five (5) Remote Site Locations shall be negotiated between the Parties. If BellSouth cannot meet the ten calendar day response time, BellSouth shall notify Louisville Telephone and inform Louisville Telephone of the time frame under which it can respond. In Mississippi, the above intervals shall be in business days.

## 3. Collocation Options

- 3.1 <u>Compliance</u>. The parties agree to comply with all applicable federal, state, county, local and administrative laws, orders, rules, ordinances, regulations, and codes in the performance of their obligations hereunder.
- 3.2 <u>Cageless</u>. BellSouth shall allow Louisville Telephone to collocate Louisville Telephone's equipment and facilities without requiring the construction of a cage or similar structure. BellSouth shall allow Louisville Telephone to have direct access to its equipment and facilities. BellSouth shall make cageless collocation available in single rack/bay increments. For equipment requiring special technical considerations, Louisville Telephone must provide the equipment layout, including spatial dimensions for such equipment pursuant to generic requirements contained in BellCore (Telcordia) GR-63-Core and shall be responsible for constructing all special technical requirements associated with such equipment pursuant to **Section 6**, following. Subject to space availability and technical feasibility, at Louisville Telephone's option, Louisville Telephone may enclose its equipment.
- 3.3 <u>Shared (Subleased) Collocation</u>. Louisville Telephone may allow other telecommunications carriers to share Louisville Telephone's Remote Collocation Space pursuant to terms and conditions agreed to by Louisville Telephone ("Host") and other telecommunications carriers ("Guests") and pursuant to this section, except where the BellSouth Remote Site Location is located within a leased space and

BellSouth is prohibited by said lease from offering such an option or is located on property for which BellSouth holds an easement and such easement does not permit such an option. Louisville Telephone shall notify BellSouth in writing upon execution of any agreement between the Host and its Guest within ten (10) calendar days (in Mississippi, 10 business days) of its execution and prior to any Firm Order. Further, such notice shall include the name of the Guest(s) and the term of the agreement, and shall contain a certification by Louisville Telephone that said agreement imposes upon the Guest(s) the same terms and conditions for Remote Collocation Space as set forth in this Attachment between BellSouth and Louisville Telephone.

- 3.3.1 Louisville Telephone shall be the sole interface and responsible Party to BellSouth for assessment of rates and charges contained within this Attachment; and for the purposes of ensuring that the safety and security requirements of this Attachment are fully complied with by the Guest, its employees and agents. BellSouth shall provide Louisville Telephone with a proration of the costs of the collocation space based on the number of collocators and the space used by each. In all states other than Florida, and in addition to the foregoing, Louisville Telephone shall be the responsible party to BellSouth for the purpose of submitting Applications for initial and additional equipment placement of Guest. In the event the Host and Guest jointly submit an Application, only one Application Fee will be assessed. A separate Guest Application shall require the assessment of an Application Fee, as set forth in Exhibit D. Notwithstanding the foregoing, Guest may arrange directly with BellSouth for the provision of the interconnecting facilities between BellSouth and Guest and for the provision of the services and access to unbundled network elements.
- 3.3.2 Louisville Telephone shall indemnify and hold harmless BellSouth from any and all claims, actions, causes of action, of whatever kind or nature arising out of the presence of Louisville Telephone's Guests in the Remote Collocation Space except to the extent caused by BellSouth's sole negligence, gross negligence, or willful misconduct.
- 3.4 Adjacent Collocation. Subject to technical feasibility and space availability, BellSouth will provide approval for adjacent Remote Site collocation arrangements ("Remote Site Adjacent Arrangement") where space within the Remote Site Location is legitimately exhausted, where the Remote Site Adjacent Arrangement does not interfere with access to existing or planned structures or facilities on the Remote Site Location property. The Remote Site Adjacent Arrangement shall be constructed or procured by Louisville Telephone and in conformance with BellSouth's design and construction specifications. Further, Louisville Telephone shall construct, procure, maintain and operate said Remote Site Adjacent Arrangement(s) pursuant to all of the terms and conditions set forth in this Attachment. Rates shall be negotiated at the time of the request for the Remote Site Adjacent Arrangement.
- 3.4.1 Should Louisville Telephone elect such an option, Louisville Telephone must arrange with a BellSouth Certified Contractor to construct a Remote Site Adjacent Arrangement structure in accordance with BellSouth's guidelines and specifications.

BellSouth will provide guidelines and specifications upon request. Where local building codes require enclosure specifications more stringent than BellSouth's standard specification, Louisville Telephone and Louisville Telephone's BellSouth Certified Contractor must comply with local building code requirements. Louisville Telephone's BellSouth Certified Contractor shall be responsible for filing and receiving any and all necessary zoning, permits and/or licenses for such construction. Louisville Telephone's BellSouth Certified Contractor shall bill Louisville Telephone directly for all work performed for Louisville Telephone pursuant to this Attachment and BellSouth shall have no liability for nor responsibility to pay such charges imposed by the BellSouth Certified Contractor. Louisville Telephone must provide the local BellSouth Remote Site Location contact with two cards, keys or other access device used to enter the locked enclosure. Except in cases of emergency, BellSouth shall not access Louisville Telephone's locked enclosure prior to notifying Louisville Telephone.

- 3.4.2 BellSouth maintains the right to review Louisville Telephone's plans and specifications prior to construction of a Remote Site Adjacent Arrangement(s). BellSouth shall complete its review within fifteen (15) calendar days. BellSouth may inspect the Remote Site Adjacent Arrangement(s) following construction and prior to the Commencement Date, as defined in Section 4 following, to ensure the design and construction comply with BellSouth's guidelines and specifications. BellSouth may require Louisville Telephone, at Louisville Telephone's sole cost, to correct any deviations from BellSouth's guidelines and specifications found during such inspection(s), up to and including removal of the Remote Site Adjacent Arrangement, within seven (7) calendar days of BellSouth's inspection, unless the Parties mutually agree to an alternative time frame.
- 3.4.3 Louisville Telephone shall provide a concrete pad, the structure housing the arrangement, heating/ventilation/air conditioning ("HVAC"), lighting, and all facilities that connect the structure (i.e. racking, conduits, etc.) to the BellSouth point of demarcation. At Louisville Telephone's option, and where the local authority having jurisdiction permits, BellSouth shall provide an AC power source and access to physical collocation services and facilities subject to the same nondiscriminatory requirements as applicable to any other physical collocation arrangement. Louisville Telephone's BellSouth Certified Contractor shall be responsible, at Louisville Telephone's expense, for filing and receiving any and all necessary zoning, permits and/or licenses for such arrangement.
- 3.4.4 BellSouth shall allow Shared (Subleased) Collocation within a Remote Site Adjacent Arrangement pursuant to the terms and conditions set forth herein.

#### 4 Occupancy

- 4.1 Occupancy. BellSouth will notify Louisville Telephone in writing that the Remote Collocation Space is ready for occupancy. Louisville Telephone must notify BellSouth in writing that collocation equipment installation is complete. BellSouth may, at its option, not accept orders for interconnected service until receipt of such notice.
- 4.2 <u>Termination of Occupancy</u>. In addition to any other provisions addressing termination of occupancy in this Agreement, Louisville Telephone may terminate occupancy in a particular Remote Site Location by submitting a Subsequent Application requesting termination of occupancy. A Subsequent Application Fee will not apply for termination of occupancy.
- Upon termination of occupancy, Louisville Telephone at its expense shall remove its 4.2.1 equipment and other property from the Remote Collocation Space. Louisville Telephone shall have thirty (30) calendar days from the termination date to complete such removal, including the removal of all equipment and facilities of Louisville Telephone's Guests, unless Louisville Telephone's Guest has assumed responsibility for the collocation space housing the Guest's equipment and executed the documentation required by BellSouth prior to such removal date; provided, however, that Louisville Telephone shall continue payment of monthly fees to BellSouth until such date as Louisville Telephone, and if applicable Louisville Telephone's Guest, has fully vacated the Remote Collocation Space. Should Louisville Telephone or Louisville Telephone's Guest fail to vacate the Remote Collocation Space within thirty (30) calendar days from the termination date, BellSouth shall have the right to remove the equipment and other property of Louisville Telephone or Louisville Telephone's Guest at Louisville Telephone's expense and with no liability for damage or injury to Louisville Telephone or Louisville Telephone's Guest's property unless caused by the gross negligence or intentional misconduct of BellSouth. Upon termination of occupancy with respect to a Remote Collocation Space, Louisville Telephone shall surrender such Remote Collocation Space to BellSouth in the same condition as when first occupied by the Louisville Telephone except for ordinary wear and tear unless otherwise agreed to by the Parties. Louisville Telephone shall be responsible for the cost of removing any enclosure, together with all support structures (e.g., racking, conduits), of a Remote Site Adjacent Arrangement at the termination of occupancy and restoring the grounds to their original condition.

# 5 <u>Use of Remote Collocation Space</u>

5.1 <u>Equipment Type</u>. BellSouth permits the collocation of any type of equipment necessary for interconnection to BellSouth's network or for access to unbundled network elements in the provision of telecommunications services.

- 5.1.1 Such equipment must at a minimum meet the following BellCore (Telcordia) Network Equipment Building Systems (NEBS) General Equipment Requirements: Criteria Level 3 requirements as outlined in the BellCore (Telcordia) Special Report SR-3580, Issue 1; equipment design spatial requirements per GR-63-CORE, Section 2; thermal heat dissipation per GR-063-CORE, Section 4, Criteria 77-79; acoustic noise per GR-063-CORE, Section 4, Criterion 128, and National Electric Code standards. Except where otherwise required by a Commission, BellSouth shall comply with the applicable FCC rules relating to denial of collocation based on Louisville Telephone's failure to comply with these requirements.
- 5.1.2 Louisville Telephone shall not use the Remote Collocation Space for marketing purposes nor shall it place any identifying signs or markings in the area surrounding the Remote Collocation Space or on the grounds of the Remote Site Location.
- 5.1.3 Louisville Telephone shall place a plaque or other identification affixed to Louisville Telephone's equipment to identify Louisville Telephone's equipment, including a list of emergency contacts with telephone numbers.
- 5.1.4 All Louisville Telephone equipment installation shall comply with BellSouth TR 73503-11, Section 8, "Grounding Engineering Procedures". Metallic cable sheaths and metallic strength members of optical fiber cables as well as the metallic cable sheaths of all copper conductor cables shall be bonded to the designated grounding bus for the Remote Site Location. All copper conductor pairs, working and non-working, shall be equipped with a solid state protector unit (over-voltage protection only) which has been listed by a nationally recognized testing laboratory.
- 5.2 Entrance Facilities. Louisville Telephone may elect to place Louisville Telephoneowned or Louisville Telephone-leased entrance facilities into the Remote Collocation
  Space from Louisville Telephone's point of presence. BellSouth will designate the
  point of interconnection at the Remote Site Location housing the Remote Collocation
  Space, which is physically accessible by both Parties. Louisville Telephone will
  provide and place copper cable through conduit from the Remote Collocation Space
  to the Feeder Distribution Interface to the splice location of sufficient length for
  splicing by BellSouth. Louisville Telephone must contact BellSouth for instructions
  prior to placing the entrance facility cable. Louisville Telephone is responsible for
  maintenance of the entrance facilities.
- 5.2.1 <u>Shared Use</u>. Louisville Telephone may utilize spare capacity on an existing interconnector entrance facility for the purpose of providing an entrance facility to Louisville Telephone's collocation arrangement within the same BellSouth Remote Site Location.
- 5.3 <u>Demarcation Point</u>. BellSouth will designate the point(s) of demarcation between Louisville Telephone's equipment and/or network and BellSouth's network. Each Party will be responsible for maintenance and operation of all equipment/facilities on

Page 9

its side of the demarcation point. Louisville Telephone or its agent must perform all required maintenance to Louisville Telephone equipment/facilities on its side of the demarcation point, pursuant to Section 5.4, following.

- 5.4 <u>Louisville Telephone's Equipment and Facilities</u>. Louisville Telephone, or if required by this Attachment, Louisville Telephone's Certified Supplier, is solely responsible for the design, engineering, installation, testing, provisioning, performance, monitoring, maintenance and repair of the equipment and facilities used by Louisville Telephone.
- 5.5 <u>BellSouth's Access to Remote Collocation Space</u>. BellSouth retains the right to access the Remote Collocation Space for the purpose of making BellSouth equipment and Remote Site Location modifications.
- 5.6 Access. Pursuant to Section 12, Louisville Telephone shall have access to the Remote Collocation Space twenty-four (24) hours a day, seven (7) days a week. Louisville Telephone agrees to provide the name and social security number or date of birth or driver's license number of each employee, contractor, or agents of Louisville Telephone or Louisville Telephone's Guests provided with access keys or devices ("Access Keys") prior to the issuance of said Access Keys. Key acknowledgement forms must be signed by Louisville Telephone and returned to BellSouth Access Management within fifteen (15) calendar days of Louisville Telephone's receipt. Failure to return properly acknowledged forms will result in the holding of subsequent requests until acknowledgements are current. Access Keys shall not be duplicated under any circumstances. Louisville Telephone agrees to be responsible for all Access Keys and for the return of all said Access Keys in the possession of Louisville Telephone employees, contractors, Guests, or agents after termination of the employment relationship, contractual obligation with Louisville Telephone or upon the termination of this Attachment or the termination of occupancy of an individual Remote Site collocation arrangement.
- 5.6.1 Louisville Telephone must submit to BellSouth the completed Access Control Request Form for all employees or agents requiring access to the BellSouth Premises a minimum of thirty (30) calendar days prior to the date Louisville Telephone desires access to the Collocation Space. In order to permit reasonable access during construction of the Collocation Space, Louisville Telephone may submit such a request at any time subsequent to BellSouth's receipt of the Bona Fide Firm Order. In the event Louisville Telephone desires access to the Collocation Space after submitting such a request but prior to access being approved, BellSouth shall permit Louisville Telephone to access the Collocation Space accompanied by a security escort at Louisville Telephone's expense. Louisville Telephone must request escorted access at least three (3) business days prior to the date such access is desired.
- 5.7 <u>Lost or Stolen Access Keys</u>. Louisville Telephone shall notify BellSouth in writing immediately in the case of lost or stolen Access Keys. Should it become necessary for BellSouth to re-key Remote Site Locations as a result of a lost Access Key(s) or for

failure to return an Access Key(s), Louisville Telephone shall pay for all reasonable costs associated with the re-keying.

- 5.8 Interference or Impairment. Notwithstanding any other provisions of this Attachment, equipment and facilities placed in the Remote Collocation Space shall not significantly degrade, interfere with or impair service provided by BellSouth or by any other interconnector located in the Remote Site Location; shall not endanger or damage the facilities of BellSouth or of any other interconnector, the Remote Collocation Space, or the Remote Site Location; shall not compromise the privacy of any communications carried in, from, or through the Remote Site Location; and shall not create an unreasonable risk of injury or death to any individual or to the public. If BellSouth reasonably determines that any equipment or facilities of Louisville Telephone violates the provisions of this paragraph, BellSouth shall give written notice to Louisville Telephone, which notice shall direct Louisville Telephone to cure the violation within forty-eight (48) hours of Louisville Telephone's actual receipt of written notice or, at a minimum, to commence curative measures within 24 hours and to exercise reasonable diligence to complete such measures as soon as possible thereafter. After receipt of the notice, the Parties agree to consult immediately and, if necessary, to inspect the arrangement.
- 5.8.1 Except in the case of the deployment of an advanced service which significantly degrades the performance of other advanced services or traditional voice band services, if Louisville Telephone fails to take curative action within 48 hours or if the violation is of a character which poses an immediate and substantial threat of damage to property, injury or death to any person, or other interference/impairment of the services provided by BellSouth or any other interconnector, then and only in that event BellSouth may take such action as it deems appropriate to correct the violation, including without limitation the interruption of electrical power to Louisville Telephone's equipment. BellSouth will endeavor, but is not required, to provide notice to Louisville Telephone prior to taking such action and shall have no liability to Louisville Telephone for any damages arising from such action, except to the extent that such action by BellSouth constitutes willful misconduct.
- 5.8.2 For purposes of this section, the term significantly degrade shall mean an action that noticeably impairs a service from a user's perspective. In the case of the deployment of an advanced service which significantly degrades the performance of other advanced services or traditional voice band services and Louisville Telephone fails to take curative action within 48 hours then BellSouth will establish before the relevant Commission that the technology deployment is causing the significant degradation. Any claims of network harm presented to Louisville Telephone or, if subsequently necessary, the relevant Commission must be supported with specific and verifiable information. Where BellSouth demonstrates that a deployed technology is significantly degrading the performance of other advanced services or traditional voice band services, Louisville Telephone shall discontinue deployment of that technology and migrate its customers to technologies that will not significantly degrade the

Page 11

performance of other such services. Where the only degraded service itself is a known disturber, and the newly deployed technology satisfies at least one of the criteria for a presumption that is acceptable for deployment under 47 C.F.R. 51.230, the degraded service shall not prevail against the newly-deployed technology.

- Presence of Facilities. Facilities and equipment placed by Louisville Telephone in the Remote Collocation Space shall not become a part of the Remote Site Location, even if nailed, screwed or otherwise fastened to the Remote Collocation Space but shall retain its status as personality and may be removed by Louisville Telephone at any time. Any damage caused to the Remote Collocation Space by Louisville Telephone's employees, agents or representatives shall be promptly repaired by Louisville Telephone at its expense.
- Alterations. In no case shall Louisville Telephone or any person acting on behalf of Louisville Telephone make any rearrangement, modification, improvement, addition, or other alteration which could affect in any way space, power, HVAC, and/or safety considerations to the Remote Collocation Space or the BellSouth Remote Site Location without the written consent of BellSouth, which consent shall not be unreasonably withheld. The cost of any specialized alterations shall be paid by Louisville Telephone. Any material rearrangement, modification, improvement, addition, or other alteration shall require an Application Fee.
- 5.11 <u>Upkeep of Remote Collocation Space</u>. Louisville Telephone shall be responsible for the general upkeep and cleaning of the Remote Collocation Space. Louisville Telephone shall be responsible for removing any Louisville Telephone debris from the Remote Collocation Space and from in and around the Remote Collocation Site on each visit.

## **6.** Space Notification

- Should any state or federal regulatory agency impose procedures or intervals applicable to Louisville Telephone and BellSouth that are different from procedures or intervals set forth in this section, whether now in effect or that become effective after execution of this Agreement, those procedures or intervals shall supersede the requirements set forth herein for that jurisdiction for all applications submitted for the first time after the effective date thereof
- 6.2 <u>Application for Space</u>. Louisville Telephone shall submit a Remote Site Collocation Application when Louisville Telephone or Louisville Telephone's Guest(s), as defined in **Section 3**, desires to request or modify the use of the Remote Collocation Space.
- 6.3 <u>Initial Application</u>. For Louisville Telephone or Louisville Telephone's Guest(s) equipment placement, Louisville Telephone shall submit to BellSouth an Application.

The Application is Bona Fide when it is complete and accurate, meaning that all required fields on the Application are completed with the appropriate type of information. Prior to submitting the application, CLLI information can be obtained in the manner set forth in Section 2. An Application Fee will apply.

- Subsequent Application In the event Louisville Telephone or Louisville Telephone's Guest(s) desires to modify the use of the Collocation Space after Bona Fide Firm Order, Louisville Telephone shall complete an Application detailing all information regarding the modification to the Collocation Space ("Subsequent Application"). BellSouth shall determine what modifications, if any, to the Premises are required to accommodate the change requested by Louisville Telephone in the Application. Such necessary modifications to the Premises may include, but are not limited to, floor loading changes, changes necessary to meet HVAC requirements, changes to power plant requirements, equipment additions, etc.
- 6.4.1 Subsequent Application Fee. The application fee paid by Louisville Telephone for its request to modify the use of the Collocation Space shall be dependent upon the level of assessment needed for the modification requested. Where the Subsequent Application does not require assessment for provisioning or construction work by BellSouth, no Subsequent Application fee will be required. The fee for a Subsequent Application where the modification requested has limited effect (e.g., requires limited assessment and no capital expenditure by BellSouth) shall be the Subsequent Application Fee as set forth in Exhibit D. If the modification requires capital expenditure assessment, a full Application Fee shall apply. The Subsequent Application is Bona Fide when it is complete and accurate, meaning that all required fields on the Application are completed with the appropriate type of information.
- Availability of Space. Upon submission of an Application, BellSouth will permit Louisville Telephone to physically collocate, pursuant to the terms of this Attachment, at any BellSouth Remote Site Location, unless BellSouth has determined that there is no space available due to space limitations or that Remote Site Collocation is not practical for technical reasons. In the event space is not immediately available at a Remote Site Location, BellSouth reserves the right to make additional space available, in which case the conditions in Section 7 shall apply, or BellSouth may elect to deny space in accordance with this section in which case virtual or adjacent collocation options may be available. If the amount of space requested is not available, BellSouth will notify Louisville Telephone of the amount that is available.
- Availability Notification. Unless otherwise specified, BellSouth will respond to an application within ten (10) calendar days (In Mississippi, ten (10) business days) as to whether space is available or not available within a BellSouth Remote Site Location. With the exception of Georgia, this interval excludes National Holidays. If the amount of space requested is not available, BellSouth will notify Louisville Telephone of the amount of space that is available and no Application Fee shall apply. When BellSouth's response includes an amount of space less than that requested by

Louisville Telephone, Louisville Telephone must resubmit its Application to reflect the actual space available.

- BellSouth will respond to a Florida Application within fifteen (15) calendar days as to whether space is available or not available within a BellSouth Remote Site Location. BellSouth will also respond as to whether the Application is Bona Fide and if it is not Bona Fide the items necessary to cause the Application to become Bona Fide. If a lesser amount of space than requested is available, BellSouth will provide an Application Response for the amount of space that is available and an Application Fee will be assessed. When BellSouth's Application Response includes an amount of space less than that requested by Louisville Telephone, Louisville Telephone must amend its Application to reflect the actual space available prior to submitting Bona Fide Firm Order.
- BellSouth will respond to a Louisiana Application within ten (10) calendar days for space availability for one (1) to ten (10) Applications; fifteen (15) calendar days for eleven (11) to twenty (20) Applications; and for more than twenty (20) Applications, it is increased by five (5) calendar days for every five additional Applications received within five (5) business days. If the amount of space requested is not available, BellSouth will notify Louisville Telephone of the amount of space that is available and no Application Fee will apply. When BellSouth's response includes an amount of space less than that requested by Louisville Telephone, Louisville Telephone must resubmit its Application to reflect the actual space available. BellSouth will also respond as to whether the Application is Bona Fide and if it is not Bona Fide the items necessary to cause the Application to become Bona Fide.
- Denial of Application. If BellSouth notifies Louisville Telephone that no space is available ("Denial of Application"), BellSouth will not assess an Application Fee. After notifying Louisville Telephone that BellSouth has no available space in the requested Remote Site Location, BellSouth will allow Louisville Telephone, upon request, to tour the Remote Site Location within ten (10) calendar days of such Denial of Application. With the exception of Georgia, this interval excludes national holidays. In order to schedule said tour within ten (10) calendar days, the request for a tour of the Remote Site Location must be received by BellSouth within five (5) calendar days of the Denial of Application. In Mississippi the above intervals shall be in business days.
- 6.7 <u>Filing of Petition for Waiver</u>. Upon Denial of Application BellSouth will timely file a petition with the Commission pursuant to 47 U.S.C. § 251(c)(6). BellSouth shall provide to the Commission any information requested by that Commission. Such information shall include which space, if any, BellSouth or any of BellSouth's affiliates have reserved for future use and a detailed description of the specific future uses for which the space has been reserved. Subject to an appropriate nondisclosure agreement or provision, BellSouth shall permit Louisville Telephone to inspect any plans or diagrams that BellSouth provides to the Commission.

- Maiting List. On a first-come, first-served basis governed by the date of receipt of an Application or Letter of Intent, BellSouth will maintain a waiting list of requesting carriers who have either received a Denial of Application or, where it is publicly known that the Premises is out of space, have submitted a Letter of Intent to collocate. BellSouth will notify the telecommunications carriers on the waiting list that can be accommodated by the amount of space that becomes available according to the position of the telecommunications carriers on said waiting list
- 6.8.1 In Florida, on a first-come, first-served basis governed by the date of receipt of an Application or Letter of Intent, BellSouth will maintain a waiting list of requesting carriers who have either received a Denial of Application or, where it is publicly known that the Remote Site Location is out of space, have submitted a Letter of Intent to collocate. Sixty (60) days prior to space becoming available, if known, BellSouth will notify the Florida PSC and the telecommunications carriers on the waiting list by mail when space becomes available according to the position of telecommunications carrier on said waiting list. If not known sixty (60) days in advance, BellSouth shall notify the Florida PSC and the telecommunications carriers on the waiting list within two days of the determination that space is available. A CLEC that, upon denial of physical collocation, requests virtual collocation shall be automatically placed on the waiting list.
- When space becomes available, Louisville Telephone must submit an updated, complete, and correct Application to BellSouth within 30 calendar days (in Mississippi, 30 business days) of such notification. Louisville Telephone may accept an amount of space less than its original request by submitting an Application as set forth above, and upon request, may maintain its position on the waiting list for the remaining space that was initially requested. If Louisville Telephone does not submit such an Application or notify BellSouth in writing as described above, BellSouth will offer such space to the next CLEC on the waiting list and remove Louisville Telephone from the waiting list. Upon request, BellSouth will advise Louisville Telephone as to its position on the list.
- 6.9 <u>Public Notification</u>. BellSouth will maintain on its Interconnection Services website a notification document that will indicate all Remote Site Locations that are without available space. BellSouth shall update such document within ten (10) calendar days (in Mississippi, 10 business days) of the Denial of Application date. This interval excludes national holidays. BellSouth will also post a document on its Interconnection Services website that contains a general notice where space has become available in a Remote Site Location previously on the space exhaust list.
- 6.10 Application Response.
- 6.10.1 Application Response. In Alabama, Kentucky, North Carolina, and Tennessee, when space has been determined to be available, BellSouth will provide a written response

("Application Response") within twenty-three (23) business days of the receipt of a Bona Fide Application, which will include, at a minimum, the configuration of the space, the Cable Installation Fee, Cable Records Fee, and the space preparation fees, as described in Section 8.

- Except as otherwise provided, for all States that have ordered provisioning intervals but not application response intervals, BellSouth will provide a written response ("Application Response") within thirty (30) calendar days of receipt of a Bona Fide Application. The Application Response will include, at a minimum, the estimated provisioning interval, any additional engineering charges, if applicable, and any other additional information that may extend the ordinary interval to extraordinary interval status, together with sufficient information to explain such extension.
- 6.10.2.1 When multiple applications are submitted in a state within a fifteen (15) calendar day window, BellSouth will respond to the Bona Fide Applications as soon as possible, but no later than the following: within thirty (30) calendar days for Bona Fide Applications 1-5; within thirty-six (36) calendar days for Bona Fide Applications 6-10; within forty-two (42) calendar days for Bona Fide Applications 11-15. Response intervals for multiple Bona Fide Applications submitted within the same timeframe for the same state in excess of 15 must be negotiated. All negotiations shall consider the total volume from all requests from telecommunications companies for collocation.
- In Florida, when space has been determined to be available or when a lesser amount of space than that requested is available, then with respect to the space available, BellSouth will provide a written response ("Application Response") including sufficient information to enable Louisville Telephone to place a Firm Order. When Louisville Telephone submits ten (10) or more Applications within ten (10) calendar days, the initial fifteen (15) day response period will increase by ten (10) days for every additional ten (10) Applications or fraction thereof.
- 6.10.4 In Georgia, when space has been determined to be available, BellSouth will provide a written response ("Application Response") within thirty (30) calendar days of receipt of a Bona Fide Application. The Application Response will include, at a minimum, the estimated provisioning interval, any additional engineering charges, if applicable, and any other additional information that may extend the ordinary interval to extraordinary interval status, together with sufficient information to explain such extension.
- 6.10.5 In Louisiana, BellSouth will respond with a full Application Response within thirty (30) calendar days for one (1) to ten (10) Applications; thirty (35) calendar days for eleven (11) to twenty (20) Applications; and for requests of more than twenty (20) Applications, it is increased by five (5) calendar days for every five Applications received within five (5) business days. The Application Response will include, at a minimum, the estimated provisioning interval, any additional engineering charges, if applicable, and any other additional information that may extend the ordinary interval

Page 16

to extraordinary interval status, together with sufficient information to explain such extension.

#### 6.11 Application Modifications.

6.11.1 If a modification or revision is made to any information in the Bona Fide Application prior to Bona Fide Firm Order, with the exception of modifications to Customer Information, Contact Information or Billing Contact Information, either at the request of Louisville Telephone or necessitated by technical considerations, said Application shall be considered a new Application and shall be handled as a new Application with respect to response and provisioning intervals and BellSouth may charge Louisville Telephone an application fee. Where the Application Modification does not require assessment for provisioning or construction work by BellSouth, no application fee will be required. The fee for an Application Modification where the modification requested has limited effect (e.g., requires limited assessment and no capital expenditure by BellSouth) shall be the Subsequent Application Fee as set forth in Exhibit D. Major changes such as requesting additional space or adding equipment may require Louisville Telephone to submit the Application with an Application Fee.

#### 6.12 Bona Fide Firm Order.

- Bona Fide Firm Order. In Alabama, Kentucky, North Carolina, and Tennessee, Louisville Telephone shall indicate its intent to proceed with equipment installation in a BellSouth Premises by submitting a Physical Expanded Interconnection Firm Order document ("Firm Order") to BellSouth. A Firm Order shall be considered Bona Fide when Louisville Telephone has completed the Application/Inquiry process described in Section 6.2, preceding, and has submitted the Firm Order document indicating acceptance of the Application Response provided by BellSouth. The Bona Fide Firm Order must be received by BellSouth no later than five (5) business days after BellSouth's Application Response to Louisville Telephone's Bona Fide Application.
- 6.12.2 Except as otherwise provided, in all States that have ordered provisioning intervals but not addressed Firm Order intervals, the following shall apply. Louisville Telephone shall indicate its intent to proceed with equipment installation in a BellSouth Remote Site Location by submitting a Physical Expanded Interconnection Firm Order document ("Firm Order") to BellSouth. A Firm Order shall be considered Bona Fide when Louisville Telephone has completed the Application/Inquiry process described in this **Section 6**, preceding and has submitted the Firm Order document indicating acceptance of the Application Response provided by BellSouth. The Bona Fide Firm Order must be received by BellSouth no later than thirty (30) calendar days (in Mississippi 30 business days) after BellSouth's Application Response to Louisville Telephone's Bona Fide Application or the Application will expire.
- 6.12.3 In Mississippi, Louisville Telephone shall indicate its intent to proceed with equipment installation in a BellSouth Remote Terminal Location by submitting a Physical Expanded Interconnection Firm Order document ("Firm Order") to BellSouth. A Firm

Order shall be considered Bona Fide when Louisville Telephone has completed the Application/Inquiry process described in Section 6, preceding and has submitted the Firm Order document indicating acceptance of the Application Response provided by BellSouth. The Bona Fide Firm Order must be received by BellSouth no later than thirty (30) business days after BellSouth's Application Response to Louisville Telephone's Bona Fide Application or the Application will expire.

- BellSouth will establish a firm order date based upon the date BellSouth is in receipt of a Bona Fide Firm Order. BellSouth will acknowledge the receipt of Louisville Telephone's Bona Fide Firm Order within seven (7) calendar days of receipt indicating that the Bona Fide Firm Order has been received. A BellSouth response to a Bona Fide Firm Order will include a Firm Order Confirmation containing the firm order date. No revisions will be made to a Bona Fide Firm Order.
- 6.13 BellSouth will permit one accompanied site visit to Louisville Telephone's designated Remote Collocation Space after receipt of the Bona Fide Firm Order without charge to Louisville Telephone.

#### 7. <u>Construction and Provisioning</u>

- 7.1 Construction and Provisioning Intervals.
- 7.1.1 In Alabama (Caged Only), Kentucky, North Carolina and Tennessee, BellSouth will complete construction for collocation arrangements within seventy-six (76) business days from receipt of an Application or as agreed to by the Parties. Under extraordinary conditions, BellSouth will complete construction for collocation arrangements within ninety-one (91) business days. Examples of extraordinary conditions include, but are not limited to, extended license or permitting intervals; major BellSouth equipment rearrangement or addition; power plant addition or upgrade; major mechanical addition or upgrade; major upgrade for ADA compliance; environmental hazard or hazardous materials abatement; and arrangements for which equipment shipping intervals are extraordinary in length. In the event Louisville Telephone submits a forecast as described in the following section three (3) months or more prior to the application date, the above intervals shall apply. In the event Louisville Telephone submits such a forecast between two (2) months and three (3) months prior to the application date, the above intervals may be extended by one (1) additional month. In the event Louisville Telephone submits such a forecast less than two (2) months prior to the application date, the above intervals may be extended by sixty (60) calendar days. BellSouth will attempt to meet standard intervals for unforecasted requests and any interval adjustments will be discussed with Louisville Telephone at the time the application is received. Raw space, which is space lacking the necessary infrastructure to provide collocation space including but not limited to HVAC, Power, etc.), conversion time frames fall outside the normal intervals and are negotiated on an individual case basis. Additionally, installations to existing

collocation arrangements for line sharing or line splitting, which include adding cable, adding cable and splitter, and adding a splitter, will be forty five (45) business days from receipt of an Application.

- 7.1.1.1 To be considered a timely and accurate forecast, Louisville Telephone must submit to BellSouth the CLEC Forecast Form, as set forth in exhibit C attached hereto, containing the following information: Central Office/Serving Wire Center CLLI, Remote Site CLLI, number of bays, number of DS0, DS1, DS3 terminations, equipment power requirements (power drain) and planned application date.
- 7.1.2 In Alabama, BellSouth will complete construction for cageless collocation arrangements under ordinary conditions as soon as possible and within a maximum of sixty (60) calendar days from receipt of a Bona Fide Firm Order and ninety (90) calendar days for extraordinary conditions or as agreed to by the Parties. Ordinary conditions are defined as space available with only minor changes to support systems required, such as but not limited to, HVAC, cabling and the power plant(s). Extraordinary conditions are defined to include but are not limited to major BellSouth equipment rearrangement or addition; power plant addition or upgrade; major mechanical addition or upgrade; major upgrade for ADA compliance; environmental hazard or hazardous materials abatement; and arrangements for which equipment shipping intervals are extraordinary in length. The Parties may mutually agree to renegotiate an alternative provisioning interval or BellSouth may seek a waiver from this interval from the Commission.
- 7.1.3 In Florida, BellSouth will complete construction for collocation arrangements as soon as possible and within a maximum of ninety (90) calendar days from receipt of a Bona Fide Firm Order or as agreed to by the Parties. For changes to collocation space after initial space completion ("Augmentation"), BellSouth will complete construction for collocation arrangements as soon as possible and within a maximum of forty-five (45) calendar days from receipt of a Bona Fide Firm Order or as agreed to by the Parties. If BellSouth does not believe that construction will be completed within the relevant time frame and BellSouth and Louisville Telephone cannot agree upon a completion date, within 45 calendar days of receipt of the Bona Fide Firm Order for an initial request, and within 30 calendar days for Augmentations, BellSouth may seek an extension from the Florida PSC.
- 7.1.4 In Georgia, BellSouth will complete construction for caged collocation arrangements under ordinary conditions as soon as possible and within a maximum of ninety (90) calendar days from receipt of a Bona Fide Firm Order or as agreed to by the Parties. BellSouth will complete construction for cageless collocation arrangements under ordinary conditions as soon as possible and within a maximum of 60 calendar days from receipt of a Bona Fide Firm Order and 90 calendar days for extraordinary conditions or as agreed to by the Parties. Ordinary conditions are defined as space available with only minor changes to support systems required, such as but not limited to, HVAC, cabling and the power plant(s). Extraordinary conditions are defined to

Page 19

include but are not limited to major BellSouth equipment rearrangement or addition; power plant addition or upgrade; major mechanical addition or upgrade; major upgrade for ADA compliance; environmental hazard or hazardous materials abatement; and arrangements for which equipment shipping intervals are extraordinary in length. The Parties may mutually agree to renegotiate an alternative provisioning interval or BellSouth may seek a waiver from this interval from the Commission.

- 7.1.5 In Louisiana, BellSouth will complete construction for collocation arrangements under ordinary conditions as soon as possible and within a maximum of 120 calendar days from receipt of a Bona Fide Firm Order for an initial request, and within 60 calendar days for an Augmentation, or as agreed to by the Parties. Ordinary conditions are defined as space available with only minor changes to support systems required, such as but not limited to, HVAC, cabling and the power plant(s). BellSouth will complete construction of all other Collocation Space ("extraordinary conditions") within 120 calendar days of the receipt of a Bona Fide Firm Order. Examples of extraordinary conditions include but are not limited to, extended license or permitting intervals; major BellSouth equipment rearrangement or addition; power plant addition or upgrade; major mechanical addition or upgrade; major upgrade for ADA compliance; environmental hazard or hazardous materials abatement; and arrangements for which equipment shipping intervals are extraordinary in length. The Parties may mutually agree to renegotiate an alternative provisioning interval or BellSouth may seek a waiver from this interval from the Commission.
- 7.1.6 In Mississippi, excluding the time interval required to secure the appropriate government licenses and permits, BellSouth will complete construction for collocation arrangements under ordinary conditions as soon as possible and within a maximum of 120 calendar days from receipt of a Bona Fide Firm Order or as agreed to by the Parties. Ordinary conditions are defined as space available with only minor changes to support systems required, such as but not limited to, HVAC, cabling and the power plant(s). Excluding the time interval required to secure the appropriate government licenses and permits, BellSouth will complete construction of all other Collocation Space ("extraordinary conditions") within 180 calendar days of the receipt of a Bona Fide Firm Order. Examples of extraordinary conditions include but are not limited to, extended license or permitting intervals; major BellSouth equipment rearrangement or addition; power plant addition or upgrade; major mechanical addition or upgrade; major upgrade for ADA compliance; environmental hazard or hazardous materials abatement; and arrangements for which equipment shipping intervals are extraordinary in length. The Parties may mutually agree to renegotiate an alternative provisioning interval or BellSouth may seek a waiver from this interval from the Commission.
- 7.1.7 In South Carolina, BellSouth will complete the construction and provisioning activities for collocation arrangements as soon as possible, but no later than 90 calendar days from receipt of a bona fide firm order. The Parties may mutually agree to renegotiate an alternative provisioning interval or BellSouth may seek a waiver from this interval from the Commission.

- 7.2 In the event BellSouth does not have space immediately available at a Remote Site Location, BellSouth may elect to make additional space available by, for example but not limited to, rearranging BellSouth facilities or constructing additional capacity. In such cases, the above intervals shall not apply and BellSouth will provision the Remote Collocation Space in a nondiscriminatory manner and at parity with BellSouth and will provide Louisville Telephone with the estimated completion date in its Response.
- 7.3 <u>Permits</u>. Each Party or its agents will diligently pursue filing for the permits required for the scope of work to be performed by that Party or its agents within ten (10) calendar days of the completion of finalized construction designs and specifications.
- Acceptance Walk Through. Louisville Telephone will schedule and complete an acceptance walk through of each Collocation Space with BellSouth within fifteen (15) days of BellSouth's notifying Louisville Telephone that the collocation space is ready for occupancy. BellSouth will correct any deviations to Louisville Telephone's original or jointly amended requirements within seven (7) calendar days after the walk through, unless the Parties jointly agree upon a different time frame.
- 7.5 Use of BellSouth Certified Supplier. Louisville Telephone shall select a supplier that has been approved by BellSouth to perform all engineering and installation work required in the Remote Collocation Space per TR 73503 specifications ("Certified Supplier"). BellSouth shall provide Louisville Telephone with a list of Certified Suppliers upon request. The Certified Supplier(s) shall be responsible for installing Louisville Telephone's equipment and components, extending power cabling to the BellSouth power distribution frame, performing operational tests after installation is complete, and notifying BellSouth's Outside Plant engineers and Louisville Telephone upon successful completion of installation. The Certified Supplier shall bill Louisville Telephone directly for all work performed for Louisville Telephone pursuant to this Attachment and BellSouth shall have no liability for nor responsibility to pay such charges imposed by the Certified Supplier. BellSouth shall consider certifying Louisville Telephone or any supplier proposed by Louisville Telephone. All work performed by or for Louisville Telephone shall conform to generally accepted industry guidelines and standards.
- Alarm and Monitoring. BellSouth may place alarms in the Remote Site Location for the protection of BellSouth equipment and facilities. Louisville Telephone shall be responsible for placement, monitoring and removal of alarms used to service Louisville Telephone's Remote Collocation Space and for ordering the necessary services therefor. Both Parties shall use best efforts to notify the other of any verified hazardous conditions known to that Party.
- 7.7 <u>Virtual Remote Site Collocation Relocation</u>. BellSouth offers Virtual Collocation pursuant to the terms and conditions set forth in its F.C.C. Tariff No. 1 for Remote Site Collocation locations. The rates shall be the same as provided in this Exhibit D of

this agreement. Louisville Telephone may place within its Virtual Collocation arrangements the telecommunications equipment set forth in Section 5. In the event physical Remote Collocation Space was previously denied at a Remote Site Location due to technical reasons or space limitations, and that physical Remote Collocation Space has subsequently become available, Louisville Telephone may relocate its virtual Remote Site collocation arrangements to physical Remote Site collocation arrangements and pay the appropriate non-recurring fees for physical Remote Site collocation and for the rearrangement or reconfiguration of services terminated in the virtual Remote Site collocation arrangement, as outlined in the appropriate BellSouth tariffs. In the event that BellSouth knows when additional space for physical Remote Site collocation may become available at the location requested by Louisville Telephone, such information will be provided to Louisville Telephone in BellSouth's written denial of physical Remote Site collocation. To the extent that (i) physical Remote Collocation Space becomes available to Louisville Telephone within 180 calendar days of BellSouth's written denial of Louisville Telephone's request for physical collocation, and (ii) Louisville Telephone was not informed in the written denial that physical Remote Collocation Space would become available within such 180 calendar days, then Louisville Telephone may relocate its virtual Remote Site collocation arrangement to a physical Remote Site collocation arrangement and will receive a credit for any nonrecurring charges previously paid for such virtual Remote Site collocation. Louisville Telephone must arrange with a BellSouth Certified Supplier for the relocation of equipment from its virtual Remote Collocation Space to its physical Remote Collocation Space and will bear the cost of such relocation.

- 7.8 <u>Cancellation</u>. If, at anytime prior to space acceptance, Louisville Telephone cancels its order for the Remote Collocation Space(s), Louisville Telephone will reimburse BellSouth for the applicable non recurring rate for any and all work processes for which work has begun.
- 7.9 <u>Licenses</u>. Louisville Telephone, at its own expense, will be solely responsible for obtaining from governmental authorities, and any other appropriate agency, entity, or person, all rights, privileges, and licenses necessary or required to operate as a provider of telecommunications services to the public or to occupy the Remote Collocation Space.
- 7.10 <u>Environmental Hazard Guidelines</u>. The Parties agree to utilize and adhere to the Environmental Hazard Guidelines identified as Exhibit A attached hereto.

#### 8. Rates and Charges

8.1 <u>Application Fee.</u> BellSouth will assess an Application Fee on a service order which shall be issued at the time BellSouth responds that space is available. Payment of the

Application Fee will be due as dictated by Louisville Telephone's current billing cycle and is non-refundable.

- 8.2 Recurring Charges. Recurring charges begin on the date that Louisville Telephone executes the written document accepting the Remote Collocation Space pursuant to Section 7, or on the date Louisville Telephone first occupies the Remote Collocation Space, whichever is sooner. If Louisville Telephone fails to schedule and complete a walkthrough pursuant to Section 7 within fifteen (15) days after BellSouth releases the space for occupancy, then BellSouth shall begin billing Louisville Telephone for recurring charges as of the sixteenth (16) day after BellSouth releases the Remote Collocation Space. Other charges shall be billed upon request for the services. All charges shall be due as dictated by Louisville Telephone's current billing cycle.
- 8.3 Rack/Bay Space. The rack/bay space charge includes reasonable charges for air conditioning, ventilation and other allocated expenses associated with maintenance of the Remote Site Location, and includes amperage necessary to power Louisville Telephone's equipment. Louisville Telephone shall pay rack/bay space charges based upon the number of racks/bays requested. BellSouth will assign Remote Collocation Space in conventional remote site rack/bay lineups where feasible
- 8.4 Power. BellSouth shall make available –48 Volt (-48V) DC power for Louisville Telephone's Remote Collocation Space at a BellSouth Power Board (Fuse and Alarm Panel) or BellSouth Battery Distribution Fuse Bay ("BDFB") at Louisville Telephone's option within the Remote Site Location. The charge for power shall be assessed as part of the recurring charge for rack/bay space. If the power requirements for Louisville Telephone's equipment exceeds the capacity for the rack/bay, then such power requirements shall be assessed on a recurring per amp basis for the individual case.
- 8.4.1 Charges for AC power will be assessed per breaker ampere per month. Rates include the provision of commercial and standby AC power, where available. When obtaining power from a BellSouth service panel, protection devices and power cables must be engineered (sized), and installed by Louisville Telephone's BellSouth Certified Supplier except that BellSouth shall engineer and install protection devices and power cables for Adjacent Collocation. Louisville Telephone's BellSouth Certified Supplier must also provide a copy of the engineering power specification prior to the Commencement Date. AC power voltage and phase ratings shall be determined on a per location basis. At Louisville Telephone's option, Louisville Telephone may arrange for AC power in an Adjacent Collocation arrangement from a retail provider of electrical power.
- 8.5 <u>Security Escort</u>. A security escort will be required whenever Louisville Telephone or its approved agent desires access to the Remote Site Location after the one accompanied site visit allowed prior to completing BellSouth's Security Training

requirements The parties will negotiate appropriate security escort rates which will be assessed on a one half (1/2) hour increment basis.

- 8.6 Rate "True-Up". The Parties agree that the prices reflected as interim herein shall be "trued-up" (up or down) based on final prices either determined by further agreement or by an effective order, in a proceeding involving BellSouth before the regulatory authority for the state in which the services are being performed or any other body having jurisdiction over this Agreement (hereinafter "Commission"). Under the "trueup" process, the interim price for each service shall be multiplied by the volume of that service purchased to arrive at the total interim amount paid for that service ("Total Interim Price"). The final price for that service shall be multiplied by the volume purchased to arrive at the total final amount due ("Total Final Price"). The Total Interim Price shall be compared with the Total Final Price. If the Total Final Price is more than the Total Interim Price, Louisville Telephone shall pay the difference to BellSouth. If the Total Final Price is less than the Total Interim Price, BellSouth shall pay the difference to Louisville Telephone. Each Party shall keep its own records upon which a "true-up" can be based and any final payment from one Party to the other shall be in an amount agreed upon by the Parties based on such records. In the event of any disagreement as between the records or the Parties regarding the amount of such "true-up," the Parties agree that the Commission shall be called upon to resolve such differences.
- 8.7 Other. If no rate is identified in the contract, the rate for the specific service or function will be negotiated by the Parties upon request by either Party. Payment of all other charges under this Attachment shall be due as dictated by Louisville Telephone's current billing cycle. Louisville Telephone will pay a late payment charge of the lessor of one and one half percent or the legal interest rate assessed monthly on any balance which remains unpaid after the payment due date..

#### 9. Insurance

- 9.1 <u>Maintain Insurance</u>. Louisville Telephone shall, at its sole cost and expense, procure, maintain, and keep in force insurance as specified in this Section 9 and underwritten by insurance companies licensed to do business in the states applicable under this Attachment and having a Best's Insurance Rating of A-.
- 9.2 Coverage. Louisville Telephone shall maintain the following specific coverage:
- 9.2.1 Commercial General Liability coverage in the amount of ten million dollars (\$10,000,000.00) or a combination of Commercial General Liability and Excess/Umbrella coverage totaling not less than ten million dollars (\$10,000,000.00). BellSouth shall be named as an Additional Insured on the Commercial General Liability policy as specified herein.

- 9.2.2 Statutory Workers Compensation coverage and Employers Liability coverage in the amount of one hundred thousand dollars (\$100,000.00) each accident, one hundred thousand dollars (\$100,000.00) each employee by disease, and five hundred thousand dollars (\$500,000.00) policy limit by disease.
- 9.2.3 All Risk Property coverage on a full replacement cost basis insuring all of Louisville Telephone's real and personal property situated on or within BellSouth's Remote Site Location.
- 9.2.4 Louisville Telephone may elect to purchase business interruption and contingent business interruption insurance, having been advised that BellSouth assumes no liability for loss of profit or revenues should an interruption of service occur.
- 9.3 <u>Limits</u>. The limits set forth in Section 9.2 above may be increased by BellSouth from time to time during the term of this Attachment upon thirty (30) days notice to Louisville Telephone to at least such minimum limits as shall then be customary with respect to comparable occupancy of BellSouth structures.
- 9.4 All policies purchased by Louisville Telephone shall be deemed to be primary. All policies purchased by Louisville Telephone shall be deemed to be primary and not contributing to or in excess of any similar coverage purchased by BellSouth. All insurance must be in effect on or before the date equipment is delivered to BellSouth's Remote Site Location and shall remain in effect for the term of this Attachment or until all Louisville Telephone''s property has been removed from BellSouth's Remote Site Location, whichever period is longer. If Louisville Telephone fails to maintain required coverage, BellSouth may pay the premiums thereon and seek reimbursement of same from Louisville Telephone.
- 9.5 <u>Submit certificates of insurance</u>. Louisville Telephone shall submit certificates of insurance reflecting the coverage required pursuant to this Section a minimum of ten (10) business days prior to the commencement of any work in the Remote Collocation Space. Failure to meet this interval may result in construction and equipment installation delays. Louisville Telephone shall arrange for BellSouth to receive thirty (30) business days' advance notice of cancellation from Louisville Telephone''s insurance company. Louisville Telephone shall forward a certificate of insurance and notice of cancellation/non-renewal to BellSouth at the following address:

BellSouth Telecommunications, Inc. Attn.: Risk Management Coordinator 675 W. Peachtree Street Rm. 17H53 Atlanta, Georgia 30375

9.6 <u>Conformance to recommendations made by BellSouth's fire insurance company.</u>
Louisville Telephone must conform to recommendations made by BellSouth's fire

insurance company to the extent BellSouth has agreed to, or shall hereafter agree to, such recommendations.

- 9.7 <u>Self-Insurance</u>. If Louisville Telephone's net worth exceeds five hundred million dollars (\$500,000,000), Louisville Telephone may elect to request self-insurance status in lieu of obtaining any of the insurance required in Sections 9.2.1 and Section 9.2.3. Louisville Telephone shall provide audited financial statements to BellSouth thirty (30) days prior to the commencement of any work in the Remote Collocation Space. BellSouth shall then review such audited financial statements and respond in writing to Louisville Telephone in the event that self-insurance status is not granted to Louisville Telephone. If BellSouth approves Louisville Telephone for self-insurance, Louisville Telephone shall annually furnish to BellSouth, and keep current, evidence of such net worth that is attested to by one of Louisville Telephone's corporate officers. The ability to self-insure shall continue so long as Louisville Telephone meets all of the requirements of this Section. If Louisville Telephone subsequently no longer satisfies this Section, Louisville Telephone is required to purchase insurance as indicated by Sections 9.2.1 and Section 9.2.3.
- 9.8 Net worth requirements. The net worth requirements set forth in Section 9.7 may be increased by BellSouth from time to time during the term of this Attachment upon thirty (30) days' notice to Louisville Telephone to at least such minimum limits as shall then be customary with respect to comparable occupancy of BellSouth structures.
- 9.9 <u>Failure to comply</u>. Failure to comply with the provisions of this Section will be deemed a material breach of this Attachment.

#### 10. Mechanics Liens

Mechanics Lien or other Liens. If any mechanics lien or other liens shall be filed against property of either Party (BellSouth or Louisville Telephone), or any improvement thereon by reason of or arising out of any labor or materials furnished or alleged to have been furnished or to be furnished to or for the other Party or by reason of any changes, or additions to said property made at the request or under the direction of the other Party, the other Party directing or requesting those changes shall, within thirty (30) business days after receipt of written notice from the Party against whose property said lien has been filed, either pay such lien or cause the same to be bonded off the affected property in the manner provided by law. The Party causing said lien to be placed against the property of the other shall also defend, at its sole cost and expense, on behalf of the other, any action, suit or proceeding which may be brought for the enforcement of such liens and shall pay any damage and discharge any judgment entered thereon.

#### 11. <u>Inspections</u>

BellSouth may conduct inspection. BellSouth may conduct an inspection of Louisville Telephone's equipment and facilities in the Remote Collocation Space(s) prior to the activation of facilities between Louisville Telephone's equipment and equipment of BellSouth. BellSouth may conduct an inspection if Louisville Telephone adds equipment and may otherwise conduct routine inspections at reasonable intervals mutually agreed upon by the Parties. BellSouth shall provide Louisville Telephone with a minimum of forty-eight (48) hours or two (2) business days, whichever is greater, advance notice of all such inspections. All costs of such inspection shall be borne by BellSouth.

#### 12. Security and Safety Requirements

- Louisville Telephone will be required, at its own expense, to conduct a statewide investigation of criminal history records for each Louisville Telephone employee being considered for work on the BellSouth Premises, for the states/counties where the Louisville Telephone employee has worked and lived for the past five years. Where state law does not permit statewide collection or reporting, an investigation of the applicable counties is acceptable. Louisville Telephone shall not be required to perform this investigation if an affiliated company of Louisville Telephone has performed an investigation of the Louisville Telephone employee seeking access, if such investigation meets the criteria set forth above. This requirement will not apply if Louisville Telephone has performed a pre-employment statewide investigation of criminal history records of the Louisville Telephone employee for the states/counties where the Louisville Telephone employee has worked and lived for the past five years or, where state law does not permit a statewide investigation, an investigation of the applicable counties.
- Louisville Telephone shall provide its employees and agents with picture identification which must be worn and visible at all times while in the Collocation Space or other areas in or around the Premises. The photo Identification card shall bear, at a minimum, the employee's name and photo, and the Louisville Telephone name. BellSouth reserves the right to remove from its premises any employee of Louisville Telephone not possessing identification issued by Louisville Telephone or who have violated any of BellSouth's policies as outlined in the CLEC Security Training documents. Louisville Telephone shall hold BellSouth harmless for any damages resulting from such removal of its personnel from BellSouth premises. Louisville Telephone shall be solely responsible for ensuring that any Guest of Louisville Telephone is in compliance with all subsections of this Section 12.
- 12.3 Louisville Telephone will be required to administer to their personnel assigned to the BellSouth Premises security training either provided by BellSouth, or meeting criteria defined by BellSouth.

- Louisville Telephone shall not assign to the BellSouth Premises any personnel with records of felony criminal convictions. Louisville Telephone shall not assign to the BellSouth Premises any personnel with records of misdemeanor convictions, except for misdemeanor traffic violations, without advising BellSouth of the nature and gravity of the offense(s). BellSouth reserves the right to refuse access to any Louisville Telephone personnel who have been identified to have misdemeanor criminal convictions. Notwithstanding the foregoing, in the event that Louisville Telephone chooses not to advise BellSouth of the nature and gravity of any misdemeanor conviction, Louisville Telephone may, in the alternative, certify to BellSouth that it shall not assign to the BellSouth Premises any personnel with records of misdemeanor convictions (other than misdemeanor traffic violations).
- 12.4.1 Louisville Telephone shall not knowingly assign to the BellSouth Premises any individual who was a former employee of BellSouth and whose employment with BellSouth was terminated for a criminal offense whether or not BellSouth sought prosecution of the individual for the criminal offense.
- 12.4.2 Louisville Telephone shall not knowingly assign to the BellSouth Premises any individual who was a former contractor of BellSouth and whose access to a BellSouth Premises was revoked due to commission of a criminal offense whether or not BellSouth sought prosecution of the individual for the criminal offense.
- 12.5 For each Louisville Telephone employee requiring access to a BellSouth Premises pursuant to this Attachment, Louisville Telephone shall furnish BellSouth, prior to an employee gaining such access, a certification that the aforementioned background check and security training were completed. The certification will contain a statement that no felony convictions were found and certifying that the security training was completed by the employee. If the employee's criminal history includes misdemeanor convictions, Louisville Telephone will disclose the nature of the convictions to BellSouth at that time. In the alternative, Louisville Telephone may certify to BellSouth that it shall not assign to the BellSouth Premises any personnel with records of misdemeanor convictions other than misdemeanor traffic violations.
- At BellSouth's request, Louisville Telephone shall promptly remove from BellSouth's Premises any employee of Louisville Telephone BellSouth does not wish to grant access to its premises 1) pursuant to any investigation conducted by BellSouth or 2) prior to the initiation of an investigation if an employee of Louisville Telephone is found interfering with the property or personnel of BellSouth or another CLEC, provided that an investigation shall promptly be commenced by BellSouth.
- 12.7 <u>Notification to BellSouth</u>. BellSouth reserves the right to interview Louisville Telephone's employees, agents, or contractors in the event of wrongdoing in or around BellSouth's property or involving BellSouth's or another CLEC's property or personnel, provided that BellSouth shall provide reasonable notice to Louisville

Telephone's Security contact of such interview. Louisville Telephone and its contractors shall reasonably cooperate with BellSouth's investigation into allegations of wrongdoing or criminal conduct committed by, witnessed by, or involving Louisville Telephone's employees, agents, or contractors. Additionally, BellSouth reserves the right to bill Louisville Telephone for all reasonable costs associated with investigations involving its employees, agents, or contractors if it is established and mutually agreed in good faith that Louisville Telephone's employees, agents, or contractors are responsible for the alleged act. BellSouth shall bill Louisville Telephone for BellSouth property which is stolen or damaged where an investigation determines the culpability of Louisville Telephone's employees, agents, or contractors and where Louisville Telephone agrees, in good faith, with the results of such investigation. Louisville Telephone shall notify BellSouth in writing immediately in the event that the Louisville Telephone discovers one of its employees already working on the BellSouth premises is a possible security risk. Upon request of the other Party, the Party who is the employer shall discipline consistent with its employment practices, up to and including removal from BellSouth Premises, any employee found to have violated the security and safety requirements of this section. Louisville Telephone shall hold BellSouth harmless for any damages resulting from such removal of its personnel from BellSouth premises.

- 12.8 <u>Use of Supplies</u>. Unauthorized use of telecommunications equipment or supplies by either Party, whether or not used routinely to provide telephone service (e.g. plug-in cards,) will be strictly prohibited and handled appropriately. Costs associated with such unauthorized use may be charged to the offending Party, as may be all associated investigative costs.
- 12.9 <u>Use of Official Lines</u>. Except for non-toll calls necessary in the performance of their work, neither Party shall use the telephones of the other Party on the BellSouth Premises. Charges for unauthorized telephone calls may be charged to the offending Party, as may be all associated investigative costs. In no event shall Louisville Telephone, its agents, vendors or employees access BellSouth or any other CLEC's end user telephone lines.
- 12.10 <u>Accountability</u>. Full compliance with the Security requirements of this section shall in no way limit the accountability of either Party to the other for the improper actions of its employees.

#### 13. Destruction of Remote Collocation Space

13.1 <u>Remote Collocation Space is damaged</u>. In the event a Remote Collocation Space is wholly or partially damaged by fire, windstorm, tornado, flood or by similar causes to such an extent as to be rendered wholly unsuitable for Louisville Telephone's permitted use hereunder, then either Party may elect within ten (10) business days after such damage, to terminate this Attachment with respect to the affected Remote

Collocation Space, and if either Party shall so elect, by giving the other written notice of termination, both Parties shall stand released of and from further liability under the terms hereof with respect to such Remote Collocation Space. If the Remote Collocation Space shall suffer only minor damage and shall not be rendered wholly unsuitable for Louisville Telephone"'s permitted use, or is damaged and the option to terminate is not exercised by either Party, BellSouth covenants and agrees to proceed promptly without expense to Louisville Telephone, except for improvements not the property of BellSouth, to repair the damage. BellSouth shall have a reasonable time within which to rebuild or make any repairs, and such rebuilding and repairing shall be subject to delays caused by storms, shortages of labor and materials, government regulations, strikes, walkouts, and causes beyond the control of BellSouth, which causes shall not be construed as limiting factors, but as exemplary only. Louisville Telephone may, at its own expense, accelerate the rebuild of its Remote Collocation Space and equipment provided however that a BellSouth Certified Contractor is used and the necessary space preparation has been completed. Rebuild of equipment must be performed by a BellSouth Certified Vendor. If Louisville Telephone'''s acceleration of the project increases the cost of the project, then those additional charges will be incurred by Louisville Telephone. Where allowed and where practical, Louisville Telephone may erect a temporary facility while BellSouth rebuilds or makes repairs. In all cases where the Remote Collocation Space shall be rebuilt or repaired, Louisville Telephone shall be entitled to an equitable abatement of rent and other charges, depending upon the unsuitability of the Remote Collocation Space for Louisville Telephone''s permitted use, until such Remote Collocation Space is fully repaired and restored and Louisville Telephone"'s equipment installed therein (but in no event later than thirty (30) business days after the Remote Collocation Space is fully repaired and restored). Where Louisville Telephone has placed a Remote Site Adjacent Arrangement pursuant to section 3.4, Louisville Telephone shall have the sole responsibility to repair or replace said Remote Site Adjacent Arrangement provided herein. Pursuant to this section, BellSouth will restore the associated services to the Remote Site Adjacent Arrangement.

#### 14. Eminent Domain

14.1 Power of Eminent Domain. If the whole of a Remote Collocation Space or Remote Site Adjacent Arrangement shall be taken by any public authority under the power of eminent domain, then this Attachment shall terminate with respect to such Remote Collocation Space or Remote Site Adjacent Arrangement as of the day possession shall be taken by such public authority and rent and other charges for the Remote Collocation Space or Remote Site Adjacent Arrangement shall be paid up to that day with proportionate refund by BellSouth of such rent and charges as may have been paid in advance for a period subsequent to the date of the taking. If any part of the Remote Collocation Space or Remote Site Adjacent Arrangement shall be taken under eminent domain, BellSouth and Louisville Telephone shall each have the right to terminate this Attachment with respect to such Remote Collocation Space or Remote

Page 30

Site Adjacent Arrangement and declare the same null and void, by written notice of such intention to the other Party within ten (10) business days after such taking.

#### 15. Nonexclusivity

Attachment is not exclusive. Louisville Telephone understands that this Attachment is not exclusive and that BellSouth may enter into similar agreements with other Parties. Assignment of space pursuant to all such agreements shall be determined by space availability and made on a first come, first served basis.

# ENVIRONMENTAL AND SAFETY PRINCIPLES

The following principles provide basic guidance on environmental and safety issues when applying for and establishing Physical Collocation arrangements.

#### 1. GENERAL PRINCIPLES

- 1.1 Compliance with Applicable Law. BellSouth and Louisville Telephone agree to comply with applicable federal, state, and local environmental and safety laws and regulations including U.S. Environmental Protection Agency (USEPA) regulations issued under the Clean Air Act (CAA), Clean Water Act (CWA), Resource Conservation and Recovery Act (RCRA), Comprehensive Environmental Response, Compensation and Liability Act (CERCLA), Superfund Amendments and Reauthorization Act (SARA), the Toxic Substances Control Act (TSCA), and OSHA regulations issued under the Occupational Safety and Health Act of 1970, as amended and NFPA and National Electrical Codes (NEC) and the NESC ("Applicable Laws"). Each Party shall notify the other if compliance inspections are conducted by regulatory agencies and/or citations are issued that relate to any aspect of this Attachment.
- 1.2 <u>Notice</u>. BellSouth and Louisville Telephone shall provide notice to the other, including Material Safety Data Sheets (MSDSs), of known and recognized physical hazards or Hazardous Chemicals existing on site or brought on site. Each Party is required to provide specific notice for known potential Imminent Danger conditions. Louisville Telephone should contact 1-800-743-6737 for BellSouth MSDS sheets.
- 1.3 Practices/Procedures. BellSouth may make available additional environmental control procedures for Louisville Telephone to follow when working at a BellSouth Premises (See Section 2, below). These practices/procedures will represent the regular work practices required to be followed by the employees and contractors of BellSouth for environmental protection. Louisville Telephone will require its contractors, agents and others accessing the BellSouth Premises to comply with these practices. Section 2 lists the Environmental categories where BST practices should be followed by Louisville Telephone when operating in the BellSouth Premises.
- 1.4 <u>Environmental and Safety Inspections</u>. BellSouth reserves the right to inspect the Louisville Telephone space with proper notification. BellSouth reserves the right to stop any Louisville Telephone work operation that imposes Imminent Danger to the environment, employees or other persons in the area or Facility.
- 1.5 <u>Hazardous Materials Brought On Site</u>. Any hazardous materials brought into, used, stored or abandoned at the BellSouth Premises by Louisville Telephone are owned by Louisville Telephone. Louisville Telephone will indemnify BellSouth for claims,

lawsuits or damages to persons or property caused by these materials. Without prior written BellSouth approval, no substantial new safety or environmental hazards can be created by Louisville Telephone or different hazardous materials used by Louisville Telephone at BellSouth Facility. Louisville Telephone must demonstrate adequate emergency response capabilities for its materials used or remaining at the BellSouth Facility.

- 1.6 <u>Spills and Releases</u>. When contamination is discovered at a BellSouth Premises, the Party discovering the condition must notify BellSouth. All Spills or Releases of regulated materials will immediately be reported by Louisville Telephone to BellSouth.
- 1.7 Coordinated Environmental Plans and Permits. BellSouth and Louisville Telephone will coordinate plans, permits or information required to be submitted to government agencies, such as emergency response plans, spill prevention control and countermeasures (SPCC) plans and community reporting. If fees are associated with filing, BellSouth and Louisville Telephone will develop a cost sharing procedure. If BellSouth's permit or EPA identification number must be used, Louisville Telephone must comply with all of BellSouth's permit conditions and environmental processes, including environmental "best management practices (BMP)" (see Section 2, below) and/or selection of BST disposition vendors and disposal sites.
- 1.8 Environmental and Safety Indemnification. BellSouth and Louisville Telephone shall indemnify, defend and hold harmless the other Party from and against any claims (including, without limitation, third-party claims for personal injury or death or real or personal property damage), judgments, damages, (including direct and indirect damages, and punitive damages), penalties, fines, forfeitures, costs, liabilities, interest and losses arising in connection with the violation or alleged violation of any Applicable Law or contractual obligation or the presence or alleged presence of contamination arising out of the acts or omissions of the indemnifying Party, its agents, contractors, or employees concerning its operations at the Facility.

#### 2. CATEGORIES FOR CONSIDERATION OF ENVIRONMENTAL ISSUES

When performing functions that fall under the following Environmental categories on BellSouth's Premises, Louisville Telephone agrees to comply with the applicable sections of the current issue of BellSouth's Environmental and Safety Methods and Procedures (M&Ps), incorporated herein by this reference. Louisville Telephone further agrees to cooperate with BellSouth to ensure that Louisville Telephone's employees, agents, and/or subcontractors are knowledgeable of and satisfy those provisions of BellSouth's Environmental M&Ps which apply to the specific Environmental function being performed by Louisville Telephone, its employees, agents and/or subcontractors.

The most current version of reference documentation must be requested from BellSouth.

ENVIRONMENTAL CATEGORIES	ENVIRONMENTAL ISSUES	ADDRESSED BY THE FOLLOWING DOCUMENTATION
Disposal of hazardous material or other regulated material (e.g., batteries, fluorescent	Compliance with all applicable local, state, & federal laws and regulations	<ul><li>Std T&amp;C 450</li><li>Fact Sheet Series 17000</li></ul>
tubes, solvents & cleaning materials)	Pollution liability insurance	• Std T&C 660-3
	EVET approval of contractor	Approved Environmental     Vendor List (Contact E/S     Management)
Emergency response	Hazmat/waste release/spill firesafety emergency	<ul> <li>Fact Sheet Series 1700</li> <li>Building Emergency         Operations Plan (EOP)         (specific to and located on Premises)     </li> </ul>
Contract labor/outsourcing for services with environmental implications to be performed on BellSouth Premises	Compliance with all applicable local, state, & federal laws and regulations	• Std T&C 450
(e.g., disposition of hazardous material/waste; maintenance of storage tanks)	Performance of services in accordance with BST's environmental M&Ps	<ul> <li>Std T&amp;C 450-B</li> <li>(Contact E/S for copy of appropriate E/S M&amp;Ps.)</li> </ul>
	Insurance	• Std T&C 660
Transportation of hazardous material	Compliance with all applicable local, state, & federal laws and regulations	<ul><li>Std T&amp;C 450</li><li>Fact Sheet Series 17000</li></ul>
	Pollution liability insurance	• Std T&C 660-3
	EVET approval of contractor	Approved Environmental     Vendor List (Contact E/S     Management)
Maintenance/operations work which may produce a waste	Compliance with all application local, state, & federal laws and regulations	• Std T&C 450
Other maintenance work	Protection of BST employees and equipment	<ul> <li>29CFR 1910.147 (OSHA Standard)</li> <li>29CFR 1910 Subpart O (OSHA Standard)</li> </ul>

Janitorial services	All waste removal and disposal must conform to all applicable federal, state and local regulations	P&SM Manager -     Procurement
	All Hazardous Material and Waste	Fact Sheet Series 17000
	Asbestos notification and protection of employees and equipment	<ul> <li>GU-BTEN-001BT, Chapter 3</li> <li>BSP 010-170-001BS (Hazcom)</li> </ul>
Manhole cleaning	Compliance with all applicable local, state, & federal laws and regulations	<ul> <li>Std T&amp;C 450</li> <li>Fact Sheet 14050</li> <li>BSP 620-145-011PR         Issue A, August 1996 </li> </ul>
	Pollution liability insurance	• Std T&C 660-3
	EVET approval of contractor	Approved Environmental     Vendor List (Contact E/S     Management)
Removing or disturbing building materials that may contain asbestos	Asbestos work practices	• GU-BTEN-001BT, Chapter 3

#### 3. **DEFINITIONS**

<u>Generator</u>. Under RCRA, the person whose act produces a Hazardous Waste, as defined in 40 CFR 261, or whose act first causes a Hazardous Waste to become subject to regulation. The Generator is legally responsible for the proper management and disposal of Hazardous Wastes in accordance with regulations.

<u>Hazardous Chemical</u>. As defined in the U.S. Occupational Safety and Health (OSHA) hazard communication standard (29 CFR 1910.1200), any chemical which is a health hazard or physical hazard.

Hazardous Waste. As defined in section 1004 of RCRA.

<u>Imminent Danger</u>. Any conditions or practices at a facility which are such that a danger exists which could reasonably be expected to cause immediate death or serious harm to people or immediate significant damage to the environment or natural resources.

Spill or Release. As defined in Section 101 of CERCLA.

#### 4. ACRONYMS

E/S – Environmental/Safety

**EVET** - Environmental Vendor Evaluation Team

 $\underline{DEC/LDEC} \text{ - Department Environmental Coordinator/Local Department Environmental Coordinator}$ 

<u>GU-BTEN-001BT</u> - BellSouth Environmental Methods and Procedures

NESC - National Electrical Safety Codes

P&SM - Property & Services Management

Std. T&C - Standard Terms & Conditions

#### **Interval Matrix**

State	Туре	Space Availability/Bona Fide Firm Order	Application Response/Price Quote	Construction and Provisioning				
				Ordinary	Extraordinary			
Alabama <sup>1</sup>	Cageless	10 Calendar Days	23 Business Days	60 Cal	90 Cal			
Florida	Cageless	15 Calendar Days	15 Calendar Days*	90 Cal	NA			
Georgia	Cageless	10 Calendar Days	30 Calendar Days	60 Cal	90 Cal			
Kentucky <sup>1</sup>	Cageless	10 Calendar Days	23 Business Days	76 Bus.	91 Bus			
Louisiana	Cageless	10 Calendar Days*	30 Calendar Days*	90 Cal	120 Cal			
Mississippi	Cageless	10 Business Days	30 Business Days*	120 Cal	180Cal			
North Carolina <sup>1</sup>	Cageless	10 Calendar Days	23 Business Days	76 Bus.	91 Bus			
South Carolina	Cageless	10 Calendar Days	30 Calendar Days*	90 Cal	NA Cal			
Tennessee <sup>1</sup>	Cageless	10 Calendar Days	23 Business Days	76 Bus.	91 Bus			

<sup>\*</sup> Extended intervals shall apply when multiple applications are submitted.

Note 1: The intervals were set by the FCC's Order in Docket No. 98-147 released February 20, 2001.

The construction and provisioning intervals, as listed for these states, will apply if a forecast is submitted three (3) months prior to the application date. Extended intervals shall apply if the forecast is not received three (3) months in advance.

#### THREE-MONTH CLEC FORECAST

CLEC NAME	DATE
-----------	------

STATE	Central Office/City	CAGED Sq. Ft.	CAGELESS # Bays		FRAME TERMINATIONS	CLEC Provided BDFBAmps Load	BST Provided BDFBAmps Load	Heat Dissipation BTU/Hour	Entrance Facilities # sheaths & # fibers	Proposed Application Date	NOTES
			Standard Bays*	Non- Standard Bays**							

\*Standard bays are defined as racks, bays or cabinets, including equipment and cable, with measurements equal to or less than the following: Width - 26", Depth - 25". The standard height for all collocated equipment bays in BellSouth is 7'0".

Notes: Forecast information will be used for no other purpose than collocation planning.

Forecast with application dates greater than 3 months from the date of submission will not guarantee the reservation of space in the office

<sup>\*\*</sup> Any forecast for non-standard cageless bays must include an attachment describing the quantity and width and depth measurements.

requested.

COLL	OCATIO	ON - Kentucky												Δ	ttachment: 4		Exhibit: D
0022		on noncony															
														Charge -	Incremental Charge -	Incremental Charge -	Incremental Charge -
CATE	NOTEO	DATE EL EMENTO	Interi	<b>-</b>	500			DATEC (\$)						Manual Svc	Manual Svc		Manual Svc
GORY	NOTES	RATE ELEMENTS	m	Zone	BCS	USOC			RATES (\$)				Submitted		Order vs.	Order vs.	Order vs.
												Elec			Electronic-	Electronic-	Electronic-
												per LSR		1st	Add'l	Disc 1st	Disc Add'l
							- B	Nonrec			g Disconnect	COMEC	COMAN	SOMAN	RATES (\$) SOMAN	SOMAN	COMAN
							Rec	First	Add'l	First	Add'l	SOMEC	SOMAN	SOMAN	SOMAN	SOMAN	SOMAN
PHYSIC	CAL COL	LOCATION															
		Physical Collocation - Application Fee - Initial			CLO	PE1BA		3,773.54	3,773.54	1.01	1.01				İ		
		Physical Collocation - Application Fee - Subsequent			CLO	PE1CA		3,145.35	3,145.35	1.01	1.01						
		Physical Collocation - Space Preparation - Firm Order															
		Processing			CLO	PE1SJ		1,206.07	1,206.07								
		Physical Collocation - Space Preparation - C.O. Modification per			CLO	PE1SK	2.32										
		square ft. Physical Collocation - Space Preparation - Common Systems			CLO	PETSK	2.32										
		Modification per square ft Cageless			CLO	PE1SL	3.26										
		Physical Collocation - Space Preparation - Common Systems	1				3.20			İ	İ				1		
		Modification per Cage			CLO	PE1SM	110.57								1		
		Physical Collocation - Cable Installation			CLO	PE1BD		1,729.11	•	45.16							
		Physical Collocation - Floor Space per Sq. Ft.			CLO	PE1PJ	7.99										
		Physical Collocation - Cable Support Structure			CLO	PE1PM	19.86										
		Physical Collocation - Power (Provided from BST BDFB), per Fused Amp			CLO	PE1PL	8.06										
		Physical Collocation - Power (Provided from BST Main Power			CLO	FLIFE	8.00								1		
		Board), per Fused Amp			CLO	PE1FJ	8.06										
		· · · · · · · · · · · · · · · · · · ·															
		Physical Collocation - 120V, Single Phase Standby Power Rate			CLO	PE1FB	5.44										
		Physical Collocation - 240V, Single Phase Standby Power Rate			CLO	PE1FD	10.88										
		Physical Collocation - 120V, Three Phase Standby Power Rate			CLO	PE1FE	16.32										
		Friysical Collocation - 120V, Tillee Friase Standby Fowel Rate			CLO	FLIIL	10.32										
		Physical Collocation - 277V, Three Phase Standby Power Rate			CLO	PE1FG	37.68										
		Physical Collocation - 2-Wire Cross-Connects			UEANL,UEA,UDN,UI		0.0333	24.68	23.68	12.14	10.95						
		Physical Collocation - 4-Wire Cross-Connects			CLO	PE1P4	0.0665	24.88	23.82	12.77	11.46						
		Physical Collocation - DS1 Cross-Connects			CLO,UEANL,UEQ,W		1.48	44.23	31.98	12.81	11.57						
		Physical Collocation - DS3 Cross-Connects Physical Collocation - 2-Fiber Cross-Connect			CLO CLO	PE1P3 PE1F2	18.89	41.93 41.93	30.51	14.75 14.76	11.83						
		Physical Collocation - 2-Fiber Cross-Connect  Physical Collocation - 4-Fiber Cross-Connect			CLO	PE1F2 PE1F4	3.75 6.65	51.29	30.51 39.87	19.41	11.84 16.49						
		Physical Collocation - Welded Wire Cage - First 100 Sq. Ft.			CLO	PE1BW	184.97	31.29	39.07	15.41	10.45						
		Physical Collocation - Welded Wire Cage - Add'l 50 Sq. Ft.			CLO	PE1CW	18.14								İ		
		Physical Collocation - Security Access System - Security System															
		per Central Office			CLO	PE1AX	76.10										
		Physical Collocation - Security Access System - New Access															
		Card Activation, per Card			CLO	PE1A1	0.058	55.79	55.79								
		Physical Collocation-Security Access System-Administrative Change, existing Access Card, per Card			CLO	PE1AA		15.64	15.64								
		Physical Collocation - Security Access System - Replace Lost or	<del>                                     </del>	<del>                                     </del>	010	1 - 174	1	15.04	15.04	1	1	1	-		t		
		Stolen Card, per Card			CLO	PE1AR		45.74	45.74						1		
		Physical Collocation - Security Access - Initial Key, per Key			CLO	PE1AK		26.29	26.29								
		Physical Collocation - Security Access - Key, Replace Lost or							· · · · · · · · · · · · · · · · · · ·								
		Stolen Key, per Key	ļ		CLO	PE1AL		26.29	26.29								
<u> </u>		Physical Collocation - Space Availability Report per premises POT Bay Arrangements prior to 6/1/99 - 2-Wire Cross-Connect,	ļ	-	CLO	PE1SR	<del> </del>	2,158.67	2,158.67			-			-		
		per cross-connect			UEANL,UEA,UDN,UI	PF1PF	0.113										
		POT Bay Arrangements prior to 6/1/99 - 4-Wire Cross-Connect,	1		0 L. 44L, 0 L. 1, 0 D 14, 0 I		0.110								1		
		per cross-connect			UEANL,UEA,UDN,UI	PE1PF	0.23										
		POT Bay Arrangements prior to 6/1/99 - DS1 Cross-Connect,															
		per cross-connect	ļ		UEANL,UEA,UDN,UI	DPE1PG	1.60										
		POT Bay Arrangements prior to 6/1/99 - DS3 Cross-Connect,			LIEANI LIEA LIBATT	DEADLI	44.00								1		
-		per cross-connect POT Bay Arrangements prior to 6/1/99 - 2-Fiber Cross-Connect,	1	-	UEANL,UEA,UDN,UI	PPE IPH	14.23			1	1	-	-		-		
		per cross-connect			UEANL,UEA,UDN,UI	PE1B2	48.57								1		
					, ,												

COLL	CATIO	ON - Kentucky												А	ttachment: 4		Exhibit: D	
CATE	NOTES	RATE ELEMENTS	Interi m	Zone	BCS	USOC	KAILO (\$)						Svc Order Submitted Manually per LSR	Incremental Charge - Manual Svc Order vs. Electronic- 1st	Incremental Charge - Manual Svc Order vs. Electronic- Add'l	Incremental Charge - Manual Svc Order vs. Electronic- Disc 1st	Incremental Charge - Manual Svc Order vs. Electronic- Disc Add'l	
								Nonrec		Nonrecurring				OSS RATES (\$)				
							Rec	First	Add'l	First	Add'l	SOMEC	SOMAN	SOMAN	SOMAN	SOMAN	SOMAN	
		POT Bay Arrangements prior to 6/1/99 - 4-Fiber Cross-Connect,			LIEANII LIEA LIBALLIE	DE4D4	05.50											
		per cross-connect			UEANL,UEA,UDN,UE	PE1B4 PE1CR	65.50	4 504 45		207.02					-			
		Collocation Cable Records - per request  Collocation Cable Records - VG/DS0 Cable, per cable record			CLO	PE1CR PE1CD		1,524.45 656.37		267.02 379.70					-			
		Collocation Cable Records - VG/DS0 Cable, per cable record			CLO	PEICD		636.37		379.70					1			
		Collocation Cable Records - VG/DS0 Cable, per each 100 pair			CLO	PE1CO		9.65	9.65	11.84	11.84							
		Collocation Cable Records - DS1, per T1TIE			CLO	PE1C1		4.52	4.52	5.54	5.54							
		Collocation Cable Records - DS3, per T3TIE			CLO	PE1C3		15.81	15.81	19.39	19.39				1			
		Collocation Cable Records - Fiber Cable, per 99 fiber records			CLO	PE1CB	i i	169.63	169.63	154.85	154.85				1	İ	İ	
		Physical Collocation - Security Escort - Basic, per Half Hour			CLO,CLORS	PE1BT		33.98	21.53									
	-	Physical Collocation - Security Escort - Overtime, per Half Hour			CLO,CLORS	PE1OT		44.26	27.81									
		Physical Collocation - Security Escort - Premium, per Half Hour			CLO,CLORS	PE1PT		54.54	34.09									
		Physical Collocation - Co-Carrier Cross Connects - Fiber Cable Support Structure, per linear ft.			CLO	PE1ES	0.003											
		Physical Collocation - Co-Carrier Cross Connects - Copper/Coax																
		Cable Support Structure, per lin. ft.  Physical Collocation - Co-Carrier Cross Connects - Application			CLO	PE1DS	0.0045								-			
		Frysical Collocation - Co-Carrier Cross Connects - Application Fee, per application			CLO	PE1DT		535.55										
ADJAC		LLOCATION			020	1 2 10 1		000.00										
		Adjacent Collocation - Space Charge per Sq. Ft.			CLOAC	PE1JA	0.0173											
		Adjacent Collocation - Electrical Facility Charge per Linear Ft.			CLOAC	PE1JC	5.35											
		Adjacent Collocation - 2-Wire Cross-Connects			CLOAC	PE1P2	0.0258	24.68	23.68	12.14	10.95							
		Adjacent Collocation - 4-Wire Cross-Connects			UEA,UHL,UDL,UCL,0		0.0515	24.88	23.82	12.77	11.46							
		Adjacent Collocation - DS1 Cross-Connects			USL,CLOAC	PE1P1	1.37	44.23	31.98	12.81	11.57							
		Adjacent Collocation - DS3 Cross-Connects			CLOAC	PE1P3	18.61	41.93	30.51	14.75	11.83							
		Adjacent Collocation - 2-Fiber Cross-Connect			CLOAC	PE1F2	3.15	41.93	30.51	14.76	11.84							
		Adjacent Collocation - 4-Fiber Cross-Connect			CLOAC	PE1F4	6.02	51.29	39.87	19.41	16.49							
		Adjacent Collocation - Application Fee			CLOAC	PE1JB		3,165.50		1.01								
		Adjacent Collocation - 120V, Single Phase Standby Power Rate			CLOAC	DE4ED	5.44											
		per AC Breaker Amp Adjacent Collocation - 240V, Single Phase Standby Power Rate			CLOAC	PE1FB	5.44								-			
		per AC Breaker Amp			CLOAC	PE1FD	10.88											
		Adjacent Collocation - 120V, Three Phase Standby Power Rate																
		per AC Breaker Amp			CLOAC	PE1FE	16.32											
		Adjacent Collocation - 277V, Three Phase Standby Power Rate per AC Breaker Amp			CLOAC	PE1FG	37.68											
DHASIC		LOCATION IN THE REMOTE SITE	1		OLUAU	FEIFG	37.08								<del> </del>	1	1	
-111310		Physical Collocation in the Remote Site - Application Fee			CLORS	PE1RA		617.78		338.89								
+		Cabinet Space in the Remote Site per Bay/ Rack			CLORS	PE1RB	219.67	317.70		330.03		1			<b>†</b>	1		
		The state of the state of the port bay, reading					2.0.07								1			
		Physical Collocation in the Remote Site - Security Access - Key			CLORS	PE1RD		26.29										
		Physical Collocation in the Remote Site - Space Availability																
		Report per Premises Requested			CLORS	PE1SR		232.64								<u></u>		
		Physical Collocation in the Remote Site - Remote Site CLLI												_				
		Code Request, per CLLI Code Requested			CLORS	PE1RE		75.40										
		Remote Site DLEC Data (BRSDD), per Compact Disk, per CO			CLORS	PE1RR		233.42							ļ			
PHYSIC	AL COL	LOCATION IN THE REMOTE SITE - ADJACENT																
		Remote Site-Adjacent Collocation - AC Power, per breaker amp			CLORS	PE1RS	6.27											
					1	1	1					1			1	i —		
		Barrett O'th A Parast Orlland's Building			01.000	DE4D=												
		Remote Site-Adjacent Collocation - Real Estate, per square foot Remote Site-Adjacent Collocation-Application Fee			CLORS CLORS	PE1RT PE1RU	0.134	755.62	755.62									

# ATTACHMENT 5 ACCESS TO NUMBERS AND NUMBER PORTABILITY

### TABLE OF CONTENTS

1.	NON-DISCRIMINATORY ACCESS TO TELEPHONE NUMBERS	3
2.	NUMBER PORTABILITY PERMANENT SOLUTION	3
3.	SERVICE PROVIDER NUMBER PORTABILITY	4
4.	SPNP IMPLEMENTATION	5
5.	OPERATIONAL SUPPORT SYSTEM (OSS) RATES	7
Ra	ates E	Exhibit A

#### ACCESS TO NUMBERS AND NUMBER PORTABILITY

#### 1. NON-DISCRIMINATORY ACCESS TO TELEPHONE NUMBERS

- During the term of this Agreement, where Louisville Telephone is utilizing its own switch, Louisville Telephone shall contact the North American Numbering Plan Administrator, NeuStar, for the assignment of numbering resources. In order to be assigned a Central Office Code, Louisville Telephone will be required to complete the Central Office Code (NXX) Assignment Request and Confirmation Form (Code Request Form) in accordance with Industry Numbering Committee's Central Office Code (NXX) Assignment Guidelines (INC 95-0407-008).
- Where BellSouth provides local switching or resold services to Louisville Telephone, BellSouth will provide Louisville Telephone with on-line access to intermediate telephone numbers as defined by applicable FCC rules and regulations on a first come first served basis. Louisville Telephone acknowledges that such access to numbers shall be in accordance with the appropriate FCC rules and regulations. Louisville Telephone acknowledges that there may be instances where there is a shortage of telephone numbers in a particular rate center; and in such instances, BellSouth may request that Louisville Telephone return unused intermediate numbers to BellSouth. Louisville Telephone shall return unused intermediate numbers to BellSouth upon BellSouth's request. BellSouth shall make all such requests on a nondiscriminatory basis.
- 1.3 BellSouth will allow Louisville Telephone to designate up to 100 intermediate telephone numbers per rate center for Louisville Telephone's sole use. Assignment, reservation and use of telephone numbers shall be governed by applicable FCC rules and regulations. Louisville Telephone acknowledges that there may be instances where there is a shortage of telephone numbers in a particular rate center and BellSouth has the right to limit access to blocks of intermediate telephone numbers. These instances include: 1) where jeopardy status has been declared by the North American Numbering Plan (NANP) for a particular Numbering Plan Area (NPA); or 2) where a rate center has less than six months supply of numbering resources.

#### 2. NUMBER PORTABILITY PERMANENT SOLUTION

2.1 The Parties will offer local number portability in accordance with rules, regulations and guidelines adopted by the Commission, the FCC and industry fora. Interim Service Provider Number Portability (SPNP) will be available only in those end offices where no carrier has requested implementation of permanent local number portability (PNP). Once PNP is implemented in an end office pursuant to the request of a carrier, both Parties must withdraw their SPNP offerings. The

transition from existing SPNP arrangements to PNP shall occur within ninety (90) days from the date PNP is implemented in the end office. Neither Party shall charge the other Party for conversion from SPNP to PNP.

- 2.2 <u>End User Line Charge</u>. Where Louisville Telephone subscribes to BellSouth's local switching, BellSouth shall bill and Louisville Telephone shall pay the end user line charge associated with implementing PNP as set forth in BellSouth's FCC Tariff No. 1. This charge is not subject to the resale discount set forth in Attachment 1 of this Agreement.
- To limit service outage, BellSouth and Louisville Telephone will adhere to the process flows and cutover guidelines for porting numbers as outlined in the LNP Reference Guide, as amended from time to time. The LNP Reference Guide, incorporated herein by reference, is accessible via the Internet at the following site: http://www.interconnection.bellsouth.com. All intervals referenced in the LNP Reference Guide shall apply to both BellSouth and Louisville Telephone.
- 2.4 The Parties will set Local Routing Number (LRN) unconditional or 10-digit triggers where applicable. Where triggers are set, the porting Party will remove the ported number at the same time the trigger is removed.
- A trigger order is a service order issued in advance of the porting of a number. A trigger order 1) initiates call queries to the AIN SS7 network in advance of the number being ported; and 2) provides for the new service provider to be in control of when a number ports.
- 2.6 Where triggers are not set, the Parties shall coordinate the porting of the number between service providers so as to minimize service interruptions to the end user.
- 2.7 BellSouth and Louisville Telephone will work cooperatively to implement changes to PNP process flows ordered by the FCC or as recommended by standard industry forums addressing PNP.

#### 3. SERVICE PROVIDER NUMBER PORTABILITY

3.1 Where PNP has not been implemented in an end office, the Parties shall provide SPNP. SPNP is a service arrangement whereby an end user who switches subscription of his local exchange service from BellSouth to a CLEC, or vice versa, is permitted to retain the use of his existing assigned telephone number, provided that the end user remains at the same location for his local exchange service or changes locations and service providers but stays within the same BellSouth local calling area of his existing number. Except as otherwise expressly provided herein, SPNP is available only where the local exchange carrier is currently providing basic local exchange service to the end user. SPNP for a particular assigned telephone number will be disconnected when any end user, Commission, BellSouth, or CLEC initiated activity (e.g., a change in exchange

boundaries) would normally result in a telephone number change had the end user retained his initial local exchange service.

- 3.2 <u>Methods of Providing SPNP</u>. SPNP is available through either remote call forwarding or direct inward dialing trunks. Remote call forwarding (SPNP-RCF) is an existing switch-based service that redirects calls within the telephone network. Direct inward dialing trunks (SPNP-DID) allow calls to be routed over a dedicated facility to the switch that serves the subscriber.
- 3.3 <u>Signaling Requirements</u>. SS7 Signaling is required for the provision of SPNP services.
- 3.4 Rates
- 3.4.1 Rates for SPNP are set out in Exhibit A to this Attachment. If no rate is identified in the Attachment, the rate for the specific service or function will be as set forth in the applicable BellSouth tariff or as negotiated by the Parties upon request by either Party.

#### 4. SPNP IMPLEMENTATION

- 4.1 SPNP-RCF is a telecommunications service whereby a call dialed to an SPNP-RCF equipped telephone number is automatically forwarded to an assigned sevenor ten-digit telephone number within the local calling area as defined in BellSouth's General Subscriber Services Tariff. The forwarded-to number shall be specified by Louisville Telephone or BellSouth, as appropriate. The forwarding Party will provide identification of the originating telephone number, via SS7 signaling, to the receiving Party. Identification of the originating telephone number to the SPNP-RCF end user cannot be guaranteed, however. SPNP-RCF provides a single call path for the forwarding of no more than one call to the receiving Party's specified forwarded-to number. Additional call paths for the forwarding of multiple simultaneous calls are available on a per path basis at rates as outlined in this Attachment.
- 4.2 SPNP-DID service provides trunk side access to end office switches for direct inward dialing to the other Party's premises equipment from the telecommunications network to lines associated with the other Party's switching equipment and must be provided on all trunks in a group arranged for inward service. SPNP-DID is available from BellSouth on a per DS0, DS1 or DS3 basis. A SPNP-DID trunk termination charge, provided with SS7 Signaling only, applies for each trunk voice grade equivalent. In addition, direct facilities are required from the end office where a ported number resides to the end office serving the ported end user customer. The rates for a switched local channel and switched dedicated transport apply as contained in BellSouth's Intrastate Access Services tariff, as amended from time to time. Transport mileage will be calculated as the airline distance between the end office where the number is ported and the Point of

Interface ("POI") using the V&H coordinate method. SPNP-DID must be established with a minimum configuration of two channels and one unassigned telephone number per switch, per arrangement for control purposes. Transport facilities arranged for SPNP-DID may not be mixed with any other type of trunk group, with no outgoing calls placed over said facilities. SPNP-DID will be provided only where such facilities are available and where the switching equipment of the ordering Party is properly equipped. Where SPNP-DID service is required from more than one wire center or from separate trunk groups within the same wire center, such service provided from each wire center or each trunk group within the same wire center shall be considered a separate service. Only customer-dialed sent-paid calls will be completed to the first number of a SPNP-DID number group; however, there are no restrictions on calls completed to other numbers of a SPNP-DID number group. Sent-paid calls refer to those calls placed by an end user who physically deposits currency in a public telephone. Interface group arrangements provided for terminating the switched transport at the Party's terminal location are as set forth in BellSouth's Intrastate Access Services Tariff, § E6.1.3.A as amended from time to time.

- 4.3 SPNP-DID Service requires ordering consecutive telephone numbers in blocks of twenty. Louisville Telephone may order non-consecutive telephone numbers or telephone numbers in less than blocks of twenty pursuant to BellSouth's tariffs.
- 4.4 The calling Party shall be responsible for payment of the applicable charges for sent-paid calls to the SPNP number. For collect, third-party, or other operatorassisted non-sent paid calls to the ported telephone number, BellSouth or Louisville Telephone shall be responsible for the payment of charges under the same terms and conditions for which the end user would have been liable. Either Party may request that the other Party block collect and third party non-sent paid calls to the SPNP-assigned telephone number. If a Party does not request blocking, the other Party will provide itemized local usage detail for the billing of non-sent paid calls on the monthly bill of usage charges provided at the individual end user account level. The detail will include itemization of all billable usage. Each Party shall have the option of receiving this usage data on a daily basis via a data file transfer arrangement. This arrangement will utilize the existing industry uniform standard, known as EMI standards, for exchange of billing data. Files of usage data will be created daily for the optional service. Usage originated and recorded in the sending BellSouth RAO will be provided in unrated or rated format, depending on the processing system. Louisville Telephone usage originated elsewhere and delivered via CMDS to the sending BellSouth RAO shall be provided in rated format.
- 4.5 The new service provider shall be responsible for obtaining authorization from the end user for the handling of the disconnection of the end user's service, the provision of new local service and the provision of SPNP services. Each Party shall be responsible for coordinating the provision of service with the other to assure that its switch is capable of accepting SPNP ported traffic. Each Party shall be solely responsible to ensure that its facilities, equipment and services do not

interfere with or impair any facility, equipment, or service of the other Party or any of its end users. In the event that either Party determines in its reasonable judgment that the other Party will likely impair or is impairing or interfering with any equipment, facility or service of any of its end users, that Party may either refuse to provide SPNP service or may terminate SPNP service to the other Party after providing appropriate notice.

- 4.6 Each Party shall be responsible for providing an appropriate intercept announcement service for any telephone numbers subscribed to SPNP-DID services for which it is not presently providing local exchange service or terminating to an end user. Where either Party chooses to disconnect or terminate any SPNP service, that Party shall be responsible for designating the preferred standard type of announcement to be provided.
- 4.7 End-to-end transmission characteristics may vary depending on the distance and routing necessary to complete calls over SPNP facilities and the fact that another carrier is involved in the provisioning of service. Neither Party shall specify end-to-end transmission characteristics for SPNP calls.
- 4.8 Where SPNP-RCF is utilized for SPNP, for terminating IXC traffic ported to either Party which requires use of either Party's tandem switching, the tandem provider will bill the IXC tandem switching, the interconnection charge, and a portion of the transport, and the other Party will bill the IXC local switching, the carrier common line and a portion of the transport. If the tandem provider is unable to provide the necessary access records to permit the other Party to bill the IXC directly for terminating access to ported numbers, then the tandem provider will bill the IXC full terminating switched access charges at the tandem provider's rate and will compensate the other Party at the tandem Party's tariff rates via a process used by BellSouth to estimate the amount of ported switched access revenues due the other Party. If an intraLATA toll call is delivered, the delivering Party will pay terminating access rates to the other Party.

#### 5. OPERATIONAL SUPPORT SYSTEM (OSS) RATES

5.1 The terms, conditions and rates for OSS are as set forth in Attachment 2.

SER\	SERVICE PROVIDER NUMBER PORTABILITY - Kentucky  Attachmen													ttachment: 5		Exhibit: A	
CATE	NOTES	RATE ELEMENTS	Interi m	Zone	BCS	USOC	IΛ123 (ψ)						Svc Order Submitted	Charge - Manual Svc Order vs.	Charge - Manual Svc Order vs.	Charge - Manual Svc Order vs. Electronic-	Incremental Charge - Manual Svc Order vs. Electronic- Disc Add'l
							Rec	Nonrecurring		curring Nonrecurring Disconnect				OSS RATES (\$)			
								First Add'l		First	Add'l	SOMEC	SOMAN	SOMAN	SOMAN	SOMAN	SOMAN
	NOTE:	BellSouth and CLEC will each bear their own costs of provid	ina rem	ote cal	l forwarding as an in	torim numb	ar nortability o	ntion									
	NOTE.	Denotati and OLLO will each bear their own costs of provid	ling rein	ote car	i ioiwaiding as an ii	iteriii ilailib	or portability o	ption.									
		·									·						

## **Attachment 6**

Pre-Ordering, Ordering and Provisioning, Maintenance and Repair

## TABLE OF CONTENTS

	QUALITY OF PRE-ORDERING, ORDERING AND PROVISIONING, MAINTENANCE  DREPAIR	
	ACCESS TO OPERATIONS SUPPORT SYSTEMS	
3.	MISCELLANEOUS	.5

#### PRE-ORDERING, ORDERING AND PROVISIONING, MAINTENANCE AND REPAIR

# 1. QUALITY OF PRE-ORDERING, ORDERING AND PROVISIONING, MAINTENANCE AND REPAIR

- 1.1 BellSouth shall provide pre-ordering, ordering and provisioning and maintenance and repair services to Louisville Telephone that are equivalent to the pre-ordering, ordering and provisioning and maintenance and repair services BellSouth provides to itself or any other CLEC, where technically feasible. The guidelines for pre-ordering, ordering and provisioning and maintenance and repair are set forth in the various guides and business rules, as appropriate, and as they are amended from time to time during this Agreement. The guides and business rules are found at http://www.interconnection.bellsouth.com and are incorporated herein by reference.
- 1.2 For purposes of this Agreement, BellSouth's regular working hours for provisioning are defined as follows:

Monday – Friday – 8:00 a.m. – 5:00 p.m. (Excluding Holidays)
(Resale/UNE non-coordinated,
coordinated orders and order
coordinated-time specific)
Saturday - 8:00 a.m. – 5:00 p.m. (Excluding Holidays)
(Resale/UNE non-coordinated
orders)

- 1.2.1 The above hours represent the hours, either Eastern or Central Time, of where the physical work is being performed.
- 1.2.2 To the extent Louisville Telephone requests provisioning of service to be performed outside BellSouth's regular working hours, or the work so requested requires BellSouth's technicians to work outside regular working hours, overtime billing charges shall apply. Notwithstanding the foregoing, if such work is performed outside of regular working hours by a BellSouth technician during his or her scheduled shift and BellSouth does not incur any overtime charges in performing the work on behalf of Louisville Telephone, BellSouth will not assess Louisville Telephone additional charges beyond the rates and charges specified in this Agreement.

#### 2. ACCESS TO OPERATIONS SUPPORT SYSTEMS

2.1 BellSouth shall provide Louisville Telephone access to operations support systems ("OSS") functions for pre-ordering, ordering and provisioning, maintenance and repair, and billing. BellSouth shall provide access to the OSS through manual and/or electronic interfaces as described in this Attachment. It is the sole

responsibility of Louisville Telephone to obtain the technical capability to access and utilize BellSouth's OSS interfaces. Specifications for Louisville Telephone's access and use of BellSouth's electronic interfaces are set forth at <a href="https://www.interconnection.bellsouth.com">www.interconnection.bellsouth.com</a> and are incorporated herein by reference.

- 2.1.1 Pre-Ordering. In accordance with FCC and Commission rules and orders, BellSouth will provide electronic access to the following pre-ordering functions: service address validation, telephone number selection, service and feature availability, due date information, customer record information and loop makeup information. Access is provided through the Local Exchange Navigation System (LENS) interface and the Telecommunications Access Gateway (TAG) interface. Customer record information includes customer specific information in CRIS and RSAG. In addition, Louisville Telephone shall provide to BellSouth access to customer record information including electronic access where available. If electronic access is not available, Louisville Telephone shall provide paper copies of customer record information within the same intervals that BellSouth provides paper copies to Louisville Telephone. The Parties agree not to view, copy, or otherwise obtain access to the customer record information of any customer without that customer's permission. Louisville Telephone will obtain access to customer record information only in strict compliance with applicable laws, rules, or regulations of the State in which the service is provided. BellSouth reserves the right to audit Louisville Telephone's access to customer record information. If a BellSouth audit of Louisville Telephone's access to customer record information reveals that Louisville Telephone is accessing customer record information without having obtained the proper End User authorization, BellSouth upon reasonable notice to Louisville Telephone may take corrective action, including but not limited to suspending or terminating Louisville Telephone's electronic access to BellSouth's OSS functionality. All such information obtained through an audit shall be deemed Information covered by the Proprietary and Confidential Information section in the General Terms and Conditions of this Agreement.
- 2.1.2 <u>Service Ordering</u>. BellSouth will make available the Electronic Data Interchange (EDI) interface and the TAG ordering interface for the purpose of exchanging order information, including order status and completion notification, for noncomplex and certain complex resale requests and certain network elements. Louisville Telephone may integrate the EDI interface or the TAG ordering interface with the TAG pre-ordering interface. In addition, BellSouth will provide integrated pre-ordering and ordering capability through the LENS interface for non-complex and certain complex resale service requests and certain network element requests.
- 2.1.3 <u>Maintenance and Repair</u>. Louisville Telephone may report and monitor service troubles and obtain repair services from BellSouth via electronic interfaces. BellSouth provides several options for electronic trouble reporting. For exchange services, BellSouth will offer Louisville Telephone non-discriminatory access to the Trouble Analysis Facilitation Interface (TAFI). In addition, BellSouth will offer an industry standard, machine-to-machine Electronic Communications

Trouble Administration (ECTA) Gateway interface. For designed services, BellSouth will provide non-discriminatory trouble reporting via the ECTA Gateway. BellSouth will provide Louisville Telephone an estimated time to repair, an appointment time or a commitment time, as appropriate, on trouble reports. Requests for trouble repair will be billed in accordance with the provisions of this Attachment. BellSouth and Louisville Telephone agree to adhere to BellSouth's Operational Understanding, as amended from time to time during this Agreement and as incorporated herein by reference. The Operational Understanding may be accessed via the Internet at http://www.interconnection.bellsouth.com.

- 2.2 <u>Change Management</u>. BellSouth provides a collaborative process for change management of the electronic interfaces through the Change Control Process (CCP). Guidelines for this process are set forth in the CCP document as amended from time to time during this Agreement. The CCP document may be accessed via the Internet at http://www.interconnection.bellsouth.com.
- 2.3 <u>BellSouth's Versioning Policy for Electronic Interfaces.</u> BellSouth's Versioning Policy is part of the Change Control Process (CCP). Pursuant to the CCP, BellSouth will issue new software releases for new industry standards for its EDI and TAG electronic interfaces. The Versioning Policy, including the appropriate notification to Louisville Telephone, is set forth in the CCP document as amended from time to time during this Agreement. The CCP document may be accessed via the Internet at http://www.interconnection.bellsouth.com.
- 2.4 <u>Rates.</u> Charges for use of OSS shall be as set forth in Attachments 1 and 2 of this Agreement and are incorporated herein by reference.

#### 3. MISCELLANEOUS

- 3.1 <u>Pending Orders</u>. Orders placed in the hold or pending status by Louisville Telephone will be held for a maximum of thirty (30) days from the date the order is placed on hold. After such time, Louisville Telephone shall be required to submit a new service order. Incorrect or invalid orders returned to Louisville Telephone for correction or clarification will be held for ten (10) days. If Louisville Telephone does not return a corrected order within ten (10) days, BellSouth will cancel the order.
- Single Point of Contact. Louisville Telephone will be the single point of contact with BellSouth for ordering activity for network elements and other services used by Louisville Telephone to provide services to its end users, except that BellSouth may accept an order directly from another CLEC, or BellSouth, acting with authorization of the affected end user. Louisville Telephone and BellSouth shall each execute a blanket letter of authorization with respect to customer orders. The Parties shall each be entitled to adopt their own internal processes for verification of customer authorization for orders, provided, however, that such processes shall comply with applicable state and federal law including, until superseded, the FCC guidelines and orders applicable to Presubscribed Interexchange Carrier (PIC)

changes, including Un-PIC. Pursuant to an order from another carrier, BellSouth may disconnect any network element being used by Louisville Telephone to provide service to that end user and may reuse such network elements or facilities to enable such other carrier to provide service to the end user. BellSouth will notify Louisville Telephone that such an order has been processed, but will not be required to notify Louisville Telephone in advance of such processing.

- 3.3 <u>Use of Facilities</u>. When a customer of Louisville Telephone elects to discontinue service and transfer service to another local exchange carrier, including BellSouth, BellSouth shall have the right to reuse the facilities provided to Louisville Telephone by BellSouth. In addition, where BellSouth provides local switching, BellSouth may disconnect and reuse facilities when the facility is in a denied state and BellSouth has received an order to establish new service or transfer of service from a customer or a customer's CLEC at the same address served by the denied facility. BellSouth will notify Louisville Telephone that such an order has been processed after the disconnect order has been completed.
- 3.4 <u>Contact Numbers</u>. The Parties agree to provide one another with toll-free nation-wide (50 states) contact numbers for the purpose of ordering, provisioning and maintenance of services.
- 3.5 <u>Subscription Functions</u>. In cases where BellSouth performs subscription functions for an interexchange carrier ("IXC") (i.e. PIC and LPIC changes via Customer Account Record Exchange (CARE)), BellSouth will provide the affected IXCs with the Operating Company Number (OCN) of the local provider for the purpose of obtaining end user billing account and other end user information required under subscription requirements.
- 3.6 <u>Cancellation Charges</u>. If Louisville Telephone cancels an order for Network Elements or other services, any costs incurred by BellSouth in conjunction with the provisioning of that order will be recovered in accordance with BellSouth's Private Line Tariff or BellSouth's FCC No. 1 Tariff, Section 5, as applicable.
- 3.7 <u>Service Date Advancement Charges (a.k.a. Expedites)</u>. For Service Date Advancement requests by Louisville Telephone, Service Date Advancement charges will apply for intervals less than the standard interval as outlined in the BellSouth Product and Services Interval Guide. The charges as outlined in BellSouth's Private Line Tariff or BellSouth's FCC No. 1 Tariff, Section 5, will apply as applicable.

**Attachment 7** 

**Billing** 

### TABLE OF CONTENTS

1.	PAYMENT AND BILLING ARRANGEMENTS	
2.	BILLING DISPUTES	6
3.	RAO HOSTING	
4.	OPTIONAL DAILY USAGE FILE	11
5.	ACCESS DAILY USAGE FILE	14
Ra	ites	Exhibit A

#### **BILLING**

#### 1. PAYMENT AND BILLING ARRANGEMENTS

The terms and conditions set forth in this Attachment shall apply to all services ordered and provisioned pursuant to this Agreement.

- 1.1 <u>Billing</u>. BellSouth will bill through the Carrier Access Billing System (CABS) and through the Customer Records Information System (CRIS) depending on the particular service(s) provided to Louisville Telephone under this Agreement. BellSouth will format all bills in CBOS Standard or CLUB/EDI format, depending on the type of service provided. For those services where standards have not yet been developed, BellSouth's billing format will change as necessary when standards are finalized by the applicable industry forum.
- 1.1.1 For any service(s) BellSouth receives from Louisville Telephone, Louisville Telephone shall bill BellSouth in CABS format.
- 1.1.2 If either Party requests multiple billing media or additional copies of bills, the Billing Party will provide these at a reasonable cost.
- 1.1.3 Any switched access charges associated with interexchange carrier access to the resold local exchange lines will be billed by, and due to BellSouth.
- 1.1.4 BellSouth will render bills each month for resold lines on established bill days for each of Louisville Telephone's accounts. If either Party requests multiple billing media or additional copies of the bills, the Billing Party will provide these at a reasonable cost.
- 1.1.5 BellSouth will bill Louisville Telephone in advance for all resold services to be provided during the ensuing billing period except charges associated with service usage, which will be billed in arrears. Charges will be calculated on an individual End User account level, including, if applicable, any charge for usage or usage allowances. BellSouth will also bill Louisville Telephone, and Louisville Telephone will be responsible for and remit to BellSouth, all charges applicable to resold services including but no limited to 911 and E911 charges, End Users common line charges, federal subscriber line charges, telecommunications relay charges (TRS), and franchise fees.
- 1.1.6 BellSouth will not perform billing and collection services for Louisville Telephone as a result of the execution of this Agreement. All requests for billing services should be referred to the appropriate entity or operational group within BellSouth.
- 1.2 <u>Establishing Accounts</u>. After receiving certification as a local exchange carrier from the appropriate regulatory agency, Louisville Telephone will provide the appropriate BellSouth account manager the necessary documentation to enable BellSouth to establish accounts for Local Interconnection, Network Elements and

Other Services, Collocation and/or resold services. Such documentation shall include the Application for Master Account, if applicable, proof of authority to provide telecommunications services, the appropriate Operating Company Number (OCN) assigned by the National Exchange Carriers Association (NECA), Carrier Identification Code (CIC), Group Access Code (GAC), Access Customer Name and Abbreviation (ACNA), as applicable, and a tax exemption certificate, if applicable.

- 1.2.1 Payment Responsibility. Payment of all charges will be the responsibility of Louisville Telephone. Louisville Telephone shall make payment to BellSouth for all services billed. Payments made by Louisville Telephone to BellSouth as payment on account will be credited to Louisville Telephone's accounts receivable master account. BellSouth will not become involved in billing disputes that may arise between Louisville Telephone and Louisville Telephone's customer.
- 1.3 Payment Due. Payment for services provided will be due on or before the next bill date (i.e., same date in the following month as the bill date) and is payable in immediately available funds. Payment is considered to have been made when received by BellSouth.
- 1.4 If the payment due date falls on a Sunday or on a Holiday that is observed on a Monday, the payment due date shall be the first non-Holiday day following such Sunday or Holiday. If the payment due date falls on a Saturday or on a Holiday which is observed on Tuesday, Wednesday, Thursday, or Friday, the payment due date shall be the last non-Holiday day preceding such Saturday or Holiday. If payment is not received by the payment due date, a late payment charge, as set forth in Section 1.6, below, shall apply.
- 1.5 <u>Tax Exemption</u>. Upon BellSouth's receipt of tax exemption certificate, the total amount billed to Louisville Telephone will not include those taxes or fees from which Louisville Telephone is exempt. Louisville Telephone will be solely responsible for the computation, tracking, reporting and payment of all taxes and like fees associated with the services provided to the end user of Louisville Telephone.
- Late Payment. If any portion of the payment is received by BellSouth after the payment due date as set forth preceding, or if any portion of the payment is received by BellSouth in funds that are not immediately available to BellSouth, then a late payment charge shall be due to BellSouth. The late payment charge shall be the portion of the payment not received by the payment due date multiplied by a late factor and will be applied on a per bill basis. The late factor shall be as set forth in Section A2 of the General Subscriber Services Tariff, Section B2 of the Private Line Service Tariff or Section E2 of the Intrastate Access Tariff, as appropriate. In addition to any applicable late payment charges, Louisville Telephone may be charged a fee for all returned checks as set forth in

Section A2 of the General Subscriber Services Tariff or pursuant to the applicable state law.

- 1.7 <u>Discontinuing Service to Louisville Telephone</u>. The procedures for discontinuing service to Louisville Telephone are as follows:
- 1.7.1 BellSouth reserves the right to suspend or terminate service in the event of prohibited, unlawful or improper use of BellSouth facilities or service, abuse of BellSouth facilities, or any other violation or noncompliance by Louisville Telephone of the rules and regulations of BellSouth's tariffs.
- 1.7.2 BellSouth reserves the right to suspend or terminate service for nonpayment. If payment of amounts not subject to a billing dispute, as described in Section 2, is not received by the bill date in the month after the original bill date, BellSouth will provide written notice to Louisville Telephone that additional applications for service may be refused, that any pending orders for service may not be completed, and/or that access to ordering systems may be suspended if payment is not received by the fifteenth day following the date of the notice. In addition, BellSouth may, at the same time, provide written notice to the person designated by Louisville Telephone to receive notices of noncompliance that BellSouth may discontinue the provision of existing services to Louisville Telephone if payment is not received by the thirtieth day following the date of the initial notice.
- 1.7.3 In the case of such discontinuance, all billed charges, as well as applicable termination charges, shall become due.
- 1.7.4 If BellSouth does not discontinue the provision of the services involved on the date specified in the thirty days notice and Louisville Telephone's noncompliance continues, nothing contained herein shall preclude BellSouth's right to discontinue the provision of the services to Louisville Telephone without further notice.
- 1.7.5 Upon discontinuance of service on Louisville Telephone's account, service to Louisville Telephone's end users will be denied. BellSouth will reestablish service for Louisville Telephone upon payment of all past due charges and the appropriate connection fee subject to BellSouth's normal application procedures. Louisville Telephone is solely responsible for notifying the end user of the proposed service disconnection. If within fifteen (15) days after Louisville Telephone has been denied and no arrangements to reestablish service have been made consistent with this subsection, Louisville Telephone's service will be disconnected.
- 1.8 <u>Deposit Policy.</u> Louisville Telephone shall complete the BellSouth Credit Profile and provide information to BellSouth regarding credit worthiness. Based on the results of the credit analysis, BellSouth reserves the right to secure the account with a suitable form of security deposit. Such security deposit shall take the form of cash, an Irrevocable Letter of Credit (BellSouth form), Surety Bond (BellSouth form) or, in BellSouth's sole discretion, some other form of security. Any such

security deposit shall in no way release Louisville Telephone from its obligation to make complete and timely payments of its bill. Louisville Telephone shall pay any applicable deposits prior to the inauguration of service. If, in the sole opinion of BellSouth, circumstances so warrant and/or gross monthly billing has increased beyond the level initially used to determine the level of security deposit, BellSouth reserves the right to request additional security and/or file a Uniform Commercial Code (UCC-1) security interest in Louisville Telephone's "accounts receivables and proceeds." Interest on a security deposit, if provided in cash, shall accrue and be paid in accordance with the terms in the appropriate BellSouth tariff. Security deposits collected under this Section shall not exceed two months' estimated billing. In the event Louisville Telephone fails to remit to BellSouth any deposit requested pursuant to this Section, service to Louisville Telephone may be terminated in accordance with the terms of Section 1.7 of this Attachment, and any security deposits will be applied to Louisville Telephone's account(s).

- Notices. Notwithstanding anything to the contrary in this Agreement, all bills and notices regarding billing matters, including notices relating to security deposits, disconnection of services for nonpayment of charges, and rejection of additional orders from Louisville Telephone, shall be forwarded to the individual and/or address provided by Louisville Telephone in establishment of its billing account(s) with BellSouth, or to the individual and/or address subsequently provided by Louisville Telephone as the contact for billing information. All monthly bills and notices described in this Section shall be forwarded to the same individual and/or address; provided, however, upon written notice from Louisville Telephone to BellSouth's billing organization, a final notice of disconnection of services purchased by Louisville Telephone under this Agreement shall be sent via certified mail to the individual(s) listed in the Notices provision of the General Terms and Conditions of this Agreement at least 30 days before BellSouth takes any action to terminate such services.
- 1.10 Rates. Rates for Optional Daily Usage File (ODUF), Access Daily Usage File (ADUF), and Centralized Message Distribution Service (CMDS) are set out in Exhibit A to this Attachment. If no rate is identified in this Attachment, the rate for the specific service or function will be as set forth in applicable BellSouth tariff or as negotiated by the Parties upon request by either Party.

#### 2. BILLING DISPUTES

2.1 Each Party agrees to notify the other Party in writing upon the discovery of a billing dispute. Louisville Telephone shall report all billing disputes to BellSouth using the Billing Adjustment Request Form (RF 1461) provided by BellSouth. In the event of a billing dispute, the Parties will endeavor to resolve the dispute within sixty (60) calendar days of the notification date. If the Parties are unable within the 60 day period to reach resolution, then the aggrieved Party may pursue dispute resolution in accordance with the General Terms and Conditions of this Agreement.

- 2.2 For purposes of this Section 2, a billing dispute means a reported dispute of a specific amount of money actually billed by either Party. The dispute must be clearly explained by the disputing Party and supported by written documentation, which clearly shows the basis for disputing charges. By way of example and not by limitation, a billing dispute will not include the refusal to pay all or part of a bill or bills when no written documentation is provided to support the dispute, nor shall a billing dispute include the refusal to pay other amounts owed by the billed Party until the dispute is resolved. Claims by the billed Party for damages of any kind will not be considered a billing dispute for purposes of this Section. If the billing dispute is resolved in favor of the billing Party, the disputing Party will make immediate payment of any of the disputed amount owed to the billing Party or the billing Party shall have the right to pursue normal treatment procedures. Any credits due to the disputing Party, pursuant to the billing dispute, will be applied to the disputing Party's account by the billing Party immediately upon resolution of the dispute.
- 2.3 If a Party disputes a charge and does not pay such charge by the payment due date, or if a payment or any portion of a payment is received by either Party after the payment due date, or if a payment or any portion of a payment is received in funds which are not immediately available to the other Party, then a late payment charge and interest, where applicable, shall be assessed. For bills rendered by either Party for payment, the late payment charge for both Parties shall be calculated based on the portion of the payment not received by the payment due date multiplied by the late factor as set forth in the following BellSouth tariffs: for services purchased from the General Subscribers Services Tariff for purposes of resale and for ports and non-designed loops, Section A2 of the General Subscriber Services Tariff; for services purchased from the Private Line Tariff for purposes of resale, Section B2 of the Private Line Service Tariff; and for designed network elements and other services and local interconnection charges, Section E2 of the Access Service Tariff. The Parties shall assess interest on previously assessed late payment charges only in a state where it has the authority pursuant to its tariffs.

#### 3. RAO HOSTING

- 3.1 RAO Hosting, Calling Card and Third Number Settlement System (CATS) and Non-Intercompany Settlement System (NICS) services provided to Louisville Telephone by BellSouth will be in accordance with the methods and practices regularly applied by BellSouth to its own operations during the term of this Agreement, including such revisions as may be made from time to time by BellSouth.
- 3.2 Louisville Telephone shall furnish all relevant information required by BellSouth for the provision of RAO Hosting, CATS and NICS.

- 3.3 Charges or credits, as applicable, will be applied by BellSouth to Louisville Telephone on a monthly basis in arrears. Amounts due (excluding adjustments) are payable within thirty (30) days of receipt of the billing statement.
- 3.4 Louisville Telephone must have its own unique hosted RAO code. Where BellSouth is the selected CMDS interfacing host, Louisville Telephone must request that BellSouth establish a unique hosted RAO code for Louisville Telephone. Such request shall be in writing to the BellSouth RAO Hosting coordinator and must be submitted at least eight (8) weeks prior to provision of services pursuant to this Section. Services shall commence on a date mutually agreed by the Parties.
- 3.5 BellSouth will receive messages from Louisville Telephone that are to be processed by BellSouth, another LEC in the BellSouth region or a LEC outside the BellSouth region. Louisville Telephone shall send all messages to BellSouth no later than sixty (60) days after the message date.
- 3.6 BellSouth will perform invoice sequence checking, standard EMI format editing, and balancing of message data with the EMI trailer record counts on all data received from Louisville Telephone.
- 3.7 All data received from Louisville Telephone that is to be processed or billed by another LEC within the BellSouth region will be distributed to that LEC in accordance with the Agreement(s) in effect between BellSouth and the involved LEC.
- 3.8 All data received from Louisville Telephone that is to be placed on the CMDS network for distribution outside the BellSouth region will be handled in accordance with the agreement(s) in effect between BellSouth and its connecting contractor.
- 3.9 BellSouth will receive messages from the CMDS network that are destined to be processed by Louisville Telephone and will forward them to Louisville Telephone on a daily basis for processing.
- 3.10 Transmission of message data between BellSouth and Louisville Telephone will be via CONNECT:Direct.
- 3.10.1 Data circuits (private line or dial-up) will be required between BellSouth and Louisville Telephone for the purpose of data transmission. Where a dedicated line is required, Louisville Telephone will be responsible for ordering the circuit and coordinating the installation with BellSouth. Louisville Telephone is responsible for any charges associated with this line. Equipment required on the BellSouth end to attach the line to the mainframe computer and to transmit data will be negotiated on a individual case basis. Where a dial-up facility is required, dial circuits will be installed in the BellSouth data center by BellSouth and the

associated charges assessed to Louisville Telephone. Additionally, all message toll charges associated with the use of the dial circuit by Louisville Telephone will be the responsibility of Louisville Telephone. Associated equipment on the BellSouth end, including a modem, will be negotiated on a individual case basis between the Parties. All equipment, including modems and software, that is required on the Louisville Telephone end for the purpose of data transmission will be the responsibility of Louisville Telephone.

- 3.11 All messages and related data exchanged between BellSouth and Louisville Telephone will be formatted for EMI formatted records and packed between appropriate EMI header and trailer records in accordance with accepted industry standards.
- 3.12 Louisville Telephone will maintain recorded message detail necessary to recreate files provided to BellSouth for a period of three (3) calendar months beyond the related message dates.
- 3.13 Should it become necessary for Louisville Telephone to send data to BellSouth more than sixty (60) days past the message date(s), Louisville Telephone will notify BellSouth in advance of the transmission of the data. BellSouth will work with its connecting contractor and/or Louisville Telephone, where necessary, to notify all affected LECs.
- In the event that data to be exchanged between the two Parties should become lost or destroyed, the Party responsible for creating the data will make every effort to restore and retransmit such data. If the data cannot be retrieved, the Party responsible for losing or destroying the data will be liable to the other Party for any resulting lost revenue. Lost revenue may be a combination of revenues that could not be billed to the end users and associated access revenues. Both Parties will work together to estimate the revenue amount based upon historical data through a method mutually agreed upon. The resulting estimated revenue loss will be paid by the responsible Party to the other Party within three (3) calendar months of the resolution of the amount owed, or as mutually agreed upon by the Parties.
- 3.15 Should an error be detected by the EMI format edits performed by BellSouth on data received from Louisville Telephone, the entire pack containing the affected data will not be processed by BellSouth. BellSouth will notify Louisville Telephone of the error. Louisville Telephone will correct the error(s) and will resend the entire pack to BellSouth for processing. In the event that an out-of-sequence condition occurs on subsequent packs, Louisville Telephone will resend these packs to BellSouth after the pack containing the error has been successfully reprocessed by BellSouth.

- 3.16 In association with message distribution service, BellSouth will provide Louisville Telephone with associated intercompany settlements reports (CATS and NICS) as appropriate.
- 3.17 Notwithstanding anything in this Agreement to the contrary, in no case shall either Party be liable to the other for any direct or consequential damages incurred as a result of the obligations set out in this Section 3.
- 3.18 Intercompany Settlements Messages
- 3.18.1 Intercompany Settlements Messages facilitate the settlement of revenues associated with traffic originated from or billed by Louisville Telephone as a facilities based provider of local exchange telecommunications services outside the BellSouth region. Only traffic that originates in one Bell operating territory and bills in another Bell operating territory is included. Traffic that originates and bills within the same Bell operating territory will be settled on a local basis between Louisville Telephone and the involved company(ies), unless that company is participating in NICS.
- 3.18.2 Both traffic that originates outside the BellSouth region by Louisville Telephone and is billed within the BellSouth region, and traffic that originates within the BellSouth region and is billed outside the BellSouth region by Louisville Telephone, is covered by CATS. Also covered is traffic that either is originated by or billed by Louisville Telephone, involves a company other than Louisville Telephone, qualifies for inclusion in the CATS settlement, and is not originated or billed within the BellSouth region (NICS).
- 3.18.3 Once Louisville Telephone is operating within the BellSouth territory, revenues associated with calls originated and billed within the BellSouth region will be settled via NICS.
- 3.18.4 BellSouth will receive the monthly NICS reports from Telcordia on behalf of Louisville Telephone. BellSouth will distribute copies of these reports to Louisville Telephone on a monthly basis.
- 3.18.5 BellSouth will receive the monthly CATS reports from Telcordia on behalf of Louisville Telephone. BellSouth will distribute copies of these reports to Louisville Telephone on a monthly basis.
- 3.18.6 BellSouth will collect the revenue earned by Louisville Telephone from the Bell operating company in whose territory the messages are billed via CATS, less a per message billing and collection fee of five cents (\$0.05), on behalf of Louisville Telephone. BellSouth will remit the revenue billed by Louisville Telephone to the Bell operating company in whose territory the messages originated, less a per message billing and collection fee of five cents (\$0.05), on behalf on Louisville Telephone. These two amounts will be netted together by BellSouth and the

resulting charge or credit issued to Louisville Telephone via a monthly Carrier Access Billing System (CABS) miscellaneous bill.

- 3.18.7 BellSouth will collect the revenue earned by Louisville Telephone within the BellSouth territory from another CLEC also within the BellSouth territory (NICS) where the messages are billed, less a per message billing and collection fee of five cents (\$0.05), on behalf of Louisville Telephone. BellSouth will remit the revenue billed by Louisville Telephone within the BellSouth region to the CLEC also within the BellSouth region, where the messages originated, less a per message billing and collection fee of five cents (\$0.05). These two amounts will be netted together by BellSouth and the resulting charge or credit issued to Louisville Telephone via a monthly CABS miscellaneous bill.
- 3.18.8 BellSouth and Louisville Telephone agree that monthly netted amounts of less than fifty dollars (\$50.00) will not be settled.

#### 4. OPTIONAL DAILY USAGE FILE

- 4.1 Upon written request from Louisville Telephone, BellSouth will provide the Optional Daily Usage File (ODUF) service to Louisville Telephone pursuant to the terms and conditions set forth in this section.
- 4.2 Louisville Telephone shall furnish all relevant information required by BellSouth for the provision of the ODUF.
- 4.3 The ODUF feed will contain billable messages that were carried over the BellSouth Network and processed in the BellSouth Billing System, but billed to a Louisville Telephone customer.
- 4.4 Charges for the ODUF will appear on Louisville Telephones' monthly bills. The charges are as set forth in Exhibit A to this Attachment.
- 4.5 The ODUF feed will contain both rated and unrated messages. All messages will be in the standard Alliance for Telecommunications Industry Solutions (ATIS) EMI record format.
- 4.6 Messages that error in the billing system of Louisville Telephone will be the responsibility of Louisville Telephone. If, however, Louisville Telephone should encounter significant volumes of errored messages that prevent processing by Louisville Telephone within its systems, BellSouth will work with Louisville Telephone to determine the source of the errors and the appropriate resolution.
- 4.7 The following specifications shall apply to the ODUF feed.
- 4.7.1 ODUF Messages to be Transmitted

4.7.1.1 The following messages recorded by BellSouth will be transmitted to Louisville Telephone: 4.7.1.1.1 Message recording for per use/per activation type services (examples: Three -Way Calling, Verify, Interrupt, Call Return, etc.) 4.7.1.1.2 Measured billable Local 4.7.1.1.3 Directory Assistance messages 4.7.1.1.4 IntraLATA Toll WATS and 800 Service 4.7.1.1.5 4.7.1.1.6 N11 4.7.1.1.7 **Information Service Provider Messages** 4.7.1.1.8 **Operator Services Messages** 4.7.1.1.9 Operator Services Message Attempted Calls (Network Element only) 4.7.1.1.10 Credit/Cancel Records 4.7.1.1.11 Usage for Voice Mail Message Service 4.7.1.2 Rated Incollects (messages BellSouth receives from other revenue accounting offices) can also be on ODUF. Rated Incollects will be intermingled with BellSouth recorded rated and unrated usage. Rated Incollects will not be packed separately. 4.7.1.3 BellSouth will perform duplicate record checks on records processed to ODUF. Any duplicate messages detected will be deleted and not sent to Louisville Telephone. 4.7.1.4 In the event that Louisville Telephone detects a duplicate on ODUF they receive from BellSouth, Louisville Telephone will drop the duplicate message and will not return the duplicate to BellSouth. 4.7.2 **ODUF Physical File Characteristics** 4.7.2.1 ODUF will be distributed to Louisville Telephone via CONNECT:Direct or another mutually agreed medium. The ODUF feed will be a variable block format (2476) with a Logical Record Link (LRECL) of 2472. The data on the ODUF feed will be in a non-compacted EMI format (175 byte format plus modules). It will be created on a daily basis Monday through Friday except holidays. Details

such as dataset name and delivery schedule will be addressed during negotiations

of the distribution medium. There will be a maximum of one dataset per workday per OCN.

- 4.7.2.2 Data circuits (private line or dial-up) will be required between BellSouth and Louisville Telephone for the purpose of data transmission as set forth in Section 3.10.1 above.
- 4.7.3 ODUF Packing Specifications
- 4.7.3.1 A pack will contain a minimum of one message record or a maximum of 99,999 message records plus a pack header record and a pack trailer record. One transmission can contain a maximum of 99 packs and a minimum of one pack.
- 4.7.3.2 The OCN, From RAO, and Invoice Number will control the invoice sequencing. The From RAO will be used to identify to Louisville Telephone which BellSouth RAO that is sending the message. BellSouth and Louisville Telephone will use the invoice sequencing to control data exchange. BellSouth will be notified of sequence failures identified by Louisville Telephone and resend the data as appropriate.

The data will be packed using ATIS EMI records.

- 4.7.4 ODUF Pack Rejection
- 4.7.4.1 Louisville Telephone will notify BellSouth within one business day of rejected packs (via the mutually agreed medium). Packs could be rejected because of pack sequencing discrepancies or a critical edit failure on the Pack Header or Pack Trailer records (i.e. out-of-balance condition on grand totals, invalid data populated). Standard ATIS EMI error codes will be used. Louisville Telephone will not be required to return the actual rejected data to BellSouth. Rejected packs will be corrected and retransmitted to Louisville Telephone by BellSouth.
- 4.7.5 ODUF Control Data
- 4.7.5.1 Louisville Telephone will send one confirmation record per pack that is received from BellSouth. This confirmation record will indicate Louisville Telephone's receipt of the pack and acceptance or rejection of the pack. Pack Status Code(s) will be populated using standard ATIS EMI error codes for packs that were rejected by Louisville Telephone for reasons stated in the above section.
- 4.7.6 ODUF Testing
- 4.7.6.1 Upon request from Louisville Telephone, BellSouth shall send ODUF test files to Louisville Telephone. The Parties agree to review and discuss the ODUF content and/or format. For testing of usage results, BellSouth shall request that Louisville Telephone set up a production (live) file. The live test may consist of Louisville Telephone's employees making test calls for the types of services Louisville Telephone requests on ODUF. These test calls are logged by Louisville

Telephone, and the logs are provided to BellSouth. These logs will be used to verify the files. Testing will be completed within 30 calendar days from the date on which the initial test file was sent.

#### 5. ACCESS DAILY USAGE FILE

- 5.1 Upon written request from Louisville Telephone, BellSouth will provide the Access Daily Usage File (ADUF) service to Louisville Telephone pursuant to the terms and conditions set forth in this section.
- 5.2 Louisville Telephone shall furnish all relevant information required by BellSouth for the provision of ADUF.
- 5.3 ADUF will contain access messages associated with a port that Louisville Telephone has purchased from BellSouth
- 5.4 Charges for ADUF will appear on Louisville Telephone's monthly bills. The charges are as set forth in Exhibit A to this Attachment. All messages will be in the standard ATIS EMI record format.
- Messages that error in the billing system of Louisville Telephone will be the responsibility of Louisville Telephone. If, however, Louisville Telephone should encounter significant volumes of errored messages that prevent processing by Louisville Telephone within its systems, BellSouth will work with Louisville Telephone to determine the source of the errors and the appropriate resolution.
- 5.6 ADUF Messages To Be Transmitted
- The following messages recorded by BellSouth will be transmitted to Louisville Telephone:
- 5.6.1.1 Recorded originating and terminating interstate and intrastate access records associated with a port.
- 5.6.1.2 Recorded terminating access records for undetermined jurisdiction access records associated with a port.
- 5.6.2 BellSouth will perform duplicate record checks on records processed to ADUF. Any duplicate messages detected will be dropped and not sent to Louisville Telephone.
- 5.6.3 In the event that Louisville Telephone detects a duplicate on ADUF they receive from BellSouth, Louisville Telephone will drop the duplicate message and will not return the duplicate to BellSouth.
- 5.6.4 ADUF Physical File Characteristics

- ADUF will be distributed to Louisville Telephone via CONNECT:Direct or another mutually agreed medium. The ADUF feed will be a fixed block format (2476) with an LRECL of 2472. The data on the ADUF feed will be in a non-compacted EMI format (210 byte). It will be created on a daily basis Monday through Friday except holidays. Details such as dataset name and delivery schedule will be addressed during negotiations of the distribution medium. There will be a maximum of one dataset per workday per OCN.
- 5.6.4.2 Data circuits (private line or dial-up) will be required between BellSouth and Louisville Telephone for the purpose of data transmission as set forth in Section 3.10.1 above.
- 5.6.5 ADUF Packing Specifications
- 5.6.5.1 A pack will contain a minimum of one message record or a maximum of 99,999 message records plus a pack header record and a pack trailer record. One transmission can contain a maximum of 99 packs and a minimum of one pack.
- The OCN, From RAO, and Invoice Number will control the invoice sequencing. The From RAO will be used to identify to Louisville Telephone which BellSouth RAO is sending the message. BellSouth and Louisville Telephone will use the invoice sequencing to control data exchange. BellSouth will be notified of sequence failures identified by Louisville Telephone and resend the data as appropriate.

The data will be packed using ATIS EMI records.

- 5.6.6 ADUF Pack Rejection
- 5.6.6.1 Louisville Telephone will notify BellSouth within one business day of rejected packs (via the mutually agreed medium). Packs could be rejected because of pack sequencing discrepancies or a critical edit failure on the Pack Header or Pack Trailer records (i.e. out-of-balance condition on grand totals, invalid data populated). Standard ATIS EMI error codes will be used. Louisville Telephone will not be required to return the actual rejected data to BellSouth. Rejected packs will be corrected and retransmitted to Louisville Telephone by BellSouth.
- 5.6.7 ADUF Control Data
- 5.6.7.1 Louisville Telephone will send one confirmation record per pack that is received from BellSouth. This confirmation record will indicate Louisville Telephone's receipt of the pack and acceptance or rejection of the pack. Pack Status Code(s) will be populated using standard ATIS EMI error codes for packs that were rejected by Louisville Telephone for reasons stated in the above section.
- 5.6.8 ADUF Testing

Upon request from Louisville Telephone, BellSouth shall send a test file of generic data to Louisville Telephone via Connect:Direct or Text File via E-Mail. The Parties agree to review and discuss the test file's content and/or format.

ODUF	/ADUF/	CMDS - Kentucky												А	ttachment: 7	•	Exhibit: A
CATE	NOTES	RATE ELEMENTS	Interi m	Zone	BCS	USOC			RATES (\$)				Submitted Manually	Charge - Manual Svc Order vs.	Charge - Manual Svc Order vs.	Incremental Charge - Manual Svc Order vs. Electronic- Disc 1st	Charge - Manual Svc Order vs.
							Rec	Nonre	curring	Nonrecurring	Disconnect			oss	RATES (\$)		
								First	Add'l	First	Add'l	SOMEC	SOMAN	SOMAN	SOMAN	SOMAN	SOMAN
ODUF/	ADUF/CN	-															
		S DAILY USAGE FILE (ADUF)															
		ADUF: Message Processing, per message				N/A	0.001857										
		ADUF: Data Transmission (CONNECT:DIRECT), per message				N/A	0.0001245										
		AL DAILY USAGE FILE (ODUF)															
		ODUF: Recording, per message				N/A	0.0000136										
		ODUF: Message Processing, per message				N/A	0.002506										
		ODUF: Message Processing, per Magnetic Tape provisioned				N/A	35.90										
		ODUF: Data Transmission (CONNECT:DIRECT), per message				N/A	0.00010372										
	CENTRA	ALIZED MESSAGE DISTRIBUTION SERVICE (CMDS)															
		CMDS: Message Processing, per message				N/A	0.004										
		CMDS: Data Transmission (CONNECT:DIRECT), per message				N/A	0.001	-									
	Notes:	If no rate is identified in the contract, the rate for the specific	service	e or fun	ction will be as set f	orth in appl	icable BellSout	n tariff or as n	egotiated by the	he Parties upon	n request by e	ther Party.					

## **Attachment 8**

Rights-of-Way, Conduits and Pole Attachments

# Rights-of-Way, Conduits and Pole Attachments

BellSouth will provide nondiscriminatory access to any pole, duct, conduit, or right-of-way owned or controlled by BellSouth pursuant to 47 U.S.C. § 224, as amended by the Act, pursuant to terms and conditions of a license agreement subsequently negotiated with BellSouth's Competitive Structure Provisioning Center.

## **ATTACHMENT 9**

## PERFORMANCE MEASUREMENTS

## PERFORMANCE MEASUREMENTS

Upon a particular Commission's issuance of an Order pertaining to Performance Measurements in a proceeding expressly applicable to all CLECs generally, BellSouth shall implement in that state such Performance Measurements as of the date specified by the Commission.

## **Attachment 10**

## **BellSouth Disaster Recovery Plan**

CON	TENT	<u>S</u>		PAGE					
1.0									
1.0	Purpo			2					
2.0	_	e Point of		2					
3.0	Identi	fying the	Problem	2					
	3.1	Site Co	ontrol	3					
	3.2	Enviro	nmental Concerns	4					
4.0	The Emergency Control Center (ECC)								
5.0	Recovery Procedures								
	5.1	CLEC (	Outage	5					
	5.2	BellSou	uth Outage	5					
		5.2.1	Loss of Central Office	6					
		5.2.2	Loss of a Central Office with Serving Wire Center Functions	6					
		5.2.3	Loss of a Central Office with Tandem Functions	6					
		5.2.4	Loss of a Facility Hub	6					
	5.3 Combined Outage (CLEC and BellSouth Equipment)								
6.0	T1 Id	entificatio	on Procedures	7					
7.0	Acro	ıvms		8					

#### 1.0 PURPOSE

In the unlikely event of a disaster occurring that affects BellSouth's long-term ability to deliver traffic to a Competitive Local Exchange Carrier (CLEC), general procedures have been developed to hasten the recovery process. Since each location is different and could be affected by an assortment of potential problems, a detailed recovery plan is impractical. However, in the process of reviewing recovery activities for specific locations, some basic procedures emerge that appear to be common in most cases.

These general procedures should apply to any disaster that affects the delivery of traffic for an extended time period. Each CLEC will be given the same consideration during an outage and service will be restored as quickly as possible.

This document will cover the basic recovery procedures that would apply to every CLEC.

#### 2.0 SINGLE POINT OF CONTACT

When a problem is experienced, regardless of the severity, the BellSouth Network Management Center (NMC) will observe traffic anomalies and begin monitoring the situation. Controls will be appropriately applied to insure the sanity of BellSouth's network; and, in the event that a switch or facility node is lost, the NMC will attempt to circumvent the failure using available reroutes.

BellSouth's NMC will remain in control of the restoration efforts until the problem has been identified as being a long-term outage. At that time, the NMC will contact BellSouth's Emergency Control Center (ECC) and relinquish control of the recovery efforts. Even though the ECC may take charge of the situation, the NMC will continue to monitor the circumstances and restore traffic as soon as damaged network elements are revitalized.

The telephone number for the BellSouth Network Management Center in Atlanta, as published in Telcordia's National Network Management Directory, is 404-321-2516.

#### 3.0 IDENTIFYING THE PROBLEM

During the early stages of problem detection, the NMC will be able to tell which CLECs are affected by the catastrophe. Further analysis and/or first hand observation will determine if the disaster has affected CLEC equipment only; BellSouth equipment only or a combination. The initial restoration activity will be largely determined by the equipment that is affected.

Once the nature of the disaster is determined and after verifying the cause of the problem, the NMC will initiate reroutes and/or transfers that are jointly agreed upon by the affected CLECs' Network Management Center and the BellSouth NMC. The type and percentage of controls used will depend upon available network capacity. Controls necessary to stabilize the situation will be invoked and the NMC will attempt to re-establish as much traffic as possible.

For long term outages, recovery efforts will be coordinated by the Emergency Control Center (ECC). Traffic controls will continue to be applied by the NMC until facilities are re-established. As equipment is made available for service, the ECC will instruct the NMC to begin removing the controls and allow traffic to resume.

#### 3.1 SITE CONTROL

In the total loss of building use scenario, what likely exists will be a smoking pile of rubble. This rubble will contain many components that could be dangerous. It could also contain any personnel on the premises at the time of the disaster. For these reasons, the local fire marshal with the assistance of the police will control the site until the building is no longer a threat to surrounding properties and the companies have secured the site from the general public.

During this time, the majority owner of the building should be arranging for a demolition contractor to mobilize to the site with the primary objective of reaching the cable entrance facility for a damage assessment. The results of this assessment would then dictate immediate plans for restoration, both short term and permanent.

In a less catastrophic event, i.e., the building is still standing and the cable entrance facility is usable, the situation is more complex. The site will initially be controlled by local authorities until the threat to adjacent property has diminished. Once the site is returned to the control of the companies, the following events should occur.

An initial assessment of the main building infrastructure systems (mechanical, electrical, fire and life safety, elevators, and others) will establish building needs. Once these needs are determined, the majority owner should lead the building restoration efforts. There may be situations where the site will not be totally restored within the confines of the building. The companies must individually determine their needs and jointly assess the cost of permanent restoration to determine the overall plan of action.

Multiple restoration trailers from each company will result in the need for designated space and installation order. This layout and control is required to maximize the amount of restoration equipment that can be placed at the site, and the priority of placements.

Care must be taken in this planning to insure other restoration efforts have logistical access to the building. Major components of telephone and building equipment will need to be removed and replaced. A priority for this equipment must also be jointly established to facilitate overall site restoration. (Example: If the AC switchgear has sustained damage, this would be of the highest priority in order to regain power, lighting, and HVAC throughout the building.)

If the site will not accommodate the required restoration equipment, the companies would then need to quickly arrange with local authorities for street closures, rights of way or other possible options available.

#### 3.2 ENVIRONMENTAL CONCERNS

In the worse case scenario, many environmental concerns must be addressed. Along with the police and fire marshal, the state environmental protection department will be on site to monitor the situation.

Items to be concerned with in a large central office building could include:

- 1. Emergency engine fuel supply. Damage to the standby equipment and the fuel handling equipment could have created "spill" conditions that have to be handled within state and federal regulations.
- 2. Asbestos containing materials that may be spread throughout the wreckage. Asbestos could be in many components of building, electrical, mechanical, outside plant distribution, and telephone systems.
- 3. Lead and acid. These materials could be present in potentially large quantities depending upon the extent of damage to the power room.
- 4. Mercury and other regulated compounds resident in telephone equipment.
- 5. Other compounds produced by the fire or heat.

Once a total loss event occurs at a large site, local authorities will control immediate clean up (water placed on the wreckage by the fire department) and site access.

At some point, the companies will become involved with local authorities in the overall planning associated with site clean up and restoration. Depending on the clean up approach taken, delays in the restoration of several hours to several days may occur.

In a less severe disaster, items listed above are more defined and can be addressed individually depending on the damage.

In each case, the majority owner should coordinate building and environmental restoration as well as maintain proper planning and site control.

#### 4.0 THE EMERGENCY CONTROL CENTER (ECC)

The ECC is located in the Colonnade Building in Birmingham, Alabama. During an emergency, the ECC staff will convene a group of pre-selected experts to inventory the damage and initiate corrective actions. These experts have regional access to BellSouth's personnel and equipment and will assume control of the restoration activity anywhere in the nine-state area.

In the past, the ECC has been involved with restoration activities resulting from hurricanes, ice storms and floods. They have demonstrated their capabilities during these calamities as well as

during outages caused by human error or equipment failures. This group has an excellent record of restoring service as quickly as possible.

During a major disaster, the ECC may move emergency equipment to the affected location, direct recovery efforts of local personnel and coordinate service restoration activities with the CLECs. The ECC will attempt to restore service as quickly as possible using whatever means is available; leaving permanent solutions, such as the replacement of damaged buildings or equipment, for local personnel to administer.

Part of the ECC's responsibility, after temporary equipment is in place, is to support the NMC efforts to return service to the CLECs. Once service has been restored, the ECC will return control of the network to normal operational organizations. Any long-term changes required after service is restored will be made in an orderly fashion and will be conducted as normal activity.

#### 5.0 RECOVERY PROCEDURES

The nature and severity of any disaster will influence the recovery procedures. One crucial factor in determining how BellSouth will proceed with restoration is whether or not BellSouth's equipment is incapacitated. Regardless of who's equipment is out of service, BellSouth will move as quickly as possible to aid with service recovery; however, the approach that will be taken may differ depending upon the location of the problem.

#### 5.1 CLEC OUTAGE

For a problem limited to one CLEC (or a building with multiple CLECs), BellSouth has several options available for restoring service quickly. For those CLECs that have agreements with other CLECs, BellSouth can immediately start directing traffic to a provisional CLEC for completion. This alternative is dependent upon BellSouth having concurrence from the affected CLECs.

Whether or not the affected CLECs have requested a traffic transfer to another CLEC will not impact BellSouth's resolve to re-establish traffic to the original destination as quickly as possible.

#### **5.2 BELLSOUTH OUTAGE**

Because BellSouth's equipment has varying degrees of impact on the service provided to the CLECs, restoring service from damaged BellSouth equipment is different. The outage will probably impact a number of Carriers simultaneously. However, the ECC will be able to initiate immediate actions to correct the problem.

A disaster involving any of BellSouth's equipment locations could impact the CLECs, some more than others. A disaster at a Central Office (CO) would only impact the delivery of traffic to and from that one location, but the incident could affect many Carriers. If the Central Office is a Serving Wire Center (SWC), then traffic from the entire area to those Carriers served from that switch would also be impacted. If the switch functions as an Access Tandem, or there is a tandem in the building, traffic from every CO to every CLEC could be interrupted. A disaster that destroys a facility hub could disrupt various traffic flows, even though the switching equipment may be unaffected.

The NMC would be the first group to observe a problem involving BellSouth's equipment. Shortly after a disaster, the NMC will begin applying controls and finding re-routes for the

completion of as much traffic as possible. These reroutes may involve delivering traffic to alternate Carriers upon receiving approval from the CLECs involved. In some cases, changes in translations will be required. If the outage is caused by the destruction of equipment, then the ECC will assume control of the restoration.

#### 5.2.1 Loss of a Central Office

When BellSouth loses a Central Office, the ECC will

- a) Place specialists and emergency equipment on notice;
- b) Inventory the damage to determine what equipment and/or functions are lost;
- c) Move containerized emergency equipment and facility equipment to the stricken area, if necessary;
- d) Begin reconnecting service for Hospitals, Police and other emergency agencies; and
- e) Begin restoring service to CLECs and other customers.

#### **5.2.2** Loss of a Central Office with Serving Wire Center Functions

The loss of a Central Office that also serves as a Serving Wire Center (SWC) will be restored as described in Section 5.2.1.

#### 5.2.3 Loss of a Central Office with Tandem Functions

When BellSouth loses a Central Office building that serves as an Access Tandem and as a SWC, the ECC will

- a) Place specialists and emergency equipment on notice;
- b) Inventory the damage to determine what equipment and/or functions are lost;
- c) Move containerized emergency equipment and facility equipment to the stricken area, if necessary;
- d) Begin reconnecting service for Hospitals, Police and other emergency agencies;
- e) Re-direct as much traffic as possible to the alternate access tandem (if available) for delivery to those CLECs utilizing a different location as a SWC;
- f) Begin aggregating traffic to a location near the damaged building. From this location, begin re-establishing trunk groups to the CLECs for the delivery of traffic normally found on the direct trunk groups. (This aggregation point may be the alternate access tandem location or another CO on a primary facility route.)
- g) Begin restoring service to CLECs and other customers.

#### 5.2.4 Loss of a Facility Hub

In the event that BellSouth loses a facility hub, the recovery process is much the same as above. Once the NMC has observed the problem and administered the appropriate controls, the ECC will assume authority for the repairs. The recovery effort will include

- a) Placing specialists and emergency equipment on notice;
- b) Inventorying the damage to determine what equipment and/or functions are lost;
- c) Moving containerized emergency equipment to the stricken area, if necessary;
- d) Reconnecting service for Hospitals, Police and other emergency agencies; and
- e) Restoring service to CLECs and other customers. If necessary, BellSouth will aggregate the traffic at another location and build temporary facilities. This alternative would be viable for a location that is destroyed and building repairs are required.

#### **5.3 COMBINED OUTAGE (CLEC AND BELLSOUTH EQUIPMENT)**

In some instances, a disaster may impact BellSouth's equipment as well as the CLECs'. This situation will be handled in much the same way as described in Section 5.2.3. Since BellSouth and the CLECs will be utilizing temporary equipment, close coordination will be required.

#### 6.0 T1 IDENTIFICATION PROCEDURES

During the restoration of service after a disaster, BellSouth may be forced to aggregate traffic for delivery to a CLEC. During this process, T1 traffic may be consolidated onto DS3s and may become unidentifiable to the Carrier. Because resources will be limited, BellSouth may be forced to "package" this traffic entirely differently then normally received by the CLECs. Therefore, a method for identifying the T1 traffic on the DS3s and providing the information to the Carriers is required.

#### 7.0 ACRONYMS

CO - Central Office (BellSouth)

DS3 - Facility that carries 28 T1s (672 circuits)

ECC - Emergency Control Center (BellSouth)

CLEC - Competitive Local Exchange Carrier

NMC - Network Management Center

SWC - Serving Wire Center (BellSouth switch)

T1 - Facility that carries 24 circuits

#### **Hurricane Information**

During a hurricane, BellSouth will make every effort to keep CLECs updated on the status of our network. Information centers will be set up throughout BellSouth Telecommunications. These centers are not intended to be used for escalations, but rather to keep the CLEC informed of network related issues, area damages and dispatch conditions, etc.

Hurricane-related information can also be found on line at <a href="http://www.interconnection.bellsouth.com/network/disaster/dis\_resp.htm">http://www.interconnection.bellsouth.com/network/disaster/dis\_resp.htm</a>. Information concerning Mechanized Disaster Reports can also be found at this website by clicking on CURRENT MDR REPORTS or by going directly to <a href="http://www.interconnection.bellsouth.com/network/disaster/mdrs.htm">http://www.interconnection.bellsouth.com/network/disaster/mdrs.htm</a>.

#### **BST Disaster Management Plan**

BellSouth maintenance centers have geographical and redundant communication capabilities. In the event of a disaster removing any maintenance center from service another geographical center would assume maintenance responsibilities. The contact numbers will not change and the transfer will be transparent to the CLEC.

## **Attachment 11**

**Bona Fide Request and New Business Requests Process** 

#### BONA FIDE REQUEST AND NEW BUSINESS REQUESTS PROCESS

- 1.0 The Parties agree that Louisville Telephone is entitled to order any Network Element, Interconnection option, service option or Resale Service required to be made available by the Communications Act of 1934, as modified by the Telecommunications Act of 1996 (the "Act"), FCC requirements or State Commission requirements. Louisville Telephone also shall be permitted to request the development of new or revised facilities or service options which are not required by the Act. Procedures applicable to requesting the addition of such facilities or service options are specified in this Attachment 12.
- Bona Fide Requests ("BFR") are to be used when Louisville Telephone makes a request of BellSouth to provide a new or modified network element, interconnection option, or other service option pursuant to the Act that was not previously included in the Agreement. New Business Requests ("NBRs") are to be used when Louisville Telephone makes a request of BellSouth to provide a new or custom capability or function to meet Louisville Telephone's business needs that was not previously included in the Agreement. The BFR/NBR process is intended to facilitate the two-way exchange of information between Louisville Telephone and BellSouth, necessary for accurate processing of requests in a consistent and timely fashion.
- A BFR shall be submitted in writing by Louisville Telephone and shall specifically identify the required service date, technical requirements, space requirements and/or such specifications that clearly define the request such that BellSouth has sufficient information to analyze and prepare a response. Such a request also shall include a Louisville Telephone's designation of the request as being (i) pursuant to the Telecommunications Act of 1996 (i.e. a "BFR") or (ii) pursuant to the needs of the business (i.e. a "NBR"). The request shall be sent to Louisville Telephone's Account Executive.
- 4.0 Within thirty (30) business days of its receipt of a BFR or NBR from Louisville Telephone, BellSouth shall respond to Louisville Telephone by providing a preliminary analysis of such Interconnection, Network Element, or other facility or service option that is the subject of the BFR or NBR. The preliminary analysis shall confirm that BellSouth will either offer access to the Interconnection, Network Element, or other facility or service option, or provide an explanation of why it is not technically feasible and/or why the request does not qualify as an Interconnection, Network Element, or is otherwise not required to be provided under the Act.

- 5.0 Louisville Telephone may cancel a BFR or NBR at any time. If Louisville Telephone cancels the request more than three (3) business days after submitting it, Louisville Telephone shall pay BellSouth's reasonable and demonstrable costs of processing and/or implementing the BFR or NBR up to the date of cancellation. If Louisville Telephone does not cancel a BFR or NBR, Louisville Telephone shall pay BellSouth's reasonable and demonstrable costs of processing and implementing the request.
- BellSouth shall propose a firm price quote and a detailed implementation plan within twenty-five (25) business days of Louisville Telephone's acceptance of the preliminary analysis.
- 7.0 If Louisville Telephone accepts the preliminary analysis, BellSouth shall proceed with Louisville Telephone's BFR/NBR, and Louisville Telephone agrees to pay the non-refundable amount identified in the preliminary analysis for the initial work required to develop the project plan, create the design parameters, and establish all activities and resources required to complete the BFR/NBR. These costs will be referred to as "development" costs. The development costs identified in the preliminary analysis are fixed. If Louisville Telephone cancels a BFR/NBR after BellSouth has receivedLouisville Telephone's acceptance of the preliminary analysis, Louisville Telephone agrees to pay BellSouth the reasonable, demonstrable, and actual costs, if any, directly related to complying with Louisville Telephone's BFR/NBR up to the date of cancellation, to the extent such costs were not included in the non-refundable amount set forth above.
- 8.0 IfLouisville Telephone believes that BellSouth's firm price quote is not consistent with the requirements of the Act, Louisville Telephone may seek FCC or state Commission arbitration of its request, as appropriate. Any such arbitration applicable to Network Elements and/or Interconnection shall be conducted in accordance with standards prescribed in Section 252 of the Act.
- 9.0 Unless Louisville Telephone agrees otherwise, all prices shall be consistent with the pricing principles of the Act, FCC and/or the State Commission.
- 10.0 If either Party to a BFR or NBR believes that the other Party is not requesting, negotiating, or processing the Bona Fide Request in good faith, or disputes a determination, or price or cost quote, such Party may seek FCC or state Commission resolution of the dispute, as appropriate.
- Upon agreement to the terms of a BFR or NBR, an amendment to the Agreement may be required.

#### AMENDMENT TO THE

# AGREEMENT BETWEEN LOUISVILLE TELEPHONE COMPANY, LLC AND

## BELLSOUTH TELECOMMUNICATIONS, INC. DATED MARCH 4, 2002

Pursuant to this Agreement, (the "Amendment"), Louisville Telephone Company, LLC, ("Louisville Telephone"), a Kentucky limited liability company, and BellSouth Telecommunications, Inc. ("BellSouth"), a Georgia corporation, having an office at 675 W. Peachtree Street, Atlanta, Georgia, 30375, on behalf of itself, hereinafter referred to collectively as the "Parties," hereby agree to amend that certain Interconnection Agreement between the Parties dated March 4, 2002 ("Agreement").

WHEREAS, BellSouth and Louisville Telephone entered into the Agreement on March 4, 2002 and;

WHEREAS, the Parties desire to amend the Agreement to include Unbundled Remote Call Forwarding (URCF) service.

NOW THEREFORE, in consideration of the mutual provisions contained herein and other good and valuable consideration, the receipt and sufficiency of which are hereby acknowledged, the Parties hereby covenant and agree as follows:

1. Section 3 of Attachment 2 is amended to include a new Section 3.2.9 Remote Call Forwarding incorporated herein below:

#### 3.2.9 Remote Call Forwarding

- 3.2.9.1 As an option, BellSouth shall make available to Louisville Telephone an unbundled port with Remote Call Forwarding capability ("URCF service"). URCF service combines the functionality of unbundled local switching, tandem switching and common transport to forward calls from the URCF service telephone number (the number dialed by the calling party) to another telephone number selected by the URCF service subscriber. When ordering URCF service, Louisville Telephone will ensure that the following conditions are satisfied:
- 3.2.9.1.1 That the end user of the forward-to number (service) agrees to receive calls forwarded using the URCF service (if such end user is different from the URCF service end user);

- 3.2.9.1.2 That the forward-to number (service) is equipped with sufficient capacity to receive the volume of calls that will be generated from the URCF service;
- 3.2.9.1.3 That the URCF service will not be utilized to forward calls to another URCF or similar service; and
- 3.2.9.1.4 That the forward-to number (service) is not a public safety number (e.g. 911, fire or police number).
- 3.2.9.2 In addition to the charge for the URCF service port, BellSouth shall charge Louisville Telephone the rates set forth in Exhibit C for unbundled local switching, tandem switching, and common transport, including all associated usage, incurred for calls from the URCF service telephone number (the number dialed by the calling party) to the forward- to number (service).
- 2. Attachment 2 Exhibit C –UNE Rates of the Agreement is amended to add URCF Service rates, incorporated herein by reference as Exhibit 1 to this Amendment.
- 3. All of the other provisions of the Agreement, dated March 4, 2002 shall remain in full force and effect.
- 4. Either or both of the Parties is authorized to submit this Amendment to the respective state regulatory authorities for approval subject to Section 252(e) of the Federal Telecommunications Act of 1996.

This Amendment shall be deemed effective 10 calendar days following the date of the last signature of both parties.

IN WITNESS WHEREOF, the Parties hereto have caused this Amendment to be executed by their respective duly authorized representatives on the date indicated below.

<b>BellSouth Telecommunications, Inc.</b>	Louisville Telephone Company, LLC
By: (Signature on File)	By: (Signature on File)
Name: Elizabeth R. A. Shiroishi	Name: Barbara J. McDowell
Title: <u>Assistant Director, Interconnection Services</u>	Title: Owner
Date:10/29/02	Date:08/20/02

## Exhibit 1

s - Kentucky												Attachment 2	1	Exhibit C	
	RATE ELEMENTS	Interim	Zone	BCS	USOC										
CATEGORY			.				RA	TES(\$)				OSS R	ATES(\$)		
										Svc Order Submitted Elec per LSR	Svc Order Submitted Manually per LSR		Incremental Charge - Manual Svc Order vs. Electronic-Add'l	Electronic-Disc	Increme Charge Manual S Order N Electronic Add'I
							Nonrecui	ring	Nonrecurring Discon	nect					
						Rec	First	Add'l	First Add	'I SOMEC	SOMAN	SOMAN	SOMAN	SOMAN	SOMAN
	EXCHANGE SWITCHING(PORTS)														
	ED PORT WITH REMOTE CALL FORWARDING CAPABILITY														
UNBUNDL	ED REMOTE CALL FORWARDING SERVICE - RESIDENCE														
	Unbundled Remote Call Forwarding Service, Area Calling, Res				UERAC	1.49	3.74	3.63			7.86				
	Unbundled Remote Call Forwarding Service, Local Calling - Res				UERLC	1.49	3.74	3.63			7.86				
	Unbundled Remote Call Forwarding Service, InterLATA - Res				UERTE	1.49	3.74	3.63			7.86				
	Unbundled Remote Call Forwarding Service, IntraLATA - Res			UEPVR	UERTR	1.49	3.74	3.63			7.86				
Non-Recur															
	Unbundled Remote Call Forwarding Service - Conversion - Switch-as-is			UEPVR	USAC2		0.10	0.10			7.86				
	Unbundled Remote Call Forwarding Service - Conversion with allowed change (PIC and LPIC)			UEPVR	USACC		0.10	0.10							
UNBUNDL	ED REMOTE CALL FORWARDING - Bus														
	Unbundled Remote Call Forwarding Service, Area Calling - Bus				UERAC	1.49	3.74	3.63			7.86				
	Unbundled Remote Call Forwarding Service, Local Calling - Bus				UERLC	1.49	3.74	3.63			7.86				
	Unbundled Remote Call Forwarding Service, InterLATA - Bus				UERTE	1.49	3.74	3.63			7.86				
	Unbundled Remote Call Forwarding Service, IntraLATA - Bus		<u> </u>	UEPVB	UERTR	1.49	3.74	3.63			7.86				
	Unbundled Remote Call Forwarding Service Expanded and Exception Local Calling			UEPVB	UERVJ	1.49	3.74	3.63			7.86				
Non-Recui															
	Unbundled Remote Call Forwarding Service - Conversion - Switch-as-is			UEPVB	USAC2		0.10	0.10			7.86				
	Unbundled Remote Call Forwarding Service - Conversion with allowed change (PIC and LPIC)			UEPVB	USACC		0.10	0.10							

05/23/02