BELLSOUTH[®] / CLEC Agreement

Customer Name: Delta Communications, LLC dba Clearwave Communications Delta Communications, LLC dba Clearwave Communications - 2006 IA 2 Table of Contents 3 General Terms and Conditions 5 24 Signature Page Att 1 - Resale 25 Att 1 - Resale Discounts & Rates 46 Att 2 - Network Elements & Other Services 47 Att 2 - Network Element Rates Exh A 119 Att 2 - Network Element Rates, Exh B 149 Attachment 2 - Exhibit C 151 Att 3 - Network Interconnection 155 Att 3 - Network Element Rates 186 Att 4 - Collocation 188 Att 4 - Collocation Rates - Exhibit B 242 Att 5 - Access to Numbers and Number Portability 247 Att 6 - Ordering 253 Att 7 - Billing 262 Att 7 - CMDS ODUF & ADUF Rates 282 Att 8 - Rights of Way 283 Att 9 - Perf Meas Intro 285 Att 10 - Disaster Recovery Plan 287 Att 11 - BFR and NBR Process 296

Interconnection Agreement

Between

BellSouth Telecommunications, Inc.

and

Delta Communications, LLC d/b/a Clearwave Communications

TABLE OF CONTENTS

General Terms and Conditions

Definitions

- 1. CLEC Certification
- 2. Term of the Agreement
- 3. Nondiscriminatory Access
- 4. Court Ordered Requests for Call Detail Records and Other Subscriber Information
- 5. Liability and Indemnification
- 6. Intellectual Property Rights and Indemnification
- 7. Proprietary and Confidential Information
- 8. **Resolution of Disputes**
- 9. Taxes
- 10. Force Majeure
- **11.** Adoption of Agreements
- 12. Modification of Agreement
- 13. Legal Rights
- 14. Indivisibility
- 15. Severability
- 16. Non-Waivers
- 17. Governing Law
- **18.** Assignments and Transfers
- **19.** Notices
- 20. Rule of Construction
- 21. Headings of No Force or Effect
- 22. Multiple Counterparts
- 23. Filing of Agreement
- 24. Compliance with Law
- 25. Necessary Approvals
- 26. Good Faith Performance
- 27. Rates
- 28. Rate True-Up
- 29. Survival
- **30.** Entire Agreement

TABLE OF CONTENTS (cont'd)

- Attachment 1 Resale
- Attachment 2 Network Elements and Other Services
- **Attachment 3 Network Interconnection**
- **Attachment 4 Collocation**
- Attachment 5 Access to Numbers and Number Portability
- Attachment 6 Pre-Ordering, Ordering, Provisioning and Maintenance and Repair
- Attachment 7 Billing
- Attachment 8 Rights-of-Way, Conduits and Pole Attachments
- **Attachment 9 Performance Measurements**
- Attachment 10- BellSouth Disaster Recovery Plan
- **Attachment 11–Bona Fide Request and New Business Request Process**

AGREEMENT GENERAL TERMS AND CONDITIONS

THIS AGREEMENT is made by and between BellSouth Telecommunications, Inc., (BellSouth), a Georgia corporation, and Delta Communications, LLC d/b/a Clearwave Communications (Clearwave Communications), an Illinois Limited Liability Company, and shall be effective on the Effective Date, as defined herein. This Agreement may refer to either BellSouth or Clearwave Communications or both as a "Party" or "Parties."

WITNESSETH

WHEREAS, BellSouth is a local exchange telecommunications company authorized to provide Telecommunications Services (as defined below) in the state of Kentucky; and

WHEREAS, Clearwave Communications is or seeks to become a CLEC authorized to provide telecommunications services in the state of Kentucky; and

WHEREAS, pursuant to Sections 251 and 252 of the Act; Clearwave Communications wishes to purchase certain services from BellSouth; and

WHEREAS, Parties wish to interconnect their facilities, exchange traffic, and perform Local Number Portability (LNP) pursuant to Sections 251 and 252 of the Act as set forth herein; and

NOW THEREFORE, in consideration of the mutual agreements contained herein, BellSouth and Clearwave Communications agree as follows:

Definitions

Affiliate is defined as a person that (directly or indirectly) owns or controls, is owned or controlled by, or is under common ownership or control with, another person. For purposes of this paragraph, the term "own" means to own an equity interest (or equivalent thereof) of more than ten percent (10%).

Commission is defined as the appropriate regulatory agency in each state of BellSouth's nine-state region (Alabama, Florida, Georgia, Kentucky, Louisiana, Mississippi, North Carolina, South Carolina, and Tennessee).

Competitive Local Exchange Carrier (CLEC) means a telephone company certificated by the Commission to provide local exchange service within BellSouth's franchised area.

Effective Date is defined as the date that the Agreement is effective for purposes of rates, terms and conditions and shall be thirty (30) days after the date of the last

signature executing the Agreement. Future amendments for rate changes will also be effective thirty (30) days after the date of the last signature executing the amendment.

FCC means the Federal Communications Commission.

Telecommunications means the transmission, between or among points specified by the user, of information of the user's choosing, without change in the form or content of the information as sent and received.

Telecommunications Service means the offering of telecommunications for a fee directly to the public, or to such classes of users as to be effectively available directly to the public, regardless of the facilities used.

Telecommunications Act of 1996 (Act) means Public Law 104-104 of the United States Congress effective February 8, 1996. The Act amended the Communications Act of 1934 (47 U.S.C. Section 1 et. seq.).

1. CLEC Certification

- 1.1 Clearwave Communications agrees to provide BellSouth in writing Clearwave Communications's CLEC certification from the Commission for all states covered by this Agreement except Kentucky prior to BellSouth filing this Agreement with the appropriate Commission for approval. Additionally, Clearwave Communications shall provide to BellSouth an effective certification to do business issued by the secretary of state or equivalent authority in each state covered by this Agreement.
- 1.2 To the extent Clearwave Communications is not certified as a CLEC in each state covered by this Agreement as of the execution hereof, Clearwave Communications may not purchase services hereunder in that state. Clearwave Communications will notify BellSouth in writing and provide CLEC certification from the Commission when it becomes certified to operate in, as well as an effective certification to do business issued by the secretary of state or equivalent authority for, any other state covered by this Agreement. Upon receipt thereof, BellSouth will file this Agreement in that state, and Clearwave Communications may purchase services pursuant to this Agreement in that state, subject to establishing appropriate accounts in the additional state as described in Attachment 7.
- 1.3 Should Clearwave Communications's certification in any state be rescinded or otherwise terminated, BellSouth may, at its election, suspend or terminate this Agreement immediately and all monies owed on all outstanding invoices for services provided in that state shall become due, or BellSouth may refuse to provide services hereunder in that state until certification is reinstated in that state, provided such notification is made prior to expiration of the term of this

Agreement. Clearwave Communications shall provide an effective certification to do business issued by the secretary of state or equivalent authority in each state covered by this Agreement.

2. Term of the Agreement

- 2.1 The initial term of this Agreement shall be three (3) years, beginning on the Effective Date and shall apply to the BellSouth territory in the state of Kentucky. Notwithstanding any prior agreement of the Parties, the rates, terms and conditions of this Agreement shall not be applied retroactively prior to the Effective Date.
- 2.2 The Parties agree that by no earlier than two hundred seventy (270) days and no later than one hundred and eighty (180) days prior to the expiration of the initial term of this Agreement, they shall commence negotiations for a new agreement to be effective beginning on the expiration date of this Agreement (Subsequent Agreement). If as of the expiration of the initial term of this Agreement, a Subsequent Agreement has not been executed by the Parties, then except as set forth in Sections 2.3.1 and 2.3.2 below, this Agreement shall continue on a month-to-month basis while a Subsequent Agreement is being negotiated. The Parties' rights and obligations with respect to this Agreement after expiration of the initial term shall be as set forth in Section 2.3 below.
- 2.3 If, within one hundred and thirty-five (135) days of commencing the negotiation referred to in Section 2.2 above, the Parties are unable to negotiate new terms, conditions and prices for a Subsequent Agreement, either Party may petition the Commission to establish appropriate rates, terms and conditions for the Subsequent Agreement pursuant to 47 U.S.C. § 252.
- 2.3.1 Clearwave Communications may request termination of this Agreement only if it is no longer purchasing services pursuant to this Agreement. Except as set forth in Section 2.3.2 below, notwithstanding the foregoing, in the event that as of the date of expiration of the initial term of this Agreement and conversion of this Agreement to a month-to-month term, the Parties have not entered into a Subsequent Agreement and no arbitration proceeding has been filed in accordance with Section 2.3 above, then BellSouth may terminate this Agreement upon sixty (60) days notice to Clearwave Communications. In the event that BellSouth terminates this Agreement as provided above, BellSouth shall continue to offer services to Clearwave Communications pursuant to the rates, terms and conditions set forth in BellSouth's then current standard interconnection agreement. In the event that BellSouth's standard interconnection agreement becomes effective between the Parties, the Parties may continue to negotiate a Subsequent Agreement.
- 2.3.2 Notwithstanding Section 2.2 above, in the event that as of the expiration of the initial term of this Agreement the Parties have not entered into a Subsequent Agreement and no arbitration proceeding has been filed in accordance with Section 2.3 above and BellSouth is not providing any services under this Agreement as of

the date of expiration of the initial term of this Agreement, then this Agreement shall not continue on a month-to-month basis but shall be deemed terminated as of the expiration date hereof.

- 2.4 If, at any time during the term of this Agreement, BellSouth is unable to contact Clearwave Communications pursuant to the Notices provision hereof or any other contact information provided by Clearwave Communications under this Agreement, and there are no active services being provisioned under this Agreement, then BellSouth may, at its discretion, terminate this Agreement, without any liability whatsoever, upon sending of notification to Clearwave Communications pursuant to the Notices section hereof.
- 2.5 In addition to as otherwise set forth in this Agreement, BellSouth reserves the right to suspend access to ordering systems, refuse to process additional or pending applications for service, or terminate service in the event of prohibited, unlawful or improper use of BellSouth's facilities or service, abuse of BellSouth's facilities or any other material breach of this Agreement, and all monies owed on all outstanding invoices shall become due. In such event, Clearwave Communications is solely responsible for notifying its customers of any discontinuance of service.

3. Nondiscriminatory Access

When Clearwave Communications purchases Telecommunications Services from BellSouth pursuant to Attachment 1 of this Agreement for the purposes of resale to customers, such services shall be equal in quality, subject to the same conditions, and provided within the same provisioning time intervals that BellSouth provides to others, including its customers. To the extent technically feasible, the quality of a Network Element, as well as the quality of the access to such Network Element provided by BellSouth to Clearwave Communications shall be at least equal to that which BellSouth provides to itself and shall be the same for all Telecommunications carriers requesting access to that Network Element. The quality of the interconnection between the network of BellSouth and the network of Clearwave Communications shall be at a level that is equal to that which BellSouth provides itself, a subsidiary, an Affiliate, or any other party. The interconnection facilities shall be designed to meet the same technical criteria and service standards that are used within BellSouth's network and shall extend to a consideration of service quality as perceived by BellSouth's customers and service quality as perceived by Clearwave Communications.

4 Court Ordered Requests for Call Detail Records and Other Subscriber Information

4.1 <u>Subpoenas Directed to BellSouth.</u> Where BellSouth provides resold services for Clearwave Communications, or, if applicable under this Agreement, switching, BellSouth shall respond to subpoenas and court ordered requests delivered directly to BellSouth for the purpose of providing call detail records when the targeted telephone numbers belong to Clearwave Communications customers. Billing for such requests will be generated by BellSouth and directed to the law enforcement agency initiating the request. BellSouth shall maintain such information for Clearwave Communications customers for the same length of time it maintains such information for its own customers.

- 4.2 <u>Subpoenas Directed to Clearwave Communications.</u> Where BellSouth is providing resold services to Clearwave Communications, or, if applicable under this Agreement, switching, then Clearwave Communications agrees that in those cases where Clearwave Communications receives subpoenas or court ordered requests regarding targeted telephone numbers belonging to Clearwave Communications customers, and where Clearwave Communications does not have the requested information, Clearwave Communications will advise the law enforcement agency initiating the request to redirect the subpoena or court ordered request to BellSouth for handling in accordance with Section 4.1 above.
- 4.3 In all other instances, where either Party receives a request for information involving the other Party's customer, the Party receiving the request will advise the law enforcement agency initiating the request to redirect such request to the other Party.

5 Liability and Indemnification

- 5.1 <u>Clearwave Communications Liability.</u> In the event that Clearwave Communications consists of two (2) or more separate entities as set forth in this Agreement and/or any Amendments hereto, or any third party places orders under this Agreement using Clearwave Communications's company codes or identifiers, all such entities shall be jointly and severally liable for the obligations of Clearwave Communications under this Agreement.
- 5.2 <u>Liability for Acts or Omissions of Third Parties.</u> BellSouth shall not be liable to Clearwave Communications for any act or omission of another entity providing any services to Clearwave Communications.
- 5.3 Except for any indemnification obligations of the Parties hereunder, each Party's liability to the other for any loss, cost, claim, injury, liability or expense, including reasonable attorneys' fees relating to or arising out of any cause whatsoever, whether based in contract, negligence or other tort, strict liability or otherwise, relating to the performance of this Agreement, shall not exceed a credit for the actual cost of the services or functions not performed or improperly performed. Any amounts paid to Clearwave Communications pursuant to Attachment 9 hereof shall be credited against any damages otherwise payable to Clearwave Communications pursuant to this Agreement.
- 5.3.1 <u>Limitations in Tariffs.</u> A Party may, in its sole discretion, provide in its tariffs and contracts with its customers and third parties that relate to any service, product or function provided or contemplated under this Agreement, that to the maximum extent permitted by Applicable Law, such Party shall not be liable to the customer or third party for (i) any loss relating to or arising out of this Agreement, whether

in contract, tort or otherwise, that exceeds the amount such Party would have charged that applicable person for the service, product or function that gave rise to such loss and (ii) consequential damages. To the extent that a Party elects not to place in its tariffs or contracts such limitations of liability, and the other Party incurs a loss as a result thereof, such Party shall, except to the extent caused by the other Party's gross negligence or willful misconduct, indemnify and reimburse the other Party for that portion of the loss that would have been limited had the first Party included in its tariffs and contracts the limitations of liability that such other Party included in its own tariffs at the time of such loss.

- 5.3.2 Neither BellSouth nor Clearwave Communications shall be liable for damages to the other Party's terminal location, equipment or customer premises resulting from the furnishing of a service, including, but not limited to, the installation and removal of equipment or associated wiring, except to the extent caused by a Party's negligence or willful misconduct or by a Party's failure to ground properly a local loop after disconnection.
- 5.3.3 Under no circumstance shall a Party be responsible or liable for indirect, incidental, or consequential damages, including, but not limited to, economic loss or lost business or profits, damages arising from the use or performance of equipment or software, or the loss of use of software or equipment, or accessories attached thereto, delay, error, or loss of data. In connection with this limitation of liability, each Party recognizes that the other Party may, from time to time, provide advice, make recommendations, or supply other analyses related to the services or facilities described in this Agreement, and, while each Party shall use diligent efforts in this regard, the Parties acknowledge and agree that this limitation of liability shall apply to provision of such advice, recommendations, and analyses.
- 5.3.4 To the extent any specific provision of this Agreement purports to impose liability, or limitation of liability, on either Party different from or in conflict with the liability or limitation of liability set forth in this Section, then with respect to any facts or circumstances covered by such specific provisions, the liability or limitation of liability contained in such specific provision shall apply.
- 5.4 <u>Indemnification for Certain Claims.</u> Except to the extent caused by the indemnified Party's gross negligence or willful misconduct, the Party providing services hereunder, its Affiliates and its parent company, shall be indemnified, defended and held harmless by the Party receiving services hereunder against any claim, loss or damage arising from the receiving Party's use of the services provided under this Agreement pertaining to (1) claims for libel, slander or invasion of privacy arising from the content of the receiving Party's own communications, or (2) any claim, loss or damage claimed by the customer of the Party receiving services arising from such company's use or reliance on the providing Party's services, actions, duties, or obligations arising out of this Agreement.

5.5 <u>Disclaimer.</u> EXCEPT AS SPECIFICALLY PROVIDED TO THE CONTRARY IN THIS AGREEMENT, NEITHER PARTY MAKES ANY REPRESENTATIONS OR WARRANTIES TO THE OTHER PARTY CONCERNING THE SPECIFIC QUALITY OF ANY SERVICES, OR FACILITIES PROVIDED UNDER THIS AGREEMENT. THE PARTIES DISCLAIM, WITHOUT LIMITATION, ANY WARRANTY OR GUARANTEE OF MERCHANTABILITY OR FITNESS FOR A PARTICULAR PURPOSE, ARISING FROM COURSE OF PERFORMANCE, COURSE OF DEALING, OR FROM USAGES OF TRADE.

6 Intellectual Property Rights and Indemnification

- 6.1 <u>No License.</u> Except as expressly set forth in Section 6.2 below, no patent, copyright, trademark or other proprietary right is licensed, granted or otherwise transferred by this Agreement. The Parties are strictly prohibited from any use, including but not limited to, in the selling, marketing, promoting or advertising of telecommunications services, of any name, service mark, logo or trademark (collectively, the "Marks") of the other Party. The Marks include those Marks owned directly by a Party or its Affiliate(s) and those Marks that a Party has a legal and valid license to use. The Parties acknowledge that they are separate and distinct and that each provides a separate and distinct service and agree that neither Party may, expressly or impliedly, state, advertise or market that it is or offers the same service as the other Party or engage in any other activity that may result in a likelihood of confusion between its own service and the service of the other Party.
- 6.2 Ownership of Intellectual Property. Any intellectual property that originates from or is developed by a Party shall remain the exclusive property of that Party. Except for a limited, non-assignable, non-exclusive, non-transferable license to use patents or copyrights to the extent necessary for the Parties to use any facilities or equipment (including software) or to receive any service solely as provided under this Agreement, no license in patent, copyright, trademark or trade secret, or other proprietary or intellectual property right, now or hereafter owned, controlled or licensable by a Party, is granted to the other Party. Neither shall it be implied nor arise by estoppel. Any trademark, copyright or other proprietary notices appearing in association with the use of any facilities or equipment (including software) shall remain on the documentation, material, product, service, equipment or software. It is the responsibility of each Party to ensure at no additional cost to the other Party that it has obtained any necessary licenses in relation to intellectual property of third Parties used in its network that may be required to enable the other Party to use any facilities or equipment (including software), to receive any service, or to perform its respective obligations under this Agreement.
- 6.3 Intellectual Property Remedies
- 6.3.1 <u>Indemnification.</u> The Party providing a service pursuant to this Agreement will defend the Party receiving such service or data provided as a result of such service against claims of infringement arising solely from the use by the receiving Party of

such service in the manner contemplated under this Agreement and will indemnify the receiving Party for any damages awarded based solely on such claims in accordance with Section 5 above.

6.3.2 <u>Claim of Infringement</u>

- 6.3.2.1 In the event that use of any facilities or equipment (including software), becomes, or in the reasonable judgment of the Party who owns the affected network is likely to become, the subject of a claim, action, suit, or proceeding based on intellectual property infringement, then said Party, promptly and at its sole expense and sole option, but subject to the limitations of liability set forth below, shall:
- 6.3.2.2 modify or replace the applicable facilities or equipment (including software) while maintaining form and function, or
- 6.3.2.3 obtain a license sufficient to allow such use to continue.
- 6.3.2.4 In the event Sections 6.3.2.2 or 6.3.2.3 above are commercially unreasonable, then said Party may terminate, upon reasonable notice, this contract with respect to use of, or services provided through use of, the affected facilities or equipment (including software), but solely to the extent required to avoid the infringement claim.
- 6.3.3 <u>Exception to Obligations.</u> Neither Party's obligations under this Section shall apply to the extent the infringement is caused by: (i) modification of the facilities or equipment (including software) by the indemnitee; (ii) use by the indemnitee of the facilities or equipment (including software) in combination with equipment or facilities (including software) not provided or authorized by the indemnitor, provided the facilities or equipment (including software) would not be infringing if used alone; (iii) conformance to specifications of the indemnitee which would necessarily result in infringement; or (iv) continued use by the indemnitee of the affected facilities or equipment (including software) after being placed on notice to discontinue use as set forth herein.
- 6.3.4 <u>Exclusive Remedy.</u> The foregoing shall constitute the Parties' sole and exclusive remedies and obligations with respect to a third party claim of intellectual property infringement arising out of the conduct of business under this Agreement.
- 6.3.5 <u>Dispute Resolution.</u> Any claim arising under Sections 6.1 and 6.2 above shall be excluded from the dispute resolution procedures set forth in Section 8 below and shall be brought in a court of competent jurisdiction.

7 Proprietary and Confidential Information

7.1 <u>Proprietary and Confidential Information.</u> It may be necessary for BellSouth and Clearwave Communications, each as the "Discloser," to provide to the other Party, as "Recipient," certain proprietary and confidential information (including trade secret information) including but not limited to technical, financial, marketing, staffing and business plans and information, strategic information, proposals, request for proposals, specifications, drawings, maps, prices, costs, costing methodologies, procedures, processes, business systems, software programs, techniques, customer account data, call detail records and like information (collectively the "Information"). All such Information conveyed in writing or other tangible form shall be clearly marked with a confidential or proprietary legend. Information conveyed orally by the Discloser to Recipient shall be designated as proprietary and confidential at the time of such oral conveyance, shall be reduced to writing by the Discloser within forty-five (45) days thereafter, and shall be clearly marked with a confidential or proprietary legend.

7.2 <u>Use and Protection of Information.</u> Recipient agrees to protect such Information of the Discloser provided to Recipient from whatever source from distribution, disclosure or dissemination to anyone except employees of Recipient with a need to know such Information solely in conjunction with Recipient's analysis of the Information and for no other purpose except as authorized herein or as otherwise authorized in writing by the Discloser. Recipient will not make any copies of the Information inspected by it.

7.3 Exceptions

- 7.3.1 Recipient will not have an obligation to protect any portion of the Information which:
- (a) is made publicly available by the Discloser or lawfully by a nonparty to this Agreement; (b) is lawfully obtained by Recipient from any source other than Discloser; (c) is previously known to Recipient without an obligation to keep it confidential; or (d) is released from the terms of this Agreement by Discloser upon written notice to Recipient.
- 7.4 Recipient agrees to use the Information solely for the purposes of negotiations pursuant to 47 U.S.C. § 251 or in performing its obligations under this Agreement and for no other entity or purpose, except as may be otherwise agreed to in writing by the Parties. Nothing herein shall prohibit Recipient from providing information requested by the FCC or a state regulatory agency with jurisdiction over this matter, or to support a request for arbitration or an allegation of failure to negotiate in good faith.
- 7.5 Recipient agrees not to publish or use the Information for any advertising, sales or marketing promotions, press releases, or publicity matters that refer either directly or indirectly to the Information or to the Discloser or any of its affiliated companies.
- 7.6 The disclosure of Information neither grants nor implies any license to the Recipient under any trademark, patent, copyright, application or other intellectual property right that is now or may hereafter be owned by the Discloser.

7.7 <u>Survival of Confidentiality Obligations.</u> The Parties' rights and obligations under this Section 7 shall survive and continue in effect until two (2) years after the expiration or termination date of this Agreement with regard to all Information exchanged during the term of this Agreement. Thereafter, the Parties' rights and obligations hereunder survive and continue in effect with respect to any Information that is a trade secret under applicable law.

8 Resolution of Disputes

Except as otherwise stated in this Agreement, if any dispute arises as to the interpretation of any provision of this Agreement or as to the proper implementation of this Agreement, the aggrieved Party, if it elects to pursue resolution of the dispute, shall petition the Commission for a resolution of the dispute. However, each Party reserves any rights it may have to seek judicial review of any ruling made by the Commission concerning this Agreement.

- 9 Taxes
- 9.1 <u>Definition.</u> For purposes of this Section, the terms "taxes" and "fees" shall include but not be limited to federal, state or local sales, use, excise, gross receipts or other taxes or tax-like fees of whatever nature and however designated (including tariff surcharges and any fees, charges or other payments, contractual or otherwise, for the use of public streets or rights of way, whether designated as franchise fees or otherwise) imposed, or sought to be imposed, on or with respect to the services furnished hereunder or measured by the charges or payments therefore, excluding any taxes levied on income.
- 9.2 <u>Taxes and Fees Imposed Directly On Either Providing Party or Purchasing Party</u>
- 9.2.1 Taxes and fees imposed on the providing Party, which are not permitted or required to be passed on by the providing Party to its customer, shall be borne and paid by the providing Party.
- 9.2.2 Taxes and fees imposed on the purchasing Party, which are not required to be collected and/or remitted by the providing Party, shall be borne and paid by the purchasing Party.
- 9.3 <u>Taxes and Fees Imposed on Purchasing Party But Collected And Remitted By</u> <u>Providing Party</u>
- 9.3.1 Taxes and fees imposed on the purchasing Party shall be borne by the purchasing Party, even if the obligation to collect and/or remit such taxes or fees is placed on the providing Party.
- 9.3.2 To the extent permitted by applicable law, any such taxes and/or fees shall be shown on applicable billing documents between the Parties. Notwithstanding the foregoing, the purchasing Party shall remain liable for any such taxes and fees

regardless of whether they are actually billed by the providing Party at the time that the respective service is billed.

- 9.3.3 If the purchasing Party determines that in its opinion any such taxes or fees are not applicable, the providing Party shall not bill such taxes or fees to the purchasing Party if the purchasing Party provides written certification, reasonably satisfactory to the providing Party, stating that it is exempt or otherwise not subject to the tax or fee, setting forth the basis therefor, and satisfying any other requirements under applicable law. If any authority seeks to collect any such tax or fee that the purchasing Party has determined and certified not to be applicable, or any such tax or fee that was not billed by the providing Party, the purchasing Party may contest the same in good faith, at its own expense. In any such contest, the purchasing Party shall promptly furnish the providing Party with copies of all filings in any proceeding, protest, or legal challenge, all rulings issued in connection therewith, and all correspondence between the purchasing Party and the taxing authority.
- 9.3.4 In the event that all or any portion of an amount sought to be collected must be paid in order to contest the imposition of any such tax or fee, or to avoid the existence of a lien on the assets of the providing Party during the pendency of such contest, the purchasing Party shall be responsible for such payment and shall be entitled to the benefit of any refund or recovery. The purchasing Party shall have the right to contest, at its own expense, any such tax or fee that it believes is not applicable or was paid by it in error. If requested in writing by the purchasing Party, the providing Party shall facilitate such contest either by assigning to the purchasing Party its right to claim a refund of such tax or fee, if such an assignment is permitted under applicable law, or, if an assignment is not permitted, by filing and pursuing a claim for refund on behalf of the purchasing Party but at the purchasing Party's expense.
- 9.3.5 If it is ultimately determined that any additional amount of such a tax or fee is due to the imposing authority, the purchasing Party shall pay such additional amount, including any interest and penalties thereon.
- 9.3.6 Notwithstanding any provision to the contrary, the purchasing Party shall protect, indemnify and hold harmless (and defend at the purchasing Party's expense) the providing Party from and against any such tax or fee, interest or penalties thereon, or other charges or payable expenses (including reasonable attorney fees) with respect thereto, which are incurred by the providing Party in connection with any claim for or contest of any such tax or fee.
- 9.3.7 Each Party shall notify the other Party in writing of any assessment, proposed assessment or other claim for any additional amount of such a tax or fee by a taxing authority; provided, however, that the failure of a Party to provide notice shall not relieve the other Party of any obligations hereunder.
- 9.4 <u>Taxes and Fees Imposed on Providing Party But Passed On To Purchasing Party</u>

- 9.4.1 Taxes and fees imposed on the providing Party, which are permitted or required to be passed on by the providing Party to its customer, shall be borne by the purchasing Party.
- 9.4.2 To the extent permitted by applicable law, any such taxes and/or fees shall be shown on applicable billing documents between the Parties. Notwithstanding the foregoing, the purchasing Party shall remain liable for any such taxes and fees regardless of whether they are actually billed by the providing Party at the time that the respective service is billed.
- 9.4.3 If the purchasing Party disagrees with the providing Party's determination as to the application of or basis for any such tax or fee, the Parties shall consult with respect to the imposition and billing of such tax or fee. Notwithstanding the foregoing, the providing Party shall retain ultimate responsibility for determining whether and to what extent any such taxes or fees are applicable, and the purchasing Party shall abide by such determination and pay such taxes or fees to the providing Party. The providing Party shall further retain ultimate responsibility for determining whether and how to contest the imposition of such taxes and fees; provided, however, that any such contest undertaken at the request of the purchasing Party shall be at the purchasing Party's expense.
- 9.4.4 In the event that all or any portion of an amount sought to be collected must be paid in order to contest the imposition of any such tax or fee, or to avoid the existence of a lien on the assets of the providing Party during the pendency of such contest, the purchasing Party shall be responsible for such payment and shall be entitled to the benefit of any refund or recovery. The purchasing Party shall have the right to contest, at its own expense, any such tax or fee that it believes is not applicable or was paid by it in error. If requested in writing by the purchasing Party, the providing Party shall facilitate such contest either by assigning to the purchasing Party its right to claim a refund of such tax or fee, if such an assignment is permitted under applicable law, or, if an assignment is not permitted, by filing and pursuing a claim for refund on behalf of the purchasing Party but at the purchasing Party's expense.
- 9.4.5 If it is ultimately determined that any additional amount of such a tax or fee is due to the imposing authority, the purchasing Party shall pay such additional amount, including any interest and penalties thereon.
- 9.4.6 Notwithstanding any provision to the contrary, the purchasing Party shall protect, indemnify and hold harmless (and defend at the purchasing Party's expense) the providing Party from and against any such tax or fee, interest or penalties thereon, or other charges or payable expenses (including reasonable attorneys' fees) with respect thereto, which are incurred by the providing Party in connection with any claim for or contest of any such tax or fee.
- 9.4.7 Each Party shall notify the other Party in writing of any assessment, proposed assessment or other claim for any additional amount of such a tax or fee by a

taxing authority; provided, however, that the failure of a Party to provide notice shall not relieve the other Party of any obligations hereunder.

9.5 Additional Provisions Applicable to All Taxes and Fees

- 9.5.1 In any contest of a tax or fee by one Party, the other Party shall cooperate fully by providing records, testimony and such additional information or assistance as may reasonably be necessary to pursue the contest. Further, the other Party shall be reimbursed for any reasonable and necessary out-of-pocket copying and travel expenses incurred in assisting in such contest.
- 9.5.2 Notwithstanding any provision of this Agreement to the contrary, any administrative, judicial, or other proceeding concerning the application or amount of a tax or fee shall be maintained in accordance with the provisions of this Section and any applicable federal, state or local law governing the resolution of such disputed tax or fee; and under no circumstances shall either Party have the right to bring a dispute related to the application or amount of tax or fee before a regulatory authority.

10 Force Majeure

In the event performance of this Agreement, or any obligation hereunder, is either directly or indirectly prevented, restricted, or interfered with by reason of fire, flood, earthquake or like acts of God, wars, revolution, civil commotion, explosion, acts of public enemy, embargo, acts of the government in its sovereign capacity, labor difficulties, including without limitation, strikes, slowdowns, picketing, or boycotts, unavailability of equipment from vendor, changes requested by Clearwave Communications, or any other circumstances beyond the reasonable control and without the fault or negligence of the Party affected, the Party affected shall be excused from such performance on a day-to-day basis to the extent of such prevention, restriction, or interference (and the other Party shall likewise be excused from performance of its obligations on a day-to-day basis until the delay, restriction or interference has ceased); provided, however, that the Party so affected shall use diligent efforts to avoid or remove such causes of non-performance and both Parties shall proceed whenever such causes are removed or cease. The Party affected shall provide notice of the Force Majeure event within a reasonable period of time following such an event.

11 Adoption of Agreements

Pursuant to 47 U.S.C. § 252(i) and 47 C.F.R. § 51.809, BellSouth shall make available to Clearwave Communications any entire interconnection agreement filed and approved pursuant to 47 U.S.C. § 252. The adopted agreement shall apply to the same states as the agreement that was adopted, and the term of the adopted agreement shall expire on the same date as set forth in the agreement that was adopted.

12 Modification of Agreement

- 12.1 If Clearwave Communications changes its name or makes changes to its company structure or identity due to a merger, acquisition, transfer or any other reason, it is the responsibility of Clearwave Communications to notify BellSouth of said change, request that an amendment to this Agreement, if necessary, be executed to reflect said change and notify the Commission of such modification of company structure in accordance with the state rules governing such modification in company structure if applicable. Additionally, Clearwave Communications shall provide BellSouth with any necessary supporting documentation, which may include, but is not limited to, a credit application, Application for Master Account, proof of authority to provide telecommunications services, the appropriate Operating Company Number (OCN) for each state as assigned by National Exchange Carrier Association (NECA), Carrier Identification Code (CIC), Access Customer Name and Abbreviation (ACNA), BellSouth's blanket form letter of authority (LOA), Misdirected Number form and a tax exemption certificate.
- 12.2 No modification, amendment, supplement to, or waiver of the Agreement or any of its provisions shall be effective and binding upon the Parties unless it is made in writing and duly signed by the Parties.
- 12.3 In the event that any effective legislative, regulatory, judicial or other legal action materially affects any material terms of this Agreement, or the ability of Clearwave Communications or BellSouth to perform any material terms of this Agreement, Clearwave Communications or BellSouth may, on thirty (30) days' written notice, require that such terms be renegotiated, and the Parties shall renegotiate in good faith such mutually acceptable new terms as may be required. In the event that such new terms are not renegotiated within forty-five (45) days after such notice, and either Party elects to pursue resolution of such amendment such Party shall pursue the dispute resolution process set forth in Section 8 above.

13 Legal Rights

Execution of this Agreement by either Party does not confirm or imply that the executing Party agrees with any decision(s) issued pursuant to the Telecommunications Act of 1996 and the consequences of those decisions on specific language in this Agreement. Neither Party waives its rights to appeal or otherwise challenge any such decision(s) and each Party reserves all of its rights to pursue any and all legal and/or equitable remedies, including appeals of any such decision(s).

14 Indivisibility

Subject to Section 15 below, the Parties intend that this Agreement be indivisible and nonseverable, and each of the Parties acknowledges that it has assented to all of the covenants and promises in this Agreement as a single whole and that all of such covenants and promises, taken as a whole, constitute the essence of the contract. Without limiting the generality of the foregoing, each of the Parties acknowledges that any provision by BellSouth of collocation space under this Agreement is solely for the purpose of facilitating the provision of other services under this Agreement as set forth in Attachment 4. The Parties further acknowledge that this Agreement is intended to constitute a single transaction and that the obligations of the Parties under this Agreement are interdependent.

15 Severability

If any provision of this Agreement, or part thereof, shall be held invalid or unenforceable in any respect, the remainder of the Agreement or provision shall not be affected thereby, provided that the Parties shall negotiate in good faith to reformulate such invalid provision, or part thereof, or related provision, to reflect as closely as possible the original intent of the parties, consistent with applicable law, and to effectuate such portions thereof as may be valid without defeating the intent of such provision. In the event the Parties are unable to mutually negotiate such replacement language, either Party may elect to pursue the dispute resolution process set forth in Section 8 above.

16 Non-Waivers

A failure or delay of either Party to enforce any of the provisions hereof, to exercise any option which is herein provided, or to require performance of any of the provisions hereof shall in no way be construed to be a waiver of such provisions or options, and each Party, notwithstanding such failure, shall have the right thereafter to insist upon the performance of any and all of the provisions of this Agreement.

17 Governing Law

Where applicable, this Agreement shall be governed by and construed in accordance with federal and state substantive telecommunications law, including rules and regulations of the FCC and appropriate Commission. In all other respects, this Agreement shall be governed by and construed and enforced in accordance with the laws of the State of Georgia without regard to its conflict of laws principles.

18 Assignments and Transfers

18.1 Any assignment by either Party to any entity of any right, obligation or duty, or of any other interest hereunder, in whole or in part, without the prior written consent of the other Party shall be void. The assignee must provide evidence of a Commission approved certification to provide Telecommunications Service in each state that Clearwave Communications is entitled to provide Telecommunications Service. After BellSouth's consent, the Parties shall amend this Agreement to reflect such assignments and shall work cooperatively to implement any changes required due to such assignment. All obligations and duties of any Party under this Agreement shall be binding on all successors in interest and assigns of such Party. No assignment or delegation hereof shall relieve the assignor of its obligations under this Agreement in the event that the assignee fails to perform such obligations. Notwithstanding anything to the contrary in this Section, Clearwave Communications shall not be permitted to assign this Agreement in whole or in part to any entity unless either (1) Clearwave Communications pays all bills, past due and current, under this Agreement, or (2) Clearwave Communications's assignee expressly assumes liability for payment of such bills.

18.2 In the event that Clearwave Communications desires to transfer any services hereunder to another provider of Telecommunications Service, or Clearwave Communications desires to assume hereunder any services provisioned by BellSouth to another provider of Telecommunications Service, such transfer of services shall be subject to separately negotiated rates, terms and conditions.

19 Notices

19.1 Every notice, consent or approval of a legal nature, required or permitted by this Agreement shall be in writing and shall be delivered either by hand, by overnight courier or by US mail postage prepaid, or email if an email address is listed below, addressed to:

BellSouth Telecommunications, Inc.

BellSouth Local Contract Manager 600 North 19th Street, 10th floor Birmingham, AL 35203

and

ICS Attorney Suite 4300 675 West Peachtree Street Atlanta, GA 30375

Delta Communications, LLC d/b/a Clearwave Communications

Scott Riggs President & CEO 404 Seright Street Harrisburg, IL 62946 Phone: 618-253-4174 Fax: 618-253-3063 e-mail: <u>sriggs@clearwavecommunications.com</u>

or at such other address as the intended recipient previously shall have designated by written notice to the other Party.

19.2 Unless otherwise provided in this Agreement, notice by mail shall be effective on the date it is officially recorded as delivered by return receipt or equivalent, and in the absence of such record of delivery, it shall be presumed to have been delivered the fifth day, or next business day after the fifth day, after it was deposited in the mails.

19.3 Notwithstanding the above, BellSouth will post to BellSouth's Interconnection Web site changes to business processes and policies and shall post to BellSouth's Interconnection Web site or submit through applicable electronic systems, other service and business related notices not requiring an amendment to this Agreement.

20 Rule of Construction

No rule of construction requiring interpretation against the drafting Party hereof shall apply in the interpretation of this Agreement.

21 Headings of No Force or Effect

The headings of Articles and Sections of this Agreement are for convenience of reference only, and shall in no way define, modify or restrict the meaning or interpretation of the terms or provisions of this Agreement.

22 Multiple Counterparts

This Agreement may be executed in multiple counterparts, each of which shall be deemed an original, but all of which shall together constitute but one and the same document.

23 Filing of Agreement

This Agreement, and any amendments hereto, shall be filed with the appropriate state regulatory agency pursuant to the requirements of Section 252 of the Act, or as otherwise required by the state and the Parties shall share equally in any applicable fees. Notwithstanding the foregoing, this Agreement shall not be submitted for approval by the appropriate state regulatory agency unless and until such time as Clearwave Communications is duly certified as a local exchange carrier in such state, except as otherwise required by a Commission.

24 Compliance with Law

The Parties have negotiated their respective rights and obligations pursuant to substantive Federal and State Telecommunications law and this Agreement is intended to memorialize the Parties' mutual agreement with respect to each Party's rights and obligations under the Act and applicable FCC and Commission orders, rules and regulations. Nothing contained herein, nor any reference to applicable rules and orders, is intended to expand on the Parties' rights and obligations as set forth herein. To the extent the provisions of this Agreement differ from the provisions of any Federal or State Telecommunications statute, rule or order in effect as of the execution of this Agreement, this Agreement shall control. Each Party shall comply at its own expense with all other laws of general applicability.

25 Necessary Approvals

Each Party shall be responsible for obtaining and keeping in effect all approvals from, and rights granted by, governmental authorities, building and property owners, other carriers, and any other persons that may be required in connection with the performance of its obligations under this Agreement. Each Party shall reasonably cooperate with the other Party in obtaining and maintaining any required approvals and rights for which such Party is responsible.

26 Good Faith Performance

Each Party shall act in good faith in its performance under this Agreement and, in each case in which a Party's consent or agreement is required or requested hereunder, such Party shall not unreasonably withhold or delay such consent or agreement.

27. Rates

- 27.1 Clearwave Communications shall pay the charges set forth in this Agreement. In the event that BellSouth is unable to bill the applicable rate or no rate is established or included in this Agreement for any services provided pursuant to this Agreement, BellSouth reserves the right to back bill Clearwave Communications for such rate or for the difference between the rate actually billed and the rate that should have been billed pursuant to this Agreement. To the extent a rate element is omitted or no rate is established, BellSouth has the right not to provision such service until the Agreement is amended to include such rate.
- 27.2 To the extent Clearwave Communications requests services not included in this Agreement, such services shall be provisioned pursuant to the rates, terms and conditions set forth in the applicable tariffs or a separately negotiated Agreement, unless the Parties agree to amend this Agreement to include such service prospectively.

28 Rate True-Up

- 28.1 This section applies to rates that are expressly subject to true-up.
- 28.2 The rates shall be trued-up, either up or down, based on final prices determined either by further agreement between the Parties, or by a final and effective order of the Commission. The Parties shall implement the true-up by comparing the actual volumes and demand for each item, together with the rates for each item, with the final prices determined for each item. Each Party shall keep its own records upon which the true-up can be based, and any final payment from one Party to the other shall be in an amount agreed upon by the Parties based on such records. In the event of any discrepancy between the records or disagreement between the Parties regarding the amount of such true-up, the dispute shall be subject to the dispute resolution process set forth in this Agreement.
- 28.3 A final and effective order of the Commission that forms the basis of a true-up shall be based upon cost studies submitted by either or both Parties to the

Commission and shall be binding upon BellSouth and Clearwave Communications specifically or upon all carriers generally, such as a generic cost proceeding.

29 Survival

The Parties' obligations under this Agreement which by their nature are intended to continue beyond the termination or expiration of this Agreement shall survive the termination or expiration of this Agreement.

30 Entire Agreement

- 30.1 This Agreement means the General Terms and Conditions, the Attachments hereto and all documents identified therein, as such may be amended from time to time and which are incorporated herein by reference, all of which, when taken together, are intended to constitute one indivisible agreement. This Agreement sets forth the entire understanding and supersedes prior agreements between the Parties relating to the subject matter contained in this Agreement and merges all prior discussions between them. Any orders placed under prior agreements between the Parties shall be governed by the terms of this Agreement and Clearwave Communications acknowledges and agrees that any and all amounts and obligations owed for services provisioned or orders placed under prior agreements between the Parties, related to the subject matter hereof, shall, as of the Effective Date, be due and owing under this Agreement and be governed by the terms and conditions of this Agreement as if such services or orders were provisioned or placed under this Agreement. Neither Party shall be bound by any definition, condition, provision, representation, warranty, covenant or promise other than as expressly stated in this Agreement or as is contemporaneously or subsequently set forth in writing and executed by a duly authorized officer or representative of the Party to be bound thereby.
- Any reference throughout this Agreement to a tariff, industry guideline, 30.2BellSouth's technical guideline or reference, BellSouth business rule, guide or other such document containing processes or specifications applicable to the services provided pursuant to this Agreement, shall be construed to refer to only those provisions thereof that are applicable to these services, and shall include any successor or replacement versions thereof, all as they are amended from time to time and all of which are incorporated herein by reference, and may be found at BellSouth's Interconnection Web site at: www.interconnection.bellsouth.com. References to state tariffs throughout this Agreement shall be to the tariff for the state in which the services were provisioned; provided, however, that in any state where certain BellSouth services or tariff provisions have been or become deregulated or detariffed, any reference in this Agreement to a detariffed or deregulated service or provision of such tariff shall be deemed to refer to the service description, price list or other agreement pursuant to which BellSouth provides such services as a result of detariffing or deregulation.

General Terms and Conditions Signature Page

IN WITNESS WHEREOF, the Parties have executed this Agreement the day and year written below.

BellSouth Telecommunications, Inc.

Ľ By:

Name: Kristen E. Shore

Title: Director

Date: 06

Delta Communications, LLC d/b/a Clearwave Communications

By Name: COT Title:

Date:

Version: 4Q05 Standard ICA 11/30/05

Attachment 1 Page 1

Attachment 1

Resale

Table of Contents

| 1. | Discount Rates4 | |
|---|---|--|
| 2. | Definition of Terms4 | |
| 3. | General Provisions4 | |
| 4 | BellSouth's Provision of Services to Clearwave Communications | |
| 5. | Maintenance of Services | |
| 6. | Discontinuance of Service9 | |
| 7. | White Pages Listings | |
| 8. | Operator Services (Operator Call Processing and Directory Assistance)11 | |
| 9. | Branding for Wholesale OCP and DA12 | |
| 10. | LIDB | |
| 11. | Revenue Accounting Office (RAO) Hosting14 | |
| 12. | Optional Daily Usage File (ODUF)14 | |
| 13. | Enhanced Optional Daily Usage File (EODUF)14 | |
| Resale RestrictionsExhibit A | | |
| Optional Daily Usage File (ODUF) Exhibit B | | |
| Enhanced Option Daily Usage File (EODUF)Exhibit C | | |
| Resale Discounts and RatesExhibit D | | |

Attachment 1 Page 3

RESALE

1. Discount Rates

- 1.1 The discounts rates applied to Clearwave Communications's purchases of BellSouth Telecommunications Services for the purpose of resale shall be as set forth in Exhibit D. Such discounts have been determined by the applicable Commission to reflect the costs avoided by BellSouth when selling a service for wholesale purposes.
- 1.2 The Telecommunications Services available for purchase by Clearwave Communications for the purposes of resale to Clearwave Communications's customers shall be available at BellSouth's tariffed rates less the discount reflected in Exhibit D and subject to the exclusions and limitations in Exhibit A.

2. Definition of Terms

For purposes of this Attachment only, the following terms shall have the definitions as set forth below:

- 2.1 Customer of Record means the entity responsible for placing application for service; requesting additions, rearrangements, maintenance or discontinuance of service; payment in full of charges incurred such as nonrecurring, monthly recurring, toll, directory assistance, etc.
- 2.2 End User Customer Location means the physical location of the premises where a customer makes use of the Telecommunications Services.
- 2.3 New Services means functions, features or capabilities that are not currently offered by BellSouth. This includes packaging of existing services or combining a new function, feature or capability with an existing service.
- 2.4 Resale means an activity wherein a certificated CLEC, such as Clearwave Communications, subscribes to the retail Telecommunications Services of BellSouth and then offers those retail Telecommunications Services to the public.

3. General Provisions

- 3.1 All of the negotiated rates, terms and conditions set forth in this Attachment pertain to the resale of BellSouth's retail Telecommunications Services and other services specified in this Attachment. Subject to effective and applicable FCC and Commission rules and orders, BellSouth shall make available to Clearwave Communications for resale those Telecommunications Services BellSouth makes available, pursuant to its General Subscriber Services Tariff (GSST) and Private Line Services Tariff, to customers who are not Telecommunications carriers.
- 3.1.1 When Clearwave Communications provides Resale service in a cross boundary area (customer is physically located in a particular state and is served by a central office in an adjoining state) the rates, regulations and discounts for the state in which the serving central office is located will apply. Billing will be from the state in which the customer is located.
- 3.2 Clearwave Communications as a reseller of Lifeline and Link-Up Services hereby certifies that it has and will comply with the FCC requirements governing the

| | Lifeline and Link-Up programs as set forth in 47 C.F.R. § 54.417(a) and (b). This includes the requirements set forth in BellSouth's GSST, Sections A3.31 and A4.7. |
|---------|--|
| 3.2.1 | Clearwave Communications shall maintain records to document FCC or applicable state eligibility and verification records to document compliance governing the Lifeline/Link-Up programs for the three (3) full preceding calendar years, and Clearwave Communications shall provide such documentation to the FCC or it's Administrator upon request. |
| 3.2.2 | In Tennessee, if Clearwave Communications does not resell Lifeline service to any end users, and if Clearwave Communications agrees to order an appropriate Operator Services/Directory Assistance block as set forth in BellSouth's GSST, the discount shall be twenty-one point fifty-six percent (21.56%). |
| 3.2.2.1 | In the event Clearwave Communications resells Lifeline service to any end user in Tennessee, BellSouth will begin applying the sixteen percent (16%) discount rate to all services. Upon Clearwave Communications and BellSouth's implementation of a billing arrangement whereby a separate Master Account (Q-account) associated with a separate OCN is established for billing of Lifeline service end users, the discount shall be applied as set forth in Section 3.2.2 above for the non-Lifeline affected Master Account (Q-account). |
| 3.2.2.2 | Clearwave Communications must provide written notification to BellSouth within thirty (30) days prior to either providing its own operator services/directory services or ordering the appropriate operator services/directory assistance blocking, to qualify for the higher discount rate of twenty-one point fifty-six percent (21.56%). |
| 3.3 | Clearwave Communications may purchase resale services from BellSouth for its own use in operating its business. The resale discount will apply to those services under the following conditions: |
| 3.3.1 | Clearwave Communications must resell services to other end users. |
| 3.3.2 | Clearwave Communications cannot be a CLEC for the single purpose of selling to itself. |
| 3.3.3 | Clearwave Communications will be the Customer of Record for all services purchased from BellSouth. Except as specified herein, BellSouth will take orders from, bill and receive payment from Clearwave Communications for said services. |
| 3.4 | Clearwave Communications will be BellSouth's single point of contact for all services purchased pursuant to this Agreement. BellSouth shall have no contact with the customer except to the extent provided for herein. |
| 3.5 | BellSouth will continue to bill the customer for any services that the customer specifies it wishes to receive directly from BellSouth. BellSouth maintains the right to serve directly any customer within the service area of Clearwave Communications. BellSouth will continue to market directly its own Telecommunications products and services and in doing so may establish |

independent relationships with customers of Clearwave Communications. Neither Party shall interfere with the right of any person or entity to obtain service directly from the other Party.

- 3.5.1 BellSouth will accept a request from another CLEC for conversion of the customer's service from Clearwave Communications to such other CLEC. Upon completion of the conversion BellSouth will notify Clearwave Communications that such conversion has been completed.
- 3.5.2 When a customer of Clearwave Communications or BellSouth elects to change his/her carrier to the other Party, both Parties agree to release the customer's service to the other Party concurrent with the due date of the service order, which shall be established based on the standard interval for the customer's requested service as set forth in the BellSouth Product and Services Interval Guide.
- 3.5.3 BellSouth and Clearwave Communications will refrain from contacting an customer who has placed or whose selected carrier has placed on the customer's behalf an order to change the customer's service provider from BellSouth or Clearwave Communications to the other Party until such time that the order for service has been completed.
- 3.6 Current telephone numbers may normally be retained by the customer and are assigned to the service furnished. However, neither Party nor the customer has a property right to the telephone number or any other call number designation associated with services furnished by BellSouth, and no right to the continuance of service through any particular central office. BellSouth reserves the right to change such numbers, or the central office designation associated with such numbers, or both, whenever BellSouth deems it necessary to do so in the conduct of its business and in accordance with BellSouth practices and procedures on a nondiscriminatory basis.
- 3.7 Service is furnished subject to the condition that it will not be used for any unlawful purpose.
- 3.8 Service will be discontinued if any law enforcement agency advises that the service being used is in violation of the law.
- 3.9 BellSouth can refuse service when it has grounds to believe that service will be used in violation of the law.
- 3.10 If Clearwave Communications or its customers utilize a BellSouth resold Telecommunications Service in a manner other than that for which the service was originally intended as described in BellSouth's retail tariffs Clearwave Communications has the responsibility to notify BellSouth. BellSouth will only provision and maintain said service consistent with the terms and conditions of the tariff describing said service.
- 3.11 Facilities and/or equipment utilized by BellSouth to provide service to Clearwave Communications remain the property of BellSouth.
- 3.12 Service Ordering and Operations Support Systems (OSS)

| 3.12.1 | Clearwave Communications must order services through resale interfaces, i.e., the |
|--------|---|
| | Local Carrier Service Center (LCSC) and/or appropriate Complex Resale Support |
| | Group (CRSG) pursuant to this Agreement. Clearwave Communications may |
| | submit a Local Service Request (LSR) electronically as set forth in Attachment 6. |
| | Service orders will be in a standard format designated by BellSouth. |

- 3.12.2 BellSouth messaging services set forth in BellSouth's Messaging Service Re-Seller Information Package shall be made available for resale without the wholesale discount.
- 3.13 BellSouth's Inside Wire Maintenance Service Plan is available for resale at rates, terms and conditions as set forth by BellSouth and without the wholesale discount.
- 3.14 In the event Clearwave Communications acquires a customer whose service is provided pursuant to a BellSouth Special Assembly, BellSouth shall make available to Clearwave Communications that Special Assembly at the wholesale discount at Clearwave Communications's option. Clearwave Communications shall be responsible for all terms and conditions of such Special Assembly including but not limited to termination liability if applicable.
- 3.15 BellSouth shall provide 911/E911 for Clearwave Communications customers in the same manner that it is provided to BellSouth customers. BellSouth shall provide and validate Clearwave Communications customer information to the Public Safety Answering Point (PSAP). BellSouth shall use its service order process to update and maintain, on the same schedule that it uses for its customers, the Clearwave Communications customer information in the Automatic Location Identification/Data Management System (ALI/DMS) databases used to support 911/E911 services.
- 3.16 Pursuant to 47 C.F.R. § 51.617, BellSouth shall bill to Clearwave Communications, and Clearwave Communications shall pay, the End User Common Line (EUCL) charges identical to the EUCL charges BellSouth bills its customers.
- 4 BellSouth's Provision of Services to Clearwave Communications
- 4.1 Resale of BellSouth services shall be as follows:
- 4.1.1 The resale of Telecommunications Services shall be limited to users and uses conforming to the class of service restrictions.
- 4.1.2 Hotel and Hospital PBX services are the only Telecommunications Services available for resale to Hotel/Motel and Hospital customers, respectively. Similarly, Access Line Service for Customer Provided Coin Telephones is the only local service available for resale to Payphone Service Provider (PSP) customers. Shared Tenant Service customers can only be sold those local exchange access services available in BellSouth's GSST Section A23, Shared Tenant Service Section in the states of Florida, Georgia, North Carolina and South Carolina, and in A27 in the states of Alabama, Kentucky, Louisiana, Mississippi and Tennessee.

| 4.1.3 | BellSouth reserves the right to periodically audit services purchased by Clearwave Communications to establish authenticity of use. Such audit shall not occur more than once in a calendar year. Clearwave Communications shall make any and all records and data available to BellSouth or BellSouth's auditors on a reasonable basis. BellSouth shall bear the cost of said audit. Any information provided by Clearwave Communications for purposes of such audit shall be deemed Confidential Information pursuant to the General Terms and Conditions. |
|-------|--|
| 4.2 | Subject to Exhibit A hereto, resold services can only be used in the same manner as specified in BellSouth's Tariffs. Resold services are subject to the same terms and conditions as are specified for such services when furnished to an individual customer of BellSouth in the appropriate section of BellSouth's Tariffs. Specific tariff features (e.g., a usage allowance per month) shall not be aggregated across multiple resold services. |
| 4.3 | If Clearwave Communications cancels an order for resold services, any costs incurred by BellSouth in conjunction with provisioning of such order will be recovered in accordance with BellSouth's GSST and Private Line Services Tariffs. |
| 4.4 | Service Jointly Provisioned with an Independent Company or CLEC |
| 4.4.1 | BellSouth will in some instances provision resold services in accordance with BellSouth's GSST and Private Line Tariffs jointly with an Independent Company (ICO) or other CLEC. |
| 4.4.2 | When Clearwave Communications assumes responsibility for such service, all terms and conditions defined in the Tariff will apply for services provided within the BellSouth service area only. |
| 4.4.3 | Service terminating in an ICO or other CLEC area will be provisioned and billed by the ICO or other CLEC directly to Clearwave Communications. |
| 4.4.4 | Clearwave Communications must establish a billing arrangement with the ICO or other CLEC prior to assuming a customer account where such circumstances apply. |
| 4.4.5 | Specific guidelines regarding such services are available on the BellSouth Interconnection Web site. |
| 5. | Maintenance of Services |
| 5.1 | Services resold pursuant to this Attachment and BellSouth's GSST and Private Line Service Tariff and facilities and equipment provided by BellSouth shall be maintained by BellSouth. |
| 5.2 | Clearwave Communications or its customers may not rearrange, move, disconnect, remove or attempt to repair any facilities owned by BellSouth except with the written consent of BellSouth. |
| 5.3 | Clearwave Communications accepts responsibility to notify BellSouth of situations that arise that may result in a service problem. |

- 5.4 Clearwave Communications will contact the appropriate repair centers in accordance with procedures established by BellSouth.
- 5.5 For all repair requests, Clearwave Communications shall adhere to BellSouth's prescreening guidelines prior to referring the trouble to BellSouth.
- 5.6 BellSouth reserves the right to contact Clearwave Communications's customers, if deemed necessary, for maintenance purposes.

6. Discontinuance of Service

- 6.1 The procedures for discontinuing service to a customer are as follows:
- 6.1.1 BellSouth will deny service to Clearwave Communications's customer on behalf of, and at the request of, Clearwave Communications. Upon restoration of the customer's service, restoral charges will apply and will be the responsibility of Clearwave Communications.
- 6.1.2 At the request of Clearwave Communications, BellSouth will disconnect a Clearwave Communications customer.
- 6.1.3 All requests by Clearwave Communications for denial or disconnection of a customer for nonpayment must be in writing.
- 6.1.4 Clearwave Communications will be made solely responsible for notifying the customer of the proposed disconnection of the service.
- 6.1.5 BellSouth will continue to process calls made to the Annoyance Call Center and will advise Clearwave Communications when it is determined that annoyance calls are originated from one of its customer's locations. BellSouth shall be indemnified, defended and held harmless by Clearwave Communications and/or the customer against any claim, loss or damage arising from providing this information to Clearwave Communications. It is the responsibility of Clearwave Communications to take the corrective action necessary with its customer who make annoying calls. (Failure to do so will result in BellSouth's disconnecting the customer's service.)

7. White Pages Listings

- 7.1 BellSouth shall provide Clearwave Communications and its end users access to white pages directory listings under the following terms:
- 7.1.1 <u>Listings.</u> Clearwave Communications shall provide all new, changed and deleted listings on a timely basis and BellSouth or its agent will include Clearwave Communications residential and business customer listings in the appropriate White Pages (residential and business) or alphabetical directories in the geographic areas covered by this Agreement. Directory listings will make no distinction between Clearwave Communications and BellSouth customers. Clearwave Communications shall provide listing information in accordance with the procedures set forth in The BellSouth Business Rules for Local Ordering found at BellSouth's Interconnection Services Web site.
- 7.1.2 <u>Unlisted/Non-Published Customers.</u> Clearwave Communications will be required to provide to BellSouth the names, addresses and telephone numbers of all

| | Clearwave Communications customers who wish to be omitted from directories. Unlisted/Non-Published listings will be subject to the rates as set forth in BellSouth's GSST and shall not be subject to the wholesale discount. |
|-------|---|
| 7.1.3 | Inclusion of Clearwave Communications Customers in Directory Assistance Database. BellSouth will include and maintain Clearwave Communications customer listings in BellSouth's Directory Assistance databases. Clearwave Communications shall provide such Directory Assistance listings to BellSouth at no charge. |
| 7.1.4 | <u>Listing Information Confidentiality.</u> BellSouth will afford Clearwave Communications's directory listing information the same level of confidentiality that BellSouth affords its own directory listing information. |
| 7.1.5 | <u>Additional and Designer Listings.</u> Additional and designer listings will be offered by BellSouth at tariffed rates as set forth in BellSouth's GSST and shall not be subject to the wholesale discount. |
| 7.1.6 | <u>Rates.</u> So long as Clearwave Communications provides listing information to BellSouth as set forth in Section 7.1.2 above, BellSouth shall provide to Clearwave Communications one (1) basic White Pages directory listing per Clearwave Communications customer at no charge other than the manual service order charge or the electronic service order charge, as appropriate, as described in Attachment 6. |
| 7.2 | <u>Directories.</u> BellSouth or its agent shall make available White Pages directories to Clearwave Communications customer at no charge or as specified in a separate agreement between Clearwave Communications and BellSouth's agent. |
| 7.3 | Procedures for submitting Clearwave Communications Subscriber Listing Information (SLI) are found in The BellSouth Business Rules for Local Ordering found at BellSouth's Interconnection Services Web site. |
| 7.3.1 | Clearwave Communications authorizes BellSouth to release all Clearwave Communications SLI provided to BellSouth by Clearwave Communications to qualifying third parties pursuant to either a license agreement or BellSouth's Directory Publishers Database Service (DPDS) in BellSouth's GSST. Such Clearwave Communications SLI shall be intermingled with BellSouth's own customer listings and listings of any other CLEC that has authorized a similar release of SLI. |
| 7.3.2 | No compensation shall be paid to Clearwave Communications for BellSouth's receipt of Clearwave Communications's SLI, or for the subsequent release to third parties of such SLI. In addition, to the extent BellSouth incurs costs to modify its systems to enable the release of Clearwave Communications's SLI, or costs on an ongoing basis to administer the release of Clearwave Communications's SLI, Clearwave Communications shall pay to BellSouth its proportionate share of the reasonable costs associated therewith. At any time that costs may be incurred to administer the release of Clearwave Communications does not wish to pay its proportionate share of these reasonable costs, Clearwave Communications |

may instruct BellSouth that it does not wish to release its SLI to independent publishers, and Clearwave Communications shall amend this Agreement accordingly. Clearwave Communications will be liable for all costs incurred until the effective date of the amendment.

- 7.3.3 Neither BellSouth nor any agent shall be liable for the content or accuracy of any SLI provided by Clearwave Communications under this Agreement. Clearwave Communications shall indemnify, except to the extent caused by BellSouth's gross negligence or willful misconduct, hold harmless and defend BellSouth and its agents from and against any damages, losses, liabilities, demands, claims, suits, judgments, costs and expenses (including but not limited to reasonable attorneys' fees and expenses) arising from BellSouth's Tariff obligations or otherwise and resulting from or arising out of any third party's claim of inaccurate Clearwave Communications listings or use of the SLI provided pursuant to this Agreement. BellSouth may forward to Clearwave Communications any complaints received by BellSouth relating to the accuracy or quality of Clearwave Communications listings.
- 7.3.4 Listings and subsequent updates will be released consistent with BellSouth system changes and/or update scheduling requirements.

8. Operator Services (Operator Call Processing and Directory Assistance)

- 8.1 Operator Call Processing (OCP) provides: (1) operator handling for call completion (for example, collect, third number billing, and manual calling-card calls); (2) operator or automated assistance for billing after the customer has dialed the called number (for example, calling card calls); and (3) special services including but not limited to Busy Line Verification and Emergency Line Interrupt (ELI), Emergency Agency Call and operator-assisted Directory Assistance (DA).
- 8.2 Upon request for BellSouth OCP, BellSouth shall:
- 8.2.1 Process 0+ and 0- dialed local calls.
- 8.2.2 Process 0+ and 0- intraLATA toll calls.
- 8.2.3 Process calls that are billed to Clearwave Communications customer's calling card that can be validated by BellSouth.
- 8.2.4 Process person-to-person calls.
- 8.2.5 Process collect calls.
- 8.2.6 Provide the capability for callers to bill a third party and shall also process such calls.
- 8.2.7 Process station-to-station calls.
- 8.2.8 Process Busy Line Verify and ELI requests.
- 8.2.9 Process emergency call trace originated by PSAP.
- 8.2.10 Process operator-assisted DA calls.

- 8.2.11 Adhere to equal access requirements, providing Clearwave Communications local customer the same IXC access that BellSouth provides its own operator service (OS).
- 8.2.12 Exercise at least the same level of fraud control in providing OS to Clearwave Communications that BellSouth provides for its own OS.
- 8.2.13 Perform Billed Number Screening when handling Collect, Person-to-Person, and Billed-To-Third-Party calls.
- 8.2.14 Direct customer account and other similar inquiries to the customer service center designated by Clearwave Communications.
- 8.3 Upon Clearwave Communications's request BellSouth shall provide call records to Clearwave Communications in accordance with Optional Daily Usage File (ODUF) standards.
- 8.4 The interface requirements shall conform to the interface specifications for the platform used to provide OS as long as the interface conforms to industry standards.

8.5 DA Service

- 8.5.1 DA Service provides local and non-local customer telephone number listings with the option to complete the call at the caller's direction separate and distinct from local switching.
- 8.5.2 DA Service shall provide up to two (2) listing requests per call, if available and if requested by Clearwave Communications's customer. BellSouth shall provide caller-optional DA call completion service at rates set forth in BellSouth's GSST to one of the provided listings.
- 8.6 <u>DA Service Updates.</u> BellSouth shall update customer listings changes daily. These changes include:
- 8.6.1 New customer connections;
- 8.6.2 Customer disconnections;
- 8.6.3 Customer address changes; and
- 8.6.4 Non-listed and non-published numbers for use in emergencies.

9. Branding for Wholesale OCP and DA

- 9.1 BellSouth's branding feature provides a definable announcement to Clearwave Communications's customers using BellSouth's DA/OCP prior to placing such customers in queue or connecting them to an available operator or automated operator system. This feature allows Clearwave Communications to have its calls custom branded with Clearwave Communications's name on whose behalf BellSouth is providing DA and/or OCP. Rates for the branding features are set forth in Exhibit D.
- 9.2 BellSouth offers three (3) branding options to Clearwave Communications when ordering BellSouth's DA and OCP: BellSouth Branding, Unbranding and Custom Branding.

- 9.3 Clearwave Communications's order for Custom Branding is considered firm ten (10) business days after BellSouth's receipt of the order. Clearwave Communications may cancel its order more than ten (10) business days after BellSouth's receipt of the order. Clearwave Communications shall notify BellSouth in writing and shall pay all charges per the order. For branding and unbranding via Originating Line Number Screening (OLNS), Clearwave Communications must contact its Local Contract Manager to initiate the order via the OLNS Branding Order form.
- 9.4 <u>Branding via OLNS</u>
- 9.4.1 BellSouth Branding, Unbranding and Custom Branding are also available for DA, OCP or both via OLNS software. When utilizing this method of Unbranding or Custom Branding, Clearwave Communications shall not be required to purchase dedicated trunking.
- 9.4.2 BellSouth Branding is the default branding offering.
- 9.4.3 For BellSouth to provide Unbranding or Custom Branding via OLNS software for OCP or for DA, Clearwave Communications must have its OCN(s) and telephone numbers reside in BellSouth's Line Information Database (LIDB). To implement Unbranding and Custom Branding via OLNS software, Clearwave Communications must submit a manual order form which requires, among other things, Clearwave Communications's OCN and a forecast, pursuant to the appropriate BellSouth form provided, for the traffic volume anticipated for each BellSouth Traffic Operator Position System (TOPS) during the peak busy hour. Clearwave Communications shall provide updates to such forecast on a quarterly basis and at any time such forecasted traffic volumes are expected to change significantly. Upon Clearwave Communications's purchase of Unbranding or Custom Branding using OLNS software for any particular TOPS, all Clearwave Communications customers served by that TOPS will receive the Unbranded "no announcement" or the Custom Branded announcement.

10. LIDB

- 10.1 BellSouth LIDB stores current information on working telephone numbers and billing account numbers.
- 10.2 Where Clearwave Communications is purchasing Resale services BellSouth shall utilize BellSouth's service order generated from Clearwave Communications LSR's to populate LIDB with Clearwave Communications's customer information. BellSouth provides access to information in its LIDB, including Clearwave Communications customer information, to its LIDB customers via queries to LIDB.
- 10.2.1 When necessary for fraud control measures, BellSouth may perform additions, updates and deletions of Clearwave Communications data to the LIDB (e.g., calling card deactivation).
- 10.2.2 Clearwave Communications will not be charged a fee for LIDB storage services provided by BellSouth to Clearwave Communications pursuant to this Attachment.

- 10.3 <u>Responsibilities of the Parties</u>
- 10.3.1 BellSouth will administer the data provided by Clearwave Communications pursuant to this Agreement in the same manner as BellSouth administers its own data.
- 10.3.2 Clearwave Communications is responsible for completeness and accuracy of the data being provided to BellSouth.
- 10.3.3 BellSouth shall not be responsible to Clearwave Communications for any lost revenue which may result from BellSouth's administration of the LIDB pursuant to its established practices and procedures as they exist and as they may be changed by BellSouth in its sole discretion from time to time.

11. Revenue Accounting Office (RAO) Hosting

11.2 RAO Hosting is not required for resale in the BellSouth region.

12. Optional Daily Usage File (ODUF)

- 12.1 The ODUF Agreement with terms and conditions is included in this Attachment as Exhibit B. Rates for ODUF are as set forth in Exhibit D.
- 12.2 BellSouth will provide ODUF service upon written request.

13. Enhanced Optional Daily Usage File (EODUF)

- 13.1 The EODUF service Agreement with terms and conditions is included in this Attachment as Exhibit C. Rates for EODUF are as set forth in Exhibit D.
- 13.2 BellSouth will provide EODUF service upon written request.

Attachment 1 Page 15 Exhibit A

EXCLUSIONS AND LIMITATIONS ON SERVICES AVAILABLE FOR RESALE (Note 4)

| Type of Service | | AL | | FL | | GA | | KY | | LA | | MS | | NC | | SC | | TN | |
|---------------------|----------------------------------|-----------|-----------|---------|-------------|--------|-------------|---------|-------------|----------|-------------|-----------|------------|---------|-------------|----------|-----------|-----------|----------|
| | | Resale | Discount | Resale | Discount | Resale | Discount | Resale | Discount | Resale | Discount | Resale | Discount | Resale | Discount | Resale | Discount | Resale | Discount |
| | | | | | | | | | | | | | | | | | | | |
| | fathered es (Note 1) | Yes | Yes | Yes | Yes | Yes | Yes | Yes | Yes | Yes | Yes | Yes | Yes | Yes | Yes | Yes | Yes | Yes | Yes |
| | otions - > 90 Note 2&3) | Yes | Yes | Yes | Yes | Yes | Yes | Yes | Yes | Yes | Yes | Yes | Yes | Yes | Yes | Yes | Yes | Yes | Yes |
| - | otions - < 90 (Note 2 & 3) | Yes | No | Yes | No | Yes | No | Yes | No | Yes | No | Yes | No | Yes | No | Yes | No | Yes | No |
| 4 Lifelin Servic | ne/Link Up ees | Yes | Yes | Yes | Yes | Yes | Yes | Yes | Yes | Yes | Yes | Yes | Yes | Yes | Yes | Yes | Yes | Yes | Yes |
| 5 911/E | 911 Services | Yes | Yes | Yes | Yes | Yes | Yes | Yes | Yes | No | No | Yes | Yes | Yes | Yes | Yes | Yes | Yes | Yes |
| (Note | | Yes | Yes | Yes | Yes | Yes | Yes | No | No | No | No | Yes | Yes | Yes | Yes | No | No | Yes | Yes |
| 7 Memo | oryCall [®] Service | Yes | No | Yes | No | Yes | No | Yes | No | Yes | No | Yes | No | Yes | No | Yes | No | Yes | No |
| 8 Mobil | e Services | Yes | No | Yes | No | Yes | No | Yes | No | Yes | No | Yes | No | Yes | No | Yes | No | Yes | No |
| | al Subscriber Charges | Yes | No | Yes | No | Yes | No | Yes | No | Yes | No | Yes | No | Yes | No | Yes | No | Yes | No |
| 10 Nonre Charg | U | Yes | Yes | Yes | Yes | Yes | Yes | Yes | Yes | Yes | Yes | Yes | Yes | Yes | Yes | Yes | Yes | Yes | No |
| 11 EUCL | Charge | Yes | No | Yes | No | Yes | No | Yes | No | Yes | No | Yes | No | Yes | No | Yes | No | Yes | No |
| Acces | e Telephone s Svc(PTAS) | Yes | Yes | Yes | Yes | Yes | Yes | Yes | Yes | Yes | Yes | Yes | Yes | Yes | Yes | Yes | No | Yes | Yes |
| 13 Inside Servic | Wire Maint e Plan | Yes | No | Yes | No | Yes | No | Yes | No | Yes | No | Yes | No | Yes | No | Yes | No | Yes | No |
| | Applicable No | | | | | | | | | | | | | | | | | | |
| 1. | Grandfathered | | | | | | | | | | | | - | | | | | | |
| 2. | Where availabl Promotions sha | | | | | | | | | would h | ave qualif | ied for t | he promot | ion had | it been pro | ovided b | y BellSou | th direct | ly. |
| 3. | Promotions sha | | | | | | 11 | | | | | | | | | | | | |
| 4. | Some of BellSo | outh's lo | cal excha | nge and | toll Teleco | mmuni | cations Ser | vices a | re not avai | lable in | certain cer | ntral off | ices and a | reas. | | | | | |

Optional Daily Usage File

| 1. | Upon written request from Clearwave Communications, BellSouth will provide the ODUF service to Clearwave Communications pursuant to the terms and conditions set forth in this section. |
|----------|---|
| 2. | Clearwave Communications shall furnish all relevant information required by BellSouth for the provision of the ODUF. |
| 3. | The ODUF feed provides Clearwave Communications messages that were carried over the BellSouth network and processed by BellSouth for Clearwave Communications. |
| 4. | Charges for ODUF will appear on Clearwave Communications's monthly bills for the previous month's usage in arrears. The charges are as set forth in Exhibit D. |
| 5. | The ODUF feed will contain both rated and unrated messages. All messages will be in the standard Alliance for Telecommunications Industry Solutions (ATIS) Exchange Message Interface (EMI) record format. |
| 6. | ODUF Specifications |
| 6.1 | ODUF Message to be Transmitted |
| 6.1.1 | The following messages recorded by BellSouth will be transmitted to Clearwave Communications: |
| 6.1.1.1 | Message recording for per use/per activation type services (examples: Three Way Calling, Verify, Interrupt, Call Return, etc.); |
| 6.1.1.2 | Measured local calls; |
| 6.1.1.3 | Directory Assistance messages; |
| 6.1.1.4 | IntraLATA Toll; |
| 6.1.1.5 | WATS and 800 Service; |
| 6.1.1.6 | N11; |
| 6.1.1.7 | Information Service Provider Messages; |
| 6.1.1.8 | OS Messages; |
| 6.1.1.9 | OS Message Attempted Calls; |
| 6.1.1.10 | Credit/Cancel Records; and |
| 6.1.1.11 | Usage for Voice Mail Message Service. |
| 6.1.2 | Rated Incollects (messages BellSouth receives from other revenue accounting offices) appear on ODUF. Rated Incollects will be intermingled with BellSouth recorded rated and unrated usage. Rated Incollects will not be packed separately. |
| 6.1.3 | BellSouth will perform duplicate record checks on records processed to ODUF. Any duplicate messages detected will be deleted and not sent to Clearwave Communications. |

- 6.1.4 In the event that Clearwave Communications detects a duplicate on ODUF they receive from BellSouth, Clearwave Communications will drop the duplicate message and will not return the duplicate to BellSouth.
- 6.2 <u>ODUF Physical File Characteristics</u>
- 6.2.1 ODUF will be distributed to Clearwave Communications via Secure File Transfer Protocol (FTP). The ODUF feed will be a variable block format. The data on the ODUF feed will be in a non-compacted EMI format (one hundred seventy-five (175) byte format plus modules). It will be created on a daily basis Monday through Friday except holidays. Details such as dataset name and delivery schedule will be addressed during negotiations of the distribution medium. There will be a maximum of one (1) dataset per workday per OCN. If BellSouth determines the Secure FTP Mailbox is nearing capacity levels, BellSouth may move the customer to CONNECT:Direct file delivery.
- 6.2.2 If the customer is moved, CONNECT: Direct data circuits (private line or dial-up) will be required between BellSouth and Clearwave Communications for the purpose of data transmission. Where a dedicated line is required, Clearwave Communications will be responsible for ordering the circuit, overseeing its installation and coordinating the installation with BellSouth. Clearwave Communications will also be responsible for any charges associated with this line. Equipment required on the BellSouth end to attach the line to the mainframe computer and to transmit messages successfully on an ongoing basis will be negotiated on an individual case basis. Any costs incurred for such equipment will be Clearwave Communications's responsibility. Where a dial-up facility is required, dial circuits will be installed in the BellSouth data center by BellSouth and the associated charges assessed to Clearwave Communications. Additionally, all message toll charges associated with the use of the dial circuit by Clearwave Communications will be the responsibility of Clearwave Communications. Associated equipment on the BellSouth end, including a modem, will be negotiated on an individual case basis between the Parties. All equipment, including modems and software, that is required on Clearwave Communications's end for the purpose of data transmission will be the responsibility of Clearwave Communications.
- 6.2.3 If Clearwave Communications utilizes FTP for data file transmission, purchase of the FTP software will be the responsibility of Clearwave Communications.
- 6.3 ODUF Packing Specifications
- 6.3.1 The data will be packed using ATIS EMI records. A pack will contain a minimum of one (1) message record or a maximum of ninety-nine thousand nine hundred and ninety-nine (99,999) message records plus a pack header record and a pack trailer record. One transmission can contain a maximum of ninety-nine (99) packs and a minimum of one (1) pack.
- 6.3.2 The OCN, From RAO, and Invoice Number will control the invoice sequencing. The From RAO will be used to identify to Clearwave Communications which BellSouth RAO is sending the message. BellSouth and Clearwave

Communications will use the invoice sequencing to control data exchange. BellSouth will be notified of sequence failures identified by Clearwave Communications and resend the data as appropriate.

6.4 <u>ODUF Pack Rejection</u>

6.4.1 Clearwave Communications will notify BellSouth within one (1) business day of rejected packs (via the mutually agreed medium). Packs could be rejected because of pack sequencing discrepancies or a critical edit failure on the Pack Header or Pack Trailer records (e.g., out-of-balance condition on grand totals, invalid data populated). Standard ATIS EMI error codes will be used. Clearwave Communications will not be required to return the actual rejected data to BellSouth. Rejected packs will be corrected and retransmitted to Clearwave Communications by BellSouth.

6.5 <u>ODUF Control Data</u>

6.5.1 Clearwave Communications will send one confirmation record per pack that is received from BellSouth. This confirmation record will indicate Clearwave Communications's receipt of the pack and the acceptance or rejection of the pack. Pack Status Code(s) will be populated using standard ATIS EMI error codes for packs that were rejected by Clearwave Communications for reasons stated in the above section.

6.6 <u>ODUF Testing</u>

6.6.1 Upon request from Clearwave Communications, BellSouth shall send ODUF test files to Clearwave Communications. The Parties agree to review and discuss the ODUF file content and/or format. For testing of usage results, BellSouth shall request that Clearwave Communications set up a production (live) file. The live test may consist of Clearwave Communications's employees making test calls for the types of services Clearwave Communications requests on ODUF. These test calls are logged by Clearwave Communications, and the logs are provided to BellSouth. These logs will be used to verify the files. Testing will be completed within thirty (30) days from the date on which the initial test file was sent.

Enhanced Optional Daily Usage File

- 1. Upon written request from Clearwave Communications, BellSouth will provide the EODUF service to Clearwave Communications pursuant to the terms and conditions set forth in this section. EODUF will only be sent to existing ODUF subscribers who request the EODUF option.
- 2. Clearwave Communications shall furnish all relevant information required by BellSouth for the provision of the EODUF.
- 3. The EODUF will provide usage data for local calls originating from resold Flat Rate Business and Residential Lines.
- 4. Charges for EODUF will appear on Clearwave Communications's monthly bills for the previous month's usage in arrears. The charges are as set forth in Exhibit D.
- 5. All messages will be in the standard ATIS EMI record format.
- 6. Messages that error in the billing system of Clearwave Communications will be the responsibility of Clearwave Communications. If, however, Clearwave Communications should encounter significant volumes of errored messages that prevent processing by Clearwave Communications within its systems, BellSouth will work with Clearwave Communications to determine the source of the errors and the appropriate resolution.
- 7. <u>EODUF Specifications</u>
- 7.1 EODUF Usage To Be Transmitted
- 7.1.1 The following messages recorded by BellSouth will be transmitted to Clearwave Communications:
- 7.1.1.1 Customer usage data for flat rated local calls originating from Clearwave Communications's customer lines (1FB or 1FR). The EODUF record for flat rate messages will include:
- 7.1.1.1.1 Date of Call
- 7.1.1.1.2 From Number
- 7.1.1.1.3 To Number
- 7.1.1.1.4 Connect Time
- 7.1.1.1.5 Conversation Time
- 7.1.1.1.6 Method of Recording
- 7.1.1.1.7 From RAO
- 7.1.1.1.8 Rate Class
- 7.1.1.1.9 Message Type

7.1.1.1.10 Billing Indicators

7.1.1.1.11 Bill to Number

- 7.1.2 BellSouth will perform duplicate record checks on EODUF records processed to ODUF. Any duplicate messages detected will be deleted and not sent to Clearwave Communications.
- 7.1.3 In the event that Clearwave Communications detects a duplicate on EODUF they receive from BellSouth, Clearwave Communications will drop the duplicate message and will not return the duplicate to BellSouth.

7.2 <u>EODUF Physical File Characteristics</u>

- 7.2.1 EODUF feed will be distributed to Clearwave Communications via FTP. The EODUF messages will be intermingled among Clearwave Communications's ODUF messages. The EODUF will be a variable block format. The data on the EODUF will be in a non-compacted EMI format (one hundred seventy-five (175) byte format plus modules). It will be created on a daily basis Monday through Friday except holiday. If BellSouth determines the Secure FTP mailbox is nearing capacity levels, BellSouth may move the customer to CONNECT:Direct file delivery.
- 7.2.2 Data circuits (private line or dial-up) may be required between BellSouth and Clearwave Communications for the purpose of data transmission. Where a dedicated line is required, Clearwave Communications will be responsible for ordering the circuit, overseeing its installation and coordinating the installation with BellSouth. Clearwave Communications will also be responsible for any charges associated with this line. Equipment required on the BellSouth end to attach the line to the mainframe computer and to transmit successfully ongoing will be negotiated on an individual case basis. Where a dial-up facility is required, dial circuits will be installed in the BellSouth data center by BellSouth and the associated charges assessed to Clearwave Communications. Additionally, all message toll charges associated with the use of the dial circuit by Clearwave Communications will be the responsibility of Clearwave Communications. Associated equipment on the BellSouth end, including a modem, will be negotiated on an individual case basis between the Parties. All equipment, including modems and software, that is required on Clearwave Communications's end for the purpose of data transmission will be the responsibility of Clearwave Communications.
- 7.2.3 If Clearwave Communications utilizes FTP for data file transmission, purchase of the FTP software will be the responsibility of Clearwave Communications.
- 7.3 EODUF Packing Specifications
- 7.3.1 The data will be packed using ATIS EMI records. A pack will contain a minimum of one (1) message record or a maximum of ninety-nine thousand nine hundred and ninety-nine (99,999) message records plus a pack header record and a pack trailer record. One transmission can contain a maximum of ninety-nine (99) packs and a minimum of one (1) pack.

7.3.2 The OCN, From RAO, and Invoice Number will control the invoice sequencing. The From RAO will be used to identify to Clearwave Communications which BellSouth RAO is sending the message. BellSouth and Clearwave Communications will use the invoice sequencing to control data exchange. BellSouth will be notified of sequence failures identified by Clearwave Communications and resend the data as appropriate.

| RESALE DI | SCOUNTS & RATES - Kentucky | | | | | | | | | | | | Attachment: | 1 Exh D | | |
|------------|---|---------|----------|---------------------|----------------|------------------|-----------------|----------------|---------------|----------------|------------|--------------|--------------|--------------|---------------|---------------|
| | | | | | | | | | | | Svc Order | Svc Order | Incremental | Incremental | Incremental | Incremental |
| | | | | | | | | | | | Submitted | | | Charge - | Charge - | Charge - |
| | | Interi | | | | | | | | | Elec | | | | | |
| CATEGORY | RATE ELEMENTS | | Zone | BCS | USOC | | | RATES(\$) | | | per LSR | - | Order vs. | Order vs. | Order vs. | Order vs. |
| | | | | | | | | - (1) | | | per Lon | perLok | Electronic- | Electronic- | Electronic- | Electronic- |
| | | | | | | | | | | | | | | Add'l | | |
| | | | | | | | | | | | | | 1st | Add I | Disc 1st | Disc Add'l |
| | | | | | | Rec | Nonrec | urring | Nonrecurring | g Disconnect | | • | OSS | Rates(\$) | | |
| | | | | | | Rec | First | Add'l | First | Add'l | SOMEC | SOMAN | SOMAN | SOMAN | SOMAN | SOMAN |
| | | | | | | | | | | | | | | | | |
| APPLICABLE | | | | | | | | | | | | | | | | |
| | Residence % | | | | | 16.79 | | | | | | | | | | |
| | Business % | | | | | 15.54 | | | | | | | | | | |
| | CSAs % | | | | | 15.54 | | | | | | | | | | |
| | SUPPORT SYSTEMS (OSS) - "REGIONAL RATES" | | | | | | | | | | | | | | | |
| | (1) CLEC should contact its contract negotiator if it prefers th | | | | | | | | | | | | | | | |
| elect e | ither the state specific Commission ordered rates for the servi | ce orde | ering ch | narges, or CLEC may | y elect the re | gional service o | ordering charge | e, however, Cl | EC can not ob | tain a mixture | of the two | regardless i | f CLEC has a | interconnect | on contract e | stablished in |
| | OSS - Electronic Service Order Charge, Per Local Service | | | | | | | | | | | | | | | |
| | Request (LSR) - Resale Only | | | | SOMEC | | 3.50 | 0.00 | 3.50 | 0.00 | | | | | | |
| | OSS - Manual Service Order Charge, Per Local Service Request | | | | | | | | | | | | | | | |
| | (LSR) - Resale Only | | | | SOMAN | | 19.99 | 0.00 | 19.99 | 0.00 | | | | | | |
| ODUF/EODUF | | | _ | | | | | | | | | | | | | |
| OPTIC | | | _ | | | | | | | | | | | | | |
| | ODUF: Recording, per message | | | | | 0.0000136 | | | | | | | | | | |
| | ODUF: Message Processing, per message | | | | | 0.002506 | | | | | | | | | | |
| | ODUF: Message Processing, per Magnetic Tape provisioned | | _ | | | 35.90 | | | | | | | | | | |
| | ODUF: Data Transmission (CONNECT:DIRECT), per message | | _ | | | 0.00010372 | | | | | | | | | | |
| ENHA | NCED OPTIONAL DAILY USAGE FILE (EODUF) | | | | | | | | | | | | | | | |
| | EODUF: Message Processing, per message | | | | | 0.235889 | | | | | | | | | | |
| DIRECTORY | SSISTANCE CUSTOM BRANDING ANNOUNCEMENT via OLNS | SOFIN | WARE | | | | | | | | | | | | | |
| | Recording of DA Custom Branded Announcement | | | | | | 3,000.00 | 3,000.00 | | | | | | | | |
| | Loading of DA Custom Branded Anouncement per Switch per OCN | | | | | | 1,170.00 | 1,170.00 | | | | | | | | |
| | SSISTANCE UNBRANDING via OLNS SOFTWARE | | - | | | | 1,170.00 | 1,170.00 | | | | | | | | |
| DIRECTORTA | Loading of DA per OCN (1 OCN per Order) | | | | | | 420.00 | 420.00 | | | | | | | | |
| | Loading of DA per OCN (1 OCN per Order) | | | | | | 420.00 | 420.00 | | | | | | | | |
| | SSISTANCE CUSTOM BRANDING ANNOUNCEMENT via OLNS | COETV | | | | | 16.00 | 16.00 | | | | | | | | |
| UPERATUR A | Recording of Custom Branded OA Announcement | 30FTV | | | | | 7.000.00 | 7,000.00 | | | | | | | | |
| | Loading of Custom Branded OA Announcement per shelf/NAV | | - | | + | | 7,000.00 | 7,000.00 | | | | | | | | |
| | per OCN | | | | | | 500.00 | 500.00 | | | | | | | | |
| | | | | | 1 | | 500.00 | 500.00 | | | | | | | | |
| | I oading of OA Custom Branded Announcement per Switch per | | | | | | | | | | | | | | | |
| | Loading of OA Custom Branded Announcement per Switch per OCN | | | | | | 1 170 00 | 1 170 00 | | | | | | | | |
| OPERATOR A | Loading of OA Custom Branded Announcement per Switch per OCN SSISTANCE UNBRANDING via OLNS SOFTWARE | | - | | | | 1,170.00 | 1,170.00 | | | | | | | | |

Attachment 2

Network Elements and Other Services

TABLE OF CONTENTS

| 1 | INTRODUCTION | |
|------|--|-----------|
| 2 | LOOPS | 8 |
| 3 | LINE SPLITTING | |
| 4 | LOCAL SWITCHING | |
| 5 | UNBUNDLED NETWORK ELEMENT COMBINATIONS | 41 |
| 6 | DEDICATED TRANSPORT AND DARK FIBER TRANSPORT | |
| 7 | CALL RELATED DATABASES AND SIGNALING | |
| 8 | AUTOMATIC LOCATION IDENTIFICATION/DATA MANAGEMENT SYSTEM | 67 |
| 9 | WHITE PAGE LISTINGS | 70 |
| Rat | es | Exhibit A |
| Rat | es | Exhibit B |
| Init | ial Wire Center List | Exhibit C |

ACCESS TO NETWORK ELEMENTS AND OTHER SERVICES

1 Introduction

- 1.1 This Attachment sets forth rates, terms and conditions for unbundled network elements (Network Elements) and combinations of Network Elements (Combinations) that BellSouth offers to Clearwave Communications for Clearwave Communications's provision of Telecommunications Services in accordance with its obligations under Section 251(c)(3) of the Act. Additionally, this Attachment sets forth the rates, terms and conditions for other facilities and services BellSouth makes available to Clearwave Communications (Other Services). Additionally, the provision of a particular Network Element or Other Service may require Clearwave Communications to purchase other Network Elements or services. In the event of a conflict between this Attachment and any other section or provision of this Agreement, the provisions of this Attachment shall control.
- 1.2 The rates for each Network Element, Combinations and Other Services are set forth in Exhibits A and B. If no rate is identified in this Agreement, the rate will be as set forth in the applicable BellSouth tariff or as negotiated by the Parties upon request by either Party. If Clearwave Communications purchases service(s) from a tariff, all terms and conditions and rates as set forth in such tariff shall apply. A one-month minimum billing period shall apply to all Network Elements, Combinations and Other Services.
- 1.3 Clearwave Communications may purchase and use Network Elements and Other Services from BellSouth in accordance with 47 C.F.R § 51.309.
- 1.4 The Parties shall comply with the requirements as set forth in the technical references within this Attachment 2.
- 1.5 Clearwave Communications shall not obtain a Network Element for the exclusive provision of mobile wireless services or interexchange services.
- 1.6 <u>Conversion of Wholesale Services to Network Elements or Network Elements to</u> <u>Wholesale Services.</u> Upon request, BellSouth shall convert a wholesale service, or group of wholesale services, to the equivalent Network Element or Combination that is available to Clearwave Communications pursuant to Section 251 of the Act and under this Agreement or convert a Network Element or Combination that is available to Clearwave Communications pursuant to Section 251 of the Act and under this Agreement to an equivalent wholesale service or group of wholesale services offered by BellSouth (collectively "Conversion"). BellSouth shall charge the applicable nonrecurring switch-as-is rates for Conversions to specific Network Elements or Combinations found in Exhibit A. BellSouth shall also charge the same nonrecurring switch-as-is rates when converting from Network Elements or Combinations. Any rate change resulting from the Conversion will be effective as

of the next billing cycle following BellSouth's receipt of a complete and accurate Conversion request from Clearwave Communications. A Conversion shall be considered termination for purposes of any volume and/or term commitments and/or grandfathered status between Clearwave Communications and BellSouth. Any change from a wholesale service/group of wholesale services to a Network Element/Combination, or from a Network Element/Combination to a wholesale service/group of wholesale services, that requires a physical rearrangement will not be considered to be a Conversion for purposes of this Agreement. BellSouth will not require physical rearrangements if the Conversion can be completed through record changes only. Orders for Conversions will be handled in accordance with the guidelines set forth in the Ordering Guidelines and Processes and CLEC Information Packages as referenced in Sections 1.13.1 and 1.13.2 below.

1.7 Except to the extent expressly provided otherwise in this Attachment, Clearwave Communications may not maintain unbundled network elements or combinations of unbundled network elements, that are no longer offered pursuant to this Agreement (collectively "Arrangements"). In the event BellSouth determines that Clearwave Communications has in place any Arrangements after the Effective Date of this Agreement, BellSouth will provide Clearwave Communications with thirty (30) days written notice to disconnect or convert such Arrangements. If Clearwave Communications fails to submit orders to disconnect or convert such Arrangements within such thirty (30) day period, BellSouth will transition such circuits to the equivalent tariffed BellSouth service(s). Those circuits identified and transitioned by BellSouth pursuant to this Section 1.7 shall be subject to all applicable disconnect charges as set forth in this Agreement and the full nonrecurring charges for installation of the equivalent tariffed BellSouth service as set forth in BellSouth's tariffs. The applicable recurring tariff charge shall apply to each circuit as of the Effective Date of this Agreement.

1.8 The Parties agree that for purposes of this Agreement, the list attached hereto as Exhibit C designates those wire centers that, as of March 10, 2005, meet the FCC's established criteria for non-impairment and constitutes BellSouth's list of non-impaired wire centers where certain high capacity (DS1 and above) Loops and high capacity Dedicated Transport are no longer available as Network Elements. This list of non-impaired wire centers shall be subject to modification and/or the addition of wire centers without amendment provided the changes are compliant with the FCC's non-impairment criteria. Notification of such modification and/or addition of wire centers shall be via BellSouth's Web site. Upon the Effective Date of this Agreement, Clearwave Communications will not place any new orders for high capacity Dedicated Transport or high capacity Loops in those wire centers listed in Exhibit C as modified from time to time as provided for above. In all other wire centers, prior to submitting an order pursuant to this Agreement for high capacity Dedicated Transport or high capacity Loops, Clearwave Communications shall undertake a reasonably diligent inquiry to determine whether Clearwave Communications is entitled to unbundled access to such

Network Elements in accordance with the terms of this Agreement. By submitting any such order, Clearwave Communications self-certifies that to the best of Clearwave Communications's knowledge, the high capacity Dedicated Transport or high capacity Loop requested is available as a Network Element pursuant to this Agreement. Upon receiving such order, BellSouth shall process the request in reliance upon Clearwave Communications's self-certification. To the extent BellSouth believes that such request does not comply with the terms of this Agreement, BellSouth shall seek dispute resolution in accordance with the General Terms and Conditions of this Agreement. In the event such dispute is resolved in BellSouth's favor, BellSouth shall bill Clearwave Communications the difference between the rates for such circuits pursuant to this Agreement and the applicable nonrecurring and recurring charges for the equivalent tariffed service from the date of installation to the date the circuit is transitioned to the equivalent tariffed service. Within thirty (30) days following a decision finding in BellSouth's favor, Clearwave Communications shall submit a spreadsheet identifying those noncompliant circuits to be transitioned to tariffed services or disconnected.

1.8.1 In the event that (1) BellSouth designated a wire center as non-impaired as set forth in Exhibit C or as set forth in a subsequent notification via BellSouth's Web site; (2) as a result of such designation, Clearwave Communications converted high capacity Dedicated Transport or high capacity Loops to other services or ordered new services as services other than high capacity Dedicated Transport or high capacity Loop UNEs subsequent to March 10, 2005; (3) Clearwave Communications otherwise would have been entitled to high capacity Dedicated Transport or high capacity Loops in such wire center at the time such alternative services were provisioned, and (4) BellSouth acknowledges, or a state or federal regulatory body with authority determines, that, at the time BellSouth designated such wire center as non-impaired, such wire center did not meet the FCC's nonimpairment criteria, then upon request of Clearwave Communications consistent with the applicable ordering processes as reflected in the Guides located on BellSouth's Web site no later than sixty (60) days after BellSouth acknowledges or the state or federal regulatory body issues an order making such a finding, BellSouth shall transition to high capacity Dedicated Transport or high capacity Loops, as appropriate, any alternative services in such wire center that were established after such wire center was designated as non-impaired. In such instances, BellSouth shall refund to Clearwave Communications the difference between the rate paid by Clearwave Communications for such services and the applicable rates set forth herein for high capacity Dedicated Transport or high capacity Loops, including but not limited to any charges associated with the Conversion (as defined in Section 1.6 above) from high capacity Dedicated Transport or high capacity Loops to other wholesale services, if applicable, for the period from the later of June 1, 2005, or the date the circuit became a wholesale service to the date the circuit is transitioned to high capacity Dedicated Transport or high capacity Loop as described in this Section. Similarly, in the event that Clearwave Communications has placed orders for high capacity Dedicated

Transport or high capacity Loops on or after March 11, 2005, and Clearwave Communications acknowledges, or a state or federal regulatory body with authority determines, that the wire center(s) in or between which such high capacity Dedicated Transport or high capacity Loops were ordered are non-impaired with respect to such high capacity Dedicated Transport or high capacity Loops, then no later than sixty (60) days after such acknowledgement or finding, Clearwave Communications shall transition such high capacity Dedicated Transport or high capacity Loops to alternative wholesale services. In such instances, Clearwave Communications shall compensate Bellsouth for the difference between the recurring and nonrecurring rates paid by Clearwave Communications for the high capacity Dedicated Transport or high capacity Loops and the applicable BellSouth tariff rate to which Clearwave Communications would have been entitled if Clearwave Communications had purchased such circuits from BellSouth's tariffs, including but not limited to any charges associated with converting such high capacity Dedicated Transport or high capacity Loops to wholesale services.

1.9 Clearwave Communications may utilize Network Elements and Other Services to provide services in accordance with this Agreement, as long as such services are consistent with industry standards and applicable BellSouth Technical References.

1.10 BellSouth will perform Routine Network Modifications (RNM) in accordance with FCC 47 C.F.R. § 51.319 (a)(7) and (e)(4) for Loops and Dedicated Transport provided under this Attachment. If BellSouth has anticipated such RNM and performs them during normal operations and has recovered the costs for performing such modifications through the rates set forth in Exhibit A, then BellSouth shall perform such RNM at no additional charge. RNM shall be performed within the intervals established for the Network Element and subject to the performance measurements and associated remedies set forth in Attachment 9 of this Agreement to the extent such RNM were anticipated in the setting of such intervals. If BellSouth has not anticipated a requested network modification as being a RNM and has not recovered the costs of such RNM in the rates set forth in Exhibit A, then such request will be handled as a project on an individual case basis. BellSouth will provide a price quote for the request and, upon receipt of payment from Clearwave Communications, BellSouth shall perform the RNM.

1.11 <u>Commingling of Services</u>

1.11.1 Commingling means the connecting, attaching, or otherwise linking of a Network Element, or a Combination, to one or more Telecommunications Services or facilities that Clearwave Communications has obtained at wholesale from BellSouth, or the combining of a Network Element or Combination with one or more such wholesale Telecommunications Services or facilities. Clearwave Communications must comply with all rates, terms or conditions applicable to such wholesale Telecommunications Services or facilities.

- 1.11.2 Subject to the limitations set forth elsewhere in this Attachment, BellSouth shall not deny access to a Network Element or a Combination on the grounds that one or more of the elements: (1) is connected to, attached to, linked to, or combined with such a facility or service obtained from BellSouth; or (2) shares part of BellSouth's network with access services or inputs for mobile wireless services and/or interexchange services.
- 1.11.3 Unless otherwise agreed to by the Parties, the Network Element portion of a commingled circuit will be billed at the rates set forth in Exhibit A and the remainder of the circuit or service will be billed in accordance with BellSouth's tariffed rates or rates set forth in a separate agreement between the Parties.
- 1.11.4 When multiplexing equipment is attached to a commingled circuit, the multiplexing equipment will be billed from the same agreement or tariff as the higher bandwidth circuit. Central Office Channel Interfaces (COCI) will be billed from the same agreement or tariff as the lower bandwidth circuit.
- 1.11.5 Notwithstanding any other provision of this Agreement, BellSouth shall not be obligated to commingle or combine Network Elements or Combinations with any service, network element or other offering that it is obligated to make available only pursuant to Section 271 of the Act.
- 1.12 Terms and conditions for order cancellation charges and Service Date Advancement Charges will apply in accordance with Attachment 6 and are incorporated herein by this reference. The charges shall be as set forth in Exhibit A.
- 1.13 Ordering Guidelines and Processes
- 1.13.1 For information regarding Ordering Guidelines and Processes for various Network Elements, Combinations and Other Services, Clearwave Communications should refer to the "Guides" section of the BellSouth Interconnection Web site.
- 1.13.2 Additional information may also be found in the individual CLEC Information Packages located at the "CLEC UNE Products" on BellSouth's Interconnection Web site at: www.interconnection.bellsouth.com/guides/html/unes.html.
- 1.13.3 The provisioning of Network Elements, Combinations and Other Services to Clearwave Communications's Collocation Space will require cross-connections within the central office to connect the Network Element, Combinations or Other Services to the demarcation point associated with Clearwave Communications's Collocation Space. These cross-connects are separate components that are not considered a part of the Network Element, Combinations or Other Services and, thus, have a separate charge pursuant to this Agreement.
- 1.13.4 <u>Testing/Trouble Reporting.</u>

- 1.13.4.1 Clearwave Communications will be responsible for testing and isolating troubles on Network Elements. Clearwave Communications must test and isolate trouble to the BellSouth network before reporting the trouble to the UNE Customer Wholesale Interconnection Network Services (CWINS) Center. Upon request from BellSouth at the time of the trouble report, Clearwave Communications will be required to provide the results of the Clearwave Communications test which indicate a problem on the BellSouth network.
- 1.13.4.2 Once Clearwave Communications has isolated a trouble to the BellSouth network, and has issued a trouble report to BellSouth, BellSouth will take the actions necessary to repair the Network Element when trouble is found. BellSouth will repair its network facilities to its wholesale customers in the same time frames that BellSouth repairs similar services to its retail End Users.
- 1.13.4.3 If Clearwave Communications reports a trouble on a BellSouth Network Element and no trouble is found in BellSouth's network, BellSouth will charge Clearwave Communications a Maintenance of Service Charge for any dispatching and testing (both inside and outside the CO) required by BellSouth in order to confirm the Network Element's working status. BellSouth will assess the applicable Maintenance of Service rates from BellSouth's FCC No.1 Tariff, Section 13.3.1.
- 1.13.4.4 In the event BellSouth must dispatch to the End User's location more than once due to incorrect or incomplete information provided by Clearwave Communications (e.g., incomplete address, incorrect contact name/number, etc.), BellSouth will bill Clearwave Communications for each additional dispatch required to repair the Network Element due to the incorrect/incomplete information provided. BellSouth will assess the applicable Maintenance of Service rates from BellSouth's FCC No.1 Tariff, Section 13.3.1.

2 Loops

2.1 <u>General.</u> The local loop Network Element is defined as a transmission facility that BellSouth provides pursuant to this Attachment between a distribution frame (or its equivalent) in BellSouth's central office and the loop demarcation point at an End User premises (Loop). Facilities that do not terminate at a demarcation point at an End User premises, including, by way of example, but not limited to, facilities that terminate to another carrier's switch or premises, a cell site, Mobile Switching Center or base station, do not constitute local Loops. The Loop Network Element includes all features, functions, and capabilities of the transmission facilities, including the network interface device, and attached electronics (except those used for the provision of advanced services, such as Digital Subscriber Line Access Multiplexers (DSLAMs)), optronics and intermediate devices (including repeaters and load coils) used to establish the transmission path to the End User's premises, including inside wire owned or controlled by BellSouth. Clearwave Communications shall purchase the entire bandwidth of the Loop and, except as required herein or as otherwise agreed to by the Parties, BellSouth shall not subdivide the frequency of the Loop.

- 2.1.1 The Loop does not include any packet switched features, functions or capabilities.
- 2.1.2 Fiber to the Home (FTTH) loops are local loops consisting entirely of fiber optic cable, whether dark or lit, serving an End User's premises or, in the case of predominantly residential multiple dwelling units (MDUs), a fiber optic cable, whether dark or lit, that extends to the MDU minimum point of entry (MPOE). Fiber to the Curb (FTTC) loops are local loops consisting of fiber optic cable connecting to a copper distribution plant that is not more than five hundred (500) feet from the End User's premises or, in the case of predominantly residential MDUs, not more than five hundred (500) feet from the MDU's MPOE. The fiber optic cable in a FTTC loop must connect to a copper distribution plant at a serving area interface from which every other copper distribution subloop also is not more than five hundred (500) feet from the respective End User's premises.
- 2.1.2.1 In new build (Greenfield) areas, where BellSouth has only deployed FTTH/FTTC facilities, BellSouth is under no obligation to provide Loops. FTTH facilities include fiber loops deployed to the MPOE of a MDU that is predominantly residential regardless of the ownership of the inside wiring from the MPOE to each End User in the MDU.
- 2.1.2.2 In FTTH/FTTC overbuild situations where BellSouth also has copper Loops, BellSouth will make those copper Loops available to Clearwave Communications on an unbundled basis, until such time as BellSouth chooses to retire those copper Loops using the FCC's network disclosure requirements. In these cases, BellSouth will offer a sixty-four (64) kilobits per second (kbps) second voice grade channel over its FTTH/FTTC facilities.
- 2.1.2.3 Furthermore, in FTTH/FTTC overbuild areas where BellSouth has not yet retired copper facilities, BellSouth is not obligated to ensure that such copper Loops in that area are capable of transmitting signals prior to receiving a request for access to such Loops by Clearwave Communications. If a request is received by BellSouth for a copper Loop, and the copper facilities have not yet been retired, BellSouth will restore the copper Loop to serviceable condition if technically feasible. In these instances of Loop orders in an FTTH/FTTC overbuild area, BellSouth's standard Loop provisioning interval will not apply, and the order will be handled on a project basis by which the Parties will negotiate the applicable provisioning interval
- 2.1.3 A hybrid Loop is a local Loop, composed of both fiber optic cable, usually in the feeder plant, and copper twisted wire or cable, usually in the distribution plant. BellSouth shall provide Clearwave Communications with nondiscriminatory access to the time division multiplexing features, functions and capabilities of such hybrid Loop, on an unbundled basis to establish a complete transmission path between BellSouth's central office and an End User's premises.

- 2.1.4 <u>Transition for DS1 and DS3 Loops</u>
- 2.1.4.1 For purposes of this Section 2, the Transition Period for the Embedded Base of DS1 and DS3 Loops and for the Excess DS1 and DS3 Loops (defined in 2.1.4.3) is the twelve (12) month period beginning March 11, 2005 and ending March 10, 2006.
- 2.1.4.2 For purposes of this Section 2, Embedded Base means DS1 and DS3 Loops that were in service for Clearwave Communications as of March 10, 2005 in those wire centers that, as of such date, met the criteria set forth in Sections 2.1.4.5.1 or 2.1.4.5.2 below. Subsequent disconnects or loss of End Users shall be removed from the Embedded Base.
- 2.1.4.3 Excess DS1 and DS3 Loops are those Clearwave Communications DS1 and DS3 Loops in service as of March 10, 2005, in excess of the caps set forth in Sections 2.3.6.2 and 2.3.12 below, respectively. Subsequent disconnects or loss of End Users shall be removed from Excess DS1 and DS3 Loops.
- 2.1.4.4 For purposes of this Section 2, a Business Line is defined in 47 C.F.R. § 51.5.
- 2.1.4.5 Notwithstanding anything to the contrary in this Agreement, and except as set forth in Section 2.1.4.12 below, BellSouth shall make available DS1 and DS3 Loops as described in this Section 2.1.4 only for Clearwave Communications's Embedded Base during the Transition Period:
- 2.1.4.5.1 DS1 Loops at any location within the service area of a wire center containing 60,000 or more Business Lines and four (4) or more fiber-based collocators.
- 2.1.4.5.2 DS3 Loops at any location within the service area of a wire center containing 38,000 or more Business Lines and four (4) or more fiber-based collocators.
- 2.1.4.6 A list of wire centers meeting the criteria set forth in Sections 2.1.4.5.1 and 2.1.4.5.2 above as of March 10, 2005 (Initial Wire Center List), is as set forth in Exhibit C or as set forth in a subsequent notification via BellSouth's web site.
- 2.1.4.7 Notwithstanding the Effective Date of this Agreement, during the Transition Period, the rates for Clearwave Communications's Embedded Base of DS1 and DS3 Loops and Clearwave Communications's Excess DS1 and DS3 Loops described in this Section 2.1.4 shall be as set forth in Exhibit B.
- 2.1.4.8 The Transition Period shall apply only to (1) Clearwave Communications's Embedded Base and (2) Clearwave Communications's Excess DS1 and DS3 Loops. Clearwave Communications shall not add new DS1 or DS3 loops as described in this Section 2.1.4 pursuant to this Agreement for those wire centers that are designated as non-impaired.

- 2.1.4.9 Once a wire center exceeds both of the thresholds set forth in Section 2.1.4.5.1 above, no future DS1 Loop unbundling will be required in that wire center.
- 2.1.4.10 Once a wire center exceeds both of the thresholds set forth in Section 2.1.4.5.2 above, no future DS3 Loop unbundling will be required in that wire center.
- 2.1.4.11 No later than December 9, 2005 Clearwave Communications shall submit spreadsheet(s) identifying all of the Embedded Base of circuits and Excess DS1 and DS3 Loops to be either disconnected or converted to other BellSouth services pursuant to Section 1.6 above. The Parties shall negotiate a project schedule for the Conversion of the Embedded Base and Excess DS1 and DS3 Loops.
- 2.1.4.11.1 If Clearwave Communications fails to submit the spreadsheet(s) specified in Section 2.1.4.11 above for all of its Embedded Base and Excess DS1 and DS3 Loops prior to December 9, 2005, BellSouth will identify Clearwave Communications's remaining Embedded Base and Excess DS1 and DS3 Loops, if any, and will transition such circuits to the equivalent tariffed BellSouth service(s). Those circuits identified and transitioned by BellSouth pursuant to this Section 2.1.4.11.1 shall be subject to all applicable disconnect charges as set forth in this Agreement and the full nonrecurring charges for installation of the equivalent tariffed BellSouth service as set forth in BellSouth's tariffs.
- 2.1.4.11.2 For Embedded Base circuits and Excess DS1 and DS3 Loops converted pursuant to Section 2.1.4.11 above or transitioned pursuant to Section 2.1.4.11.1 above, the applicable recurring tariff charge shall apply to each circuit as of the earlier of the date each circuit is converted or transitioned, as applicable, or March 11, 2006.
- 2.1.4.12 <u>Modifications and Updates to the Wire Center List and Subsequent Transition</u> <u>Periods</u>
- 2.1.4.12.1 In the event BellSouth identifies additional wire centers that meet the criteria set forth in Section 2.1.4.5 above, but that were not included in the Initial Wire Center List, BellSouth shall include such additional wire centers in a carrier notification letter (CNL). Each such list of additional wire centers shall be considered a "Subsequent Wire Center List".
- 2.1.4.12.2 Effective ten (10) business days after the date of a BellSouth CNL providing a Subsequent Wire Center List, BellSouth shall not be required to unbundle DS1 and/or DS3 Loops, as applicable, in such additional wire center(s).
- 2.1.4.12.3 For purposes of Section 2.1.4.12 above, BellSouth shall make available DS1 and DS3 Loops that were in service for Clearwave Communications in a wire center on the Subsequent Wire Center List as of the tenth (10th) business day after the date of BellSouth's CNL identifying the Subsequent Wire Center List (Subsequent Embedded Base) until ninety (90) days after the tenth (10th) business day from the

date of BellSouth's CNL identifying the Subsequent Wire Center List (Subsequent Transition Period).

- 2.1.4.12.4 Subsequent disconnects or loss of End Users shall be removed from the Subsequent Embedded Base.
- 2.1.4.12.5 The rates set forth in Exhibit B shall apply to the Subsequent Embedded Base during the Subsequent Transition Period.
- 2.1.4.12.6 No later than forty (40) days from BellSouth's CNL identifying the Subsequent Wire Center List, Clearwave Communications shall submit a spreadsheet(s) identifying the Subsequent Embedded Base of circuits to be disconnected or converted to other BellSouth services. The Parties shall negotiate a project schedule for the Conversion of the Subsequent Embedded Base.
- 2.1.4.12.6.1 If Clearwave Communications fails to submit the spreadsheet(s) specified in Section 2.1.4.12.6 above for all of its Subsequent Embedded Base within forty (40) days after the date of BellSouth's CNL identifying the Subsequent Wire Center List, BellSouth will identify Clearwave Communications's remaining Subsequent Embedded Base, if any, and will transition such circuits to the equivalent tariffed BellSouth service(s). Those circuits identified and transitioned by BellSouth shall be subject to the applicable disconnect charges as set forth in this Agreement and the full nonrecurring charges for installation of the equivalent tariffed BellSouth service as set forth in BellSouth's tariffs.
- 2.1.4.12.6.2 For Subsequent Embedded Base circuits converted pursuant to Section 2.1.4.12.6 above or transitioned pursuant to Section 2.1.4.12.6.1 above, the applicable recurring tariff charges shall apply as of the earlier of the date each circuit is converted or transitioned, as applicable, or the first day after the end of the Subsequent Transition Period.
- 2.1.5 Where facilities are available, BellSouth will install Loops in compliance with BellSouth's Products and Services Interval Guide available at BellSouth's Web site. For orders of fifteen (15) or more Loops, the installation and any applicable Order Coordination as described below will be handled on a project basis, and the intervals will be set by the BellSouth project manager for that order. When Loops require a Service Inquiry (SI) prior to issuing the order to determine if facilities are available, the interval for the SI process is separate from the installation interval.
- 2.1.6 The Loop shall be provided to Clearwave Communications in accordance with BellSouth's TR 73600 Unbundled Local Loop Technical Specification and applicable industry standard technical references.
- 2.1.7 BellSouth will only provision, maintain and repair the Loops to the standards that are consistent with the type of Loop ordered.

- 2.1.8 When a BellSouth technician is required to be dispatched to provision the Loop, BellSouth will tag the Loop with the Circuit ID number and the name of the ordering CLEC. When a dispatch is not required to provision the Loop, BellSouth will tag the Loop on the next required visit to the End User's location. If Clearwave Communications wants to ensure the Loop is tagged during the provisioning process for Loops that may not require a dispatch (e.g., UVL-SL1, UVL-SL2, and UCL-ND), Clearwave Communications may order Loop Tagging. Rates for Loop Tagging are as set forth in Exhibit A.
- 2.1.8.1 For voice grade Loop orders (or orders for Loops intended to provide voice grade services), Clearwave Communications shall have dial-tone available for that Loop forty-eight (48) hours prior to the Loop order completion due date.
- 2.1.9 Order Coordination (OC) and Order Coordination-Time Specific (OC-TS)
- 2.1.9.1 OC allows BellSouth and Clearwave Communications to coordinate the installation of the SL2 Loops, Unbundled Digital Loops (UDL) and other Loops where OC may be purchased as an option, to Clearwave Communications's facilities to limit End User service outage. OC is available when the Loop is provisioned over an existing circuit that is currently providing service to the End User. OC for physical conversions will be scheduled at BellSouth's discretion during normal working hours on the committed due date. OC shall be provided in accordance with the chart set forth below.
- 2.1.9.2 OC-TS allows Clearwave Communications to order a specific time for OC to take place. BellSouth will make commercially reasonable efforts to accommodate Clearwave Communications's specific conversion time request. However, BellSouth reserves the right to negotiate with Clearwave Communications a conversion time based on load and appointment control when necessary. This OC-TS is a chargeable option for all Loops except Unbundled Copper Loops (UCL) and is billed in addition to the OC charge. Clearwave Communications may specify a time between 9:00 a.m. and 4:00 p.m. (location time) Monday through Friday (excluding holidays). If Clearwave Communications specifies a time outside this window, or selects a time or quantity of Loops that requires BellSouth technicians to work outside normal work hours, overtime charges will apply in addition to the OC and OC-TS charges. Overtime charges will be applied based on the amount of overtime worked and in accordance with the rates established in BellSouth's intrastate Access Services Tariff, Section E13.2, for each state. The OC-TS charges for an order due on the same day at the same location will be applied on a per LSR basis.

2.1.10

| Order | Order Coordination | Test Points | DLR | Charge for Dispatch |
|--------------|-------------------------------------|-------------|-----|---------------------|
| Coordination | – Time Specific | | | and Testing if No |

| | (OC) | (OC-TS) | | | Trouble Found |
|---|---|-------------------|------------------------------------|--|--|
| SL-1 (Non- Designed) | Chargeable Option | Chargeable Option | Not available | Chargeable Option – ordered as Engineering Information Document | Charged for Dispatch inside and outside Central Office |
| UCL-ND (Non- Designed) | Chargeable Option | Not Available | Not Available | Chargeable Option – ordered as Engineering Information Document | Charged for Dispatch inside and outside Central Office |
| Unbundled Voice Loops - SL-2 (including 2- and 4-wire UVL) (Designed) | Included | Chargeable Option | Included | Included | Charged for Dispatch outside Central Office |
| Unbundled Digital Loop (Designed) | Included | Chargeable Option | Included (where appropriate) | Included | Charged for Dispatch outside Central Office |
| Unbundled Copper Loop (Designed) | Chargeable in accordance with Section 2 | Not available | Included | Included | Charged for Dispatch outside Central Office |

For UVL-SL1 and UCLs, Clearwave Communications must order and will be billed for both OC and OC-TS if requesting OC-TS.

2.1.11 <u>CLEC to CLEC Conversions for Unbundled Loops</u>

- 2.1.11.1 The CLEC to CLEC conversion process for Loops may be used by Clearwave Communications when converting an existing Loop from another CLEC for the same End User. The Loop type being converted must be included in Clearwave Communications's Agreement before requesting a conversion.
- 2.1.11.2 To utilize the CLEC to CLEC conversion process, the Loop being converted must be the same Loop type with no requested changes to the Loop, must serve the same End User location from the same serving wire center, and must not require an outside dispatch to provision.
- 2.1.11.3 The Loops converted to Clearwave Communications pursuant to the CLEC to CLEC conversion process shall be provisioned in the same manner and with the

same functionality and options as described in this Agreement for the specific Loop type.

2.1.12 <u>Bulk Migration</u>

- 2.1.12.1 BellSouth will make available to Clearwave Communications a Bulk Migration process pursuant to which Clearwave Communications may request to migrate port/loop combinations, provisioned pursuant to a separate agreement between the parties, to Loops (UNE-L). The Bulk Migration process may be used if such loop/port combinations are (1) associated with two (2) or more Existing Account Telephone Numbers (EATNs); and (2) located in the same Central Office. The terms and conditions for use of the Bulk Migration process are described in the BellSouth CLEC Information Package. The CLEC Information Package is located on BellSouth's Interconnection Web site at: www.interconnection.bellsouth.com/guides/html/unes.html. The rates for the Bulk Migration process shall be the nonrecurring rates associated with the Loop type being requested on the Bulk Migration, as set forth in Exhibit A. Additionally, OSS charges will also apply. Loops connected to Integrated Digital Loop Carrier (IDLC) systems will be migrated pursuant to Section 2.6 below.
- 2.1.12.2 Should Clearwave Communications request migration for two (2) or more EATNs containing fifteen (15) or more circuits, Clearwave Communications must use the Bulk Migration process referenced in 2.1.11.1 above.
- 2.2 <u>Unbundled Voice Loops (UVLs)</u>
- 2.2.1 BellSouth shall make available the following UVLs:
- 2.2.1.1 2-wire Analog Voice Grade Loop SL1 (Non-Designed);
- 2.2.1.2 2-wire Analog Voice Grade Loop SL2 (Designed); or
- 2.2.1.3 4-wire Analog Voice Grade Loop (Designed)
- 2.2.2 UVL may be provisioned using any type of facility that will support voice grade services. This may include loaded copper, non-loaded copper, digital loop carrier systems, fiber/copper combination (hybrid loop) or a combination of any of these facilities. BellSouth, in the normal course of maintaining, repairing, and configuring its network, may also change the facilities that are used to provide any given voice grade circuit. This change may occur at any time. In these situations, BellSouth will only ensure that the newly provided facility will support voice grade services. BellSouth will not guarantee that Clearwave Communications will be able to continue to provide any advanced services over the new facility. BellSouth will offer UVL in two (2) different service levels Service Level One (SL1) and Service Level Two (SL2).

- 2.2.3 <u>Unbundled Voice Loop SL1 (UVL-SL1).</u> Loops are 2-wire loop start circuits, will be non-designed, and will not have remote access test points. OC will be offered as a chargeable option on SL1 Loops when reuse of existing facilities has been requested by Clearwave Communications, however, OC is always required on UCLs that involve the reuse of facilities that are currently providing service. Clearwave Communications may also order OC-TS when a specified conversion time is requested. OC-TS is a chargeable option for any coordinated order and is billed in addition to the OC charge. An Engineering Information (EI) document can be ordered as a chargeable option. The EI document provides Loop Make-Up information which is similar to the information normally provided in a Design Layout Record (DLR). Upon issuance of a non-coordinated order in the service order system, SL1 Loops will be activated on the due date in the same manner and time frames that BellSouth normally activates POTS-type Loops for its End Users.
- 2.2.4 For an additional charge BellSouth will make available Loop Testing so that Clearwave Communications may request further testing on new UVL-SL1 Loops. Rates for Loop Testing are as set forth in Exhibit A.
- 2.2.5 <u>Unbundled Voice Loop SL2 (UVL-SL2)</u>. Loops may be 2-wire or 4-wire circuits, shall have remote access test points, and will be designed with a DLR provided to Clearwave Communications. SL2 circuits can be provisioned with loop start, ground start or reverse battery signaling. OC is provided as a standard feature on SL2 Loops. The OC feature will allow Clearwave Communications to coordinate the installation of the Loop with the disconnect of an existing customer's service and/or number portability service. In these cases, BellSouth will perform the order conversion with standard order coordination at its discretion during normal work hours.
- 2.3 <u>Unbundled Digital Loops</u>
- 2.3.1 BellSouth will offer UDLs. UDLs are service specific, will be designed, will be provisioned with test points (where appropriate), and will come standard with OC and a DLR. The various UDLs are intended to support a specific digital transmission scheme or service.
- 2.3.2 BellSouth shall make available the following UDLs, subject to restrictions set forth herein:
- 2.3.2.1 2-wire Unbundled ISDN Digital Loop;
- 2.3.2.2 2-wire Unbundled ADSL Compatible Loop;
- 2.3.2.3 2-wire Unbundled HDSL Compatible Loop;
- 2.3.2.4 4-wire Unbundled HDSL Compatible Loop;

- 2.3.2.5 4-wire Unbundled DS1 Digital Loop;
- 2.3.2.6 4-wire Unbundled Digital Loop/DS0 64 kbps, 56 kbps and below;
- 2.3.2.7 DS3 Loop; or
- 2.3.2.8 STS-1 Loop.
- 2.3.3 <u>2-wire Unbundled ISDN Digital Loops.</u> These will be provisioned according to industry standards for 2-Wire Basic Rate ISDN services and will come standard with a test point, OC, and a DLR. Clearwave Communications will be responsible for providing BellSouth with a Service Profile Identifier (SPID) associated with a particular ISDN-capable Loop and End User. With the SPID, BellSouth will be able to adequately test the circuit and ensure that it properly supports ISDN service.
- 2.3.4 <u>2-wire ADSL-Compatible Loop.</u> This is a designed Loop that is provisioned according to Revised Resistance Design (RRD) criteria and may be up to 18,000 feet long and may have up to 6,000 feet of bridged tap (inclusive of Loop length). The Loop is a 2-wire circuit and will come standard with a test point, OC, and a DLR.
- 2.3.5 <u>2-wire or 4-wire HDSL-Compatible Loop.</u> This is a designed Loop that meets Carrier Serving Area (CSA) specifications, may be up to 12,000 feet long and may have up to 2,500 feet of bridged tap (inclusive of Loop length). It may be a 2-wire or 4-wire circuit and will come standard with a test point, OC, and a DLR.
- 2.3.6 <u>4-wire Unbundled DS1 Digital Loop.</u>
- 2.3.6.1 This is a designed 4-wire Loop that is provisioned according to industry standards for DS1 or Primary Rate ISDN services and will come standard with a test point, OC, and a DLR. A DS1 Loop may be provisioned over a variety of loop transmission technologies including copper, HDSL-based technology or fiber optic transport systems. It will include a 4-wire DS1 Network Interface at the End User's location. For purposes of this Agreement, including the transition of DS1 and DS3 Loops described in Section 2.1.4 above, DS1 Loops include 2-wire and 4-wire copper Loops capable of providing high-bit rate digital subscriber line services, such as 2-wire and 4-wire HDSL Compatible Loops.
- 2.3.6.2 BellSouth shall not provide more than ten (10) unbundled DS1 Loops to Clearwave Communications at any single building in which DS1 Loops are available as unbundled Loops.
- 2.3.7 <u>4-wire Unbundled Digital/DS0 Loop.</u> These are designed 4-wire Loops that may be configured as sixty-four (64)kbps, fifty-six (56)kbps, nineteen (19)kbps, and

other sub-rate speeds associated with digital data services and will come standard with a test point, OC, and a DLR.

- 2.3.8 <u>DS3 Loop.</u> DS3 Loop is a two-point digital transmission path which provides for simultaneous two-way transmission of serial, bipolar, return-to-zero isochronous digital electrical signals at a transmission rate of forty-four point seven thirty-six (44.736) megabits per second (Mbps) that is dedicated to the use of the ordering CLEC. It may provide transport for twenty-eight (28) DS1 channels, each of which provides the digital equivalent of twenty-four (24) analog voice grade channels. The interface to unbundled dedicated DS3 transport is a metallic-based electrical interface.
- 2.3.9 <u>STS-1 Loop.</u> STS-1 Loop is a high-capacity digital transmission path with SONET VT1.5 mapping that is dedicated for the use of the ordering customer. It is a two (2)-point digital transmission path which provides for simultaneous two (2)-way transmission of serial bipolar return-to-zero synchronous digital electrical signals at a transmission rate of fifty-one point eighty-four (51.84) Mbps. It may provide transport for twenty-eight (28) DS1 channels, each of which provides the digital equivalent of twenty-four (24) analog voice grade channels. The interface to unbundled dedicated STS-1 transport is a metallic-based electrical interface.
- 2.3.10 Both DS3 Loop and STS-1 Loop require a SI in order to ascertain availability.
- 2.3.11 DS3 services come with a test point and a DLR. Mileage is airline miles, rounded up and a minimum of one (1) mile applies. BellSouth's TR 73501
 LightGate[®]Service Interface and Performance Specifications, Issue D, June 1995 applies to DS3 services.
- 2.3.12 Clearwave Communications may obtain a maximum of a single Unbundled DS3 Loop to any single building in which DS3 Loops are available as Unbundled Loops.
- 2.4 <u>Unbundled Copper Loops (UCL)</u>
- 2.4.1 BellSouth shall make available UCLs. The UCL is a copper twisted pair Loop that is unencumbered by any intervening equipment (e.g., filters, load coils, range extenders, digital loop carrier, or repeaters) and is not intended to support any particular telecommunications service. The UCL will be offered in two (2) types - Designed and Non-Designed.
- 2.4.2 <u>Unbundled Copper Loop Designed (UCL-D)</u>
- 2.4.2.1 The UCL-D will be provisioned as a dry copper twisted pair (2-wire or 4-wire) Loop that is unencumbered by any intervening equipment (e.g., filters, load coils, range extenders, digital loop carrier, or repeaters).

- 2.4.2.2 A UCL-D will be eighteen thousand (18,000) feet or less in length and is provisioned according to Resistance Design parameters, may have up to six thousand (6,000) feet of bridged tap and will have up to thirteen hundred (1300) Ohms of resistance.
- 2.4.2.3 The UCL-D is a designed circuit, is provisioned with a test point, and comes standard with a DLR. OC is a chargeable option for a UCL-D; however, OC is always required on UCLs where a reuse of existing facilities has been requested by Clearwave Communications.
- 2.4.2.4 These Loops are not intended to support any particular services and may be utilized by Clearwave Communications to provide a wide-range of telecommunications services as long as those services do not adversely affect BellSouth's network. This facility will include a Network Interface Device (NID) at the customer's location for the purpose of connecting the Loop to the customer's inside wire.
- 2.4.3 <u>Unbundled Copper Loop Non-Designed (UCL-ND)</u>
- 2.4.3.1 The UCL–ND is provisioned as a dedicated 2-wire metallic transmission facility from BellSouth's Main Distribution Frame (MDF) to a customer's premises (including the NID). The UCL-ND will be a "dry copper" facility in that it will not have any intervening equipment such as load coils, repeaters, or digital access main lines (DAMLs), and may have up to six thousand (6,000) feet of bridged tap between the End User's premises and the serving wire center. The UCL-ND typically will be thirteen hundred (1300) Ohms resistance and in most cases will not exceed eighteen thousand (18,000) feet in length, although the UCL-ND will not have a specific length limitation. For Loops less than eighteen thousand (18,000) feet and with less than thirteen hundred (1300) Ohms resistance, the Loop will provide a voice grade transmission channel suitable for loop start signaling and the transport of analog voice grade signals. The UCL-ND will not be designed and will not be provisioned with either a DLR or a test point.
- 2.4.3.2 The UCL-ND facilities may be mechanically assigned using BellSouth's assignment systems. Therefore, the Loop Makeup (LMU) process is not required to order and provision the UCL-ND. However, Clearwave Communications can request LMU for which additional charges would apply.
- 2.4.3.3 For an additional charge, BellSouth also will make available Loop Testing so that Clearwave Communications may request further testing on the UCL-ND. Rates for Loop Testing are as set forth in Exhibit A.
- 2.4.3.4 UCL-ND Loops are not intended to support any particular service and may be utilized by Clearwave Communications to provide a wide-range of telecommunications services as long as those services do not adversely affect

BellSouth's network. The UCL-ND will include a NID at the customer's location for the purpose of connecting the Loop to the customer's inside wire.

- 2.4.3.5 OC will be provided as a chargeable option and may be utilized when the UCL-ND provisioning is associated with the reuse of BellSouth facilities. OC-TS does not apply to this product.
- 2.4.3.6 Clearwave Communications may use BellSouth's Unbundled Loop Modification (ULM) offering to remove excessive bridged taps and/or load coils from any copper Loop within the BellSouth network. Therefore, some Loops that would not qualify as UCL-ND could be transformed into Loops that do qualify, using the ULM process.
- 2.5 <u>Unbundled Loop Modifications (Line Conditioning)</u>
- 2.5.1 Line Conditioning is defined as routine network modification that BellSouth regularly undertakes to provide xDSL services to its own customers. This may include the removal of any device, from a copper Loop or copper Subloop that may diminish the capability of the Loop or Subloop to deliver high-speed switched wireline telecommunications capability, including xDSL service. Such devices include, load coils, excessive bridged taps, low pass filters, and range extenders. Excessive bridged taps are bridged taps that serves no network design purpose and that are beyond the limits set according to industry standards and/or the BellSouth's TR 73600 Unbundled Local Loop Technical Specification.
- 2.5.2 BellSouth will remove load coils only on copper Loops and Subloops that are less than eighteen thousand (18,000) feet in length.
- 2.5.3 For any copper loop being ordered by Clearwave Communications which has over six thousand (6,000) feet of combined bridged tap will be modified, upon request from Clearwave Communications, so that the loop will have a maximum of six thousand (6,000) feet of bridged tap. This modification will be performed at no additional charge to Clearwave Communications. Loop conditioning orders that require the removal of bridged tap that serves no network design purpose on a copper Loop that will result in a combined total of bridged tap between two thousand five hundred (2,500) and six thousand (6,000) feet will be performed at the rates set forth in Exhibit A.
- 2.5.4 Clearwave Communications may request removal of any unnecessary and non-excessive bridged tap (bridged tap between zero (0) and two thousand five hundred (2,500) feet which serves no network design purpose), at rates pursuant to BellSouth's SC Process as mutually agreed to by the Parties.
- 2.5.5 Rates for ULM are as set forth in Exhibit A.

- 2.5.6 BellSouth will not modify a Loop in such a way that it no longer meets the technical parameters of the original Loop type (e.g., voice grade, ADSL, etc.) being ordered.
- 2.5.7 If Clearwave Communications requests ULM on a reserved facility for a new Loop order, BellSouth may perform a pair change and provision a different Loop facility in lieu of the reserved facility with ULM if feasible. The Loop provisioned will meet or exceed specifications of the requested Loop facility as modified. Clearwave Communications will not be charged for ULM if a different Loop is provisioned. For Loops that require a DLR or its equivalent, BellSouth will provide LMU detail of the Loop provisioned.
- 2.5.8 Clearwave Communications shall request Loop make up information pursuant to this Attachment prior to submitting a service inquiry and/or a LSR for the Loop type that Clearwave Communications desires BellSouth to condition.
- 2.5.9 When requesting ULM for a Loop that BellSouth has previously provisioned for Clearwave Communications, Clearwave Communications will submit a SI to BellSouth. If a spare Loop facility that meets the Loop modification specifications requested by Clearwave Communications is available at the location for which the ULM was requested, Clearwave Communications will have the option to change the Loop facility to the qualifying spare facility rather than to provide ULM. In the event that BellSouth changes the Loop facility in lieu of providing ULM, Clearwave Communications will not be charged for ULM but will only be charged the service order charges for submitting an order.
- 2.6 <u>Loop Provisioning Involving IDLC</u>
- 2.6.1 Where Clearwave Communications has requested an Unbundled Loop and BellSouth uses IDLC systems to provide the local service to the End User and BellSouth has a suitable alternate facility available, BellSouth will make such alternative facilities available to Clearwave Communications. If a suitable alternative facility is not available, then to the extent it is technically feasible, BellSouth will implement one of the following alternative arrangements for Clearwave Communications (e.g., hairpinning):
 - 1. Roll the circuit(s) from the IDLC to any spare copper that exists to the customer premises.
 - 2. Roll the circuit(s) from the IDLC to an existing DLC that is not integrated.
 - 3. If capacity exists, provide "side-door" porting through the switch.
 - 4. If capacity exists, provide "Digital Access Cross-Connect System (DACS)-door" porting (if the IDLC routes through a DACS prior to integration into the switch).
- 2.6.2 Arrangements 3 and 4 above require the use of a designed circuit. Therefore, non-designed Loops such as the SL1 voice grade and UCL-ND may not be ordered in these cases.

2.6.3 If no alternate facility is available, and upon request from Clearwave Communications, and if agreed to by both Parties, BellSouth may utilize its SC process to determine the additional costs required to provision facilities. Clearwave Communications will then have the option of paying the one-time SC rates to place the Loop.

2.7 <u>Network Interface Device</u>

- 2.7.1 The NID is defined as any means of interconnection of the End User's customer premises wiring to BellSouth's distribution plant, such as a cross-connect device used for that purpose. The NID is a single line termination device or that portion of a multiple line termination device required to terminate a single line or circuit at the premises. The NID features two (2) independent chambers or divisions that separate the service provider's network from the End User's premises wiring. Each chamber or division contains the appropriate connection points or posts to which the service provider and the End User each make their connections. The NID provides a protective ground connection and is capable of terminating cables such as twisted pair cable.
- 2.7.2 BellSouth shall permit Clearwave Communications to connect Clearwave Communications's Loop facilities to the End User's customer premises wiring through the BellSouth NID or at any other technically feasible point.
- 2.7.3 <u>Access to NID</u>
- 2.7.3.1 Clearwave Communications may access the End User's premises wiring by any of the following means and Clearwave Communications shall not disturb the existing form of electrical protection and shall maintain the physical integrity of the NID:
- 2.7.3.1.1 BellSouth shall allow Clearwave Communications to connect its Loops directly to BellSouth's multi-line residential NID enclosures that have additional space and are not used by BellSouth or any other telecommunications carriers to provide service to the premises;
- 2.7.3.1.2 Where an adequate length of the End User's customer premises wiring is present and environmental conditions permit, either Party may remove the End User premises wiring from the other Party's NID and connect such wiring to that Party's own NID;
- 2.7.3.1.3 Either Party may enter the subscriber access chamber or dual chamber NID enclosures for the purpose of extending a cross-connect or spliced jumper wire from the customer premises wiring through a suitable "punch-out" hole of such NID enclosures; or

- 2.7.3.1.4 Clearwave Communications may request BellSouth to make other rearrangements to the End User premises wiring terminations or terminal enclosure on a time and materials cost basis.
- 2.7.3.2 In no case shall either Party remove or disconnect the other Party's loop facilities from either Party's NIDs, enclosures, or protectors unless the applicable Commission has expressly permitted the same and the disconnecting Party provides prior notice to the other Party. In such cases, it shall be the responsibility of the Party disconnecting loop facilities to leave undisturbed the existing form of electrical protection and to maintain the physical integrity of the NID. It will be Clearwave Communications's responsibility to ensure there is no safety hazard, and Clearwave Communications will hold BellSouth harmless for any liability associated with the removal of the BellSouth Loop from the BellSouth NID. Furthermore, it shall be the responsibility of the disconnecting Party, once the other Party's loop has been disconnected from the NID, to reconnect the disconnected loop to a nationally recognized testing laboratory listed station protector, which has been grounded as per Article 800 of the National Electrical Code. If no spare station protector exists in the NID, the disconnected loop must be appropriately cleared, capped and stored.
- 2.7.3.3 Clearwave Communications shall not remove or disconnect ground wires from BellSouth's NIDs, enclosures, or protectors.
- 2.7.3.4 Clearwave Communications shall not remove or disconnect NID modules, protectors, or terminals from BellSouth's NID enclosures.
- 2.7.3.5 Due to the wide variety of NID enclosures and outside plant environments, BellSouth will work with Clearwave Communications to develop specific procedures to establish the most effective means of implementing this section if the procedures set forth herein do not apply to the NID in question.
- 2.7.4 <u>Technical Requirements</u>
- 2.7.4.1 The NID shall provide an accessible point of interconnection and shall maintain a connection to ground.
- 2.7.4.2 If an existing NID is accessed, it shall be capable of transferring electrical analog or digital signals between the End User's customer premises and the distribution media and/or cross-connect to Clearwave Communications's NID.
- 2.7.4.3 Existing BellSouth NIDs will be operational and provided in "as is" condition. Clearwave Communications may request BellSouth to do additional work to the NID on a time and material basis. When Clearwave Communications deploys its own local loops in a multiple-line termination device, Clearwave Communications shall specify the quantity of NID connections that it requires within such device.

2.8 <u>Subloop Elements.</u>

- 2.8.1 Where facilities permit, BellSouth shall offer access to its Unbundled Subloop (USL) elements as specified herein.
- 2.8.2 <u>Unbundled Subloop Distribution (USLD)</u>
- 2.8.2.1 The USLD facility is a dedicated transmission facility that BellSouth provides from an End User's point of demarcation to a BellSouth cross-connect device. The BellSouth cross-connect device may be located within a remote terminal (RT) or a stand-alone cross-box in the field or in the equipment room of a building. The USLD media is a copper twisted pair that can be provisioned as a 2-wire or 4-wire facility. BellSouth will make available the following subloop distribution offerings where facilities exist:

USLD – Voice Grade (USLD-VG) Unbundled Copper Subloop (UCSL) USLD – Intrabuilding Network Cable (USLD-INC (aka riser cable))

- 2.8.2.2 USLD-VG is a copper subloop facility from the cross-box in the field up to and including the point of demarcation at the End User's premises and may have load coils.
- 2.8.2.3 UCSL is a copper facility eighteen thousand (18,000) feet or less in length provided from the cross-box in the field up to and including the End User's point of demarcation. If available, this facility will not have any intervening equipment such as load coils between the End User and the cross-box.
- 2.8.2.3.1 If Clearwave Communications requests a UCSL and it is not available, Clearwave Communications may request the copper Subloop facility be modified pursuant to the ULM process to remove load coils and/or excessive bridged taps. If load coils and/or excessive bridged taps are removed, the facility will be classified as a UCSL.
- 2.8.2.4 USLD-INC is the distribution facility owned or controlled by BellSouth inside a building or between buildings on the same property that is not separated by a public street or road. USLD-INC includes the facility from the cross-connect device in the building equipment room up to and including the point of demarcation at the End User's premises.
- 2.8.2.4.1 Upon request for USLD-INC from Clearwave Communications, BellSouth will install a cross-connect panel in the building equipment room for the purpose of accessing USLD-INC pairs from a building equipment room. The cross-connect panel will function as a single point of interconnection (SPOI) for USLD-INC and will be accessible by multiple carriers as space permits. BellSouth will place cross-connect blocks in twenty five (25) pair increments for Clearwave

Communications's use on this cross-connect panel. Clearwave Communications will be responsible for connecting its facilities to the twenty five (25) pair cross-connect block(s).

- 2.8.2.5 For access to Voice Grade USLD and UCSL, Clearwave Communications shall install a cable to the BellSouth cross-box pursuant to the terms and conditions for physical collocation for remote sites set forth in Attachment 4. This cable would be connected by a BellSouth technician within the BellSouth cross-box during the set-up process. Clearwave Communications's cable pairs can then be connected to BellSouth's USL within the BellSouth cross-box by the BellSouth technician.
- 2.8.2.6 Through the SI process, BellSouth will determine whether access to USLs at the location requested by Clearwave Communications is technically feasible and whether sufficient capacity exists in the cross-box. If existing capacity is sufficient to meet Clearwave Communications's request, then BellSouth will perform the site set-up as described in the CLEC Information Package, located at BellSouth's Interconnection Web site: www.interconnection.bellsouth.com/products/html/unes.html.
- 2.8.2.7 The site set-up must be completed before Clearwave Communications can order Subloop pairs. For the site set-up in a BellSouth cross-connect box in the field, BellSouth will perform the necessary work to splice Clearwave Communications's cable into the cross-connect box. For the site set-up inside a building equipment room, BellSouth will perform the necessary work to install the cross-connect panel and the connecting block(s) that will be used to provide access to the requested USLs.
- 2.8.2.8 Once the site set-up is complete, Clearwave Communications will request Subloop pairs through submission of a LSR form to the LCSC. OC is required with USL pair provisioning when Clearwave Communications requests reuse of an existing facility, and the OC charge shall be billed in addition to the USL pair rate. For expedite requests by Clearwave Communications for Subloop pairs, expedite charges will apply for intervals less than five (5) days.
- 2.8.2.9 USLs will be provided in accordance with BellSouth's TR 73600 Unbundled Local Loop Technical Specifications.
- 2.8.3 <u>Unbundled Network Terminating Wire (UNTW)</u>
- 2.8.3.1 UNTW is unshielded twisted copper wiring that is used to extend circuits from an intra-building network cable terminal or from a building entrance terminal to an individual End User's point of demarcation. It is the final portion of the Loop that in multi-subscriber configurations represents the point at which the network branches out to serve individual subscribers.

2.8.3.2 This element will be provided in MDUs and/or Multi-Tenants Units (MTUs) where either Party owns wiring all the way to the End User's premises. Neither Party will provide this element in locations where the property owner provides its own wiring to the End User's premises, where a third party owns the wiring to the End User's premises.

2.8.3.3 <u>Requirements</u>

- 2.8.3.3.1 On a multi-unit premises, upon request of the other Party (Requesting Party), the Party owning the network terminating wire (Provisioning Party) will provide access to UNTW pairs on an Access Terminal that is suitable for use by multiple carriers at each Garden Terminal or Wiring Closet.
- 2.8.3.3.2 The Provisioning Party shall not be required to install new or additional NTW beyond existing NTW to provision the services of the Requesting Party.
- 2.8.3.3.3 In existing MDUs and/or MTUs in which BellSouth does not own or control wiring (INC/NTW) to the End Users premises, and Clearwave Communications does own or control such wiring, Clearwave Communications will install UNTW Access Terminals for BellSouth under the same terms and conditions as BellSouth provides UNTW Access Terminals to Clearwave Communications.
- 2.8.3.3.4 In situations in which BellSouth activates a UNTW pair, BellSouth will compensate Clearwave Communications for each pair activated commensurate to the price specified in Clearwave Communications's Agreement.
- 2.8.3.3.5 Upon receipt of the UNTW SI requesting access to the Provisioning Party's UNTW pairs at a multi-unit premises, representatives of both Parties will participate in a meeting at the site of the requested access. The purpose of the site visit will include discussion of the procedures for installation and location of the Access Terminals. By request of the Requesting Party, an Access Terminal will be installed either adjacent to each of the Provisioning Party's Garden Terminal or inside each Wiring Closet. The Requesting Party will deliver and connect its central office facilities to the UNTW pairs within the Access Terminal. The Requesting Party may access any available pair on an Access Terminal. A pair is available when a pair is not being utilized to provide service or where the End User has requested a change in its local service provider to the Requesting Party. Prior to connecting the Requesting Party's service on a pair previously used by the Provisioning Party, the Requesting Party is responsible for ensuring the End User is no longer using the Provisioning Party's service or another CLEC's service before accessing UNTW pairs.
- 2.8.3.3.6 Access Terminal installation intervals will be established on an individual case basis.

- 2.8.3.3.7 The Requesting Party is responsible for obtaining the property owner's permission for the Provisioning Party to install an Access Terminal(s) on behalf of the Requesting Party. The submission of the SI by the Requesting Party will serve as certification by the Requesting Party that such permission has been obtained. If the property owner objects to Access Terminal installations that are in progress or within thirty (30) days after completion and demands removal of Access Terminals, the Requesting Party will be responsible for costs associated with removing Access Terminals and restoring the property to its original state prior to Access Terminals being installed.
- 2.8.3.3.8 The Requesting Party shall indemnify and hold harmless the Provisioning Party against any claims of any kind that may arise out of the Requesting Party's failure to obtain the property owner's permission. The Requesting Party will be billed for nonrecurring and recurring charges for accessing UNTW pairs at the time the Requesting Party activates the pair(s). The Requesting Party will notify the Provisioning Party within five (5) business days of activating UNTW pairs using the LSR form.
- 2.8.3.3.9 If a trouble exists on a UNTW pair, the Requesting Party may use an alternate spare pair that serves that End User if a spare pair is available. In such cases, the Requesting Party will re-terminate its existing jumper from the defective pair to the spare pair. Alternatively, the Requesting Party will isolate and report troubles in the manner specified by the Provisioning Party. The Requesting Party must tag the UNTW pair that requires repair. If the Provisioning Party dispatches a technician on a reported trouble call and no UNTW trouble is found, the Provisioning Party will charge Requesting Party for time spent on the dispatch and testing the UNTW pair(s).
- 2.8.3.3.10 If the Requesting Party initiates the Access Terminal installation and the Requesting Party has not activated at least ten percent (10%) of the capacity of the Access Terminal installed pursuant to the Requesting Party's request for an Access Terminal within six (6) months of installation of the Access Terminal, the Provisioning Party will bill the Requesting Party a nonrecurring charge equal to the actual cost of provisioning the Access Terminal.
- 2.8.3.3.11 If the Provisioning Party determines that the Requesting Party is using the UNTW pairs without reporting the activation of the pairs, the Requesting Party will be billed for the use of that pair back to the date the End User began receiving service from the Requesting Party at that location. Upon request, the Requesting Party will provide copies of its billing record to substantiate such date. If the Requesting Party fails to provide such records, then the Provisioning Party will bill the Requesting Party back to the date of the Access Terminal installation.
- 2.8.4 Dark Fiber Loop

- 2.8.4.1 Dark Fiber Loop is an unused optical transmission facility, without attached signal regeneration, multiplexing, aggregation or other electronics, from the demarcation point at an End User's premises to the End User's serving wire center. Dark Fiber Loops may be strands of optical fiber existing in aerial or underground structure. BellSouth will not provide line terminating elements, regeneration or other electronics necessary for Clearwave Communications to utilize Dark Fiber Loops.
- 2.8.4.2 <u>Transition for Dark Fiber Loop</u>
- 2.8.4.2.1 For purposes of this Section 2.8.4, the Transition Period for Dark Fiber Loops is the eighteen (18) month period beginning March 11, 2005 and ending September 10, 2006.
- 2.8.4.2.2 For purposes of this Section 2.8.4, Embedded Base means Dark Fiber Loops that were in service for Clearwave Communications as of March 10, 2005. Subsequent disconnects or loss of End Users shall be removed from the Embedded Base.
- 2.8.4.3 During the Transition Period only, BellSouth shall make available for the Embedded Base Dark Fiber Loops for Clearwave Communications at the terms and conditions set forth in this Attachment.
- 2.8.4.4 Notwithstanding the Effective Date of this Agreement, the rates for Clearwave Communications's Embedded Base of Dark Fiber Loops during the Transition Period shall be as set forth in Exhibit A.
- 2.8.4.5 The Transition Period shall apply only to Clearwave Communications's Embedded Base and Clearwave Communications shall not add new Dark Fiber Loops pursuant to this Agreement.
- 2.8.4.6 Effective September 11, 2006, Dark Fiber Loops will no longer be made available pursuant to this Agreement.
- 2.8.4.7 No later than June 10, 2006 Clearwave Communications shall submit spreadsheet(s) identifying all of the Embedded Base of circuits to be either disconnected or converted to other BellSouth services as Conversions pursuant to Section 1.6 above. The Parties shall negotiate a project schedule for the Conversion of the Embedded Base.
- 2.8.4.7.1 If Clearwave Communications fails to submit the spreadsheet(s) specified in Section 2.8.4.7 above for all of its Embedded Base prior to June 10, 2006, BellSouth will identify Clearwave Communications's remaining Embedded Base, if any, and will transition such circuits to the equivalent tariffed BellSouth service(s). Those circuits identified and transitioned by BellSouth pursuant to this Section 2.8.4.7.1 shall be subject to all applicable disconnect charges as set forth in this Agreement and the full nonrecurring charges for installation of the equivalent tariffed BellSouth service as set forth in BellSouth's tariffs.

- 2.8.4.7.2 For Embedded Base circuits converted pursuant to Section 2.8.4.7 above or transitioned pursuant to Section 2.8.4.7.1 above, the applicable recurring tariff charge shall apply to each circuit as of the earlier of the date each circuit is converted or transitioned, as applicable, or September 11, 2006.
- 2.9 <u>Loop Makeup</u>
- 2.9.1 <u>Description of Service</u>
- 2.9.1.1 BellSouth shall make available to Clearwave Communications LMU information with respect to Loops that are required to be unbundled under this Agreement so that Clearwave Communications can make an independent judgment about whether the Loop is capable of supporting the advanced services equipment Clearwave Communications intends to install and the services Clearwave Communications wishes to provide. LMU is a preordering transaction, distinct from Clearwave Communications ordering any other service(s). Loop Makeup Service Inquiries (LMUSI) and mechanized LMU queries for preordering LMU are likewise unique from other preordering functions with associated SIs as described in this Agreement.
- 2.9.1.2 BellSouth will provide Clearwave Communications LMU information consisting of the composition of the Loop material (copper/fiber); the existence, location and type of equipment on the Loop, including but not limited to digital loop carrier or other remote concentration devices, feeder/distribution interfaces, bridged taps, load coils, pair-gain devices; the Loop length; the wire gauge and electrical parameters.
- 2.9.1.3 BellSouth's LMU information is provided to Clearwave Communications as it exists either in BellSouth's databases or in its hard copy facility records. BellSouth does not guarantee accuracy or reliability of the LMU information provided.
- 2.9.1.4 BellSouth's provisioning of LMU information to the requesting CLEC for facilities is contingent upon either BellSouth or the requesting CLEC controlling the Loop(s) that serve the service location for which LMU information has been requested by the CLEC. The requesting CLEC is not authorized to receive LMU information on a facility used or controlled by another CLEC unless BellSouth receives a LOA from the voice CLEC (owner) or its authorized agent on the LMUSI submitted by the requesting CLEC.
- 2.9.1.5 Clearwave Communications may choose to use equipment that it deems will enable it to provide a certain type and level of service over a particular BellSouth Loop as long as that equipment does not disrupt other services on the BellSouth network. The determination shall be made solely by Clearwave Communications and BellSouth shall not be liable in any way for the performance of the advanced data services provisioned over said Loop. The specific Loop type (e.g., ADSL, HDSL, or otherwise) ordered on the LSR must match the LMU of the Loop reserved

taking into consideration any requisite line conditioning. The LMU data is provided for informational purposes only and does not guarantee Clearwave Communications's ability to provide advanced data services over the ordered Loop type. Furthermore, the LMU information for Loops other than copper-only Loops (e.g., ADSL, UCL-ND, etc.) that support xDSL services, is subject to change at any time due to modifications and/or upgrades to BellSouth's network. Except as set forth in Section 2.9.1.6 below, copper-only Loops will not be subject to change due to modification and/or upgrades to BellSouth's network and will remain on copper facilities until the Loop is disconnected by Clearwave Communications or the End User, or until BellSouth retires the copper facilities via the FCC's and any applicable Commission's requirements. Clearwave Communications is fully responsible for any of its service configurations that may differ from BellSouth's technical standard for the Loop type ordered.

2.9.1.6 If BellSouth retires its copper facilities using 47 C.F.R § 51.325(a) requirements; or is required by a governmental agency or regulatory body to move or replace copper facilities as a maintenance procedure, BellSouth will notify Clearwave Communications, according to the applicable network disclosure requirements. It will be Clearwave Communications's responsibility to move any service it may provide over such facilities to alternative facilities. If Clearwave Communications fails to move the service to alternative facilities by the date in the network disclosure notice, BellSouth may terminate the service to complete the network change.

2.9.2 <u>Submitting LMUSI</u>

- 2.9.2.1 Clearwave Communications may obtain LMU information and reserve facilities by submitting a mechanized LMU query or a manual LMUSI according to the terms and conditions as described in the LMU CLEC Information Package, incorporated herein by reference as it may be amended from time to time. The CLEC Information Package is located at the "CLEC UNE Product" on the BellSouth Interconnection Web site:
 www.interconnection.bellsouth.com/guides/html/unes.html. After obtaining the Loop information from the mechanized LMU process, if Clearwave Communications needs further Loop information in order to determine Loop service capability, Clearwave Communications may initiate a separate Manual SI for a separate nonrecurring charge as set forth in Exhibit A.
- 2.9.2.2 All LSRs issued for reserved facilities shall reference the facility reservation number as provided by BellSouth. Clearwave Communications will not be billed any additional LMU charges for the Loop ordered on such LSR. If, however, Clearwave Communications does not reserve facilities upon an initial LMUSI, Clearwave Communications's placement of an order for an advanced data service type facility will incur the appropriate billing charges to include SI and reservation per Exhibit A.

- 2.9.2.3 Where Clearwave Communications has reserved multiple Loop facilities on a single reservation, Clearwave Communications may not specify which facility shall be provisioned when submitting the LSR. For those occasions, BellSouth will assign to Clearwave Communications, subject to availability, a facility that meets the BellSouth technical standards of the BellSouth type Loop as ordered by Clearwave Communications.
- 2.9.2.4 Charges for preordering manual LMUSI or mechanized LMU are separate from any charges associated with ordering other services from BellSouth.

3 Line Splitting

- 3.1 Line splitting shall mean that a provider of data services (a Data LEC) and a provider of voice services (a Voice CLEC) to deliver voice and data service to End Users over the same Loop. The Voice CLEC and Data LEC may be the same or different carriers.
- 3.2 <u>Line Splitting UNE-L.</u> In the event Clearwave Communications provides its own switching or obtains switching from a third party, Clearwave Communications may engage in line splitting arrangements with another CLEC using a splitter, provided by Clearwave Communications, in a Collocation Space at the central office where the loop terminates into a distribution frame or its equivalent.
- 3.3 <u>Line Splitting –Loop and UNE Port (UNE-P)</u>
- 3.3.1 To the extent Clearwave Communications is purchasing UNE-P pursuant to this Agreement, BellSouth will permit Clearwave Communications to replace UNE-P with Line Splitting. The UNE-P arrangement will be converted to a stand-alone Loop, a Network Element switch port, two (2) collocation cross-connects and the high frequency spectrum line activation. The resulting arrangement shall continue to be included in Clearwave Communications's Embedded Base as described in Section 5.4.3.2 below.
- 3.3.2 Clearwave Communications shall provide BellSouth with a signed LOA between it and the Data LEC or Voice CLEC with which it desires to provision Line Splitting services, if Clearwave Communications will not provide voice and data services.
- 3.3.3 Line Splitting arrangements in service pursuant to this Section 3.3 must be disconnected or provisioned pursuant to Section 3.2 above on or before March 10, 2006.
- 3.4 <u>Provisioning Line Splitting and Splitter Space UNE-P</u>
- 3.4.1 The Data LEC, Voice CLEC or BellSouth may provide the splitter. When Clearwave Communications or its authorized agent owns the splitter, Line Splitting requires the following: a non-designed analog Loop from the serving

| | wire center to the NID at the End User's location; a collocation cross-connection connecting the Loop to the collocation space; a second collocation cross-connection from the collocation space connected to a voice port; the high frequency spectrum line activation, and a splitter. When BellSouth owns the splitter, Line Splitting requires the following: a non-designed analog Loop from the serving wire center to the NID at the End User's location with connecting facility assignment (CFA) and splitter port assignments, and a collocation cross- connection from the collocation space connected to a voice port. |
|-------|---|
| 3.4.2 | An unloaded 2-wire copper Loop must serve the End User. The meet point for the Voice CLEC and the Data LEC is the point of termination on the MDF for the Data LEC's cable and pairs. |
| 3.4.3 | The foregoing procedures are applicable to migration from a UNE-P arrangement to Line Splitting Service. |
| 3.5 | Provisioning Line Splitting and Splitter Space – UNE-L |
| 3.5.1 | The Voice CLEC provides the splitter when providing Line Splitting with UNE-L. When Clearwave Communications owns the splitter, Line Splitting requires the following: a loop from NID at the End User's location to the serving wire center and terminating into a distribution frame or its equivalent. |
| 3.6 | CLEC Provided Splitter – Line Splitting – UNE-P and UNE-L |
| 3.6.1 | To order High Frequency Spectrum on a particular Loop, Clearwave Communications must have a DSLAM collocated in the central office that serves the End User of such Loop. |
| 3.6.2 | Clearwave Communications may purchase, install and maintain central office POTS splitters in its collocation arrangements. Clearwave Communications may use such splitters for access to its customers and to provide digital line subscriber services to its customers using the High Frequency Spectrum. Existing Collocation rules and procedures and the terms and conditions relating to Collocation set forth in Attachment 4-Central Office shall apply. |
| 3.6.3 | Any splitters installed by Clearwave Communications in its collocation arrangement shall comply with ANSI T1.413, Annex E, or any future ANSI splitter Standards. Clearwave Communications may install any splitters that BellSouth deploys or permits to be deployed for itself or any BellSouth affiliate. |
| 3.7 | Maintenance – Line Splitting – UNE-P and UNE-L |
| 3.7.1 | BellSouth will be responsible for repairing voice troubles and the troubles with the physical loop between the NID at the End User's premises and the termination point. |

3.7.2 Clearwave Communications shall indemnify, defend and hold harmless BellSouth from and against any claims, losses, actions, causes of action, suits, demands, damages, injury, and costs including reasonable attorney fees, which arise out of actions related to the other service provider, except to the extent caused by BellSouth's gross negligence or willful misconduct.

4 Local Switching

- 4.1 Notwithstanding anything to the contrary in this Agreement, the services offered pursuant to this Section 4 are limited to DS0 level Local Switching and BellSouth is not required to provide Local Switching pursuant to this Agreement except as set forth in Section 4.2 below.
- 4.1.1 BellSouth shall not be required to unbundle local circuit switching for Clearwave Communications for a particular End User when Clearwave Communications: (1) serves an End User with four (4) or more voice-grade (DS0) equivalents or lines served by BellSouth in Zone 1 of the following MSAs: Atlanta, GA; Miami, FL; Orlando, FL; Ft. Lauderdale, FL; Charlotte-Gastonia-Rock Hill, NC; Greensboro-Winston Salem-High Point, NC; Nashville, TN; and New Orleans, LA; or (2) serves an End User with a DS1 or higher capacity Loop in any service area covered by this Agreement. To the extent that Clearwave Communications is serving any End User as described in (2) of this Section 4.1.1 as of the Effective Date of this Agreement, such End User's arrangement may not remain in place and such Arrangement must be terminated by Clearwave Communications or transitioned by Clearwave Communications, or BellSouth shall disconnect such Arrangements upon thirty (30) days notice.
- 4.2 <u>Transition for Local Switching</u>
- 4.2.1 For purposes of this Section 4, the Transition Period for the Embedded Base of Local Switching is the twelve (12) month period beginning March 11, 2005 and ending March 10, 2006.
- 4.2.2 For the purposes of this Section 4, Embedded Base shall mean Local Switching and any additional elements that are required to be provided in conjunction therewith that were in service for Clearwave Communications as of March 10, 2005. Subsequent disconnects or loss of End Users shall be removed from the Embedded Base.
- 4.2.3 During the Transition Period only, BellSouth shall make Local Switching available for the Embedded Base, in addition to all elements that are required to be provided in conjunction with Local Switching, at the rates, terms and conditions set forth in this Attachment. The Transition Period shall apply only to Clearwave Communications's Embedded Base and Clearwave Communications shall not place new orders for Local Switching pursuant to this Agreement.

- 4.2.4 Notwithstanding the Effective Date of this Agreement, the rates for Clearwave Communications's Embedded Base of Local Switching during the Transition Period shall be as set forth in Exhibit A.
- 4.2.5 Clearwave Communications must submit orders, to disconnect or convert all of its Embedded Base of Local Switching to other BellSouth services as Conversions pursuant to Section 1.6 above by October 1, 2005.
- 4.2.5.1 If Clearwave Communications fails to submit orders to disconnect or convert all of its Embedded Base of Local Switching as specified in Section 4.2.5 above prior to October 1, 2005, BellSouth will identify Clearwave Communications's remaining Embedded Base of Local Switching and will disconnect such Local Switching. Those circuits identified and disconnected by BellSouth shall be subject to the applicable disconnect charges as set forth in this Agreement.
- 4.2.6 Effective March 11, 2006, Local Switching will no longer be made available pursuant to this Agreement.
- 4.3 Local Switching Capability, including Tandem Switching Capability
- 4.3.1 Local Switching capability is defined as all line-side and trunk-side facilities, plus the features, functions, and capabilities of the switch. The features, functions, and capabilities of the switch shall include the basic switching function of connecting lines to lines, lines to trunks, trunks to lines, and trunks to trunks. Local Switching includes all vertical features that the switch is capable of providing, including custom calling, custom local area signaling service features, and Centrex, as well as any technically feasible customized routing functions.
- 4.3.2 Unbundled local switching consists of three (3) separate components: Unbundled Ports, End Office Switching Functionality, and End Office Interoffice Trunk Ports.
- 4.3.3 Unbundled Local Switching combined with Common Transport and, if necessary, Tandem Switching provides to Clearwave Communications's End User local calling and the ability to presubscribe to a primary carrier for intraLATA and/or to presubscribe to a primary carrier for interLATA toll service.
- 4.3.4 Provided that Clearwave Communications has unbundled Local Switching from BellSouth and uses the BellSouth Carrier Identification Code (CIC) for its End Users' Local Preferred Interexchange Carrier (LPIC) or if a BellSouth local End User selects BellSouth as its LPIC, then the Parties will consider as local any calls originated by a Clearwave Communications local End User, or originated by a BellSouth local End User and terminated to a Clearwave Communications local End User, where such calls originate and terminate in the same LATA, except for those calls originated and terminated through switched access arrangements (i.e., calls that are transported by a Party other than BellSouth). For such calls, BellSouth will charge Clearwave Communications the Network Elements for the

BellSouth facilities utilized. Neither Party shall bill the other originating or terminating switched access charges for such calls. Intercarrier compensation for local calls between BellSouth and Clearwave Communications shall be as described in BellSouth's UNE Local Call Flows set forth on BellSouth's Interconnection Web site: www.interconnection.bellsouth.com/products/docs.

- 4.3.5 Where Clearwave Communications has unbundled Local Switching from BellSouth but does not use the BellSouth CIC for its End Users' LPIC, BellSouth will consider as local those direct dialed telephone calls that originate from a Clearwave Communications End User and terminate within the basic local calling area or within the extended local calling areas and that are dialed using seven (7) or ten (10) digits as defined and specified in Section A3 of BellSouth's GSST. For such local calls, BellSouth will charge Clearwave Communications the Network Elements for the BellSouth facilities utilized. Intercarrier compensation for local calls between BellSouth and Clearwave Communications shall be as described in BellSouth's UNE Local Call Flows set forth on BellSouth's Interconnection Web site at www.interconnection.bellsouth.com/products/docs.
- 4.3.6 For any calls that originate and terminate through switched access arrangements (i.e., calls that are transported by a party other than BellSouth), BellSouth shall bill Clearwave Communications the Network Elements for the BellSouth facilities utilized. Each Party may bill the toll provider originating or terminating switched access charges as appropriate.
- 4.3.7 Unbundled Ports may or may not include individual features. Where applicable and available, non-switch-based services may be ordered with the Unbundled Port at BellSouth's retail rates.
- 4.3.8 Any features that are not currently available but are technically feasible through the switch can be requested through the BFR/NBR Process as set forth in Attachment 11.
- 4.3.9 BellSouth will provide to Clearwave Communications selective routing of calls to a requested Operator System platform pursuant to this Agreement. Any other routing requests by Clearwave Communications will be made pursuant to the BFR/NBR Process as set forth in Attachment 11.
- 4.3.10 BellSouth shall perform routine testing (e.g., Mechanized Loop Tests (MLT) and test calls such as 105, 107 and 108 type calls) and fault isolation on a mutually agreed upon schedule.
- 4.3.11 BellSouth shall control congestion points such as those caused by radio station call-ins and network routing abnormalities. All traffic shall be restricted in a nondiscriminatory manner.

- 4.3.12 BellSouth shall perform manual call trace and permit customer originated call trace. BellSouth shall provide Switching Service Point (SSP) capabilities and signaling software to interconnect the signaling links destined to the Signaling Transfer Point Switch (STPS). These capabilities shall adhere to the technical specifications set forth in the applicable industry standard technical references.
- 4.3.13 BellSouth shall provide interfaces to adjuncts through Telcordia standard interfaces. These adjuncts can include, but are not limited to, the Service Circuit Node and Automatic Call Distributors. BellSouth shall offer to Clearwave Communications all Advanced Intelligent Network (AIN) triggers in connection with its Service Creation Environment and Service Management System (SCE/SMS) offering.
- 4.3.14 BellSouth shall provide access to SS7 Signaling Network or Multi-Frequency trunking if requested by Clearwave Communications.
- 4.3.15 BellSouth shall provide the following Local Switching interfaces:
- 4.3.15.1 Standard Tip/Ring interface including loopstart or groundstart, on-hook signaling (e.g., for calling number, calling name and message waiting lamp);
- 4.3.15.2 Coin phone signaling;
- 4.3.15.3 Basic Rate Interface ISDN adhering to appropriate Telcordia Technical Requirements;
- 4.3.15.4 2-wire analog interface to PBX;
- 4.3.15.5 4-wire analog interface to PBX; and
- 4.3.15.6 Loops adhering to Telcordia TR-NWT-08 and TR-NWT-303 specifications to interconnect Digital Loop Carriers.
- 4.3.16 Clearwave Communications shall maintain the individual telephone number and the correct corresponding address/location data, including maintaining the End User listed address as the actual physical End User location in the E911 ALI Database.
- 4.3.17 Clearwave Communications will be responsible and liable for any errors resulting from the submission of invalid telephone number and address/location data for the Clearwave Communications's End Users.
- 4.4 <u>Common (Shared) Transport.</u>
- 4.4.1 Common (Shared) Transport, defined as transmission facilities shared by more than one carrier, including BellSouth, between end office switches, between end office switches and tandem switches, and between tandem switches, in BellSouth's network. Where BellSouth Network Elements are connected by intraoffice wiring,

such wiring is provided as part of the Network Element and is not Common (Shared) Transport.

- 4.4.2 Notwithstanding any other provision of this Agreement, BellSouth will only provide unbundled access to Common (Shared) Transport to the extent BellSouth is required to provide and is providing Local Switching to Clearwave Communications.
- 4.4.3 <u>Technical Requirements of Common (Shared) Transport</u>
- 4.4.3.1 Common (Shared) Transport provided on DS1, DS3, and STS-1 circuits shall at a minimum meet the performance, availability, jitter, and delay requirements specified for Central Office to Central Office (CO to CO) connections in the applicable industry standards.
- 4.4.3.2 BellSouth shall be responsible for the engineering, provisioning, and maintenance of the underlying equipment and facilities that are used to provide Common (Shared) Transport.
- 4.4.3.3 At a minimum, Common (Shared) Transport shall meet all of the requirements set forth in the applicable industry standards.
- 4.5 <u>Tandem Switching</u>
- 4.5.1 The Tandem Switching capability Network Element is defined as:
 (i) trunk-connect facilities, which include, but are not limited to, the connection between trunk termination at a cross-connect panel and switch trunk card; (ii) the basic switch trunk function of connecting trunks to trunks; and (iii) the functions that are centralized in the Tandem Switches (as distinguished from separate end office switches), including but not limited to call recording, the routing of calls to operator services and signaling conversion features.
- 4.5.2 Where Clearwave Communications utilizes portions of the BellSouth network in originating or terminating traffic, the Tandem Switching rates are applied in call scenarios where the Tandem Switching Network Element has been utilized. Because switch recordings cannot accurately indicate on a per call basis when the Tandem Switching Network Element has been utilized for an interoffice call originating from a UNE port and terminating to a BellSouth, ICO or Facility-Based CLEC office, BellSouth has developed, based upon call studies, a melded rate that takes into account the average percentage of calls that utilize Tandem Switching in these scenarios. BellSouth shall apply the melded Tandem Switching rate for every call in these scenarios. BellSouth shall utilize the melded Tandem Switching Rate until BellSouth has the capability to measure actual Tandem Switch usage in each call scenario specifically mentioned above, at which point the rate for the actual Tandem Switch usage shall apply. The UNE Local Call Flows set forth on BellSouth's Interconnection Web site:

www.interconnection.bellsouth.com/products/docs, illustrate when the full or melded Tandem Switching rates apply for specific scenarios.

- 4.5.3 <u>Technical Requirements</u>
- 4.5.3.1 Tandem Switching shall have the same capabilities or equivalent capabilities as those described in Telcordia TR-TSY-000540 Issue 2R2, Tandem Supplement, June 1, 1990. The requirements for Tandem Switching include but are not limited to the following:
- 4.5.3.1.1 Tandem Switching shall provide signaling to establish a tandem connection;
- 4.5.3.1.2 Tandem Switching will provide screening as jointly agreed to by Clearwave Communications and BellSouth;
- 4.5.3.1.3 Where applicable, Tandem Switching shall provide AIN triggers supporting AIN features where such routing is not available from the originating end office switch, to the extent such Tandem switch has such capability;
- 4.5.3.1.4 Where applicable, Tandem Switching shall provide access to Toll Free number database;
- 4.5.3.1.5 Tandem Switching shall provide connectivity to Public Safety Answering Point (PSAP)s where 911 solutions are deployed and the tandem is used for 911; and
- 4.5.3.1.6 Where appropriate, Tandem Switching shall provide connectivity for the purpose of routing transit traffic to and from other carriers.
- 4.5.3.2 BellSouth may perform testing and fault isolation on the underlying switch that is providing Tandem Switching. Such testing shall be testing routinely performed by BellSouth. The results and reports of the testing shall be made available to Clearwave Communications.
- 4.5.3.3 BellSouth shall control congestion points and network abnormalities. All traffic will be restricted in a non-discriminatory manner.
- 4.5.3.4 Tandem Switching shall process originating toll free traffic received from Clearwave Communications's local switch.
- 4.5.3.5 In support of AIN triggers and features, Tandem Switching shall provide SSP capabilities when these capabilities are not available from the Local Switching Network Element to the extent such Tandem Switch has such capability.
- 4.5.4 Upon Clearwave Communications's purchase of overflow trunk groups, Tandem Switching shall provide an alternate routing pattern for Clearwave Communications's traffic overflowing from direct end office high usage trunk groups.

4.6 <u>Remote Call Forwarding (URCF)</u>

- 4.6.1 As an option, BellSouth shall make available to Clearwave Communications an unbundled port with Remote Call Forwarding capability. URCF service combines the functionality of unbundled Local Switching, Tandem Switching and common transport to forward calls from the URCF service telephone number (the number dialed by the calling party) to another telephone number selected by the URCF service subscriber. Clearwave Communications must ensure that the following conditions are satisfied:
- 4.6.1.1 the End User of the forward-to number (service) agrees to receive calls forwarded using the URCF service (if such End User is different from the URCF service End User);
- 4.6.1.2 the forward-to number (service) is equipped with sufficient capacity to receive the volume of calls that will be generated from the URCF service;
- 4.6.1.3 the URCF service will not be utilized to forward calls to another URCF or similar service; and
- 4.6.1.4 the forward-to number (service) is not a public safety number (e.g., 911, fire or police number).
- 4.6.2 In addition to the charge for the URCF service port, BellSouth shall charge Clearwave Communications the rates set forth in Exhibit A for unbundled Local Switching, Tandem Switching, and Common Transport, including all associated usage incurred for calls from the URCF service telephone number (the number dialed by the calling party) to the forward-to number (service).
- 4.7 <u>AIN Selective Carrier Routing for OS, DA and Repair Centers</u>
- 4.7.1 Where BellSouth provides Local Switching to Clearwave Communications, BellSouth will provide AIN Selective Carrier Routing (AIN SCR) at the request of Clearwave Communications. AIN SCR will provide Clearwave Communications with the capability of routing operator calls, 0+ and 0- and 0+ NPA Local Numbering Plan Area (LNPA), 555-1212 directory assistance, 1+411 directory assistance and 611 repair center calls to pre-selected destinations.
- 4.7.2 Clearwave Communications shall order AIN SCR through its Account Team and/or Local Contract Manager. AIN SCR must first be established regionally and then on a per central office per state basis.
- 4.7.3 AIN SCR is not available in DMS 10 switches.
- 4.7.4 Where AIN SCR is utilized by Clearwave Communications, the routing of Clearwave Communications's End User calls shall be pursuant to information provided by Clearwave Communications and stored in BellSouth's AIN SCR

Service Control Point database. AIN SCR shall utilize a set of Line Class Codes (LCCs) unique to a basic class of service assigned on an "as needed" basis. The same LCCs will be assigned in each central office where AIN SCR is established.

- 4.7.5 Upon ordering AIN SCR Regional Service, Clearwave Communications shall remit to BellSouth the nonrecurring Regional Service Order charge set forth in Exhibit A. There shall be a nonrecurring End Office Establishment Charge as set forth in Exhibit A, per office, due at the addition of each central office where AIN SCR will be utilized. For each Clearwave Communications End User activated, there shall be a nonrecurring End User Establishment charge as set forth in Exhibit A. Clearwave Communications shall pay the AIN SCR Per Query Charge set forth in Exhibit A.
- 4.7.6 This nonrecurring Regional Service Order charge will be non-refundable and will be paid with one half due up-front with the submission of all fully completed required forms including: Regional SCR Order Request-Form A, Central Office AIN SCR Order Request Form B, AIN SCR Central Office Identification Form Form C, AIN SCR Routing Options Selection Form Form D, and Routing Combinations Table Form E. BellSouth has thirty (30) days to respond to Clearwave Communications's fully completed firm order as a Regional Service Order. With the delivery of this firm order response to Clearwave Communications, BellSouth considers that the delivery schedule of this service commences. The remaining half of the nonrecurring Regional Service Order payment must be paid when at least ninety percent (90%) of the Central Offices listed on the original order have been turned up for the service.
- 4.7.7 The nonrecurring End Office Establishment charge will be billed to Clearwave Communications following BellSouth's normal monthly billing cycle for this type of order.
- 4.7.8 End-User Establishment Orders will not be turned-up until the second payment is received for the Regional Service Order. The nonrecurring End Office Establishment charges will be billed to Clearwave Communications following BellSouth's normal monthly billing cycle for this type of order.
- 4.7.9 Additionally, the AIN SCR Per Query Charge will be billed to Clearwave Communications following the normal billing cycle for per query charges.
- 4.7.10 All other network components needed, (i.e., unbundled switching, unbundled local transport, etc.) will be billed per contracted rates.
- 4.8 <u>Selective Call Routing Using Line Class Codes (SCR-LCC)</u>
- 4.8.1 Where Clearwave Communications has purchased unbundled Local Switching from BellSouth and utilizes an operator services provider other than BellSouth,

BellSouth will route Clearwave Communications's End User calls to that provider through Selective Call Routing.

- 4.8.2 SCR-LCC provides the capability for Clearwave Communications to have its Operator Call Processing/Directory Assistance (OCP/DA) calls routed to BellSouth's OCP/DA platform for BellSouth provided Custom Branded or Unbranded OCP/DA or to its own or an alternate OCP/DA platform for Self-Branded OCP/DA. SCR-LCC is only available if capacity is available in the requested BellSouth end office switches.
- 4.8.3 Custom Branding for DA is not available for certain classes of service, including but not limited to Hotel/Motel services, WATS service, and certain PBX services.
- 4.8.4 Where available, Clearwave Communications specific and unique LCCs are programmed in each BellSouth end office switch where Clearwave Communications intends to serve End Users with customized OCP/DA branding. The LCCs specifically identify Clearwave Communications's End Users so OCP/DA calls can be routed over the appropriate trunk group to the requested OCP/DA platform. Additional LCCs are required in each end office if the end office serves multiple NPAs (i.e., a unique LCC is required per NPA), and/or if the end office switch serves multiple rate areas and Clearwave Communications intends to provide Clearwave Communications -branded OCP/DA to its End Users in these multiple rate areas.
- 4.8.5 SCR-LCC supporting Custom Branding and Self Branding require Clearwave Communications to order dedicated trunking from each BellSouth end office identified by Clearwave Communications, either to the BellSouth TOPS for Custom Branding or to the Clearwave Communications Operator Service Provider for Self Branding. Separate trunk groups are required for Operator Services and for DA. Rates for trunks are set forth in applicable BellSouth's FCC No. 1 Tariff.
- 4.8.6 Unbranding Unbranded DA and/or OCP calls ride common trunk groups provisioned by BellSouth from those end offices identified by Clearwave Communications to the BellSouth TOPS.
- 4.8.7 The rates for SCR-LCC are as set forth in Exhibit A. There is a nonrecurring charge for the establishment of each LCC in each BellSouth central office. Furthermore, for Unbranded and Custom Branded OCP/DA provided by BellSouth Operator Services with unbundled ports and unbundled port/loop switch combinations, monthly recurring usage charges shall apply for the UNEs necessary to provide the service, such as end office and tandem switching and common transport. A flat rated end office switching charge shall apply to Self-Branded OCP/DA when used in conjunction with unbundled ports and unbundled port/loop switch combinations.

5 Unbundled Network Element Combinations

- 5.1 For purposes of this Section, references to "Currently Combined" Network Elements shall mean that the particular Network Elements requested by Clearwave Communications are in fact already combined by BellSouth in the BellSouth network. References to "Ordinarily Combined" Network Elements shall mean that the particular Network Elements requested by Clearwave Communications are not already combined by BellSouth in the location requested by Clearwave Communications but are elements that are typically combined in BellSouth's network. References to "Not Typically Combined" Network Elements shall mean that the particular Network Elements requested by Clearwave Communications are not elements that BellSouth combines for its use in its network.
- 5.1.1 Except as otherwise set forth in this Agreement, upon request, BellSouth shall perform the functions necessary to combine Network Elements that BellSouth is required to provide under this Agreement in any manner, even if those elements are not ordinarily combined in BellSouth's network, provided that such Combination is technically feasible and will not undermine the ability of other carriers to obtain access to Network Elements or to interconnect with BellSouth's network.
- 5.1.2 To the extent Clearwave Communications requests a Combination for which BellSouth does not have methods and procedures in place to provide such Combination, rates and/or methods or procedures for such Combination will be developed pursuant to the BFR process.
- 5.2 <u>Rates</u>
- 5.2.1 The rates for the Currently Combined Network Elements specifically set forth in Exhibit A shall be the rates associated with such Combinations. Where a Currently Combined Combination is not specifically set forth in Exhibit A, the rate for such Currently Combined Combination shall be the sum of the recurring rates for those individual Network Elements as set forth in Exhibit A and/or Exhibit B in addition to the applicable nonrecurring switch-as-is charge set forth in Exhibit A.
- 5.2.2 The rates for the Ordinarily Combined Network Elements specifically set forth in Exhibit A shall be the nonrecurring and recurring charges for those Combinations. Where an Ordinarily Combined Combination is not specifically set forth in Exhibit A, the rate for such Ordinarily Combined Combination shall be the sum of the recurring rates for those individual Network Elements as set forth in Exhibit A and/or Exhibit B and nonrecurring rates for those individual Network Elements as set forth in Exhibit A.
- 5.2.3 The rates for Not Typically Combined Combinations shall be developed pursuant to the BFR process upon request of Clearwave Communications.
- 5.3 Enhanced Extended Links (EELs)

| 5.3.1 | EELs are combinations of Loops and Dedicated Transport as defined in this |
|-------|---|
| | Attachment, together with any facilities, equipment, or functions necessary to |
| | combine those Network Elements. BellSouth shall provide Clearwave |
| | Communications with EELs where the underlying Network Element are available |
| | and are required to be provided pursuant to this Agreement and in all instances |
| | where the requesting carrier meets the eligibility requirements, if applicable. |

- 5.3.2 High-capacity EELs are (1) combinations of Loop and Dedicated Transport, (2) Dedicated Transport commingled with a wholesale loop, or (3) a loop commingled with wholesale transport at the DS1 and/or DS3 level as described in 47 C.F.R. § 51.318(b).
- 5.3.3 By placing an order for a high-capacity EEL, Clearwave Communications thereby certifies that the service eligibility criteria set forth herein are met for access to a converted high-capacity EEL, a new high-capacity EEL, or part of a high-capacity commingled EEL as a UNE. BellSouth shall have the right to audit Clearwave Communications's high-capacity EELs as specified below.
- 5.3.4 <u>Service Eligibility Criteria</u>
- 5.3.4.1 High capacity EELs must comply with the following service eligibility requirements. Clearwave Communications must certify for each high-capacity EEL that all of the following service eligibility criteria are met:
- 5.3.4.1.1 Clearwave Communications has received state certification to provide local voice service in the area being served;
- 5.3.4.2 For each combined circuit, including each DS1 circuit, each DS1 EEL, and each DS1-equivalent circuit on a DS3 EEL:
- 5.3.4.2.1 1) Each circuit to be provided to each End User will be assigned a local number prior to the provision of service over that circuit;
- 5.3.4.2.2 2) Each DS1-equivalent circuit on a DS3 EEL must have its own local number assignment so that each DS3 must have at least twenty-eight (28) local voice numbers assigned to it;
- 5.3.4.2.3 3) Each circuit to be provided to each End User will have 911 or E911 capability prior to provision of service over that circuit;
- 5.3.4.2.4 4) Each circuit to be provided to each End User will terminate in a collocation arrangement that meets the requirements of 47 C.F.R. § 51.318(c);
- 5.3.4.2.5 5) Each circuit to be provided to each End User will be served by an interconnection trunk over which Clearwave Communications will transmit the calling party's number in connection with calls exchanged over the trunk;

- 5.3.4.2.6
 6) For each twenty-four (24) DS1 EELs or other facilities having equivalent capacity, Clearwave Communications will have at least one (1) active DS1 local service interconnection trunk over which Clearwave Communications will transmit the calling party's number in connection with calls exchanged over the trunk; and
- 5.3.4.2.7 7) Each circuit to be provided to each End User will be served by a switch capable of switching local voice traffic.
- 5.3.4.3 BellSouth may, on an annual basis, audit Clearwave Communications's records in order to verify compliance with the qualifying service eligibility criteria. The audit shall be conducted by a third party independent auditor, and the audit must be performed in accordance with the standards established by the American Institute for Certified Public Accountants (AICPA). To the extent the independent auditor's report concludes that Clearwave Communications failed to comply with the service eligibility criteria, Clearwave Communications must true-up any difference in payments, convert all noncompliant circuits to the appropriate service, and make the correct payments on a going-forward basis. In the event the auditor's report concludes that Clearwave Communications did not comply in any material respect with the service eligibility criteria, Clearwave Communications shall reimburse BellSouth for the cost of the independent auditor. To the extent the auditor's report concludes that Clearwave Communications did comply in all material respects with the service eligibility criteria, BellSouth will reimburse Clearwave Communications for its reasonable and demonstrable costs associated with the audit. Clearwave Communications will maintain appropriate documentation to support its certifications.
- 5.3.4.4 In the event Clearwave Communications converts special access services to UNEs, Clearwave Communications shall be subject to the termination liability provisions in the applicable special access tariffs, if any.
- 5.4 <u>UNE-P</u>
- 5.4.1 DS0 Local Switching, as defined in Section 4 above, in combination with a Loop and Common (Shared) Transport as defined in Section 4.4 above (UNE-P) provides local exchange service for the origination or termination of calls. UNE-P supports the same local calling and feature requirements as described in the Local Switching section of this Attachment and the ability to presubscribe to a primary carrier for intraLATA toll service and/or to presubscribe to a primary carrier for interLATA toll service.
- 5.4.2 Notwithstanding anything to the contrary in this Agreement, BellSouth is not required to provide UNE-P pursuant to this Agreement except as set forth in this Section 5.4.
- 5.4.3 <u>Transition Period for UNE-P</u>

- 5.4.3.1 For purposes of this Section 5.4, the Transition Period for UNE-P is the twelve (12) month period beginning March 11, 2005 and ending March 10, 2006.
- 5.4.3.2 For the purposes of this Section 5.4, Embedded Base shall mean UNE-P and any additional elements that are required to be provided in conjunction therewith that were in service for Clearwave Communications as of March 10, 2005. Subsequent disconnects or loss of End Users shall be removed from the Embedded Base.
- 5.4.3.3 During the Transition Period only, BellSouth shall make UNE-P available for the Embedded Base, in addition to all elements that are required to be provided in conjunction with UNE-P, at the rates, terms and conditions set forth in this Attachment. The Transition Period shall apply only to Clearwave Communications's Embedded Base and Clearwave Communications shall not place new orders for UNE-P pursuant to this Agreement.
- 5.4.3.4 Notwithstanding the Effective Date of this Agreement, the rates for Clearwave Communications's Embedded Base of UNE-P during the Transition Period shall be as set forth in Exhibit A.
- 5.4.3.5 By October 1, 2005, Clearwave Communications must submit orders or spreadsheets or if migrating to UNE Loops must use the Bulk Migration process in accordance with Section 2.1.12 above, to either disconnect or convert all of its Embedded Base of UNE-P to other BellSouth services.
- 5.4.3.5.1 If Clearwave Communications fails to submit orders or spreadsheets converting all of the Embedded Base of UNE-P as specified in Section 5.4.3.5 above prior to October 1, 2005, BellSouth will identify Clearwave Communications's remaining Embedded Base of UNE-P and will transition such UNE-P to resold BellSouth telecommunication services, as set forth in Attachment 1. Those circuits identified and transitioned by BellSouth shall be subject to the applicable disconnect charges as set forth in this Agreement and the full nonrecurring charges for installation of such BellSouth services as set forth in BellSouth's tariffs.
- 5.4.3.5.2 For Embedded Base UNE-P converted pursuant to Section 5.4.3.5 above or transitioned pursuant to Section 5.4.3.5. above, the applicable recurring tariff charges shall apply as of the earlier of the date each circuit is converted or transitioned, as applicable, or March 11, 2006.
- 5.4.3.6 Effective March 11, 2006, UNE-P will no longer be made available pursuant to this Agreement.
- 5.4.4 BellSouth shall make 911 updates in the BellSouth 911 database for Clearwave Communications's UNE-P. BellSouth will not bill Clearwave Communications for 911 surcharges. Clearwave Communications is responsible for paying all 911 surcharges to the applicable governmental agency.

5.5 <u>Intercarrier Compensation</u>

- 5.5.1 Intercarrier compensation for seven (7) or ten (10) digit dialed calls originated by Clearwave Communications utilizing Local Switching shall apply as follows:
- 5.5.2 For calls terminating to a BellSouth End User or to an End User served by BellSouth resold services, BellSouth shall charge Clearwave Communications for End Office Switching as set forth in Exhibit A at the terminating end office.
- 5.5.3 For calls terminating to a CLEC where such CLEC is utilizing a BellSouth switch port or port/loop combination to provide service to its End User, BellSouth shall charge Clearwave Communications for End Office Switching as set forth in Exhibit A at the terminating end office. BellSouth will not charge the terminating CLEC for End Office Switching as set forth in Exhibit A at the terminating end office.
- 5.5.3.1 For calls terminating to third party carriers, such as CLECs, wireless carriers and independent companies, utilizing their own switches to serve their End Users, Clearwave Communications is required to enter into interconnection or traffic exchange agreements with such third parties for the exchange of traffic through BellSouth's network. If Clearwave Communications does not have such an agreement with a third party carrier and BellSouth is charged termination charges by a third party terminating a call originated by Clearwave Communications, or if such third party carrier bills BellSouth for terminating such calls, despite the existence of such an agreement, then BellSouth may, at its option:
- 5.5.3.1.1 pay such charges as billed by the third party carrier and charge End Office Switching as set forth in Exhibit A to Clearwave Communications for each such call; or
- 5.5.3.1.2 pay such charges as billed by the third party carrier and Clearwave Communications will reimburse the full amount of such charges within thirty (30) days of BellSouth's request for reimbursement.
- 5.5.3.2 Intercarrier compensation for seven (7) or ten (10) digit dialed calls terminating to Clearwave Communications utilizing Local Switching shall apply as follows:
- 5.5.3.2.1 For calls originated by a BellSouth End User or by an End User served by resold BellSouth services, BellSouth shall not charge Clearwave Communications for End Office Switching at the terminating end office for use of the network component; therefore, Clearwave Communications shall not charge BellSouth intercarrier compensation or any other charges for termination of such calls.
- 5.5.3.2.2 For calls originated by a CLEC where such CLEC is utilizing a BellSouth switch port or port/loop combination to provide service to its End User, BellSouth shall not charge Clearwave Communications for End Office Switching at the

terminating end office for use of the network component; therefore, Clearwave Communications shall not charge the originating CLEC or BellSouth intercarrier compensation or any other charges for termination of such calls.

- 5.5.3.2.3 For calls originated by third party carriers, such as CLECs, wireless carriers and independent companies, utilizing their own switches to serve their End Users, Clearwave Communications is required to enter into interconnection or traffic exchange agreements with such third parties for the exchange of traffic through BellSouth's network. Clearwave Communications may bill the third parties according to such agreements and shall not bill BellSouth for the exchange of traffic through BellSouth's network.
- 5.5.3.3 Intercarrier compensation shall apply as follows for intralata 1+ dialed calls originated by Clearwave Communications utilizing Local Switching where Clearwave Communications uses BellSouth's CIC for its End User's LPIC:
- 5.5.3.3.1 For calls terminating to a BellSouth End User or to an End User served by BellSouth resold services, BellSouth shall charge Clearwave Communications for End Office Switching as set forth in Exhibit A at the terminating end office.
- 5.5.3.3.2 For calls terminating to a CLEC where such CLEC is utilizing a BellSouth switch port or port/loop combination to provide service to its End User, BellSouth shall charge Clearwave Communications for End Office Switching as set forth in Exhibit A at the terminating end office. BellSouth will not charge the terminating CLEC for End Office Switching at the terminating end office. In the event that BellSouth is charged termination charges by the CLEC, BellSouth may pay such charges and Clearwave Communications will reimburse BellSouth the full amount of such charges within thirty (30) days following BellSouth's request for reimbursement.
- 5.5.3.3.3 For calls terminating to third party carriers, such as CLECs, wireless carriers and independent companies, utilizing their own switches to serve their End Users, Clearwave Communications is required to enter into interconnection or traffic exchange agreements with such third parties for the exchange of traffic through BellSouth's network. If Clearwave Communications does not have such an agreement with a third party carrier and BellSouth is charged termination charges by a third party terminating a call originated by Clearwave Communications, or if such third party carrier bills BellSouth for terminating such calls, despite the existence of such an agreement, then BellSouth may, at its option:
- 5.5.3.3.1 pay such charges as billed by the third party carrier and charge End Office Switching as set forth in Exhibit A to Clearwave Communications for each such call; or
- 5.5.3.3.2 pay such charges as billed by the third party carrier and Clearwave Communications will reimburse BellSouth the full amount of such charges within thirty (30) days following BellSouth's request for reimbursement.

- 5.5.3.4 Intercarrier compensation shall apply as follows for intralata 1+ dialed calls terminating to Clearwave Communications utilizing Local Switching where the originating carrier uses BellSouth's CIC for its End User's LPIC:
- 5.5.3.4.1 For calls originated by a BellSouth End User or by an End User served by BellSouth resold service, BellSouth shall charge Clearwave Communications for End Office Switching as set forth in Exhibit A at the terminating end office for use of the End Office Switching network component in terminating such calls. Clearwave Communications may charge BellSouth for intercarrier compensation at the End Office Switching as set forth in Exhibit A for such calls. Clearwave Communications shall not charge originating or terminating switched access rates to BellSouth for termination of such calls.
- 5.5.3.5 For calls originated by or terminating to interexchange carriers through a switched access arrangement, Clearwave Communications may bill the interexchange carrier in accordance with Clearwave Communications's tariff and will not bill BellSouth any charges for such call. Clearwave Communications shall pay BellSouth applicable charges for the use of BellSouth's network in accordance with the rates set forth in Exhibit A for originating and terminating such calls.

6 Dedicated Transport and Dark Fiber Transport

- 6.1 <u>Dedicated Transport.</u> Dedicated Transport is defined as BellSouth's transmission facilities between wire centers or switches owned by BellSouth, or between wire centers or switches owned by BellSouth and switches owned by Clearwave Communications, including but not limited to DS1, DS3 and OCn level services, as well as dark fiber, dedicated to Clearwave Communications. BellSouth shall not be required to provide access to OCn level Dedicated Transport under any circumstances pursuant to this Agreement. In addition, except as set forth in Section 6.2 below, BellSouth shall not be required to provide to Clearwave Communications unbundled access to interoffice transmission facilities that do not connect a pair of wire centers or switches owned by BellSouth ("Entrance Facilities").
- 6.2 Transition for DS1 and DS3 Dedicated Transport Including DS1 and DS3 Entrance Facilities
- 6.2.1 For purposes of this Section 6.2, the Transition Period for the Embedded Base of DS1 and DS3 Dedicated Transport, Embedded Base Entrance Facilities and for Excess DS1 and DS3 Dedicated Transport, is the twelve (12) month period beginning March 11, 2005 and ending March 10, 2006.
- 6.2.2 For purposes of this Section 6.2, Embedded Base means DS1 and DS3 Dedicated Transport that were in service for Clearwave Communications as of March 10, 2005 in those wire centers that, as of such date, met the criteria set forth in

Sections 6.2.6.1 or 6.2.6.2 below. Subsequent disconnects or loss of End Users shall be removed from the Embedded Base.

- 6.2.3 For purposes of this Section 6, Embedded Base Entrance Facilities means Entrance Facilities that were in service for Clearwave Communications as of March 10, 2005. Subsequent disconnects or loss of customers shall be removed from the Embedded Base.
- 6.2.4 For purposes of this Section 6, Excess DS1 and DS3 Dedicated Transport means those Clearwave Communications DS1 and DS3 Dedicated Transport facilities in service as of March 10, 2005, in excess of the caps set forth in Section 6.6 below. Subsequent disconnects and loss of End Users shall be removed from Excess DS1 and DS3 Loops.
- 6.2.5 For purposes of this Section 6.2, a Business Line is as defined in 47 C.F.R. § 51.5.
- 6.2.6 Notwithstanding anything to the contrary in this Agreement, BellSouth shall make available Dedicated Transport as described in this Section 6.2 only for Clearwave Communications's Embedded Base during the Transition Period:
- 6.2.6.1 DS1 Dedicated Transport where both wire centers at the end points of the route contain 38,000 or more Business Lines or four (4) or more fiber-based collocators.
- 6.2.6.2 DS3 Dedicated Transport where both wire centers at the end points of the route contain 24,000 or more Business Lines or three (3) or more fiber-based collocators.
- 6.2.6.3 A list of wire centers meeting the criteria set forth in Sections 6.2.6.1 or 6.2.6.2 above as of March 10, 2005, is available as set forth in Exhibit C or as set forth in a subsequent notification via BellSouth's Web site (Initial Wire Center List).
- 6.2.6.4 Notwithstanding anything to the contrary in this Agreement, BellSouth shall make available Entrance Facilities only for Clearwave Communications's Embedded Base Entrance Facilities and only during the Transition Period.
- 6.2.6.5 Notwithstanding the Effective Date of this Agreement, during the Transition Period, the rates for Clearwave Communications's Embedded Base of DS1 and DS3 Dedicated Transport and for Clearwave Communications's Excess DS1 and DS3 Dedicated Transport, as described in this Section 6.2, shall be as set forth in Exhibit B, and the rates for Clearwave Communications's Embedded Base Entrance Facilities as described in this Section 6.2 shall be as set forth in Exhibit A.
- 6.2.6.6 The Transition Period shall apply only to (1) Clearwave Communications's Embedded Base and Embedded Base Entrance Facilities; and (2) Clearwave Communications's Excess DS1 and DS3 Dedicated Transport. Clearwave Communications shall not add new Entrance Facilities pursuant to this Agreement.

Further, Clearwave Communications shall not add new DS1 or DS3 Dedicated Transport as described in this Section 6.2 pursuant to this Agreement.

- 6.2.6.7 Once a wire center exceeds either of the thresholds set forth in Section 6.2.6.1 above, no future DS1 Dedicated Transport unbundling will be required in that wire center.
- 6.2.6.8 Once a wire center exceeds either of the thresholds set forth in Section 6.2.6.2 above, no future DS3 Dedicated Transport will be required in that wire center.
- 6.2.6.9 No later than December 9, 2005 Clearwave Communications shall submit spreadsheet(s) identifying all of the Embedded Base of circuits, Embedded Base Entrance Facilities, and Excess DS1 and DS3 Dedicated Transport to be either disconnected or converted to other BellSouth services pursuant to Section 1.6 above. The Parties shall negotiate a project schedule for the Conversion of the Embedded Base, Embedded Base Entrance Facilities and Excess DS1 and DS3 Dedicated Transport.
- 6.2.6.9.1 If Clearwave Communications fails to submit the spreadsheet(s) specified in Section 6.2.6.9 above for all of its Embedded Base, Embedded Base Entrance Facilities and Excess DS1 and DS3 Dedicated Transport prior to December 9, 2005, BellSouth will identify Clearwave Communications's remaining Embedded Base, Embedded Base Entrance Facilities and Excess DS1 and DS3 Dedicated Transport, if any, and will transition such circuits to the equivalent tariffed BellSouth service(s). Those circuits identified and transitioned by BellSouth pursuant to this Section 6.2.6.9.1 shall be subject to all applicable disconnect charges as set forth in this Agreement and the full nonrecurring charges for installation of the equivalent tariffed BellSouth service as set forth in BellSouth's tariffs.
- 6.2.6.9.2 For Embedded Base circuits, Embedded Base Entrance Facilities and Excess DS1 and DS3 Dedicated Transport converted pursuant to Section 6.2.6.9 above or transitioned pursuant to Section 6.2.6.9.1 above, the applicable recurring tariff charge shall apply to each circuit as of the earlier of the date each circuit is converted or transitioned, as applicable, or March 11, 2006.
- 6.2.6.10 <u>Modifications and Updates to the Wire Center List and Subsequent Transition</u> <u>Periods</u>
- 6.2.6.10.1 In the event BellSouth identifies additional wire centers that meet the criteria set forth in Sections 6.2.6.1 or 6.2.6.2 above, but that were not included in the Initial Wire Center List, BellSouth shall include such additional wire centers in CNL. Each such list of additional wire centers shall be considered a Subsequent Wire Center List.

- 6.2.6.10.2 Effective ten (10) business days after the date of a BellSouth CNL providing a Subsequent Wire Center List, BellSouth shall not be required to provide DS1 and DS3 Dedicated Transport, as applicable, in such additional wire center(s).
- 6.2.6.10.3 For purposes of Section 6.2.6.10 above, BellSouth shall make available DS1 and DS3 Dedicated Transport that was in service for Clearwave Communications in a wire center on the Subsequent Wire Center List as of the tenth (10th) business day after the date of BellSouth's CNL identifying the Subsequent Wire Center List (Subsequent Embedded Base) until ninety (90) days after the tenth (10th) business day from the date of BellSouth's CNL identifying the Subsequent Wire Center List (Subsequent Transition Period).
- 6.2.6.10.4 Subsequent disconnects or loss of End Users shall be removed from the Subsequent Embedded Base.
- 6.2.6.10.5 The rates set forth in Exhibit B shall apply to the Subsequent Embedded Base during the Subsequent Transition Period.
- 6.2.6.10.6 No later than forty (40) days from BellSouth's CNL identifying the Subsequent Wire Center List Clearwave Communications shall submit a spreadsheet(s) identifying the Subsequent Embedded Base of circuits to be disconnected or converted to other BellSouth services. The Parties shall negotiate a project schedule for the Conversion of the Subsequent Embedded Base.
- 6.2.6.10.6.1 If Clearwave Communications fails to submit the spreadsheet(s) specified in Section 6.2.6.10.6 above for all of its Subsequent Embedded Base within forty (40) days after the date of BellSouth's CNL identifying the Subsequent Wire Center List, BellSouth will identify Clearwave Communications's remaining Subsequent Embedded Base, if any, and will transition such circuits to the equivalent tariffed BellSouth service(s). Those circuits identified and transitioned by BellSouth shall be subject to the applicable disconnect charges as set forth in this Agreement and the full nonrecurring charges for installation of the equivalent tariffed BellSouth service as set forth in BellSouth's tariffs.
- 6.2.6.10.7 For Subsequent Embedded Base circuits converted pursuant to Section 6.2.6.10.6 above or transitioned pursuant to Section 6.2.6.10.6.1 above, the applicable recurring tariff charges shall apply as of the earlier of the date each circuit is converted or transitioned, as applicable, or the first day after the end of the Subsequent Transition Period.
- 6.3 BellSouth shall:
- 6.3.1 Provide Clearwave Communications exclusive use of Dedicated Transport to a particular customer or carrier;

- 6.3.2 Provide all technically feasible features, functions, and capabilities of Dedicated Transport as outlined within the technical requirements of this section;
- 6.3.3 Permit, to the extent technically feasible, Clearwave Communications to connect Dedicated Transport to equipment designated by Clearwave Communications, including but not limited to, Clearwave Communications's collocated facilities; and
- 6.3.4 Permit, to the extent technically feasible, Clearwave Communications to obtain the functionality provided by BellSouth's digital cross-connect systems.
- 6.4 BellSouth shall offer Dedicated Transport:
- 6.4.1 As capacity on a shared facility; and
- 6.4.2 As a circuit (i.e., DS0, DS1, DS3, STS-1) dedicated to Clearwave Communications.
- 6.5 Dedicated Transport may be provided over facilities such as optical fiber, copper twisted pair, and coaxial cable, and shall include transmission equipment such as line terminating equipment, amplifiers, and regenerators.
- 6.6 Clearwave Communications may obtain a maximum of twelve (12) unbundled DS3 Dedicated Transport circuits on each route where DS3 Dedicated Transport is available as a Network Element, and a maximum of ten (10) unbundled DS1 Dedicated Transport circuits on each Route where there is no 251(c)(3) unbundling obligation for DS3 Dedicated Transport but for which impairment exists for DS1 Dedicated Transport. A route is defined as a transmission path between one (1) of BellSouth's wire centers or switches and another of BellSouth's wire centers or switches. A route between two (2) points may pass through one (1) or more intermediate wire centers or switches. Transmission paths between identical end points are the same "route", irrespective of whether they pass through the same intermediate wire centers or switches, if any.
- 6.7 <u>Technical Requirements</u>
- 6.7.1 BellSouth shall offer DS0 equivalent interface transmission rates for DS0 or voice grade Dedicated Transport. For DS1 or DS3 circuits, Dedicated Transport shall at a minimum meet the performance, availability, jitter, and delay requirements specified for Customer Interface to Central Office (CI to CO) connections in the applicable industry standards.
- 6.7.2 BellSouth shall offer the following interface transmission rates for Dedicated Transport:
- 6.7.2.1 DS0 Equivalent;
- 6.7.2.2 DS1;

- 6.7.2.3 DS3;
- 6.7.2.4 STS-1; and
- 6.7.2.5 SDH (Synchronous Digital Hierarchy) Standard interface rates are in accordance with International Telecommunications Union (ITU) Recommendation G.707 and Plesiochronous Digital Hierarchy (PDH) rates per ITU Recommendation G.704.
- 6.7.3 BellSouth shall design Dedicated Transport according to its network infrastructure. Clearwave Communications shall specify the termination points for Dedicated Transport.
- 6.7.4 At a minimum, Dedicated Transport shall meet each of the requirements set forth in the applicable industry technical references and BellSouth Technical References;
- 6.7.4.1 Telcordia TR-TSY-000191 Alarm Indication Signals Requirements and Objectives, Issue 1, May 1986.
- 6.7.4.2 BellSouth's TR 73501 LightGate®Service Interface and Performance Specifications, Issue D, June 1995.
- 6.7.4.3 BellSouth's TR 73525 MegaLink®Service, MegaLink Channel Service and MegaLink Plus Service Interface and Performance Specifications, Issue C, May 1996.
- 6.8 <u>Unbundled Channelization (Multiplexing)</u>
- 6.8.1 To the extent Clearwave Communications is purchasing DS1 or DS3 or STS-1 Dedicated Transport pursuant to this Agreement, Unbundled Channelization (UC) provides the optional multiplexing capability that will allow a DS1 (1.544 Mbps) or DS3 (44.736 Mbps) or STS-1 (51.84 Mbps) Network Elements to be multiplexed or channelized at a BellSouth central office. Channelization can be accomplished through the use of a multiplexer or a digital cross-connect system at the discretion of BellSouth. Once UC has been installed, Clearwave Communications may request channel activation on a channelized facility and BellSouth shall connect the requested facilities via COCIs. The COCI must be compatible with the lower capacity facility and ordered with the lower capacity facility. This service is available as defined in NECA 4.
- 6.8.2 BellSouth shall make available the following channelization systems and interfaces:
- 6.8.2.1 DS1 Channelization System: channelizes a DS1 signal into a maximum of twentyfour (24) DS0s. The following COCI are available: Voice Grade, Digital Data and ISDN.
- 6.8.2.2 DS3 Channelization System: channelizes a DS3 signal into a maximum of twentyeight (28) DS1s. A DS1 COCI is available with this system.

- 6.8.2.3 STS-1 Channelization System: channelizes a STS-1 signal into a maximum of twenty-eight (28) DS1s. A DS1 COCI is available with this system.
- 6.8.3 <u>Technical Requirements.</u> In order to assure proper operation with BellSouth provided central office multiplexing functionality, Clearwave Communications's channelization equipment must adhere strictly to form and protocol standards. Clearwave Communications must also adhere to such applicable industry standards for the multiplex channel bank, for voice frequency encoding, for various signaling schemes, and for sub rate digital access.
- 6.9 <u>Dark Fiber Transport.</u> Dark Fiber Transport is defined as Dedicated Transport that consists of unactivated optical interoffice transmission facilities without attached signal regeneration, multiplexing, aggregation or other electronics. Except as set forth in Section 6.9.1 below, BellSouth shall not be required to provide access to Dark Fiber Transport Entrance Facilities pursuant to this Agreement.
- 6.9.1 Transition for Dark Fiber Transport and Dark Fiber Transport Entrance Facilities
- 6.9.1.1 For purposes of this Section 6.9, the Transition Period for the Embedded Base of Dark Fiber Transport is the eighteen (18) month period beginning March 11, 2005 and ending September 10, 2006.
- 6.9.1.2 For purposes of this Section 6.9, Embedded Base means Dark Fiber Transport that was in service for Clearwave Communications as of March 10, 2005 in those wire centers that, as of such date, met the criteria set forth in 6.9.1.4.1 below. Subsequent disconnects or loss of End Users shall be removed from the Embedded Base.
- 6.9.1.3 For purposes of this Section 6.9, a Business Line is as defined in 47 C.F.R. § 51.5.
- 6.9.1.4 Notwithstanding anything to the contrary in this Agreement, BellSouth shall make available Dark Fiber Transport as described in this Section 6.9 only for Clearwave Communications's Embedded Base during the Transition Period:
- 6.9.1.4.1 Dark Fiber Transport where both wire centers at the end points of the route contain twenty-four thousand (24,000) or more Business Lines or three (3) or more fiber-based collocators.
- 6.9.1.5 A list of wire centers meeting the criteria set forth in Section 6.9.1.4 above as of March 10, 2005, ("Initial List") is available as set forth in Exhibit C or as set forth in a subsequent notification via BellSouth's Web site.
- 6.9.1.6 Notwithstanding the Effective Date of this Agreement, during the Transition Period, the rates for Clearwave Communications's Embedded Base of Dark Fiber Transport as described in Section 6.9.1.2 above shall be as set forth in Exhibit B

and the rates for Clearwave Communications's Embedded Base of Dark Fiber Transport Entrance Facilities as described in Section 6.9.1 above shall be as set forth in Exhibit A.

- 6.9.1.7 The Transition Period shall apply only to Clearwave Communications's Embedded Base of Dark Fiber Transport and Dark Fiber Entrance Facilities. Clearwave Communications shall not add new Dark Fiber Transport as described in this Section 6.9. Further, Clearwave Communications shall not add new Dark Fiber Entrance Facilities pursuant to this Agreement.
- 6.9.1.8 Once a wire center exceeds either of the thresholds set forth in this Section 6.9.1.4 above, no future Dark Fiber Transport unbundling will be required in that wire center.
- 6.9.1.9 No later than June 10, 2006 Clearwave Communications shall submit spreadsheet(s) identifying all of the Embedded Base of Dark Fiber Transport and Dark Fiber Entrance Facilities to be either disconnected or converted to other BellSouth services as Conversions pursuant to Section 1.6 above. The Parties shall negotiate a project schedule for the Conversion of the Embedded Base.
- 6.9.1.9.1 If Clearwave Communications fails to submit the spreadsheet(s) specified in Section 6.9.1.9 above for all of its Embedded Base prior to June 10, 2006, BellSouth will identify Clearwave Communications's remaining Embedded Base, if any, and will transition such circuits to the equivalent tariffed BellSouth service(s). Those circuits identified and transitioned by BellSouth pursuant to this Section 6.9.1.9.1 shall be subject to all applicable disconnect charges as set forth in this Agreement and the full nonrecurring charges for installation of the equivalent tariffed BellSouth service as set forth in BellSouth's tariffs.
- 6.9.1.9.2 For Embedded Base circuits converted pursuant to Section 6.9.1.9 above or transitioned pursuant to Section 6.9.1.9.1 above, the applicable recurring tariff charge shall apply to each circuit as of the earlier of the date each circuit is converted or transitioned, as applicable, or September 11, 2006.
- 6.9.1.10 <u>Modifications and Updates to the Wire Center List and Subsequent Transition</u> <u>Periods</u>
- 6.9.1.10.1 In the event BellSouth identifies additional wire centers that meet the criteria set forth in Section 6.9.1.4.1 above, but that were not included in the Initial Wire Center List, BellSouth shall include such additional wire centers in a CNL. Each such list of additional wire centers shall be considered a "Subsequent Wire Center List".
- 6.9.1.10.2 Effective ten (10) business days after the date of a BellSouth CNL providing a Subsequent Wire Center List, BellSouth shall not be required to provide

unbundled access to Dark Fiber Transport, as applicable, in such additional wire center(s).

- 6.9.1.10.3 For purposes of Section 6.9.1.10, BellSouth shall make available Dark Fiber Transport that was in service for Clearwave Communications in a wire center on the Subsequent Wire Center List as of the tenth (10th) business day after the date of BellSouth's CNL identifying the Subsequent Wire Center List (Subsequent Embedded Base) until ninety (90) days after the tenth (10th) business day from the date of BellSouth's CNL identifying the Subsequent Wire Center List (Subsequent Transition Period).
- 6.9.1.10.4 Subsequent disconnects or loss of End Users shall be removed from the Subsequent Embedded Base.
- 6.9.1.10.5 The rates set forth in Exhibit B shall apply to the Subsequent Embedded Base during the Subsequent Transition Period.
- 6.9.1.10.6 No later than forty (40) days from BellSouth's CNL identifying the Subsequent Wire Center List Clearwave Communications shall submit a spreadsheet(s) identifying the Subsequent Embedded Base of circuits to be disconnected or converted to other BellSouth services. The Parties shall negotiate a project schedule for the Conversion of the Subsequent Embedded Base.
- 6.9.1.10.6.1 If Clearwave Communications fails to submit the spreadsheet(s) specified in Section 6.9.1.10.6 above for all of its Subsequent Embedded Base within forty (40) days after the date of BellSouth's CNL identifying the Subsequent Wire Center List, BellSouth will identify Clearwave Communications's remaining Subsequent Embedded Base, if any, and will transition such circuits to the equivalent tariffed BellSouth service(s). Those circuits identified and transitioned by BellSouth shall be subject to the applicable disconnect charges as set forth in this Agreement and the full nonrecurring charges for installation of the equivalent tariffed BellSouth service as set forth in BellSouth's tariffs.
- 6.9.1.10.6.2 For Subsequent Embedded Base circuits converted pursuant to Section 6.9.1.10.6 above or transitioned pursuant to Section 6.9.1.10.6.1 above, the applicable recurring tariff charges shall apply as of the earlier of the date each circuit is converted or transitioned, as applicable, or the first day after the end of the Subsequent Transition Period.
- 6.10 <u>Rearrangements</u>
- 6.10.1 Rearrangement of a dedicated transport or combination that includes dedicated transport that requires a CFA change: A request to move a working Clearwave Communications circuit from one CFA to another Clearwave Communications CFA, where both CFAs terminate in the same BellSouth Central Office (Change in CFA), shall not constitute the establishment of new service. The applicable rates

set forth in Exhibit A. Requests to reterminate one end of a facility that is not a Change in CFA constitute the establishment of new service and require disconnection of existing service and the applicable rates set forth in Exhibit A shall apply.

- 6.10.2 Requests to reterminate one end of a facility that is not a Change in CFA constitute the establishment of new service and require disconnection of existing service and the applicable rates set forth in Exhibit A shall apply.
- 6.10.3 Upon request of Clearwave Communications, BellSouth shall project manage the Change in CFA or retermination of Dedicated Transport and combinations that include transport as described in Sections 6.10.1 and 6.10.2 above and Clearwave Communications may request OC-TS for such orders.
- 6.10.4 BellSouth shall accept a LOA between Clearwave Communications and another carrier that will allow Clearwave Communications to connect Dedicated Transport or Combination that includes Dedicated Transport to the other carrier's collocation space or to another carrier's CFA associated with higher bandwidth transport.
- 6.10.5 Rearrangement of an EEL to a standalone UNE-L that requires a CFA change: Clearwave Communications may utilize the EEL to UNE-L retermination process, as described in BellSouth's guides available on its web site, to disconnect an EEL circuit and reterminate the Loop portion of the former EEL circuit to a collocation arrangement in the End User Serving Wire Center as a standalone UNE Loop. When using this process, the existing Loop portion of the EEL will be re-used and the resulting standalone Loop will be subject to the rates, terms and conditions for that particular Loop as set forth in this Attachment. This process will apply only to EELs that include as a part of its combination a DS1 Loop, UVL-SL2 Loop, 4-Wire UDL Loop (64, 56 kbs) and a 2-Wire ISDN Loop.
- 6.10.6 BellSouth shall charge the applicable EEL to UNE-L retermination rates found in Exhibit A. Clearwave Communications shall also be charged applicable manual service order, collocation cross-connect and EEL disconnect charges a set forth in Exhibit A of this Attachment.
- 6.10.7 The EEL to UNE-L retermination process is not available when the rearrangement requires a dispatch outside the serving wire center where the Loop terminates. If an outside dispatch is required, or if Clearwave Communications elects not to utilize the EEL to UNE-L retermination process, Clearwave Communications must submit an LSR to disconnect the entire EEL circuit, and must submit a separate LSR for the requested standalone Loop. In such cases, Clearwave Communications will be charged the EEL disconnect charges and the full nonrecurring rates for installation of a new Loop, as set forth in Exhibit A.

7 Call Related Databases and Signaling

- 7.1 Call Related Databases are the databases other than OSS, that are used in signaling networks, for billing and collection, or the transmission, routing or other provision of a Telecommunications Service. Notwithstanding anything to the contrary herein, BellSouth shall only provide unbundled access to call related databases and signaling including but not limited to, BellSouth Switched Access 8XX Toll Free Dialing Ten Digit Screening Service, LIDB, Signaling, Signaling Link Transport, STP, SS7 AIN Access, Service Control Point(SCP\Databases, Local Number Portability (LNP) Databases and Calling Name (CNAM) Database Service pursuant to this Agreement where BellSouth is required to provide and is providing Local Switching or UNE-P to Clearwave Communications pursuant to this Agreement.
- 7.2 <u>BellSouth Switched Access (SWA) 8XX Toll Free Dialing Ten Digit Screening</u> Service
- 7.2.1 The BellSouth SWA 8XX Toll Free Dialing Ten Digit Screening Service database (8XX SCP Database) is a SCP that contains customer record information and the functionality to provide call-handling instructions for 8XX calls. The 8XX SCP IN software stores data downloaded from the national SMS/8XX database and provides the routing instructions in response to queries from the SSP or tandem. The BellSouth SWA 8XX Toll Free Dialing Ten Digit Screening Service (8XX TFD Service) utilizes the 8XX SCP Database to provide identification and routing of the 8XX calls, based on the ten digits dialed. At Clearwave Communications's option, 8XX TFD Service is provided with or without POTS number delivery, dialing number delivery, and other optional complex features as selected by Clearwave Communications.
- 7.2.2 The 8XX SCP Database is designated to receive and respond to queries using the ANSI Specification of SS7 protocol.
- 7.3 <u>LIDB</u>
- 7.3.1 LIDB is a transaction-oriented database accessible through Common Channel Signaling (CCS) networks. For access to LIDB, Clearwave Communications must purchase appropriate signaling links pursuant to Section 7.4 below. LIDB contains records associated with End User Line Numbers and Special Billing Numbers. LIDB accepts queries from other Network Elements and provides appropriate responses. The query originator need not be the owner of LIDB data. LIDB queries include functions such as screening billed numbers that provides the ability to accept Collect or Third Number Billing calls and validation of Telephone Line Number based non-proprietary calling cards. The interface for the LIDB functionality is the interface between BellSouth's CCS network and other CCS networks. LIDB also interfaces to administrative systems.
- 7.3.2 <u>Technical Requirements</u>

- 7.3.2.1 BellSouth will offer to Clearwave Communications any additional capabilities that are developed for LIDB during the life of this Agreement.
- 7.3.2.2 BellSouth shall process Clearwave Communications's customer records in LIDB at least at parity with BellSouth customer records, with respect to other LIDB functions. BellSouth shall indicate to Clearwave Communications what additional functions (if any) are performed by LIDB in the BellSouth network.
- 7.3.2.3 Within two (2) weeks after a request by Clearwave Communications, BellSouth shall provide Clearwave Communications with a list of the customer data items, which Clearwave Communications would have to provide in order to support each required LIDB function. The list shall indicate which data items are essential to LIDB function and which are required only to support certain services. For each data item, the list shall show the data formats, the acceptable values of the data item and the meaning of those values.
- 7.3.2.4 BellSouth shall provide LIDB systems for which operating deficiencies that would result in calls being blocked shall not exceed thirty (30) minutes per year.
- 7.3.2.5 BellSouth shall provide LIDB systems for which operating deficiencies that would not result in calls being blocked shall not exceed twelve (12) hours per year.
- 7.3.2.6 BellSouth shall provide LIDB systems for which the LIDB function shall be in overload no more than twelve (12) hours per year.
- 7.3.2.7 All additions, updates and deletions of Clearwave Communications data to the LIDB shall be solely at the direction of Clearwave Communications. Such direction from Clearwave Communications will not be required where the addition, update or deletion is necessary to perform standard fraud control measures (e.g., calling card auto-deactivation).
- 7.3.2.8 BellSouth shall provide priority updates to LIDB for Clearwave Communications data upon Clearwave Communications's request (e.g., to support fraud detection), via password-protected telephone card, facsimile, or electronic mail within one (1) hour of notice from the established BellSouth contact.
- 7.3.2.9 BellSouth shall provide LIDB systems such that no more than 0.01% of Clearwave Communications customer records will be missing from LIDB, as measured by Clearwave Communications audits. BellSouth will audit Clearwave Communications records in LIDB against Data Base Administration System (DBAS) to identify record mismatches and provide this data to a designated Clearwave Communications contact person to resolve the status of the records and BellSouth will update system appropriately. BellSouth will refer record of mismatches to Clearwave Communications within one (1) business day of audit. Once reconciled records are received back from Clearwave Communications, BellSouth will update LIDB the same business day if less than five hundred (500)

records are received before 1:00 p.m. Central Time. If more than five hundred (500) records are received, BellSouth will contact Clearwave Communications to negotiate a time frame for the updates, not to exceed three (3) business days.

- 7.3.2.10 BellSouth shall perform backup and recovery of all of Clearwave Communications's data in LIDB including sending to LIDB all changes made since the date of the most recent backup copy, in at least the same time frame BellSouth performs backup and recovery of BellSouth data in LIDB for itself. Currently, BellSouth performs backups of the LIDB for itself on a weekly basis; and when a new software release is scheduled, a backup is performed prior to loading the new release.
- 7.3.2.11 BellSouth shall provide Clearwave Communications with LIDB reports of data which are missing or contain errors, as well as any misrouted errors, within a reasonable time period as negotiated between Clearwave Communications and BellSouth.
- 7.3.2.12 BellSouth shall prevent any access to or use of Clearwave Communications data in LIDB by BellSouth personnel that are outside of established administrative and fraud control personnel, or by any other Party that is not authorized by Clearwave Communications in writing.
- 7.3.2.13 BellSouth shall provide Clearwave Communications performance of the LIDB Data Screening function, which allows a LIDB to completely or partially deny specific query originators access to LIDB data owned by specific data owners, for Customer Data that is part of an NPA-NXX or RAO-0/1XX wholly or partially owned by Clearwave Communications at least at parity with BellSouth Customer Data. BellSouth shall obtain from Clearwave Communications the screening information associated with LIDB Data Screening of Clearwave Communications data in accordance with this requirement. BellSouth currently does not have LIDB Data Screening capabilities. When such capability is available, BellSouth shall offer it to Clearwave Communications under the BFR/NBR Process as set forth in Attachment 11.
- 7.3.2.14 BellSouth shall accept queries to LIDB associated with Clearwave Communications customer records and shall return responses in accordance with industry standards.
- 7.3.2.15 BellSouth shall provide mean processing time at the LIDB within 0.50 seconds under normal conditions as defined in industry standards.
- 7.3.2.16 BellSouth shall provide processing time at the LIDB within one (1) second for ninety-nine percent (99%) of all messages under normal conditions as defined in industry standards.
- 7.3.3 <u>Interface Requirements</u>

- 7.3.3.1 BellSouth shall offer LIDB in accordance with the requirements of this subsection.
- 7.3.3.2 The interface to LIDB shall be in accordance with the technical references contained within.
- 7.3.3.3 The CCS interface to LIDB shall be the standard interface described herein.
- 7.3.3.4 The LIDB Data Base interpretation of the ANSI-TCAP messages shall comply with the technical reference herein. Global Title Translation (GTT) shall be maintained in the signaling network in order to support signaling network routing to the LIDB.
- 7.3.3.5 The application of the LIDB rates contained in Exhibit A will be based on a Percent CLEC LIDB Usage (PCLU) factor. Clearwave Communications shall provide BellSouth a PCLU. The PCLU will be applied to determine the percentage of total LIDB usage to be billed to the other Party at local rates. Clearwave Communications shall update its PCLU on the first of January, April, July and October and shall send it to BellSouth to be received no later than thirty (30) calendar days after the first of each such month based on local usage for the past three months ending the last day of December, March, June and September, respectively. Requirements associated with PCLU calculation and reporting shall be as set forth in BellSouth's Jurisdictional Factors Reporting Guide.
- 7.4 <u>Signaling.</u> BellSouth shall offer access to signaling and access to BellSouth's signaling databases subject to compatibility testing and at the terms and conditions set forth in Attachment 3 and at the rates set forth in Exhibit A. BellSouth may provide mediated access to BellSouth signaling systems and databases. Available signaling elements include signaling links, STPs and SCPs. Signaling functionality will be available with both A-link and B-link connectivity.
- 7.4.1 <u>Signaling Link Transport.</u> Signaling Link Transport is a set of two (2) or four (4) dedicated 56 kbps transmission paths between Clearwave Communications designated SPOI that provide appropriate physical diversity.
- 7.4.1.1 <u>Technical Requirements</u>
- 7.4.1.1.1 Signaling Link Transport shall consist of full duplex mode fifty-six (56) kbps transmission paths and shall perform in the following two (2) ways:
- 7.4.1.1.1 As an "A-link" Signaling Link Transport is a connection between a switch or SCP and a home STP switch pair; and
- 7.4.1.1.2 As a "B-link" Signaling Link Transport is a connection between two (2) STP switch pairs in different company networks (e.g., between two (2) STP switch pairs for two (2) CLECs).

- 7.4.1.2 Signaling Link Transport shall consist of two (2) or more signaling link layers as follows:
- 7.4.1.2.1 An A-link layer shall consist of two (2) links; and
- 7.4.1.2.2 A B-link layer shall consist of four (4) links.
- 7.4.1.3 A signaling link layer shall satisfy interoffice and intraoffice diversity of facilities and equipment, such that:
- 7.4.1.3.1 No single failure of facilities or equipment causes the failure of both links in an Alink layer (i.e., the links should be provided on a minimum of two (2) separate physical paths end-to-end); and
- 7.4.1.3.2 No two (2) concurrent failures of facilities or equipment shall cause the failure of all four (4) links in a B-link layer (i.e., the links should be provided on a minimum of three (3) separate physical paths end-to-end).
- 7.4.2 <u>Interface Requirements.</u> There shall be a DS1 (1.544 Mbps) interface at Clearwave Communications's designated SPOIs. Each fifty-six (56) kbps transmission path shall appear as a DS0 channel within the DS1 interface.
- 7.4.3 <u>STP.</u> An STP is a signaling network function that includes all of the capabilities provided by the signaling transfer point switches and their associated signaling links that enables the exchange of SS7 messages among and between switching elements, database elements and signaling transfer point switches.
- 7.4.3.1 <u>Technical Requirements</u>
- 7.4.3.1.1 STPs shall provide access to BellSouth Local Switching or Tandem Switching and to BellSouth SCPs/Databases connected to BellSouth SS7 network. STPs also provide access to third party local or tandem switching and third party provided STPs.
- 7.4.3.1.2 The connectivity provided by STPs shall fully support the functions of all other Network Elements connected to the BellSouth SS7 network. This includes the use of the BellSouth SS7 network to convey messages that neither originate nor terminate at a signaling end point directly connected to the BellSouth SS7 network (i.e., transit messages). When the BellSouth SS7 network is used to convey transit messages, there shall be no alteration of the Integrated Services Digital Network User Part (ISDNUP) or Transaction Capabilities Application Part (TCAP) user data that constitutes the content of the message. Rates for ISDNUP and TCAP messages are as set forth in Exhibit A.
- 7.4.3.1.3 If a BellSouth tandem switch routes traffic, based on dialed or translated digits, on SS7 trunks between a Clearwave Communications local switch and third party local switch, the BellSouth SS7 network shall convey the TCAP messages that are

necessary to provide Call Management features (Automatic Callback, Automatic Recall, and Screening List Editing) between Clearwave Communications local STPs and the STPs that provide connectivity with the third party local switch, even if the third party local switch is not directly connected to BellSouth STPs.

- 7.4.3.1.4 STPs shall provide all functions of the SCCP necessary for Class 0 (basic connectionless) service as defined in Telcordia ANSI Interconnection Requirements. This includes GTT and SCCP Management procedures, as specified in ANSI T1.112.4. Where the destination signaling point is a Clearwave Communications or third party local or tandem switching system directly connected to BellSouth SS7 network, BellSouth shall perform final GTT of messages to the destination and SCCP Subsystem Management of the destination. In all other cases, BellSouth shall perform intermediate GTT of messages to a gateway pair of STPs in an SS7 network connected with BellSouth SS7 network and shall not perform SCCP Subsystem Management of the destination. If BellSouth performs final GTT to a Clearwave Communications database, then Clearwave Communications agrees to provide BellSouth with the Destination Point Code for Clearwave Communications database.
- 7.4.3.1.5 STPs shall provide all functions of the Operations, Maintenance and Administration Part (OMAP) as specified in applicable industry standard technical references, which may include, where available in BellSouth's network, MTP Routing Verification Test (MRVT) and SCCP Routing Verification Test (SRVT).
- 7.4.3.1.6 Where the destination signaling point is a BellSouth local or tandem switching system or database, or is a Clearwave Communications or third party local or tandem switching system directly connected to the BellSouth SS7 network, STPs shall perform MRVT and SRVT to the destination signaling point. In all other cases, STPs shall perform MRVT and SRVT to a gateway pair of STPs in an SS7 network connected with the BellSouth SS7 network. This requirement may be superseded by the specifications for Internetwork MRVT and SRVT when these become approved ANSI standards and available capabilities of BellSouth STPs.
- 7.4.4 <u>SS7</u>
- 7.4.4.1 When technically feasible and upon request by Clearwave Communications, SS7 AIN Access shall be made available in association with switching. SS7 AIN Access is the provisioning of AIN 0.1 triggers in an equipped BellSouth local switch and interconnection of the BellSouth SS7 network with Clearwave Communications's SS7 network to exchange TCAP queries and responses with a Clearwave Communications SCP.
- 7.4.4.2 SS7 AIN Access shall provide Clearwave Communications SCP access to an equipped BellSouth local switch via interconnection of BellSouth's SS7 and Clearwave Communications SS7 Networks. BellSouth shall offer SS7 AIN Access through its STPs. If BellSouth requires a mediation device on any part of

its network specific to this form of access, BellSouth must route its messages in the same manner. The interconnection arrangement shall result in the BellSouth local switch recognizing the Clearwave Communications SCP as at least at parity with BellSouth's SCPs in terms of interfaces, performance and capabilities.

- 7.4.4.3 <u>Interface Requirements</u>
- 7.4.4.3.1 BellSouth shall provide the following STP options to connect Clearwave Communications or Clearwave Communications-designated Local Switching systems to the BellSouth SS7 network:
- 7.4.4.3.1.1 An A-link interface from Clearwave Communications Local Switching systems; and
- 7.4.4.3.1.2 A B-link interface from Clearwave Communications local STPs.
- 7.4.4.3.2Each type of interface shall be provided by one (1) or more layers of signaling
links.
- 7.4.4.3.3 The SPOI for each link shall be located at a cross-connect element in the CO where the BellSouth STP is located. There shall be a DS1 or higher rate transport interface at each of the SPOIs. Each signaling link shall appear as a DS0 channel within the DS1 or higher rate interface.
- 7.4.4.3.4 BellSouth shall provide intraoffice diversity between the SPOI and BellSouth STPs so that no single failure of intraoffice facilities or equipment shall cause the failure of both B-links in a layer connecting to a BellSouth STP.
- 7.4.4.3.5 STPs shall provide all functions of the MTP as defined in the applicable industry standard technical references.
- 7.4.4.4 <u>Message Screening</u>
- 7.4.4.1 BellSouth shall set message screening parameters so as to accept valid messages from Clearwave Communications local or tandem switching systems destined to any signaling point within BellSouth's SS7 network where the Clearwave Communications switching system has a valid signaling relationship.
- 7.4.4.2 BellSouth shall set message screening parameters so as to pass valid messages from Clearwave Communications local or tandem switching systems destined to any signaling point or network accessed through BellSouth's SS7 network where the Clearwave Communications switching system has a valid signaling relationship.
- 7.4.4.3 BellSouth shall set message screening parameters so as to accept and pass/send valid messages destined to and from Clearwave Communications from any signaling point or network interconnected through BellSouth's SS7 network where the Clearwave Communications SCP has a valid signaling relationship.

7.4.5 <u>SCP/Databases</u>

- 7.4.5.1 Call Related Databases provide the storage of, access to, and manipulation of information required to offer a particular service and/or capability. BellSouth shall provide access to the following Databases: LNP, LIDB, Toll Free Number Database, ALI/DMS, and CNAM Database. BellSouth also provides access to SCE/SMS application databases and DA.
- 7.4.5.2 A SCP is deployed in a SS7 network that executes service application logic in response to SS7 queries sent to it by a switching system also connected to the SS7 network. SMS provides operational interfaces to allow for provisioning, administration and maintenance of subscriber data and service application data stored in SCPs.
- 7.4.5.3 <u>Technical Requirements for SCPs/Databases</u>
- 7.4.5.3.1 BellSouth shall provide physical access to SCPs through the SS7 network and protocols with TCAP as the application layer protocol.
- 7.4.5.3.2 BellSouth shall provide physical interconnection to databases via industry standard interfaces and protocols (e.g., SS7, ISDN and X.25).
- 7.4.5.3.3 The reliability of interconnection options shall be consistent with requirements for diversity and survivability.
- 7.5 <u>LNP Database.</u> The Permanent Number Portability (PNP) database supplies routing numbers for calls involving numbers that have been ported from one local service provider to another. BellSouth agrees to provide access to the PNP database at rates, terms and conditions as set forth by BellSouth and in accordance with an effective FCC or Commission directive.
- 7.6 <u>CNAM Database Service</u>
- 7.6.1 CNAM is the ability to associate a name with the calling party number, allowing the End User (to which a call is being terminated) to view the calling party's name before the call is answered. The calling party's information is accessed by queries launched to the CNAM database. This service also provides Clearwave Communications the opportunity to load and store its subscriber names in the BellSouth CNAM SCPs.
- 7.6.2 Clearwave Communications shall submit to BellSouth a notice of its intent to access and utilize BellSouth CNAM Database Services. Said notice shall be in writing no less than sixty (60) days prior to Clearwave Communications's access to BellSouth's CNAM Database Services and shall be addressed to Clearwave Communications's Local Contract Manager.

- 7.6.2.1 Clearwave Communications's End Users' names and numbers related to UNE-P Services and shall be stored in the BellSouth CNAM database, and shall be available, on a per query basis only, to all entities that launch queries to the BellSouth CNAM database. BellSouth, at its sole discretion, may opt to interconnect with and query other calling name databases. In the event BellSouth does not query a third party calling name database that stores the calling party's information, BellSouth cannot deliver the calling party's information to a called End User. In addition, BellSouth cannot deliver the calling party's information where the calling party subscribes to any service that would block or otherwise cause the information to be unavailable.
- 7.6.2.2 For each Clearwave Communications End User that subscribes to a switch based vertical feature providing calling name information to that End User for calls received, BellSouth will launch a query on a per call basis to the BellSouth CNAM database, or, subject to Section 7.6.2.1 above, to a third party calling name database, to provide calling name information, if available, to Clearwave Communications's End User. Clearwave Communications shall pay the rates set forth in Exhibit A, on a per query basis, for each query to the BellSouth CNAM database made on behalf of an Clearwave Communications End User that subscribes to the appropriate vertical features that support Caller ID or a variation thereof. In addition, Clearwave Communications shall reimburse BellSouth for any charges BellSouth pays to third party calling name database providers for queries launched to such database providers for the benefit of Clearwave Communications's End Users.
- 7.6.3 BellSouth shall bill for CNAM queries the rate set forth in Exhibit A. In the event BellSouth is unable to bill per query, BellSouth shall bill Clearwave Communications at the applicable rates set forth in Exhibit A based on a surrogate of two hundred and fifty-six (256) database queries per month per Clearwave Communications's End Users with the Caller ID feature.
- 7.7 <u>SCE/SMS AIN Access</u>
- 7.7.1 BellSouth's SCE/SMS AIN Access shall provide Clearwave Communications the capability to create service applications in a BellSouth SCE and deploy those applications in a BellSouth SMS to a BellSouth SCP.
- 7.7.2 BellSouth's SCE/SMS AIN Access shall provide access to SCE hardware, software, testing and technical support (e.g., help desk, system administrator) resources available to Clearwave Communications. Training, documentation, and technical support will address use of SCE and SMS access and administrative functions but will not include support for the creation of a specific service application.
- 7.7.3 BellSouth SCP shall partition and protect Clearwave Communications service logic and data from unauthorized access.

- 7.7.4 When Clearwave Communications selects SCE/SMS AIN Access, BellSouth shall provide training, documentation, and technical support to enable Clearwave Communications to use BellSouth's SCE/SMS AIN Access to create and administer applications.
- 7.7.5 Clearwave Communications access will be provided via remote data connection (e.g., dial-in, ISDN).
- 7.7.6 BellSouth shall allow Clearwave Communications to download data forms and/or tables to BellSouth SCP via BellSouth SMS without intervention from BellSouth.

8 Automatic Location Identification/Data Management System

- 8.1 <u>911 and E911 Databases</u>
- 8.1.1 BellSouth shall provide Clearwave Communications with nondiscriminatory access to 911 and E911 databases on an unbundled basis, in accordance with 47 C.F.R. § 51.319 (f).
- 8.1.2 The ALI/DMS database contains End User information (including name, address, telephone information, and sometimes special information from the local service provider or End User) used to determine to which PSAP to route the call. The ALI/DMS database is used to provide enhanced routing flexibility for E911. Clearwave Communications will be required to provide the BellSouth 911 database vendor daily service order updates to E911 database in accordance with Section 8.2.1 below.
- 8.2 <u>Technical Requirements</u>
- 8.2.1 BellSouth's 911 database vendor shall provide Clearwave Communications the capability of providing updates to the ALI/DMS database through a specified electronic interface. Clearwave Communications shall contact BellSouth's 911 database vendor directly to request interface. Clearwave Communications shall provide updates directly to BellSouth's 911 database vendor on a daily basis. Updates shall be the responsibility of Clearwave Communications and BellSouth shall not be liable for the transactions between Clearwave Communications and BellSouth's 911 database vendor.
- 8.2.2 It is Clearwave Communications's responsibility to retrieve and confirm statistical data and to correct errors obtained from BellSouth's 911 database vendor on a daily basis. All errors will be assigned a unique error code and the description of the error and the corrective action is described in the CLEC Users Guide for Facility Based Providers that is found on the BellSouth Interconnection Web site.
- 8.2.3 Clearwave Communications shall conform to the BellSouth standards as described in the CLEC Users Guide to E911 for Facilities Based Providers that is located on

the BellSouth's Interconnection Web site: www.interconnection.bellsouth.com/guides.

- 8.2.4 Stranded Unlocks are defined as End User records in BellSouth's ALI/DMS database that have not been migrated for over ninety (90) days to Clearwave Communications, as a new provider of local service to the End User. Stranded Unlocks are those End User records that have been "unlocked" by the previous local exchange carrier that provided service to the End User and are open for Clearwave Communications to assume responsibility for such records.
- 8.2.5 Based upon End User record ownership information available in the NPAC database, BellSouth shall provide a Stranded Unlock annual report to Clearwave Communications that reflects all Stranded Unlocks that remain in the ALI/DMS database for over ninety (90) days. Clearwave Communications shall review the Stranded Unlock report, identify its End User records and request to either delete such records or migrate the records to Clearwave Communications within two (2) months following the date of the Stranded Unlock report provided by BellSouth. Clearwave Communications shall reimburse BellSouth for any charges BellSouth's database vendor imposes on BellSouth for the deletion of Clearwave Communications's records.
- 8.3 <u>911 PBX Locate Service®.</u> 911 PBX Locate Service is comprised of a database capability and a separate transport component.
- 8.3.1 <u>Description of Product.</u> The transport component provides a dedicated trunk path from a Private Branch Exchange (PBX) switch to the appropriate BellSouth 911 tandem.
- 8.3.1.1 The database capability allows Clearwave Communications to offer an E911 service to its PBX End Users that identifies to the PSAP the physical location of the Clearwave Communications PBX 911 End User station telephone number for the 911 call that is placed by the End User.
- 8.3.2 Clearwave Communications may order either the database capability or the transport component as desired or Clearwave Communications may order both components of the service.
- 8.3.3 <u>911 PBX Locate Database Capability.</u> Clearwave Communications's End User or Clearwave Communications's End User's database management agent (DMA) must provide the End User PBX station telephone numbers and corresponding address and location data to BellSouth's 911 database vendor. The data will be loaded and maintained in BellSouth's ALI database.
- 8.3.4 Ordering, provisioning, testing and maintenance shall be provided by Clearwave Communications pursuant to the 911 PBX Locate Marketing Service Description (MSD) that is located on the BellSouth Interconnection Web site.

- 8.3.5 Clearwave Communications's End User, or Clearwave Communications's End User DMA must provide ongoing updates to BellSouth's 911 database vendor within a commercially reasonable timeframe of all PBX station telephone number adds, moves and deletions. It will be the responsibility of Clearwave Communications to ensure that the End User or DMA maintain the data pertaining to each End User's extension managed by the 911 PBX Locate Service product. Clearwave Communications should not submit telephone number updates for specific PBX station telephone numbers that are submitted by Clearwave Communications's End User, or Clearwave Communications's End User DMA under the terms of 911 PBX Locate product.
- 8.3.5.1 Clearwave Communications must provision all PBX station numbers in the same LATA as the E911 tandem.
- 8.3.6 Clearwave Communications agrees to release, indemnify, defend and hold harmless BellSouth from any and all loss, claims, demands, suits, or other action, or any liability whatsoever, whether suffered, made, instituted or asserted by Clearwave Communications's End User or by any other party or person, for any personal injury to or death of any person or persons, or for any loss, damage or destruction of any property, whether owned by Clearwave Communications or others, or for any infringement or invasion of the right of privacy of any person or persons, caused or claimed to have been caused, directly or indirectly, by the installation, operation, failure to operate, maintenance, removal, presence, condition, location or use of PBX Locate Service features or by any services which are or may be furnished by BellSouth in connection therewith, including but not limited to the identification of the telephone number, address or name associated with the telephone used by the party or parties accessing 911 services using 911 PBX Locate Service hereunder, except to the extent caused by BellSouth's gross negligence or wilful misconduct. Clearwave Communications is responsible for assuring that its authorized End Users comply with the provisions of these terms and that unauthorized persons do not gain access to or use the 911 PBX Locate Service through user names, passwords, or other identifiers assigned to Clearwave Communications's End User or DMA pursuant to these terms. Specifically, Clearwave Communications's End User or DMA must keep and protect from use by any unauthorized individual identifiers, passwords, and any other security token(s) and devices that are provided for access to this product.
- 8.3.7 Clearwave Communications may only use BellSouth PBX Locate Service solely for the purpose of validating and correcting 911 related data for Clearwave Communications's End Users' telephone numbers for which it has direct management authority.
- 8.3.8 <u>911 PBX Locate Transport Component.</u> The 911 PBX Locate Service transport component requires Clearwave Communications to order a CAMA type dedicated trunk from Clearwave Communications's End User premise to the appropriate BellSouth 911 tandem pursuant to the following provisions.

- 8.3.8.1 Except as otherwise set forth below, a minimum of two (2) End User specific. dedicated 911 trunks are required between the Clearwave Communications's End User premise and the BellSouth 911 tandem as described in BellSouth's TR 73576 and in accordance with the 911 PBX Locate Marketing Service Description located on the BellSouth Interconnection Web site. Clearwave Communications is responsible for connectivity between the End User's PBX and Clearwave Communications's switch or POP location. Clearwave Communications will then order 911 trunks from their switch or POP location to the BellSouth 911 tandem. The dedicated trunks shall be, at a minimum, DS0 level trunks configured as part of a digital interface (delivered over a Clearwave Communications purchased DS1 facility that hands off at a DS1 or higher level digital or optical interface). Clearwave Communications is responsible for ensuring that the PBX switch is capable of sending the calling station's Direct Inward Dial (DID) telephone number to the BellSouth 911 tandem in a specified Multi-frequency (MF) Address Signaling Protocol. If the PBX switch supports Primary Rate ISDN (PRI) and the calling stations are DID numbers, then the 911 call can be transmitted using PRI, and there will be no requirement for the PBX Locate Transport component.
- 8.3.9 <u>Ordering and Provisioning.</u> Clearwave Communications will submit an Access Service Request (ASR) to BellSouth to order a minimum of two (2) End User specific 911 trunks from its switch or POP location to the BellSouth 911 tandem.
- 8.3.9.1 Testing and maintenance shall be provided by Clearwave Communications pursuant to the 911 PBX Locate Marketing Service description that is located on the BellSouth Interconnection Web site.
- 8.3.10 <u>Rates.</u> Rates for the 911 PBX Locate Service database component are set forth in Exhibit A. Trunks and facilities for 911 PBX Locate transport component may be ordered by Clearwave Communications pursuant to the terms and conditions set forth in Attachment 3.

9 White Page Listings

- 9.1 BellSouth shall provide Clearwave Communications and its End Users access to white pages directory listings under the following terms:
- 9.1.1 <u>Listings.</u> Clearwave Communications shall provide all new, changed and deleted listings on a timely basis and BellSouth or its agent will include Clearwave Communications residential and business End User listings in the appropriate White Pages (residential and business) or alphabetical directories in the geographic areas covered by this Agreement. Directory listings will make no distinction between Clearwave Communications and BellSouth End Users. Clearwave Communications shall provide listing information in accordance with the procedures set forth in The BellSouth Business Rules for Local Ordering found at BellSouth's Interconnection Web site.

- 9.1.2 <u>Unlisted/Non-Published End Users.</u> Clearwave Communications will be required to provide to BellSouth the names, addresses and telephone numbers of all Clearwave Communications End Users who wish to be omitted from directories. Unlisted/Non-Published listings will be subject to the rates as set forth in BellSouth's GSST and shall not be subject to wholesale discount.
- 9.1.3 Inclusion of Clearwave Communications End Users in Directory Assistance Database. BellSouth will include and maintain Clearwave Communications End User listings in BellSouth's Directory Assistance databases. Clearwave Communications shall provide such Directory Assistance listings to BellSouth at no charge.
- 9.1.4 <u>Listing Information Confidentiality.</u> BellSouth will afford Clearwave Communications's directory listing information the same level of confidentiality that BellSouth affords its own directory listing information.
- 9.1.5 <u>Additional and Designer Listings.</u> Additional and designer listings will be offered by BellSouth at tariffed rates as set forth in BellSouth's GSST and shall not be subject to the wholesale discount.
- 9.1.6 <u>Rates.</u> So long as Clearwave Communications provides listing information to BellSouth as set forth in Section 9.1.1 above, BellSouth shall provide to Clearwave Communications one (1) basic White Pages directory listing per Clearwave Communications End User at no charge other than applicable service order charges as set forth in BellSouth's tariffs. Except in the case of an LSR submitted solely to port a number from BellSouth, if such listing is requested on the initial LSR associated with the request for services, a single manual service order charge or electronic service order charge, as appropriate, as described in Attachment 6, will apply to both the request for service and the request for the directory listing. Where a subsequent LSR is placed solely to request a directory listing, or is placed to port a number and request a directory listing, separate service order charges as set forth in BellSouth's tariffs shall apply, as well as the manual service order charge or the electronic service order charge, as appropriate, as described in Attachment 6.
- 9.2 <u>Directories.</u> BellSouth or its agent shall make available White Pages directories to Clearwave Communications End User at no charge or as specified in a separate agreement between Clearwave Communications and BellSouth's agent.
- 9.3 Procedures for submitting Clearwave Communications Subscriber Listing Information (SLI) are found in The BellSouth Business Rules for Local Ordering found at BellSouth's Interconnection Web site.
- 9.3.1 Clearwave Communications authorizes BellSouth to release all Clearwave Communications SLI provided to BellSouth by Clearwave Communications to qualifying third parties pursuant to either a license agreement or BellSouth's

Directory Publishers Database Service (DPDS), GSST. Such Clearwave Communications SLI shall be intermingled with BellSouth's own End User listings and listings of any other CLEC that has authorized a similar release of SLI.

- 9.3.2 No compensation shall be paid to Clearwave Communications for BellSouth's receipt of Clearwave Communications SLI, or for the subsequent release to third parties of such SLI. In addition, to the extent BellSouth incurs costs to modify its systems to enable the release of Clearwave Communications's SLI, or costs on an ongoing basis to administer the release of Clearwave Communications SLI, Clearwave Communications shall pay to BellSouth its proportionate share of the reasonable costs associated therewith. At any time that costs may be incurred to administer the release of Clearwave Communications does not wish to pay its proportionate share of these reasonable costs, Clearwave Communications may instruct BellSouth that it does not wish to release its SLI to independent publishers, and Clearwave Communications will be liable for all costs incurred until the effective date of the agreement.
- 9.3.3 Neither BellSouth nor any agent shall be liable for the content or accuracy of any SLI provided by Clearwave Communications under this Agreement. Clearwave Communications shall indemnify, except to the extent caused by BellSouth's gross negligence or willful misconduct, hold harmless and defend BellSouth and its agents from and against any damages, losses, liabilities, demands, claims, suits, judgments, costs and expenses (including but not limited to reasonable attorneys' fees and expenses) arising from BellSouth's tariff obligations or otherwise and resulting from or arising out of any third party's claim of inaccurate Clearwave Communications listings or use of the SLI provided pursuant to this Agreement. BellSouth may forward to Clearwave Communications any complaints received by BellSouth relating to the accuracy or quality of Clearwave Communications listings.
- 9.3.4 Listings and subsequent updates will be released consistent with BellSouth system changes and/or update scheduling requirements.

| UNBUNDLED | NETWORK ELEMENTS - Kentucky | | | | | | | | | | | | Attachment: | 2 Exh A | | 1 |
|-------------------------|---|----------|----------|---------------------------------|--------------|-----------------|----------------|---------------|-----------------|-----------------|---------------|-------------|------------------|----------------|----------------|------------|
| | | | | | | | | | | | | | Incremental | Incremental | Incremental | Incrementa |
| | | | | | | | | | | | Submitted | Submitted | Charge - | Charge - | Charge - | Charge - |
| | | Interi | _ | | | | | | | | Elec | Manually | Manual Svc | Manual Svc | Manual Svc | Manual Sv |
| CATEGORY | RATE ELEMENTS | m | Zone | BCS | USOC | | | RATES(\$) | | | per LSR | per LSR | Order vs. | Order vs. | Order vs. | Order vs. |
| | | | | | | | | | | | | | Electronic- | Electronic- | Electronic- | Electronic |
| | | | | | | | | | | | | | 1st | Add'l | Disc 1st | Disc Add |
| | | | | | | 1 | Nonree | curring | Nonrecurring | Disconnect | | | OSS | Rates(\$) | | |
| | | | | | | Rec | First | Add'l | First | Add'l | SOMEC | SOMAN | SOMAN | SOMAN | SOMAN | SOMAN |
| | | | | | | | | | | | | | | | | |
| | Cone" shown in the sections for stand-alone loops or loops as www.interconnection.bellsouth.com/become a clec/html/inter | | | | ographically | Deaveraged U | NE Zones. To | view Geograph | hically Deavera | aged UNE Zone | e Designatio | ons by Cent | ral Office, refe | er to internet | Website: | |
| | SUPPORT SYSTEMS (OSS) - "REGIONAL RATES" | rconnec | tion.nt | m | | r | | | | | 1 | | 1 | 1 | | 1 |
| | (1) CLEC should contact its contract negotiator if it prefers th | e "state | specif | fic" OSS charges as (| ordered by t | he State Comm | issions. The (| OSS charges c | urrently contai | ned in this rat | e exhibit are | the BellSo | uth "regional | " service orde | ring charges. | . CLEC may |
| | ither the state specific Commission ordered rates for the servi | | | | | | | | | | | | | | | |
| | (2) Any element that can be ordered electronically will be bill | | | | | | | | | | | | | | | |
| that ca | nnot be ordered electronically at present per the LOH, the list | ed SOM | IEC rate | e in this category ref | ects the cha | arge that would | be billed to a | CLEC once ele | ectronic orderi | ng capabilities | come on-li | ne for that | element. Othe | erwise, the m | anual ordering | g charge, |
| | OSS - Electronic Service Order Charge, Per Local Service | | | | | | | | | | | | | | | |
| | Request (LSR) - UNE Only OSS - Manual Service Order Charge, Per Local Service Request | | | | SOMEC | | 3.50 | 0.00 | 3.50 | 0.00 | | | | | | |
| | (LSR) - UNE Only | | | | SOMAN | | 7.86 | 0.00 | 0.99 | 0.00 | | | | | | |
| UNE SERVICE | DATE ADVANCEMENT CHARGE | | | | 0011111 | İ. | 1.00 | 0.00 | 0.00 | 0.00 | | | | | | 1 |
| | The Expedite charge will be maintained commensurate with | BellSou | th's FC | | n 5 as appli | cable. | | | | | | | | | | |
| | | | | UAL, UEANL, UCL, | | | | | | | | | | | | |
| | | | | UEF, UDF, UEQ, | | | | | | | | | | | | |
| | | | | UDL, UENTW, UDN, UEA, UHL, ULC, | | | | | | | | | | | | |
| | | | | USL, U1T12, U1T48, | | | | | | | | | | | | |
| | | | | U1TD1, U1TD3, | | | | | | | | | | | | |
| | | | | U1TDX, U1TO3, | | | | | | | | | | | | |
| | | | | U1TS1, U1TVX, | | | | | | | | | | | | |
| | | | | UC1BC, UC1BL, | | | | | | | | | | | | |
| | | | | UC1CC, UC1CL, | | | | | | | | | | | | |
| | | | | UC1DC, UC1DL, | | | | | | | | | | | | |
| | | | | UC1EC, UC1EL, UC1FC, UC1FL, | | | | | | | | | | | | |
| | | | | UC1GC, UC1GL, | | | | | | | | | | | | |
| | | | | UC1HC, UC1HL, | | | | | | | | | | | | |
| | | | | UDL12, UDL48, | | | | | | | | | | | | |
| | | | | UDLO3, UDLSX, | | | | | | | | | | | | |
| | | | | UE3, ULD12, | | | | | | | | | | | | |
| | | | | ULD48, ULDD1, | | | | | | | | | | | | |
| | | | | ULDD3, ULDDX, ULDO3, ULDS1, | | | | | | | | | | | | |
| | | | | ULDVX, UNC1X, | | | | | | | | | | | | |
| | | | | UNC3X, UNCDX, | | | | | | | | | | | | |
| | | | | UNCNX, UNCSX, | | | | | | | | | | | | |
| | | | | UNCVX, UNLD1, | | | | | | | | | | | | |
| | | | | UNLD3, UXTD1, | | | | | | | | | | | | |
| | | | | UXTD3, UXTS1, | | | | | | | | | | | | |
| | | | | U1TUC, U1TUD, | | | | | | | | | | | | |
| | UNE Expedite Charge per Circuit or Line Assignable USOC, per | | | U1TUB, U1TUA,NTCVG, | | | | | | | | | | | | |
| | Day | | | NTCUD, NTCD1 | SDASP | | 200.00 | | | | | | | | | |
| ORDER MODI | FICATION CHARGE | | | | | 1 | 200.00 | | | | | | | | | 1 |
| | Order Modification Charge (OMC) | | 1 | <u> </u> | | | 33.37 | 0.00 | 0.00 | 0.00 | | | İ | İ | | |
| | Order Modification Additional Dispatch Charge (OMCAD) | | | | | | 150.00 | 0.00 | 0.00 | 0.00 | | | | | | |
| | EXCHANGE ACCESS LOOP | | | | | | | | | | | | | | | |
| 2-WIRI | E ANALOG VOICE GRADE LOOP | | | | | | | | ļ | | | | | | | |
| | 2-Wire Analog Voice Grade Loop - Service Level 2 w/Loop or Ground Start Signaling - Zone 1 | | 4 | UEA | UEAL2 | 12.67 | 134.89 | 81.87 | 73.65 | 14.88 | | | | | | |
| ├ ── ├ ── | 2-Wire Analog Voice Grade Loop - Service Level 2 w/Loop or | | 1 | OLA | UEALZ | 12.07 | 134.89 | 01.0/ | / 3.05 | 14.88 | <u> </u> | | | | | <u> </u> |
| | Ground Start Signaling - Zone 2 | | 2 | UEA | UEAL2 | 17.45 | 134.89 | 81.87 | 73.65 | 14.88 | | | | | | |
| | 2-Wire Analog Voice Grade Loop - Service Level 2 w/Loop or | | | - | | | | 201 | | | | | | | | 1 |
| 1 1 | Ground Start Signaling - Zone 3 | | 3 | UEA | UEAL2 | 33.22 | 134.89 | 81.87 | 73.65 | 14.88 | | | | | | |
| | | | | | | | | | | | 1 | | | 1 | | 1 |
| | 2-Wire Analog Voice Grade Loop - Service Level 2 w/Reverse Battery Signaling - Zone 1 | | | UEA | UEAR2 | 12.67 | 134.89 | 81.87 | 73.65 | 14.88 | | | | | | |

| UNBUNDLED | NETWORK ELEMENTS - Kentucky | | | | | | | | | | | | Attachment: | 2 Exh A | | |
|----------------|--|-------------|----------|--------|--------|-------|--------|-----------|--------------|-------|---|---|--|-----------------------------------|---|--|
| CATEGORY | RATE ELEMENTS | Interi m | Zone | BCS | USOC | | | RATES(\$) | | | Svc Order Submitted Elec per LSR | Svc Order Submitted Manually per LSR | Incremental Charge - Manual Svc Order vs. Electronic- 1st | Order vs. Electronic- Add'l | Incremental Charge - Manual Svc Order vs. Electronic- Disc 1st | Incrementa Charge - Manual Svo Order vs. Electronic- Disc Add'l |
| | | | | | | | Nonrec | | Nonrecurring | | | | | Rates(\$) | | |
| | | | | | | Rec | First | Add'l | First | Add'l | SOMEC | SOMAN | SOMAN | SOMAN | SOMAN | SOMAN |
| | 2-Wire Analog Voice Grade Loop - Service Level 2 w/Reverse | | | | | | | | | | | | | | | |
| | Battery Signaling - Zone 2 | | 2 | UEA | UEAR2 | 17.45 | 134.89 | 81.87 | 73.65 | 14.88 | | | | | | |
| | 2-Wire Analog Voice Grade Loop - Service Level 2 w/Reverse Battery Signaling - Zone 3 | | 2 | UEA | UEAR2 | 33.22 | 134.89 | 81.87 | 73.65 | 14.88 | | | | | | |
| ├── ┤── | Switch-As-Is Conversion rate per UNE Loop, Single LSR, (per | | 3 | UEA | UEAR2 | 33.22 | 134.69 | 01.07 | 73.05 | 14.00 | | | | | | |
| | DS0) | | | UEA | URESL | | 24.96 | 3.52 | | | | | | | | |
| | Switch-As-Is Conversion rate per UNE Loop, Spreadsheet, (per | | | OLA | ONEOL | | 24.00 | 0.02 | | | | | | | | |
| | DS0) | | | UEA | URESP | | 26.44 | 5.01 | | | | | | | | |
| | CLEC to CLEC Conversion Charge without outside dispatch | | | UEA | UREWO | | 87.72 | 36.36 | | | | | | | | |
| | Loop Tagging - Service Level 2 (SL2) | | | UEA | URETL | | 11.21 | 1.10 | | | | | | | | |
| 4-WIR | E ANALOG VOICE GRADE LOOP | | | | | | | | | | | | | | | |
| | 4-Wire Analog Voice Grade Loop - Zone 1 | | | UEA | UEAL4 | 29.26 | 164.11 | 112.36 | 78.91 | 18.66 | | | | | | |
| | 4-Wire Analog Voice Grade Loop - Zone 2 | | | UEA | UEAL4 | 34.25 | 164.11 | 112.36 | 78.91 | 18.66 | | | | | | |
| ┝──┼── | 4-Wire Analog Voice Grade Loop - Zone 3 | | 3 | UEA | UEAL4 | 85.06 | 164.11 | 112.36 | 78.91 | 18.66 | | | | | | |
| 1 | Switch-As-Is Conversion rate per UNE Loop, Single LSR, (per DS0) | | | UEA | URESL | | 24.96 | 3.52 | | | | | | | | |
| ├──├ ── | Switch-As-Is Conversion rate per UNE Loop, Spreadsheet, (per | | <u> </u> | ULA | UREOL | | 24.96 | 3.52 | | | | | | | | |
| 1 | DS0) | | | UEA | URESP | | 26.44 | 5.01 | | | | | | | | |
| | CLEC to CLEC Conversion Charge without outside dispatch | | | UEA | UREWO | | 87.72 | 36.36 | | | | | | | | |
| 2-WIR | E ISDN DIGITAL GRADE LOOP | | | 0L/(| ONLIVO | | 01.12 | 00.00 | | - | | | - | | | |
| | 2-Wire ISDN Digital Grade Loop - Zone 1 | | 1 | UDN | U1L2X | 18.44 | 146.77 | 95.02 | 71.38 | 13.83 | | | - | | | |
| | 2-Wire ISDN Digital Grade Loop - Zone 2 | | | UDN | U1L2X | 25.08 | 146.77 | 95.02 | 71.38 | 13.83 | | | | | | |
| | 2-Wire ISDN Digital Grade Loop - Zone 3 | | 3 | UDN | U1L2X | 42.87 | 146.77 | 95.02 | 71.38 | 13.83 | | | | | | |
| | CLEC to CLEC Conversion Charge without outside dispatch | | | UDN | UREWO | | 91.63 | 44.16 | | | | | | | | |
| 2-WIR | E ASYMMETRICAL DIGITAL SUBSCRIBER LINE (ADSL) COMP | ATIBLE | LOOP |) | | | | | | | | | | | | |
| | 2 Wire Unbundled ADSL Loop including manual service inquiry | | | | | | | | | | | | | | | |
| | & facility reservation - Zone 1 | | 1 | UAL | UAL2X | 10.82 | 141.98 | 79.73 | 69.02 | 11.47 | | | | | | |
| | 2 Wire Unbundled ADSL Loop including manual service inquiry | | | | | | | | | | | | | | | |
| ├── ┤── | & facility reservation - Zone 2 | | 2 | UAL | UAL2X | 11.79 | 141.98 | 79.73 | 69.02 | 11.47 | | | | | | |
| | 2 Wire Unbundled ADSL Loop including manual service inquiry & facility reservation - Zone 3 | | 2 | UAL | UAL2X | 12.87 | 141.98 | 79.73 | 69.02 | 11.47 | | | | | | |
| ├── ┤── | 2 Wire Unbundled ADSL Loop without manual service inquiry & | | 3 | UAL | UALZA | 12.07 | 141.90 | 19.13 | 09.02 | 11.47 | | | | | | |
| | facility reservaton - Zone 1 | | 1 | UAL | UAL2W | 10.82 | 121.18 | 69.00 | 69.09 | 11.54 | | | | | | |
| | 2 Wire Unbundled ADSL Loop without manual service inquiry & | | · · | UAL | UALZW | 10.02 | 121.10 | 03.00 | 03.03 | 11.54 | | | | | | |
| | facility reservaton - Zone 2 | | 2 | UAL | UAL2W | 11.79 | 121.18 | 69.00 | 69.09 | 11.54 | | | | | | |
| | 2 Wire Unbundled ADSL Loop without manual service inquiry & | | | - | - | | - | | | - | | | | | | |
| | facility reservaton - Zone 3 | | 3 | UAL | UAL2W | 12.87 | 121.18 | 69.00 | 69.09 | 11.54 | | | | | | |
| | CLEC to CLEC Conversion Charge without outside dispatch | | | UAL | UREWO | | 86.20 | 40.40 | | | | | | | | |
| 2-WIR | E HIGH BIT RATE DIGITAL SUBSCRIBER LINE (HDSL) COMPA | TIBLE | LOOP | | | | | | | | | | | | | |
| 1 1 | 2 Wire Unbundled HDSL Loop including manual service inquiry | | | | | | | | | | | | | | | |
| ┝──┼── | & facility reservation - Zone 1 | | 1 | UHL | UHL2X | 8.75 | 151.54 | 89.29 | 69.09 | 11.54 | | | | | | |
| 1 1 | 2 Wire Unbundled HDSL Loop including manual service inquiry | | | | | 0.50 | 454 54 | 00.00 | 00.00 | 44.54 | | | | | | |
| ├── ┤── | & facility reservation - Zone 2 2 Wire Unbundled HDSL Loop including manual service inquiry | | 2 | UHL | UHL2X | 9.56 | 151.54 | 89.29 | 69.09 | 11.54 | | | | | | |
| 1 | & facility reservation - Zone 3 | | 3 | UHL | UHL2X | 10.61 | 151.54 | 89.29 | 69.09 | 11.54 | | | | | | |
| ├──┼── | 2 Wire Unbundled HDSL Loop without manual service inquiry | | | UTIL . | | 10.01 | 101.04 | 03.29 | 09.09 | 11.34 | | | | | | |
| 1 | and facility reservation - Zone 1 | | 1 | UHL | UHL2W | 8.75 | 130.74 | 78.56 | 69.09 | 11.54 | | | | | | |
| | 2 Wire Unbundled HDSL Loop without manual service inquiry | | <u> </u> | İ | 1 1 | | | | | | | | | İ | İ | |
| 1 | and facility reservation - Zone 2 | | 2 | UHL | UHL2W | 9.56 | 130.74 | 78.56 | 69.09 | 11.54 | | | | | | |
| (i | 2 Wire Unbundled HDSL Loop without manual service inquiry | | | | | | | | | | | | | | | |
| | and facility reservation - Zone 3 | | 3 | UHL | UHL2W | 10.61 | 130.74 | 78.56 | 69.09 | 11.54 | | | | <u> </u> | <u> </u> | |
| | CLEC to CLEC Conversion Charge without outside dispatch | | | UHL | UREWO | | 86.14 | 40.40 | | | | | | | | |
| 4-WIR | E HIGH BIT RATE DIGITAL SUBSCRIBER LINE (HDSL) COMPA | TIBLE | LOOP | | 4 | | | | | | | | | | | |
| 1 1 | 4 Wire Unbundled HDSL Loop including manual service inquiry | | | | | 10.07 | 105 | 100 -0 | 74.07 | 44.00 | | | | | | |
| | and facility reservation - Zone 1 4-Wire Unbundled HDSL Loop including manual service inquiry | | 1 | UHL | UHL4X | 13.95 | 185.75 | 123.50 | 74.95 | 14.69 | | | | | | |
| | 14-Wire unpundled HUSL LOOD Including manual service induiry | 1 | 1 | 1 | | | | | | | | | | | | 1 |
| | | | 2 | ны | | 15 69 | 195 7F | 100 50 | 74 05 | 1/ 60 | | | | | | |
| | and facility reservation - Zone 2 4-Wire Unbundled HDSL Loop including manual service inquiry | | 2 | UHL | UHL4X | 15.68 | 185.75 | 123.50 | 74.95 | 14.69 | | | | | | |

| UNBUNDLED | NETWORK ELEMENTS - Kentucky | | | | | | | | | | | | Attachment: | 2 Exh A | | |
|-----------|--|--------|-------|-----|----------------|--------|---------|-----------|--------------|------------|-----------|-----------|-------------|-------------|-------------|------------|
| ONDONDEED | | | Т | | | | | | | | Svc Order | Svc Order | Incremental | Incremental | Incremental | Incrementa |
| | | | | | | | | | | | | Submitted | Charge - | Charge - | Charge - | Charge - |
| | | | | | | | | | | | | | - | | - | - |
| CATEGORY | RATE ELEMENTS | Interi | Zone | BCS | USOC | | | RATES(\$) | | | Elec | Manually | Manual Svc | Manual Svc | | |
| CATEGORI | KATE ELEMENTS | m | 20116 | 603 | 0300 | | | | | | per LSR | per LSR | Order vs. | Order vs. | Order vs. | Order vs. |
| | | | | | | | | | | | | | Electronic- | Electronic- | Electronic- | Electronic |
| | | | | | | | | | | | | | 1st | Add'l | Disc 1st | Disc Add' |
| <u> </u> | | | | | | | Monroe | urring | Nonroourring | Disconnect | I | | 220 | Rates(\$) | l | |
| | | | - | | _ | Dee | Nonrec | | Nonrecurring | | COMEC | COMAN | | | COMAN | COMAN |
| | | | | | | Rec | First | Add'l | First | Add'l | SOWEC | SOMAN | SOMAN | SOMAN | SOMAN | SOMAN |
| | 4-Wire Unbundled HDSL Loop without manual service inquiry | | | | | 10.05 | 101.05 | 444.04 | 77.00 | 45.00 | | | | | | |
| | and facility reservation - Zone 1 | | 1 | UHL | UHL4W | 13.95 | 164.95 | 114.04 | 77.32 | 15.80 | | | | | | |
| | 4-Wire Unbundled HDSL Loop without manual service inquiry | | | | | | | | | | | | | | | |
| | and facility reservation - Zone 2 | | 2 | UHL | UHL4W | 15.68 | 164.95 | 114.04 | 77.32 | 15.80 | | | | | | |
| | 4-Wire Unbundled HDSL Loop without manual service inquiry | | | | | | | | | | | | | | | |
| | and facility reservation - Zone 3 | | 3 | UHL | UHL4W | 16.98 | 164.95 | 114.04 | 77.32 | 15.80 | | | | | | |
| | CLEC to CLEC Conversion Charge without outside dispatch | | | UHL | UREWO | | 86.14 | 40.40 | | | | | | | | |
| 4-WIR | RE DS1 DIGITAL LOOP | | | | | | | | | | | | | | | |
| | 4-Wire DS1 Digital Loop - Zone 1 | | 1 | USL | USLXX | 86.47 | 306.69 | 174.44 | 65.83 | 14.55 | | | | | | |
| | 4-Wire DS1 Digital Loop - Zone 2 | | 2 | USL | USLXX | 114.10 | 306.69 | 174.44 | 65.83 | 14.55 | | | | | | |
| | 4-Wire DS1 Digital Loop - Zone 3 | | 3 | USL | USLXX | 297.76 | 306.69 | 174.44 | 65.83 | 14.55 | | | | | | |
| | Switch-As-Is Conversion rate per UNE Loop, Single LSR, (per | | | | | | | | | | | | | | | |
| | DS1) | | | USL | URESL | | 24.96 | 3.52 | | | | | | | | 1 |
| | Switch-As-Is Conversion rate per UNE Loop, Spreadsheet, (per | 1 | 1 | | | | | | | | | | 1 | | 1 | |
| | DS1) | 1 | 1 | USL | URESP | | 26.44 | 5.01 | | | | | | | | |
| | CLEC to CLEC Conversion Charge without outside dispatch | | 1 | USL | UREWO | | 101.09 | 43.04 | | | | | | | | |
| 4-WIF | RE 19.2, 56 OR 64 KBPS DIGITAL GRADE LOOP | | | 002 | O.L.I.O | | 101100 | 10.01 | | | | | | | | |
| 4 000 | 4 Wire Unbundled Digital Loop 2.4 Kbps - Zone 1 | - | 1 | UDL | UDL2X | 27.59 | 157.81 | 106.06 | 78.91 | 18.66 | | | | | | |
| | 4 Wire Unbundled Digital Loop 2.4 Kbps - Zone 1 | | | UDL | UDL2X | 32.48 | 157.81 | 106.06 | 78.91 | 18.66 | | | | | | |
| | 4 Wire Unbundled Digital Loop 2.4 Kbps - Zone 2 | | | UDL | UDL2X | 36.37 | 157.81 | 106.06 | 78.91 | 18.66 | | | | | | ł |
| | | | | UDL | UDL2X UDL4X | 27.59 | | | | | | | | | | |
| | 4 Wire Unbundled Digital Loop 4.8 Kbps - Zone 1 | | | | | | 157.81 | 106.06 | 78.91 | 18.66 | | | | | | |
| | 4 Wire Unbundled Digital Loop 4.8 Kbps - Zone 2 | | | UDL | UDL4X | 32.48 | 157.81 | 106.06 | 78.91 | 18.66 | | | | | | |
| | 4 Wire Unbundled Digital Loop 4.8 Kbps - Zone 3 | | | UDL | UDL4X | 36.37 | 157.81 | 106.06 | 78.91 | 18.66 | | | | | | |
| | 4 Wire Unbundled Digital Loop 9.6 Kbps - Zone 1 | | | UDL | UDL9X | 27.59 | 157.81 | 106.06 | 78.91 | 18.66 | | | | | | |
| | 4 Wire Unbundled Digital Loop 9.6 Kbps - Zone 2 | | | UDL | UDL9X | 32.48 | 157.81 | 106.06 | 78.91 | 18.66 | | | | | | |
| | 4 Wire Unbundled Digital Loop 9.6 Kbps - Zone 3 | | | UDL | UDL9X | 36.37 | 157.81 | 106.06 | 78.91 | 18.66 | | | | | | |
| | 4 Wire Unbundled Digital 19.2 Kbps - Zone 1 | | | UDL | UDL19 | 27.59 | 157.81 | 106.06 | 78.91 | 18.66 | | | | | | |
| | 4 Wire Unbundled Digital 19.2 Kbps - Zone 2 | | 2 | UDL | UDL19 | 32.48 | 157.81 | 106.06 | 78.91 | 18.66 | | | | | | |
| | 4 Wire Unbundled Digital 19.2 Kbps - Zone 3 | | 3 | UDL | UDL19 | 36.37 | 157.81 | 106.06 | 78.91 | 18.66 | | | | | | |
| | 4 Wire Unbundled Digital Loop 56 Kbps - Zone 1 | | 1 | UDL | UDL56 | 27.59 | 157.81 | 106.06 | 78.91 | 18.66 | | | | | | |
| | 4 Wire Unbundled Digital Loop 56 Kbps - Zone 2 | | 2 | UDL | UDL56 | 32.48 | 157.81 | 106.06 | 78.91 | 18.66 | | | | | | |
| | 4 Wire Unbundled Digital Loop 56 Kbps - Zone 3 | | 3 | UDL | UDL56 | 36.37 | 157.81 | 106.06 | 78.91 | 18.66 | | | | | | |
| | 4 Wire Unbundled Digital Loop 64 Kbps - Zone 1 | | | UDL | UDL64 | 27.59 | 157.81 | 106.06 | 78.91 | 18.66 | | | | | | |
| | 4 Wire Unbundled Digital Loop 64 Kbps - Zone 2 | | | UDL | UDL64 | 32.48 | 157.81 | 106.06 | 78.91 | 18.66 | | | | | | |
| | 4 Wire Unbundled Digital Loop 64 Kbps - Zone 3 | 1 | | UDL | UDL64 | 36.37 | 157.81 | 106.06 | 78.91 | 18.66 | | | | | | 1 |
| | Switch-As-Is Conversion rate per UNE Loop, Single LSR, (per | | Ŭ | 002 | 00200 | 00.07 | 101101 | 100.00 | 10.01 | 10.00 | | | | | | |
| | DS0) | | | UDL | URESL | | 24.96 | 3.52 | | | | | | | | |
| | Switch-As-Is Conversion rate per UNE Loop, Spreadsheet, (per | - | | ODL | UNEDE | | 24.00 | 0.02 | | | | | | | | |
| | DS0) | | | UDL | URESP | | 26.44 | 5.01 | | | | | | | | |
| | CLEC to CLEC Conversion Charge without outside dispatch | | - | UDL | UREWO | | 102.13 | 49.75 | | | | | | | | |
| 2 W/IE | RE Unbundled COPPER LOOP | | - | UDL | UREWO | | 102.13 | 49.75 | | | | | | | | |
| 2-9915 | | - | | | _ | | | | | | | | | | | |
| | 2-Wire Unbundled Copper Loop-Designed including manual | | | | | 10.00 | 4 40 05 | 70 70 | 00.00 | 44.54 | | | | | | |
| | service inquiry & facility reservation - Zone 1 | | 1 | UCL | UCLPB | 10.82 | 140.95 | 78.70 | 69.09 | 11.54 | | | | | | |
| | 2-Wire Unbundled Copper Loop-Designed including manual | | | | | | | | | | | | | | | |
| | service inquiry & facility reservation - Zone 2 | | 2 | UCL | UCLPB | 11.79 | 140.95 | 78.70 | 69.09 | 11.54 | | | | | | |
| | 2 Wire Unbundled Copper Loop-Designed including manual | 1 | 1 | | | | | | | | | | | | | |
| | service inquiry & facility reservation - Zone 3 | | 3 | UCL | UCLPB | 12.87 | 140.95 | 78.70 | 69.09 | 11.54 | | | | | | |
| | 2-Wire Unbundled Copper Loop-Designed without manual | 1 | 1 | | | | | | | | | | | | | |
| | service inquiry and facility reservation - Zone 1 | | 1 | UCL | UCLPW | 10.82 | 120.15 | 67.97 | 69.09 | 11.54 | | | | | | L |
| | 2-Wire Unbundled Copper Loop-Designed without manual | | | | I T | | Т | | | | | | | | | |
| | service inquiry and facility reservation - Zone 2 | | 2 | UCL | UCLPW | 11.79 | 120.15 | 67.97 | 69.09 | 11.54 | | | | | | |
| | 2-Wire Unbundled Copper Loop-Designed without manual | | | | | | | | | | | | | | | |
| | service inquiry and facility reservation - Zone 3 | | 3 | UCL | UCLPW | 12.87 | 120.15 | 67.97 | 69.09 | 11.54 | | | | | | 1 |
| | Order Coordination for Unbundled Copper Loops (per loop) | | | UCL | UCLMC | | 9.00 | 9.00 | | | | | | | | |
| | CLEC to CLEC Conversion Charge without outside dispatch | 1 | 1 | 1 | | | | | | | | | 1 | | 1 | |
| 1 1 | (UCL-Des) | 1 | | UCL | UREWO | | 97.23 | 42.48 | | | | | | | | 1 |
| | (UCL-Des) | | | | | | | | | | | | | | | |
| 4-WIR | | | | | | | | | | | | | | | | |
| 4-WIR | COPPER LOOP 4-Wire Copper Loop-Designed including manual service inquiry | | | | | | | | | | | | | | | |

| UNBUNDLED | NETWORK ELEMENTS - Kentucky | | | | | | | | | | | | Attachment: | 2 Exh A | | |
|-----------|---|-------------|------|----------------|----------------|--------|----------------|---------------|--------------|------------|-------|---|--|-----------|---|---|
| CATEGORY | RATE ELEMENTS | Interi m | Zone | BCS | USOC | | | RATES(\$) | | | | Svc Order Submitted Manually per LSR | Incremental Charge - Manual Svc Order vs. Electronic- 1st | | Incremental Charge - Manual Svc Order vs. Electronic- Disc 1st | Incremental Charge - Manual Svc Order vs. Electronic- Disc Add'l |
| | | | | | | | Nonrec | urring | Nonrecurring | Disconnect | | | OSS | Rates(\$) | | 1 |
| | | | | | | Rec | First | Add'l | First | Add'l | SOMEC | SOMAN | SOMAN | SOMAN | SOMAN | SOMAN |
| | 4-Wire Copper Loop-Designed including manual service inquiry | | | | | | | | | | | | | | | |
| | and facility reservation - Zone 2 | | 2 | UCL | UCL4S | 17.36 | 170.31 | 108.06 | 74.95 | 14.69 | | | | | | |
| | 4-Wire Copper Loop-Designed including manual service inquiry and facility reservation - Zone 3 | | 3 | UCL | UCL4S | 28.10 | 170.31 | 108.06 | 74.95 | 14.69 | | | | | | |
| | 4-Wire Copper Loop-Designed without manual service inquiry and facility reservation - Zone 1 | | 1 | UCL | UCL4W | 16.92 | 149.52 | 97.33 | 74.95 | 14.69 | | | | | | |
| | 4-Wire Copper Loop-Designed without manual service inquiry | | | | | | | | | | | | | | | |
| | and facility reservation - Zone 2 | | 2 | UCL | UCL4W | 17.36 | 149.52 | 97.33 | 74.95 | 14.69 | | | | | | |
| | 4-Wire Copper Loop-Designed without manual service inquiry and facility reservation - Zone 3 | | 3 | UCL | UCL4W | 28.10 | 149.52 | 97.33 | 74.95 | 14.69 | | | | | | |
| | CLEC to CLEC Conversion Charge without outside dispatch (UCL-Des) | | | UCL | UREWO | | 97.23 | 42.48 | | | | | | | | |
| | (UCL-Des) | | - | UEA, UDN, UAL, | UREWU | | 97.23 | 42.48 | | | | | | | | |
| | Order Coordination for Specified Conversion Time (per LSR) | | | UHL, UDL, USL | OCOSL | | 23.01 | | | | | | | | | |
| Rearra | angements | | | ONE, ODE, ODE | OOOOL | | 20.01 | | | | | | | | | |
| | EEL to UNE-L Retermination, per 2 Wire Unbundled Voice Loop- | | 1 | | | | | | | | | | | | | |
| | SL2 | | | UEA | UREEL | | 87.72 | 36.36 | | | | | | | | |
| | | | | | | | | | | | | | | | | |
| | EEL to UNE-L Retermination, per 4 Wire Unbundled Voice Loop | | | UEA | UREEL | | 87.72 | 36.36 | | | | | | | | |
| | EEL to UNE-L Retermination, per 2 Wire ISDN Loop | | | UDN | UREEL | | 91.63 | 44.16 | | | | | | | | |
| | EEL to UNE-L Retermination, per 4 Wire Unbundled Digital | | | UDL | UREEL | | 102.13 | 49.75 | | | | | | | | |
| | EEL to UNE-L Retermination, per 4 Wire Unbundled DS1 Loop | | - | USL | UREEL | | 102.13 | 49.75 | | | | | | | | |
| | DMMINGLING | | | UUL | UNLLL | | 101.03 | 40.04 | | | | | | | | |
| | E ANALOG VOICE GRADE LOOP - COMMINGLING | | 1 | | | | | | | | | | | | | |
| | 2-Wire Analog Voice Grade Loop - Service Level 2 w/Loop or | | | | | | | | | | | | | | | |
| | Ground Start Signaling - Zone 1 | | 1 | NTCVG | UEAL2 | 12.67 | 134.89 | 81.87 | 73.65 | 14.88 | | | | | | |
| | 2-Wire Analog Voice Grade Loop - Service Level 2 w/Loop or | | | | | | | | | | | | | | | |
| | Ground Start Signaling - Zone 2 | | 2 | NTCVG | UEAL2 | 17.45 | 134.89 | 81.87 | 73.65 | 14.88 | | | | | | |
| | 2-Wire Analog Voice Grade Loop - Service Level 2 w/Loop or | | | NTCVG | UEAL2 | 33.22 | 134.89 | 81.87 | 73.65 | 14.88 | | | | | | |
| | Ground Start Signaling - Zone 3 2-Wire Analog Voice Grade Loop - Service Level 2 w/Reverse | | 3 | NICVG | UEALZ | 33.22 | 134.09 | 01.07 | 73.00 | 14.00 | | | | | | - |
| | Battery Signaling - Zone 1 | | 1 | NTCVG | UEAR2 | 12.67 | 134.89 | 81.87 | 73.65 | 14.88 | | | | | | |
| | 2-Wire Analog Voice Grade Loop - Service Level 2 w/Reverse | | | | 02/11/2 | 12.01 | 10 1100 | 01101 | 10.00 | 11100 | | | | | | |
| | Battery Signaling - Zone 2 | | 2 | NTCVG | UEAR2 | 17.45 | 134.89 | 81.87 | 73.65 | 14.88 | | | | | | |
| | 2-Wire Analog Voice Grade Loop - Service Level 2 w/Reverse | | | | | | | | | | | | | | | |
| | Battery Signaling - Zone 3 | | 3 | NTCVG | UEAR2 | 33.22 | 134.89 | 81.87 | 73.65 | 14.88 | | | | | | |
| | Switch-As-Is Conversion rate per UNE Loop, Single LSR, (per DS0) | | | NTCVG | URESL | | 24.96 | 3.52 | | | | | | | | |
| | Switch-As-Is Conversion rate per UNE Loop, Spreadsheet, (per | | | | | | | | | | | | | | | |
| | DS0) CLEC to CLEC Conversion Charge without outside dispatch | | | NTCVG NTCVG | URESP UREWO | | 26.44 87.72 | 5.01 36.36 | | | | | | | | |
| | Loop Tagging - Service Level 2 (SL2) | | - | NTCVG | URETL | | 11.21 | 1.10 | | | | | | | | |
| 4-WIR | E ANALOG VOICE GRADE LOOP - COMMINGLING | | | NICVG | UKLIL | | 11.21 | 1.10 | | | | | | | | |
| | 4-Wire Analog Voice Grade Loop - Zone 1 | | 1 | NTCVG | UEAL4 | 29.26 | 164.11 | 112.36 | 78.91 | 18.66 | | | | | | |
| | 4-Wire Analog Voice Grade Loop - Zone 2 | | | NTCVG | UEAL4 | 34.25 | 164.11 | 112.36 | 78.91 | 18.66 | | | | | | |
| | 4-Wire Analog Voice Grade Loop - Zone 3 | | | NTCVG | UEAL4 | 85.06 | 164.11 | 112.36 | 78.91 | 18.66 | | | | | | |
| | Switch-As-Is Conversion rate per UNE Loop, Single LSR, (per | | | | | | | | | | | | | | | |
| | DS0) | | | NTCVG | URESL | | 24.96 | 3.52 | | | | | | | | |
| 1 | Switch-As-Is Conversion rate per UNE Loop, Spreadsheet, (per DS0) | | | NTCVG | URESP | | 26.44 | 5.01 | | | | | | | | |
| | CLEC to CLEC Conversion Charge without outside dispatch | | | NTCVG | URESP | | 26.44 87.72 | 36.36 | | | | | | | | |
| 4-WIP | E DS1 DIGITAL LOOP - COMMINGLING | | | | SILLANO | | 01.12 | 30.30 | | | | | | | | |
| | 4-Wire DS1 Digital Loop - Zone 1 | 1 | 1 | NTCD1 | USLXX | 86.47 | 306.69 | 174.44 | 65.83 | 14.55 | | | | | 1 | 1 |
| | 4-Wire DS1 Digital Loop - Zone 2 | | | NTCD1 | USLXX | 114.10 | 306.69 | 174.44 | 65.83 | 14.55 | | | | | | |
| | 4-Wire DS1 Digital Loop - Zone 3 | | | NTCD1 | USLXX | 297.76 | 306.69 | 174.44 | 65.83 | 14.55 | | | | | | |
| | Switch-As-Is Conversion rate per UNE Loop, Single LSR, (per | | | | | | | | | | | | | | | |
| | DS1) | 1 | 1 | NTCD1 | URESL | | 24.96 | 3.52 | | | 1 | | | | 1 | 1 |

| UNBUNDLED | NETWORK ELEMENTS - Kentucky | | | | | | | | | | | | Attachment: | 2 Exh A | | |
|-------------------------|--|-------------|----------|----------------|----------------|----------------|------------------|------------------|----------------|----------------|-------|---|--|--|---|---|
| CATEGORY | RATE ELEMENTS | Interi m | Zone | BCS | USOC | | | RATES(\$) | | | | Svc Order Submitted Manually per LSR | Incremental Charge - Manual Svc Order vs. Electronic- 1st | Incremental Charge - Manual Svc Order vs. Electronic- Add'l | Incremental Charge - Manual Svc Order vs. Electronic- Disc 1st | Incremental Charge - Manual Svc Order vs. Electronic- Disc Add'l |
| | | | | | | I | Nonrec | urring | Nonrecurring | g Disconnect | | | 055 | Rates(\$) | | <u> </u> |
| | | | | | | Rec | First | Add'l | First | Add'l | SOMEC | SOMAN | SOMAN | SOMAN | SOMAN | SOMAN |
| | Switch-As-Is Conversion rate per UNE Loop, Spreadsheet, (per | | | | | | | | | | | | | | | |
| | DS1) | | | NTCD1 | URESP | | 26.44 | 5.01 | | | | | | | | |
| | CLEC to CLEC Conversion Charge without outside dispatch | | | NTCD1 | UREWO | | 101.09 | 43.04 | | | | | | | | |
| 4-WIR | E 19.2, 56 OR 64 KBPS DIGITAL GRADE LOOP - COMMINGLIN | G | | | | | | | | | | | | | | |
| | 4 Wire Unbundled Digital Loop 2.4 Kbps - Zone 1 | | | NTCUD | UDL2X | 27.59 | 157.81 | 106.06 | 78.91 | 18.66 | | | | | | L |
| | 4 Wire Unbundled Digital Loop 2.4 Kbps - Zone 2 | | | NTCUD | UDL2X | 32.48 | 157.81 | 106.06 | 78.91 | 18.66 | | | | | | |
| | 4 Wire Unbundled Digital Loop 2.4 Kbps - Zone 3 | | | NTCUD NTCUD | UDL2X UDL4X | 36.37 | 157.81 | 106.06 | 78.91 | 18.66 | | | | | | |
| | 4 Wire Unbundled Digital Loop 4.8 Kbps - Zone 1 4 Wire Unbundled Digital Loop 4.8 Kbps - Zone 2 | | | NTCUD | UDL4X UDL4X | 27.59 32.48 | 157.81 157.81 | 106.06 106.06 | 78.91 78.91 | 18.66 18.66 | | | | | | |
| | 4 Wire Unbundled Digital Loop 4.8 Kbps - Zone 3 | | | NTCUD | UDL4X | 36.37 | 157.81 | 106.06 | 78.91 | 18.66 | | | | | | |
| | 4 Wire Unbundled Digital Loop 9.6 Kbps - Zone 1 | | | NTCUD | UDL9X | 27.59 | 157.81 | 106.06 | 78.91 | 18.66 | | | | | | 1 |
| | 4 Wire Unbundled Digital Loop 9.6 Kbps - Zone 2 | | | NTCUD | UDL9X | 32.48 | 157.81 | 106.06 | 78.91 | 18.66 | 1 | | | | 1 | 1 |
| | 4 Wire Unbundled Digital Loop 9.6 Kbps - Zone 3 | | | NTCUD | UDL9X | 36.37 | 157.81 | 106.06 | 78.91 | 18.66 | 1 | | | | | 1 |
| | 4 Wire Unbundled Digital 19.2 Kbps - Zone 1 | | | NTCUD | UDL19 | 27.59 | 157.81 | 106.06 | 78.91 | 18.66 | | | | | | |
| | 4 Wire Unbundled Digital 19.2 Kbps - Zone 2 | | | NTCUD | UDL19 | 32.48 | 157.81 | 106.06 | 78.91 | 18.66 | | | | | | |
| | 4 Wire Unbundled Digital 19.2 Kbps - Zone 3 | | | NTCUD | UDL19 | 36.37 | 157.81 | 106.06 | 78.91 | 18.66 | | | | | | |
| | 4 Wire Unbundled Digital Loop 56 Kbps - Zone 1 | | | NTCUD | UDL56 | 27.59 | 157.81 | 106.06 | 78.91 | 18.66 | | | | | | |
| | 4 Wire Unbundled Digital Loop 56 Kbps - Zone 2 | | | NTCUD | UDL56 | 32.48 | 157.81 | 106.06 | 78.91 | 18.66 | | | | | | |
| | 4 Wire Unbundled Digital Loop 56 Kbps - Zone 3 | | | NTCUD | UDL56 | 36.37 | 157.81 | 106.06 | 78.91 | 18.66 | | | | | | |
| | 4 Wire Unbundled Digital Loop 64 Kbps - Zone 1 | | | NTCUD NTCUD | UDL64 UDL64 | 27.59 32.48 | 157.81 157.81 | 106.06 106.06 | 78.91 78.91 | 18.66 18.66 | | | | | | |
| | 4 Wire Unbundled Digital Loop 64 Kbps - Zone 2 4 Wire Unbundled Digital Loop 64 Kbps - Zone 3 | | | NTCUD | UDL64 UDL64 | 32.48 | 157.81 | 106.06 | 78.91 | 18.66 | | | | | | |
| | Switch-As-Is Conversion rate per UNE Loop, Single LSR, (per | | 3 | NICOD | UDL04 | 30.37 | 157.01 | 100.00 | 70.91 | 10.00 | | | | | | ł |
| | DS0) | | | NTCUD | URESL | | 24.96 | 3.52 | | | | | | | | |
| | Switch-As-Is Conversion rate per UNE Loop, Spreadsheet, (per | | 1 | NIGOD | UNLOL | | 24.00 | 0.02 | 1 | | | | | - | | |
| | DS0) | | | NTCUD | URESP | | 26.44 | 5.01 | | | | | | | | |
| | CLEC to CLEC Conversion Charge without outside dispatch | | | NTCUD | UREWO | | 102.13 | 49.75 | | | 1 | | | | | |
| | | | | NTCVG, NTCUD, | | | | | | | | | | | | |
| | Order Coordination for Specified Conversion Time (per LSR) | | | NTCD1 | OCOSL | | 23.01 | | | | | | | | | |
| | EXCHANGE ACCESS LOOP | | | | | | | | | | | | | | | |
| 2-WIR | E ANALOG VOICE GRADE LOOP | | | | | 10.50 | 40.00 | 00.57 | 00.05 | 7.05 | | | | | | |
| | 2-Wire Analog Voice Grade Loop - Service Level 1- Zone 1 | | | UEANL UEANL | UEAL2 UEAL2 | 10.56 15.34 | 46.66 46.66 | 22.57 | 26.65 26.65 | 7.65 7.65 | | | | | | |
| | 2-Wire Analog Voice Grade Loop - Service Level 1- Zone 2 | | | UEANL | UEAL2 | 15.34 31.11 | 46.66 | 22.57 22.57 | 26.65 | 7.65 | | | | | | |
| | 2-Wire Analog Voice Grade Loop - Service Level 1- Zone 3 2-Wire Analog Voice Grade Loop - Service Level 1- Zone 1 | | | UEANL | UEASL | 10.56 | 46.66 | 22.57 | 26.65 | 7.65 | | | | | | |
| | 2-Wire Analog Voice Grade Loop - Service Level 1- Zone 1 | | | UEANL | UEASL | 15.34 | 46.66 | 22.57 | 26.65 | 7.65 | - | | | | | 1 |
| | 2-Wire Analog Voice Grade Loop - Service Level 1- Zone 2 | | | UEANL | UEASL | 31.11 | 46.66 | 22.57 | 26.65 | 7.65 | | | | | 1 | t |
| | Tag Loop at End User Premise | | Ť | UEANL | URETL | | 8.93 | 0.88 | | | 1 | | | | | 1 |
| | Loop Testing - Basic 1st Half Hour | | 1 | UEANL | URET1 | | 46.88 | 0.00 | | | | | | | | |
| | Loop Testing - Basic Additional Half Hour | | | UEANL | URETA | | 24.16 | 24.16 | | | | | | | | |
| | Manual Order Coordination for UVL-SL1s (per loop) | | | UEANL | UEAMC | | 9.00 | 9.00 | | | | | | | | |
| | Order Coordination for Specified Conversion Time for UVL-SL1 | | 1 | | | | | | | | | | | | | |
| | (per LSR) | | | UEANL | OCOSL | | 23.01 | 23.01 | | | | | | | | |
| | Unbundled Non-Design Voice Loop, billing for BST providing | | 1 | | UEANM | | 40.40 | 40.40 | | | | | | | | |
| | make-up (Engineering Information - E.I.) CLEC to CLEC Conversion Charge Without Outside Dispatch | | | UEANL | UEANIVI | | 13.49 | 13.49 | | | | | | | | |
| | (UVL-SL1) | | 1 | UEANL | UREWO | | 15.78 | 8.94 | | | | | | | | |
| 2-WIR | E Unbundled COPPER LOOP | | | 02/112 | SALINO | | 10.70 | 0.04 | | | | | | | | <u> </u> |
| | 2-Wire Unbundled Copper Loop - Non-Designed Zone 1 | | 1 | UEQ | UEQ2X | 10.58 | 44.97 | 20.89 | 25.64 | 6.65 | | | | | | 1 |
| | 2 Wire Unbundled Copper Loop - Non-Designed - Zone 2 | l | | UEQ | UEQ2X | 11.51 | 44.97 | 20.89 | 25.64 | 6.65 | 1 | | | | | |
| | 2 Wire Unbundled Copper Loop - Non-Designed - Zone 3 | | | UEQ | UEQ2X | 13.19 | 44.97 | 20.89 | 25.64 | 6.65 | | | | | | |
| | Tag Loop at End User Premise | | | UEQ | URETL | | 8.93 | 0.88 | | | | | | | | |
| | Loop Testing - Basic 1st Half Hour | | | UEQ | URET1 | | 46.88 | 0.00 | | | | | | | | |
| | Loop Testing - Basic Additional Half Hour | | | UEQ | URETA | | 24.16 | 24.16 | | | | | | | | ļ |
| | Manual Order Coordination 2 Wire Unbundled Copper Loop - | | 1 | 1150 | | | | | | | | | | | | |
| ├ ── ├ ── | Non-Designed (per loop) | | <u> </u> | UEQ | USBMC | | 9.00 | 9.00 | l | l | | | | | | ─── |
| | Unbundled Copper Loop - Non-Design, billing for BST providing | | 1 | UEQ | | | 10 10 | 10 40 | | | | | | | | |
| | make-up (Engineering Information - E.I.) | | 1 | | UEQMU | | 13.49 | 13.49 | 1 | 1 | 1 | | | | I | L |

| UNBUNE | | ETWORK ELEMENTS - Kentucky | | | | | | | | | | | | Attachment: | 2 Exh A | | 1 |
|----------|--------|--|-------------|------|--|----------------|-------|---------------|---------------|--------------|--------------|----------------|---|--|--|---|---|
| CATEGO | | RATE ELEMENTS | Interi m | Zone | BCS | USOC | | | RATES(\$) | | | | Svc Order Submitted Manually per LSR | Incremental Charge - Manual Svc Order vs. Electronic- 1st | Incremental Charge - Manual Svc Order vs. Electronic- Add'l | Incremental Charge - Manual Svc Order vs. Electronic- Disc 1st | Incremental Charge - Manual Svc Order vs. Electronic- Disc Add'l |
| | | | | | | | | Nonrec | urring | Nonrecurring | g Disconnect | | | | Rates(\$) | | |
| | | | | | | | Rec | First | Add'l | First | Add'l | SOMEC | SOMAN | SOMAN | SOMAN | SOMAN | SOMAN |
| | ļ | CLEC to CLEC Conversion Charge Without Outside Dispatch | | | | | | | | | | | | | | | 1 |
| | | (UCL-ND) | | | UEQ | UREWO | | 14.27 | 7.43 | | | | | | | | |
| LOOP M | ODIFIC | CATION | | | UAL. UHL. UCL. | | | | | | | | | | | | |
| | | Unbundled Loop Modification, Removal of Load Coils - 2 Wire pair less than or equal to 18k ft, per Unbundled Loop | | | UEQ, ULS, UEA, UEANL, UEPSR, UEPSB | ULM2L | | 9.24 | 9.24 | | | | | | | | |
| | | Unbundled Loop Modification Removal of Load Coils - 4 Wire | | | | ULM4L | | 9.24 | 0.04 | | | | | | | | 1 |
| | | less than or equal to 18K ft, per Unbundled Loop | | | UHL, UCL, UEA UAL, UHL, UCL, | ULIVI4L | | 9.24 | 9.24 | | | | | | | | I |
| | | Unbundled Loop Modification Removal of Bridged Tap Removal, per unbundled loop | | | UEQ, ULS, UEA, UEANL, UEPSR, UEPSB | ULMBT | | 10.47 | 10.47 | | | | | | | | |
| SUB-LOO | | en Distrikution | | | | | ├ | | | ļ | | | | | | | ├──── ┤ |
| | SUD-LO | op Distribution Sub-Loop - Per Cross Box Location - CLEC Feeder Facility Set- | | | | | | | | | | | | | | | I |
| | | Up | | | UEANL, UEF | USBSA | | 207.91 | 207.91 | | | | | | | | 1 |
| | | Sub-Loop - Per Cross Box Location - Per 25 Pair Panel Set-Up | | | UEANL, UEF | USBSB | | 12.50 | 12.50 | | | | | | | | |
| | | Sub-Loop - Per Building Equipment Room - CLEC Feeder Facility Set-Up | | | UEANL | USBSC | | 80.87 | 80.87 | | | | | | | | |
| | | Sub-Loop - Per Building Equipment Room - Per 25 Pair Panel | | | - | | | | | | | | | | | | [] |
| | | Set-Up | | | UEANL | USBSD | | 45.04 | 45.04 | | | | | | | | L] |
| | | Sub-Loop Distribution Per 2-Wire Analog Voice Grade Loop - Zone 1 | | 1 | UEANL | USBN2 | 6.34 | 85.03 | 39.05 | 59.81 | 7.90 | | | | | | |
| | | Sub-Loop Distribution Per 2-Wire Analog Voice Grade Loop - Zone 2 | | 2 | UEANL | USBN2 | 9.06 | 85.03 | 39.05 | 59.81 | 7.90 | | | | | | |
| | | Sub-Loop Distribution Per 2-Wire Analog Voice Grade Loop - Zone 3 | | 3 | UEANL | USBN2 | 14.82 | 85.03 | 39.05 | 59.81 | 7.90 | | | | | | |
| | | Order Coordination for Unbundled Sub-Loops, per sub-loop pair | | | UEANL | USBMC | | 9.00 | 9.00 | | | | | | | | |
| | | Sub-Loop Distribution Per 4-Wire Analog Voice Grade Loop - Zone 1 | | 1 | UEANL | USBN4 | 8.14 | 102.31 | 56.32 | 65.24 | 10.88 | | | | | | |
| | | Sub-Loop Distribution Per 4-Wire Analog Voice Grade Loop - Zone 2 | | 2 | UEANL | USBN4 | 8.63 | 102.31 | 56.32 | 65.24 | 10.88 | | | | | | |
| | | Sub-Loop Distribution Per 4-Wire Analog Voice Grade Loop - Zone 3 | | 3 | UEANL | USBN4 | 25.60 | 102.31 | 56.32 | 65.24 | 10.88 | | | | | | |
| | | | | | | | | | | | | | | | | | 1 |
| | | Order Coordination for Unbundled Sub-Loops, per sub-loop pair Sub-Loop 2-Wire Intrabuilding Network Cable (INC) | | | UEANL UEANL | USBMC USBR2 | 2.57 | 9.00 68.35 | 9.00 22.36 | 59.81 | 7.90 | | | | | | i |
| | | | | | OLANL | USBRZ | 2.37 | 00.55 | 22.30 | 39.01 | 7.50 | | | | | | 1 |
| | | Order Coordination for Unbundled Sub-Loops, per sub-loop pair | | | UEANL | USBMC | | 9.00 | 9.00 | | | | | | | | 1 |
| | | Sub-Loop 4-Wire Intrabuilding Network Cable (INC) | | | UEANL | USBR4 | 4.98 | 76.49 | 30.51 | 65.24 | 10.88 | | | | | | i i |
| | | | | | | | | 0.00 | 0.00 | | | | | | | | 1 |
| | | Order Coordination for Unbundled Sub-Loops, per sub-loop pair Loop Testing - Basic 1st Half Hour | | | UEANL UEANL | USBMC URET1 | | 9.00 46.88 | 9.00 | | | | | | | | |
| \vdash | | Loop Testing - Basic Additional Half Hour | | | UEANL | URETA | | 24.16 | 24.16 | | | | | | | | I |
| | = | 2 Wire Copper Unbundled Sub-Loop Distribution - Zone 1 | | 1 | UEF | UCS2X | 5.45 | 85.03 | 39.05 | 59.81 | 7.90 | | | | | | |
| | | 2 Wire Copper Unbundled Sub-Loop Distribution - Zone 2 | | | UEF | UCS2X | 7.06 | 85.03 | 39.05 | 59.81 | 7.90 | | | | | | |
| |] | 2 Wire Copper Unbundled Sub-Loop Distribution - Zone 3 | | 3 | UEF | UCS2X | 9.67 | 85.03 | 39.05 | 59.81 | 7.90 | ├ ───── | | | | | Γ |
| | | Order Coordination for Unbundled Sub-Loops, per sub-loop pair | | | UEF | USBMC | | 9.00 | 9.00 | | | | | | | | |
| | -+ | 4 Wire Copper Unbundled Sub-Loop Distribution - Zone 1 | | 1 | UEF | UCS4X | 7.09 | 102.31 | 56.32 | 65.24 | 10.88 | | | | | | |
| | | 4 Wire Copper Unbundled Sub-Loop Distribution - Zone 2 | | | UEF | UCS4X | 8.66 | 102.31 | 56.32 | 65.24 | 10.88 | | | | | | |
| | | 4 Wire Copper Unbundled Sub-Loop Distribution - Zone 3 | | 3 | UEF | UCS4X | 19.40 | 102.31 | 56.32 | 65.24 | 10.88 | | | | | | |
| | | Order Coordination for Unbundled Sub-Loops, per sub-loop pair | | | UEF | USBMC | | 9.00 | 9.00 | | | | | | | | |
| | | Loop Tagging Service Level 1, Unbundled Copper Loop, Non- Designed and Distribution Subloops | | | UEF, UEANL | URETL | | 8.93 | 0.88 | | | | | | | | |

| CATEGORY | NETWORK ELEMENTS - Kentucky | | | | | | | | | | | | Attachment: | | | |
|---------------|--|-------------|------|--|----------------|--------|--------|-----------|--------------|------------|---|---|--|-----------|---|---|
| | RATE ELEMENTS | Interi m | Zone | BCS | USOC | | | RATES(\$) | | | Svc Order Submitted Elec per LSR | Svc Order Submitted Manually per LSR | Incremental Charge - Manual Svc Order vs. Electronic- 1st | Charge - | Incremental Charge - Manual Svc Order vs. Electronic- Disc 1st | Incremental Charge - Manual Svc Order vs. Electronic- Disc Add'l |
| | | | | | 1 | 1 | Nonrec | urrina | Nonrecurring | Disconnect | | | OSS | Rates(\$) | | 1 |
| | | | | | | Rec | First | Add'l | First | Add'l | SOMEC | SOMAN | SOMAN | SOMAN | SOMAN | SOMAN |
| | Loop Testing - Basic 1st Half Hour | | | UEF | URET1 | | 46.88 | 0.00 | | | | | | | | |
| | Loop Testing - Basic Additional Half Hour | | | UEF | URETA | | 24.16 | 24.16 | | | | | | | | |
| | dled Sub-Loop Modification | | | | | | | | | | | | | | | |
| | Unbundled Sub-Loop Modification - 2-W Copper Dist Load | | | | | | | | | | | | | | | |
| | Coil/Equip Removal per 2-W PR | | | UEF | ULM2X | | 5.23 | 5.23 | | | | | | | | |
| | Unbundled Sub-loop Modification - 4-W Copper Dist Load Coil/Equip Removal per 4-W PR | | | UEF | ULM4X | | 5.23 | 5.23 | | | | | | | | |
| | Unbundled Loop Modification, Removal of Bridge Tap, per | | | | | | | | | | | | | | | |
| | unbundled loop | | | UEF | ULMBT | | 7.97 | 7.97 | | | | | | | | |
| | dled Network Terminating Wire (UNTW) | | | | | 0.50 | 00.54 | 00.54 | | | | | | | | |
| | Unbundled Network Terminating Wire (UNTW) per Pair | | | UENTW | UENPP | 0.53 | 23.51 | 23.51 | | | | | | ļ | | l |
| | rk Interface Device (NID) Network Interface Device (NID) - 1-2 lines | | | UENTW | UND12 | | 73.53 | 49.47 | | | | | | 1 | | |
| | Network Interface Device (NID) - 1-2 lines Network Interface Device (NID) - 1-6 lines | | | UENTW | UND12 UND16 | | 73.53 | 49.47 | | | | | | | | |
| | Network Interface Device (NID) - 1-6 lines | | | UENTW | UNDC2 | | 8.56 | 8.56 | | | | | | | | |
| | Network Interface Device Cross Connect - 2 W | | | UENTW | UNDC2 | | 8.56 | 8.56 | | | | | | | | |
| | PROVISIONING ONLY - NO RATE | | | OLIVITY | 011204 | | 0.00 | 0.00 | | | | | | | | |
| | | | | UAL, UCL, UDC, UDL, UDN, UEA, UHL, UEANL, UEF, UEQ, UENTW, NTCVG, NTCUD, | | | | | | | | | | | | |
| | Unbundled Contact Name, Provisioning Only - no rate | | | NTCD1, USL | UNECN | 0.00 | 0.00 | | | | | | | | | |
| | Unbundled DS1 Loop - Superframe Format Option - no rate | | | USL, NTCD1 | CCOSF | 0.00 | 0.00 | | | | | | | | | |
| | Unbundled DS1 Loop - Expanded Superframe Format option - | | | UOL NTODA | 00055 | 0.00 | 0.00 | | | | | | | | | |
| | no rate | | | USL, NTCD1 | CCOEF | 0.00 | 0.00 | | | | | | | | | - |
| | NID - Dispatch and Service Order for NID installation UNTW Circuit Establishment, Provisioning Only - No Rate | | | UENTW UENTW | UNDBX UENCE | 0.00 | 0.00 | | | | | | | | | |
| LOOP MAKE-U | | | | UEINTW | UENCE | 0.00 | 0.00 | | | | | | | | | |
| | Loop Makeup - Preordering Without Reservation, per working or | | | | | | | | | | | | | | | |
| | spare facility queried (Manual). | | | имк | UMKLW | | 23.40 | 23.40 | | | | | | | | |
| | Loop Makeup - Preordering With Reservation, per spare facility queried (Manual). | | | UMK | UMKLP | | 24.85 | 24.85 | | | | | | | | |
| | Loop MakeupWith or Without Reservation, per working or | | | UWIN | UNINLF | | 24.03 | 24.03 | | | | | | | | |
| | spare facility queried (Mechanized) | | | ИМК | UMKMQ | | 0.67 | 0.67 | | | | | | | | |
| LINE SPLITTIN | NG SER ORDERING-CENTRAL OFFICE BASED | | | ļ | | | | | | | | | | 1 | 1 | |
| | Line Splitting - per line activation DLEC owned splitter | | | UEPSR UEPSB | UREOS | 0.61 | | | | | | | | | | |
| | Line Splitting - per line activation DLEC owned splitter | | | UEPSR UEPSB | UREBP | 0.61 | 37.02 | 21.20 | 21.10 | 9.87 | | | | | | 1 |
| | Line Splitting - per line activation BST owned - physical | | | UEPSR UEPSB | UREBV | 0.61 | 37.02 | 21.20 | 21.10 | 9.87 | 1 | | | | L | 1 |
| | NDLED EXCHANGE ACCESS LOOP | | | | 5 | 0.01 | 07.02 | 21.20 | 21.10 | 0.07 | 1 | | | | | 1 |
| | ANALOG VOICE GRADE LOOP | | | | | i i | | | | | 1 | | | | | |
| | 2 Wire Analog Voice Grade Loop-Service Level 1-Line Splitting- Zone 1 | | 1 | UEPSR UEPSB | UEALS | 10.56 | 46.66 | 22.57 | 26.65 | 7.65 | | | | | | |
| | 2 Wire Analog Voice Grade Loop-Service Level 1-Line Splitting- Zone 1 | | 1 | UEPSR UEPSB | UEABS | 10.56 | 46.66 | 22.57 | 26.65 | 7.65 | 1 | | | | | İ. |
| | 2 Wire Analog Voice Grade Loop- Service Level 1-Line Splitting- Zone 2 | | | UEPSR UEPSB | UEALS | 15.34 | 46.66 | 22.57 | 26.65 | 7.65 | | | | | | 1 |
| | 2 Wire Analog Voice Grade Loop- Service Level 1-Line Splitting- Zone 2 | | 2 | | UEABS | 15.34 | 46.66 | 22.57 | 26.65 | 7.65 | | | | | | 1 |
| | 2 Wire Analog Voice Grade Loop-Service Level 1-Line Splitting- Zone 3 | | | UEPSR UEPSB | UEALS | 31.11 | 46.66 | 22.57 | 26.65 | 7.65 | | | | | | |
| | 2 Wire Analog Voice Grade Loop-Service Level 1-Line Splitting- | | | | 1 | | | | | | | | | | | |
| | Zone 3 | | 3 | UEPSR UEPSB | UEABS | 31.11 | 46.66 | 22.57 | 26.65 | 7.65 | - | | | 1 | | |
| PHYSIC | CAL COLLOCATION Physical Collocation-2 Wire Cross Connects (Loop) for Line | | | | | | | | | | | | | | | |
| , I I | Splitting | | | UEPSR UEPSB | PE1LS | 0.0333 | 24.68 | 23.68 | 12.14 | 10.95 | | | | | | |

| | ETWORK ELEMENTS - Kentucky | | | | | | | | | | | | Attachment: | 2 Exh A | | |
|--------------|--|-------------|----------|----------------|----------------|------------------|------------|------------|---------------|----------|-------|---|--|-------------------------|---|---|
| CATEGORY | RATE ELEMENTS | Interi m | Zone | BCS | USOC | | | RATES(\$) | | | | Svc Order Submitted Manually per LSR | Incremental Charge - Manual Svc Order vs. Electronic- 1st | Incremental Charge - | Incremental Charge - Manual Svc Order vs. Electronic- Disc 1st | Incremental Charge - Manual Svc Order vs. Electronic- Disc Add'I |
| | | | | | | | Nonred | | Nonrecurring | | | | | Rates(\$) | | |
| | | | | | | Rec | First | Add'l | First | Add'l | SOMEC | SOMAN | SOMAN | SOMAN | SOMAN | SOMAN |
| | Virtual Collocation-2 Wire Cross Connects (Loop) for Line | | | | | | | | | | | | | | | |
| | Splitting | | | UEPSR UEPSB | VE1LS | 0.0309 | 24.68 | 23.68 | 12.14 | 10.95 | | | | | | |
| | DEDICATED TRANSPORT | | | | | | | | | | | | | | | ļ! |
| INTERC | OFFICE CHANNEL - DEDICATED TRANSPORT | | | | 1L5XX | 0.01 | | | | | | | | | | ļ/ |
| | Interoffice Channel - 2-Wire Voice Grade - per mile Interoffice Channel - 2-Wire Voice Grade - Facility Termination | | | U1TVX U1TVX | U1TV2 | 0.01 29.11 | 47.34 | 31.78 | 22.77 | 8.75 | | | | | | <u> </u> |
| | Interoffice Channel - 2-Wire Voice Grade - Facility Fermination | | | U1TVX | 1L5XX | 0.01 | 47.34 | 31.70 | 22.11 | 0.75 | | | | | | ├ ────┦ |
| | Interentee onamer 2 wire voice onade nev bat. per mile | | | 011177 | 120/01 | 0.01 | | | | | | | | | | ├─── ┦ |
| | Interoffice Channel - 2-Wire VG Rev Bat Facility Termination | | | U1TVX | U1TR2 | 29.11 | 47.34 | 31.78 | 22.77 | 8.75 | | | | | | |
| | Interoffice Channel - 4-Wire Voice Grade - per mile | | | U1TVX | 1L5XX | 0.01 | | | | | | | | | | |
| | | | | | 1 | | | | | | 1 | | | | | |
| | Interoffice Channel - 4- Wire Voice Grade - Facility Termination | | | U1TVX | U1TV4 | 25.86 | 47.34 | 31.78 | 22.77 | 8.75 | | | | | | |
| | Interoffice Channel - 56 kbps - per mile | | | U1TDX | 1L5XX | 0.0115 | | | | | | | | | | |
| | Interoffice Channel - 56 kbps - Facility Termination | | | U1TDX | U1TD5 | 20.97 | 47.34 | 31.78 | 22.77 | 8.75 | | | | | | |
| | Interoffice Channel - 64 kbps - per mile | | | U1TDX | 1L5XX | 0.0115 | | | | | | | | | | ļ' |
| | Interoffice Channel - 64 kbps - Facility Termination | | L | U1TDX | U1TD6 | 20.97 | 47.34 | 31.78 | 22.77 | 8.75 | ļ | | | | ļ | ļ' |
| | Interoffice Channel - DS1 - per mile | L | <u> </u> | U1TD1 | 1L5XX | 0.23 | 105 50 | 00.10 | 00.00 | 00.10 | | | | | | ↓ ' |
| | Interoffice Channel - DS1 - Facility Termination | | | U1TD1 | U1TF1 | 96.04 | 105.52 | 98.46 | 23.09 | 20.49 | | | | | | |
| | Interoffice Channel - DS3 - per mile | | | U1TD3 | 1L5XX U1TF3 | 4.97 | 225 40 | 040.04 | 89.57 | 07.75 | | | | | | <u> </u> |
| | Interoffice Channel - DS3 - Facility Termination Interoffice Channel - STS-1 - per mile | | | U1TD3 U1TS1 | 1L5XX | 1,175.15 4.97 | 335.40 | 219.24 | 89.57 | 87.75 | | | | | | |
| | Interoffice Channel - STS-1 - Facility Termination | | | U1TS1 | U1TFS | 1,149.51 | 335.40 | 219.24 | 89.57 | 87.75 | | | | | | |
| | Local Channel - Dedicated - 2-Wire Voice Grade | | | ULDVX, UNCVX | ULDV2 | 21.36 | 333.40 | 213.24 | 03.57 | 01.15 | | | | | | |
| | Local Channel - Dedicated - 2-Wire Voice Grade | | | ULDVX | ULDR2 | 21.36 | | | | | | | | | | |
| | Local Channel - Dedicated - 4-Wire Voice Grade | | 1 | ULDVX, UNCVX | ULDV4 | 22.84 | | | | | | | | | | |
| | Local Channel - Dedicated - DS1 - Zone 1 | | 1 | ULDD1, UNC1X | ULDF1 | 46.53 | | | | | | | | | | |
| | Local Channel - Dedicated - DS1 - Zone 2 | | 2 | ULDD1, UNC1X | ULDF1 | 49.90 | | | | | | | | | | |
| | Local Channel - Dedicated - DS1 - Zone 3 | | 3 | ULDD1, UNC1X | ULDF1 | 189.18 | | | | | | | | | | |
| | Local Channel - Dedicated - DS3 - Per Mile per month | | | ULDD3, UNC3X | 1L5NC | 10.05 | | | | | | | | | | |
| | Local Channel - Dedicated - DS3 - Facility Termination | | | ULDD3, UNC3X | ULDF3 | 662.46 | | | | | | | | | | |
| | Local Channel - Dedicated - STS-1- Per Mile per month | | | ULDS1, UNCSX | 1L5NC | 10.05 | | | | | | | | | | |
| | Local Channel - Dedicated - STS-1 - Facility Termination | | | ULDS1, UNCSX | ULDFS | 624.73 | | | | | | | | | | |
| UNBUN | DLED DARK FIBER | | | | | | | | | | | | | | | |
| | Dark Fiber - Interoffice Transport, Per Four Fiber Strands, Per | | | | | 00.74 | | | | | | | | | | |
| | Route Mile Or Fraction Thereof Dark Fiber - Interoffice Transport, Per Four Fiber Strands, Per | | | UDF, UDFCX | 1L5DF | 30.74 | | | | | | | | | | |
| | Route Mile Or Fraction Thereof | | | UDF, UDFCX | UDF14 | | 732.53 | 192.67 | 377.27 | 241.67 | | | | | | |
| DARK FIBER | | | - | | 00114 | | 132.33 | 132.07 | 511.21 | 241.07 | | | | | | |
| DARTIBLI | Dark Fiber, Four Fiber Strands, Per Route Mile or Fraction | | 1 | | | | | | | | | | | | | |
| | Thereof per month - Local Channel | | | UDF, UDFCX | 1L5DC | 54.06 | | | | | | | | | | |
| | Dark Fiber, Four Fiber Strands, Per Route Mile or Fraction | | 1 | | 1 | | | | | | | | | | | |
| | Thereof per month - Local Loop | | | UDF, UDFCX | 1L5DL | 54.06 | | | | | | | | | | |
| | EN DIGIT SCREENING | | | | | | | | | | | | | | | |
| | 8XX Access Ten Digit Screening, Per Call | | | | | 0.0006478 | | | | | | | | | | |
| | 8XX Access Ten Digit Screening w/ 8FL No. Delivery, | | | | | 0.0006478 | | | | | | | | | | |
| | 8XX Access Ten Digit Screening, w/ POTS No. Delivery, | | | | | 0.0006478 | | | | | | | | | | Ļ |
| | TION DATA BASE ACCESS (LIDB) | | | | | | | | ļ | | | | | | | L |
| | LIDB Common Transport Per Query | L | <u> </u> | | | 0.000023 | | ļ | ├ ───┤ | ļ | | | | | | ł |
| | LIDB Validation Per Query | <u> </u> | | OQU | NRBPX | 0.0137322 | 55.12 | <u> </u> | 67 50 | <u> </u> | | | | <u> </u> | | |
| | LIDB Originating Point Code Establishment or Change E (CNAM) SERVICE | <u> </u> | | | INKEPA | <u>├</u> ────┤ | 55.12 | 1 | 67.59 | 1 | | | | 1 | | <u> </u> |
| | CNAM for DB Owners, Per Query | | ł | | 1 | 0.0010348 | | | | | | | | | | |
| | CNAM for Non DB Owners, Per Query | | | | 1 | 0.0010348 | | | | | - | | | | | 1 |
| SELECTIVE RO | | | 1 | | 1 | 0.00100-0 | | | | | 1 | | | L | | <u> </u> |
| | Selective Routing Per Unique Line Class Code Per Request Per | | 1 | | 1 | | | | 1 | | 1 | | | | İ | 1 |
| | Switch | | | | 1 | | 93.53 | 93.53 | 15.58 | 15.58 | | | | | | |
| AIN SELECTIV | E CARRIER ROUTING | | 1 | | 1 | | | | | | 1 | | | | 1 | |
| | Regional Service Establishment | | | | | | 193,401.00 | 193,401.00 | 9,483.34 | 9,483.34 | | | | | | |
| | End Office Establishment | | | | | | 194.09 | 194.09 | 0.85 | 0.85 | | | | | | |

| UNBUNE | DLED N | ETWORK ELEMENTS - Kentucky | | | | | | | | | | | | Attachment: | 2 Exh A | 1 | |
|----------|---------|---|--------|--------------|----------|-----------|-----------|--------|-----------|--------------|--------|-----------|-----------|-------------|-------------|-------------|------------|
| 0.1.5014 | | | | 1 | | | | | | | | Svc Order | Svc Order | Incremental | | Incremental | Incrementa |
| | | | | | | | | | | | | | Submitted | Charge - | Charge - | Charge - | Charge - |
| | | | | | | | | | | | | | | • | | • | |
| CATEO | ODV | | Interi | 7 | DCC | 11000 | | | | | | Elec | Manually | Manual Svc | Manual Svc | Manual Svc | |
| CATEGO | UR Y | RATE ELEMENTS | m | Zone | BCS | USOC | | | RATES(\$) | | | per LSR | per LSR | Order vs. | Order vs. | Order vs. | Order vs. |
| | | | | | | | | | | | | | | Electronic- | Electronic- | Electronic- | Electronic |
| | | | | | | | | | | | | | | 1st | Add'l | Disc 1st | Disc Add |
| | | | | | | | | | | | | | | | | | |
| | | | | | | | | Nonrec | | Nonrecurring | | | | | Rates(\$) | | |
| | | | | | | | Rec | First | Add'l | First | Add'l | SOMEC | SOMAN | SOMAN | SOMAN | SOMAN | SOMAN |
| | | Line/Port NRC, per end user | | | | | | 2.06 | 2.06 | | | | | | | | |
| | | Query NRC, per query | | 1 | 1 | | 0.0037502 | | | | | | | | | | |
| AIN - BE | LLSOU | ITH AIN SMS ACCESS SERVICE | | | 1 | | | | | | | | | | | | |
| | | AIN SMS Access Service - Service Establishment, Per State, | | 1 | | | | | | | | | | | | | |
| | | Initial Setup | | | A1N | CAMSE | | 43.55 | 43.55 | 44.93 | 44.93 | | | | | | |
| | | | | 1 | | | | | | | | | | | | | 1 |
| | | AIN SMS Access Service - Port Connection - Dial/Shared Access | | | A1N | CAMDP | | 8.64 | 8.64 | 10.03 | 10.03 | | | | | | |
| | | AIN SMS Access Service - Port Connection - ISDN Access | | | AIN | CAM1P | | 8.64 | 8.64 | 10.03 | 10.03 | | | | | | ł |
| | | AIN SMS Access Service - Port Connection - ISDN Access AIN SMS Access Service - User Identification Codes - Per User | | - | AIN | CAWITE | | 0.04 | 0.04 | 10.03 | 10.03 | | | | | | |
| | | | | | | 0.0.0.0.0 | | 00.05 | 00.05 | 00.00 | 00.00 | | | | | | |
| | | ID Code | | | A1N | CAMAU | | 38.65 | 38.65 | 29.88 | 29.88 | | | | | | |
| | | AIN SMS Access Service - Security Card, Per User ID Code, | | | | | | | | | | | | | | | |
| | | Initial or Replacement | | | A1N | CAMRC | | 75.08 | 75.08 | 12.93 | 12.93 | | | | | | |
| | | AIN SMS Access Service - Storage, Per Unit (100 Kilobytes) | | | | | 0.0025 | | | | | I | | | | | |
| | | AIN SMS Access Service - Session, Per Minute | | | | | 0.666 | | | | | | | | | | |
| | | AIN SMS Access Service - Company Performed Session, Per | | | | | | | | | | | | | | | |
| | | Minute | | | | | 0.4608 | | | | | | | | | | |
| HIGH CA | APACIT | Y UNBUNDLED LOCAL LOOP | | | 1 | | | | | | | | | | | | |
| | DS-3/ST | S-1 UNBUNDLED LOCAL LOOP - Stand Alone | | | | | | | | | | | | | | | |
| | | DS3 Unbundled Local Loop - per mile | | | UE3 | 1L5ND | 9.25 | | | | | 1 | | | | | |
| | | DS3 Unbundled Local Loop - Facility Termination | | 1 | UE3 | UE3PX | 308.31 | 551.38 | 338.08 | 173.00 | 120.42 | | | | | | 1 |
| | | STS-1Unbundled Local Loop - per mile | | | UDLSX | 1L5ND | 9.25 | 551.50 | 330.00 | 175.00 | 120.42 | | | | | | |
| | | STS-1 Unbundled Local Loop - Facility Termination | | - | UDLSX | UDLS1 | 320.51 | 551.38 | 338.08 | 173.00 | 120.42 | | | | | | |
| | | | | | UDLSA | UDLST | 320.31 | 551.50 | 330.00 | 173.00 | 120.42 | | | | | | |
| | | TENDED LINK (EELs) | | _ | | | | | | | | | | | | | |
| r | | k Elements Used in Combinations | | | 1.0.0.0/ | | 10.07 | 105.00 | | == == | = | | | | | | |
| | | 2-Wire VG Loop (SL2) in Combination - Zone 1 | | | UNCVX | UEAL2 | 12.67 | 125.22 | 60.48 | 59.69 | 7.84 | | | | | | |
| | | 2-Wire VG Loop (SL2) in Combination - Zone 2 | | 2 | UNCVX | UEAL2 | 17.45 | 125.22 | 60.48 | 59.69 | 7.84 | | | | | | |
| | | 2-Wire VG Loop (SL2) in Combination - Zone 3 | | 3 | UNCVX | UEAL2 | 33.22 | 125.22 | 60.48 | 59.69 | 7.84 | | | | | | |
| | | 4-Wire Analog Voice Grade Loop in Combination - Zone 1 | | 1 | UNCVX | UEAL4 | 29.26 | 125.22 | 60.48 | 59.69 | 7.84 | | | | | | |
| | | 4-Wire Analog Voice Grade Loop in Combination - Zone 2 | | 2 | UNCVX | UEAL4 | 34.25 | 125.22 | 60.48 | 59.69 | 7.84 | | | | | | |
| | | 4-Wire Analog Voice Grade Loop in Combination - Zone 3 | | 3 | UNCVX | UEAL4 | 85.06 | 125.22 | 60.48 | 59.69 | 7.84 | | | | | | |
| | | 2-Wire ISDN Loop in Combination - Zone 1 | | 1 | UNCNX | U1L2X | 18.44 | 125.22 | 60.48 | 59.69 | 7.84 | | | | | | |
| | | 2-Wire ISDN Loop in Combination - Zone 2 | | 2 | UNCNX | U1L2X | 25.08 | 125.22 | 60.48 | 59.69 | 7.84 | 1 | | | | | |
| | | 2-Wire ISDN Loop in Combination - Zone 3 | | 3 | UNCNX | U1L2X | 42.87 | 125.22 | 60.48 | 59.69 | 7.84 | | | | | | 1 |
| | | 4-Wire 56Kbps Digital Grade Loop in Combination - Zone 1 | | 1 | UNCDX | UDL56 | 27.59 | 125.22 | 60.48 | 59.69 | 7.84 | | | | | | |
| | | 4-Wire 56Kbps Digital Grade Loop in Combination - Zone 2 | | 2 | UNCDX | UDL56 | 32.48 | 125.22 | 60.48 | 59.69 | 7.84 | 1 | | | | | |
| | | | | _ | UNCDX | UDL56 | 36.37 | | 60.48 | 59.69 | 7.84 | | | | | | |
| \vdash | | 4-Wire 56Kbps Digital Grade Loop in Combination - Zone 3 | | 3 | | | | 125.22 | | | | | | | | | l |
| \vdash | | 4-Wire 64Kbps Digital Grade Loop in Combination - Zone 1 | | 1 | UNCDX | UDL64 | 27.59 | 125.22 | 60.48 | 59.69 | 7.84 | | | | | | |
| | | 4-Wire 64Kbps Digital Grade Loop in Combination - Zone 2 | | 2 | UNCDX | UDL64 | 32.48 | 125.22 | 60.48 | 59.69 | 7.84 | | | | | | |
| | | 4-Wire 64Kbps Digital Grade Loop in Combination - Zone 3 | | 3 | UNCDX | UDL64 | 36.37 | 125.22 | 60.48 | 59.69 | 7.84 | | | | | | l |
| | | 4-Wire DS1 Digital Loop in Combination - Zone 1 | | 1 | UNC1X | USLXX | 86.47 | 210.70 | 114.60 | 63.96 | 17.97 | | | | | | |
| | | 4-Wire DS1 Digital Loop in Combination - Zone 2 | | | UNC1X | USLXX | 114.10 | 210.70 | 114.60 | 63.96 | 17.97 | | | | | | |
| | | 4-Wire DS1 Digital Loop in Combination - Zone 3 | | 3 | UNC1X | USLXX | 297.76 | 210.70 | 114.60 | 63.96 | 17.97 | | | | | | |
| | | DS3 Local Loop in combination - per mile | | ſ | UNC3X | 1L5ND | 9.25 | | | | | | | | | | |
| | | DS3 Local Loop in combination - Facility Termination | | | UNC3X | UE3PX | 308.31 | 237.36 | 147.69 | 83.43 | 32.67 | | | | | | |
| | | STS-1 Local Loop in combination - per mile | 1 | 1 | UNCSX | 1L5ND | 9.25 | | | | | 1 | | 1 | İ | İ | |
| + | | STS-1 Local Loop in combination - Facility Termination | | 1 | UNCSX | UDLS1 | 320.51 | 237.36 | 147.69 | 83.43 | 32.67 | 1 | i | İ | İ | İ | 1 |
| | | Interoffice Channel in combination - 2-wire VG - per mile | | 1 | UNCVX | 1L5XX | 0.01 | | | | | 1 | 1 | | 1 | 1 | 1 |
| | | Interoffice Channel in combination - 2-wire VG - Facility | | 1 | | | 0.01 | | | | | 1 | 1 | | | | 1 |
| | | Termination | | 1 | UNCVX | U1TV2 | 23.95 | 98.09 | 53.67 | 56.31 | 22.42 | 1 | | | | | |
| + | | Interoffice Channel in combination - 4-wire VG - per mile | | 1 | UNCVX | 1L5XX | 0.01 | 30.03 | 55.07 | 50.51 | 22.42 | 1 | | | | | 1 |
| \vdash | | Interoffice Channel in combination - 4-wire VG - per mile | | | | ILJAA | 0.01 | | | | | 1 | | | <u> </u> | | |
| | | | | 1 | | | 04.00 | 00.00 | F0 07 | 50.04 | 00.40 | 1 | | | | | |
| \vdash | | Termination | | <u> </u> | UNCVX | U1TV4 | 21.28 | 98.09 | 53.67 | 56.31 | 22.42 | | | | | | |
| | | Interoffice Channel in combination - 4-wire 56 kbps - per mile | | | UNCDX | 1L5XX | 0.01 | | | | | 1 | | | | | |
| | | Interoffice Channel in combination - 4-wire 56 kbps - Facility | | 1 | | | | | | | | 1 | | | | | |
| | | Termination | | | UNCDX | U1TD5 | 17.25 | 98.09 | 53.67 | 56.31 | 22.42 | <u> </u> | | | | | |
| | | Interoffice Channel in combination - 4-wire 64 kbps - per mile | | | UNCDX | 1L5XX | 0.01 | | | | | | | | | | |
| | | Interoffice Channel in combination - 4-wire 64 kbps - Facility | | ſ | | | | | | | | | | | | | |
| | | | 1 | 1 | LINODY | | (3.0.5 | | = 0 0 = | = 0.04 | | 1 | 1 | | 1 | 1 | 1 |
| | 1 | Termination | | | UNCDX | U1TD6 | 17.25 | 98.09 | 53.67 | 56.31 | 22.42 | | | | | | |

| UNBUNDLED | NETWORK ELEMENTS - Kentucky | | | | | | | | | | | | Attachment: | 2 Exh A | | |
|------------|---|--------------|------|-----------------|-------|--------|--------|-----------|----------------|------------|-----------|-----------|-------------|-------------|-------------|------------|
| | | | | | | | | | | | Svc Order | Svc Order | Incremental | Incremental | Incremental | Incrementa |
| | | | | | | | | | | | Submitted | Submitted | Charge - | Charge - | Charge - | Charge - |
| | | In the state | | | | | | | | | Elec | Manually | Manual Svc | Manual Svc | Manual Svc | |
| CATEGORY | RATE ELEMENTS | Interi | Zone | BCS | USOC | | | RATES(\$) | | | | per LSR | | Order vs. | Order vs. | Order vs. |
| OATEOONT | | m | Lone | 200 | 0000 | | | | | | per LSR | per LSR | Order vs. | | | |
| | | | | | | | | | | | | | Electronic- | Electronic- | Electronic- | Electronic |
| | | | | | | | | | | | | | 1st | Add'l | Disc 1st | Disc Add |
| | | | | 1 | - | | Newser | | N | D ' | | | | D - ((A) | | |
| | | | | | | _ | Nonrec | | Nonrecurring | | | | | Rates(\$) | | |
| | | | | | | Rec | First | Add'l | First | Add'l | SOMEC | SOMAN | SOMAN | SOMAN | SOMAN | SOMAN |
| | Interoffice Channel in combination - DS1 Facility Termination | | | UNC1X | U1TF1 | 79.02 | 181.24 | 123.53 | 56.72 | 22.32 | | | | | | |
| | Interoffice Channel in combination - DS3 - per mile | | | UNC3X | 1L5XX | 4.09 | | | | | | | | | | |
| | Interoffice Channel in combination - DS3 - Facility Termination | | | UNC3X | U1TF3 | 966.89 | 350.56 | 141.58 | 48.00 | 23.39 | | | | | | |
| | Interoffice Channel in combination - STS-1 - per mile | | | UNCSX | 1L5XX | 4.09 | | | | | | | | | | |
| | Interoffice Channel in combination - STS-1 Facility Termination | | | UNCSX | U1TFS | 945.79 | 350.56 | 141.58 | 48.00 | 23.39 | 1 | 1 | | | | 1 |
| ADDITIONAL | NETWORK ELEMENTS | | | | | | | | | | | 1 | | | | |
| | nal Features & Functions: | | | | | | | | | | | | | | | |
| option | | | | U1TD1, | | | | | 1 1 | | | | | | | |
| | Clear Channel Carebility Estanded Frame Option and DC4 | | | | 00055 | | 0.00 | 0.00 | 0.00 | 0.00 | | | | | | |
| | Clear Channel Capability Extended Frame Option - per DS1 | | | ULDD1,UNC1X | CCOEF | | 0.00 | 0.00 | 0.00 | 0.00 | | | | | | |
| | | l . | | U1TD1, | 0000- | | | | | | 1 | | | | | 1 |
| | Clear Channel Capability Super FrameOption - per DS1 | I | | ULDD1,UNC1X | CCOSF | | 0.00 | 0.00 | 0.00 | 0.00 | | | | | | |
| | Clear Channel Capability (SF/ESF) Option - Subsequent | | | ULDD1, U1TD1, | | | | | | | | | | | | |
| | Activity - per DS1 | 1 | 1 | UNC1X, USL | NRCCC | | 184.91 | 23.82 | 1.99 | 0.78 | | | | | | |
| | | | 1 | U1TD3, ULDD3, | | | | | | | I | | 1 | | | |
| | C-bit Parity Option - Subsequent Activity - per DS3 | i | | UE3, UNC3X | NRCC3 | | 205.70 | 7.20 | 0.6924 | 0.00 | | | | | | |
| | DS1/DS0 Channel System | · · | | UNC1X | MQ1 | 113.33 | 57.26 | 14.74 | 1.86 | 1.67 | | | | | | |
| | DS3/DS1Channel System | | | UNC3X, UNCSX | MQ3 | 158.20 | 115.48 | 56.53 | 15.12 | 5.30 | | | | | | |
| | | | | | | | | | 15.12 | 5.50 | | | | | | |
| | Voice Grade COCI in combination | | | UNCVX | 1D1VG | 0.6228 | 6.71 | 4.84 | | | | | | | | |
| | Voice Grade COCI - for Stand Alone Local Loop | | | UEA | 1D1VG | 0.6228 | 6.71 | 4.84 | | | | | | | | |
| | Voice Grade COCI - for connection to a channelized DS1 Local | | | | | | | | | | | | | | | |
| | Channel in the same SWC as collocation | | | U1TUC | 1D1VG | 0.6228 | 6.71 | 4.84 | | | | | | | | |
| | OCU-DP COCI (2.4-64kbs) in combination | | | UNCDX | 1D1DD | 1.32 | 6.71 | 4.84 | | | 1 | 1 | | | | 1 |
| | OCU-DP COCI (2.4-64kbs) - for Stand Alone Local Loop | 1 | | UDL | 1D1DD | 1.32 | 6.71 | 4.84 | | | | | | | | |
| | OCU-DP COCI (2.4-64kbs) - for connection to a channelized | | | 002 | 10100 | 1.02 | 0.7 1 | | | | 1 | | | | | 1 |
| | DS1 Local Channel in the same SWC as collocation | | | U1TUD | 1D1DD | 1.32 | 6.71 | 4.84 | | | | | | | | |
| | 2-wire ISDN COCI (BRITE) in combination | | | UNCNX | UC1CA | 2.84 | 6.71 | 4.84 | | | | | | | | |
| | | | | | | | | | | | | | | | | |
| | 2-wire ISDN COCI (BRITE) - for a Local Loop | | | UDN | UC1CA | 2.84 | 6.71 | 4.84 | | | | | | | | |
| | 2-wire ISDN COCI (BRITE) - for connection to a channelized | | | | | | | | | | | | | | | |
| | DS1 Local Channel in the same SWC as collocation | | | U1TUB | UC1CA | 2.84 | 6.71 | 4.84 | | | | | | | | |
| | DS1 COCI in combination | | | UNC1X | UC1D1 | 11.80 | 6.71 | 4.84 | | | | | | | | |
| | DS1 COCI - for Stand Alone Local Channel | | | ULDD1 | UC1D1 | 11.80 | 6.71 | 4.84 | | | 1 | | 1 | | | 1 |
| | DS1 COCI - for Stand Alone Interoffice Channel | | | U1TD1 | UC1D1 | 11.80 | 6.71 | 4.84 | 1 1 | | | 1 | | | | |
| | DS1 COCI - for Stand Alone Local Loop | | | USL | UC1D1 | 11.80 | 6.71 | 4.84 | | | | | | | | |
| | DS1 COCI - for connection to a channelized DS1 Local Channel | | | UOL | 00101 | 11.00 | 0.71 | 4.04 | | | | | | | | |
| | | | 1 | U1TUA | UC1D1 | 11.80 | 6.71 | 4.84 | | | | | | | | |
| ┝──┤── | in the same SWC as collocation | | | | UCIDI | 11.80 | b./1 | 4.84 | ├ ────┤ | | | | l | | | |
| | | | | UNCVX, U1TVX, | | | | | | | | 1 | | | | |
| | | | 1 | UNCDX, U1TDX, | | | | | | | | | | | | |
| | | | | UNC1X, | | | | | | | 1 | | | | | |
| | | | 1 | U1TD1,UNC3X, | | | | | | | | | | | | |
| | | | 1 | U1TD3, UNCSX, | | | | | | | | | | | | |
| | | | | U1TS1, | | | | | | | | | | | | |
| | Wholesale to UNE, Switch-As-Is Conversion Charge | | 1 | UDF,UDFCX | UNCCC | | 8.98 | 8.98 | | | | | | | | |
| ├──- | WINDISSAID TO UNL, SWITCH-AS-IS CONVEISION CHArge | | | | UNCOL | | 0.98 | 0.98 | <u>├</u> ───┤ | | | <u> </u> | | | | |
| | | | | U1TVX, U1TDX, | | | | | | | 1 | | | | | |
| | Unbundled Misc Rate Element, SNE SAI, Single Network | | 1 | U1TD1, U1TD3, | | | | | | | | | | | | |
| | Element - Switch As Is Non-recurring Charge, per circuit (LSR) | i | | U1TS1, UDF, UE3 | URESL | | 36.80 | 16.10 | | | L | | | | | L |
| | Unbundled Misc Rate Element, SNE SAI, Single Network | - | 1 | U1TVX, U1TDX, | | | Π | | I T | | | | | | | |
| | Element - Switch As Is Non-recurring Charge, incremental | | | U1TD1, U1TD3, | | | | | | | 1 | | | | | |
| | charge per circuit on a spreadsheet | i | 1 | U1TS1, UDF, UE3 | URESP | | 1.49 | 1.49 | | | | | | | | |
| | UNE Reconfiguration Change Charge per Circuit | | 1 | UNC1X | URERC | | 35.00 | 35.00 | | | 1 | 1 | 1 | | 1 | 1 |
| | UNE Reconfiguration Change Charge per Circuit Project | <u> </u> | 1 | | | | 00.00 | 00.00 | <u>∤</u> | | 1 | 1 | 1 | 1 | 1 | 1 |
| | Managed | 1 | 1 | UNC1X | URERP | | 1.49 | 1.49 | | | | | | | | |
| | | · · | | UNCIA | UKEKP | | 1.49 | 1.49 | | | | | | | | |
| Acces | s to DCS - Customer Reconfiguration (FlexServ) | | | | | | | | <u>↓</u> | | | | l | | | |
| | Customer Reconfiguration Establishment | ļ | I | | | | 1.63 | | 2.03 | | l | | ļ | | | l |
| | DS1 DCS Termination with DS0 Switching | | | | | 25.69 | 32.88 | 23.58 | 21.09 | 15.88 | | | | | | |
| | DS1 DCS Termination with DS1 Switching | | | | | 12.41 | 25.07 | 15.76 | 16.23 | 11.02 | | | | | | |
| | DS3 DCS Termination with DS1 Switching | | | | | 154.20 | 32.88 | 23.58 | 21.09 | 15.88 | | | | | | |
| | | | | | 1 | | | | ,. | | | | | | | |

| UNBUNDLE | ED NETWORK ELEMENTS - Kentucky | | | | | | | | | | | | Attachment: | 2 Exh A | | |
|-----------|---|-------------|----------|---|----------------|----------------|------------------|----------------|----------------|--------------|----------|---|--|--|---|---|
| CATEGORY | | Interi m | Zone | BCS | USOC | | | RATES(\$) | | | | Svc Order Submitted Manually per LSR | Incremental Charge - Manual Svc Order vs. Electronic- 1st | Incremental Charge - Manual Svc Order vs. Electronic- Add'l | Incremental Charge - Manual Svc Order vs. Electronic- Disc 1st | Incremental Charge - Manual Svo Order vs. Electronic- Disc Add'I |
| | | | | | | | Nonrec | | Nonrecurring | | | | | Rates(\$) | - | |
| | | | | | | Rec | First | Add'l | First | Add'l | SOMEC | SOMAN | SOMAN | SOMAN | SOMAN | SOMAN |
| | NRC - Change in Facility Assignment per circuit Service Rearrangement | I | | U1TVX, U1TDX, UEA, UDL, U1TUC, U1TUD, U1TUB, ULDVX, ULDDX, UNCVX, UNCDX, UNC1X | URETD | | 101.09 | 43.04 | | | | | | | | |
| | NRC - Change in Facility Assignment per circuit Project Management (added to CFA per circuit if project managed) NRC - Order Coordination Specific Time - Dedicated Transport | 1 | | U1TVX, U1TDX, UEA, UDL, U1TUC, U1TUD, U1TUB, ULDVX, ULDDX, UNCVX, UNCDX, UNC1X UNC1X | URETB | | 1.28 18.87 | 1.28 18.87 | | | | | | | | |
| COMMINGLI | LING | | | | | | | | | | | | | | | |
| | Complexible Authorization | | | UNCVX, UNCDX, UNCX, UNC3X, UNCSX, U1TD1, U1TD3, U1TS1, UE3, UDLSX, U1TVX, U1TDX, U1TUB, ULDVX, ULDD1, ULDD3, ULD21, | CMC 411 | | | 0.00 | 0.00 | | | | | | | |
| | Commingling Authorization | | | ULDS1 | CMGAU | 0.00 | 0.00 | 0.00 | 0.00 | 0.00 | | | | | | |
| Com | mmingled (UNE part of single bandwidth circuit) Commingled VG COCI | | | XDV2X, NTCVG | 1D1VG | 0.6228 | 6.71 | 4.84 | | | | | | | | |
| | Commingled Digital COCI | | | XDV2X, NTCVG XDV6X, NTCUD | 1D1VG | 1.32 | 6.71 | 4.84 | | | | | | | | |
| | Commingled ISDN COCI | | | XDD4X | UC1CA | 2.84 | 6.71 | 4.84 | | | | | | | | |
| | Commingled 2-wire VG Interoffice Channel | | | XDV2X | U1TV2 | 23.95 | 98.09 | 53.67 | 56.31 | 22.42 | | | | | | |
| | Commingled 4-wire VG Interoffice Channel | | | XDV6X | U1TV4 | 21.28 | 98.09 | 53.67 | 56.31 | 22.42 | | | | | | |
| | Commingled 56kbps Interoffice Channel | | | XDD4X | U1TD5 | 20.97 | 98.09 | 53.67 | 56.31 | 22.42 | | | | | | |
| | Commingled 64kbps Interoffice Channel | | | XDD4X | U1TD6 | 17.25 | 98.09 | 53.67 | 56.31 | 22.42 | | | | | | |
| | | | | XDV2X, XDV6X, | | | | | | | | | | | | |
| | Commingled VG/DS0 Interoffice Channel Mileage | | | XDD4X | 1L5XX | 0.01 | 105.00 | | 50.00 | | | | | | | |
| | Commingled 2-wire Local Loop Zone 1 Commingled 2-wire Local Loop Zone 2 | | 1 | XDV2X XDV2X | UEAL2 UEAL2 | 12.67 17.45 | 125.22 125.22 | 60.48 60.48 | 59.69 59.69 | 7.84 7.84 | | | | | | |
| | Commingled 2-wire Local Loop Zone 2 Commingled 2-wire Local Loop Zone 3 | | 3 | XDV2X XDV2X | UEAL2 | 33.22 | 125.22 | 60.48 | 59.69 | 7.84 | | | | | | |
| | Commingled 2-wire Local Loop Zone 3 | | 1 | XDV6X | UEAL4 | 29.26 | 125.22 | 60.48 | 59.69 | 7.84 | | | | | | |
| | Commingled 4-wire Local Loop Zone 2 | | 2 | XDV6X | UEAL4 | 34.25 | 125.22 | 60.48 | 59.69 | 7.84 | | | | | | |
| | Commingled 4-wire Local Loop Zone 3 | | 3 | XDV6X | UEAL4 | 85.06 | 125.22 | 60.48 | 59.69 | 7.84 | | | | | | |
| | Commingled 56kbps Local Loop Zone 1 | | 1 | XDD4X | UDL56 | 27.59 | 125.22 | 60.48 | 59.69 | 7.84 | | | | | | |
| | Commingled 56kbps Local Loop Zone 2 | | 2 | XDD4X | UDL56 | 32.48 | 125.22 | 60.48 | 59.69 | 7.84 | | | | | | |
| \vdash | Commingled 56kbps Local Loop Zone 3 | <u> </u> | 3 | XDD4X | UDL56 | 36.37 | 125.22 | 60.48 | 59.69 | 7.84 | <u> </u> | | | L | L | |
| ├──┼── | Commingled 64kbps Local Loop Zone 1 Commingled 64kbps Local Loop Zone 2 | | 1 | XDD4X XDD4X | UDL64 UDL64 | 27.59 32.48 | 125.22 125.22 | 60.48 60.48 | 59.69 59.69 | 7.84 7.84 | | | | | | |
| | Commingled 64kbps Local Loop Zone 2 | <u> </u> | 3 | XDD4X XDD4X | UDL64 | 36.37 | 125.22 | 60.48 | 59.69 | 7.84 | | | | | | |
| | Commingled ISDN Local Loop Zone 1 | | 1 | XDD4X | U1L2X | 18.44 | 125.22 | 60.48 | 59.69 | 7.84 | | | | | | |
| | Commingled ISDN Local Loop Zone 2 | | 2 | XDD4X | U1L2X | 25.08 | 125.22 | 60.48 | 59.69 | 7.84 | | | | | | |
| | Commingled ISDN Local Loop Zone 3 | | 3 | XDD4X | U1L2X | 42.87 | 125.22 | 60.48 | 59.69 | 7.84 | | | | | | |
| \vdash | Commingled DS1 COCI | <u> </u> | | XDH1X, NTCD1 | UC1D1 | 11.80 | 6.71 | 4.84 | | | | | | | | |
| \vdash | Commingled DS1 Interoffice Channel | <u> </u> | <u> </u> | XDH1X XDH1X | U1TF1 1L5XX | 79.02 0.19 | 181.24 | 123.53 | 56.72 | 22.32 | <u> </u> | | | L | L | |
| ┝──┼── | Commingled DS1 Interoffice Channel Mileage Commingled DS1/DS0 Channel System | | | XDH1X XDH1X | 1L5XX MQ1 | 0.19 113.33 | 57.26 | 14.74 | 1.86 | 1.67 | | | | | | |
| ├──┼── | Commingled DS1/DS0 Channel System | | 1 | XDH1X XDH1X | USLXX | 86.47 | 86.47 | 86.47 | 86.47 | 86.47 | | | | | | |
| \vdash | Commingled DS1 Local Loop Zone 2 | 1 | 2 | XDH1X | USLXX | 114.10 | 114.10 | 114.10 | 114.10 | 114.10 | 1 | | | | | |
| | Commingled DS1 Local Loop Zone 3 | 1 | 3 | XDH1X | USLXX | 297.76 | 297.76 | 297.76 | 297.76 | 297.76 | 1 | İ | | | | İ |
| | Commingled DS3 Local Loop | 1 | | HFQC6 | UE3PX | 308.31 | | | | | 1 | İ | l | | | İ |
| | Commingled DS3/STS-1 Local Loop Mileage | | | HFQC6, HFRST | 1L5ND | 9.25 | | | | | | | | | | |
| | Commingled STS-1 Local Loop | | | HFRST | UDLS1 | 320.51 | 237.36 | 147.69 | 83.43 | 32.67 | | | | | | |
| 1 1 | Commingled DS3/DS1 Channel System | 1 | 1 | HFQC6 | MQ3 | 158.20 | 115.48 | 56.53 | 15.12 | 5.30 | | | | | | 1 |

| | NETWORK ELEMENTS - Kentucky | | | | | | | | | | | | Attachment: | 2 Exh A | | |
|------------------------|--|------------|----------|--|---|---|--|--|--|--|--------------|-----------|-------------|-------------|-------------|-------------|
| | | | | | | | | | | | Svc Order | Svc Order | Incremental | Incremental | Incremental | Incremental |
| | | | | | | | | | | | Submitted | Submitted | Charge - | Charge - | Charge - | Charge - |
| | | | | | | | | | | | Elec | Manually | Manual Svc | Manual Svc | Manual Svc | Manual Svc |
| CATEGORY | RATE ELEMENTS | Interi | Zone | BCS | USOC | | | RATES(\$) | | | per LSR | per LSR | Order vs. | Order vs. | Order vs. | Order vs. |
| OATEOORT | | m | 20110 | 200 | 0000 | | | =•(+) | | | per LSR | perLSR | | | | |
| | | | | | | | | | | | | | Electronic- | Electronic- | Electronic- | Electronic- |
| | | | | | | | | | | | | | 1st | Add'l | Disc 1st | Disc Add'l |
| | | | | | | | Nonrec | urring | Nonrecurring | Disconnect | | | 220 | Rates(\$) | | |
| | | | | | | Rec | First | Add'l | First | Add'l | COMEC | SOMAN | SOMAN | SOMAN | SOMAN | SOMAN |
| | | | | 115000 | LIATEO | | | | | | SOWEC | SOWAN | SOWAN | SOWAN | SOWAN | SOMAN |
| | Commingled DS3 Interoffice Channel | | | HFQC6 | U1TF3 | 966.89 | 350.56 | 141.58 | 48.00 | 23.39 | | | | | | |
| | Commingled DS3 Interoffice Channel Mileage | | | HFQC6 | 1L5XX | 4.09 | | | | | | | | | | |
| | Commingled STS-1Interoffice Channel | | | HFRST | U1TFS | 945.79 | 350.56 | 141.58 | 48.00 | 23.39 | | | | | | |
| | Commingled STS-1Interoffice Channel Mileage | | | HFRST | 1L5XX | 4.09 | | | | | | | | | | |
| | Commingled Dark Fiber - Interoffice Transport, Per Four Fiber | | | | | | | | | | | | | | | |
| | Strands, Per Route Mile Or Fraction Thereof | | | HEQDL | 1L5DF | 30.74 | | | | | | | | | | |
| | Commingled Dark Fiber - Interoffice Transport, Per Four Fiber | | | | | | | | | | | | | | | |
| | Strands, Per Route Mile Or Fraction Thereof | | | HEQDL | UDF14 | | 732.53 | 192.67 | 377.27 | 241.67 | | | | | | |
| SIGNALING (| | 1 | | THE QUE | 00114 | | 102.00 | 102.01 | 011.21 | 241.07 | | | | | | |
| | :"bk" beside a rate indicates that the parties have agreed to bil | and ke | on for | that alamont nurse | upper to the tor | me and conditiv | ne in Attachm | ont 2 | | | I | | | | 1 | |
| NOTE | | | sep ior | that element purst | uant to the ter | | DIS IN ALLACITI | ent 5. | | | 1 | | | | | |
| | CCS7 Signaling Usage, Per TCAP Message | | | | | 0.0000656bk | | | | | | | | | | |
| | CCS7 Signaling Usage, Per ISUP Message | I | | | _ | 0.0000164bk | | | | | | | | | | |
| LNP Query Se | | | | | | | | | | | | | | | | |
| | LNP Charge Per query | | | | | 0.0008695 | | | | | | | | | | |
| | LNP Service Establishment Manual | | | | | | 13.82 | 13.82 | 12.71 | 12.71 | | | | | | |
| | LNP Service Provisioning with Point Code Establishment | | | | | | 953.27 | 487.00 | 431.95 | 317.61 | | | | | | |
| 911 PBX LOC | | | | | | | | | | | | | | | | |
| | BX LOCATE DATABASE CAPABILITY | 1 | 1 | | | | | | | | | | | | | |
| 0111 | Service Establishment per CLEC per End User Account | | | 9PBDC | 9PBEU | | 1.814.00 | | | | | | | | | |
| | | | | 9PBDC | 9PBTN | | 181.57 | | | | | | | | | |
| | Changes to TN Range or Customer Profile | | | | | 0.07 | 181.57 | | | | | | | | | |
| | Per Telephone Number (Monthly) | | | 9PBDC | 9PBMM | 0.07 | | | | | | | | | | |
| | Change Company (Service Provider) ID | | | 9PBDC | 9PBPC | | 533.00 | | | | | | | | | |
| | PBX Locate Service Support per CLEC (Monthit) | | | 9PBDC | 9PBMR | 179.88 | | | | | | | | | | |
| | Service Order Charge | | | 9PBDC | 9PBSC | | 7.86 | | | | | | | | | |
| 911 P | BX LOCATE TRANSPORT COMPONENT | | | | | | | | | | | | | | | |
| See A | Att 3 | | | | | | | | | | | | | | | |
| Note: | Rates displaying an "I" in Interim column are interim as a resu | ult of a (| Commis | ssion order. | | | | | | | | | | | | |
| | LOCAL EXCHANGE SWITCHING(PORTS) | 1 | | | | | | | | | | | | | | |
| | Exchange Switching Port Rates Reflected Here Apply to Embed | | Curit. | ahing Darta as of I | Jarob 10, 200 | and Consist of | the TEL DIC C | ost Based Rat | es Plus \$1.00 in | Accordance | with the TR | RO | | | | |
| | | ded Ras | | | | | | | co 1 100 @1.00 III | Accordance | with the fit | | | | | |
| | | ded Bas | Se Swite | Ching Ports as of r | viarcii 10, 200. | | | oor Buoou riu | | | | | | | | |
| Excha | ange Ports | | 1 | | | | | | | | | | | | | |
| Excha NOTE | ange Ports E: Although the Port Rate includes all available features in GA, | | 1 | | | | | | | | | | | | | |
| Excha NOTE | ange Ports E: Although the Port Rate includes all available features in GA, RE VOICE GRADE LINE PORT RATES (RES) | | 1 | he desired features | s will need to | be ordered usir | g retail USOCs | i | | | | | | | | |
| Excha NOTE | ange Ports E: Although the Port Rate includes all available features in GA, | | 1 | | | | | | 2.23 | 2.13 | | | | | | |
| Excha NOTE | ange Ports E: Although the Port Rate includes all available features in GA, RE VOICE GRADE LINE PORT RATES (RES) Exchange Ports - 2-Wire Analog Line Port- Res. | | 1 | he desired features | s will need to | be ordered usin | ig retail USOCs 3.74 | 3.63 | | | | | | | | |
| Excha NOTE | ange Ports E: Although the Port Rate includes all available features in GA, RE VOICE GRADE LINE PORT RATES (RES) | | 1 | he desired features | s will need to | be ordered usir | g retail USOCs | i | 2.23 | 2.13 | | | | | | |
| Excha NOTE | ange Ports :: Although the Port Rate includes all available features in GA, RE VOICE GRADE LINE PORT RATES (RES) Exchange Ports - 2-Wire Analog Line Port- Res. Exchange Ports - 2-Wire Analog Line Port with Caller ID - Res. | | 1 | he desired features UEPSR UEPSR | s will need to UEPRL UEPRC | be ordered usin | ig retail USOCs 3.74 | 3.63 | 2.23 | | | | | | | |
| Excha NOTE | ange Ports E: Although the Port Rate includes all available features in GA, RE VOICE GRADE LINE PORT RATES (RES) Exchange Ports - 2-Wire Analog Line Port- Res. | | 1 | he desired features | s will need to | be ordered usin | ig retail USOCs 3.74 | 3.63 | | | | | | | | |
| Excha NOTE | ange Ports :: Although the Port Rate includes all available features in GA, RE VOICE GRADE LINE PORT RATES (RES) Exchange Ports - 2-Wire Analog Line Port- Res. Exchange Ports - 2-Wire Analog Line Port with Caller ID - Res. Exchange Ports - 2-Wire Analog Line Port outgoing only - Res. | | 1 | he desired features UEPSR UEPSR | s will need to UEPRL UEPRC | be ordered usir 2.49 2.49 | ng retail USOCs 3.74 3.74 | 3.63 | 2.23 | 2.13 | | | | | | |
| Excha NOTE | ange Ports :: Although the Port Rate includes all available features in GA, RE VOICE GRADE LINE PORT RATES (RES) Exchange Ports - 2-Wire Analog Line Port- Res. Exchange Ports - 2-Wire Analog Line Port with Caller ID - Res. Exchange Ports - 2-Wire Analog Line Port outgoing only - Res. Exchange Ports - 2-Wire Analog Line Port outgoing only - Res. Exchange Ports - 2-Wire VG unbundled KY extended local | | 1 | LEPSR UEPSR UEPSR UEPSR | UEPRL UEPRC UEPRO | 2.49 2.49 2.49 | g retail USOCs 3.74 3.74 3.74 | 3.63 3.63 3.63 | 2.23 2.23 | 2.13 2.13 | | | | | | |
| Excha NOTE | ange Ports :: Although the Port Rate includes all available features in GA, RE VOICE GRADE LINE PORT RATES (RES) Exchange Ports - 2-Wire Analog Line Port- Res. Exchange Ports - 2-Wire Analog Line Port with Caller ID - Res. Exchange Ports - 2-Wire Analog Line Port outgoing only - Res. Exchange Ports - 2-Wire Analog Line Port outgoing only - Res. Exchange Ports - 2-Wire VG unbundled KY extended local dialing parity Port with Caller ID - Res. | | 1 | he desired features UEPSR UEPSR | s will need to UEPRL UEPRC | be ordered usir 2.49 2.49 | ng retail USOCs 3.74 3.74 | 3.63 | 2.23 | 2.13 | | | | | | |
| Excha NOTE | ange Ports :: Although the Port Rate includes all available features in GA, RE VOICE GRADE LINE PORT RATES (RES) Exchange Ports - 2-Wire Analog Line Port- Res. Exchange Ports - 2-Wire Analog Line Port with Caller ID - Res. Exchange Ports - 2-Wire Analog Line Port outgoing only - Res. Exchange Ports - 2-Wire VG unbundled KY extended local dialing parity Port with Caller ID - Res. Exchange Ports - 2-Wire VG unbundled res, low usage line port | | 1 | he desired features UEPSR UEPSR UEPSR UEPSR UEPSR | UEPRL UEPRL UEPRC UEPRO UEPRO | 2.49 2.49 2.49 2.49 2.49 2.49 | g retail USOCs 3.74 3.74 3.74 3.74 3.74 | 3.63 3.63 3.63 3.63 | 2.23 2.23 2.23 | 2.13 2.13 2.13 | | | | | | |
| Excha NOTE | ange Ports :: Although the Port Rate includes all available features in GA, RE VOICE GRADE LINE PORT RATES (RES) Exchange Ports - 2-Wire Analog Line Port- Res. Exchange Ports - 2-Wire Analog Line Port with Caller ID - Res. Exchange Ports - 2-Wire Analog Line Port outgoing only - Res. Exchange Ports - 2-Wire VG unbundled KY extended local dialing parity Port with Caller ID - Res. Exchange Ports - 2-Wire VG unbundled KY extended local dialing parity Port with Caller ID - Res. Exchange Ports - 2-Wire VG unbundled res, low usage line port with Caller ID (LUM) | KY, LA | 1 | LEPSR UEPSR UEPSR UEPSR | UEPRL UEPRC UEPRO | 2.49 2.49 2.49 | g retail USOCs 3.74 3.74 3.74 | 3.63 3.63 3.63 | 2.23 2.23 | 2.13 2.13 | | | | | | |
| Excha NOTE | ange Ports :: Although the Port Rate includes all available features in GA, RE VOICE GRADE LINE PORT RATES (RES) Exchange Ports - 2-Wire Analog Line Port- Res. Exchange Ports - 2-Wire Analog Line Port with Caller ID - Res. Exchange Ports - 2-Wire Analog Line Port outgoing only - Res. Exchange Ports - 2-Wire VG unbundled KY extended local dialing parity Port with Caller ID - Res. Exchange Ports - 2-Wire VG unbundled res, low usage line port with Caller ID (LUM) Exchange Ports - 2-Wire Voice Kentucky Residence Dialing Plan | KY, LA | 1 | LEPSR UEPSR UEPSR UEPSR UEPSR UEPSR UEPSR | UEPRL UEPRC UEPRC UEPRO UEPRM UEPAP | be ordered usin 2.49 2.49 2.49 2.49 2.49 2.49 2.49 | g retail USOCs 3.74 3.74 3.74 3.74 3.74 3.74 | 3.63 3.63 3.63 3.63 3.63 | 2.23 2.23 2.23 2.23 2.23 | 2.13 2.13 2.13 2.13 2.13 | | | | | | |
| Excha NOTE | ange Ports :: Although the Port Rate includes all available features in GA, RE VOICE GRADE LINE PORT RATES (RES) Exchange Ports - 2-Wire Analog Line Port- Res. Exchange Ports - 2-Wire Analog Line Port with Caller ID - Res. Exchange Ports - 2-Wire Analog Line Port outgoing only - Res. Exchange Ports - 2-Wire VG unbundled KY extended local dialing parity Port with Caller ID - Res. Exchange Ports - 2-Wire VG unbundled res, low usage line port with Caller ID (LUM) Exchange Ports - 2-Wire Voice Kentucky Residence Dialing Plan without Caller ID | KY, LA | 1 | he desired features UEPSR UEPSR UEPSR UEPSR UEPSR | UEPRL UEPRL UEPRC UEPRO UEPRO | 2.49 2.49 2.49 2.49 2.49 2.49 | g retail USOCs 3.74 3.74 3.74 3.74 3.74 | 3.63 3.63 3.63 3.63 | 2.23 2.23 2.23 | 2.13 2.13 2.13 | | | | | | |
| Excha NOTE | ange Ports :: Although the Port Rate includes all available features in GA, RE VOICE GRADE LINE PORT RATES (RES) Exchange Ports - 2-Wire Analog Line Port- Res. Exchange Ports - 2-Wire Analog Line Port with Caller ID - Res. Exchange Ports - 2-Wire Analog Line Port outgoing only - Res. Exchange Ports - 2-Wire VG unbundled KY extended local dialing parity Port with Caller ID - Res. Exchange Ports - 2-Wire VG unbundled res, low usage line port with Caller ID (LUM) Exchange Ports - 2-Wire Voice Kentucky Residence Dialing Plan | KY, LA | 1 | LEPSR UEPSR UEPSR UEPSR UEPSR UEPSR UEPSR UEPSR | s will need to UEPRL UEPRC UEPRO UEPRM UEPAP UEPWE | be ordered usin 2.49 2.49 2.49 2.49 2.49 2.49 2.49 2.49 | g retail USOCs 3.74 3.74 3.74 3.74 3.74 3.74 3.74 3.74 | 3.63 3.63 3.63 3.63 3.63 3.63 3.63 | 2.23 2.23 2.23 2.23 2.23 2.23 | 2.13 2.13 2.13 2.13 2.13 2.13 | | | | | | |
| Excha NOTE | ange Ports :: Although the Port Rate includes all available features in GA, RE VOICE GRADE LINE PORT RATES (RES) Exchange Ports - 2-Wire Analog Line Port- Res. Exchange Ports - 2-Wire Analog Line Port with Caller ID - Res. Exchange Ports - 2-Wire Analog Line Port outgoing only - Res. Exchange Ports - 2-Wire VG unbundled KY extended local dialing parity Port with Caller ID - Res. Exchange Ports - 2-Wire VG unbundled res, low usage line port with Caller ID (LUM) Exchange Ports - 2-Wire Voice Kentucky Residence Dialing Plan without Caller ID | KY, LA | 1 | LEPSR UEPSR UEPSR UEPSR UEPSR UEPSR UEPSR | UEPRL UEPRC UEPRC UEPRO UEPRM UEPAP | be ordered usin 2.49 2.49 2.49 2.49 2.49 2.49 2.49 | g retail USOCs 3.74 3.74 3.74 3.74 3.74 3.74 | 3.63 3.63 3.63 3.63 3.63 | 2.23 2.23 2.23 2.23 2.23 | 2.13 2.13 2.13 2.13 2.13 | | | | | | |
| Excha NOTE | ange Ports :: Although the Port Rate includes all available features in GA, RE VOICE GRADE LINE PORT RATES (RES) Exchange Ports - 2-Wire Analog Line Port- Res. Exchange Ports - 2-Wire Analog Line Port with Caller ID - Res. Exchange Ports - 2-Wire VG unbundled KY extended local dialing parity Port with Caller ID - Res. Exchange Ports - 2-Wire VG unbundled KY extended local dialing parity Port with Caller ID - Res. Exchange Ports - 2-Wire VG unbundled res, low usage line port with Caller ID (LUM) Exchange Ports - 2-Wire VG unbundled res, low usage line port with Caller ID (LUM) Exchange Ports - 2-Wire VG unbundled res, low usage line port without Caller ID 2-Wire voice unbundled Low Usage Line Port without Caller ID | KY, LA | 1 | LEPSR UEPSR UEPSR UEPSR UEPSR UEPSR UEPSR UEPSR | s will need to UEPRL UEPRC UEPRO UEPRM UEPAP UEPWE | be ordered usin 2.49 2.49 2.49 2.49 2.49 2.49 2.49 2.49 | g retail USOCs 3.74 3.74 3.74 3.74 3.74 3.74 3.74 3.74 | 3.63 3.63 3.63 3.63 3.63 3.63 3.63 | 2.23 2.23 2.23 2.23 2.23 2.23 | 2.13 2.13 2.13 2.13 2.13 2.13 | | | | | | |
| Excha NOTE 2-WIR | ange Ports 2: Although the Port Rate includes all available features in GA, RE VOICE GRADE LINE PORT RATES (RES) Exchange Ports - 2-Wire Analog Line Port- Res. Exchange Ports - 2-Wire Analog Line Port with Caller ID - Res. Exchange Ports - 2-Wire Analog Line Port outgoing only - Res. Exchange Ports - 2-Wire VG unbundled KY extended local dialing parity Port with Caller ID - Res. Exchange Ports - 2-Wire VG unbundled KY extended local dialing parity Port with Caller ID - Res. Exchange Ports - 2-Wire VG unbundled res, low usage line port with Caller ID (LUM) Exchange Ports - 2-Wire Voice Kentucky Residence Dialing Plan without Caller ID 2-Wire voice unbundled Low Usage Line Port without Caller ID Capability | KY, LA | 1 | LEPSR UEPSR UEPSR UEPSR UEPSR UEPSR UEPSR UEPSR | s will need to UEPRL UEPRC UEPRO UEPRM UEPAP UEPWE UEPRT | be ordered usin 2.49 2.49 2.49 2.49 2.49 2.49 2.49 2.49 | g retail USOCs 3.74 3.74 3.74 3.74 3.74 3.74 3.74 3.74 | 3.63 3.63 3.63 3.63 3.63 3.63 3.63 3.63 | 2.23 2.23 2.23 2.23 2.23 2.23 | 2.13 2.13 2.13 2.13 2.13 2.13 | | | | | | |
| Excha NOTE 2-WIR | ange Ports :: Although the Port Rate includes all available features in GA, RE VOICE GRADE LINE PORT RATES (RES) Exchange Ports - 2-Wire Analog Line Port- Res. Exchange Ports - 2-Wire Analog Line Port with Caller ID - Res. Exchange Ports - 2-Wire VG unbundled KY extended local dialing parity Port with Caller ID - Res. Exchange Ports - 2-Wire VG unbundled KY extended local dialing parity Port with Caller ID - Res. Exchange Ports - 2-Wire VG unbundled KY extended local dialing parity Port with Caller ID - Res. Exchange Ports - 2-Wire VG unbundled res, low usage line port with Caller ID (LUM) Exchange Ports - 2-Wire Voice Kentucky Residence Dialing Plan without Caller ID 2-Wire voice unbundled Low Usage Line Port without Caller ID Capability Subsequent Activity URES | KY, LA | 1 | he desired features UEPSR UEPSR UEPSR UEPSR UEPSR UEPSR UEPSR UEPSR UEPSR | s will need to UEPRL UEPRC UEPRO UEPRM UEPAP UEPAP UEPWE UEPRT USASC | be ordered usin 2.49 2.49 2.49 2.49 2.49 2.49 2.49 2.49 | g retail USOCs 3.74 3.74 3.74 3.74 3.74 3.74 3.74 3.74 | 3.63 3.63 3.63 3.63 3.63 3.63 3.63 3.63 | 2.23 2.23 2.23 2.23 2.23 2.23 | 2.13 2.13 2.13 2.13 2.13 2.13 | | | | | | |
| Excha NOTE 2-WIR | ange Ports :: Although the Port Rate includes all available features in GA, RE VOICE GRADE LINE PORT RATES (RES) Exchange Ports - 2-Wire Analog Line Port Res. Exchange Ports - 2-Wire Analog Line Port with Caller ID - Res. Exchange Ports - 2-Wire VG unbundled KY extended local dialing parity Port with Caller ID - Res. Exchange Ports - 2-Wire VG unbundled KY extended local dialing parity Port with Caller ID - Res. Exchange Ports - 2-Wire VG unbundled res, low usage line port with Caller ID (LUM) Exchange Ports - 2-Wire Voice Kentucky Residence Dialing Plan without Caller ID 2-Wire voice unbundled Low Usage Line Port without Caller ID Capability Subsequent Activity URES All Available Vertical Features | KY, LA | 1 | LEPSR UEPSR UEPSR UEPSR UEPSR UEPSR UEPSR UEPSR | s will need to UEPRL UEPRC UEPRO UEPRM UEPAP UEPWE UEPRT | be ordered usin 2.49 2.49 2.49 2.49 2.49 2.49 2.49 2.49 | g retail USOCs 3.74 3.74 3.74 3.74 3.74 3.74 3.74 3.74 | 3.63 3.63 3.63 3.63 3.63 3.63 3.63 3.63 | 2.23 2.23 2.23 2.23 2.23 2.23 | 2.13 2.13 2.13 2.13 2.13 2.13 | | | | | | |
| Excha NOTE 2-WIR | ange Ports A generation A ge | KY, LA | 1 | he desired features UEPSR UEPSR UEPSR UEPSR UEPSR UEPSR UEPSR UEPSR UEPSR | s will need to UEPRL UEPRC UEPRO UEPRM UEPAP UEPAP UEPWE UEPRT USASC | be ordered usin 2.49 2.49 2.49 2.49 2.49 2.49 2.49 2.49 | g retail USOCs 3.74 3.74 3.74 3.74 3.74 3.74 3.74 3.74 | 3.63 3.63 3.63 3.63 3.63 3.63 3.63 3.63 | 2.23 2.23 2.23 2.23 2.23 2.23 | 2.13 2.13 2.13 2.13 2.13 2.13 | | | | | | |
| Excha NOTE 2-WIR | ange Ports Ange Ports Ange Ports Ange Voice GRADE LINE PORT RATES (RES) Exchange Ports - 2-Wire Analog Line Port - Res. Exchange Ports - 2-Wire Analog Line Port with Caller ID - Res. Exchange Ports - 2-Wire VG unbundled KY extended local dialing parity Port with Caller ID - Res. Exchange Ports - 2-Wire VG unbundled KY extended local dialing parity Port with Caller ID - Res. Exchange Ports - 2-Wire VG unbundled res, low usage line port with Caller ID (LUM) Exchange Ports - 2-Wire VG unbundled res, low usage line port with Caller ID (LUM) Exchange Ports - 2-Wire VG unbundled res, low usage line port with Caller ID 2-Wire voice unbundled Low Usage Line Port without Caller ID Capability Subsequent Activity URES All Available Vertical Features RE VOICE GRADE LINE PORT RATES (BUS) Exchange Ports - 2-Wire Analog Line Port without Caller ID - | KY, LA | 1 | he desired features UEPSR UEPSR UEPSR UEPSR UEPSR UEPSR UEPSR UEPSR UEPSR | s will need to UEPRL UEPRC UEPRO UEPRM UEPAP UEPAP UEPVE UEPT USASC UEPVF | be ordered usin 2.49 2.49 2.49 2.49 2.49 2.49 2.49 2.49 | g retail USOCs 3.74 3.74 3.74 3.74 3.74 3.74 3.74 3.74 3.74 0.00 0.00 | 3.63 3.63 3.63 3.63 3.63 3.63 3.63 0.00 0.00 | 2.23 2.23 2.23 2.23 2.23 2.23 2.23 | 2.13 2.13 2.13 2.13 2.13 2.13 2.13 2.13 | | | | | | |
| Excha NOTE 2-WIR | ange Ports A construct of the Port Rate includes all available features in GA, RE VOICE GRADE LINE PORT RATES (RES) Exchange Ports - 2-Wire Analog Line Port Res. Exchange Ports - 2-Wire Analog Line Port with Caller ID - Res. Exchange Ports - 2-Wire Analog Line Port outgoing only - Res. Exchange Ports - 2-Wire VG unbundled KY extended local dialing parity Port with Caller ID - Res. Exchange Ports - 2-Wire VG unbundled KY extended local dialing parity Port with Caller ID - Res. Exchange Ports - 2-Wire VG unbundled KY extended local dialing parity Port with Caller ID - Res. Exchange Ports - 2-Wire VG unbundled res, low usage line port with Caller ID (LUM) Exchange Ports - 2-Wire Voice Kentucky Residence Dialing Plan without Caller ID 2-Wire voice unbundled Low Usage Line Port without Caller ID Capability Subsequent Activity WRES All Available Vertical Features RE VOICE GRADE LINE PORT RATES (BUS) Exchange Ports - 2-Wire Analog Line Port without Caller ID - Bus | KY, LA | 1 | he desired features UEPSR UEPSR UEPSR UEPSR UEPSR UEPSR UEPSR UEPSR UEPSR | s will need to UEPRL UEPRC UEPRO UEPRM UEPAP UEPAP UEPWE UEPRT USASC | be ordered usin 2.49 2.49 2.49 2.49 2.49 2.49 2.49 2.49 | g retail USOCs 3.74 3.74 3.74 3.74 3.74 3.74 3.74 3.74 | 3.63 3.63 3.63 3.63 3.63 3.63 3.63 3.63 | 2.23 2.23 2.23 2.23 2.23 2.23 | 2.13 2.13 2.13 2.13 2.13 2.13 | | | | | | |
| Excha NOTE 2-WIR | ange Ports A strange P | KY, LA | 1 | he desired features UEPSR UEPSR UEPSR UEPSR UEPSR UEPSR UEPSR UEPSR UEPSR UEPSR | S will need to UEPRL UEPRC UEPRO UEPRM UEPAP UEPWE UEPVF UEPVF UEPBL | be ordered usin 2.49 2.49 2.49 2.49 2.49 2.49 2.49 2.49 2.49 0.00 0.00 0.00 | g retail USOCS 3.74 3.74 3.74 3.74 3.74 3.74 3.74 3.74 | 3.63 3.63 3.63 3.63 3.63 3.63 3.63 0.00 0.00 | 2.23 2.23 2.23 2.23 2.23 2.23 2.23 2.23 | 2.13 2.13 2.13 2.13 2.13 2.13 2.13 2.13 | | | | | | |
| Excha NOTE 2-WIR | ange Ports A construct of the Port Rate includes all available features in GA, RE VOICE GRADE LINE PORT RATES (RES) Exchange Ports - 2-Wire Analog Line Port Res. Exchange Ports - 2-Wire Analog Line Port with Caller ID - Res. Exchange Ports - 2-Wire Analog Line Port outgoing only - Res. Exchange Ports - 2-Wire VG unbundled KY extended local dialing parity Port with Caller ID - Res. Exchange Ports - 2-Wire VG unbundled KY extended local dialing parity Port with Caller ID - Res. Exchange Ports - 2-Wire VG unbundled KY extended local dialing parity Port with Caller ID - Res. Exchange Ports - 2-Wire VG unbundled res, low usage line port with Caller ID (LUM) Exchange Ports - 2-Wire Voice Kentucky Residence Dialing Plan without Caller ID 2-Wire voice unbundled Low Usage Line Port without Caller ID Capability Subsequent Activity WRES All Available Vertical Features RE VOICE GRADE LINE PORT RATES (BUS) Exchange Ports - 2-Wire Analog Line Port without Caller ID - Bus | KY, LA | 1 | he desired features UEPSR UEPSR UEPSR UEPSR UEPSR UEPSR UEPSR UEPSR UEPSR | s will need to UEPRL UEPRC UEPRO UEPRM UEPAP UEPAP UEPVE UEPT USASC UEPVF | be ordered usin 2.49 2.49 2.49 2.49 2.49 2.49 2.49 2.49 | g retail USOCs 3.74 3.74 3.74 3.74 3.74 3.74 3.74 3.74 3.74 0.00 0.00 | 3.63 3.63 3.63 3.63 3.63 3.63 3.63 0.00 0.00 | 2.23 2.23 2.23 2.23 2.23 2.23 2.23 | 2.13 2.13 2.13 2.13 2.13 2.13 2.13 2.13 | | | | | | |
| Excha NOTE 2-WIR | ange Ports A construct of the Port Rate includes all available features in GA, RE VOICE GRADE LINE PORT RATES (RES) Exchange Ports - 2-Wire Analog Line Port Res. Exchange Ports - 2-Wire Analog Line Port with Caller ID - Res. Exchange Ports - 2-Wire Analog Line Port outgoing only - Res. Exchange Ports - 2-Wire VG unbundled KY extended local dialing parity Port with Caller ID - Res. Exchange Ports - 2-Wire VG unbundled KY extended local dialing parity Port with Caller ID - Res. Exchange Ports - 2-Wire VG unbundled KY extended local dialing parity Port with Caller ID - Res. Exchange Ports - 2-Wire VG unbundled res, low usage line port with Caller ID (LUM) Exchange Ports - 2-Wire Voice Kentucky Residence Dialing Plan without Caller ID 2-Wire voice unbundled Low Usage Line Port without Caller ID Capability Subsequent Activity URES All Available Vertical Features Exchange Ports - 2-Wire Analog Line Port without Caller ID - Bus Exchange Ports - 2-Wire Analog Line Port without Caller ID - Bus Exchange Ports - 2-Wire Analog Line Port without Caller ID - Bus Exchange Ports - 2-Wire KG unbundled Line Port with unbundled port with Caller+E484 ID - Bus. | KY, LA | 1 | he desired features UEPSR UEPSR UEPSR UEPSR UEPSR UEPSR UEPSR UEPSR UEPSR UEPSR UEPSR | s will need to UEPRL UEPRC UEPRO UEPRO UEPRM UEPAP UEPWE UEPWE UEPVF USASC UEPVF UEPBL UEPBL | be ordered usin 2.49 2.49 2.49 2.49 2.49 2.49 2.49 2.49 | g retail USOCs 3.74 3.74 3.74 3.74 3.74 3.74 3.74 3.74 0.00 0.00 0.00 3.74 3.74 | 3.63 3.63 3.63 3.63 3.63 3.63 3.63 0.00 0.00 | 2.23 2.23 2.23 2.23 2.23 2.23 2.23 2.23 | 2.13 2.13 2.13 2.13 2.13 2.13 2.13 2.13 | | | | | | |
| Excha NOTE 2-WIR | ange Ports A strange P | KY, LA | 1 | he desired features UEPSR UEPSR UEPSR UEPSR UEPSR UEPSR UEPSR UEPSR UEPSR UEPSR | S will need to UEPRL UEPRC UEPRO UEPRM UEPAP UEPWE UEPVF UEPVF UEPBL | be ordered usin 2.49 2.49 2.49 2.49 2.49 2.49 2.49 2.49 2.49 0.00 0.00 0.00 | g retail USOCS 3.74 3.74 3.74 3.74 3.74 3.74 3.74 3.74 | 3.63 3.63 3.63 3.63 3.63 3.63 3.63 0.00 0.00 | 2.23 2.23 2.23 2.23 2.23 2.23 2.23 2.23 | 2.13 2.13 2.13 2.13 2.13 2.13 2.13 2.13 | | | | | | |
| Excha NOTE 2-WIR | ange Ports A construct of the Port Rate includes all available features in GA, RE VOICE GRADE LINE PORT RATES (RES) Exchange Ports - 2-Wire Analog Line Port Res. Exchange Ports - 2-Wire Analog Line Port with Caller ID - Res. Exchange Ports - 2-Wire Analog Line Port outgoing only - Res. Exchange Ports - 2-Wire VG unbundled KY extended local dialing parity Port with Caller ID - Res. Exchange Ports - 2-Wire VG unbundled KY extended local dialing parity Port with Caller ID - Res. Exchange Ports - 2-Wire VG unbundled KY extended local dialing parity Port with Caller ID - Res. Exchange Ports - 2-Wire VG unbundled res, low usage line port with Caller ID (LUM) Exchange Ports - 2-Wire Voice Kentucky Residence Dialing Plan without Caller ID 2-Wire voice unbundled Low Usage Line Port without Caller ID Capability Subsequent Activity URES All Available Vertical Features Exchange Ports - 2-Wire Analog Line Port without Caller ID - Bus Exchange Ports - 2-Wire Analog Line Port without Caller ID - Bus Exchange Ports - 2-Wire Analog Line Port without Caller ID - Bus Exchange Ports - 2-Wire KG unbundled Line Port with unbundled port with Caller+E484 ID - Bus. | KY, LA | 1 | he desired features UEPSR UEPSR UEPSR UEPSR UEPSR UEPSR UEPSR UEPSR UEPSR UEPSR UEPSR | s will need to UEPRL UEPRC UEPRO UEPRO UEPRM UEPAP UEPWE UEPWE UEPVF USASC UEPVF UEPBL UEPBL | be ordered usin 2.49 2.49 2.49 2.49 2.49 2.49 2.49 2.49 | g retail USOCs 3.74 3.74 3.74 3.74 3.74 3.74 3.74 3.74 0.00 0.00 0.00 3.74 3.74 | 3.63 3.63 3.63 3.63 3.63 3.63 3.63 0.00 0.00 | 2.23 2.23 2.23 2.23 2.23 2.23 2.23 2.23 | 2.13 2.13 2.13 2.13 2.13 2.13 2.13 2.13 | | | | | | |
| Excha NOTE 2-WIR | ange Ports A get | KY, LA | 1 | he desired features UEPSR UEPSR UEPSR UEPSR UEPSR UEPSR UEPSR UEPSR UEPSR UEPSR UEPSR UEPSB UEPSB | s will need to UEPRL UEPRC UEPRO UEPRM UEPAP UEPAP UEPVE UEPRT USASC UEPVF UEPBL UEPBL UEPBC | be ordered usin 2.49 2.49 2.49 2.49 2.49 2.49 2.49 2.49 | g retail USOCs 3.74 3.74 3.74 3.74 3.74 3.74 3.74 3.74 0.00 0.00 0.00 3.74 3.74 | 3.63 3.63 3.63 3.63 3.63 3.63 3.63 0.00 0.00 | 2.23 2.23 2.23 2.23 2.23 2.23 2.23 2.23 | 2.13 2.13 2.13 2.13 2.13 2.13 2.13 2.13 | | | | | | |
| Excha NOTE 2-WIR | ange Ports A generation A ge | KY, LA | 1 | he desired features UEPSR UEPSR UEPSR UEPSR UEPSR UEPSR UEPSR UEPSR UEPSR UEPSR UEPSR | s will need to UEPRL UEPRC UEPRO UEPRO UEPRM UEPAP UEPWE UEPWE UEPVF USASC UEPVF UEPBL UEPBL | be ordered usin 2.49 2.49 2.49 2.49 2.49 2.49 2.49 2.49 | g retail USOCs 3.74 3.74 3.74 3.74 3.74 3.74 3.74 3.74 3.74 3.74 3.74 3.74 3.74 3.74 3.74 3.74 3.74 | 3.63 3.63 3.63 3.63 3.63 3.63 3.63 0.00 0.00 | 2.23 2.23 2.23 2.23 2.23 2.23 2.23 2.23 | 2.13 2.13 2.13 2.13 2.13 2.13 2.13 2.13 | | | | | | |

| UNBUNDLED | NETWORK ELEMENTS - Kentucky | | | | | | | | | | | | Attachment: | 2 Exh A | | |
|-----------|--|-------------|----------|------------------------|----------------|----------------|----------------|----------------|-------------------|----------------|---------------|---|--|-------------------------|---|---|
| CATEGORY | RATE ELEMENTS | Interi m | Zone | BCS | USOC | | | RATES(\$) | | | | Svc Order Submitted Manually per LSR | Incremental Charge - Manual Svc Order vs. Electronic- 1st | Incremental Charge - | Incremental Charge - Manual Svc Order vs. Electronic- Disc 1st | Incremental Charge - Manual Svc Order vs. Electronic- Disc Add'l |
| | | | | | | | Nonree | | Nonrecurring | Disconnect | | | | Rates(\$) | • | |
| | | | | | | Rec | First | Add'l | First | Add'l | SOMEC | SOMAN | SOMAN | SOMAN | SOMAN | SOMAN |
| | Exchange Ports - 2-Wire Voice Kentucky Business Dialing Plan | | | | | 0.40 | 0.74 | 2.02 | 0.00 | 0.40 | | | | | | |
| | without Caller ID 2-Wire voice unbundled Incoming Only Port without Caller ID | | | UEPSB | UEPWF | 2.49 | 3.74 | 3.63 | 2.23 | 2.13 | | | | | | ł |
| | Capability | | | UEPSB | UEPBE | 2.49 | 3.74 | 3.63 | 2.23 | 2.13 | | | | | | |
| | Subsequent Activity | | | UEPSB | USASC | 0.00 | 0.00 | 0.00 | | | | | | | | |
| FEATU | | | | 115000 | | | | | | | | | | | | [|
| EVOL | All Available Vertical Features ANGE PORT RATES (DID & PBX) | | | UEPSB | UEPVF | 0.00 | 0.00 | 0.00 | | | | | | | | ł |
| EXCH | 2-Wire VG Unbundled 2-Way PBX Trunk - Res | | | UEPSE | UEPRD | 2.49 | 39.05 | 18.17 | 15.38 | 0.89 | | | | | | ł |
| | 2-Wire VG Line Side Unbundled 2-Way PBX Trunk - Bus | | | UEPSP | UEPPC | 2.49 | 39.05 | 18.17 | 15.38 | 0.89 | | | | | | ŀ |
| | 2-Wire VG Line Side Unbundled Outward PBX Trunk - Bus | | | UEPSP | UEPPO | 2.49 | 39.05 | 18.17 | 15.38 | 0.89 | | | | | | |
| | 2-Wire VG Line Side Unbundled Incoming PBX Trunk - Bus | | | UEPSP | UEPP1 | 2.49 | 39.05 | 18.17 | 15.38 | 0.89 | | | | | | |
| | 2-Wire Analog Long Distance Terminal PBX Trunk - Bus | | | UEPSP | UEPLD | 2.49 | 39.05 | 18.17 | 15.38 | 0.89 | | | | | | |
| | 2-Wire Voice Unbundled PBX LD Terminal Ports 2-Wire Vice Unbundled 2-Way PBX Usage Port | | | UEPSP UEPSP | UEPLD UEPXA | 2.49 2.49 | 39.05 39.05 | 18.17 18.17 | 15.38 15.38 | 0.89 | | | | | | <u> </u> |
| | 2-Wire Vice Unbundled 2-Way PBX Usage Port | | | UEPSP | UEPXB | 2.49 | 39.05 | 18.17 | 15.38 | 0.89 | | | | | | t |
| | 2-Wire Voice Unbundled PBX LD DDD Terminals Port | | | UEPSP | UEPXC | 2.49 | 39.05 | 18.17 | 15.38 | 0.89 | | | | | | |
| | 2-Wire Voice Unbundled PBX LD Terminal Switchboard Port | | | UEPSP | UEPXD | 2.49 | 39.05 | 18.17 | 15.38 | 0.89 | | | | | | |
| | 2-Wire Voice Unbundled PBX LD Terminal Switchboard IDD Capable Port | | | UEPSP | UEPXE | 2.49 | 39.05 | 18.17 | 15.38 | 0.89 | | | | | | |
| | 2-Wire Voice Unbundled 2-Way PBX Kentucky Room Area | | | | | | 33.05 | | | | 1 | | | | | |
| | Calling Port Without LUD | | | UEPSP | UEPXF | 2.49 | 39.05 | 18.17 | 15.38 | 0.89 | | | | | | |
| | 2-Wire Voice Unbundled PBX Kentucky LUD Area Calling Port | | | UEPSP | UEPXG | 2.49 | 39.05 | 18.17 | 15.38 | 0.89 | | | | | | ļ |
| | 2-Wire Voice Unbundled PBX Kentucky Premium Callling Port 2-Wire Voice Unbundled 2-Way PBX Kentucky Area Callling | | | UEPSP | UEPXH | 2.49 | 39.05 | 18.17 | 15.38 | 0.89 | | | | | | l |
| | Port Without LUD | | | UEPSP | UEPXJ | 2.49 | 39.05 | 18.17 | 15.38 | 0.89 | | | | | | |
| | 2-Wire Voice Unbundled 2-Way PBX Hotel/Hospital Economy | | | 02.0. | 02.70 | 2.10 | 00.00 | 10.11 | 10.00 | 0.00 | | | | | | |
| | Administrative Calling Port | | | UEPSP | UEPXL | 2.49 | 39.05 | 18.17 | 15.38 | 0.89 | | | | | | |
| | 2-Wire Voice Unbundled 2-Way PBX Hotel/Hospital Economy | | | UEPSP | UEPXM | 2.49 | 20.05 | 18.17 | 15 29 | 0.90 | | | | | | |
| | Room Calling Port 2-Wire Voice Unbundled 1-Way Outgoing PBX Hotel/Hospital | | | UEFSF | UEFAIVI | 2.49 | 39.05 | 10.17 | 15.38 | 0.89 | | | | | | ł |
| | Discount Room Calling Port | | | UEPSP | UEPXO | 2.49 | 39.05 | 18.17 | 15.38 | 0.89 | | | | | | |
| | 2-Wire Voice Unbundled 1-Way Outgoing PBX Measured Port | | | UEPSP | UEPXS | 2.49 | 39.05 | 18.17 | 15.38 | 0.89 | | | | | | |
| | Subsequent Activity | | | UEPSP | USASC | 0.00 | 0.00 | 0.00 | | | | | | | | [|
| FEAT | | | | | | 0.00 | 0.00 | 0.00 | | | | | | | | l |
| Local | All Available Vertical Features Switching Features offered with Port | | | UEPSP UEPSE | UEPVF | 0.00 | 0.00 | 0.00 | | | | | | | | ł |
| | Transmission/usage charges associated with POTS circuit s | witched | usage | will also apply to cir | cuit switche | d voice and/or | circuit switch | ed data transm | ission by B-Ch | annels assoc | iated with 2- | wire ISDN p | orts. | | 1 | L |
| | Access to B Channel or D Channel Packet capabilities will be | | | | | | | | | | | | | Request Pro | cess. | |
| 2-WIR | E VOICE GRADE LINE PORT RATES (DID) | | | | | | | | | | | | | | | |
| 2_1//10 | Exchange Ports - 2-Wire DID Port E VOICE GRADE LINE PORT RATES (ISDN-BRI) | | | UEPEX | UEPP2 | 11.51 | 92.18 | 15.82 | 52.16 | 5.30 | | | | | | |
| 2-111 | Exchange Ports - 2-Wire ISDN Port (See Notes below.) | | | UEPTX, UEPSX | U1PMA | 14.46 | 60.60 | 50.67 | 32.83 | 14.17 | | | | | | <u> </u> |
| | All Features Offered | 1 | | UEPTX, UEPSX | UEPVF | 0.00 | 0.00 | 0.00 | 02.00 | 17.17 | | | | | | |
| | Exchange Ports - 2-Wire ISDN Port Channel Profiles | | | UEPTX, UEPSX | U1UMA | 0.00 | 0.00 | 0.00 | | | | | | | | |
| | Transmission/usage charges associated with POTS circuit s | | | | | | | | | | | | | | | |
| | Access to B Channel or D Channel Packet capabilities will be NDLED PORT with REMOTE CALL FORWARDING CAPABILITY | | pie only | / through BFR/New I | susiness Re | quest Process. | Rates for the | packet capabi | inties will be de | termined via t | ne Bona Fic | ie Request/ | New Business | Request Pro | cess. | . <u> </u> |
| | NDLED PORT WITH REMOTE CALL FORWARDING CAPABILITY NDLED REMOTE CALL FORWARDING SERVICE - RESIDENCE | | | | | | | | | | | | | | | <u> </u> |
| 01150 | Unbundled Remote Call Forwarding Service, Area Calling, Res | | | UEPVR | UERAC | 2.49 | 3.74 | 3.63 | | | | | | | | |
| | | | | | | | | | | | | | | | | |
| | Unbundled Remote Call Forwarding Service, Local Calling - Res | | | UEPVR | UERLC | 2.49 | 3.74 | 3.63 | | | ļ | | | | ļ | |
| | Unbundled Remote Call Forwarding Service, InterLATA - Res Unbundled Remote Call Forwarding Service, IntraLATA - Res | | | UEPVR UEPVR | UERTE UERTR | 2.49 2.49 | 3.74 3.74 | 3.63 3.63 | | | <u> </u> | | | | | |
| Non-R | ecurring | | | UEFVK | JERIR | 2.49 | 3.74 | 3.03 | | | | | | | | <u> </u> |
| | Unbundled Remote Call Forwarding Service - Conversion - | | | | | | | | | | | | | | | |
| | Switch-as-is | L | | UEPVR | USAC2 | | 0.10 | 0.10 | | | | | | | | ļ' |
| | Unbundled Remote Call Forwarding Service - Conversion with allowed change (PIC and LPIC) | | | UEPVR | USACC | | 0.10 | 0.10 | | | | | | | | 1 |
| | anowed change (FIC and LFIC) | I | L | ULFVK | USAUU | | 0.10 | 0.10 | | | I | I I | | | I | L |

| | NETWORK ELEMENTS - Kentucky | | | | | | | | | | | | Attachment: | 2 Exh A | | |
|--|---|---------------------------------|--|--|---|--|---|--|--|--|---|---|--|-------------------------|---|---|
| CATEGORY | RATE ELEMENTS | Interi m | Zone | BCS | USOC | | | RATES(\$) | | | Svc Order Submitted Elec per LSR | Svc Order Submitted Manually per LSR | Incremental Charge - Manual Svc Order vs. Electronic- 1st | Incremental Charge - | Incremental Charge - Manual Svc Order vs. Electronic- Disc 1st | Incremental Charge - Manual Svo Order vs. Electronic- Disc Add'I |
| | | | | | | | Nonreo | urring | Nonrecurring | Disconnect | | | OSS | Rates(\$) | 1 | |
| | | | | | | Rec | First | Add'l | First | Add'l | SOMEC | SOMAN | SOMAN | SOMAN | SOMAN | SOMAN |
| UNBUI | NDLED REMOTE CALL FORWARDING - Bus | | | | | | | | | | | | | | | |
| | | | | | | | | | | | | | | | | |
| | Unbundled Remote Call Forwarding Service, Area Calling - Bus | | | UEPVB | UERAC | 2.49 | 3.74 | 3.63 | | | | | | | | |
| | | | | | | | | | | | | | | | | |
| | Unbundled Remote Call Forwarding Service, Local Calling - Bus | | | UEPVB | UERLC | 2.49 | 3.74 | 3.63 | | | | | | | | |
| | Unbundled Remote Call Forwarding Service, InterLATA - Bus Unbundled Remote Call Forwarding Service, IntraLATA - Bus | | | UEPVB UEPVB | UERTE UERTR | 2.49 2.49 | 3.74 3.74 | 3.63 3.63 | | | | | | | | |
| | Unbundled Remote Call Forwarding Service, IntraLATA - Bus | | | UEPVB | UERIR | 2.49 | 3.74 | 3.63 | | | | | | | | |
| | Exception Local Calling | | | UEPVB | UERVJ | 2.49 | 3.74 | 3.63 | | | | | | | | |
| Non-R | ecurring | | | OLF VB | ULKVJ | 2.45 | 3.74 | 5.05 | | | | | | 1 | | |
| Non-K | Unbundled Remote Call Forwarding Service - Conversion - | | | | | | | | | | | | | 1 | | |
| | Switch-as-is | | | UEPVB | USAC2 | | 0.10 | 0.10 | | | | | | 1 | | 1 |
| | Unbundled Remote Call Forwarding Service - Conversion with | | | | | | | | 1 | İ | 1 | | | 1 | 1 | 1 |
| | allowed change (PIC and LPIC) | | | UEPVB | USACC | | 0.10 | 0.10 | | | | | | 1 | | |
| UNBUNDLED I | LOCAL SWITCHING, PORT USAGE | | | | | | | | 1 | | | | | | | |
| End Of | ffice Switching (Port Usage) | | | | | | | | | | | | | | | |
| | End Office Switching Function, Per MOU | | | | | 0.0011971 | | | | | | | | | | |
| | End Office Trunk Port - Shared, Per MOU | | | | | 0.0002112 | | | | | | | | | | |
| Tander | m Switching (Port Usage) (Local or Access Tandem) | | | | | | | | | | | | | | | |
| | Tandem Switching Function Per MOU | | | | | 0.000194 | | | | | | | | | | |
| | Tandem Trunk Port - Shared, Per MOU | | | | | 0.0002416 | | | | | | | | | | |
| | Tandem Switching Function Per MOU (Melded) | | | | | 0.000094381 | | | | | | | | | | |
| No. La La | Tandem Trunk Port - Shared, Per MOU (Melded) | | | | | .000117538 | | | | | | | | | | |
| | d Factor: 48.65% of the Tandem Rate on Transport | | | | | | | | | | | | | | | |
| Comm | Common Transport - Per Mile, Per MOU | | | | | | | | | | | | | | | |
| | | | | | | | | | | | | | | | | 1 |
| | | | | | | 0.000003 | | | | | | | | | | |
| | Common Transport - Facilities Termination Per MOU | | | | | 0.000003 | | | | | | | | | | |
| | Common Transport - Facilities Termination Per MOU PORT/LOOP COMBINATIONS - COST BASED RATES | and/or \$ | State Co | mmission rule to p | provide Unbu | 0.0007466 | itching or Swi | tch Ports. | | | | | | | | |
| >Cost | Common Transport - Facilities Termination Per MOU | | | | | 0.0007466 ndled Local Sw | | | Based Rates F | Plus \$1.00 in A | ccordance v | vith the TRF | RO. | | | |
| >Cost >The U >Featu | Common Transport - Facilities Termination Per MOU PORT/LOOP COMBINATIONS - COST BASED RATES Based Rates are applied where BellSouth is required by FCC a JNE-P Switching Port Rates Reflected in the Cost Based Section tres shall apply to the Unbundled Port/Loop Combination - Co | on Appl ost Base | ly to Em ed Rate | bedded Base UNE- section in the same | Ps as of Mare manner as t | 0.0007466 ndled Local Sw ch 10, 2005 and hey are applied | Consist of the to the Stand- | TELRIC Cost Alone Unbund | lled Port sectio | n of this Rate | Exhibit. | | | | | |
| >Cost >The L >Featu >End C | Common Transport - Facilities Termination Per MOU PORT/LOOP COMBINATIONS - COST BASED RATES Based Rates are applied where BellSouth is required by FCC a JNE-P Switching Port Rates Reflected in the Cost Based Section rises shall apply to the Unbundled Port/Loop Combination - Co Office and Tandem Switching Usage and Common Transport L | on Appl ost Base Jsage ra | ly to Em ed Rate ates in t | bedded Base UNE- section in the same he Port section of t | Ps as of Mare manner as t this rate exhil | 0.0007466 ndled Local Sw ch 10, 2005 and hey are applied bit shall apply t | Consist of the to the Stand- o all combinat | TELRIC Cost Alone Unbund ions of loop/p | lled Port sectio | n of this Rate ements except | Exhibit. for UNE Co | oin Port/Loo | p Combinatio | | | |
| >Cost >The U >Featu >End C >The fi | Common Transport - Facilities Termination Per MOU PORT/LOOP COMBINATIONS - COST BASED RATES Based Rates are applied where BellSouth is required by FCC a JNE-P Switching Port Rates Reflected in the Cost Based Section rres shall apply to the Unbundled Port/Loop Combination - Co Office and Tandem Switching Usage and Common Transport L irst and additional Port nonrecurring charges apply to Not Cu | on Appl ost Base Jsage ra | ly to Em ed Rate ates in t | bedded Base UNE- section in the same he Port section of t | Ps as of Mare manner as t this rate exhil | 0.0007466 ndled Local Sw ch 10, 2005 and hey are applied bit shall apply t | Consist of the to the Stand- o all combinat | TELRIC Cost Alone Unbund ions of loop/p | lled Port sectio | n of this Rate ements except | Exhibit. for UNE Co | oin Port/Loo | p Combinatio | | | |
| >Cost >The L >Featu >End C >The fi 2-WIRE | Common Transport - Facilities Termination Per MOU PORT/LOOP COMBINATIONS - COST BASED RATES Based Rates are applied where BellSouth is required by FCC a NBE-P Switching Port Rates Reflected in the Cost Based Sectic tres shall apply to the Unbundled Port/Loop Combination - Co Office and Tandem Switching Usage and Common Transport L irst and additional Port nonrecurring charges apply to Not Cun E VOICE GRADE LOOP WITH 2-WIRE LINE PORT (RES) | on Appl ost Base Jsage ra | ly to Em ed Rate ates in t | bedded Base UNE- section in the same he Port section of t | Ps as of Mare manner as t this rate exhil | 0.0007466 ndled Local Sw ch 10, 2005 and hey are applied bit shall apply t | Consist of the to the Stand- o all combinat | TELRIC Cost Alone Unbund ions of loop/p | lled Port sectio | n of this Rate ements except | Exhibit. for UNE Co | oin Port/Loo | p Combinatio | | | |
| >Cost >The L >Featu >End C >The fi 2-WIRE | Common Transport - Facilities Termination Per MOU PORT/LOOP COMBINATIONS - COST BASED RATES Based Rates are applied where BellSouth is required by FCC a NE-P Switching Port Rates Reflected in the Cost Based Section tres shall apply to the Unbundled Port/Loop Combination - Co Office and Tandem Switching Usage and Common Transport L irst and additional Port nonrecurring charges apply to Not Cur E VOICE GRADE LOOP WITH 2-WIRE LINE PORT (RES) ort/Loop Combination Rates | on Appl ost Base Jsage ra | ly to Em ed Rate ates in t | bedded Base UNE- section in the same he Port section of t | Ps as of Mare manner as t this rate exhil | 0.0007466 ndled Local Sw ch 10, 2005 and hey are applied bit shall apply t bined Combos t | Consist of the to the Stand- o all combinat | TELRIC Cost Alone Unbund ions of loop/p | lled Port sectio | n of this Rate ements except | Exhibit. for UNE Co | oin Port/Loo | p Combinatio | | | |
| >Cost >The L >Featu >End C >The fi 2-WIRE | Common Transport - Facilities Termination Per MOU PORT/LOOP COMBINATIONS - COST BASED RATES Based Rates are applied where BellSouth is required by FCC a JNE-P Switching Port Rates Reflected in the Cost Based Section res shall apply to the Unbundled Port/Loop Combination - Co Office and Tandem Switching Usage and Common Transport L Irst and additional Port nonrecurring charges apply to Not Cu E VOICE GRADE LOOP WITH 2-WIRE LINE PORT (RES) ort/Loop Combination Rates 12-Wire VG Loop/Port Combo - Zone 1 | on Appl ost Base Jsage ra | ly to Em ed Rate ates in t | bedded Base UNE- section in the same he Port section of t | Ps as of Mare manner as t this rate exhil | 0.0007466 Indied Local Sw ch 10, 2005 and hey are applied bit shall apply t bined Combos t 11.79 | Consist of the to the Stand- o all combinat | TELRIC Cost Alone Unbund ions of loop/p | lled Port sectio | n of this Rate ements except | Exhibit. for UNE Co | oin Port/Loo | p Combinatio | | | |
| >Cost >The L >Featu >End C >The fi 2-WIRE | Common Transport - Facilities Termination Per MOU PORT/LOOP COMBINATIONS - COST BASED RATES Based Rates are applied where BellSouth is required by FCC a NBC-P Switching Port Rates Reflected in the Cost Based Sectic irres shall apply to the Unbundled Port/Loop Combination - Co Office and Tandem Switching Usage and Common Transport L irst and additional Port nonrecurring charges apply to Not Cur E VOICE GRADE LOOP WITH 2-WIRE LINE PORT (RES) ort/Loop Combination Rates 2-Wire VG Loop/Port Combo - Zone 1 2-Wire VG Loop/Port Combo - Zone 2 | on Appl ost Base Jsage ra | ly to Em ed Rate ates in t | bedded Base UNE- section in the same he Port section of t | Ps as of Mare manner as t this rate exhil | 0.0007466 Indied Local Sw ch 10, 2005 and hey are applied bit shall apply t bined Combos 11.79 16.52 | Consist of the to the Stand- o all combinat | TELRIC Cost Alone Unbund ions of loop/p | lled Port sectio | n of this Rate ements except | Exhibit. for UNE Co | oin Port/Loo | p Combinatio | | | |
| >Cost >The L >Featu >End C >The fi 2-WIRE UNE P | Common Transport - Facilities Termination Per MOU PORT/LOOP COMBINATIONS - COST BASED RATES Based Rates are applied where BellSouth is required by FCC a NBE-P Switching Port Rates Reflected in the Cost Based Sections tres shall apply to the Unbundled Port/Loop Combination - Co Office and Tandem Switching Usage and Common Transport L trst and additional Port nonrecurring charges apply to Not Cure VOICE GRADE LOOP WITH 2-WIRE LINE PORT (RES) ort/Loop Combination Rates 2-Wire VG Loop/Port Combo - Zone 1 2-Wire VG Loop/Port Combo - Zone 2 2-Wire VG Loop/Port Combo - Zone 3 | on Appl ost Base Jsage ra | ly to Em ed Rate ates in t | bedded Base UNE- section in the same he Port section of t | Ps as of Mare manner as t this rate exhil | 0.0007466 Indied Local Sw ch 10, 2005 and hey are applied bit shall apply t bined Combos t 11.79 | Consist of the to the Stand- o all combinat | TELRIC Cost Alone Unbund ions of loop/p | lled Port sectio | n of this Rate ements except | Exhibit. for UNE Co | oin Port/Loo | p Combinatio | | | |
| >Cost >The L >Featu >End C >The fi 2-WIRE UNE P | Common Transport - Facilities Termination Per MOU PORT/LOOP COMBINATIONS - COST BASED RATES Based Rates are applied where BellSouth is required by FCC a JNE-P Switching Port Rates Reflected in the Cost Based Section tres shall apply to the Unbundled Port/Loop Combination - Co Office and Tandem Switching Usage and Common Transport L irst and additional Port nonrecurring charges apply to Not Cu E VOICE GRADE LOOP WITH 2-WIRE LINE PORT (RES) ort/Loop Combination Rates 2-Wire VG Loop/Port Combo - Zone 1 2-Wire VG Loop/Port Combo - Zone 2 2-Wire VG Loop/Port Combo - Zone 3 oop Rates | on Appl ost Base Jsage ra | ly to Em ed Rate : ates in t Combin | bedded Base UNE- section in the same he Port section of t ed Combos. For Cu | Ps as of Maro e manner as t this rate exhil urrently Comb | 0.0007466 Indied Local Sw ch 10, 2005 and hey are applied oit shall apply t ined Combos s 11.79 16.52 32.74 | Consist of the to the Stand- o all combinat | TELRIC Cost Alone Unbund ions of loop/p | lled Port sectio | n of this Rate ements except | Exhibit. for UNE Co | oin Port/Loo | p Combinatio | | | |
| >Cost >The L >Featu >End C >The fi 2-WIRE UNE P | Common Transport - Facilities Termination Per MOU PORT/LOOP COMBINATIONS - COST BASED RATES Based Rates are applied where BellSouth is required by FCC a NE-P Switching Port Rates Reflected in the Cost Based Sectic irres shall apply to the Unbundled Port/Loop Combination - Co Office and Tandem Switching Usage and Common Transport L irst and additional Port nonrecurring charges apply to Not Cu E VOICE GRADE LOOP WITH 2-WIRE LINE PORT (RES) ort/Loop Combination Rates 2-Wire VG Loop/Port Combo - Zone 1 2-Wire VG Loop/Port Combo - Zone 2 2-Wire VG Loop/Port Combo - Zone 3 oop Rates 2-Wire Voice Grade Loop (SL1) - Zone 1 | on Appl ost Base Jsage ra | ly to Em ed Rates ates in t Combin | bedded Base UNE- section in the same he Port section of t ed Combos. For Cu | Ps as of Mar e manner as t this rate exhil urrently Coml | 0.0007466 Indied Local Sw ch 10, 2005 and hey are applied bit shall apply t inied Combos 11.79 16.52 32.74 9.64 | Consist of the to the Stand- o all combinat | TELRIC Cost Alone Unbund ions of loop/p | lled Port sectio | n of this Rate ements except | Exhibit. for UNE Co | oin Port/Loo | p Combinatio | | | |
| >Cost >The L >Featu >End C >The fi 2-WIRE UNE P | Common Transport - Facilities Termination Per MOU PORT/LOOP COMBINATIONS - COST BASED RATES Based Rates are applied where BellSouth is required by FCC a NBC-P Switching Port Rates Reflected in the Cost Based Sections the shall apply to the Unbundled Port/Loop Combination - Co Office and Tandem Switching Usage and Common Transport L tiest and additional Port nonrecurring charges apply to Not Cun E VOICE GRADE LOOP WITH 2-WIRE LINE PORT (RES) ort/Loop Combination Rates 2-Wire VG Loop/Port Combo - Zone 1 2-Wire VG Loop/Port Combo - Zone 2 2-Wire VG Loop/Port Combo - Zone 3 oop Rates 2-Wire Voice Grade Loop (SL1) - Zone 1 2-Wire Voice Grade Loop (SL1) - Zone 2 | on Appl ost Base Jsage ra | ly to Em ed Rate ates in t Combin | bedded Base UNE- section in the same he Port section of t ed Combos. For Cu UEPRX UEPRX UEPRX | Ps as of Marce a manner as t this rate exhili- arrently Comile UEPLX UEPLX UEPLX | 0.0007466 ndled Local Sw ch 10, 2005 and hey are applied bit shall apply t ined Combos 11.79 16.52 32.74 9.64 14.37 | Consist of the to the Stand- o all combinat | TELRIC Cost Alone Unbund ions of loop/p | lled Port sectio | n of this Rate ements except | Exhibit. for UNE Co | oin Port/Loo | p Combinatio | | | |
| >Cost >The L >Featu >End C >The fi 2-WIRE UNE P UNE L | Common Transport - Facilities Termination Per MOU PORT/LOOP COMBINATIONS - COST BASED RATES Based Rates are applied where BellSouth is required by FCC a NE-P Switching Port Rates Reflected in the Cost Based Sectic irres shall apply to the Unbundled Port/Loop Combination - Co Office and Tandem Switching Usage and Common Transport L irst and additional Port nonrecurring charges apply to Not Cu E VOICE GRADE LOOP WITH 2-WIRE LINE PORT (RES) ort/Loop Combination Rates 2-Wire VG Loop/Port Combo - Zone 1 2-Wire VG Loop/Port Combo - Zone 2 2-Wire VG Loop/Port Combo - Zone 3 oop Rates 2-Wire Voice Grade Loop (SL1) - Zone 1 | on Appl ost Base Jsage ra | ly to Em ed Rates ates in t Combin | bedded Base UNE- section in the same he Port section of t ed Combos. For Cu | Ps as of Mar e manner as t this rate exhil urrently Coml | 0.0007466 Indied Local Sw ch 10, 2005 and hey are applied bit shall apply t inied Combos 11.79 16.52 32.74 9.64 | Consist of the to the Stand- o all combinat | TELRIC Cost Alone Unbund ions of loop/p | lled Port sectio | n of this Rate ements except | Exhibit. for UNE Co | oin Port/Loo | p Combinatio | | | |
| >Cost >The L >Featu >End C >The fi 2-WIRE UNE P UNE L | Common Transport - Facilities Termination Per MOU PORT/LOOP COMBINATIONS - COST BASED RATES Based Rates are applied where BellSouth is required by FCC a NE-P Switching Port Rates Reflected in the Cost Based Sections and the Unbundled Port/Loop Combination - Co Office and Tandem Switching Usage and Common Transport L irst and additional Port nonrecurring charges apply to Not Cur E VOICE GRADE LOOP WITH 2-WIRE LINE PORT (RES) ort/Loop Combination Rates 2-Wire VG Loop/Port Combo - Zone 1 2-Wire VG Loop/Port Combo - Zone 2 2-Wire VG Loop/Port Combo - Zone 3 oop Rates 2-Wire Voice Grade Loop (SL1) - Zone 1 2-Wire Voice Grade Loop (SL1) - Zone 3 2-Wire Voice Grade Loop (SL1) - Zone 3 | on Appl ost Base Jsage ra | ly to Em ed Rate ates in t Combin | bedded Base UNE- section in the same he Port section of t ed Combos. For Cu UEPRX UEPRX UEPRX | Ps as of Marce a manner as t this rate exhili- arrently Comile UEPLX UEPLX UEPLX | 0.0007466 ndled Local Sw ch 10, 2005 and hey are applied bit shall apply t ined Combos 11.79 16.52 32.74 9.64 14.37 | Consist of the to the Stand- o all combinat | TELRIC Cost Alone Unbund ions of loop/p | lled Port sectio | n of this Rate ements except | Exhibit. for UNE Co | oin Port/Loo | p Combinatio | | | |
| >Cost >The L >Featu >End C >The fi 2-WIRE UNE P UNE L | Common Transport - Facilities Termination Per MOU PORT/LOOP COMBINATIONS - COST BASED RATES Based Rates are applied where BellSouth is required by FCC a NE-P Switching Port Rates Reflected in the Cost Based Sectio res shall apply to the Unbundled Port/Loop Combination - Co Office and Tandem Switching Usage and Common Transport L irst and additional Port nonrecurring charges apply to Not Cure E VOICE GRADE LOOP WITH 2-WIRE LINE PORT (RES) ort/Loop Combination Rates 2-Wire VG Loop/Port Combo - Zone 1 2-Wire VG Loop/Port Combo - Zone 2 2-Wire VG Loop/Port Combo - Zone 2 2-Wire VG Loop/Port Combo - Zone 2 2-Wire Voice Grade Loop (SL1) - Zone 1 2-Wire Voice Grade Loop (SL1) - Zone 3 Voice Grade Line Port Rates (Res) 2-Wire voice unbundled port - residence 2-Wire voice unbundled port - residence 2-Wire voice Under the Common Section 2 2-Wire Voice Grade Loop (SL1) - Zone 3 Voice Grade Line Port Rates (Res) 2-Wire voice Under Port Rates (Res) 2-Wire voice Under Port Rates (Res) 2-Wire voice Under Port Rates (Res) 2-Wire voice Under Port Rates (Res) 2-Wire voice Under Port Rates (Res) 2-Wire voice Under Port Rates (Res) 2-Wire voice Under Port Port Port Port Port Port Port Por | on Appl ost Base Jsage ra | ly to Em ed Rate ates in t Combin | bedded Base UNE- section in the same he Port section of t ed Combos. For Cu UEPRX UEPRX UEPRX UEPRX UEPRX UEPRX UEPRX | Ps as of Margeneration of the second | 0.0007466 ndled Local Sw ch 10, 2005 and hey are applied bit shall apply t ined Combos 1 11.79 16.52 32.74 9.64 14.37 30.59 2.15 2.15 | Consist of the to the Stand-J o all combinat he nonrecurri 21.29 21.29 21.29 | TELRIC Cost Alone Unbund ions of loop/p ng charges sh 15.49 15.49 | led Port sectio ort network ele all be those ide 2.85 2.85 | n of this Rate ements except entified in the | Exhibit. for UNE Co | oin Port/Loo | p Combinatio | | | |
| >Cost >The U >Featu >End C >The fi 2-WIRE UNE P UNE L | Common Transport - Facilities Termination Per MOU PORT/LOOP COMBINATIONS - COST BASED RATES Based Rates are applied where BellSouth is required by FCC a NE-P Switching Port Rates Reflected in the Cost Based Sectic irres shall apply to the Unbundled Port/Loop Combination - Co Office and Tandem Switching Usage and Common Transport L irst and additional Port nonrecurring charges apply to Not Cur E VOICE GRADE LOOP WITH 2-WIRE LINE PORT (RES) ort/Loop Combination Rates 2-Wire VG Loop/Port Combo - Zone 1 2-Wire VG Loop/Port Combo - Zone 2 2-Wire VG Loop/Port Combo - Zone 3 oop Rates 2-Wire Voice Grade Loop (SL1) - Zone 1 2-Wire Voice Grade Loop (SL1) - Zone 3 VOICE COND - ZONE - ZONE - ZONE - ZONE - ZONE - | on Appl ost Base Jsage ra | ly to Em ed Rate ates in t Combin | bedded Base UNE- section in the same he Port section of t ed Combos. For Cu UEPRX UEPRX UEPRX UEPRX UEPRX | Ps as of Marge manner as t this rate exhili urrently Comi UEPLX UEPLX UEPLX UEPLX UEPLX | 0.0007466 indied Local Sw ch 10, 2005 and hey are applied bit shall apply t inied Combos 11.79 16.52 32.74 9.64 14.37 30.59 2.15 | Consist of the to the Stand-J o all combinat he nonrecurri | TELRIC Cost Alone Unbund ions of loop/p ng charges sh 15.49 | led Port sectio ort network ele all be those ide | n of this Rate ements except entified in the 2.67 | Exhibit. for UNE Co | oin Port/Loo | p Combinatio | | | |
| >Cost >The U >Featu >End C >The fi 2-WIRE UNE P UNE L | Common Transport - Facilities Termination Per MOU PORT/LOOP COMBINATIONS - COST BASED RATES Based Rates are applied where BellSouth is required by FCC a NE-P Switching Port Rates Reflected in the Cost Based Sectic ires shall apply to the Unbundled Port/Loop Combination - Co Diffice and Tandem Switching Usage and Common Transport irst and additional Port nonrecurring charges apply to Not Cur E VOICE GRADE LOOP WITH 2-WIRE LINE PORT (RES) ort/Loop Combination Rates 2-Wire VG Loop/Port Combo - Zone 1 2-Wire VG Loop/Port Combo - Zone 2 2-Wire VG Loop/Port Combo - Zone 3 oop Rates 2-Wire Voice Grade Loop (SL1) - Zone 1 2-Wire Voice Grade Loop (SL1) - Zone 1 2-Wire Voice Grade Loop (SL1) - Zone 3 Voice Grade Loop (SL1) - Zone 3 Voice Grade Loop (SL1) - Zone 3 Voice Grade Loop (SL1) - Zone 3 Voice Grade Loop VII + residence 2-Wire voice unbundled port - residence 2-Wire voice unbundled port with Caller ID - res 2-Wire voice Grade unbundled Kentucky extended local dialing | on Appl ost Base Jsage ra | ly to Em ed Rate ates in t Combin | bedded Base UNE- section in the same he Port section of t ed Combos. For Cu UEPRX UEPRX UEPRX UEPRX UEPRX UEPRX UEPRX UEPRX UEPRX | Ps as of Mare manner as t his rate exhiling irrently Combined UEPLX UEPLX UEPLX UEPLX UEPLX UEPLX UEPLX UEPLX UEPRC UEPRO | 0.0007466 ndled Local Sw ch 10, 2005 and hey are applied bit shall apply t inined Combos 11.79 16.52 32.74 9.64 14.37 30.59 2.15 2.15 2.15 2.15 | Consist of the to the Stand-J o all combination the nonrecurring 21.29 21.29 21.29 21.29 | 15.49 15.49 15.49 15.49 15.49 | led Port sectio ort network ele all be those ide 2.85 2.85 2.85 2.85 | n of this Rate ements except entified in the 2.67 2.67 2.67 | Exhibit. for UNE Co | oin Port/Loo | p Combinatio | | | |
| >Cost >The U >Featu >End C >The fi 2-WIRE UNE P UNE L | Common Transport - Facilities Termination Per MOU PORT/LOOP COMBINATIONS - COST BASED RATES Based Rates are applied where BellSouth is required by FCC a NE-P Switching Port Rates Reflected in the Cost Based Sectio tres shall apply to the Unbundled Port/Loop Combination - Co Office and Tandem Switching Usage and Common Transport L itest and additional Port nonrecurring charges apply to Not Cu E VOICE GRADE LOOP WITH 2-WIRE LINE PORT (RES) ort/Loop Combination Rates 2-Wire VG Loop/Port Combo - Zone 1 2-Wire VG Loop/Port Combo - Zone 2 2-Wire VG Loop/Port Combo - Zone 2 2-Wire Voice Grade Loop (SL1) - Zone 1 2-Wire Voice Grade Loop (SL1) - Zone 1 2-Wire Voice Grade Loop (SL1) - Zone 3 Voice Grade Line Port Rates (Res) 2-Wire voice unbundled port - residence 2-Wire voice unbundled port with Caller ID - res 2-Wire voice Grade unbundled Kentucky extended local dialing parity port with Caller ID - res | on Appl ost Base Jsage ra | ly to Em ed Rate ates in t Combin | bedded Base UNE- section in the same he Port section of t ed Combos. For Cu UEPRX UEPRX UEPRX UEPRX UEPRX UEPRX UEPRX | Ps as of Margeneration of the second | 0.0007466 ndled Local Sw ch 10, 2005 and hey are applied bit shall apply t ined Combos 1 11.79 16.52 32.74 9.64 14.37 30.59 2.15 2.15 | Consist of the to the Stand-J o all combinat he nonrecurri 21.29 21.29 21.29 | TELRIC Cost Alone Unbund ions of loop/p ng charges sh 15.49 15.49 | led Port sectio ort network ele all be those ide 2.85 2.85 | n of this Rate ements except entified in the 2.67 2.67 | Exhibit. for UNE Co | oin Port/Loo | p Combinatio | | | |
| >Cost >The U >Featu >End C >The fi 2-WIRE UNE P UNE L | Common Transport - Facilities Termination Per MOU PORT/LOOP COMBINATIONS - COST BASED RATES Based Rates are applied where BellSouth is required by FCC a JNE-P Switching Port Rates Reflected in the Cost Based Section res shall apply to the Unbundled Port/Loop Combination - Co Office and Tandem Switching Usage and Common Transport L irst and additional Port nonrecurring charges apply to Not Cu E VOICE GRADE LOOP WITH 2-WIRE LINE PORT (RES) ort/Loop Combination Rates 2-Wire VG Loop/Port Combo - Zone 1 2-Wire VG Loop/Port Combo - Zone 2 2-Wire VG Loop/Port Combo - Zone 3 oop Rates 2-Wire Voice Grade Loop (SL1) - Zone 1 2-Wire Voice Grade Loop (SL1) - Zone 1 2-Wire Voice Grade Loop (SL1) - Zone 3 Voice Grade Loop (SL1) - Zone 3 Voice Grade Loop (SL1) - Zone 3 Voice Grade Loop (SL1) - Zone 1 2-Wire voice unbundled port vith Caller ID - res 2-Wire voice unbundled port with Caller ID - res 2-Wire voice Grade unbundled Kentucky extended local dialing parity port with Caller ID - res 2-Wire voice unbundled pres | on Appl ost Base Jsage ra | ly to Em ed Rate ates in t Combin | bedded Base UNE- section in the same he Port section of t ed Combos. For Cu UEPRX UEPRX UEPRX UEPRX UEPRX UEPRX UEPRX UEPRX | Ps as of Mare manner as t his rate exhibit arrently Coml UEPLX UEPLX UEPLX UEPLX UEPRL UEPRC UEPRO UEPRM | 0.0007466 ndled Local Sw ch 10, 2005 and hey are applied bit shall apply tr ined Combos I 11.79 16.52 32.74 9.64 14.37 30.59 - 2.15 2.15 2.15 2.15 | Consist of the to the Stand-Jo o all combinato he nonrecurri 21.29 21.29 21.29 21.29 | ELRIC Cost Alone Unbund ions of loop/p ng charges sh 15.49 15.49 15.49 | led Port sectio ort network ele all be those ide 2.85 2.85 2.85 | n of this Rate ements except entified in the 2.67 2.67 2.67 | Exhibit. for UNE Co | oin Port/Loo | p Combinatio | | | |
| >Cost >The L >Featu >End C >The fi 2-WIRE UNE P UNE L | Common Transport - Facilities Termination Per MOU PORT/LOOP COMBINATIONS - COST BASED RATES Based Rates are applied where BellSouth is required by FCC a NE-P Switching Port Rates Reflected in the Cost Based Sectit res shall apply to the Unbundled Port/Loop Combination - Co Office and Tandem Switching Usage and Common Transport L irst and additional Port nonrecurring charges apply to Not Cu E VOICE GRADE LOOP WITH 2-WIRE LINE PORT (RES) ort/Loop Combination Rates 2-Wire VG Loop/Port Combo - Zone 1 2-Wire VG Loop/Port Combo - Zone 2 2-Wire VG Loop/Port Combo - Zone 2 2-Wire VG Loop/Port Combo - Zone 3 oop Rates 2-Wire Voice Grade Loop (SL1) - Zone 1 2-Wire Voice Grade Loop (SL1) - Zone 3 Voice Grade Loop (SL1) - Zone 3 Voice Grade Loop (SL1) - res 2-Wire voice unbundled port vith Caller ID - res 2-Wire voice unbundled port vith Caller ID - res 2-Wire voice Grade unbundled Kentucky extended local dialing parity port with Caller ID - res 2-Wire voice unbundled prot surges fine port with Caller ID (LUM) | on Appl ost Base Jsage ra | ly to Em ed Rate ates in t Combin | bedded Base UNE- section in the same he Port section of t ed Combos. For Cu UEPRX UEPRX UEPRX UEPRX UEPRX UEPRX UEPRX UEPRX UEPRX | Ps as of Mare manner as t his rate exhiling irrently Combined UEPLX UEPLX UEPLX UEPLX UEPLX UEPLX UEPLX UEPLX UEPRC UEPRO | 0.0007466 ndled Local Sw ch 10, 2005 and hey are applied bit shall apply t inined Combos 11.79 16.52 32.74 9.64 14.37 30.59 2.15 2.15 2.15 2.15 | Consist of the to the Stand-J o all combination the nonrecurring 21.29 21.29 21.29 21.29 | 15.49 15.49 15.49 15.49 15.49 | led Port sectio ort network ele all be those ide 2.85 2.85 2.85 2.85 | n of this Rate ements except entified in the 2.67 2.67 2.67 | Exhibit. for UNE Co | oin Port/Loo | p Combinatio | | | |
| >Cost >The U >Featu >End C >The fi 2-WIRE UNE P UNE L | Common Transport - Facilities Termination Per MOU PORT/LOOP COMBINATIONS - COST BASED RATES Based Rates are applied where BellSouth is required by FCC a NE-P Switching Port Rates Reflected in the Cost Based Sectic rres shall apply to the Unbundled Port/Loop Combination - Co Office and Tandem Switching Usage and Common Transport L itst and additional Port nonrecurring charges apply to Not Cu E VOICE GRADE LOOP WITH 2-WIRE LINE PORT (RES) ort/Loop Combination Rates 2-Wire VG Loop/Port Combo - Zone 1 2-Wire VG Loop/Port Combo - Zone 2 2-Wire Voice Grade Loop (SL1) - Zone 1 2-Wire Voice Grade Loop (SL1) - Zone 1 2-Wire Voice Grade Loop (SL1) - Zone 2 2-Wire voice unbundled port vith Caller ID - res 2-Wire voice unbundled port vith Caller ID - res 2-Wire voice unbundled port vith Caller ID - res 2-Wire voice unbundled port vith Caller ID - res 2-Wire voice unbundled port se, low usage line port with Caller ID 2-Wire Voice Unbundled Sentucky Residence Dialing Plan | on Appl ost Base Jsage ra | ly to Em ed Rate ates in t Combin | bedded Base UNE- section in the same he Port section of t ed Combos. For Cu UEPRX UEPRX UEPRX UEPRX UEPRX UEPRX UEPRX UEPRX UEPRX | Ps as of Margeneration of the second | 0.0007466 ndled Local Sw ch 10, 2005 and hey are applied bit shall apply t inied Combos 11.79 16.52 32.74 9.64 14.37 30.59 2.15 2.15 2.15 2.15 2.15 | Consist of the to the Stand-J o all combination he nonrecurring 21.29 21.29 21.29 21.29 21.29 21.29 21.29 | ELRIC Cost Alone Unbund ions of loop/p ng charges sh 15.49 15.49 15.49 15.49 15.49 | led Port sectio ort network ele all be those ide 2.85 2.85 2.85 2.85 | n of this Rate ements except entified in the 2.67 2.67 2.67 2.67 2.67 | Exhibit. for UNE Co | oin Port/Loo | p Combinatio | | | |
| >Cost >The U >Featu >End C >The fi 2-WIRE UNE P UNE L | Common Transport - Facilities Termination Per MOU PORT/LOOP COMBINATIONS - COST BASED RATES Based Rates are applied where BellSouth is required by FCC a JNE-P Switching Port Rates Reflected in the Cost Based Sectio res shall apply to the Unbundled Port/Loop Combination - Co ffice and Tandem Switching Usage and Common Transport L irst and additional Port nonrecurring charges apply to Not Cu E VOICE GRADE LOOP WITH 2-WIRE LINE PORT (RES) ort/Loop Combination Rates 2-Wire VG Loop/Port Combo - Zone 1 2-Wire VG Loop/Port Combo - Zone 2 2-Wire VG Loop/Port Combo - Zone 3 oop Rates 2-Wire Voice Grade Loop (SL1) - Zone 1 2-Wire Voice Grade Loop (SL1) - Zone 2 2-Wire Voice Grade Loop (SL1) - Zone 3 Voice Grade Loop (SL1) - Zone 3 Voice Grade Loop (SL1) - Zone 3 Voice Grade Loop (SL1) - Zone 2 2-Wire voice unbundled port with Caller ID - res 2-Wire voice unbundled port with Caller ID - res 2-Wire voice Grade unbundled Kentucky extended local dialing parity port with Caller ID - res 2-Wire Voice Grade Long New usage line port with Caller ID (LUM) 2-Wire Voice Unbundles Kentucky Residence Dialing Plan without Caller ID | on Appl ost Base Jsage ra | ly to Em ed Rate ates in t Combin | bedded Base UNE- section in the same he Port section of t ed Combos. For Cu UEPRX UEPRX UEPRX UEPRX UEPRX UEPRX UEPRX UEPRX | Ps as of Mare manner as t his rate exhibit arrently Coml UEPLX UEPLX UEPLX UEPLX UEPRL UEPRC UEPRO UEPRM | 0.0007466 ndled Local Sw ch 10, 2005 and hey are applied bit shall apply tr ined Combos I 11.79 16.52 32.74 9.64 14.37 30.59 - 2.15 2.15 2.15 2.15 | Consist of the to the Stand-Jo o all combinato he nonrecurri 21.29 21.29 21.29 21.29 | ELRIC Cost Alone Unbund ions of loop/p ng charges sh 15.49 15.49 15.49 | led Port sectio ort network ele all be those ide 2.85 2.85 2.85 | n of this Rate ements except entified in the 2.67 2.67 2.67 | Exhibit. for UNE Co | oin Port/Loo | p Combinatio | | | |
| >Cost >The U >Featu >End C >The fi 2-WIRE UNE P UNE L | Common Transport - Facilities Termination Per MOU PORT/LOOP COMBINATIONS - COST BASED RATES Based Rates are applied where BellSouth is required by FCC a INE-P Switching Port Rates Reflected in the Cost Based Sectio tres shall apply to the Unbundled Port/Loop Combination - Co office and Tandem Switching Usage and Common Transport L irst and additional Port nonrecurring charges apply to Not Cu E VOICE GRADE LOOP WITH 2-WIRE LINE PORT (RES) ort/Loop Combination Rates 2-Wire VG Loop/Port Combo - Zone 1 2-Wire VG Loop/Port Combo - Zone 2 2-Wire VG Loop/Port Combo - Zone 2 2-Wire VG Loop/Port Combo - Zone 3 oop Rates 2-Wire Voice Grade Loop (SL1) - Zone 1 2-Wire Voice Grade Loop (SL1) - Zone 1 2-Wire voice Grade Loop (SL1) - Zone 3 Voice Grade Loop (SL1) - Zone 3 Voice Grade Loop (SL1) - Zone 3 2-Wire voice unbundled port with Caller ID - res 2-Wire voice unbundled port with Caller ID - res 2-Wire voice unbundled port with Caller ID - res 2-Wire voice unbundled port sesidence 2-Wire voice unbundled port with Caller ID - res 2-Wire voice Unbundled Kentucky extended local dialing parity port with Caller ID - res 2-Wire voice unbundled Kentucky Residence Dialing Plan without Caller ID 2-Wire voice Unbundled Kentucky Residence Dialing Plan Virie Voice Grade Loop Virie Voice Grade Loop ID 2-Wire voice unbundled Kentucky Residence Dialing Plan Without Caller ID 2-Wire voice Unbundled Kentucky Residence Dialing Plan Without Caller ID 2-Wire voice Unbundled Kentucky Residence Dialing Plan Without Caller ID 2-Wire voice Unbundled Kentucky Residence Dialing Plan Without Caller ID 2-Wire voice Unbundled Kentucky Residence Dialing Plan Without Caller ID 2-Wire voice Unbundled Kentucky Residence Dialing Plan Without Caller ID 2-Wire voice Unbundled Kentucky Residence Dialing Plan Without Caller ID 2-Wire voice Unbundled Kentucky Residence Dialing Plan Without Caller ID 2-Wire voice Unbundled Kentucky Residence Dialing Plan Without Caller ID 2-Wire voice Unbundled Kentucky Residence Dialing Plan Without Caller ID 2-Wire voice Unbu | on Appl ost Base Jsage ra | ly to Em ed Rate ates in t Combin | bedded Base UNE- section in the same he Port section of t ed Combos. For Cu UEPRX UEPRX UEPRX UEPRX UEPRX UEPRX UEPRX UEPRX UEPRX UEPRX | Ps as of Mare manner as t his rate exhibit irrently Comi UEPLX UEPLX UEPLX UEPLX UEPRC UEPRC UEPRC UEPRM UEPAP | 0.0007466 diled Local Sw ch 10, 2005 and hey are applied bit shall apply tr inied Combos 11.79 16.52 32.74 9.64 14.37 30.59 | Consist of the to the Stand-Jo o all combination the nonrecurring 21.29 21.29 21.29 21.29 21.29 21.29 21.29 21.29 | 2 TELRIC Cost Alone Unbund ions of loop/p ng charges sh 15.49 15.49 15.49 15.49 15.49 15.49 15.49 | led Port sectio ort network ele all be those ide all be t | n of this Rate ements except entified in the 2.67 2.67 2.67 2.67 2.67 2.67 2.67 | Exhibit. for UNE Co | oin Port/Loo | p Combinatio | | | |
| >Cost >The L >Feature >End C >The fi 2-Wire UNE P UNE L 2-Wire | Common Transport - Facilities Termination Per MOU PORT/LOOP COMBINATIONS - COST BASED RATES Based Rates are applied where BellSouth is required by FCC a NE-P Switching Port Rates Reflected in the Cost Based Sectit res shall apply to the Unbundled Port/Loop Combination - Co Office and Tandem Switching Usage and Common Transport I rest and additional Port nonrecurring charges apply to Not Cu E VOICE GRADE LOOP WITH 2-WIRE LINE PORT (RES) ort/Loop Combination Rates [2-Wire VG Loop/Port Combo - Zone 1 [2-Wire VG Loop/Port Combo - Zone 2 [2-Wire VG Loop/Port Combo - Zone 2 [2-Wire VG Loop/Port Combo - Zone 3 oop Rates [2-Wire Voice Grade Loop (SL1) - Zone 1 [2-Wire Voice Grade Loop (SL1) - Zone 2 [2-Wire voice Grade Loop (SL1) - Zone 3 Voice Grade Line Port Rates (Res) [2-Wire voice unbundled port - residence [2-Wire voice unbundled port outgoing only - res [2-Wire voice Grade unbundled Kentucky extended local dialing parity port with Caller ID - res [2-Wire Voice Unbundled Kentucky Residence Dialing Plan without Caller ID [2-Wire voice Unbundled Kentucky Residence Dialing Plan without Caller ID [2-Wire voice Unbundled Kentucky Residence Dialing Plan [2-Wire voice Unbundled Kentucky Residence Dialing Plan [2-Wire voice Unbundled Kentucky Residence Dialing Plan [2-Wire voice Unbundled Kentucky Residence Dialing Plan [2-Wire voice Unbundled Kentucky Residence Dialing Plan [2-Wire Voice Unbundled Kentucky Residence Dialing Plan [2-Wire voice Unbundled Kentucky Residence Dialing Plan [2-Wire voice Unbundled Kentucky Residence Dialing Plan [2-Wire voice Unbundled Low Usage Line Port without Caller ID [2-Wire voice Unbundled Low Usage Line Port without Caller ID [2-Wire voice Unbundled Low Usage Line Port without Caller ID [2-Wire voice Unbundled Low Usage Line Port without Caller ID [2-Wire voice Unbundled Low Usage Line Port without Caller ID [2-Wire voice Unbundled Low Usage Line Port without Caller ID [2-Wire voice Unbundled Low Usage Line Port without Caller ID [2-Wire voice Unbundled Low Usage Line Port without Call | on Appl ost Base Jsage ra | ly to Em ed Rate ates in t Combin | bedded Base UNE- section in the same he Port section of t ed Combos. For Cu UEPRX UEPRX UEPRX UEPRX UEPRX UEPRX UEPRX UEPRX UEPRX | Ps as of Mare manner as t his rate exhili urrently Com UEPLX UEPLX UEPLX UEPLX UEPLX UEPRC UEPRC UEPRO UEPRM UEPAP | 0.0007466 ndled Local Sw ch 10, 2005 and hey are applied bit shall apply t inied Combos 11.79 16.52 32.74 9.64 14.37 30.59 2.15 2.15 2.15 2.15 2.15 | Consist of the to the Stand-J o all combination he nonrecurring 21.29 21.29 21.29 21.29 21.29 21.29 21.29 | ELRIC Cost Alone Unbund ions of loop/p ng charges sh 15.49 15.49 15.49 15.49 15.49 | led Port sectio ort network ele all be those ide 2.85 2.85 2.85 2.85 | n of this Rate ements except entified in the 2.67 2.67 2.67 2.67 2.67 | Exhibit. for UNE Co | oin Port/Loo | p Combinatio | | | |
| >Cost >The U >Featu >End C >The fi 2-WIRE UNE P UNE L | Common Transport - Facilities Termination Per MOU PORT/LOOP COMBINATIONS - COST BASED RATES Based Rates are applied where BellSouth is required by FCC a NE-P Switching Port Rates Reflected in the Cost Based Sectio tres shall apply to the Unbundled Port/Loop Combination - Co Office and Tandem Switching Usage and Common Transport L itst and additional Port nonrecurring charges apply to Not Cu E VOICE GRADE LOOP WITH 2-WIRE LINE PORT (RES) ort/Loop Combination Rates 2-Wire VG Loop/Port Combo - Zone 1 2-Wire VG Loop/Port Combo - Zone 2 2-Wire VG Loop/Port Combo - Zone 2 2-Wire Voice Grade Loop (SL1) - Zone 1 2-Wire Voice Grade Loop (SL1) - Zone 1 2-Wire Voice Grade Loop (SL1) - Zone 2 2-Wire voice unbundled port - residence 2-Wire voice unbundled port outgoing only - res 2-Wire voice Grade Loop ID - res 2-Wire voice Grade Lop ID - res 2-Wire voice Grade Lop ID - res 2-Wire voice Inbundled Kentucky extended local dialing parity port with Caller ID - res 2-Wire voice Unbundled Kentucky Residence Dialing Plan without Caller ID 2-Wire voice Unbundled Kentucky Residence Dialing Plan without Caller ID 2-Wire voice Unbundled Low Usage Line Port without Caller ID Capability RES | on Appl ost Base Jsage ra | ly to Em ed Rate ates in t Combin | UEPRX UEPRX UEPRX UEPRX UEPRX UEPRX UEPRX UEPRX UEPRX UEPRX UEPRX UEPRX UEPRX UEPRX UEPRX UEPRX UEPRX UEPRX UEPRX | Ps as of Mare manner as t his rate exhibit irrently Coml UEPLX UEPLX UEPLX UEPLX UEPLX UEPRC UEPRC UEPRC UEPRM UEPAP UEPAP | 0.0007466 ndled Local Sw ch 10, 2005 and hey are applied bit shall apply t ined Combos 11.79 16.52 32.74 9.64 14.37 30.59 2.15 2.15 2.15 2.15 2.15 2.15 2.15 2.15 2.15 | Consist of the to the Stand-Jacobian of all combination of all combined of all combined the nonrecurri definition of all combined 21.29 21.29 21.29 21.29 21.29 21.29 21.29 21.29 | * TELRIC Cost Alone Unbund ions of loop/p ng charges sh 15.49 15.49 15.49 15.49 15.49 15.49 15.49 15.49 | led Port sectio ort network ele all be those ide all be t | n of this Rate ements except entified in the 2.67 2.67 2.67 2.67 2.67 2.67 2.67 | Exhibit. for UNE Co | oin Port/Loo | p Combinatio | | | |
| >Cost >The U >Featu >Ead C >The f 2-WIRE UNE P UNE L 2-WIRE 2-WIRE 2-WIRE UNE L 2-WIRE | Common Transport - Facilities Termination Per MOU PORT/LOOP COMBINATIONS - COST BASED RATES Based Rates are applied where BellSouth is required by FCC a INE-P Switching Port Rates Reflected in the Cost Based Sectio tres shall apply to the Unbundled Port/Loop Combination - Co Office and Tandem Switching Usage and Common Transport L irst and additional Port nonrecurring charges apply to Not Cu E VOICE GRADE LOOP WITH 2-WIRE LINE PORT (RES) ort/Loop Combination Rates 2-Wire VG Loop/Port Combo - Zone 1 2-Wire VG Loop/Port Combo - Zone 2 2-Wire VG Loop/Port Combo - Zone 2 2-Wire VG Loop/Port Combo - Zone 3 oop Rates 2-Wire Voice Grade Loop (SL1) - Zone 1 2-Wire Voice Grade Loop (SL1) - Zone 1 2-Wire voice Grade Loop (SL1) - Zone 3 Voice Grade Loop (SL1) - Zone 3 Voice Grade Loop (SL1) - Zone 3 2-Wire voice unbundled port vith Caller ID - res 2-Wire voice unbundled port vith Caller ID - res 2-Wire voice unbundled port sesidence 2-Wire voice unbundled port with Caller ID - res 2-Wire voice Unbundled Kentucky extended local dialing parity port with Caller ID - res 2-Wire voice Unbundled Kentucky Residence Dialing Plan without Caller ID 2-Wire voice unbundled Kentucky Residence Dialing Plan Without Caller ID 2-Wire voice unbundled Kentucky Residence Dialing Plan Without Caller ID 2-Wire voice Unbundled Kentucky Residence Dialing Plan Without Caller ID Capability IRES | on Appl ost Base Jsage ra | ly to Em ed Rate ates in t Combin | bedded Base UNE- section in the same he Port section of t ed Combos. For Cu UEPRX UEPRX UEPRX UEPRX UEPRX UEPRX UEPRX UEPRX UEPRX UEPRX | Ps as of Mare manner as t his rate exhibit irrently Comi UEPLX UEPLX UEPLX UEPLX UEPRC UEPRC UEPRC UEPRM UEPAP | 0.0007466 diled Local Sw ch 10, 2005 and hey are applied bit shall apply tr inied Combos 11.79 16.52 32.74 9.64 14.37 30.59 | Consist of the to the Stand-Jo o all combination the nonrecurring 21.29 21.29 21.29 21.29 21.29 21.29 21.29 21.29 | 2 TELRIC Cost Alone Unbund ions of loop/p ng charges sh 15.49 15.49 15.49 15.49 15.49 15.49 15.49 | led Port sectio ort network ele all be those ide all be t | n of this Rate ements except entified in the 2.67 2.67 2.67 2.67 2.67 2.67 2.67 | Exhibit. for UNE Co | oin Port/Loo | p Combinatio | | | |
| >Cost >The U >Featu >Ead C >The f 2-WIRE UNE P UNE L 2-WIRE 2-WIRE 2-WIRE UNE L | Common Transport - Facilities Termination Per MOU PORT/LOOP COMBINATIONS - COST BASED RATES Based Rates are applied where BellSouth is required by FCC a NE-P Switching Port Rates Reflected in the Cost Based Sectio tres shall apply to the Unbundled Port/Loop Combination - Co Office and Tandem Switching Usage and Common Transport L itst and additional Port nonrecurring charges apply to Not Cu E VOICE GRADE LOOP WITH 2-WIRE LINE PORT (RES) ort/Loop Combination Rates 2-Wire VG Loop/Port Combo - Zone 1 2-Wire VG Loop/Port Combo - Zone 2 2-Wire VG Loop/Port Combo - Zone 2 2-Wire Voice Grade Loop (SL1) - Zone 1 2-Wire Voice Grade Loop (SL1) - Zone 1 2-Wire Voice Grade Loop (SL1) - Zone 2 2-Wire voice unbundled port - residence 2-Wire voice unbundled port outgoing only - res 2-Wire voice Grade Loop ID - res 2-Wire voice Grade Lop ID - res 2-Wire voice Grade Lop ID - res 2-Wire voice Inbundled Kentucky extended local dialing parity port with Caller ID - res 2-Wire voice Unbundled Kentucky Residence Dialing Plan without Caller ID 2-Wire voice Unbundled Kentucky Residence Dialing Plan without Caller ID 2-Wire voice Unbundled Low Usage Line Port without Caller ID Capability RES | on Appl ost Base Jsage ra | ly to Em ed Rate ates in t Combin | UEPRX UEPRX UEPRX UEPRX UEPRX UEPRX UEPRX UEPRX UEPRX UEPRX UEPRX UEPRX UEPRX UEPRX UEPRX UEPRX UEPRX UEPRX UEPRX | Ps as of Mare manner as t his rate exhibit irrently Coml UEPLX UEPLX UEPLX UEPLX UEPLX UEPRC UEPRC UEPRC UEPRM UEPAP UEPAP | 0.0007466 ndled Local Sw ch 10, 2005 and hey are applied bit shall apply t ined Combos 11.79 16.52 32.74 9.64 14.37 30.59 2.15 2.15 2.15 2.15 2.15 2.15 2.15 2.15 2.15 | Consist of the to the Stand-Jacobian of all combination of all combined of all combined the nonrecurri definition of all combined 21.29 21.29 21.29 21.29 21.29 21.29 21.29 21.29 | * TELRIC Cost Alone Unbund ions of loop/p ng charges sh 15.49 15.49 15.49 15.49 15.49 15.49 15.49 15.49 | led Port sectio ort network ele all be those ide all be t | n of this Rate ements except entified in the 2.67 2.67 2.67 2.67 2.67 2.67 2.67 | Exhibit. for UNE Co | oin Port/Loo | p Combinatio | | | |

| UNBUNDLED | NETWORK ELEMENTS - Kentucky | | | | | | | | | | | | Attachment: | 2 Exh A | | |
|-----------|---|-------------|----------|----------------|----------------|----------------|----------------|----------------|----------------|-------|-------|---|--|--|---|--------------|
| CATEGORY | RATE ELEMENTS | Interi m | Zone | BCS | USOC | | | RATES(\$) | | | | Svc Order Submitted Manually per LSR | Incremental Charge - Manual Svc Order vs. Electronic- 1st | Incremental Charge - Manual Svc Order vs. Electronic- Add'l | Incremental Charge - Manual Svc Order vs. Electronic- Disc 1st | Charge - |
| | | | | | | | Nonrec | | Nonrecurring | | | | | Rates(\$) | | |
| | | | | | | Rec | First | Add'l | First | Add'l | SOMEC | SOMAN | SOMAN | SOMAN | SOMAN | SOMAN |
| | 2-Wire Voice Grade Loop / Line Port Combination - Conversion - | | | | 110400 | | 0.40 | 0.40 | | | | | | | | |
| | Switch with change 2-Wire Voice Grade Loop / Line Port Platform - Installation | | | UEPRX | USACC | | 0.10 | 0.10 | | | | | | | | ─── |
| | Charge at QuickService location - Not Conversion of Existing | | | | | | | | | | | | | | | |
| | Service | | | UEPRX | URECC | | 0.10 | | | | | | | | | |
| ADDIT | IONAL NRCs | | 1 | 021101 | 0.1200 | | 0.10 | | | - | | | - | - | | |
| | 2-Wire Voice Grade Loop/Line Port Combination - Subsequent | | | | | | | | | | | | | | | |
| | Activity | | | UEPRX | USAS2 | 0.00 | 0.00 | 0.00 | | | | | | | | |
| | Unbundled Miscellaneous Rate Element, Tag Loop at End User | | | | | | | | | | | | | | | |
| | Premise | | | UEPRX | URETL | | 8.33 | 0.83 | | | | | | | | |
| OFF/O | N PREMISES EXTENSION CHANNELS | | | | | 10.50 | 10.00 | 00.57 | 00.07 | 3.45 | | | | | | <u> </u> |
| | 2 Wire Analog Voice Grade Extension Loop – Non-Design | | 1 | UEPRX | UEAEN | 10.56 | 46.66 | 22.57 | 26.65 | 7.65 | | | | | | L |
| | 2 Wire Analog Voice Grade Extension Loop – Non-Design | | 2 | UEPRX UEPRX | UEAEN UEAEN | 15.34 | 46.66 46.66 | 22.57 | 26.65 | 7.65 | | | | | | |
| | 2 Wire Analog Voice Grade Extension Loop – Non-Design 2 Wire Analog Voice Grade Extension Loop – Design | | 3 | UEPRX | UEAEN | 31.11 12.67 | 46.66 | 22.57 81.87 | 26.65 73.65 | 14.88 | | | | | l | <u>├</u> ─── |
| | 2 Wire Analog Voice Grade Extension Loop – Design 2 Wire Analog Voice Grade Extension Loop – Design | | 2 | UEPRX | UEAED | 12.67 | 134.89 | 81.87 | 73.65 | 14.88 | | | | | l | <u>├</u> ─── |
| | 2 Wire Analog Voice Grade Extension Loop – Design | | 3 | UEPRX | UEAED | 33.22 | 134.89 | 81.87 | 73.65 | 14.88 | | | | | | <u> </u> |
| INTER | OFFICE TRANSPORT | | - | | | | | | | | | | | | | |
| | Interoffice Transport - Dedicated - 2 Wire Voice Grade - Facility | | | | | | | | | | | | | | | |
| | Termination | | | UEPRX | U1TV2 | 23.95 | 98.09 | 53.67 | 56.31 | 22.42 | | | | | | |
| | Interoffice Transport - Dedicated - 2 Wire Voice Grade - Per Mile | | | | | | | | | | | | | | | |
| | or Fraction Mile | | | UEPRX | U1TVM | 0.0095 | 0.00 | 0.00 | | | | | | | | |
| | E VOICE GRADE LOOP WITH 2-WIRE LINE PORT (BUS) | | | | | | | | | | | | | | | L |
| UNE P | Port/Loop Combination Rates | | | | | | | | | | | | | | | L |
| | 2-Wire VG Loop/Port Combo - Zone 1 | | | | | 11.79 | | | | | | | | | | L |
| | 2-Wire VG Loop/Port Combo - Zone 2 2-Wire VG Loop/Port Combo - Zone 3 | | | | | 16.52 32.74 | | | | | | | | | | <u> </u> |
| | oop Rates | | | | 1 1 | 32.74 | | | | | | | | | | |
| UNE L | 2-Wire Voice Grade Loop (SL1) - Zone 1 | | 1 | UEPBX | UEPLX | 9.64 | | | | | | | | | | |
| | 2-Wire Voice Grade Loop (SL1) - Zone 2 | | 2 | UEPBX | UEPLX | 14.37 | | | | - | | | - | - | | |
| | 2-Wire Voice Grade Loop (SL1) - Zone 3 | | 3 | UEPBX | UEPLX | 30.59 | | | | | | | | | | |
| 2-Wire | Voice Grade Line Port (Bus) | | | | | | | | | | | | | | | |
| | 2-Wire voice unbundled port without Caller ID - bus | | | UEPBX | UEPBL | 2.15 | 21.29 | 15.49 | 2.85 | 2.67 | | | | | | |
| | 2-Wire voice unbundled port with Caller + E484 ID - bus | | | UEPBX | UEPBC | 2.15 | 21.29 | 15.49 | 2.85 | 2.67 | | | | | | |
| | 2-Wire voice unbundled port outgoing only - bus | | | UEPBX | UEPBO | 2.15 | 21.29 | 15.49 | 2.85 | 2.67 | | | | | | |
| | 2-Wire voice Grade unbundled Kentucky extended local dialing | | | | | | | | | | | | | | | |
| | parity port with Caller ID - bus | | | UEPBX | UEPBM | 2.15 | 21.29 | 15.49 | 2.85 | 2.67 | | | | | | |
| | 2-Wire voice unbundled incoming only port with Caller ID - Bus 2-Wire Voice Unbundled Kentucky Business Dialing Plan | | | UEPBX | UEPB1 | 2.15 | 21.29 | 15.49 | 2.85 | 2.67 | | | | | | |
| | without Caller ID | | | UEPBX | UEPWF | 2.15 | 21.29 | 15.49 | 2.85 | 2.67 | | | | | | |
| | 2-Wire voice unbundled Incoming Only Port without Caller ID | | <u> </u> | | 02. 001 | 2.13 | 21.23 | 13.45 | 2.00 | 2.07 | | | | | | <u> </u> |
| | Capability | | | UEPBX | UEPBE | 2.15 | 21.29 | 15.49 | 2.85 | 2.67 | | | | | | |
| FEATU | | | | | | | | | | | | | | | | |
| | All Features Offered | | | UEPBX | UEPVF | 0.00 | 0.00 | 0.00 | | | | | | | | |
| NONR | ECURRING CHARGES (NRCs) - CURRENTLY COMBINED | | | | | | | | | | | | | | | |
| | 2-Wire Voice Grade Loop / Line Port Combination - Conversion - | | ΙT | | | | | | | | | | | | | |
| | Switch-as-is | | + | UEPBX | USAC2 | | 0.10 | 0.10 | | | | | | | | ─── |
| 1 | 2-Wire Voice Grade Loop / Line Port Combination - Conversion - | | | LIEDDY | | | 0.40 | 0.40 | | | | | | | | |
| | Switch with change | | ┟──┤ | UEPBX | USACC | | 0.10 | 0.10 | | | | | | | | ł |
| ADDIT | 2-Wire Voice Grade Loop/Line Port Combination - Subsequent | | + + | | ┨───┤ | | | | | | | | | | | |
| | Activity | | | UEPBX | USAS2 | | 0.00 | 0.00 | | | | | | | | |
| | Unbundled Miscellaneous Rate Element, Tag Loop at End User | | 1 1 | 02. 5. | 00,02 | | 0.00 | 0.00 | 1 | | | | | | 1 | |
| | Premise | | | UEPBX | URETL | | 8.33 | 0.83 | | | | | | | | |
| OFF/O | N PREMISES EXTENSION CHANNELS | | 1 1 | | | | | | | | | | | | | |
| | 2 Wire Analog Voice Grade Extension Loop – Non-Design | | 1 | UEPBX | UEAEN | 10.56 | 46.66 | 22.57 | 26.65 | 7.65 | | | | | | |
| | 2 Wire Analog Voice Grade Extension Loop – Non-Design | | 2 | UEPBX | UEAEN | 15.34 | 46.66 | 22.57 | 26.65 | 7.65 | | | | | | |
| | 2 Wire Analog Voice Grade Extension Loop – Non-Design | | 3 | UEPBX | UEAEN | 31.11 | 46.66 | 22.57 | 26.65 | 7.65 | | | | | | \square |
| | 2 Wire Analog Voice Grade Extension Loop – Design | I | 1 | UEPBX | UEAED | 12.67 | 134.89 | 81.87 | 73.65 | 14.88 | | | | | 1 | 1 |

| INBUNDLED | NETWORK ELEMENTS - Kentucky | | | | | | | | | | | | Attachment: | 2 Exh A | | 1 |
|-----------|---|-------------|-----------------|----------------|----------------|---------------|----------------|----------------|--------------|--------------|-------|---|--|--|---|---|
| CATEGORY | RATE ELEMENTS | Interi m | Zone | BCS | USOC | | | RATES(\$) | | | | Svc Order Submitted Manually per LSR | Incremental Charge - Manual Svc Order vs. Electronic- 1st | Incremental Charge - Manual Svc Order vs. Electronic- Add'l | Incremental Charge - Manual Svc Order vs. Electronic- Disc 1st | Incrementa Charge - Manual Svo Order vs. Electronic Disc Add'l |
| | | | | | | | Nonrecu | | Nonrecurring | | | | | Rates(\$) | | - |
| | | | | | | Rec | First | Add'l | First | Add'l | SOMEC | SOMAN | SOMAN | SOMAN | SOMAN | SOMAN |
| | 2 Wire Analog Voice Grade Extension Loop – Design | | 2 | UEPBX | UEAED | 17.45 | 134.89 | 81.87 | 73.65 | 14.88 | | | | | | |
| | 2 Wire Analog Voice Grade Extension Loop – Design | | 3 | UEPBX | UEAED | 33.22 | 134.89 | 81.87 | 73.65 | 14.88 | | | | | | |
| INTER | OFFICE TRANSPORT | | | | | | | | | | | | | | | |
| | Interoffice Transport - Dedicated - 2 Wire Voice Grade - Facility | | | | 11477.00 | 00.05 | 00.00 | 50.07 | 50.04 | 00.40 | | | | | | |
| | Termination Interoffice Transport - Dedicated - 2 Wire Voice Grade - Per Mile | | | UEPBX | U1TV2 | 23.95 | 98.09 | 53.67 | 56.31 | 22.42 | | | | | | |
| | or Fraction Mile | | | UEPBX | U1TVM | 0.0095 | 0.00 | 0.00 | | | | | | | | |
| 2-WIR | E VOICE GRADE LOOP WITH 2-WIRE LINE PORT (RES - PBX) | | | OEI DX | 01111 | 0.0000 | 0.00 | 0.00 | | | | | | | | |
| | Port/Loop Combination Rates | | | | 1 1 | | | | | | | | | | | |
| | 2-Wire VG Loop/Port Combo - Zone 1 | | | | | 11.79 | | | | | | | | | | |
| | 2-Wire VG Loop/Port Combo - Zone 2 | | | | | 16.52 | | | | | | | | | | |
| | 2-Wire VG Loop/Port Combo - Zone 3 | | | | | 32.74 | | | | | | | | | | |
| UNE L | oop Rates | | | | | | | | | | | | | | | |
| | 2-Wire Voice Grade Loop (SL 1) - Zone 1 | | 1 | UEPRG | UEPLX | 9.64 | | | | | | | | | | |
| | 2-Wire Voice Grade Loop (SL 1) - Zone 2 | | 2 | UEPRG | UEPLX | 14.37 | | | | | | | | | | |
| 0.14/ | 2-Wire Voice Grade Loop (SL 1) - Zone 3 | | 3 | UEPRG | UEPLX | 30.59 | | | | | | | | | | |
| 2-wire | Voice Grade Line Port Rates (RES - PBX) | | | | | | | | | | | | | | | |
| | 2-Wire VG Unbundled Combination 2-Way PBX Trunk Port - Res | | | UEPRG | UEPRD | 2.15 | 21.29 | 15.49 | 2.85 | 2.67 | | | | | | |
| FEAT | | | | UEPRG | UEPRD | 2.15 | 21.29 | 15.49 | 2.80 | 2.07 | | | | | | |
| FLAN | All Features Offered | | + + | UEPRG | UEPVF | 0.00 | 0.00 | 0.00 | | | | | | | | |
| NONR | ECURRING CHARGES (NRCs) - CURRENTLY COMBINED | | | OLINO | OLIVI | 0.00 | 0.00 | 0.00 | | | | | | | | |
| | 2-Wire Voice Grade Loop/ Line Port Combination (PBX) - | | | | 1 1 | | | | | | | | | | | |
| | Conversion - Switch-As-Is | | | UEPRG | USAC2 | | 8.45 | 1.91 | | | | | | | | |
| | 2-Wire Voice Grade Loop/ Line Port Combination (PBX) - | | | | | | | | | | | | | | | |
| | Conversion - Switch with Change | | | UEPRG | USACC | | 8.45 | 1.91 | | | | | | | | |
| ADDIT | IONAL NRCs | | | | | | | | | | | | | | | |
| | 2-Wire Voice Grade Loop/ Line Port Combination (PBX) - | | | | | | | | | | | | | | | |
| | Subsequent Activity | | | UEPRG | USAS2 | 0.00 | 0.00 | 0.00 | | | | | | | | |
| | PBX Subsequent Activity - Change/Rearrange Multiline Hunt | | | | | | = | = | | | | | | | | |
| | Group | | | | | | 7.86 | 7.86 | | | | | | | | |
| | Unbundled Miscellaneous Rate Element, Tag Loop at End User Premise | | | UEPRG | URETL | | 8.33 | 0.83 | | | | | | | | |
| OFF/O | DI PREMISES EXTENSION CHANNELS | | | UEFRG | UREIL | | 0.33 | 0.65 | | | | | | | | |
| | Local Channel Voice grade, per termination | | 1 | UEPRG | P2JHX | 12.67 | 134.89 | 81.87 | 73.65 | 14.88 | | | | | | |
| | Local Channel Voice grade, per termination | | 2 | UEPRG | P2JHX | 17.45 | 134.89 | 81.87 | 73.65 | 14.88 | | | | | | |
| | Local Channel Voice grade, per termination | | 3 | UEPRG | P2JHX | 33.22 | 134.89 | 81.87 | 73.65 | 14.88 | | | İ | İ | İ | |
| | Non-Wire Direct Serve Channel Voice Grade | İ | 1 | UEPRG | SDD2X | 12.68 | 170.06 | 78.10 | 119.62 | 15.80 | | | | | | İ |
| | Non-Wire Direct Serve Channel Voice Grade | | 2 | UEPRG | SDD2X | 18.12 | 170.06 | 78.10 | 119.62 | 15.80 | | | | | | |
| | Non-Wire Direct Serve Channel Voice Grade | | 3 | UEPRG | SDD2X | 29.64 | 170.06 | 78.10 | 119.62 | 15.00 | | | | | | |
| INTER | OFFICE TRANSPORT | | | | Ţ | | | | | | | | | | | |
| | Interoffice Transport - Dedicated - 2 Wire Voice Grade - Facility | | | | | 22 5 - | | =0 | | | | | | | | |
| | Termination | ļ | | UEPRG | U1TV2 | 23.95 | 98.09 | 53.67 | 56.31 | 22.42 | | | | | | ļ |
| 1 | Interoffice Transport - Dedicated - 2 Wire Voice Grade - Per Mile or Fraction Mile | | | UEPRG | U1TVM | 0.0095 | 0.00 | 0.00 | | | | | | | | |
| 2_1//10 | E VOICE GRADE LOOP WITH 2-WIRE LINE PORT (BUS - PBX) | | | UEPKG | UTIVIM | 0.0095 | 0.00 | 0.00 | | | | | | | | |
| | Port/Loop Combination Rates | <u> </u> | | | + | | | | | | | | | | | <u> </u> |
| | 2-Wire VG Loop/Port Combo - Zone 1 | | 1 1 | | 1 1 | 11.79 | | | | | | | | | | <u> </u> |
| | 2-Wire VG Loop/Port Combo - Zone 2 | | | | | 16.52 | | | | | | | | | | |
| | 2-Wire VG Loop/Port Combo - Zone 3 | 1 | 1 | | | 32.74 | | | | | | | | 1 | 1 | 1 |
| UNE L | oop Rates | | | | | | | | | | | | | | | |
| | 2-Wire Voice Grade Loop (SL 1) - Zone 1 | | 1 | UEPPX | UEPLX | 9.64 | | | | | | | | | | |
| | 2-Wire Voice Grade Loop (SL 1) - Zone 2 | | 2 | UEPPX | UEPLX | 14.37 | | | | | | | | | | |
| | 2-Wire Voice Grade Loop (SL 1) - Zone 3 | | 3 | UEPPX | UEPLX | 30.59 | | | | | | | | | | |
| | | | | | 1 | | | | | | | | 1 | 1 | 1 | L |
| 2-Wire | Voice Grade Line Port Rates (BUS - PBX) | | $ \rightarrow $ | | + + | | | | | | | | | | | |
| 2-Wire | | | | | | 0.45 | 24.20 | 15 10 | 2.05 | 0.67 | | | | | | |
| 2-Wire | Voice Grade Line Port Rates (BUS - PBX) Line Side Unbundled Combination 2-Way PBX Trunk Port - Bus Line Side Unbundled Outward PBX Trunk Port - Bus | | | UEPPX UEPPX | UEPPC UEPPO | 2.15 2.15 | 21.29 21.29 | 15.49 15.49 | 2.85 2.85 | 2.67 2.67 | | | | | | |

| UNBUNDLED | NETWORK ELEMENTS - Kentucky | | | | | | | | | | | | Attachment: | 2 Exh A | | |
|-----------|---|--------|---------------------------|----------------|----------------|----------------|------------------|----------------|----------------|--------------|-----------|-----------|-------------|-------------|-------------|-------------|
| | | | ТТ | | | | | | | | Svc Order | Svc Order | Incremental | Incremental | Incremental | Incremental |
| | | | | | | | | | | | Submitted | | Charge - | Charge - | Charge - | Charge - |
| | | Interi | | | | | | | | | Elec | Manually | Manual Svc | Manual Svc | Manual Svc | Manual Svc |
| CATEGORY | RATE ELEMENTS | m | Zone | BCS | USOC | | | RATES(\$) | | | per LSR | per LSR | Order vs. | Order vs. | Order vs. | Order vs. |
| | | m | | | | | | | | | p | P | Electronic- | Electronic- | Electronic- | Electronic- |
| | | | | | | | | | | | | | 1st | Add'l | Disc 1st | Disc Add'l |
| | | | | | | | | | | | | | | | | |
| | | | | | | _ | Nonrec | | Nonrecurring | | | | | Rates(\$) | | |
| | | | | LIEDDY | | Rec | First | Add'l | First | Add'l | SOMEC | SOMAN | SOMAN | SOMAN | SOMAN | SOMAN |
| | 2-Wire Voice Unbundled PBX LD Terminal Ports | | | UEPPX UEPPX | UEPLD UEPXA | 2.15 2.15 | 21.29 21.29 | 15.49 15.49 | 2.85 2.85 | 2.67 2.67 | | | | | | ─── |
| | 2-Wire Voice Unbundled 2-Way Combination PBX Usage Port 2-Wire Voice Unbundled PBX Toll Terminal Hotel Ports | | | UEPPX | UEPXA | 2.15 | 21.29 | 15.49 | 2.85 | 2.67 | | | | | | ┢──── |
| | 2-Wire Voice Unbundled PBX Toll Terminal Hotel Ports 2-Wire Voice Unbundled PBX LD DDD Terminals Port | | | UEPPX | UEPXB | 2.15 | 21.29 | 15.49 | 2.85 | 2.67 | | | | | | |
| | 2-Wire Voice Unbundled PBX LD DDD Terminal Switchboard Port | | | UEPPX | UEPXD | 2.15 | 21.29 | 15.49 | 2.85 | 2.67 | | | | | | |
| | 2-Wire Voice Unbundled PBX LD Terminal Switchboard IDD | | | OLITX | OLI AD | 2.15 | 21.23 | 13.43 | 2.00 | 2.07 | | | | | | |
| | Capable Port | | | UEPPX | UEPXE | 2.15 | 21.29 | 15.49 | 2.85 | 2.67 | | | | | | |
| | 2-Wire Voice Unbundled 2-Way PBX Kentucky Room Area | | | | | | | | | | | | | | | 1 |
| | Calling Port without LUD | | | UEPPX | UEPXF | 2.15 | 21.29 | 15.49 | 2.85 | 2.67 | | | | | | |
| | 2-Wire Voice Unbundled PBX Kentucky LUD Area Calling Port | | | UEPPX | UEPXG | 2.15 | 21.29 | 15.49 | 2.85 | 2.67 | | | | | | |
| | 2-Wire Voice Unbundled PBX Kentucky Premium Calling Port | | | UEPPX | UEPXH | 2.15 | 21.29 | 15.49 | 2.85 | 2.67 | 1 | | | | | |
| | 2-Wire Voice Unbundled 2-Way Kentucky Area Calling Port | | | | 1 | İ | Ì | | İ | | | | | | | |
| | without LUD | | | UEPPX | UEPXJ | 2.15 | 21.29 | 15.49 | 2.85 | 2.67 | | | | | | |
| | 2-Wire Voice Unbundled OutDial Kentucky NAR Area Calling | | | | | | | | | | | | | | | |
| | Port | | | UEPPX | UEPOK | 2.15 | 21.29 | 15.49 | 2.85 | 2.67 | | | | | | |
| | 2-Wire Voice Unbundled 2-Way PBX Hotel/Hospital Economy | | I T | | ΙΤ | | Τ | | | | | | | | | |
| | Administrative Calling Port | | + | UEPPX | UEPXL | 2.15 | 21.29 | 15.49 | 2.85 | 2.67 | | | ļ | | | |
| | 2-Wire Voice Unbundled 2-Way PBX Hotel/Hospital Economy | | | LIEBON | | A 15 | | | 0.05 | e (= | | | | | | |
| | Room Calling Port | | | UEPPX | UEPXM | 2.15 | 21.29 | 15.49 | 2.85 | 2.67 | | | | | | |
| | 2-Wire Voice Unbundled 1-Way Outgoing PBX Hotel/Hospital | | | UEPPX | UEPXO | 0.45 | 01.00 | 45.40 | 0.05 | 0.07 | | | | | | |
| | Discount Room Calling Port 2-Wire Voice Unbundled 1-Way Outgoing PBX Measured Port | | | UEPPX | UEPXO | 2.15 2.15 | 21.29 21.29 | 15.49 15.49 | 2.85 2.85 | 2.67 | | | | | | |
| FEAT | | | | UEFFA | UEPAS | 2.13 | 21.29 | 15.49 | 2.00 | 2.07 | | | | | | |
| FLAT | All Features Offered | | | UEPPX | UEPVF | 0.00 | 0.00 | 0.00 | | | | | | | | |
| NONR | ECURRING CHARGES (NRCs) - CURRENTLY COMBINED | | | OLITA | OLI VI | 0.00 | 0.00 | 0.00 | | | | | | | | ł |
| | 2-Wire Voice Grade Loop/ Line Port Combination (PBX) - | | | | | | | | | | | | | | | |
| | Conversion - Switch-As-Is | | | UEPPX | USAC2 | | 8.45 | 1.91 | | | | | | | | |
| | 2-Wire Voice Grade Loop/ Line Port Combination (PBX) - | | | | | | | | | | | | | | | 1 |
| | Conversion - Switch with Change | | | UEPPX | USACC | | 8.45 | 1.91 | | | | | | | | |
| ADDI | TIONAL NRCs | | | | | | | | | | 1 | | | | | |
| | 2-Wire Voice Grade Loop/ Line Port Combination (PBX) - | | | | | | | | | | 1 | | | | | |
| | Subsequent Activity | | | UEPPX | USAS2 | 0.00 | 0.00 | 0.00 | | | | | | | | |
| | PBX Subsequent Activity - Change/Rearrange Multiline Hunt | | | | | | | | | | | | | | | |
| | Group | | | | | | 7.86 | 7.86 | | | | | | | | |
| | Unbundled Miscellaneous Rate Element, Tag Loop at End User | | | | | | | | | | | | | | | |
| | Premise | | | UEPPX | URETL | | 8.33 | 0.83 | | | | | | | | |
| OFF/C | ON PREMISES EXTENSION CHANNELS | | | | | | | | | | | | | | | |
| | Local Channel Voice grade, per termination | | 1 | UEPPX | P2JHX | 12.67 | 134.89 | 81.87 | 73.65 | 14.88 | | | | | | |
| | Local Channel Voice grade, per termination | | 2 | UEPPX UEPPX | P2JHX P2JHX | 17.45 33.22 | 134.89 134.89 | 81.87 81.87 | 73.65 73.65 | 14.88 | | | | | | |
| | Local Channel Voice grade, per termination Non-Wire Direct Serve Channel Voice Grade | | 3 | UEPPX | SDD2X | 33.22 | 134.89 | 78.10 | 119.62 | 14.88 | | | | | | |
| | Non-Wire Direct Serve Channel Voice Grade | | 2 | UEPPX | SDD2X SDD2X | 12.00 | 170.06 | 78.10 | 119.62 | 15.80 | | | | | | |
| | Non-Wire Direct Serve Channel Voice Grade | | 3 | UEPPX | SDD2X | 29.64 | 170.06 | 78.10 | 119.62 | 15.00 | | | | | | |
| INTER | ROFFICE TRANSPORT | | 5 | OLITA | GDDZA | 23.04 | 170.00 | 70.10 | 113.02 | 15.00 | | | | | | |
| | Interoffice Transport - Dedicated - 2 Wire Voice Grade - Facility | | | | | | | | | | | | | | | 1 |
| | Termination | | | UEPPX | U1TV2 | 23.95 | 98.09 | 53.67 | 56.31 | 22.42 | | | | | | |
| | Interoffice Transport - Dedicated - 2 Wire Voice Grade - Per Mile | | | | 1 1 | | | | | | 1 | 1 | İ | İ | İ | 1 |
| | or Fraction Mile | | | UEPPX | U1TVM | 0.0095 | 0.00 | 0.00 | | | | | 1 | | | |
| | E VOICE GRADE LOOP WITH 2-WIRE ANALOG LINE COIN POI | RT | | | | | | | | | | | | | | |
| UNE F | Port/Loop Combination Rates | | | | | | | | | | | | | | | |
| | 2-Wire VG Coin Port/Loop Combo – Zone 1 | | | | | 11.79 | | | | | | | | | | |
| | 2-Wire VG Coin Port/Loop Combo – Zone 2 | | \downarrow \downarrow | | | 16.52 | | | | | | | | | | |
| | 2-Wire VG Coin Port/Loop Combo – Zone 3 | L | + | | 1 1 | 32.74 | | | | | | | | | | L |
| UNE L | Loop Rates | | + | | | | | | | | | | ļ | | | ł |
| | 2-Wire Voice Grade Loop (SL1) - Zone 1 | | 1 | UEPCO | UEPLX | 9.64 | | | | | | | ļ | | | 4 |
| ┝──┤── | 2-Wire Voice Grade Loop (SL1) - Zone 2 | | 2 | UEPCO | UEPLX | 14.37 | | | | | | | l | | | |
| | 2-Wire Voice Grade Loop (SL1) - Zone 3 | | 3 | UEPCO | UEPLX | 30.59 | | | | | ł | | l | | | I |
| 2-Wire | e Voice Grade Line Ports (COIN) | 1 | | | | | | | | | 1 | 1 | | l | l | <u> </u> |

| UNBUNDLED | NETWORK ELEMENTS - Kentucky | | | | | | | | | | | | Attachment: | 2 Exh A | 1 | <u> </u> |
|-------------------------|---|-------------|------------------|----------------|----------------|----------------|------------------|----------------|----------------|--------------|-------|-----------|-------------|--|---|---|
| CATEGORY | RATE ELEMENTS | Interi m | Zone | BCS | USOC | | | RATES(\$) | | | | Submitted | Incremental | Incremental Charge - Manual Svc Order vs. Electronic- Add'l | Incremental Charge - Manual Svc Order vs. Electronic- Disc 1st | Incremental Charge - Manual Svc Order vs. Electronic- Disc Add'I |
| | | | | | | | Nonrec | | Nonrecurring | | | | | Rates(\$) | • | |
| | | | | | | Rec | First | Add'l | First | Add'l | SOMEC | SOMAN | SOMAN | SOMAN | SOMAN | SOMAN |
| | 2-Wire Coin 2-Way without Operator Screening and without Blocking (AL, KY, LA, MS) | | | UEPCO | UEPRF | 2.15 | 21.29 | 15.49 | 2.85 | 2.67 | | | | | | |
| | 2-Wire Coin 2-Way with Operator Screening (AL, KY) | | | UEPCO | UEPRE | 2.15 | 21.29 | 15.49 | 2.85 | 2.67 | | | | | | ł |
| | 2-Wire Coin 2-Way with Operator Screening (AL, RT) | | | 01100 | OLINE | 2.15 | 21.23 | 13.43 | 2.00 | 2.07 | | | | | | |
| | 900/976, 1+DDD (AL, KY, LA, MS) | | | UEPCO | UEPRA | 2.15 | 21.29 | 15.49 | 2.85 | 2.67 | | | | | | |
| | 2-Wire Coin 2-Way with Operator Screening and 011 Blocking (KY) | | | UEPCO | UEPKA | 2.15 | 21.29 | 15.49 | 2.85 | 2.67 | | | | | | |
| | 2-Wire Coin 2-Way with Operator Screening & Blocking: 900/976, 1+DDD, 011+, & Local (AL, KY, LA, MS) | | | UEPCO | UEPCD | 2.15 | 21.29 | 15.49 | 2.85 | 2.67 | | | | | | |
| | 2-Wire Coin Outward without Blocking and without Operator | | | | | | | | | | | | | | | |
| | Screening (KY, LA, MS) | | | UEPCO | UEPRN | 2.15 | 21.29 | 15.49 | 2.85 | 2.67 | | | | | | |
| | 2-Wire Coin Outward with Operator Screening and 011 Blocking (GA, KY, MS) | | | UEPCO | UEPRJ | 2.15 | 21.29 | 15.49 | 2.85 | 2.67 | | | | | | |
| | 2-Wire Coin Outward with Operator Screening and Blocking: 011, 900/976, 1+DDD (AL, KY, LA, MS) | | | UEPCO | UEPRH | 2.15 | 21.29 | 15.49 | 2.85 | 2.67 | | | | | | |
| | 2-Wire Coin Outward Operator Screening & Blocking: 900/976, | | | | | | | | | | | | | | | [|
| | 1+DDD, 011+, and Local (AL, KY, LA, MS) 2-Wire 2-Way Smartline with 900/976 (all states except LA) | | | UEPCO UEPCO | UEPCN UEPCK | 2.15 2.15 | 21.29 21.29 | 15.49 15.49 | 2.85 2.85 | 2.67 | | | | | | |
| | 2-Wire Coin Outward Smartline with 900/976 (all states except LA) | | | UEFCO | UEPCK | 2.15 | 21.29 | 15.49 | 2.00 | 2.07 | | | | | | <u> </u> |
| | LA) | | | UEPCO | UEPCR | 2.15 | 21.29 | 15.49 | 2.85 | 2.67 | | | | | | |
| ADDIT | IONAL UNE COIN PORT/LOOP (RC) | | | | | | | | | | | | | | | |
| NOND | UNE Coin Port/Loop Combo Usage (Flat Rate) ECURRING CHARGES - CURRENTLY COMBINED | | | UEPCO | URECU | 2.57 | 0.00 | 0.00 | 0.00 | 0.00 | | | | | | |
| NONK | 2-Wire Voice Grade Loop / Line Port Combination - Conversion - | | | | | | | | | | | | | | | ł |
| | Switch-as-is | | | UEPCO | USAC2 | | 0.10 | 0.10 | | | | | | | | |
| | 2-Wire Voice Grade Loop / Line Port Combination - Conversion - | | | | | | | | | | | | | | | |
| | Switch with change | | | UEPCO | USACC | | 0.10 | 0.10 | | | | | | | | |
| ADDIT | IONAL NRCs 2-Wire Voice Grade Loop/Line Port Combination - Subsequent | | | | | | | | | | | | | | | <u> </u> |
| | Activity | | | UEPCO | USAS2 | | 0.00 | 0.00 | | | | | | | | |
| | Unbundled Miscellaneous Rate Element, Tag Loop at End User | | | | | | | | | | | | | | | |
| | Premise | | | UEPCO | URETL | | 8.33 | 0.83 | | | | | | | | |
| | E VOICE LOOP/ 2WIRE VOICE GRADE IO TRANSPORT/ 2-WIRE ort/Loop Combination Rates | E LINE I | PORT (R | (ES) | | | | | | | | | | | | ł |
| | 2-Wire VG Loop/IO Tranport/Port Combo - Zone 1 | | | | | 14.90 | | | | | | | | | | |
| | 2-Wire VG Loop/IO Tranport/Port Combo - Zone 2 | | | | | 19.68 | | | | | | | | | | |
| | 2-Wire VG Loop/IO Tranport/Port Combo - Zone 3 | | | | | 35.45 | | | | | | | | | | |
| UNE L | oop Rates | | 1 | | | 40.07 | | | | | | | | | | ł |
| ├ | 2-Wire Voice Grade Loop (SL2) - Zone 1 2-Wire Voice Grade Loop (SL2) - Zone 2 | | 1 2 | UEPFR UEPFR | UECF2 UECF2 | 12.67 17.45 | | | ├ | | | | | | | <u> </u> |
| | 2-Wire Voice Grade Loop (SL2) - Zone 2 | | 3 | UEPFR | UECF2 | 33.22 | | | | | | | | | | |
| 2-Wire | Voice Grade Line Port Rates (Res) | | | | | | | | | | | | | | | |
| | 2-Wire voice unbundled port - residence | | | UEPFR | UEPRL | 2.23 | 128.96 | 64.11 | 61.92 | 9.97 | | | | | | L |
| ├──-┼─── | 2-Wire voice unbundled port with Caller ID - res 2-Wire voice unbundled port outgoing only - res | | $\left \right $ | UEPFR UEPFR | UEPRC UEPRO | 2.23 | 128.96 128.96 | 64.11 64.11 | 61.92 61.92 | 9.97 9.97 | | | | | | |
| ├ ── ├ ── | 2-Wire voice unbundled port outgoing only - res 2-Wire voice Grade unbundled Kentucky extended local dialing | | $\left \right $ | UEPFK | UEPKU | 2.23 | 128.96 | 04.11 | 01.92 | 9.97 | | | | | | ├ ──── |
| | parity port with Caller ID - res | <u> </u> | | UEPFR | UEPRM | 2.23 | 128.96 | 64.11 | 61.92 | 9.97 | | | | | | |
| | 2-Wire voice unbundles res, low usage line port with Caller ID (LUM) | | | UEPFR | UEPAP | 2.23 | 128.96 | 64.11 | 61.92 | 9.97 | | | | | | |
| | 2-Wire Voice Unbundled Kentucky Residence Dialing Plan without Caller ID | | | UEPFR | UEPWE | 2.23 | 128.96 | 64.11 | 61.92 | 9.97 | | | | | | |
| INTER | OFFICE TRANSPORT | | | | | | | | | | | | | | | |
| | Interoffice Transport - Dedicated - 2 Wire Voice Grade - Facility Termination | | | UEPFR | U1TV2 | 23.95 | 98.09 | 53.67 | 56.31 | 22.42 | | | | | | |
| | Interoffice Transport - Dedicated - 2 Wire Voice Grade - Per Mile or Fraction Mile | | | UEPFR | 1L5XX | 0.0095 | | | | | | | | | | |
| FEATU | IRES | | | | | | | | | | | | | | | |
| | All Features Offered | | | UEPFR | UEPVF | 0.00 | 0.00 | 0.00 | | | | | | | | \vdash |
| NONR | ECURRING CHARGES (NRCs) - CURRENTLY COMBINED | | | | 1 | | | | | | | L | 1 | 1 | 1 | L |

| JNBUNDLED | NETWORK ELEMENTS - Kentucky | | | | | | | | | | | | Attachment: | 2 Exh A | 1 | T |
|-----------|---|-------------|--------------|----------------|----------------|----------------|--------|-----------|--------------|----------|-------|---|-------------|-------------------------|---|---|
| ATEGORY | RATE ELEMENTS | Interi m | Zone | BCS | USOC | | | RATES(\$) | | | | Svc Order Submitted Manually per LSR | | Incremental Charge - | Incremental Charge - Manual Svc Order vs. Electronic- Disc 1st | Incremental Charge - Manual Svc Order vs. Electronic- Disc Add'l |
| | | | | | | | Nonrec | | Nonrecurring | | | | | 6 Rates(\$) | | |
| | | | | | | Rec | First | Add'l | First | Add'l | SOMEC | SOMAN | SOMAN | SOMAN | SOMAN | SOMAN |
| | 2-Wire Loop / Dedicated IO Transport / 2 Wire Line Port | | | | | | | | | | | | | | | |
| | Combination - Conversion - Switch-as-is | | | UEPFR | USAC2 | | 9.03 | 1.87 | | | | | | <u> </u> | | |
| | 2-Wire Loop / Dedicated IO Transport / 2 Wire Line Port Combination - Conversion - Switch-With-Change | | | UEPFR | USACC | | 9.03 | 1.87 | | | | | | | | |
| | Unbundled Miscellaneous Rate Element, Tag Designed Loop at | | | UEFFR | USACC | | 9.03 | 1.07 | | | | | | | | ł |
| | End User Premise | | | UEPFR | URETN | | 11.21 | 1.10 | | | | | | | | |
| 2-WIR | E VOICE LOOP/ 2WIRE VOICE GRADE IO TRANSPORT/ 2-WIRE | | PORT (E | | | | | | | | | | | | | 1 |
| | Port/Loop Combination Rates | | ΠÌ | , | 1 1 | | | | | | | | | 1 | | |
| | 2-Wire VG Loop/IO Tranport/Port Combo - Zone 1 | | | | | 14.90 | | | | | | | | | | |
| | 2-Wire VG Loop/IO Tranport/Port Combo - Zone 2 | | | | | 19.68 | | | | | | | | | | |
| | 2-Wire VG Loop/IO Tranport/Port Combo - Zone 3 | | | | | 35.45 | | | | | | | | <u> </u> | | |
| UNEL | oop Rates | | | | 115050 | 10.07 | | | | | | | | ─── | | |
| | 2-Wire Voice Grade Loop (SL2) - Zone 1 | | 1 | UEPFB | UECF2 | 12.67 17.45 | | | | | | | | ┥──── | | |
| | 2-Wire Voice Grade Loop (SL2) - Zone 2 2-Wire Voice Grade Loop (SL2) - Zone 3 | | 3 | UEPFB UEPFB | UECF2 UECF2 | 33.22 | | | | | | | | ─── | | ł |
| 2-Wire | Proce Grade Line Port (Bus) | | 5 | OLITE | 02012 | 55.22 | | | | | | | | | | 1 |
| | 2-Wire voice unbundled port without Caller ID - bus | | 1 | UEPFB | UEPBL | 2.23 | 128.96 | 64.11 | 61.92 | 9.97 | | | | 1 | | 1 |
| | 2-Wire voice unbundled port with Caller + E484 ID - bus | | | UEPFB | UEPBC | 2.23 | 128.96 | 64.11 | 61.92 | 9.97 | | | | | | 1 |
| | 2-Wire voice unbundled port outgoing only - bus | | | UEPFB | UEPBO | 2.23 | 128.96 | 64.11 | 61.92 | 9.97 | | | | 1 | | |
| | 2-Wire voice Grade unbundled Kentucky extended local dialing | | | | | | | | | | | | | | | |
| | parity port with Caller ID - bus | | | UEPFB | UEPBM | 2.23 | 128.96 | 64.11 | 61.92 | 9.97 | | | | | | |
| | 2-Wire voice unbundled incoming only port with Caller ID - Bus | | | UEPFB | UEPB1 | 2.23 | 128.96 | 64.11 | 61.92 | 9.97 | | | | | | |
| | 2-Wire Voice Unbundled Kentucky Business Dialing Plan | | | | | | | | | | | | | | | |
| | without Caller ID | | | UEPFB | UEPWF | 2.23 | 128.96 | 64.11 | 61.92 | 9.97 | | | | ─── | | |
| | OFFICE TRANSPORT Interoffice Transport - Dedicated - 2 Wire Voice Grade - Facility | | | | | | | | | | | | | ┥──── | | |
| | Termination | | | UEPFB | U1TV2 | 23.95 | 98.09 | 53.67 | 56.31 | 22.42 | | | | | | |
| | Interoffice Transport - Dedicated - 2 Wire Voice Grade - Per Mile | | | OLITE | 01172 | 23.33 | 30.03 | 55.07 | 50.51 | 22.42 | - | | | | | |
| | or Fraction Mile | | | UEPFB | 1L5XX | 0.0095 | | | | | | | | | | |
| FEATU | | | | _ | | | | | | | | | | | | |
| | All Features Offered | | | UEPFB | UEPVF | 0.00 | 0.00 | 0.00 | | | | | | 1 | | |
| NONR | ECURRING CHARGES (NRCs) - CURRENTLY COMBINED | | | | | | | | | | | | | | | |
| | 2-Wire Loop / Dedicated IO Transport / 2 Wire Line Port | | | | | | | | | | | | | | | |
| | Combination - Conversion - Switch-as-is | | | UEPFB | USAC2 | | 9.03 | 1.87 | | | | | | ─── | | |
| | 2-Wire Loop / Dedicated IO Transport / 2 Wire Line Port Combination - Conversion - Switch with change | | | UEPFB | USACC | | 9.03 | 1.87 | | | | | | | | |
| | Unbundled Miscellaneous Rate Element, Tag Designed Loop at | | | UEPFB | USACC | | 9.03 | 1.87 | | | | | | | | |
| | End User Premise | | | UEPFB | URETN | | 11.21 | 1.10 | | | | | | | | |
| 2-WIR | E VOICE LOOP/ 2WIRE VOICE GRADE IO TRANSPORT/ 2-WIRE | | PORT (F | | UNE IIN | | 11.21 | 1.10 | | | 1 | | | t | | 1 |
| | Port/Loop Combination Rates | | T T | , | 1 1 | | l | | | | | | | 1 | İ | 1 |
| | 2-Wire VG Loop/IO Tranport/Port Combo - Zone 1 | | | | <u> </u> | 14.90 | | | | | | | | | | |
| | 2-Wire VG Loop/IO Tranport/Port Combo - Zone 2 | | | | | 19.68 | | | | | | | | | | |
| | 2-Wire VG Loop/IO Tranport/Port Combo - Zone 3 | | \downarrow | |] | 35.45 | | | | | | | | <u> </u> | | |
| UNE L | oop Rates | | | 115255 | | 10.07 | | | | | | | | | | |
| | 2-Wire Voice Grade Loop (SL2) - Zone 1 | | 1 | UEPFP | UECF2 | 12.67 | | | | | | | | | | |
| | 2-Wire Voice Grade Loop (SL2) - Zone 2 2-Wire Voice Grade Loop (SL2) - Zone 3 | | 2 | UEPFP UEPFP | UECF2 UECF2 | 17.45 33.22 | | | | | | | | ─── | | <u> </u> |
| 2_11/: | Proice Grade Loop (SL2) - Zone 3 | | 3 | UEPFP | UEUFZ | 33.22 | | | | 1 | | | | <u> </u> | | <u> </u> |
| 2-1116 | , voice sidde Line i on nales (BUG - FDA) | | + + | | | | | | | <u> </u> | | | | t | | |
| | Line Side Unbundled Combination 2-Way PBX Trunk Port - Bus | | | UEPFP | UEPPC | 2.23 | 164.27 | 78.65 | 75.05 | 8.73 | | | | | | 1 |
| | Line Side Unbundled Outward PBX Trunk Port - Bus | | | UEPFP | UEPPO | 2.23 | 164.27 | 78.65 | 75.05 | 8.73 | | | | 1 | i | 1 |
| | Line Side Unbundled Incoming PBX Trunk Port - Bus | | | UEPFP | UEPP1 | 2.23 | 164.27 | 78.65 | 75.05 | 8.73 | | | | | | |
| | 2-Wire Voice Unbundled PBX LD Terminal Ports | | | UEPFP | UEPLD | 2.23 | 164.27 | 78.65 | 75.05 | 8.73 | | | | | | |
| | 2-Wire Voice Unbundled 2-Way Combination PBX Usage Port | | | UEPFP | UEPXA | 2.23 | 164.27 | 78.65 | 75.05 | 8.73 | | | | | | |
| | 2-Wire Voice Unbundled PBX Toll Terminal Hotel Ports | | | UEPFP | UEPXB | 2.23 | 164.27 | 78.65 | 75.05 | 8.73 | | | | Ļ | | ļ |
| | | | | | UEPXC | 2.23 | 164.27 | 78.65 | 75.05 | 8.73 | 1 | | | 1 | | 1 |
| | 2-Wire Voice Unbundled PBX LD DDD Terminals Port | | | UEPFP | | | | | | | | | | | | |
| | 2-Wire Voice Unbundled PBX LD DDD Terminals Port 2-Wire Voice Unbundled PBX LD Terminal Switchboard Port 2-Wire Voice Unbundled PBX LD Terminal Switchboard IDD | | | UEPFP | UEPXD | 2.23 | 164.27 | 78.65 | 75.05 | 8.73 | | | | <u> </u> | | |

| JNBUNDLED | NETWORK ELEMENTS - Kentucky | | | | | | | | | | | | Attachment: | 2 Exh A | | 1 |
|----------------|--|-------------|-----------------|--------|------------|--------|--------|-----------|--------------|------------|----------|---|-------------|-------------------------|----------|---|
| CATEGORY | RATE ELEMENTS | Interi m | Zone | BCS | USOC | | | RATES(\$) | | | | Svc Order Submitted Manually per LSR | | Incremental Charge - | Charge - | Incremental Charge - Manual Svo Order vs. Electronic- Disc Add'I |
| | | | | | | | Nonrec | urring | Nonrecurring | Disconnect | | | OSS | Rates(\$) | 1 | 1 |
| | | | | | | Rec | First | Add'l | First | Add'l | SOMEC | SOMAN | SOMAN | SOMAN | SOMAN | SOMAN |
| | 2-Wire Voice Unbundled 2-Way PBX Kentucky Room Area | | | | | | | | | | | | | | | |
| | Calling Port without LUD | | | UEPFP | UEPXF | 2.23 | 164.27 | 78.65 | 75.05 | 8.73 | | | | | | |
| | 2-Wire Voice Unbundled PBX Kentucky LUD Area Calling Port | | | UEPFP | UEPXG | 2.23 | 164.27 | 78.65 | 75.05 | 8.73 | | | | | | |
| | 2-Wire Voice Unbundled PBX Kentucky Premium Calling Port | | | UEPFP | UEPXH | 2.23 | 164.27 | 78.65 | 75.05 | 8.73 | | | | | | |
| | 2-Wire Voice Unbundled 2-Way Kentucky Area Calling Port | | | | | | | | | | | | | | | |
| | without LUD | | | UEPFP | UEPXJ | 2.23 | 164.27 | 78.65 | 75.05 | 8.73 | | | | | | |
| | 2-Wire Voice Unbundled 2-Way PBX Hotel/Hospital Economy | | | | | | | | | | | | | | | |
| | Administrative Calling Port | | | UEPFP | UEPXL | 2.23 | 164.27 | 78.65 | 75.05 | 8.73 | | | | | | |
| | 2-Wire Voice Unbundled 2-Way PBX Hotel/Hospital Economy | | | | | | | | | | | | | | | |
| | Room Calling Port | | | UEPFP | UEPXM | 2.23 | 164.27 | 78.65 | 75.05 | 8.73 | | | | | | |
| _ | 2-Wire Voice Unbundled 1-Way Outgoing PBX Hotel/Hospital | | I T | | ΙΤ | | | | I | | | | | | | |
| | Discount Room Calling Port | | $ \rightarrow $ | UEPFP | UEPXO | 2.23 | 164.27 | 78.65 | 75.05 | 8.73 | ļ | | | | | |
| | 2-Wire Voice Unbundled 1-Way Outgoing PBX Measured Port | | | UEPFP | UEPXS | 2.23 | 164.27 | 78.65 | 75.05 | 8.73 | | | | | | |
| INTER | OFFICE TRANSPORT | | | | | | | | | | | | | | | |
| | Interoffice Transport - Dedicated - 2 Wire Voice Grade - Facility | | | | | | | | == = = = = = | | | | | | | |
| | Termination | | | UEPFP | U1TV2 | 23.95 | 98.09 | 53.67 | 56.31 | 22.42 | | | | | | |
| | Interoffice Transport - Dedicated - 2 Wire Voice Grade - Per Mile | | | | 41 5307 | 0.0005 | | | | | | | | | | |
| EE A TI | or Fraction Mile | | | UEPFP | 1L5XX | 0.0095 | | | | | | | | | | |
| FEATU | All Features Offered | | | UEPFP | UEPVF | 0.00 | 0.00 | 0.00 | | | - | | | | | |
| NOND | ECURRING CHARGES (NRCs) - CURRENTLY COMBINED | | | UEPFP | UEPVF | 0.00 | 0.00 | 0.00 | | | - | | | | | |
| NUNK | 2-Wire Loop / Dedicated IO Transport / 2 Wire Line Port | | | | | | | | | | | | | | | |
| | Combination - Conversion - Switch-as-is | | | UEPFP | USAC2 | | 9.03 | 1.87 | | | | | | | | |
| | 2-Wire Loop / Dedicated IO Transport / 2 Wire Line Port | | | ULFIF | 03402 | | 9.03 | 1.07 | 1 | | 1 | | | | | |
| | Combination - Conversion - Switch with change | | | UEPFP | USACC | | 9.03 | 1.87 | | | | | | | | |
| | Unbundled Miscellaneous Rate Element, Tag Designed Loop at | | | OEIIII | 00/100 | | 0.00 | 1.07 | | | | | | | | |
| | End User Premise | | | UEPFP | URETN | | 11.21 | 1.10 | | | | | | | | |
| 2-WIR | E VOICE GRADE LOOP- BUS ONLY - WITH 2-WIRE DID TRUNK | PORT | | | | | | | | | | | | | | |
| | ort/Loop Combination Rates | | | | | | | | 1 | | | | | | | |
| | 2-Wire VG Loop/2-Wire DID Trunk Port Combo - UNE Zone 1 | | | | | 22.30 | | | | | | | | | | |
| | 2-Wire VG Loop/2-Wire DID Trunk Port Combo - UNE Zone 2 | | | | | 27.08 | | | | | | | | | | |
| | 2-Wire VG Loop/2-Wire DID Trunk Port Combo - UNE Zone 3 | | | | | 42.85 | | | | | | | | | | |
| UNE L | oop Rates | | | | | | | | 1 | | | | | | | |
| | 2-Wire Analog Voice Grade Loop - (SL2) - UNE Zone 1 | | 1 | UEPPX | UECD1 | 12.67 | | | | | | | | | | |
| | 2-Wire Analog Voice Grade Loop - (SL2) - UNE Zone 2 | | 2 | UEPPX | UECD1 | 17.45 | | | | | | | | | | |
| | 2-Wire Analog Voice Grade Loop - (SL2) - UNE Zone 3 | | 3 | UEPPX | UECD1 | 33.22 | | | | | | | | | | |
| UNE P | ort Rate | | | | | | | | | | | | | | | |
| | Exchange Ports - 2-Wire DID Port | | | UEPPX | UEPD1 | 9.63 | 336.11 | 27.75 | 132.37 | 9.31 | | | | | | |
| NONR | ECURRING CHARGES - CURRENTLY COMBINED | | + | | | | | | ļ | | | | | | | |
| | 2-Wire Voice Grade Loop / 2-Wire DID Trunk Port Conversion | | | LIEDDY | 110440 | | 7.0- | 1.07 | 1 | | | | | | | |
| ADDIT | with BellSouth Allowable Changes | | + | UEPPX | USA1C | | 7.85 | 1.87 | l | | | | 1 | | | |
| ADDIT | | | + | UEPPX | USAS1 | | 32.25 | 32.25 | <u> </u> | | | | | | | 1 |
| | 2-Wire DID Subsequent Activity - Add Trunks, Per Trunk Unbundled Miscellaneous Rate Element, Tag Designed Loop at | | + | UEPPX | USAST | | 32.25 | 32.25 | | | | | 1 | | | |
| | End User Premise | | | UEPPX | URETN | | 11.21 | 1.10 | 1 | | | | | | | |
| Toloph | none Number/Trunk Group Establisment Charges | | + | ULFFA | UNETIN | | 11.21 | 1.10 | <u> </u> | | <u> </u> | | l | | | + |
| reiepi | DID Trunk Termination (One Per Port) | | + + | UEPPX | NDT | 0.00 | 0.00 | 0.00 | | | 1 | | | | | 1 |
| | Additional DID Numbers for each Group of 20 DID Numbers | | + | UEPPX | ND1 | 0.00 | 0.00 | 0.00 | 1 | | 1 | | | | | 1 |
| | DID Numbers, Non- consecutive DID Numbers . Per Number | | | UEPPX | ND4 ND5 | 0.00 | 0.00 | 0.00 | | | 1 | | | | | 1 |
| | Reserve Non-Consecutive DID numbers | | | UEPPX | ND6 | 0.00 | 0.00 | 0.00 | <u> </u> | | | | | | | 1 |
| | Reserve DID Numbers | | | UEPPX | NDV | 0.00 | 0.00 | 0.00 | <u> </u> | | | | | | | 1 |
| 2-WIR | E ISDN DIGITAL GRADE LOOP WITH 2-WIRE ISDN DIGITAL LI | NE SIDI | EPORT | | 1 1 | 2.00 | 2.00 | 2.00 | 1 | i | 1 | | | İ | 1 | 1 |
| | ort/Loop Combination Rates | | | | 1 1 | | | | 1 | İ | 1 | | | İ | i | İ |
| | 2W ISDN Digital Grade Loop/2W ISDN Digital Line Side Port - | | | | | | | | İ | İ | 1 | | | İ | İ | İ |
| | UNE Zone 1 | | | | | 26.69 | | | | | | | | | | |
| | 2W ISDN Digital Grade Loop/2W ISDN Digital Line Side Port - | | | | | | | | İ | İ | 1 | | | İ | İ | İ |
| | UNE Zone 2 | | | | | 32.92 | | | | | | | | | | |
| | 2W ISDN Digital Grade Loop/2W ISDN Digital Line Side Port - | | | | l l | | | | | | | | | | | |
| | | | 1 | | | 51.21 | | | 1 | | 1 | | | 1 | 1 | 1 |

| UNBUNDLED | NETWORK ELEMENTS - Kentucky | | | | | | | | | | | | | Attachment: | 2 Fxh A | | 1 |
|---|---|----------|--------------|----------|------|--------|-------|--------|-----------|--------------|------------|-----------|-----------|-------------|-------------|-------------|-------------|
| 0.120.12122 | | | 1 | | | | | | | | | Svc Order | Svc Order | Incremental | Incremental | Incremental | Incremental |
| | | | | | | | | | | | | | | Charge - | Charge - | Charge - | Charge - |
| | | | | | | | | | | | | | | • | • | | |
| CATECODY | RATE ELEMENTS | Interi | 7 | BCS | | USOC | | | RATES(\$) | | | Elec | | Manual Svc | Manual Svc | Manual Svc | |
| CATEGORY | RATE ELEMENTS | m | Zone | BCS | | USOC | | | RATES(\$) | | | per LSR | per LSR | Order vs. | Order vs. | Order vs. | Order vs. |
| | | | | | | | | | | | | | | Electronic- | Electronic- | Electronic- | Electronic- |
| | | | | | | | | | | | | | | 1st | Add'l | Disc 1st | Disc Add'l |
| | | | | | | | | | | | | | | | | | |
| | | | | | | | | Nonrec | urring | Nonrecurring | Disconnect | | | OSS | Rates(\$) | | |
| | | | | | | | Rec | First | Add'l | First | Add'l | SOMEC | SOMAN | SOMAN | SOMAN | SOMAN | SOMAN |
| UNE L | .oop Rates | | | | | | | | | | | | | | | | |
| | 2-Wire ISDN Digital Grade Loop - UNE Zone 1 | | 1 | UEPPB UE | PPR | USL2X | 16.10 | | | | | | | | | | |
| | 5 | | | | | | | | | | | | | | | | |
| | 2-Wire ISDN Digital Grade Loop - UNE Zone 2 | | 2 | UEPPB UE | EPPR | USL2X | 22.33 | | | | | | | | | | |
| | 2-Wire ISDN Digital Grade Loop - UNE Zone 2 | | 3 | | PPR | USL2X | 40.63 | | | | | | | | | | |
| | Port Rate | | 5 | OLITE OL | | UULZA | 40.00 | | | | | | | | | | |
| UNE P | | | | | | UEPPR | 10.59 | 320.53 | 289.13 | 92.19 | 17.56 | | | | | | |
| | Exchange Port - 2-Wire ISDN Line Side Port | | | UEPPR | | | | | | | | | | | | | |
| | Exchange Port - 2-Wire ISDN Line Side Port | | | UEPPB | | UEPPB | 10.59 | 320.53 | 289.13 | 92.19 | 17.56 | | | | | | |
| NONR | ECURRING CHARGES - CURRENTLY COMBINED | | | | | | | | | | | | | | | | |
| | 2-Wire ISDN Digital Grade Loop / 2-Wire ISDN Line Side Port | | | | | | | | | | | | | | | | |
| | Combination - Conversion | | | UEPPB UE | PPR | USACB | 0.00 | 22.77 | 17.00 | | | | | | | | |
| ADDIT | IONAL NRCs | | | | | | | | | | | | | | | | |
| | Unbundled Miscellaneous Rate Element, Tag Designed Loop at | | | | | i | 1 | | | | | | | | | | |
| | End User Premise | | | UEPPB UE | PPR | URETN | | 11.21 | 1.10 | | | | | | | | |
| | Unbundled Miscellaneous Rate Element, Tag Loop at End User | | 1 | | | | | | | | | | | | İ | | i |
| | Premise | | 1 | UEPPB UE | PPR | URETL | | 8.33 | 0.83 | | | | | | | | |
| B-CUA | ANNEL USER PROFILE ACCESS: | | | JEN D 00 | | UNLIL | | 0.00 | 0.03 | | | | | | | | |
| B-CHA | | | | UEPPB UE | PPR | U1UCA | 0.00 | 0.00 | 0.00 | | | | | | | | |
| | CVS/CSD (DMS/5ESS) | | | | | | | | | | | | | | | | |
| | CVS (EWSD) | | | | PPR | U1UCB | 0.00 | 0.00 | 0.00 | | | | | | | | |
| | CSD | | | UEPPB UE | PPR | U1UCC | 0.00 | 0.00 | 0.00 | | | | | | | | |
| B-CHA | ANNEL AREA PLUS USER PROFILE ACCESS: (AL,KY,LA,MS SO | C,MS, & | : TN) | | | | | | | | | | | | | | |
| | CVS/CSD (DMS/5ESS) | | | | PPR | U1UCD | 0.00 | 0.00 | 0.00 | | | | | | | | |
| | CVS (EWSD) | | | UEPPB UE | PPR | U1UCE | 0.00 | 0.00 | 0.00 | | | | | | | | |
| | CSD | | | UEPPB UE | PPR | U1UCF | 0.00 | 0.00 | 0.00 | | | | | | | | |
| USER | TERMINAL PROFILE | | | | | | | | | | | | | | | | |
| | User Terminal Profile (EWSD only) | | | UEPPB UE | PPR | U1UMA | 0.00 | 0.00 | 0.00 | | | | | | | | |
| VERTI | CAL FEATURES | | | | | | | | | | | | | | | | |
| | All Vertical Features - One per Channel B User Profile | | | UEPPB UE | PPR | UEPVF | 0.00 | 0.00 | 0.00 | | | | | | | | |
| INTED | OFFICE CHANNEL MILEAGE | | | ULFFB UL | FER | ULF VI | 0.00 | 0.00 | 0.00 | | | | | | | | |
| INTER | | | | | | | | | | | | | | | | | |
| | Interoffice Channel mileage each, including first mile and | | | | | 14010 | 00.40 | 47.04 | 04 70 | 00.77 | 0.75 | | | | | | |
| | facilities termination | | | UEPPB UE | | M1GNC | 29.12 | 47.34 | 31.78 | 22.77 | 8.75 | | | | | | |
| | Interoffice Channel mileage each, additional mile | | | UEPPB UE | PPR | M1GNM | 0.01 | 0.00 | 0.00 | | | | | | | | |
| | CENTREX PORT/LOOP COMBINATIONS - COST BASED RATES | | | | | | | | | | | | | | | | |
| | CENTREX - 1AESS - (Valid in AL,FL,GA,KY,LA,MS,&TN only |) | | | | | | | | | | | | | | | |
| | e VG Loop/2-Wire Voice Grade Port (Centrex) Combo | | | | | | | | | | | | | | | | |
| UNE P | Port/Loop Combination Rates (Non-Design) | | | | | | | | | | | | | | | | |
| | 2-Wire VG Loop/2-Wire Voice Grade Port (Centrex) Port Combo - | | | | | | | | | | | | | | | | |
| | Non-Design | | 1 | | | | 11.79 | | | | | | | | | | |
| | 2-Wire VG Loop/2-Wire Voice Grade Port (Centrex)Port Combo - | | 1 | 1 | | | | | | | | 1 | | | 1 | | 1 |
| | Non-Design | | 1 | | | | 16.52 | | | | | | | | | | |
| | 2-Wire VG Loop/2-Wire Voice Grade Port (Centrex)Port Combo - | | 1 | | | | | | | | | | | | | | |
| | Non-Design | | 1 | | | | 32.74 | | | | | | | | | | |
| | | | | | | | 52.14 | | | | | | | | | | |
| UNE P | Port/Loop Combination Rates (Design) | | | | | | | | | | | | | | | | |
| | 2-Wire VG Loop/2-Wire Voice Grade Port (Centrex) Port Combo - | | | | | | | | | | | | | | | | |
| | Design | | | | | | 14.82 | | | | | | | | | | |
| | 2-Wire VG Loop/2-Wire Voice Grade Port (Centrex)Port Combo - | | | | | | | | | | | | | | | | |
| | Design | | | | | | 19.60 | | | | | | | | | | |
| | 2-Wire VG Loop/2-Wire Voice Grade Port (Centrex)Port Combo - | | | | Т | | | | | | | | | | | | |
| | Design | | | | | | 35.37 | | | | | | | | | | |
| UNE L | oop Rate | | | | | i | | | | | | | | | | | |
| | 2-Wire Voice Grade Loop (SL 1) - Zone 1 | | 1 | UEP91 | | UECS1 | 9.64 | | | | | 1 | | | 1 | | 1 |
| | 2-Wire Voice Grade Loop (SL 1) - Zone 2 | | 2 | UEP91 | | UECS1 | 14.37 | | | | | 1 | | | İ | | İ |
| | 2-Wire Voice Grade Loop (SL 1) - Zone 3 | | 3 | UEP91 | | UECS1 | 30.59 | | | | | | | | | | |
| <u> </u> | 2-Wire Voice Grade Loop (SL 2) - Zone 3 | <u> </u> | 1 | UEP91 | | UECS2 | 12.67 | | | | | | | | ł | | |
| ├ | 2-Wire Voice Grade Loop (SL 2) - Zone 1 | | 2 | UEP91 | | UECS2 | 17.45 | | | | | | | | | | |
| ┝───┤──── | | | | | | | | | | | | | | | | | |
| | 2-Wire Voice Grade Loop (SL 2) - Zone 3 | L | 3 | UEP91 | | UECS2 | 33.22 | | | | | | | | | | |
| UNE P | | L | 1 | | | | | | | | | | | | | | |
| All Sta | ates (Except North Carolina and Sout Carolina) | | | | | | | | | | | | | | | | |
| | 2-Wire Voice Grade Port (Centrex) Basic Local Area | | | UEP91 | | UEPYA | 2.15 | 21.29 | 15.49 | 2.85 | 2.67 | | | | | | |

| UNBUNDLED | NETWORK ELEMENTS - Kentucky | | | | | | | | | | | | Attachment: | 2 Exh A | | |
|-----------|---|-------------|------|----------------|----------------|--------|------------------|---------------|--------------|-------|-------|-----------|--|--|---|----------|
| CATEGORY | RATE ELEMENTS | Interi m | Zone | BCS | USOC | | | RATES(\$) | | | | Submitted | Incremental Charge - Manual Svc Order vs. Electronic- 1st | Incremental Charge - Manual Svc Order vs. Electronic- Add'l | Incremental Charge - Manual Svc Order vs. Electronic- Disc 1st | Charge - |
| | | | | | | | Nonrec | | Nonrecurring | | | | | Rates(\$) | | |
| | | | | | | Rec | First | Add'l | First | Add'l | SOMEC | SOMAN | SOMAN | SOMAN | SOMAN | SOMAN |
| | 2-Wire Voice Grade Port (Centrex 800 termination)Basic Local Area | | | UEP91 | UEPYB | 2.15 | 21.29 | 15.49 | 2.85 | 2.67 | | | | | | |
| | 2-Wire Voice Grade Port (Centrex with Caller ID)Note1 Basic Local Area | | | UEP91 | UEPYH | 2.15 | 21.29 | 15.49 | 2.85 | 2.67 | | | | | | |
| | 2-Wire Voice Grade Port (Centrex from diff Serving Wire Center) Note 2, 3 Basic Local Area | | | UEP91 | UEPYM | 2.15 | 21.29 | 15.49 | 2.85 | 2.67 | | | | | | |
| | 2-Wire Voice Grade Port, Diff Serving Wire Center - 800 Service | | | | 1 1 | | | | | | | | | | | |
| | Term - Basic Local Area 2-Wire Voice Grade Port terminated in on Megalink or equivalent | | | UEP91 | UEPYZ | 2.15 | 21.29 | 15.49 | 2.85 | 2.67 | | | | | | |
| | - Basic Local Area 2-Wire Voice Grade Port Terminated on 800 Service Term - | | | UEP91 | UEPY9 | 2.15 | 21.29 | 15.49 | 2.85 | 2.67 | | | | | | |
| | Basic Local Area Y, LA, MS, & TN Only | | | UEP91 | UEPY2 | 2.15 | 21.29 | 15.49 | 2.85 | 2.67 | | | | | | |
| AL, K | 2-Wire Voice Grade Port (Centrex) | | | UEP91 | UEPQA | 2.15 | 21.29 | 15.49 | 2.85 | 2.67 | | | | | | |
| | 2-Wire Voice Grade Port (Centrex) | | | UEP91 | UEPQB | 2.15 | 21.29 | 15.49 | 2.85 | 2.67 | | | | | | |
| | 2-Wire Voice Grade Port (Centrex with Caller ID)1 2-Wire Voice Grade Port (Centrex from diff Serving Wire | | | UEP91 | UEPQH | 2.15 | 21.29 | 15.49 | 2.85 | 2.67 | | | | | | |
| | Center)2,3 | | | UEP91 | UEPQM | 2.15 | 21.29 | 15.49 | 2.85 | 2.67 | | | | | | |
| | 2-Wire Voice Grade Port, Diff Serving Wire Center - 2,3 - 800 Service Term | | | UEP91 | UEPQZ | 2.15 | 21.29 | 15.49 | 2.85 | 2.67 | | | | | | |
| | 2-Wire Voice Grade Port terminated in on Megalink or equivalent | | | UEP91 | UEPQ9 | 2.15 | 21.29 | 15.49 | 2.85 | 2.67 | | | | | | |
| | 2-Wire Voice Grade Port Terminated on 800 Service Term | | | UEP91 | UEPQ2 | 2.15 | 21.29 | 15.49 | 2.85 | 2.67 | | | | | | |
| Local | Switching | | | | | | | | | | | | | | | |
| | Centrex Intercom Funtionality, per port | | | UEP91 | URECS | 0.8873 | | | | | | | | | | |
| Featu | All Standard Features Offered, per port | | | UEP91 | UEPVF | 0.00 | | | | | | | | | | |
| | All Standard Features Offered, per port | | | UEP91 UEP91 | UEPVF | 0.00 | 405.66 | | | | | | | | | |
| | All Centrex Control Features Offered, per port | | | UEP91 | UEPVC | 0.00 | 405.00 | | | | | | | | | |
| NARS | | | | OLI UI | OLI VO | 0.00 | | | | | | | | | | |
| | Unbundled Network Access Register - Combination | | | UEP91 | UARCX | 0.00 | 0.00 | 0.00 | 0.00 | 0.00 | | | | | | |
| | Unbundled Network Access Register - Indial | | | UEP91 | UAR1X | 0.00 | 0.00 | 0.00 | 0.00 | 0.00 | | | | | | |
| | Unbundled Network Access Register - Outdial | | | UEP91 | UAROX | 0.00 | 0.00 | 0.00 | 0.00 | 0.00 | | | | | | |
| | ellaneous Terminations | | | | | | | | | | | | | | | |
| 2-Wir | e Trunk Side | | | | | | | | | | | | | | | |
| Intere | Trunk Side Terminations, each | | | UEP91 | CENA6 | 10.51 | 92.18 | 15.82 | 52.16 | 5.30 | | | | | | |
| Intero | office Channel Mileage - 2-Wire | | | UEP91 | M1GBC | 29.11 | | | | | | | | | | |
| | Interoffice Channel Facilities Termination - Voice Grade Interoffice Channel mileage, per mile or fraction of mile | - | | UEP91 | MIGBC | 0.01 | | | | | | | | | | |
| Featu | re Activations (DS0) Centrex Loops on Channelized DS1 Servic | e | | ULF 91 | IVITGBIVI | 0.01 | | | | | | | | | | - |
| | nannel Bank Feature Activations | Č | | | 1 1 | | | | | | | | | | | |
| | Feature Activation on D-4 Channel Bank Centrex Loop Slot | | | UEP91 | 1PQWS | 0.62 | | | | | | | | | | |
| | Feature Activation on D-4 Channel Bank FX line Side Loop Slot | | | UEP91 | 1PQW6 | 0.62 | | | | | | | | | | |
| | Feature Activation on D-4 Channel Bank FX Trunk Side Loop Slot | | | UEP91 | 1PQW7 | 0.62 | | | | | | | | | | |
| | Feature Activation on D-4 Channel Bank Centrex Loop Slot - Different Wire Center | | | UEP91 | 1PQWP | 0.62 | | | | | | | | | | |
| | Feature Activation on D-4 Channel Bank Private Line Loop Slot | | | UEP91 | 1PQWV | 0.62 | | | | | | | | | | |
| | Feature Activation on D-4 Channel Bank Fivate Line Loop Slot Feature Activation on D-4 Channel Bank Tjie Line/Trunk Loop Slot | <u> </u> | | UEP91 | 1PQWQ | 0.62 | | | | | 1 | | | | | |
| <u> </u> | Feature Activation on D-4 Channel Bank WATS Loop Slot | | | UEP91 | 1PQWQ 1PQWA | 0.62 | | | | | + | | | | | ł |
| Non-F | Recurring Charges (NRC) Associated with UNE-P Centrex | | | OLI 31 | II QWA | 0.02 | | | | | | | | | | <u> </u> |
| | Conversion - Currently Combined Switch-As-Is with allowed | | | | 1 1 | | | | | | | | i | i | i | 1 |
| | changes, per port | | | UEP91 | USAC2 | | 0.102 | 0.102 | | | | | | | | <u> </u> |
| | Conversion of Existing Centrex Common Block | | ┨──┤ | UEP91 UEP91 | USACN M1ACS | 0.00 | 18.95 669.80 | 8.32 78.32 | 111.05 | 13.27 | | | | | | <u> </u> |
| <u> </u> | New Centrex Standard Common Block New Centrex Customized Common Block | | ──┤ | UEP91 UEP91 | M1ACS M1ACC | 0.00 | 669.80 669.80 | 78.32 | 111.05 | 13.27 | | | | | | ─── |
| | INEW CENTER CUSTOMIZED COMMON DIOCK | | L | UEF91 | MIACC | 0.00 | 009.80 | 10.32 | CU.111 | 13.27 | 1 | 1 | | | | L |

| UNBUNDLED N | ETWORK ELEMENTS - Kentucky | | | | | | | | | | | | Attachment: | 2 Exh A | | T |
|-------------|---|-------------|------|----------------|----------------|--------|--------|-----------|--------------|------------|-------|---|--|-------------------------|---|----------|
| CATEGORY | RATE ELEMENTS | Interi m | Zone | BCS | USOC | | | RATES(\$) | | | | Svc Order Submitted Manually per LSR | Incremental Charge - Manual Svc Order vs. Electronic- 1st | Incremental Charge - | Incremental Charge - Manual Svc Order vs. Electronic- Disc 1st | Charge - |
| | | | | | | | Nonrec | urring | Nonrecurring | Disconnect | | | OSS | Rates(\$) | | 1 |
| | | | | | | Rec | First | Add'l | First | Add'l | SOMEC | SOMAN | SOMAN | SOMAN | SOMAN | SOMAN |
| | Secondary Block, per Block | | | UEP91 | M2CC1 | 0.00 | 78.32 | 78.32 | 13.27 | 13.27 | | | | | | |
| | NAR Establishment Charge, Per Occasion | | | UEP91 | URECA | 0.00 | 72.75 | | | | | | | | | 1 |
| | onal Non-Recurring Charges (NRC) | | | | | | | | | | | | | | | |
| | Unbundled Miscellaneous Rate Element, Tag Loop at End Use | | | | | | | | | | | | | | | |
| | Premise | | | UEP91 | URETL | | 8.33 | 0.83 | | | | | | | | |
| | Unbundled Miscellaneous Rate Element, Tag Design Loop at | | | | | | | | | | | | | | | |
| | End Use Premise | | | UEP91 | URETN | | 11.21 | 1.10 | | | | | | | | |
| | CENTREX - 5ESS (Valid in All States) | | | | | | | | | | | | | | | |
| | VG Loop/2-Wire Voice Grade Port (Centrex) Combo | | | | | | | | | | | | | | | |
| | ort/Loop Combination Rates (Non-Design) 2-Wire VG Loop/2-Wire Voice Grade Port (Centrex) Port Combo - | | | | | | | | | | | | | | | |
| | 2-wire vG Loop/2-wire voice Grade Port (Centrex) Port Combo - Non-Design | 1 | | | | 11.79 | | | | | | | | | | |
| | 2-Wire VG Loop/2-Wire Voice Grade Port (Centrex)Port Combo - | | | | + | 11.75 | | | | | | | | | | |
| | Non-Design | | | | | 16.52 | | | | | | | | | | |
| | 2-Wire VG Loop/2-Wire Voice Grade Port (Centrex)Port Combo - | <u> </u> | | | | 10.32 | | | | | | | | | | |
| 1 | Non-Design | | | | | 32.74 | | | | | | | | | | |
| UNE P | ort/Loop Combination Rates (Design) | 1 | | | 1 1 | 02+ | | | | | | | 1 | 1 | 1 | 1 |
| | 2-Wire VG Loop/2-Wire Voice Grade Port (Centrex) Port Combo - | | | | 1 | | | | | | | | | | | |
| | Design | | | | | 14.82 | | | | | | | | | | |
| | 2-Wire VG Loop/2-Wire Voice Grade Port (Centrex)Port Combo - | | | | | | | | | | | | | | | |
| | Design | | | | | 19.60 | | | | | | | | | | |
| | 2-Wire VG Loop/2-Wire Voice Grade Port (Centrex)Port Combo - | | | | | | | | | | | | | | | |
| | Design | | | | | 35.37 | | | | | | | | | | |
| UNE Lo | pop Rate | | | | | | | | | | | | | | | |
| | 2-Wire Voice Grade Loop (SL 1) - Zone 1 | | 1 | UEP95 | UECS1 | 9.64 | | | | | | | | | | |
| | 2-Wire Voice Grade Loop (SL 1) - Zone 2 | | 2 | UEP95 | UECS1 | 14.37 | | | | | | | | | | |
| | 2-Wire Voice Grade Loop (SL 1) - Zone 3 | | 3 | UEP95 | UECS1 | 30.59 | | | | | | | | | | |
| | 2-Wire Voice Grade Loop (SL 2) - Zone 1 | | 1 | UEP95 | UECS2 | 12.67 | | | | | | | | | | |
| | 2-Wire Voice Grade Loop (SL 2) - Zone 2 | | 2 | UEP95 | UECS2 | 17.45 | | | | | | | | | | |
| | 2-Wire Voice Grade Loop (SL 2) - Zone 3 | | 3 | UEP95 | UECS2 | 33.22 | | | | | | | | | | |
| All Stat | ort Rate | | | | | | | | | | | | | | | |
| | 2-Wire Voice Grade Port (Centrex) Basic Local Area | | | UEP95 | UEPYA | 2.15 | 21.29 | 15.49 | 2.85 | 2.67 | | | | | | |
| | 2-Wire Voice Grade Port (Centrex) Basic Local Area 2-Wire Voice Grade Port (Centrex 800 termination) | | | UEP95 UEP95 | UEPYA | 2.15 | 21.29 | 15.49 | 2.85 | 2.67 | | | | | | |
| | 2-Wire Voice Grade Port (Centrex with Caller ID)1Basic Local | | | ULF 95 | ULFID | 2.15 | 21.25 | 13.49 | 2.03 | 2.07 | | | | | | |
| | Area | | | UEP95 | UEPYH | 2.15 | 21.29 | 15.49 | 2.85 | 2.67 | | | | | | |
| | 2-Wire Voice Grade Port (Centrex from diff Serving Wire | | | OEI 50 | 0EI III | 2.10 | 21.20 | 10.40 | 2.00 | 2.07 | | | | | | |
| | Center)2,3 Basic Local Area | | | UEP95 | UEPYM | 2.15 | 21.29 | 15.49 | 2.85 | 2.67 | | | | | | |
| | 2-Wire Voice Grade Port, Diff Serving Wire Center 2,3 - 800 | | | | | | | | | | | | | | | |
| | Service Term - Basic Local Area | | | UEP95 | UEPYZ | 2.15 | 21.29 | 15.49 | 2.85 | 2.67 | | | | | | |
| | 2-Wire Voice Grade Port terminated in on Megalink or equivalent | | | | | | Ì | | | | | | | | | |
| | - Basic Local Area | | | UEP95 | UEPY9 | 2.15 | 21.29 | 15.49 | 2.85 | 2.67 | | | | | | |
| | 2-Wire Voice Grade Port Terminated on 800 Service Term - | | | | | | | | | | | | | | | |
| | Basic Local Area | | | UEP95 | UEPY2 | 2.15 | 21.29 | 15.49 | 2.85 | 2.67 | | | | | | |
| | , LA, MS, SC, & TN Only | | | | | | | | | | | | | | | |
| | 2-Wire Voice Grade Port (Centrex) | | | UEP95 | UEPQA | 2.15 | 21.29 | 15.49 | 2.85 | 2.67 | | | | | | |
| | 2-Wire Voice Grade Port (Centrex 800 termination) | | | UEP95 | UEPQB | 2.15 | 21.29 | 15.49 | 2.85 | 2.67 | | | | | | |
| | 2-Wire Voice Grade Port (Centrex with Caller ID)1 | | | UEP95 | UEPQH | 2.15 | 21.29 | 15.49 | 2.85 | 2.67 | | | | | | |
| | 2-Wire Voice Grade Port (Centrex from diff Serving Wire | | | | | 0.45 | 01.00 | 15 10 | 0.0- | 0.67 | | | | | | |
| | Center)2,3 | ļ | | UEP95 | UEPQM | 2.15 | 21.29 | 15.49 | 2.85 | 2.67 | | | | | | |
| | 2-Wire Voice Grade Port, Diff Serving Wire Center - 800 Service | | | UEP95 | UEPQZ | 2.15 | 21.29 | 15.49 | 2.85 | 2.67 | | | | | | |
| | Term 2,3 | | ┥ ┥ | UEP95 | UEPQZ | 2.15 | 21.29 | 15.49 | 2.85 | 2.67 | | | | | | |
| 1 | 2-Wire Voice Grade Port terminated in on Megalink or equivalent | | | UEP95 | UEPQ9 | 2.15 | 21.29 | 15.49 | 2.85 | 2.67 | | | | | | |
| | | 1 | ┥ ┥ | UEP95 UEP95 | UEPQ9 UEPQ2 | 2.15 | 21.29 | 15.49 | 2.85 | 2.67 | | | | | | 1 |
| | | | | | | | | | | | | | | | | 1 |
| | 2-Wire Voice Grade Port Terminated on 800 Service Term | | | UEP95 | ULI QZ | 2.15 | 21.29 | 13.43 | 2.00 | 2.07 | | | | | | |
| | 2-Wire Voice Grade Port Terminated on 800 Service Term witching | | | | | | 21.23 | 13.43 | 2.03 | 2.01 | | | | | | |
| | 2-Wire Voice Grade Port Terminated on 800 Service Term witching Centrex Intercom Funtionality, per port | | | UEP95 | URECS | 0.8873 | 21.23 | 10.40 | 2.00 | 2.07 | | | | | | |

| UNBUNDLED | NETWORK ELEMENTS - Kentucky | | | | | | | | | | | | Attachment: | 2 Exh A | | |
|-----------|--|-------------|------|----------------|----------------|----------------|-----------------|----------------|------------------|----------------|-------|-----------|-------------|-------------------------|---|---|
| CATEGORY | RATE ELEMENTS | Interi m | Zone | BCS | USOC | | | RATES(\$) | | | | Submitted | Incremental | Incremental Charge - | Incremental Charge - Manual Svc Order vs. Electronic- Disc 1st | Incremental Charge - Manual Svc Order vs. Electronic- Disc Add'l |
| | | | | | | | Nonrec | | Nonrecurring | | | I | | Rates(\$) | | L |
| | | | | LIEDOC | | Rec | First | Add'l | First | Add'l | SOMEC | SOMAN | SOMAN | SOMAN | SOMAN | SOMAN |
| | All Select Features Offered, per port All Centrex Control Features Offered, per port | | + | UEP95 UEP95 | UEPVS UEPVC | 0.00 | 405.66 | | | | | | | | | |
| NARS | All Centrex Control Peatures Offered, per port | | | UEF95 | UEPVC | 0.00 | | | | | | | | | | |
| NARS | Unbundled Network Access Register - Combination | | | UEP95 | UARCX | 0.00 | 0.00 | 0.00 | 0.00 | 0.00 | | | | | | |
| | Unbundled Network Access Register - Indial | | | UEP95 | UAR1X | 0.00 | 0.00 | 0.00 | 0.00 | 0.00 | | | | | | |
| | Unbundled Network Access Register - Outdial | | | UEP95 | UAROX | 0.00 | 0.00 | 0.00 | 0.00 | 0.00 | | | | | | |
| Miscel | laneous Terminations | | | | | | | | | | | | | | | |
| 2-Wire | Trunk Side | | | | | | | | | | | | | | | |
| | Trunk Side Terminations, each | | | UEP95 | CEND6 | 10.51 | 92.18 | 15.82 | 52.16 | 5.30 | | | | | | Ļ |
| 4-Wire | Digital (1.544 Megabits) | - | | LIEDOS | MILIEA | 74 77 | 101.00 | 77 74 | 00.00 | 0.00 | | | | | | |
| | DS1 Circuit Terminations, each DS0 Channels Activated, each | | | UEP95 UEP95 | M1HD1 M1HDO | 74.77 | 164.86 15.09 | 77.74 | 60.69 | 3.86 | | | | | | <u> </u> |
| Interet | fice Channel Mileage - 2-Wire | | + + | UEF90 | | 0.00 | 15.09 | | ├ | | | | | | | ł |
| intero | Interoffice Channel Facilities Termination | 1 | + + | UEP95 | M1GBC | 29.11 | | | | | | | | | | |
| | Interoffice Channel mileage, per mile or fraction of mile | | | UEP95 | MIGBM | 0.01 | | | | | | | | | | |
| Featur | e Activations (DS0) Centrex Loops on Channelized DS1 Service | ce | | | | | | | | | | | | | | |
| D4 Ch | annel Bank Feature Activations | | | | | | | | | | | | | | | |
| | Feature Activation on D-4 Channel Bank Centrex Loop Slot | | | UEP95 | 1PQWS | 0.62 | | | | | | | | | | |
| | Feature Activation on D-4 Channel Bank FX line Side Loop Slot | | | UEP95 | 1PQW6 | 0.62 | | | | | | | | | | |
| | Feature Activation on D-4 Channel Bank FX Trunk Side Loop Slot | | | UEP95 | 1PQW7 | 0.62 | | | | | | | | | | |
| | Feature Activation on D-4 Channel Bank Centrex Loop Slot - Different Wire Center | | | UEP95 | 1PQWP | 0.62 | | | | | | | | | | |
| | Feature Activation on D-4 Channel Bank Private Line Loop Slot Feature Activation on D-4 Channel Bank Tjie Line/Trunk Loop | | | UEP95 | 1PQWV | 0.62 | | | | | | | | | | |
| | Slot | | | UEP95 | 1PQWQ | 0.62 | | | | | | | | | | 1 |
| | Feature Activation on D-4 Channel Bank WATS Loop Slot | | | UEP95 | 1PQWA | 0.62 | | | | | | | | | | |
| Non-R | ecurring Charges (NRC) Associated with UNE-P Centrex | | | | | | | | | | | | | | | |
| | NRC Conversion Currently Combined Switch-As-Is with allowed | | | | | | | | | | | | | | | |
| | changes, per port | | | UEP95 | USAC2 | | 0.102 | 0.102 | | | | | | | | |
| | Conversion of Existing Centrex Common Block, each | - | | UEP95 | USACN | | 18.95 | 8.32 | | 10.07 | | | | | | |
| | New Centrex Standard Common Block New Centrex Customized Common Block | | | UEP95 UEP95 | M1ACS M1ACC | 0.00 | 669.80 | 78.32 78.32 | 111.05 111.05 | 13.27 13.27 | | | | | | |
| | NAR Establishment Charge, Per Occasion | | | UEP95 | URECA | 0.00 | 669.80 72.75 | 78.32 | 111.05 | 13.27 | | | | | | |
| Additi | onal Non-Recurring Charges (NRC) | | | 011 35 | UNLOA | 0.00 | 12.15 | | | | | | | | | t |
| Addition | Unbundled Miscellaneous Rate Element, Tag Loop at End Use | | | UEP95 | URETL | | 8.33 | 0.83 | | | | | | | | |
| | Premise Unbundled Miscellaneous Rate Element, Tag Design Loop at End Use Premise | | | UEP95 | URETN | | 11.21 | 1.10 | | | | | | | | |
| | CENTREX - DMS100 (Valid in All States) | | + + | UEF90 | UKETIN | | 11.21 | 1.10 | | | | | | | | ł |
| | VG Loop/2-Wire Voice Grade Port (Centrex) Combo | 1 | 1 1 | | | | | | ├ | | | | | | | <u> </u> |
| | ort/Loop Combination Rates (Non-Design) | 1 | + + | | 1 | | | | | | | | | | | |
| | 2-Wire VG Loop/2-Wire Voice Grade Port (Centrex) Port Combo Non-Design | - | | | | 11.79 | | | | | | | | | | |
| | 2-Wire VG Loop/2-Wire Voice Grade Port (Centrex)Port Combo - Non-Design | | | | | 16.52 | | | | | | | | | | |
| | 2-Wire VG Loop/2-Wire Voice Grade Port (Centrex)Port Combo - Non-Design | | | | | 32.74 | | | | | | | | | | |
| UNE P | ort/Loop Combination Rates (Design) 2-Wire VG Loop/2-Wire Voice Grade Port (Centrex) Port Combo | | + | | | | | | | | | | | | | |
| | Design 2-Wire VG Loop/2-Wire Voice Grade Port (Centrex)Port Combo - Design | | | | | 14.82 | | | | | | | | | | |
| | Design 2-Wire VG Loop/2-Wire Voice Grade Port (Centrex)Port Combo - Design | | | | | 19.60 35.37 | | | | | | | | | | |
| | oop Rate | 1 | + + | | | 55.57 | | | | | | | | | | |
| | 2-Wire Voice Grade Loop (SL 1) - Zone 1 | 1 | 1 | UEP9D | UECS1 | 9.64 | | | + | | | | 1 | 1 | | i |

| | ETWORK ELEMENTS - Kentucky | | | | | | | | | | | | Attachment: | 2 Exh A | | |
|------------------|---|-------------|------|----------------|-------|--------------|--------|-------|--------------|-------|---|-----------|--|--|---|---------------|
| CATEGORY | RATE ELEMENTS | Interi m | Zone | BCS | USOC | RATES(\$) | | | | | Svc Order Submitted Elec per LSR | Svc Order | Incremental Charge - Manual Svc Order vs. Electronic- 1st | Incremental Charge - Manual Svc Order vs. Electronic- Add'I | Incremental Charge - Manual Svc Order vs. Electronic- Disc 1st | Charge - |
| | | | | | | | Nonrec | | Nonrecurring | | | - | | Rates(\$) | - | |
| <u>├──</u> ┤───′ | 2-Wire Voice Grade Loop (SL 1) - Zone 2 | | 2 | UEP9D | UECS1 | Rec 14.37 | First | Add'l | First | Add'l | SOMEC | SOMAN | SOMAN | SOMAN | SOMAN | SOMAN |
| <u>├───</u> / | 2-Wire Voice Grade Loop (SL 1) - Zone 2 2-Wire Voice Grade Loop (SL 1) - Zone 3 | | 2 | UEP9D UEP9D | UECS1 | 30.59 | | | | | | | | | | ┟────┦ |
| ├── ┤──┦ | 2-Wire Voice Grade Loop (SL 2) - Zone 1 | | 1 | UEP9D | UECS2 | 12.67 | | | | | | | | | | ├ ───┦ |
| | 2-Wire Voice Grade Loop (SL 2) - Zone 2 | | 2 | UEP9D | UECS2 | 17.45 | | | | | | | | | | |
| | 2-Wire Voice Grade Loop (SL 2) - Zone 3 | | 3 | UEP9D | UECS2 | 33.22 | | | | | | | | | | |
| UNE Po | | | | | | | | | | | | | | | | ļļ |
| ALL ST | 2-Wire Voice Grade Port (Centrex) Basic Local Area | | + + | UEP9D | UEPYA | 2.15 | 21.29 | 15.49 | 2.85 | 2.67 | | | | | | ┟────┦ |
| | 2-Wire Voice Grade Port (Centrex) Basic Local Area 2-Wire Voice Grade Port (Centrex 800 termination)Basic Local Area | | | UEP9D | UEPYB | 2.15 | 21.29 | 15.49 | 2.85 | 2.67 | | | | | | |
| | 2-Wire Voice Grade Port (Centrex / EBS-PSET)3Basic Local Area | | | UEP9D | UEPYC | 2.15 | 21.23 | 15.49 | 2.85 | 2.67 | | | | | | |
| | 2-Wire Voice Grade Port (Centrex / EBS-M5009)3Basic Local Area | | | UEP9D | UEPYD | 2.15 | 21.23 | 15.49 | 2.85 | 2.67 | | | | | | |
| | 2-Wire Voice Grade Port (Centrex / EBS-M5209))3 Basic Local Area | | | UEP9D | UEPYE | 2.15 | 21.29 | 15.49 | 2.85 | 2.67 | | | | | | |
| | 2-Wire Voice Grade Port (Centrex / EBS-M5112))3 Basic Local Area | | | UEP9D | UEPYF | 2.15 | 21.29 | 15.49 | 2.85 | 2.67 | | | | | | |
| | 2-Wire Voice Grade Port (Centrex / EBS-M5312))3Basic Local Area | | | UEP9D | UEPYG | 2.15 | 21.29 | 15.49 | 2.85 | 2.67 | | | | | | |
| | 2-Wire Voice Grade Port (Centrex / EBS-M5008))3 Basic Local Area | | | UEP9D | UEPYT | 2.15 | 21.29 | 15.49 | 2.85 | 2.67 | | | | | | |
| | 2-Wire Voice Grade Port (Centrex / EBS-M5208))3 Basic Local Area | | | UEP9D | UEPYU | 2.15 | 21.29 | 15.49 | 2.85 | 2.67 | | | | | | |
| | 2-Wire Voice Grade Port (Centrex / EBS-M5216))3 Basic Local Area | | | UEP9D | UEPYV | 2.15 | 21.29 | 15.49 | 2.85 | 2.67 | | | | | | |
| | 2-Wire Voice Grade Port (Centrex / EBS-M5316))3 Basic Local Area | | | UEP9D | UEPY3 | 2.15 | 21.29 | 15.49 | 2.85 | 2.67 | | | | | | |
| | 2-Wire Voice Grade Port (Centrex with Caller ID) Basic Local Area | | | UEP9D | UEPYH | 2.15 | 21.29 | 15.49 | 2.85 | 2.67 | | | | | | |
| | 2-Wire Voice Grade Port (Centrex/Caller ID/Msg Wtg Lamp Indication))4 Basic Local Area | | | UEP9D | UEPYW | 2.15 | 21.29 | 15.49 | 2.85 | 2.67 | | | | | | |
| | 2-Wire Voice Grade Port (Centrex/Msg Wtg Lamp Indication))4 | | | UEP9D | UEPYJ | 2.15 | 21.29 | 15.49 | 2.85 | 2.67 | | | | | | |
| | Basic Local Area 2-Wire Voice Grade Port (Centrex from diff Serving Wire Center) | | | UEP9D | | 2.15 | 21.29 | 15.49 | 2.85 | 2.67 | | | | | | |
| | 2,3-Basic Local Area 2-Wire Voice Grade Port (Centrex/differ SWC /EBS-PSET)2,3,4 Basic Local Area | | | UEP9D | UEPYM | 2.15 | 21.29 | 15.49 | 2.85 | 2.67 | | | | | | |
| | 2-Wire Voice Grade Port (Centrex/differ SWC /EBS-M5009)2,3,4 Basic Local Area | | | UEP9D | UEPYP | 2.15 | 21.29 | 15.49 | 2.85 | 2.67 | | | | | | |
| | 2-Wire Voice Grade Port (Centrex/differ SWC /EBS-5209)2,3,4 Basic Local Area | | | UEP9D | UEPYQ | 2.15 | 21.29 | 15.49 | 2.85 | 2.67 | | | | | | |
| | 2-Wire Voice Grade Port (Centrex/differ SWC /EBS-M5112)2,3,4 Basic Local Area | | | UEP9D | UEPYR | 2.15 | 21.29 | 15.49 | 2.85 | 2.67 | | | | | | |
| | 2-Wire Voice Grade Port (Centrex/differ SWC /EBS-M5312)2,3,4 Basic Local Area | | | UEP9D | UEPYS | 2.15 | 21.29 | 15.49 | 2.85 | 2.67 | | | | | | |
| | 2-Wire Voice Grade Port (Centrex/differ SWC /EBS-M5008)2,3,4 Basic Local Area | | | UEP9D | UEPY4 | 2.15 | 21.29 | 15.49 | 2.85 | 2.67 | | | | | | |
| | 2-Wire Voice Grade Port (Centrex/differ SWC /EBS-M5208)2, 3 Basic Local Area | | | UEP9D | UEPY5 | 2.15 | 21.29 | 15.49 | 2.85 | 2.67 | | | | | | |
| | 2-Wire Voice Grade Port (Centrex/differ SWC /EBS-M5216)2,3,4 Basic Local Area | | | UEP9D | UEPY6 | 2.15 | 21.23 | 15.49 | 2.85 | 2.67 | | | | | | |
| | 2-Wire Voice Grade Port (Centrex/differ SWC /EBS-M5316)2,3,4 Basic Local Area | | | UEP9D | UEPY7 | 2.15 | 21.23 | 15.49 | 2.85 | 2.67 | | | | | | |
| | 2-Wire Voice Grade Port, Diff Serving Wire Center - 800 Service Term 2,3 | | | UEP9D | UEPYZ | 2.15 | 21.29 | 15.49 | 2.85 | 2.67 | | | | | | |
| | 2-Wire Voice Grade Port terminated in on Megalink or equivalent Basic Local Area | | | UEP9D | UEPY9 | 2.15 | 21.29 | 15.49 | 2.85 | 2.67 | | | | | | |

| UNBUNDLED I | ETWORK ELEMENTS - Kentucky | | | | | | | | | | | | Attachment: | 2 Exh A | | 1 |
|-------------|--|-------------|---------------------------|----------------|----------------|--------------|----------------|----------------|--------------|-------|-------|---|-------------|-------------------------|----------|---|
| CATEGORY | RATE ELEMENTS | Interi m | Zone | BCS | USOC | RATES(\$) | | | | | | Svc Order Submitted Manually per LSR | | Incremental Charge - | Charge - | Incremental Charge - Manual Svc Order vs. Electronic- Disc Add'I |
| | | | | | | | Nonrec | | Nonrecurring | | | | | Rates(\$) | • | |
| | | | | | | Rec | First | Add'l | First | Add'l | SOMEC | SOMAN | SOMAN | SOMAN | SOMAN | SOMAN |
| | 2-Wire Voice Grade Port Terminated on 800 Service Term Basic | | | | | o / = | | | | | | | | | | |
| | | | | UEP9D | UEPY2 | 2.15 | 21.29 | 15.49 | 2.85 | 2.67 | | | | | | ─── |
| AL, KT | , LA, MS, SC, & TN Only 2-Wire Voice Grade Port (Centrex) | | | UEP9D | UEPQA | 2.15 | 21.29 | 15.49 | 2.85 | 2.67 | | | | | | ─── |
| | 2-Wire Voice Grade Port (Centrex) | | | UEP9D | UEPQB | 2.15 | 21.29 | 15.49 | 2.85 | 2.67 | | | | | | |
| | 2-Wire Voice Grade Port (Centrex / EBS-PSET)4 | | | UEP9D | UEPQC | 2.15 | 21.29 | 15.49 | 2.85 | 2.67 | | | | | | |
| | 2-Wire Voice Grade Port (Centrex / EBS-M5009)4 | | | UEP9D | UEPQD | 2.15 | 21.29 | 15.49 | 2.85 | 2.67 | | | | | | |
| | 2-Wire Voice Grade Port (Centrex / EBS-M5209)4 | | | UEP9D | UEPQE | 2.15 | 21.29 | 15.49 | 2.85 | 2.67 | | | | | | |
| | 2-Wire Voice Grade Port (Centrex / EBS-M5112)4 2-Wire Voice Grade Port (Centrex / EBS-M5312)4 | | | UEP9D UEP9D | UEPQF UEPQG | 2.15 2.15 | 21.29 21.29 | 15.49 15.49 | 2.85 2.85 | 2.67 | | | | | | |
| | 2-Wire Voice Grade Port (Centrex / EBS-M5512)4 2-Wire Voice Grade Port (Centrex / EBS-M5008)4 | | | UEP9D | UEPQG | 2.15 | 21.29 | 15.49 | 2.85 | 2.67 | | | | | | |
| | 2-Wire Voice Grade Port (Centrex / EBS-M5000)4 | | 1 1 | UEP9D | UEPQU | 2.15 | 21.29 | 15.49 | 2.85 | 2.67 | | | | | | 1 |
| | 2-Wire Voice Grade Port (Centrex / EBS-M5216)4 | | | UEP9D | UEPQV | 2.15 | 21.29 | 15.49 | 2.85 | 2.67 | | | | | | 1 |
| | 2-Wire Voice Grade Port (Centrex / EBS-M5316)4 | | | UEP9D | UEPQ3 | 2.15 | 21.29 | 15.49 | 2.85 | 2.67 | | | | | | |
| | 2-Wire Voice Grade Port (Centrex with Caller ID) | | | UEP9D | UEPQH | 2.15 | 21.29 | 15.49 | 2.85 | 2.67 | | | | | | <u> </u> |
| | 2-Wire Voice Grade Port (Centrex/Caller ID/Msg Wtg Lamp Indication)4 | | | UEP9D | UEPQW | 2.15 | 21.29 | 15.49 | 2.85 | 2.67 | | | | | | |
| | 2-Wire Voice Grade Port (Centrex/Msg Wtg Lamp Indication)4 | | | UEP9D | UEPQV | 2.15 | 21.29 | 15.49 | 2.85 | 2.67 | | | | | | |
| | 2-Wire Voice Grade Port (Centrex/Nisg Wig Lanp Indication)+ | | | OLI 3D | OLI QJ | 2.15 | 21.23 | 10.45 | 2.00 | 2.07 | | | | | | |
| | 2,3 | | | UEP9D | UEPQM | 2.15 | 21.29 | 15.49 | 2.85 | 2.67 | | | | | | <u> </u> |
| | 2-Wire Voice Grade Port (Centrex/differ SWC /EBS-PSET)2,3,4 | | | UEP9D | UEPQO | 2.15 | 21.29 | 15.49 | 2.85 | 2.67 | | | | | | |
| | 2-Wire Voice Grade Port (Centrex/differ SWC /EBS-M5009)2,3,4 | | | UEP9D | UEPQP | 2.15 | 21.29 | 15.49 | 2.85 | 2.67 | | | | | | <u> </u> |
| | 2-Wire Voice Grade Port (Centrex/differ SWC /EBS-5209)2,3,4 | | | UEP9D | UEPQQ | 2.15 | 21.29 | 15.49 | 2.85 | 2.67 | | | | | | <u> </u> |
| | 2-Wire Voice Grade Port (Centrex/differ SWC /EBS-M5112)2,3,4 | | | UEP9D | UEPQR | 2.15 | 21.29 | 15.49 | 2.85 | 2.67 | | | | | | |
| | 2-Wire Voice Grade Port (Centrex/differ SWC /EBS-M5312)2,3,4 | | | UEP9D | UEPQS | 2.15 | 21.29 | 15.49 | 2.85 | 2.67 | | | | | | <u> </u> |
| | 2-Wire Voice Grade Port (Centrex/differ SWC /EBS-M5008)2,3,4 | | | UEP9D | UEPQ4 | 2.15 | 21.29 | 15.49 | 2.85 | 2.67 | | | | | | <u> </u> |
| | 2-Wire Voice Grade Port (Centrex/differ SWC /EBS-M5208)2,3,4 | | | UEP9D | UEPQ5 | 2.15 | 21.29 | 15.49 | 2.85 | 2.67 | | | | | | |
| | 2-Wire Voice Grade Port (Centrex/differ SWC /EBS-M5216)2,3,4 | | | UEP9D | UEPQ6 | 2.15 | 21.29 | 15.49 | 2.85 | 2.67 | | | | | | |
| | 2-Wire Voice Grade Port (Centrex/differ SWC /EBS-M5316)2,3,4 | | | UEP9D | UEPQ7 | 2.15 | 21.29 | 15.49 | 2.85 | 2.67 | | | | | | <u> </u> |
| | 2-Wire Voice Grade Port, Diff Serving Wire Center - 800 Service Term 2,3 | | | UEP9D | UEPQZ | 2.15 | 21.29 | 15.49 | 2.85 | 2.67 | | | | | | <u> </u> |
| | 2-Wire Voice Grade Port terminated in on Megalink or equivalent | | | UEP9D | UEPQ9 | 2.15 | 21.29 | 15.49 | 2.85 | 2.67 | | | | | | |
| | 2-Wire Voice Grade Fort terminated in on Negalink of equivalent | | 1 1 | UEP9D | UEPQ2 | 2.15 | 21.29 | 15.49 | 2.85 | 2.67 | | | | | | 1 |
| | Switching | | | | | | 0 | | | | | | | | | 1 |
| | Centrex Intercom Funtionality, per port | | | UEP9D | URECS | 0.8873 | | | | | | | | | | |
| Feature | | | | 115545 | | | | | | | | | | | | |
| <u> </u> | All Standard Features Offered, per port All Select Features Offered, per port | 1 | | UEP9D UEP9D | UEPVF UEPVS | 0.00 | 405.66 | | | | | | | | | |
| | All Centrex Control Features Offered, per port | | | UEP9D | UEPVC | 0.00 | 403.00 | | | | | | | | | |
| NARS | | | | 02.00 | 02.00 | 0.00 | | | | | | | | | | |
| | Unbundled Network Access Register - Combination | | | UEP9D | UARCX | 0.00 | 0.00 | 0.00 | 0.00 | 0.00 | | | | | | |
| | Unbundled Network Access Register - Inward | | \downarrow \downarrow | UEP9D | UAR1X | 0.00 | 0.00 | 0.00 | 0.00 | 0.00 | | | | | | <u> </u> |
| | Unbundled Network Access Register - Outdial | | $\mid \mid \mid$ | UEP9D | UAROX | 0.00 | 0.00 | 0.00 | 0.00 | 0.00 | | | | | | |
| | aneous Terminations Trunk Side | | ┝──┤ | | + | | | | ├ | | | | | | | ╂──── |
| 2-0016 | Trunk Side Terminations, each | | 1 1 | UEP9D | CEND6 | 10.51 | 92.18 | 15.82 | 52.16 | 5.30 | | | | | | <u> </u> |
| 4-Wire | Digital (1.544 Megabits) | | 1 1 | | | | | | | 2.50 | | | | | | 1 |
| | DS1 Circuit Terminations, each | | | UEP9D | M1HD1 | 74.77 | 164.86 | 77.74 | 60.69 | 3.86 | | | | | | |
| | DS0 Channels Activiated per Channel | | | UEP9D | M1HDO | 0.00 | 15.09 | | | | | | |] | | <u> </u> |

| UNBUNDLED | NETWORK ELEMENTS - Kentucky | | | | | | | | | | | | Attachment: | 2 Exh A | 1 | |
|--|--|----------|-------|----------------|----------------|-------|--------|-----------|--------------|--------------|-----------|-----------|-------------|-------------|-------------|-------------|
| | | | | | | | | | | | Svc Order | Svc Order | Incremental | | Incremental | Incremental |
| | | | | | | | | | | | | Submitted | Charge - | Charge - | Charge - | Charge - |
| | | | | | | | | | | | Elec | Manually | Manual Svc | Manual Svc | • | |
| CATEGORY | RATE ELEMENTS | Interi | Zone | BCS | USOC | | | RATES(\$) | | | per LSR | per LSR | Order vs. | Order vs. | Order vs. | Order vs. |
| | | m | _0.10 | 200 | | | | | | | perLak | perLak | | | | |
| | | | | | | | | | | | | | Electronic- | Electronic- | Electronic- | Electronic- |
| | | | | | | | | | | | | | 1st | Add'l | Disc 1st | Disc Add'l |
| | | | | | | | Nonrec | urring | Nonrecurring | g Disconnect | | | OSS | Rates(\$) | | |
| | | | | | | Rec | First | Add'l | First | Add'l | SOMEC | SOMAN | SOMAN | SOMAN | SOMAN | SOMAN |
| Interc | office Channel Mileage - 2-Wire | | + + | | | | | 710101 | | | 00 | | | | | |
| | Interoffice Channel Facilities Termination | | + + | UEP9D | M1GBC | 29.11 | | | | | | | | | | |
| | Interoffice Channel mileage, per mile or fraction of mile | | | UEP9D | M1GBM | 0.01 | | | | | | | | | | |
| Featu | re Activations (DS0) Centrex Loops on Channelized DS1 Service | - | | OEI OD | INTODIN | 0.01 | | | | | | | | | | |
| | nannel Bank Feature Activations | Ĩ | + + | | | | | | | | | | | | | |
| 04 01 | Feature Activation on D-4 Channel Bank Centrex Loop Slot | | | UEP9D | 1PQWS | 0.62 | | | | | | | | | | |
| | | | | OEI OD | ii Qivo | 0.02 | | | | | | | | | | |
| | Feature Activation on D-4 Channel Bank FX line Side Loop Slot | | | UEP9D | 1PQW6 | 0.62 | | | | | | | | | | |
| | Feature Activation on D-4 Channel Bank FX Trunk Side Loop | | | OLI 3D | 11 02110 | 0.02 | | | | | | | | | | |
| | Slot | | | UEP9D | 1PQW7 | 0.62 | | | | | | | | | | |
| | Feature Activation on D-4 Channel Bank Centrex Loop Slot - | | + + | ULF 9D | IF Q W / | 0.02 | | | | | | | | | | |
| | Different Wire Center | 1 | | UEP9D | 1PQWP | 0.62 | | | | | 1 | | | | | |
| <u> </u> | | <u> </u> | + + | UEF9D | IFQVP | 0.62 | | | | | | | | | | |
| | Easture Astigation on D.4 Channel Deals Drivets Line Loss Olist | 1 | | UEP9D | 1PQWV | 0.62 | | | | | 1 | | | | | |
| | Feature Activation on D-4 Channel Bank Private Line Loop Slot | | | UEP9D | 1PQWV | 0.62 | | | | | | | | | | |
| | Feature Activation on D-4 Channel Bank Tjie Line/Trunk Loop | | | | 40014/0 | 0.00 | | | | | 1 | | | | | 1 |
| | Slot | | | UEP9D | 1PQWQ | 0.62 | | | | | | | | | | |
| | Feature Activation on D-4 Channel Bank WATS Loop Slot | | | UEP9D | 1PQWA | 0.62 | | | | | | | | | | |
| Non- | Recurring Charges (NRC) Associated with UNE-P Centrex | | | | | | | | | | | | | | | |
| | NRC Conversion Currently Combined Switch-As-Is with allowed | | | | | | | | | | | | | | | |
| | changes, per port | | | UEP9D | USAC2 | | 0.102 | 0.102 | | | | | | | | |
| | Conversion of existing Centrex Common Block, each | | | UEP9D | USACN | | 18.95 | 8.32 | | | | | | | | |
| | New Centrex Standard Common Block | | | UEP9D | M1ACS | 0.00 | 669.80 | 78.32 | 111.05 | 13.27 | | | | | | |
| | New Centrex Customized Common Block | | | UEP9D | M1ACC | 0.00 | 669.80 | 78.32 | 111.05 | 13.27 | | | | | | |
| | NAR Establishment Charge, Per Occasion | | | UEP9D | URECA | 0.00 | 72.75 | | | | | | | | | |
| Addit | ional Non-Recurring Charges (NRC) | | | | | | | | | | | | | | | |
| | Unbundled Miscellaneous Rate Element, Tag Loop at End Use | | | | | | | | | | | | | | | |
| | Premise | | | UEP9D | URETL | | 8.33 | 0.83 | | | | | | | | |
| | Unbundled Miscellaneous Rate Element, Tag Design Loop at | | | | | | | | | | | | | | | |
| | End Use Premise | | | UEP9D | URETN | | 11.21 | 1.10 | | | | | | | | |
| UNE- | P CENTREX - EWSD (Valid in AL, FL, KY, LA, MS & TN) | | | | | | | | | | | | | | | |
| 2-Wir | e VG Loop/2-Wire Voice Grade Port (Centrex) Combo | | | | | | | | | | | | | | | |
| UNE | Port/Loop Combination Rates (Non-Design) | | | | | | | | | | | | | | | |
| | 2-Wire VG Loop/2-Wire Voice Grade Port (Centrex) Port Combo - | - | | | | | | | | | | | | | | |
| | Non-Design | | | | | 11.79 | | | | | | | | | | |
| | 2-Wire VG Loop/2-Wire Voice Grade Port (Centrex)Port Combo - | | | | | | | | | | 1 | | | | | |
| | Non-Design | | | | | 16.52 | | | | | | | | | | |
| | 2-Wire VG Loop/2-Wire Voice Grade Port (Centrex)Port Combo - | | | | | | | | | | | | | | | |
| | Non-Design | | | | | 32.74 | | | | | | | | | | |
| UNE | Port/Loop Combination Rates (Design) | 1 | | | | | 1 | | | l | 1 | | | l | l | |
| | 2-Wire VG Loop/2-Wire Voice Grade Port (Centrex) Port Combo - | - | | | 1 1 | 1 | | | | İ | 1 | | | İ | İ | I |
| | Design | | | | | 14.82 | | | | | 1 | | | | | 1 |
| <u> </u> | 2-Wire VG Loop/2-Wire Voice Grade Port (Centrex)Port Combo - | 1 | | | 1 1 | | | | | | 1 | | | | | <u> </u> |
| | Design | | | | | 19.60 | | | | | 1 | | | | | 1 |
| | 2-Wire VG Loop/2-Wire Voice Grade Port (Centrex)Port Combo - | 1 | + + | | + + | 13.00 | | | | | 1 | | | | | 1 |
| | Design | 1 | 1 1 | | | 35.37 | | | | | 1 | | | | | |
| | Loop Rate | 1 | + + | | + + | 55.57 | | | | | + | | | | | 1 |
| | 2-Wire Voice Grade Loop (SL 1) - Zone 1 | 1 | 1 | UEP9E | UECS1 | 9.64 | | | | | + | | | | | 1 |
| <u>├ </u> | 2-Wire Voice Grade Loop (SL 1) - Zone 1 | | 2 | UEP9E | UECS1 | 14.37 | | | | | 1 | | | | | ł |
| | 2-Wire Voice Grade Loop (SL 1) - Zone 2 2-Wire Voice Grade Loop (SL 1) - Zone 3 | <u> </u> | 3 | UEP9E | UECS1 | 30.59 | | | | | <u> </u> | | | 1 | 1 | ł |
| ├ ── ├ ── | 2-Wire Voice Grade Loop (SL 1) - Zone 3 2-Wire Voice Grade Loop (SL 2) - Zone 1 | | 3 | UEP9E | UECS1 | 30.59 | | | | | + | | | | | <u> </u> |
| ├ ── │ ── | 2-Wire Voice Grade Loop (SL 2) - Zone 1 2-Wire Voice Grade Loop (SL 2) - Zone 2 | l | | UEP9E UEP9E | UECS2 UECS2 | 12.67 | | | | | + | | | | | |
| ├─── │ ─── | | <u> </u> | 2 | UEP9E | UECS2 UECS2 | 33.22 | | | | | | | | | | |
| | 2-Wire Voice Grade Loop (SL 2) - Zone 3 | l | 3 | UEP9E | UEC02 | 33.22 | | | | | + | | | | | |
| | Port Rate | l | + | | + | | | | | | + | | | | | |
| AL, F | L, KY, LA, MS, & TN only | | + | | | 0.45 | 04.00 | 45.40 | 0.05 | 0.07 | | | | | | |
| <u> </u> | 2-Wire Voice Grade Port (Centrex) Basic Local Area | | + | UEP9E | UEPYA | 2.15 | 21.29 | 15.49 | 2.85 | 2.67 | | | | | | ļ |
| | 2-Wire Voice Grade Port (Centrex 800 termination)Basic Local Area | | | UEP9E | UEPYB | 2.15 | 21.29 | 15.49 | 2.85 | 2.67 | | | | | | |
| | Alea | | | | | | | | | | | | | | | |
| | 2-Wire Voice Grade Port (Centrex with Caller ID)1Basic Local | | | | | | | | | - | | | | | | |

| UNBUNDLED | NETWORK ELEMENTS - Kentucky | | | | | | | | | | | | Attachment: | | | |
|-----------|---|-------------|--------------|----------------|----------|--------|--------|-----------|--------------|------------|-------|-----------|--|--|---|----------|
| CATEGORY | RATE ELEMENTS | Interi m | Zone | BCS | USOC | | | RATES(\$) | | | | Submitted | Incremental Charge - Manual Svc Order vs. Electronic- 1st | Incremental Charge - Manual Svc Order vs. Electronic- Add'l | Incremental Charge - Manual Svc Order vs. Electronic- Disc 1st | Charge - |
| | | | 1 1 | | | | Nonrec | urring | Nonrecurring | Disconnect | | | 220 | Rates(\$) | | <u> </u> |
| | | - | | | | Rec | First | Add'l | First | Add'l | SOMEC | SOMAN | SOMAN | SOMAN | SOMAN | SOMAN |
| | 2-Wire Voice Grade Port (Centrex from diff Serving Wire | | | | | Rec | FIISL | Add I | FIISL | Audi | SOWEC | SOWAN | SOWAN | SOMAN | SOMAN | SOWAN |
| | Center)2,3 Basic Local Area | | | UEP9E | UEPYM | 2.15 | 21.29 | 15.49 | 2.85 | 2.67 | | | | | | |
| | 2-Wire Voice Grade Port, Diff Serving Wire Center 2,3 - 800 | | | OLI 3L | OLITIM | 2.15 | 21.23 | 13.43 | 2.05 | 2.07 | 1 | | | | | |
| | Service Term - Basic Local Area | | | UEP9E | UEPYZ | 2.15 | 21.29 | 15.49 | 2.85 | 2.67 | | | | | | |
| | 2-Wire Voice Grade Port terminated in on Megalink or equivalent | | | OLI OL | OLI 12 | 2.10 | 21.20 | 10.40 | 2.00 | 2.07 | | | | | | |
| | - Basic Local Area | | | UEP9E | UEPY9 | 2.15 | 21.29 | 15.49 | 2.85 | 2.67 | | | | | | |
| | 2-Wire Voice Grade Port Terminated on 800 Service Term - | | | | | | | | | | | | | | | 1 |
| | Basic Local Area | | | UEP9E | UEPY2 | 2.15 | 21.29 | 15.49 | 2.85 | 2.67 | | | | | | |
| AL, K | Y, LA, MS, & TN Only | | | | | | | | | | 1 | | | | | |
| | 2-Wire Voice Grade Port (Centrex) | | | UEP9E | UEPQA | 2.15 | 21.29 | 15.49 | 2.85 | 2.67 | | | | | | |
| | 2-Wire Voice Grade Port (Centrex 800 termination) | | | UEP9E | UEPQB | 2.15 | 21.29 | 15.49 | 2.85 | 2.67 | | | | | | |
| | 2-Wire Voice Grade Port (Centrex with Caller ID)1 | | | UEP9E | UEPQH | 2.15 | 21.29 | 15.49 | 2.85 | 2.67 | | | | | | |
| | 2-Wire Voice Grade Port (Centrex from diff Serving Wire | | I T | | | Π | Т | | | | | | | | I | |
| | Center)2,3 | | | UEP9E | UEPQM | 2.15 | 21.29 | 15.49 | 2.85 | 2.67 | | | | | | L |
| | 2-Wire Voice Grade Port, Diff Serving Wire Center 2,3 - 800 | | | | | | | | | | | | | | | |
| | Service Term | | | UEP9E | UEPQZ | 2.15 | 21.29 | 15.49 | 2.85 | 2.67 | | | | | | L |
| | | | | | | | | | | | | | | | | |
| | 2-Wire Voice Grade Port terminated in on Megalink or equivalent | | | UEP9E | UEPQ9 | 2.15 | 21.29 | 15.49 | 2.85 | 2.67 | | | | | | <u> </u> |
| | 2-Wire Voice Grade Port Terminated on 800 Service Term | | | UEP9E | UEPQ2 | 2.15 | 21.29 | 15.49 | 2.85 | 2.67 | | | | | | ─── |
| Local | Switching | | | | | 0.0070 | | | | | | | | | | |
| Faster | Centrex Intercom Funtionality, per port | | | UEP9E | URECS | 0.8873 | | | | | | | | | | l |
| Featu | | | | UEP9E | UEPVF | 0.00 | | | | | | | | | | ─── |
| | All Standard Features Offered, per port All Select Features Offered, per port | | | UEP9E UEP9E | UEPVF | 0.00 | 405.66 | | | | | | | | | |
| | All Centrex Control Features Offered, per port | | 1 1 | UEP9E | UEPVS | 0.00 | 405.00 | | | | | | | ł | ł | |
| NARS | | | 1 1 | OLF 9L | ULFVC | 0.00 | | | | | | | | ł | ł | <u> </u> |
| in Aire | Unbundled Network Access Register - Combination | | | UEP9E | UARCX | 0.00 | 0.00 | 0.00 | 0.00 | 0.00 | | | | | | |
| | Unbundled Network Access Register - Indial | | | UEP9E | UAR1X | 0.00 | 0.00 | 0.00 | 0.00 | 0.00 | | | | | | 1 |
| | Unbundled Network Access Register - Outdial | | | UEP9E | UAROX | 0.00 | 0.00 | 0.00 | 0.00 | 0.00 | | | | | | |
| Misce | ellaneous Terminations | | | | | | | | | | | | | | | |
| | e Trunk Side | | | | | | | | | | | | | | | |
| | Trunk Side Terminations, each | | | UEP9E | CEND6 | 10.51 | 92.18 | 15.82 | 52.16 | 5.30 | | | | | | |
| 4-Wir | e Digital (1.544 Megabits) | | | | | | | | | | | | | | | |
| | DS1 Circuit Terminations, each | | | UEP9E | M1HD1 | 74.77 | 164.86 | 77.74 | 60.69 | 3.86 | | | | | | |
| | DS0 Channel Activated Per Channel | | | UEP9E | M1HDO | 0.00 | 15.09 | | | | | | | | | |
| Intero | office Channel Mileage - 2-Wire | | | | | | | | | | | | | | | |
| | Interoffice Channel Facilities Termination | | | UEP9E | M1GBC | 29.11 | | | | | | | | | | |
| | Interoffice Channel mileage, per mile or fraction of mile | | | UEP9E | M1GBM | 0.01 | | | | | | | | | | |
| | re Activations (DS0) Centrex Loops on Channelized DS1 Servic | e | | | | | | | | | | | | | | ─── |
| D4 Cr | Pannel Bank Feature Activations Feature Activation on D-4 Channel Bank Centrex Loop Slot | | + | UEP9E | 1PQWS | 0.62 | | | | | | | | | | + |
| | reature Activation on D-4 Channel Bank Centrex Loop Slot | | + + | UEP9E | IFQWS | 0.62 | | | | 1 | | | | <u> </u> | | <u> </u> |
| | Feature Activation on D-4 Channel Bank FX line Side Loop Slot | | | UEP9E | 1PQW6 | 0.62 | | | | | | | | 1 | 1 | |
| | Feature Activation on D-4 Channel Bank FX Trunk Side Loop Slot | | + + | ULFUL | IF QWO | 0.02 | | | | | | | | 1 | 1 | <u> </u> |
| | Slot | | | UEP9E | 1PQW7 | 0.62 | | | | | | | | 1 | 1 | |
| | Feature Activation on D-4 Channel Bank Centrex Loop Slot - | | ┼ ┤ | 01.01 | 11 54117 | 0.02 | | | | | | | | | | <u> </u> |
| | Different Wire Center | | | UEP9E | 1PQWP | 0.62 | | | | | | | | 1 | | |
| i | | | | | | 2.02 | | | | | | | | 1 | 1 | 1 |
| | Feature Activation on D-4 Channel Bank Private Line Loop Slot | | | UEP9E | 1PQWV | 0.62 | | | | | | | | 1 | 1 | |
| i | Feature Activation on D-4 Channel Bank Tjie Line/Trunk Loop | | | | | 1 | 1 | | | | | | | | | |
| | Slot | | | UEP9E | 1PQWQ | 0.62 | | | | | | | | | | |
| | Feature Activation on D-4 Channel Bank WATS Loop Slot | | | UEP9E | 1PQWA | 0.62 | | | | | | | | | | |
| Non-F | Recurring Charges (NRC) Associated with UNE-P Centrex | | | | | | | | | | | | | | | |
| | NRC Conversion Currently Combined Switch-As-Is with allowed | | | | | | | | | | | | | | | |
| | changes, per port | | | UEP9E | USAC2 | | 0.102 | 0.102 | | | | | ļ | ļ | ļ | Ļ |
| | Conversion of Existing Centrex Common Block, each | | \downarrow | UEP9E | USACN | | 18.95 | 8.32 | | | | | | | | |
| | New Centrex Standard Common Block | | + | UEP9E | M1ACS | 0.00 | 669.80 | 78.32 | 111.05 | 13.27 | | | | ļ | ļ | ─── |
| | New Centrex Customized Common Block | | + | UEP9E | M1ACC | 0.00 | 669.80 | 78.32 | 111.05 | 13.27 | I | | | ļ | ļ | ─── |
| 1 | NAR Establishment Charge, Per Occasion | | 1 | UEP9E | URECA | 0.00 | 72.75 | | | | 1 | I | I | L | L | 1 |

| UNBUNDLED | NETWORK ELEMENTS - Kentucky | | | | | | | | | | | | Attachment: | 2 Exh A | | 1 |
|-----------|--|--------|-----------------|-------------------------|-------------------------|------------------------|----------------|----------------|--------------|--------------|-----------|-----------|-------------|-------------|-------------|------------|
| | | | 1 1 | | | | | | | | Svc Order | Svc Order | Incremental | | Incremental | Incrementa |
| | | | | | | | | | | | Submitted | | Charge - | Charge - | Charge - | Charge - |
| | | | | | | | | | | | Elec | Manually | Manual Svc | Manual Svc | • | |
| CATEGORY | RATE ELEMENTS | Interi | Zone | BCS | USOC | | | RATES(\$) | | | | | | | | |
| GATEGORT | RATE ELEMENTS | m | Zone | BUS | 0300 | | | KATES(\$) | | | per LSR | per LSR | Order vs. | Order vs. | Order vs. | Order vs. |
| | | | | | | | | | | | | | Electronic- | Electronic- | Electronic- | Electronic |
| | | | | | | | | | | | | | 1st | Add'l | Disc 1st | Disc Add'l |
| | | | | | | | | | | | | | | | | |
| | | | | | | | Nonrec | | Nonrecurring | | | | | Rates(\$) | | |
| | | | | | | Rec | First | Add'l | First | Add'l | SOMEC | SOMAN | SOMAN | SOMAN | SOMAN | SOMAN |
| Additi | ional Non-Recurring Charges (NRC) | | | | | | | | | | | | | | | |
| | Unbundled Miscellaneous Rate Element, Tag Loop at End Use | | | | | | | | | | | | | | | |
| | Premise | | | UEP9E | URETL | | 8.33 | 0.83 | | | | | | | | |
| | Unbundled Miscellaneous Rate Element, Tag Design Loop at | | | | | | | | | | 1 | | | | | |
| | End Use Premise | | | UEP9E | URETN | | 11.21 | 1.10 | | | | | | | | |
| UNE-F | P CENTREX - DCO - Valid in AL, KY, LA, MS, & TN) | | | | | | | | | | | | | | | 1 |
| | e VG Loop/2-Wire Voice Grade Port (Centrex) Combo | | | | | | | | | | | | | | | |
| | Port/Loop Combination Rates (Non-Design) | | + + | | | | | | | | | | | | | ł |
| UNE | | | | | | | | | | | | | | | | |
| | 2-Wire VG Loop/2-Wire Voice Grade Port (Centrex) Port Combo - | | | | | | | | | | | | | | | |
| | Non-Design | | | | | 11.79 | | | | | | | | | | |
| I | 2-Wire VG Loop/2-Wire Voice Grade Port (Centrex)Port Combo - | | | | | | | | | | 1 | | | | | 1 |
| | Non-Design | | | | | 16.52 | | | | | | | | | | |
| | 2-Wire VG Loop/2-Wire Voice Grade Port (Centrex)Port Combo - | | | | | | | | | | | | | | | |
| | Non-Design | 1 | | | | 32.74 | | | | | 1 | | | | | |
| UNE F | Port/Loop Combination Rates (Design) | | | | | | | | | | 1 | | | | | |
| | 2-Wire VG Loop/2-Wire Voice Grade Port (Centrex) Port Combo - | | | | | | | | | | | | | | | |
| | Design | | | | | 14.82 | | | | | | | | | | |
| | 2-Wire VG Loop/2-Wire Voice Grade Port (Centrex)Port Combo - | | | | | 14.02 | | | | | | | | | | |
| | | | | | | 19.60 | | | | | | | | | | |
| | Design | | | | | 19.60 | | | | | | | | | | |
| | 2-Wire VG Loop/2-Wire Voice Grade Port (Centrex)Port Combo - | | | | | | | | | | | | | | | |
| | Design | | | | | 35.37 | | | | | | | | | | |
| UNE L | ∟oop Rate | | | | | | | | | | | | | | | |
| | 2-Wire Voice Grade Loop (SL 1) - Zone 1 | | 1 | UEP93 | UECS1 | 9.64 | | | | | | | | | | |
| | 2-Wire Voice Grade Loop (SL 1) - Zone 2 | | 2 | UEP93 | UECS1 | 14.37 | | | | | | | | | | |
| | 2-Wire Voice Grade Loop (SL 1) - Zone 3 | | 3 | UEP93 | UECS1 | 30.59 | | | | | 1 | | | | | |
| | 2-Wire Voice Grade Loop (SL 2) - Zone 1 | | 1 | UEP93 | UECS2 | 12.67 | | | | | | | | | | |
| | 2-Wire Voice Grade Loop (SL 2) - Zone 2 | | 2 | UEP93 | UECS2 | 17.45 | | | | | | | | | | |
| | 2-Wire Voice Grade Loop (SL 2) - Zone 2 2-Wire Voice Grade Loop (SL 2) - Zone 3 | | 3 | UEP93 | UECS2 | 33.22 | | | | | | | | | | ł |
| | | | 3 | UEP93 | UEC52 | 33.ZZ | | | | | | | | | | |
| | Port Rate | | | | | | | | | | | | | | | |
| AL, K | Y, LA, MS, & TN only | | | | | | | | | | | | | | | |
| | 2-Wire Voice Grade Port (Centrex) Basic Local Area | | | UEP93 | UEPYA | 2.15 | 21.29 | 15.49 | 2.85 | 2.67 | | | | | | |
| | 2-Wire Voice Grade Port (Centrex 800 termination)Basic Local | | | | | | | | | | | | | | | |
| | Area | | | UEP93 | UEPYB | 2.15 | 21.29 | 15.49 | 2.85 | 2.67 | | | | | | |
| | 2-Wire Voice Grade Port (Centrex with Caller ID)1Basic Local | | | | | | | | | | | | | | | |
| | Area | | | UEP93 | UEPYH | 2.15 | 21.29 | 15.49 | 2.85 | 2.67 | | | | | | |
| | 2-Wire Voice Grade Port (Centrex from diff Serving Wire | | | | | | - | | | - | 1 | | | | | |
| | Center)2,3 Basic Local Area | | | UEP93 | UEPYM | 2.15 | 21.29 | 15.49 | 2.85 | 2.67 | | | | | | |
| | 2-Wire Voice Grade Port, Diff Serving Wire Center - 2,3 - 800 | | | OEI 00 | OEI INI | 2.10 | 21.20 | 10.40 | 2.00 | 2.01 | | | | | | |
| | Service Term - Basic Local Area | 1 | | UEP93 | UEPYZ | 2.15 | 21.29 | 15.49 | 2.85 | 2.67 | 1 | | | | | |
| | | 1 | + + | UEP93 | UEPTZ | 2.15 | 21.29 | 15.49 | 2.85 | 2.07 | | | | | | |
| | 2-Wire Voice Grade Port terminated in on Megalink or equivalent | 1 | 1 1 | | | o :- | 04.00 | 45.45 | 0.07 | 0.07 | 1 | | | | | |
| | - Basic Local Area | I | $ \rightarrow $ | UEP93 | UEPY9 | 2.15 | 21.29 | 15.49 | 2.85 | 2.67 | 1 | | | ļ | ļ | L |
| | 2-Wire Voice Grade Port Terminated on 800 Service Term - | 1 | | | | | | | | | 1 | | | | | |
| | Basic Local Area | | | UEP93 | UEPY2 | 2.15 | 21.29 | 15.49 | 2.85 | 2.67 | | | | | | |
| | 2-Wire Voice Grade Port (Centrex) | | | UEP93 | UEPQA | 2.15 | 21.29 | 15.49 | 2.85 | 2.67 | | | | | | |
| | 2-Wire Voice Grade Port (Centrex 800 termination) | | | UEP93 | UEPQB | 2.15 | 21.29 | 15.49 | 2.85 | 2.67 | | | | | | |
| | 2-Wire Voice Grade Port (Centrex with Caller ID)1 | 1 | | UEP93 | UEPQH | 2.15 | 21.29 | 15.49 | 2.85 | 2.67 | 1 | | İ | İ | İ | |
| | 2-Wire Voice Grade Port (Centrex from diff Serving Wire | 1 | 1 1 | | | | 0 | | | | 1 | | 1 | 1 | 1 | 1 |
| 1 | | 1 | | UEP93 | UEPQM | 2.15 | 21.29 | 15.49 | 2.85 | 2.67 | 1 | | | | | |
| | (Center)2.3 | 1 | 1 1 | 01100 | | 2.13 | 21.23 | 10.43 | 2.00 | 2.07 | 1 | | 1 | 1 | 1 | 1 |
| | Center)2,3 | | | | UEPQZ | 2.15 | 21.29 | 15.49 | 2.85 | 2.67 | 1 | | | | | 1 |
| | 2-Wire Voice Grade Port, Diff Serving Wire Center - 2,3 -800 | | | LIEDOS | | 2.15 | 21.29 | 15.49 | ∠.୪5 | 2.07 | 1 | | L | I | I | l |
| | | | | UEP93 | | | | | | | | | | | | |
| | 2-Wire Voice Grade Port, Diff Serving Wire Center - 2,3 -800 Service Term | | | | | | | | | a (- | | | | | | |
| | 2-Wire Voice Grade Port, Diff Serving Wire Center - 2,3 -800 Service Term 2-Wire Voice Grade Port terminated in on Megalink or equivalent | | | UEP93 | UEPQ9 | 2.15 | 21.29 | 15.49 | 2.85 | 2.67 | | | | | | |
| | 2-Wire Voice Grade Port, Diff Serving Wire Center - 2,3 -800 Service Term 2-Wire Voice Grade Port terminated in on Megalink or equivalent 2-Wire Voice Grade Port Terminated on 800 Service Term | | | | | | 21.29 21.29 | 15.49 15.49 | 2.85 2.85 | 2.67 2.67 | | | | | | |
| Local | 2-Wire Voice Grade Port, Diff Serving Wire Center - 2,3 -800 Service Term 2-Wire Voice Grade Port terminated in on Megalink or equivalent | | | UEP93 UEP93 | UEPQ9 UEPQ2 | 2.15 2.15 | | | | | | | | | | |
| Local | 2-Wire Voice Grade Port, Diff Serving Wire Center - 2,3 -800 Service Term 2-Wire Voice Grade Port terminated in on Megalink or equivalent 2-Wire Voice Grade Port Terminated on 800 Service Term | | | UEP93 | UEPQ9 | 2.15 | | | | | | | | | | |
| Local | 2-Wire Voice Grade Port, Diff Serving Wire Center - 2,3 -800 Service Term 2-Wire Voice Grade Port terminated in on Megalink or equivalent 2-Wire Voice Grade Port Terminated on 800 Service Term Switching Centrex Intercom Funtionality, per port | | | UEP93 UEP93 | UEPQ9 UEPQ2 | 2.15 2.15 | | | | | | | | | | |
| | 2-Wire Voice Grade Port, Diff Serving Wire Center - 2,3 -800 Service Term 2-Wire Voice Grade Port terminated in on Megalink or equivalent 2-Wire Voice Grade Port Terminated on 800 Service Term Switching Centrex Intercom Funtionality, per port res | | | UEP93 UEP93 UEP93 | UEPQ9 UEPQ2 URECS | 2.15 2.15 0.8873 | | | | | | | | | | |
| | 2-Wire Voice Grade Port, Diff Serving Wire Center - 2,3 -800 Service Term 2-Wire Voice Grade Port terminated in on Megalink or equivalent 2-Wire Voice Grade Port Terminated on 800 Service Term Switching Centrex Intercom Funtionality, per port | | | UEP93 UEP93 | UEPQ9 UEPQ2 | 2.15 2.15 | | | | | | | | | | |

| INBUNDLED | NETWORK ELEMENTS - Kentucky | | | | | | | | | | | | Attachment: | | | |
|-----------|---|-----------|---------|----------|-------|-------|--------|-----------|--------------|------------|-----------|-----------|-------------|-------------|-------------|-----------|
| | | | | | | | | | | | Svc Order | Svc Order | Incremental | Incremental | Incremental | Increment |
| | | | | | | | | | | | Submitted | Submitted | Charge - | Charge - | Charge - | Charge |
| | | Interi | | | | | | | | | Elec | Manually | Manual Svc | Manual Svc | Manual Svc | Manual S |
| TEGORY | RATE ELEMENTS | Interi | Zone | BCS | USOC | | | RATES(\$) | | | per LSR | per LSR | Order vs. | Order vs. | Order vs. | Order vs |
| | | m | | | | | | () | | | per Loix | per Loix | Electronic- | Electronic- | Electronic- | Electroni |
| | | | | | | | | | | | | | | | | Disc Add |
| | | | | | | | | | | | | | 1st | Add'l | Disc 1st | DISC Add |
| | | | | | 1 | | Nonrec | urring | Nonrecurring | Disconnect | | | OSS | Rates(\$) | | |
| | | | | | | Rec | First | Add'l | First | Add'l | SOMEC | SOMAN | SOMAN | SOMAN | SOMAN | SOMAN |
| | Unbundled Network Access Register - Combination | | | UEP93 | UARCX | 0.00 | 0.00 | 0.00 | | 0.00 | | | | | | |
| | Unbundled Network Access Register - Indial | | | UEP93 | UAR1X | 0.00 | 0.00 | 0.00 | 0.00 | 0.00 | | | | | | |
| | Unbundled Network Access Register - Outdial | | | UEP93 | UAROX | 0.00 | 0.00 | 0.00 | 0.00 | 0.00 | | | | | | |
| Miscel | Ianeous Terminations | | | | | | | | | | | | | | | |
| 2-Wire | Trunk Side | | | | | | | | | | | | | | | |
| | Trunk Side Terminations, each | | | UEP93 | CEND6 | 10.51 | 92.18 | 15.82 | 52.16 | 5.30 | | | | | | |
| 4-Wire | Digital (1.544 Megabits) | | | | | | | | | | | | | | | |
| | DS1 Circuit Terminations, each | | | UEP93 | M1HD1 | 74.77 | 164.86 | 77.74 | 60.69 | 3.86 | | | | | | |
| | DS0 Channels Activated, Per Channel | | | UEP93 | M1HDO | 0.00 | 15.09 | | | | 1 | | | | | |
| Interof | fice Channel Mileage - 2-Wire | | | | 1 | | | | | | | | | | | |
| | Interoffice Channel Facilities Termination | | | UEP93 | M1GBC | 29.11 | | | | | | | | | | |
| | Interoffice Channel mileage, per mile or fraction of mile | | | UEP93 | M1GBM | 0.01 | | | | | | | | | | |
| Featur | e Activations (DS0) Centrex Loops on Channelized DS1 Service | e | | | | | | | | | | | | | | |
| | annel Bank Feature Activations | Ĩ | | | 1 | | | | | | 1 | | | | | |
| | Feature Activation on D-4 Channel Bank Centrex Loop Slot | | | UEP93 | 1PQWS | 0.62 | | | | | 1 | | | | | |
| | | | | 02.00 | | 0.02 | | | | | | | | | | |
| | Feature Activation on D-4 Channel Bank FX Line Side Loop Slot | | | UEP93 | 1PQW6 | 0.62 | | | | | | | | | | |
| | Feature Activation on D-4 Channel Bank FX Trunk Side Loop Slot | | | UEP93 | 1PQW7 | 0.62 | | | | | | | | | | |
| | Feature Activation on D-4 Channel Bank Centrex Loop Slot - | 1 | | | | | | | | | 1 | | | | | |
| _ | Different Wire Center | | | UEP93 | 1PQWP | 0.62 | | | | | | | | | | ļ |
| | Feature Activation on D-4 Channel Bank Private Line Loop Slot | | | UEP93 | 1PQWV | 0.62 | | | | | | | | | | |
| | Feature Activation on D-4 Channel Bank Tie Line/Trunk Loop | 1 | | | | | | | | | 1 | | | | | |
| | Slot | | | UEP93 | 1PQWQ | 0.62 | | | | | | | | | | |
| | Feature Activation on D-4 Channel Bank WATS Loop Slot | | | UEP93 | 1PQWA | 0.62 | | | | | | | | | | |
| Non-R | ecurring Charges (NRC) Associated with UNE-P Centrex | | | | 1 | | | | | | | | | | | |
| | NRC Conversion Currently Combined Switch-As-Is with allowed | | | | 1 1 | | | | 1 | | 1 | | | | | |
| | changes, per port | | | UEP93 | USAC2 | | 0.102 | 0.102 | | | | | | | | |
| | Conversion of Existing Centrex Common Block, each | | | UEP93 | USACN | | 18.95 | 8.32 | | | | | | | | |
| | New Centrex Standard Common Block | 1 | | UEP93 | M1ACS | 0.00 | 669.80 | 78.32 | 111.05 | 13.27 | | | | | | |
| | New Centrex Customized Common Block | 1 | | UEP93 | M1ACC | 0.00 | 669.80 | 78.32 | 111.05 | 13.27 | | | | | | |
| | NAR Establishment Charge, Per Occasion | | | UEP93 | URECA | 0.00 | 72.75 | | | | 1 | | | | | |
| Additi | onal Non-Recurring Charges (NRC) | | | | | | | | | | 1 | | | | | |
| | Unbundled Miscellaneous Rate Element, Tag Loop at End Use | | | | 1 | 1 | | | | | 1 | | | | | |
| | Premise | | | UEP93 | URETL | | 8.33 | 0.83 | | | | | | | | 1 |
| | Unbundled Miscellaneous Rate Element, Tag Design Loop at | | + + | 02.00 | 0 | | 0.00 | 0.00 | | | | | | | | |
| | End Use Premise | | | UEP93 | URETN | | 11.21 | 1.10 | | | | | | | | |
| Note 1 | - Required Port for Centrex Control in 1AESS, 5ESS & EWSD | | I I | 01100 | ONEIN | | 11.21 | 1.10 | 1 1 | | 1 | 1 1 | | | 1 | · |
| Note 2 | - Required Fortion Centrex Control in TAECO, SECO & EWOD | | | | | | | | | | | | | | | |
| | - Installation is combination of Installation charge for SL2 Lo | on and | Port | | | | | | | | | | | | | |
| | Requires Specific Customer Premises Equipment | op anu | | | | | | | | | | | | | | |
| | Rates displaying an "I" in Interim column are interim as a resu | ut of c (| Commiss | on order | | | | | | | | | | | | |

| UNBUNDI | ED NETWORK ELEMENTS - Kentucky | | | | | | | | | | | | Attachmen | t: 2 Exh. B | | |
|-----------|---|---------|---------|---------------------|----------------|-----------------|---------------|---------------|----------------|----------------|-------------|-----------|-------------|-------------|-------------|----------------|
| | · · · · · · · · · · · · · · · · · · · | | | | | | | | | | Svc Order | Svc Order | Incremental | | Incremental | Incremental |
| | | | | | | | | | | | | Submitted | Charge - | Charge - | Charge - | Charge - |
| | | Interi | | | 11000 | | | B 4750 (*) | | | Elec | Manually | Manual Svc | | Manual Svc | |
| CATEGORY | RATE ELEMENTS | m | Zone | BCS | USOC | | | RATES (\$) | | | per LSR | per LSR | Order vs. | Order vs. | Order vs. | Order vs. |
| | | | | | | | | | | | | | Electronic- | Electronic- | Electronic- | Electronic- |
| | | | | | | | | | | | | | 1st | Add'l | Disc 1st | Disc Add'l |
| <u> </u> | | | | | | | Nonre | curring | Nonrecurrin | g Disconnect | | | OSS | Rates (\$) | | <u> </u> |
| | | | | | | Rec | First | Add'l | First | Add'l | SOMEC | SOMAN | | SOMAN | SOMAN | SOMAN |
| | | | | | | | | | | | | | | | | |
| | D EXCHANGE ACCESS LOOP | | | | | | | | | | | | | | | ļ |
| 2-W | IRE HIGH BIT RATE DIGITAL SUBSCRIBER LINE (HDSL) COMPA 2 Wire Unbundled HDSL Loop including manual service inquiry | | LOOP | | | | | | | | | | | | | ┟────┦ |
| | & facility reservation - Zone 1 | | 1 | UHL | UHL2X | 10.06 | | | | | | | | | | |
| | 2 Wire Unbundled HDSL Loop including manual service inquiry | | · · | OTIL | OTILEZX | 10.00 | | | 1 | 1 | | | | | | |
| | & facility reservation - Zone 2 | | 2 | UHL | UHL2X | 10.99 | | | | | | | | | | |
| | 2 Wire Unbundled HDSL Loop including manual service inquiry | | | | | | | | | | | | | | | |
| | & facility reservation - Zone 3 | | 3 | UHL | UHL2X | 12.20 | | | | | | | | | | ļ |
| | 2 Wire Unbundled HDSL Loop without manual service inquiry and facility reservation - Zone 1 | | 1 | UHL | UHL2W | 10.06 | | | | | | | | | | 1 1 |
| | 2 Wire Unbundled HDSL Loop without manual service inquiry | | | UHL | UHLZW | 10.06 | | | + | ł | | | | | | ┟────┦ |
| | and facility reservation - Zone 2 | | 2 | UHL | UHL2W | 10.99 | | | | | | | | | | |
| | 2 Wire Unbundled HDSL Loop without manual service inquiry | | - | - | | | | 1 | 1 | 1 | 1 | | | | | l |
| | and facility reservation - Zone 3 | | 3 | UHL | UHL2W | 12.20 | | | | | | | | | | |
| 4-W | IRE HIGH BIT RATE DIGITAL SUBSCRIBER LINE (HDSL) COMPA | TIBLE | LOOP | | | | | | | | | | | | | |
| | 4 Wire Unbundled HDSL Loop including manual service inquiry | | 1 | UHL | | 10.01 | | | | | | | | | | 1 1 |
| | and facility reservation - Zone 1 4-Wire Unbundled HDSL Loop including manual service inquiry | | 1 | UHL | UHL4X | 16.04 | | | | | | | | | | └──── ┦ |
| | and facility reservation - Zone 2 | 1 | 2 | UHL | UHL4X | 18.03 | | | | | | | | | | |
| | 4-Wire Unbundled HDSL Loop including manual service inquiry | | - | OTIL | OT IL HY | 10.00 | | | 1 | 1 | | | | | | |
| | and facility reservation - Zone 3 | | 3 | UHL | UHL4X | 19.53 | | | | | | | | | | |
| | 4-Wire Unbundled HDSL Loop without manual service inquiry | | | | | | | | | | | | | | | |
| | and facility reservation - Zone 1 | | 1 | UHL | UHL4W | 16.04 | | | | | | | | | | |
| | 4-Wire Unbundled HDSL Loop without manual service inquiry | | ~ | | | 10.00 | | | | | | | | | | |
| | and facility reservation - Zone 2 4-Wire Unbundled HDSL Loop without manual service inquiry | | 2 | UHL | UHL4W | 18.03 | | | | | | | | | | ļļ |
| | and facility reservation - Zone 3 | | 3 | UHL | UHL4W | 19.53 | | | | | | | | | | |
| 4-W | IRE DS1 DIGITAL LOOP | | | | | | | | | | | | | | | |
| | 4-Wire DS1 Digital Loop - Zone 1 | | 1 | USL | USLXX | 99.44 | | | | | | | | | | |
| | 4-Wire DS1 Digital Loop - Zone 2 | | | USL | USLXX | 131.22 | | | | | | | | | | L |
| | 4-Wire DS1 Digital Loop - Zone 3 | | 3 | USL | USLXX | 342.42 | | | | | | | | | | ļ |
| HIGH CAPA | CITY UNBUNDLED LOCAL LOOP High Capacity Unbundled Local Loop - DS3 - Per Mile per | | | | - | | | | | | | | | | | <u> </u> |
| | month | | | UE3 | 1L5ND | 10.64 | | | | | | | | | | |
| | High Capacity Unbundled Local Loop - DS3 - Facility | | | 020 | TEONE | 10.04 | | | | | | | | | | |
| | Termination per month | | | UE3 | UE3PX | 354.56 | | | | | | | | | | |
| | High Capacity Unbundled Local Loop - STS-1 - Per Mile per | | | | | | | | | | | | | | | |
| | month | | | UDLSX | 1L5ND | 10.64 | | | | | | | | | | ļ |
| | High Capacity Unbundled Local Loop - STS-1 - Facility Termination per month | | | UDLSX | UDLS1 | 368.59 | | | | | | | | | | |
| UNBUNDLE | D DEDICATED TRANSPORT | | | ODL3X | ODL31 | 300.39 | | | | | | | | | | |
| | EROFFICE CHANNEL - DEDICATED TRANSPORT | | | | | | | | | | | | | | | |
| | Interoffice Channel - Dedicated Channel - DS1 - Per Mile per | | | | 1 | | | | 1 | 1 | 1 | l | | | İ | |
| | month | | | U1TD1 | 1L5XX | 0.26 | | | | | L | | | | | µ′ |
| | Interoffice Channel - Dedicated Tranport - DS1 - Facility | | | | | | | | 1 | | | | | | | 1 |
| ┝──┤── | Termination Interoffice Channel - Dedicated Transport - DS3 - Per Mile per | | | U1TD1 | U1TF1 | 110.45 | | | | | | | | | | ├ ────┦ |
| | month | | | U1TD3 | 1L5XX | 5.72 | | | 1 | | | | | | | 1 |
| | Interoffice Channel - Dedicated Transport - DS3 - Facility | | | | . 20/01 | 0.72 | | | 1 | 1 | | | | | | |
| | Termination per month | | | U1TD3 | U1TF3 | 1351.42 | | | | | | | | | | |
| | Interoffice Channel - Dedicated Transport - STS-1 - Per Mile per | ſ | ſ | | | | | | | | | | | | | |
| | month | | | U1TS1 | 1L5XX | 5.72 | | | | | L | | | | | l |
| | Interoffice Channel - Dedicated Transport - STS-1 - Facility Termination | | | 111704 | U1TFS | 1004.04 | | | 1 | | | | | | | 1 |
| ENHANCED | Termination EXTENDED LINK (EELs) | | | U1TS1 | UTIFS | 1321.94 | | | | | | | | | | <u> </u> |
| | E: The monthly recurring and non-recurring charges below will | apply a | nd the | Switch-As-Is Charg | e will not app | bly for UNE com | binations pro | visioned as ' | Ordinarily Com | bined' Networl | k Elements. | | | | | |
| NOT | E: The monthly recurring and the Switch-As-Is Charge and not t | he non- | recurri | ing charges below v | will apply for | | | | | | | | | | | |
| | ENDED 4-WIRE DS1 DIGITAL EXTENDED LOOP WITH DEDICAT | | | | | | | | | | | | | | | |
| | | | | | | | | | | | | | | | | |

| UNB | JNDLE | D NETWORK ELEMENTS - Kentucky | | | | | | | | | | | | Attachmen | t: 2 Exh. B | | |
|------|-------|---|-------------|-------|-----------|-------|----------|-------|------------|-------------|--------------|-----------|-----------|--|-------------------------------------|----------|----------|
| CATE | | RATE ELEMENTS | Interi m | Zone | BCS | USOC | | | RATES (\$) | | | Submitted | Submitted | Incremental Charge - Manual Svc Order vs. Electronic- 1st | Charge - Manual Svc Order vs. | Charge - | Charge - |
| | | | | | | | D | Nonre | curring | Nonrecurrin | g Disconnect | | | OSS | Rates (\$) | | |
| | | | | | | | Rec | First | Add'l | First | Add'l | SOMEC | SOMAN | SOMAN | SOMAN | SOMAN | SOMAN |
| | | 4-Wire DS1 Digital Loop in Combination - Zone 1 | | 1 | UNC1X | USLXX | 99.44 | | | 1 | | 1 | | | | | |
| | | 4-Wire DS1 Digital Loop in Combination - Zone 2 | | 2 | UNC1X | USLXX | 131.22 | | | | | | | | | | |
| | | 4-Wire DS1 Digital Loop in Combination - Zone 3 | | 3 | UNC1X | USLXX | 342.42 | | | 1 | | 1 | | | | | |
| | | Interoffice Transport - Dedicated - DS1 combination - Per Mile | | | | | | | | | | | | | | | |
| | | per month | | | UNC1X | 1L5XX | 0.22 | | | | | | | | | | |
| | | Interoffice Transport - Dedicated - DS1 combination - Facility | | | | | | | | | | | | | | | |
| | | Termination per month | | | UNC1X | U1TF1 | 90.87 | | | | | | | | | | |
| | EXTEN | DED DS3 DIGITAL EXTENDED LOOP WITH DEDICATED DS3 | INTERC | FFICE | TRANSPORT | | | | | | | | | | | | |
| | | DS3 Local Loop in combination - per mile per month | | | UNC3X | 1L5ND | 12.23 | | | | | | | | | | |
| | | DS3 Local Loop in combination - Facility Termination per month | | | UNC3X | UE3PX | 407.74 | | | | | | | | | | |
| | | Interoffice Transport - Dedicated - DS3 - Per Mile per month | | | UNC3X | 1L5XX | 4.70 | | | | | | | | | | |
| | | Interoffice Transport - Dedicated - DS3 combination - Facility | | | | | | | | | | | | | | | |
| | | Termination per month | | | UNC3X | U1TF3 | 1111.92 | | | | | | | | | | |
| | | DED STS-1 DIGITAL EXTENDED LOOP WITH DEDICATED ST | S-1 INT | EROFF | | | | | | | | | | | | | |
| | | STS-1 Local Loop in combination - per mile per month | | | UNCSX | 1L5ND | 12.23 | | | | | | | | | | |
| | | STS-1 Local Loop in combination - Facility Termination per month | | | UNCSX | UDLS1 | 423.87 | | | | | | | | | | |
| | | Interoffice Transport - Dedicated - STS-1 combination - per mile per month | | | UNCSX | 1L5XX | 4.70 | | | | | | | | | | |
| | | Interoffice Transport - Dedicated - STS-1 combination - Facility Termination per month | | | UNCSX | U1TFS | 1087.66 | | | | | | | | | | |

Attachment 2 Exhibit C Page 1

| | | | [| | | with FBC count | as of Dec 5 |
|-------|-------------|-------------------|--------------------------------|--------|-------------------|-----------------------|-----------------------|
| | | | | | roffice 1sport | High Capa | city Loops |
| | | Total | Number of FB Collocators | | <u></u> | No | No |
| State | Wire Center | Business Lines | if 3 or Greater | Tier 1 | Tier 2 | Impairment for DS3 | Impairment for DS1 |
| AL | BRHMALMT | 39,078 | Greater | X | | 101 033 | 101 031 |
| AL | HNVIALMT | 26,690 | | ^ | Х | | |
| AL | MOBLALAZ | 20,000 | 5 | Х | Χ | | |
| AL | MTGMALDA | 32,752 | - | Λ | Х | | |
| AL | MTGMALMT | 27,528 | - | | X | | |
| FL | BCRTFLBT | 26,601 | - | | X | | |
| FL | BCRTFLMA | 40,746 | 5 | Х | | Х | |
| FL | COCOFLMA | 18,097 | 4 | X | | | |
| FL | DRBHFLMA | 24,695 | 1 | | Х | | |
| FL | DYBHFLMA | 32,282 | 7 | Х | | | |
| FL | FTLDFLCY | 31,487 | 4 | Х | | | |
| FL | FTLDFLJA | 29,209 | 5 | Х | | | |
| FL | FTLDFLMR | 55,881 | 8 | Х | | Х | |
| FL | FTLDFLOA | 23,008 | 5 | Х | | | |
| FL | FTLDFLPL | 29,469 | 5 | Х | | | |
| FL | GSVLFLMA | 55,681 | 4 | Х | | Х | |
| FL | HLWDFLPE | 37,415 | 4 | Х | | | |
| FL | HLWDFLWH | 34,022 | - | | Х | | |
| FL | JCVLFLCL | 42,452 | 6 | Х | | Х | |
| FL | JCVLFLSJ | 24,088 | 3 | | Х | | |
| FL | JCVLFLSM | 17,820 | 5 | Х | | | |
| FL | MIAMFLAE | 41,912 | 5 | Х | | Х | |
| FL | MIAMFLBR | 24,482 | - | | Х | | |
| FL | MIAMFLCA | 22,645 | 3 | | Х | | |
| FL | MIAMFLGR | 68,580 | 11 | Х | | Х | Х |
| FL | MIAMFLHL | 43,021 | 5 | Х | | Х | |
| FL | MIAMFLPB | 24,380 | 4 | Х | | | |
| FL | MIAMFLPL | 86,923 | 5 | Х | | Х | Х |
| FL | MIAMFLRR | 24,740 | 3 | | Х | | |
| FL | MIAMFLSO | 23,802 | 3 | | Х | | |
| FL | MIAMFLWM | 23,310 | 4 | Х | | | |
| FL | MLBRFLMA | 32,547 | 4 | Х | | | |
| FL | MNDRFLLO | 20,180 | 3 | | Х | | |
| FL | NDADFLGG | 18,239 | 5 | Х | | | |
| FL | ORLDFLAP | 31,234 | 3 | | Х | | |
| FL | ORLDFLCL | 20,828 | 5 | Х | | | |
| FL | ORLDFLMA | 57,966 | 10 | Х | | Х | |
| FL | ORLDFLPC | 45,792 | 6 | Х | | Х | |
| FL | ORLDFLPH | 33,148 | 4 | Х | | | |

Attachment 2 Exhibit C

| | | | | | | | bit C |
|----------|----------------------|------------------|--------|----------|----------|----|-------|
| | | 00 400 | | V | I I | Pa | age 2 |
| FL | ORLDFLSA | 26,126 | 8 | <u>X</u> | - | | |
| FL | PMBHFLFE | 25,909 | 4 | X | | | |
| FL | PMBHFLMA | 33,993 | 4 | X X | | | |
| FL | PNSCFLBL | 28,685 | 4 | X | Y | | |
| FL | PNSCFLFP | 30,863 | - | | X | | |
| FL FL | | 37,969 | 3 | | X X | | |
| FL | STRTFLMA WPBHFLAN | 25,577 33,521 | - | Х | × | | |
| FL | WPBHFLGA | 24,885 | 4 | ^ | × | | |
| FL | WPBHFLGA | 24,005 | - 3 | | X X | | |
| FL | WPBHFLHH | 36,053 | 3 | | X | | |
| FL | WPBHFLLE | 13,622 | 3 | | X | | |
| GA | AGSTGAMT | 22,316 | 3 | | X | | |
| GA | AGSTGAMA | 22,310 | 5 | | X | | |
| GA GA | ALPRGAMA | 74,317 | - 7 | Х | ^ | Х | Х |
| GA GA | ATHNGAMA | | | ^ | X | ^ | ^ |
| GA GA | ATLNGABU | 28,311 57,064 | - 7 | Х | ^ | Х | |
| GA | ATLNGABO | 94,988 | 9 | <u>х</u> | + | X | Х |
| GA | ATLNGACS | 94,988 34,260 | 9 4 | X | + | ^ | ^ |
| GA | ATLNGAPP | 71,905 | 7 | X | + | Х | Х |
| GA GA | ATLNGAPP | 33,797 | 3 | ^ | X | ^ | ^ |
| GA | ATLNGASS | 33,131 | 3 | | X | | |
| GA | ATLINGATT | 33,131 | 5 | | ^ | | |
| GA | CHMBGAMA | 30,860 | - | | X | | |
| GA | CLMBGAMT | 36,081 | - | | X | | |
| - | | | | | | | |
| GA | CMNGGAMA | 24,408 | - | | Х | | |
| GA | DLTHGAHS | 39,907 | - | Х | | | |
| | _ | | _ | | | | |
| GA | DNWDGAMA | 47,862 | 7 | Х | | Х | |
| GA | LLBNGAMA | 27,481 | - | | X | | |
| GA | LRVLGAOS | 32,076 | - | | Х | | |
| GA | MACNGAMT | 24,148 | - | | x | | |
| GA | MRTTGAMA | 89,220 | - 4 | Х | ^ | Х | Х |
| -0/ | | 03,220 | 4 | ~ | + + | Λ | ^ |
| GA | NRCRGAMA | 78,131 | 8 | Х | | Х | Х |
| | | | | | 1 | | |
| GA | RSWLGAMA | 41,390 | 3 | Х | | | |
| | | | _ T | | I T | | 7 |
| GA | SMYRGAMA | 29,316 | 5 | <u>X</u> | <u> </u> | | ļ] |
| GA | SMYRGAPF | 52,246 | 8 | Х | | Х | |
| GA | SVNHGABS | 28,626 | 3 | | X | | ļ] |
| GA | TUKRGAMA | 27,383 | - | | Х | × | |
| KY | LSVLKYAP | 49,159 | 4 | Х | | Х | |
| KY | LSVLKYBR | 16,989 | 3 | | Х | | |
| LA | BTRGLAGW | 39,525 | - | <u>X</u> | <u> </u> | ~ | |
| LA | BTRGLAMA | 39,089 | 4 | X | <u> </u> | Х | |
| LA | | 46,825 | - | Х | | | |
| LA | MONRLAMA | 37,785 | - | | X | | |

Version: 4Q05 Standard ICA 01/25/06

Attachment 2 Exhibit C

Page 3

| | | | 1 | 1 | | 1 | ige 5 |
|----|----------|--------|---|---|---|---|-------|
| LA | NWORLAMA | 71,146 | 6 | Х | | x | х |
| LA | NWORLAMT | 31,726 | - | | x | | |
| LA | SHPTLAMA | 29,790 | 3 | | Х | | |
| MS | HTBGMSMA | 12,829 | 3 | | Х | | |
| MS | JCSNMSCP | 40,109 | 3 | Х | | | |
| NC | CARYNCCE | 27,888 | 4 | Х | | | |
| NC | CHRLNCBO | 24,980 | 8 | Х | | | |
| NC | CHRLNCCA | 85,131 | 9 | Х | | Х | Х |
| NC | CHRLNCDE | 17,354 | 3 | | Х | | |
| NC | CHRLNCLP | 9,811 | 4 | Х | | | |
| NC | CHRLNCRE | 11,507 | 6 | Х | | | |
| NC | CHRLNCSH | 13,484 | 5 | Х | | | |
| NC | CHRLNCUN | 14,570 | 4 | Х | | | |
| NC | CPHLNCRO | 41,802 | 4 | Х | | Х | |
| NC | GNBONCAS | 34,302 | 6 | Х | | | |
| NC | GNBONCEU | 48,789 | 6 | Х | | Х | |
| NC | RLGHNCGL | 26,809 | 5 | Х | | | |
| NC | RLGHNCHO | 29,561 | 8 | Х | | | |
| NC | RLGHNCMO | 75,174 | 7 | х | | х | х |
| NC | SLBRNCMA | 11,462 | 3 | | Х | | |
| NC | WLMGNCWI | 24,794 | - | | Х | | |
| NC | WNSLNCFI | 33,021 | 3 | | Х | | |
| SC | CHTNSCDT | 24,703 | 5 | Х | | | |
| SC | CHTNSCNO | 24,107 | - | | Х | | |
| SC | CLMASCSA | 13,939 | 3 | | Х | | |
| SC | CLMASCSN | 48,403 | 5 | Х | | Х | |
| SC | GNVLSCDT | 45,546 | 5 | Х | | Х | |
| SC | GNVLSCWR | 33,639 | - | | Х | | |
| SC | MNPLSCES | 24,061 | - | | Х | | |
| SC | SPBGSCMA | 22,796 | 3 | | Х | | |
| TN | CHTGTNBR | 24,314 | - | | Х | | |
| TN | CHTGTNNS | 23,166 | 3 | | Х | | |
| TN | KNVLTNMA | 37,284 | 3 | | Х | | |
| TN | MMPHTNBA | 34,364 | - | | Х | | |
| TN | MMPHTNEL | 30,973 | 3 | | Х | | |
| TN | MMPHTNGT | 26,311 | - | | Х | | |
| TN | MMPHTNMA | 23,520 | 6 | х | | | |
| TN | MMPHTNMT | 10,289 | 3 | | x | | |
| TN | MMPHTNOA | 36,686 | 2 | | х | | |
| TN | NSVLTNBW | 28,974 | - | | Х | | |
| ΤN | NSVLTNDO | 24,914 | - | | Х | | |
| TN | NSVLTNMT | 78,781 | 3 | Х | | | |
| TN | NSVLTNST | 24,911 | - | | Х | | |

| | | | | | | Attachme Exhit | |
|--------|----------|--------|---|----|----|-------------------|------|
| | | | | | | Pa | ge 4 |
| TN | NSVLTNUN | 19,987 | 3 | | Х | | |
| Totals | | | | 67 | 59 | 27 | 10 |

Attachment 3

Network Interconnection

TABLE OF CONTENTS

| 1 | General | 3 |
|------|---|-----------|
| 2 | Definitions: (For the purpose of this Attachment) | 3 |
| 3 | Network Interconnection | 5 |
| 4 | Interconnection Trunk Group Architectures | 7 |
| 5 | Network Design And Management For Interconnection | 14 |
| 6 | Forecasting for Trunk Provisioning | 15 |
| 7 | Local Dialing Parity | 17 |
| 8 | Interconnection Compensation | |
| 9 | Ordering Charges | 23 |
| 10 | Basic 911 and E911 Interconnection | 24 |
| 11 | SS7 Network Interconnection | |
| Rate | 25 | Exhibit A |
| Basi | ic Architecture | Exhibit B |
| One | Way Architecture | Exhibit C |
| Two | Way Architecture | Exhibit D |
| Sup | ergroup Architecture | Exhibit E |

NETWORK INTERCONNECTION

1 General

1.1 The Parties shall provide interconnection with each other's networks for the transmission and routing of telephone exchange service (Local Traffic), ISP-Bound Traffic, and exchange access (Switched Access Traffic) on the following terms:

2 Definitions: (For the purpose of this Attachment)

For purposes of this attachment only, the following terms shall have the definitions set forth below:

- 2.1 **Automatic Location Identification (ALI)** is a feature by which the address associated with the calling party's telephone number (ANI) is forwarded to the PSAP for display. Access to the ALI database is described in Attachment 2 to this Agreement.
- 2.2 **Automatic Number Identification (ANI)** corresponds to the seven-digit telephone number assigned by the serving local exchange carrier.
- 2.3 **BellSouth Trunk Group** is defined as a one-way trunk group carrying BellSouth originated traffic to be terminated by Clearwave Communications.
- 2.4 **911 Service** is as described in this Attachment.
- 2.5 **Call Termination** has the meaning set forth for "termination" in 47 C.F.R. § 51.701(d).
- 2.6 **Call Transport** has the meaning set forth for "transport" in 47 C.F.R. § 51.701(c).
- 2.7 **Call Transport and Termination** is used collectively to mean the switching and transport functions from the Interconnection Point to the last point of switching.
- 2.8 **Common (Shared) Transport** is defined as the transport of the originating Party's traffic by the terminating Party over the terminating Party's common (shared) facilities between (1) the terminating Party's tandem switch and end office switch, (2) between the terminating Party's tandem switches, and/or (3) between the terminating Party's host and remote end office switches. All switches referred herein must be entered into the The Telcordia® LERGTM Routing Guide (LERG).
- 2.9 **Dedicated Interoffice Facility** is defined as a switch transport facility between a Party's Serving Wire Center and the first point of switching within the LATA on the other Party's network.
- 2.10 **End Office Switching** is defined as the function that establishes a communications path between the trunk side and line side of the End Office switch.

Version: 4Q05 Standard ICA 11/30/05

- 2.11 **Fiber Meet** is an interconnection arrangement whereby the Parties physically interconnect their networks via an optical fiber interface at which one Party's facilities, provisioning, and maintenance responsibility begins and the other Party's responsibility ends.
- 2.12 **Final Trunk Group** is defined as the last choice trunk group between two (2) switches for which there is no alternate route.
- 2.13 **Integrated Services Digital Network User Part (ISUP)** is a message protocol to support call set-up and release for interoffice voice connections over SS7 signaling.
- 2.14 **Interconnection Point (IP)** is the physical telecommunications equipment interface that interconnects the networks of BellSouth and Clearwave Communications.
- 2.15 **IntraLATA Toll Traffic** is as defined in this Attachment.
- 2.16 **ISP-Bound Traffic** is as defined in this Attachment.
- 2.17 **Local Channel** is defined as a switched transport facility between a Party's Interconnection Point and the IP's Serving Wire Center.
- 2.18 **Local Traffic** is as defined in this Attachment.
- 2.19 **Public Safety Answering Point (PSAP)** is the answering location for 911 calls.
- 2.20 Selective Routing (SR) is a standard feature that routes an E911 call from the tandem to the designated PSAP based upon the address of the ANI of the calling party.
- 2.21 **Serving Wire Center (SWC)** is defined as the wire center owned by one Party from which the other Party would normally obtain dial tone for its IP.
- 2.22 **Signaling System 7 (SS7)/Common Channel Signaling 7 (CCS7)** is an out-of-band signaling system used to provide basic routing information, call set-up and other call termination functions. Signaling is removed from the voice channel and put on a separate data network.
- 2.23 **Tandem Switching** is defined as the function that establishes a communications path between two switching offices through a third switching office through the provision of trunk side to trunk side switching.
- 2.24 **Transit Traffic** is traffic originating on Clearwave Communications's network that is switched and/or transported by BellSouth and delivered to a third party's

network, or traffic originating on a third party's network that is switched and/or transported by BellSouth and delivered to Clearwave Communications's network.

3 Network Interconnection

- 3.1 This Attachment pertains only to the provision of network interconnection where Clearwave Communications owns, leases from a third party or otherwise provides its own switch(es).
- 3.2 Network interconnection may be provided by the Parties at any technically feasible point within BellSouth's network. Requests to BellSouth for interconnection at points other than as set forth in this Attachment may be made through the Bona Fide Request/New Business Request (BFR/NBR) Process set forth in Attachment 11.
- 3.2.1 Each Party is responsible for providing, engineering and maintaining the network on its side of the IP. The IP must be located within BellSouth's serving territory in the LATA in which traffic is originating. The IP determines the point at which the originating Party shall pay the terminating Party for the Call Transport and Termination of Local Traffic, ISP-Bound Traffic and IntraLATA Toll Traffic. In selecting the IP, both Parties will act in good faith and select the point that is most efficient for both Parties.
- 3.2.2 Pursuant to the provisions of this Attachment, the location of the initial IP in a given LATA shall be established by mutual agreement of the Parties. Subject to the requirements for installing additional IPs, as set forth below, any IPs existing prior to the Effective Date of the Agreement will be accepted as initial IPs and will not require re-grooming. When the Parties mutually agree to utilize two-way interconnection trunk groups for the exchange of Local Traffic, ISP-Bound Traffic and IntraLATA Toll Traffic between each other, the Parties shall mutually agree to the location of IP(s). If the Parties are unable to agree to a mutual initial IP, each Party, as originating Party, shall establish a single IP in the LATA for the delivery of its originated Local Traffic, ISP-Bound Traffic and IntraLATA Toll Traffic to the other Party for Call Transport and Termination by the terminating Party.
- 3.2.3 Additional IP(s) in a LATA may be established by mutual agreement of the Parties. Notwithstanding the foregoing, additional IP(s) in a particular LATA shall be established, at the request of either Party, when the Local Traffic and ISP-Bound Traffic exceeds eight point nine (8.9) million minutes per month for three (3) consecutive months at the proposed location of the additional IP. BellSouth will not request the establishment of an IP in a BellSouth Central Office where physical or virtual collocation space is not available or where BellSouth fiber connectivity is not available. When the Parties agree to utilize two-way interconnection trunk groups for the exchange of Local Traffic, ISP-Bound Traffic and IntraLATA Toll Traffic the Parties must agree to the location of the IP(s).

3.3 Interconnection via Dedicated Facilities

- 3.3.1 Local Channel Facilities. As part of Call Transport and Termination, the originating Party may obtain Local Channel facilities from the terminating Party. The percentage of Local Channel facilities utilized for Local Traffic and ISP-Bound Traffic shall be determined based upon the application of the Percent Local Facility (PLF) Factor as set forth in this Attachment. The charges applied to the percentage of Local Channel facilities used for Local Traffic and ISP-Bound Traffic as determined by the PLF factor are as set forth in Exhibit A. The remaining percentage of Local Channel facilities shall be billed at BellSouth's intrastate Access Services Tariff or BellSouth's FCC No. 1 Tariff rates.
- 3.3.2 <u>Dedicated Interoffice Facilities.</u> As a part of Call Transport and Termination, the originating Party may obtain Dedicated Interoffice Facilities from the terminating Party. The percentage of Dedicated Interoffice Facilities utilized for Local Traffic and ISP-Bound Traffic shall be determined based upon the application of the PLF factor as set forth in this Attachment. The charges applied to the percentage of the Dedicated Interoffice Facilities used for Local Traffic and ISP-Bound Traffic as determined by the PLF factor are as set forth in Exhibit A. The remaining percentage of the Dedicated Interoffice Facilities shall be billed at BellSouth's intrastate Access Services Tariff or BellSouth's FCC No. 1 Tariff rates.
- 3.4 <u>Fiber Meet.</u> Notwithstanding Sections 3.2.1, 3.2.2, and 3.2.3 above, if Clearwave Communications elects to establish interconnection with BellSouth pursuant to a Fiber Meet Local Channel, Clearwave Communications and BellSouth shall jointly engineer, operate and maintain a Synchronous Optical Network (SONET) transmission system by which they shall interconnect their transmission and routing of Local Traffic and ISP-Bound Traffic via a Local Channel at either the DS1 or DS3 level. The Parties shall work jointly to determine the specific transmission system. However, Clearwave Communications's SONET transmission system must be compatible with BellSouth's equipment, and the Data Communications Channel (DCC) must be turned off.
- 3.4.1 Each Party, at its own expense, shall procure, install and maintain the agreed upon SONET transmission system in its network.
- 3.4.2 The Parties shall agree to a Fiber Meet point between the BellSouth Serving Wire Center and the Clearwave Communications Serving Wire Center. The Parties shall deliver their fiber optic facilities to the Fiber Meet point with sufficient spare length to reach the fusion splice point for the Fiber Meet point. BellSouth shall, at its own expense, provide and maintain the fusion splice point for the Fiber Meet. A building type CLLI code will be established for each Fiber Meet point. All orders for interconnection facilities from the Fiber Meet point shall indicate the Fiber Meet point as the originating point for the facility.

- 3.4.3 Upon verbal request by Clearwave Communications, BellSouth shall allow Clearwave Communications access to the fusion splice point for the Fiber Meet point for maintenance purposes on Clearwave Communications's side of the Fiber Meet point.
- 3.4.4 Neither Party shall charge the other for its Local Channel portion of the Fiber Meet facility used exclusively for Local Traffic and ISP-Bound Traffic. The percentage of Local Channel facilities utilized for Local Traffic and ISP-Bound Traffic shall be determined based upon the application of the PLF factor as set forth in this Attachment. The charges applied to the percentage of Local Channel facilities used for Local Traffic and ISP-Bound Traffic as determined by the PLF factor are as set forth in Exhibit A. The remaining percentage of Local Channel facilities shall be billed at BellSouth's applicable access tariff rates. Charges for switched and special access services shall be billed in accordance with the applicable BellSouth intrastate Access Services Tariff and or BellSouth's FCC No. 1 Tariff.

4 Interconnection Trunk Group Architectures

- 4.1 BellSouth and Clearwave Communications shall establish interconnecting trunk groups and trunk group configurations between networks, including the use of one-way or two-way trunks in accordance with the following provisions set forth in this Attachment. For trunking purposes, traffic will be routed based on the digits dialed by the originating end user and in accordance with the LERG.
- 4.2 Clearwave Communications shall establish an interconnection trunk group(s) to at least one (1) BellSouth access tandem within the LATA for the delivery of Clearwave Communications's originated Local Traffic, ISP-Bound Traffic and IntraLATA Toll Traffic and for the receipt and delivery of Transit Traffic. To the extent Clearwave Communications desires to deliver Local Traffic, ISP-Bound Traffic, IntraLATA Toll Traffic and/or Transit Traffic to BellSouth access tandems within the LATA, other than the tandems(s) to which Clearwave Communications has established interconnection trunk groups, Clearwave Communications shall pay the appropriate rates for Multiple Tandem Access, as described in this Attachment.
- 4.2.1 Notwithstanding the forgoing, Clearwave Communications shall establish an interconnection trunk group(s) to all BellSouth access and local tandems in the LATA where Clearwave Communications has homed (i.e., assigned) its NPA/NXXs. Clearwave Communications shall home its NPA/NXXs on the BellSouth tandems that serve the exchange rate center areas to which the NPA/NXXs are assigned. The specified exchange rate center assigned to each BellSouth tandem is defined in the LERG. Clearwave Communications shall enter its NPA/NXX access and/or local tandem homing arrangements into the LERG.

- 4.3 Switched access traffic will be delivered to and from IXCs based on Clearwave Communications's NXX access tandem homing arrangement as specified by Clearwave Communications in the LERG.
- 4.4 Any Clearwave Communications interconnection request that (1) deviates from the interconnection trunk group architectures as described in this Agreement, (2) affects traffic delivered to Clearwave Communications from a BellSouth switch, and (3) requires special BellSouth switch translations and other network modifications will require Clearwave Communications to submit a BFR/NBR via the BFR/NBR Process as set forth in Attachment 11.
- 4.5 Recurring and nonrecurring rates associated with interconnecting trunk groups between BellSouth and Clearwave Communications are set forth in Exhibit A. To the extent a rate associated with the interconnecting trunk group is not set forth in Exhibit A, the rate shall be as set forth in the appropriate BellSouth intrastate Access Services Tariff or BellSouth's FCC No. 1 Tariff.
- 4.6 For two-way trunk groups that carry only both Parties' Local Traffic, the Parties shall be compensated at fifty percent (50%) of the nonrecurring and recurring rates for dedicated trunks and DS1 facilities. Clearwave Communications shall be responsible for ordering and paying for any two-way trunks carrying Transit Traffic.
- 4.7 All trunk groups will be provisioned as SS7 capable where technically feasible. If SS7 is not technically feasible, multi-frequency (MF) protocol signaling shall be used.
- 4.8 In cases where Clearwave Communications is also an IXC, the IXC's Feature Group D (FG D) trunk group(s) must remain separate from the local interconnection trunk group(s).
- 4.9 Each Party shall order interconnection trunks and trunk group including trunk and trunk group augmentations via the Access Service Request (ASR) process. A Firm Order Confirmation (FOC) shall be returned to the ordering Party, after receipt of a valid, error free ASR, within the timeframes set forth in each state's applicable Performance Measures. Notwithstanding the foregoing, blocking situations and projects shall be managed through BellSouth's Carrier Interconnection Switching Center (CISC) Project Management Group and Clearwave Communications's equivalent trunking group, and FOCs for such orders shall be returned in the timeframes applicable to the project. A project is defined as (1) a new trunk group or (2) a request for more than one hundred ninety-two (192) trunks on a single or multiple group(s) in a given BellSouth local calling area.
- 4.10 Interconnection Trunk Groups for Exchange of Local Traffic and Transit Traffic

- 4.10.1 Upon mutual agreement of the Parties in a joint planning meeting, the Parties shall exchange Local Traffic on two-way interconnection trunk group(s) with the quantity of trunks being mutually determined and the provisioning being jointly coordinated. Furthermore, the Parties shall agree upon the IP(s) for two-way interconnection trunk groups transporting both Parties' Local Traffic, ISP-Bound Traffic and IntraLATA Toll Traffic. Clearwave Communications shall order such two-way trunks via the ASR process. BellSouth will use the Trunk Group Service Request (TGSR) to request changes in trunking. Furthermore, the Parties shall jointly review trunk performance and forecasts in accordance with Section 6 below. The Parties' use of two-way interconnection trunk groups for the transport of Local Traffic, ISP-Bound Traffic and IntraLATA Toll Traffic between the Parties does not preclude either Party from establishing additional one-way interconnection trunks for the delivery of its originated Local Traffic, ISP-Bound Traffic and IntraLATA Toll Traffic to the other Party. Other trunk groups for operator services, directory assistance and intercept must be established pursuant to BellSouth's intrastate Access Services Tariff and/or BellSouth's FCC No. 1 Tariff.
- 4.10.2 <u>BellSouth Access Tandem Interconnection.</u> BellSouth Access Tandem interconnection at a single Access Tandem provides access to those End Offices subtending that access tandem (Intratandem Access). Access Tandem interconnection is available for any of the following access tandem architectures:
- 4.10.2.1 Basic Architecture. In the basic architecture, Clearwave Communications's originating Local Traffic, ISP-Bound Traffic and IntraLATA Toll Traffic and originating and terminating Transit Traffic is transported on a single two-way trunk group between Clearwave Communications and BellSouth Access Tandem(s) within a LATA to provide Intratandem Access. This trunk group carries Transit Traffic between Clearwave Communications and ICOs, IXCs, other CLECs, CMRS providers that have a Meet Point Billing arrangement with BellSouth, and other network providers with which Clearwave Communications desires to exchange traffic. This trunk group also carries Clearwave Communications originated Transit Traffic transiting a single BellSouth Access Tandem destined to third party tandems such as an ICO tandem or other CLEC tandem. BellSouth originated Local Traffic, ISP-Bound Traffic and IntraLATA Toll Traffic is transported on a separate single one-way trunk group terminating to Clearwave Communications. The LERG contains current routing and tandem serving arrangements. The basic Architecture is illustrated in Exhibit B.
- 4.10.2.2 <u>One-Way Trunk Group Architecture.</u> In one-way trunk group architecture, the Parties interconnect using three (3) separate trunk groups. A one-way trunk group provides Intratandem Access for Clearwave Communications-originated Local Traffic, ISP-Bound Traffic and IntraLATA Toll Traffic destined for BellSouth end users. A second one-way trunk group carries BellSouth-originated Local Traffic, ISP-Bound Traffic and IntraLATA Toll Traffic destined for Clearwave

Communications end users. A two-way trunk group provides Intratandem Access for Clearwave Communications's originating and terminating Transit Traffic. This trunk group carries Transit Traffic between Clearwave Communications and ICOs, IXCs, other CLECs, CMRS providers that have a Meet Point Billing arrangement with BellSouth, and other network providers with which Clearwave Communications exchanges traffic. This trunk group also carries Clearwave Communications originated Transit Traffic transiting a single BellSouth Access Tandem destined to third party tandems such as an ICO tandem or other CLEC tandem. BellSouth originated Local Traffic, ISP-Bound Traffic and IntraLATA Toll Traffic is transported on a separate single one-way trunk group terminating to Clearwave Communications. The LERG contains current routing and tandem serving arrangements. The one-way trunk group architecture is illustrated in Exhibit C.

- 4.10.2.3 Two-Way Trunk Group Architecture. The two-way trunk group Architecture establishes one (1) two-way trunk group to provide Intratandem Access for the exchange of Local Traffic, ISP-Bound Traffic and IntraLATA Toll Traffic between Clearwave Communications and BellSouth. In addition, a separate two-way transit trunk group must be established for Clearwave Communications's originating and terminating Transit Traffic. This trunk group carries Transit Traffic between Clearwave Communications and ICOs, IXCs, other CLECs, CMRS providers that have a Meet Point Billing arrangement with BellSouth, and other network providers with which Clearwave Communications exchanges traffic. This trunk group also carries Clearwave Communications originated Transit Traffic transiting a single BellSouth Access Tandem destined to third party tandems such as an ICO tandem or other CLEC tandem. BellSouth originated traffic may, in order to prevent or remedy traffic blocking situations, be transported on a separate single one-way trunk group terminating to Clearwave Communications. However, where Clearwave Communications is responsive in a timely manner to BellSouth's transport needs for its originated traffic, BellSouth originating traffic will be placed on the two-way Local Traffic trunk group carrying ISP-Bound Traffic and IntraLATA Toll Traffic. The LERG contains current routing and tandem serving arrangements. The two-way trunk group architecture is illustrated in Exhibit D.
- 4.10.2.4 <u>Supergroup Architecture.</u> In the supergroup architecture, the Parties' Local Traffic, ISP-Bound Traffic and IntraLATA Toll Traffic and Clearwave Communications's Transit Traffic are exchanged on a single two-way trunk group between Clearwave Communications and BellSouth to provide Intratandem Access to Clearwave Communications. This trunk group carries Transit Traffic between Clearwave Communications and ICOs, IXCs, other CLECs, CMRS providers that have a Meet Point Billing arrangement with BellSouth, and other network providers with which Clearwave Communications desires to exchange traffic. This trunk group also carries Clearwave Communications originated Transit Traffic transiting a single BellSouth Access Tandem destined to third party tandems such as an ICO tandem or other CLEC tandem. BellSouth originated

traffic may, in order to prevent or remedy traffic blocking situations, be transported on a separate single one-way trunk group terminating to Clearwave Communications. However, where Clearwave Communications is responsive in a timely manner to BellSouth's transport needs for its originated traffic, BellSouth originating traffic will be placed on the Supergroup. Other trunk groups for operator services, directory assistance, emergency services and intercept must be established pursuant to the applicable BellSouth tariff if service is requested. The LERG contains current routing and tandem serving arrangements. The supergroup architecture is illustrated in Exhibit E.

4.10.2.5 <u>Multiple Tandem Access (MTA) Interconnection</u>

- 4.10.2.5.1 Where Clearwave Communications does not choose access tandem interconnection at every BellSouth Access Tandem within a LATA, Clearwave Communications must utilize BellSouth's MTA interconnection. To utilize MTA Clearwave Communications must establish an interconnection trunk group(s) at a minimum of one (1) BellSouth Access Tandem within each LATA as required. BellSouth will route Clearwave Communications's originated Local Traffic, ISP-Bound Traffic and IntraLATA Toll Traffic for LATA wide transport and termination. Clearwave Communications must also establish an interconnection trunk group(s) at all BellSouth Access Tandems where Clearwave Communications NXXs are homed as described in Section 4.2.1 above. If Clearwave Communications does not have NXXs homed at any particular BellSouth Access Tandem within a LATA and elects not to establish an interconnection trunk group(s) at such BellSouth Access Tandem, Clearwave Communications can order MTA in each BellSouth Access Tandem within the LATA where it does have an interconnection trunk group(s) and BellSouth will terminate Clearwave Communications's Local Traffic. ISP-Bound Traffic and IntraLATA Toll Traffic to end users served through those BellSouth Access Tandems where Clearwave Communications does not have an interconnection trunk group(s). MTA shall be provisioned in accordance with BellSouth's Ordering Guidelines.
- 4.10.2.5.2 Clearwave Communications may also utilize MTA to route its originated Transit Traffic; provided, however, that MTA may not be utilized to route switched access traffic that transits the BellSouth network to an IXC. Switched access traffic originated by or terminated to Clearwave Communications will be delivered to and from IXCs based on Clearwave Communications's NXX access tandem homing arrangement as specified by Clearwave Communications in the LERG.
- 4.10.2.5.3 Compensation for MTA shall be at the applicable tandem switching and transport charges specified in Exhibit A and shall be billed in addition to any Call Transport and Termination charges.

- 4.10.2.5.4 To the extent Clearwave Communications does not purchase MTA in a LATA served by multiple Access Tandems, Clearwave Communications must establish an interconnection trunk group(s) to every Access Tandem in the LATA to serve the entire LATA. To the extent Clearwave Communications routes its traffic in such a way that utilizes BellSouth's MTA service without properly ordering MTA, Clearwave Communications shall pay BellSouth the associated MTA charges.
- 4.10.3 Local Tandem Interconnection
- 4.10.3.1 Local Tandem Interconnection arrangement allows Clearwave Communications to establish an interconnection trunk group(s) at BellSouth local tandems for: (1) the delivery of Clearwave Communications-originated Local Traffic and ISP-Bound Traffic transported and terminated by BellSouth to BellSouth End Offices served by those BellSouth local tandems, and (2) for local Transit Traffic transported by BellSouth for third party network providers who have also established an interconnection trunk group(s) at those BellSouth local tandems.
- 4.10.3.2 When a specified local calling area is served by more than one (1) BellSouth local tandem, Clearwave Communications must designate a "home" local tandem for each of its assigned NPA/NXXs and establish trunk connections to such local tandems. Additionally, Clearwave Communications may choose to establish an interconnection trunk group(s) at the BellSouth local tandems where it has no codes homing but is not required to do so. Clearwave Communications may deliver Local Traffic and ISP-Bound Traffic to a "home" BellSouth local tandem that is destined for other BellSouth or third party network provider end offices subtending other BellSouth local tandems in the same local calling area where Clearwave Communications does not choose to establish an interconnection trunk group(s). It is Clearwave Communications's responsibility to enter its own NPA/NXX local tandem homing arrangements into the LERG either directly or via a vendor in order for other third party network providers to determine appropriate traffic routing to Clearwave Communications's codes. Likewise, Clearwave Communications shall obtain its routing information from the LERG.
- 4.10.3.3 Notwithstanding establishing an interconnection trunk group(s) to BellSouth's local tandems, Clearwave Communications must also establish an interconnection trunk group(s) to BellSouth Access Tandems within the LATA on which Clearwave Communications has NPA/NXXs homed for the delivery of Interexchange Carrier Switched Access and toll traffic, and traffic to Type 2A CMRS connections located at the Access Tandems. BellSouth shall not switch SWA traffic through more than one BellSouth access tandem. SWA, Type 2A CMRS or toll traffic routed to the local tandem in error will not be backhauled to the BellSouth Access Tandem for completion. (Type 2A CMRS interconnection is defined in Section A35 of BellSouth's GSST).

- 4.10.3.4 BellSouth's provisioning of Local Tandem Interconnection assumes that Clearwave Communications has executed the necessary local interconnection agreements with the other third party network providers subtending those local tandems as required by the Act.
- 4.10.4 Direct End Office-to-End Office Interconnection
- 4.10.4.1 Direct End Office-to-End Office one-way or two-way interconnection trunk groups allow for the delivery of a Party's originating Local Traffic, ISP-Bound Traffic and IntraLATA Toll Traffic to the terminating Party on a direct end office-to-end office basis.
- 4.10.4.2 The Parties shall utilize direct end office-to-end office trunk groups under any one (1) of the following conditions:
- 4.10.4.2.1 <u>Tandem Exhaust.</u> If a tandem through which the Parties are interconnected is unable to, or is forecasted to be unable to support additional traffic loads for any period of time, the Parties will mutually agree on an end office trunking plan that will alleviate the tandem capacity shortage and ensure completion of traffic between Clearwave Communications and BellSouth.
- 4.10.4.2.2 <u>Traffic Volume.</u> To the extent either Party has the capability to measure the amount of traffic between Clearwave Communications's switch and a BellSouth End Office and where such traffic exceeds or is forecasted to exceed a single DS1 of traffic per month, then the Parties shall install and retain direct end office trunking sufficient to handle such traffic volumes. Either Party will install additional capacity between such points when overflow traffic exceeds or is forecasted to exceed a single DS1 of traffic per month. In the case of one-way trunking, additional trunking shall only be required by the Party whose trunking has achieved the preceding usage threshold.
- 4.10.4.2.3 <u>Mutual Agreement.</u> The Parties may install direct end office trunking upon mutual agreement in the absence of conditions (1) or (2) above.
- 4.10.5 <u>Transit Traffic Trunk Group</u>
- 4.10.5.1 Transit Traffic trunks can either be two-way trunks or two (2) one-way trunks ordered by Clearwave Communications to deliver and receive Transit Traffic. Establishing Transit Traffic trunks at BellSouth Access and Local Tandems provides Intratandem Access to the third parties also interconnected at those tandems. Clearwave Communications shall be responsible for all recurring and nonrecurring charges associated with Transit Traffic trunks and facilities.
- 4.10.5.2 <u>Toll Free Traffic</u>

- 4.10.5.2.1 If Clearwave Communications chooses BellSouth to perform the Service Switching Point (SSP) Function (i.e., handle Toll Free database queries) from BellSouth's switches, all Clearwave Communications originating Toll Free traffic will be routed over the Transit Traffic Trunk Group and shall be delivered using GR-394 format. Carrier Code "0110" and Circuit Code (to be determined for each LATA) shall be used for all such calls.
- 4.10.5.2.2 Clearwave Communications may choose to perform its own Toll Free database queries from its switch. In such cases, Clearwave Communications will determine the nature (local/intraLATA/interLATA) of the Toll Free call (local/IntraLATA/InterLATA) based on the response from the database. If the call is a BellSouth local or intraLATA Toll Free call, Clearwave Communications will route the post-query local or IntraLATA converted ten (10)-digit local number to BellSouth over the local or intraLATA trunk group. If the call is a third party (ICO, IXC, CMRS or other CLEC) local or intraLATA Toll Free call, Clearwave Communications will route the post-query local or intraLATA converted ten (10)digit local number to BellSouth over the Transit Traffic Trunk Group and Clearwave Communications shall provide to BellSouth a Toll Free billing record when appropriate. If the query reveals the call is an interLATA Toll Free call, Clearwave Communications will route the post-query interLATA Toll Free call (1) directly from its switch for carriers interconnected with its network or (2) over the Transit Traffic Trunk Group to carriers that are not directly connected to Clearwave Communications's network but that are connected to BellSouth's Access Tandem.
- 4.10.5.2.3 All post-query Toll Free calls for which Clearwave Communications performs the SSP function, if delivered to BellSouth, shall be delivered using GR-394 format for calls destined to IXCs, and GR-317 format for calls destined to end offices that directly subtend a BellSouth Access Tandem within the LATA.

5 Network Design And Management For Interconnection

- 5.1 <u>Network Management and Changes.</u> The Parties will exchange toll-free maintenance contact numbers and escalation procedures. The Parties will provide public notice of network changes in accordance with applicable federal and state rules and regulations.
- 5.2 <u>Interconnection Technical Standards.</u> The interconnection of all networks will be based upon accepted industry/national guidelines for transmission standards and traffic blocking criteria. Interconnecting facilities shall conform, at a minimum, to the telecommunications industry standard of DS1 pursuant to Telcordia Standard No. GR-NWT-00499. Where Clearwave Communications chooses to utilize SS7 signaling, also known as CCS7, SS7 connectivity is required between the Clearwave Communications switch and the BellSouth STP. BellSouth will provide SS7 signaling using Common Channel Signaling Access Capability in

accordance with the technical specifications set forth in the BellSouth Guidelines to Technical Publication, GR-905-Core. Facilities of each Party shall provide the necessary on-hook, off-hook answer and disconnect supervision and shall provide calling number ID (Calling Party Number) when technically feasible.

5.3 <u>Network Management Controls.</u> Both Parties will work cooperatively to apply sound network management principles by invoking appropriate network management controls (e.g., call gapping) to alleviate or prevent network congestion.

6 Forecasting for Trunk Provisioning

- 6.1 Within six (6) months after execution of this Agreement, Clearwave Communications shall provide an initial interconnection trunk group forecast for each LATA in which it plans to provide service within BellSouth's region. Upon receipt of Clearwave Communications's forecast, the Parties shall conduct a joint planning meeting to develop a joint interconnection trunk group forecast. Each forecast provided under this Section shall be deemed Confidential Information under the General Terms and Conditions.
- 6.1.1 At a minimum, the forecast shall include the projected quantity of Transit Trunks, Clearwave Communications-to-BellSouth one-way trunks (Clearwave Communications Trunks), BellSouth-to-Clearwave Communications one-way trunks (BellSouth Trunk Groups) and/or two-way interconnection trunks, if the Parties have agreed to interconnect using two-way trunking to transport the Parties' Local Traffic, ISP-Bound Traffic and IntraLATA Toll Traffic. The quantities shall be projected for a minimum of six (6) months and shall include an estimate of the current year plus the next two (2) years total forecasted quantities. The Parties shall mutually develop BellSouth Trunk Groups and/or two-way interconnection trunk forecast quantities.
- 6.1.2 All forecasts shall include, at a minimum, Access Carrier Terminal Location (ACTL), trunk group type (e.g., local/intraLATA toll, Transit, Operator Services, 911, etc.), A location/Z location (CLLI codes for Clearwave Communications location and BellSouth location where the trunks shall terminate), interface type (e.g., DS1), Direction of Signaling, Trunk Group Number, if known, (commonly referred to as the 2-6 code) and forecasted trunks in service each year (cumulative).
- 6.2 Once initial interconnection trunk forecasts have been developed, Clearwave Communications shall continue to provide interconnection trunk forecasts at mutually agreeable intervals. Clearwave Communications shall use its best efforts to make the forecasts as accurate as possible based on reasonable engineering criteria. The Parties shall continue to develop Reciprocal Trunk Group and/or two-way interconnection trunk forecasts as described in Section 6.1.1 above.

6.3 The submission and development of interconnection trunk forecasts shall not replace the ordering process for local interconnection trunks. Each Party shall exercise its best efforts to provide the quantity of interconnection trunks mutually forecasted. However, the provision of the forecasted quantity of interconnection trunks is subject to trunk terminations and facility capacity existing at the time the trunk order is submitted. Furthermore, the receipt and development of trunk forecasts does not imply any liability for failure to perform if capacity (trunk terminations or facilities) is not available for use at the forecasted time.

6.4 <u>Trunk Utilization</u>

- 6.4.1 For the BellSouth Trunk Groups that are Final Trunk Groups (BellSouth Final Trunk Groups), BellSouth and Clearwave Communications shall monitor traffic on each BellSouth Final Trunk Group that is ordered and installed. The Parties agree that the BellSouth Final Trunk Groups will be utilized at sixty percent (60%) of the time consistent busy hour utilization level within ninety (90) days of installation. The Parties agree that the BellSouth Final Trunk Groups will be utilized at eighty percent (80%) of the time consistent busy hour utilization level within one hundred eighty (180) days of installation. Any BellSouth Final Trunk Group not meeting the minimum thresholds set forth in this Section are defined as "under-utilized" trunks. Subject to Section 6.4.2 below, BellSouth may disconnect any under-utilized BellSouth Final Trunk Groups and Clearwave Communications shall refund to BellSouth the associated nonrecurring and recurring trunk and facility charges paid by BellSouth, if any.
- 6.4.2 BellSouth's CISC will notify Clearwave Communications of any under-utilized BellSouth Trunk Groups and the number of such trunk groups that BellSouth wishes to disconnect. BellSouth will provide supporting information either by email or facsimile to the designated Clearwave Communications interface. Clearwave Communications will provide concurrence with the disconnection in seven (7) business days or will provide specific information supporting why the trunks should not be disconnected. Such supporting information should include expected traffic volumes (including traffic volumes generated due to Local Number Portability) and the timeframes within which Clearwave Communications expects to need such trunks. BellSouth's CISC Project Manager and Circuit Capacity Manager (CCM) will discuss the information with Clearwave Communications to determine if agreement can be reached on the number of BellSouth Final Trunk Groups to be removed. If no agreement can be reached, BellSouth will issue disconnect orders to Clearwave Communications. The due date of these orders will be four (4) weeks after Clearwave Communications was first notified in writing of the underutilization of the trunk groups.
- 6.4.3 To the extent that any interconnection trunk group is utilized at a time-consistent busy hour of eighty percent (80%) or greater, the Parties may review the trunk

groups and, if necessary, shall negotiate in good faith for the installation of augmented facilities.

- 6.4.4 For the two-way trunk groups, BellSouth and Clearwave Communications shall monitor traffic on each interconnection trunk group that is ordered and installed. The Parties agree that within ninety (90) days of the installation of the BellSouth two-way trunk or trunks, the trunks will be utilized at 60 percent (60%) of the time consistent busy hour utilization level. The Parties agree that within one hundred eighty (180) days of the installation of a trunk or trunks, the trunks will be utilized at eighty percent (80%) of the time consistent busy hour utilization level. Any trunk or trunks not meeting the minimum thresholds set forth in this Section are defined as "under-utilized" trunks. BellSouth will request the disconnection of any under-utilized two-way trunk(s) and Clearwave Communications shall refund to BellSouth the associated nonrecurring and recurring trunk and facility charges paid by BellSouth, if any.
- 6.4.4.1 BellSouth's CISC will notify Clearwave Communications of any under-utilized two-way trunk groups and the number of trunks that BellSouth wishes to disconnect. BellSouth will provide supporting information either by email or facsimile to the designated Clearwave Communications interface. Clearwave Communications will provide concurrence with the disconnection in seven (7) business days or will provide specific information supporting why the two-way trunks should not be disconnected. Such supporting information should include expected traffic volumes (including traffic volumes generated due to Local Number Portability) and the timeframes within which Clearwave Communications expects to need such trunks. BellSouth's CISC Project Manager and CCM will discuss the information with Clearwave Communications to determine if agreement can be reached on the number of trunks to be removed. If no agreement can be reached, Clearwave Communications will issue disconnect orders to BellSouth. The due date of these orders will be four (4) weeks after Clearwave Communications was first notified in writing of the under-utilization of the trunk groups.
- 6.4.4.2 To the extent that any interconnection trunk group is utilized at a time-consistent busy hour of eighty percent (80%) or greater, the Parties may review the trunk groups and, if necessary, shall negotiate in good faith for the installation of augmented facilities.

7 Local Dialing Parity

7.1 BellSouth and Clearwave Communications shall provide local and toll dialing parity, as defined in FCC rules and regulations, with no unreasonable dialing delays. Dialing parity shall be provided for all originating Telecommunications Services that require dialing to route a call.

8 Interconnection Compensation

- 8.1 Compensation for Call Transport and Termination for Local Traffic, ISP-Bound Traffic and IntraLATA Toll Traffic
- 8.1.1 For the purposes of this Attachment and for intercarrier compensation for Local Traffic exchanged between the Parties pursuant to this Attachment, Local Traffic is defined as any telephone call that originates from a calling party located in one exchange and terminates in either the same exchange, or other local calling area associated with the originating calling party's exchange as defined and specified in Section A3 of BellSouth's GSST.
- 8.1.1.1 Additionally, Local Traffic includes any cross boundary, voice-to-voice intrastate, interLATA or interstate, interLATA calls established as a local call by the ruling regulatory body.
- 8.1.2 For purposes of this Attachment and for intercarrier compensation for ISP-Bound Traffic exchanged between the Parties, ISP-Bound Traffic is defined as calls to an information service provider or Internet Service Provider (ISP) that are dialed by using a local dialing pattern (seven (7) or ten (10) digits) by a calling party in one (1) exchange to an ISP server or modem in either the same exchange or other local calling area associated with the originating exchange as defined and specified in Section A3 of BellSouth's GSST. ISP-Bound Traffic is not Local Traffic subject to reciprocal compensation, but instead is information access traffic subject to the FCC's jurisdiction.
- 8.1.3 Neither Party shall pay compensation to the other Party for per minute of use rate elements as set forth in Exhibit A associated with the Call Transport and Termination of Local Traffic or ISP-Bound Traffic.
- 8.1.4 The appropriate elemental rates set forth in Exhibit A shall apply for Transit Traffic as described in this Attachment and for MTA as described in this Attachment.
- 8.1.5 Neither Party shall represent Switched Access Traffic as Local Traffic or ISP-Bound Traffic for purposes of determining compensation for the call.
- 8.1.6 IntraLATA Toll Traffic is defined as all traffic, regardless of transport protocol method, that originates and terminates within a single LATA that is not Local Traffic or ISP-Bound traffic under this Attachment.
- 8.1.6.1 For terminating its intraLATA toll traffic on the other Party's network, the originating Party will pay the terminating Party BellSouth's current intrastate or interstate, whichever is appropriate, terminating switched access tariff rates as set forth in BellSouth's intrastate Access Services Tariffs and/or BellSouth's FCC No. 1 Tariff as filed and in effect with the FCC or appropriate Commission. The

appropriate charges will be determined by the routing of the call. Additionally, if one (1) Party is the other Party's customer's presubscribed interexchange carrier or if one (1) Party's customer uses the other Party as an interexchange carrier on a 101XXXX basis, the originating party will charge the other Party the appropriate BellSouth originating switched access tariff rates as set forth in BellSouth's intrastate Access Services Tariff and/or BellSouth's FCC No. 1 Tariff as filed and in effect with the FCC or appropriate Commission.

- 8.1.7 If Clearwave Communications assigns NPA/NXXs to specific BellSouth rate centers within the LATA and assigns numbers from those NPA/NXXs to Clearwave Communications customer physically located outside of that LATA, BellSouth traffic originating from within the LATA where the NPA/NXXs are assigned and delivered to a Clearwave Communications customer physically located outside of such LATA, shall not be deemed Local Traffic. Further, Clearwave Communications agrees to identify such interLATA traffic to BellSouth and to compensate BellSouth for originating and transporting such interLATA traffic to Clearwave Communications at BellSouth's FCC No. 1 Tariff rates.
- 8.2 If Clearwave Communications does not identify such interLATA traffic to BellSouth, BellSouth will determine which whole Clearwave Communications NPA/NXXs on which to charge the applicable rates for originating network access service as reflected in BellSouth's intrastate Access Services Tariff and/or BellSouth's FCC No. 1 Tariff. BellSouth shall make appropriate billing adjustments if Clearwave Communications can provide sufficient information for BellSouth to determine whether or not said traffic is Local or ISP-Bound Traffic.

8.3 Jurisdictional Reporting

- 8.3.1 <u>Percent Local Use (PLU).</u> Each Party shall report to the other a PLU factor. The application of the PLU will determine the amount of local or ISP-Bound minutes to be billed to the other Party. Each Party shall update its PLU on the first of January, April, July and October of the year and shall send it to the other Party to be received no later than thirty (30) days after the first of each such month based on local and ISP-Bound usage for the past three (3) months ending the last day of December, March, June and September, respectively. Requirements associated with PLU calculation and reporting shall be as set forth in BellSouth's Jurisdictional Factors Reporting Guide.
- 8.3.2 <u>Percent Local Facility (PLF).</u> Each Party shall report to the other a PLF factor. The application of the PLF will determine the portion of switched dedicated transport to be billed per the local jurisdiction rates. The PLF shall be applied to Multiplexing, Local Channel and Interoffice Channel Switched Dedicated Transport utilized in the provision of local interconnection trunks. Each Party shall update its PLF on the first of January, April, July and October of the year and shall send it to the other Party to be received no later than thirty (30) days after the first

of each such month to be effective the first bill period the following month, respectively. Requirements associated with PLF calculation and reporting shall be as set forth in BellSouth's Jurisdictional Factors Reporting Guide.

- 8.3.3 Percent Interstate Usage (PIU). Each Party shall report to the other the projected PIU factors, including but not limited to PIU associated with facilities (PIUE) and Terminating PIU (TPIU) factors. All jurisdictional report requirements, rules and regulations for Interexchange Carriers specified in BellSouth's intrastate Access Services Tariff will apply to Clearwave Communications. After interstate and intrastate traffic percentages have been determined by use of PIU procedures, the PLU and PLF factors will be used for application and billing of local interconnection. Each Party shall update its PIUs on the first of January, April, July and October of the year and shall send it to the other Party to be received no later than thirty (30) days after the first of each such month, for all services showing the percentages of use for the past three (3) months ending the last day of December, March, June and September. Additional requirements associated with PIU calculations and reporting shall be as set forth in BellSouth's Jurisdictional Factors Reporting Guide.
- 8.3.4 Notwithstanding the provisions in Sections 8.3.1, 8.3.2, and 8.3.3 above, where BellSouth has message recording technology that identifies the jurisdiction of traffic terminated as defined in this Agreement, such information shall, at BellSouth's option, be utilized to determine the appropriate jurisdictional reporting factors (i.e., PLU, PIU, and/or PLF), in lieu of those provided by Clearwave Communications. In the event that BellSouth opts to utilize its own data to determine jurisdictional reporting factors, BellSouth shall notify Clearwave Communications at least fifteen (15) days prior to the beginning of the calendar quarter in which BellSouth will begin to utilize its own data.
- 8.3.5 Audits. On thirty (30) days written notice, Clearwave Communications must provide BellSouth the ability and opportunity to conduct an annual audit to ensure the proper billing of traffic. Clearwave Communications shall retain records of call detail for a minimum of nine (9) months from which the PLU, PLF and/or PIU can be ascertained. The audit shall be conducted during normal business hours at an office designated by Clearwave Communications. Audit requests shall not be submitted more frequently than one (1) time per calendar year. Audits shall be performed by an independent auditor chosen by BellSouth. Clearwave Communications's PLF, PLU and/or PIU shall be adjusted based upon the audit results and shall apply for the quarter the audit was completed, for the quarter prior to the completion of the audit, and for the two (2) quarters following the completion of the audit. If, as a result of an audit, Clearwave Communications is found to have overstated the PLF, PLU and/or PIU by twenty percentage points (20%) or more, Clearwave Communications shall reimburse BellSouth for the cost of the audit.

- 8.4 <u>Compensation for IntraLATA 8XX Traffic.</u> Each Party shall pay the other the appropriate switched access charges set forth in the BellSouth's intrastate Access Services tariff and/or BellSouth's FCC No. 1 Tariff. Clearwave Communications will pay BellSouth the database query charge as set forth in the applicable BellSouth intrastate Access Services Tariff and/or BellSouth's FCC No. 1 Tariff. Clearwave Communications will be responsible for any applicable Common Channel Signaling (SS7) charges.
- 8.4.1 <u>Records for 8XX Billing.</u> Where technically feasible, each Party will provide to the other Party the appropriate records, in accordance with industry standards, necessary for billing intraLATA 8XX providers. The records provided will be in a standard EMI format.
- 8.4.2 <u>8XX Toll Free Dialing Ten Digit Screening Service (8XX TFD).</u> BellSouth's provision of 8XX TFD to Clearwave Communications requires interconnection from Clearwave Communications to BellSouth's 8XX Signal Channel Point. Such interconnections shall be established pursuant to BellSouth's Common Channel Signaling Interconnection Guidelines and Telcordia's CCS Network Interface Specification document, TR-TSV-000905. Clearwave Communications shall establish SS7 interconnection at the BellSouth LSTPs serving the BellSouth 8XX Signal Channel Points that Clearwave Communications desires to query. The terms and conditions for 8XX TFD are set out in the appropriate BellSouth Access Services Tariff.
- 8.5 <u>Mutual Provision of Switched Access Service</u>
- 8.5.1 Switched Access Traffic. Switched Access Traffic is described as telephone calls requiring local transmission or switching services for the purpose of the origination or termination of Telephone Toll Service. Switched Access Traffic includes, but is not limited to, the following types of traffic: Feature Group A, Feature Group B, Feature Group C, Feature Group D, toll free access (e.g., 8XX), 900 access and their successors. Additionally, any PSTN interexchange telecommunications traffic, regardless of transport protocol method, where the originating and terminating points, end-to-end points, are in different LATAs, or are in the same LATA and the Parties' Switched Access services are used for the origination or termination of the call, shall be considered Switched Access Traffic. Irrespective of transport protocol method or method of originating or terminating the call, a call that originates in one LATA and terminates in another LATA (i.e., the end-toend points of the call) or a call in which the Parties' Switched Access Services are used for the origination or termination of the call, shall be considered Switched Access Traffic.
- 8.5.2 If a BellSouth end user chooses Clearwave Communications as their presubscribed interexchange carrier, or if a BellSouth end user uses Clearwave Communications as an interexchange carrier on a 101XXXX basis, BellSouth will charge Clearwave

Communications the appropriate BellSouth tariff charges for originating switched access services.

- 8.5.3 Where the originating Party delivers a call to the terminating Party over switched access facilities, the originating Party will pay the terminating Party terminating, switched access charges as set forth in BellSouth's intrastate Access Services Tariff and/or BellSouth's FCC No. 1 Tariff, as appropriate.
- 8.5.4 When Clearwave Communications's end office switch provides an access service connection to or from an IXC by a direct trunk group to the IXC utilizing BellSouth facilities, each Party will provide its own access services to the IXC and bill on a multi-bill, multi-tariff meet-point basis. Each Party will bill its own access services rates to the IXC with the exception of the interconnection charge. The interconnection charge will be billed by Clearwave Communications as the Party providing the end office function. Each party will use the Multiple Exchange Carrier Access Billing (MECAB) guidelines to establish Meet Point Billing for all applicable traffic. The Parties shall utilize a thirty (30) day billing period.
- 8.5.4.1 When Clearwave Communications's end office subtends the BellSouth Access Tandem switch for receipt or delivery of switched access traffic and provides an access service connection to or from an IXC via BellSouth's Access Tandem switch, BellSouth, as the tandem company agrees to provide to Clearwave Communications, as the End Office Company, as defined in MECAB, at no charge, all the switched access detail usage data, recorded at the access tandem, within no more than sixty (60) days after the recording date. Each Party will notify the other when it is not feasible to meet these requirements. As business requirements change, data reporting requirements may be modified as necessary.
- 8.5.5 BellSouth, as the tandem provider company, will retain for a minimum period of sixty (60) days, access message detail sufficient to recreate any data that is lost or damaged by the tandem provider company or any third party involved in processing or transporting data.
- 8.5.6 Clearwave Communications agrees not to deliver switched access traffic to BellSouth for termination except over Clearwave Communications ordered switched access trunks and facilities.
- 8.6 <u>Transit Traffic</u>
- 8.6.1 BellSouth shall provide tandem switching and transport services for Clearwave Communications's Transit Traffic. Rates for local Transit Traffic and ISP-Bound Transit Traffic shall be the applicable rate elements for Tandem Switching, Common Transport and Tandem Intermediary Charge as set forth in Exhibit A. Rates for Switched Access Transit Traffic shall be the applicable charges as set forth in BellSouth's intrastate Access Services Tariff and/or BellSouth's FCC No. 1 Tariff. Billing associated with all Transit Traffic shall be pursuant to MECAB

guidelines. Traffic between Clearwave Communications and Wireless Type 1 third parties or Wireless Type 2A third parties that do not engage in Meet Point Billing with BellSouth shall not be treated as Transit Traffic from a routing or billing perspective until such time as such traffic is identifiable as Transit Traffic.

- 8.6.2 The delivery of traffic that transits the BellSouth network is excluded from any BellSouth billing guarantees. BellSouth agrees to deliver Transit Traffic to the terminating carrier; provided, however, that Clearwave Communications is solely responsible for negotiating and executing any appropriate contractual agreements with the terminating carrier for the exchange of Transit Traffic through the BellSouth network. BellSouth will not be liable for any compensation to the terminating carrier or to Clearwave Communications. In the event that the terminating third party carrier imposes on BellSouth any charges or costs for the delivery of Transit Traffic, Clearwave Communications shall reimburse BellSouth for such charges or costs.
- 8.7 For purposes of intercarrier compensation, BellSouth will not be responsible for any compensation associated with the exchange of traffic between Clearwave Communications and a CLEC utilizing BellSouth switching. Where technically feasible, BellSouth will use commercially reasonable efforts to provide records to Clearwave Communications to identify those CLECs utilizing BellSouth switching with whom Clearwave Communications has exchanged traffic. Such traffic shall not be considered Transit Traffic from a routing or billing perspective, but instead will be considered as traffic exchanged solely between Clearwave Communications and the CLEC utilizing BellSouth switching.
- 8.7.1 Clearwave Communications is solely responsible for negotiating and executing any appropriate contractual agreements with the terminating carrier for the exchange of traffic with a CLEC utilizing BellSouth switching. BellSouth will not be liable for any compensation to the terminating carrier or to Clearwave Communications. In the event that the terminating third party carrier imposes on BellSouth any charges or costs for the delivery of such traffic, Clearwave Communications shall reimburse BellSouth for all such charges or costs.
- 8.8 Clearwave Communications shall send all IntraLATA toll traffic to be terminated by an independent telephone company to the End User's IntraLATA toll provider and shall not send such traffic to BellSouth as Transit Traffic. IntraLATA toll traffic shall be any traffic that originates outside of the terminating independent telephone company's local calling area.

9 Ordering Charges

9.1 The facilities purchased pursuant to this Attachment shall be ordered via the ASR process.

Version: 4Q05 Standard ICA 11/30/05

9.2 The rates, terms and conditions associated with submission and processing of ASRs are as set forth in BellSouth's FCC No. 1 Tariff, Section 5.

10 Basic 911 and E911 Interconnection

- 10.1 Basic 911 and E911 provides a caller access to the applicable emergency service bureau by dialing 911.
- 10.2 <u>Basic 911 Interconnection.</u> BellSouth will provide to Clearwave Communications a list consisting of each municipality that subscribes to Basic 911 service. The list will also provide, if known, the E911 conversion date for each municipality and, for network routing purposes, a ten (10) digit directory number representing the appropriate emergency answering position for each municipality subscribing to 911. Clearwave Communications will be required to arrange to accept 911 calls from its end users in municipalities that subscribe to Basic 911 service and translate the 911 call to the appropriate ten (10) digit directory number as stated on the list provided by BellSouth. Clearwave Communications will be required to route that call to the appropriate PSAP. When a municipality converts to E911 service, Clearwave Communications will be required to begin using E911 procedures.
- 10.3 E911 Interconnection. Clearwave Communications shall install a minimum of two (2) dedicated trunks originating from its SWC and terminating to the appropriate E911 tandem. The SWC must be in the same LATA as the E911 tandem. The dedicated trunks shall be, at a minimum, DS0 level trunks configured as part of a digital (one point five forty-four (1.544) Mb/s) interface (DS1 facility). The configuration shall use CAMA-type signaling with MF pulsing or SS7/ISUP signaling either of which shall deliver ANI with the voice portion of the call. If SS7/ISUP connectivity is used, Clearwave Communications shall follow the procedures as set forth in Appendix A of the CLEC Users Guide to E911 for Facility Based Providers that is located on the BellSouth Interconnection Web site. If the user interface is digital, MF pulses as well as other AC signals shall be encoded per the u-255 Law convention. Clearwave Communications will be required to provide BellSouth daily updates to the E911 database. Clearwave Communications will be required to forward 911 calls to the appropriate E911 tandem along with ANI based upon the current E911 end office to tandem homing arrangement as provided by BellSouth. If the E911 tandem trunks are not available, Clearwave Communications will be required to route the call to a designated seven (7) digit or ten (10) digit local number residing in the appropriate PSAP. This call will be transported over BellSouth's interoffice network and will not carry the ANI of the calling party. Clearwave Communications shall be responsible for providing BellSouth with complete and accurate data for submission to the 911/E911 database for the purpose of providing 911/E911 to its end users.

- 10.4 Trunks and facilities for 911 Interconnection may be ordered by Clearwave Communications from BellSouth pursuant to the terms and conditions set forth in this Attachment.
- 10.5 The detailed practices and procedures for 911/E911 interconnection are contained in the E911 Local Exchange Carrier Guide For Facility-Based Providers that is located on the BellSouth Interconnection Services Web site.

11 SS7 Network Interconnection

- 11.1 <u>SS7 Signaling.</u> Both Parties will utilize LEC-to-LEC SS7 Signaling, where available, in conjunction with all traffic in order to enable interoperability of CLASS features and functions except for call return. SS7 signaling parameters will be provided, including but not limited to ANI, originating line information (OLI) calling company category and charge number. Privacy indicators will be honored, and the Parties will exchange Transactional Capabilities Application Part (TCAP) messages to facilitate SS7 based features between the respective networks. Neither Party shall alter the SS7 parameters, or be a party to altering such parameters, or knowingly pass SS7 parameters that have been altered in order to circumvent appropriate interconnection charges. Nothing herein shall obligate or otherwise require BellSouth to send SS7 messages or call-related database queries to Clearwave Communications's or any other third party's call-related database, unless otherwise agreed to by the Parties under a separate agreement.
- 11.2 <u>Signaling Call Information</u>. BellSouth and Clearwave Communications will send and receive ten (10) digits for Local Traffic. Additionally, BellSouth and Clearwave Communications will exchange the proper call information, (i.e., originated call company number and destination call company number, CIC, and OZZ) including all proper translations for routing between networks and any information necessary for billing.
- 11.3 SS7 Network Interconnection is the interconnection of Clearwave Communications LSTP switches or Clearwave Communications local or tandem switching systems with BellSouth STP switches. This interconnection provides connectivity that enables the exchange of SS7 messages among BellSouth switching systems and databases, Clearwave Communications local or tandem switching systems, and other third party switching systems directly connected to the BellSouth SS7 network.
- 11.3.1 The connectivity provided by SS7 Network Interconnection shall fully support the functions of BellSouth switching systems and databases and Clearwave Communications or other third party switching systems with A-link access to the BellSouth SS7 network.
- 11.3.2 If traffic is routed based on dialed or translated digits between a Clearwave Communications local switching system and a BellSouth or other third party local

Version: 4Q05 Standard ICA 11/30/05

switching system, either directly or via a BellSouth tandem switching system, then it is a requirement that the BellSouth SS7 network convey via SS7 Network Interconnection the TCAP messages that are necessary to provide Call Management services (i.e., Automatic Callback, Automatic Recall, and Screening List Editing) between the Clearwave Communications LSTP switches and BellSouth or other third party local switch.

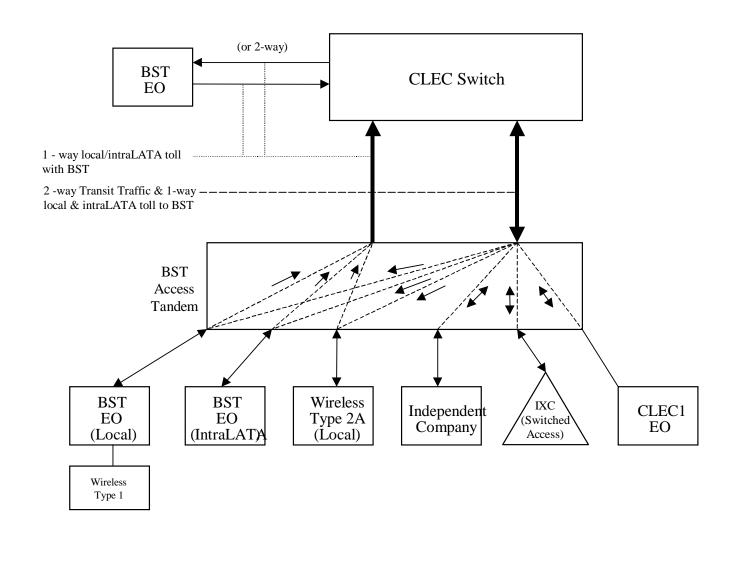
- 11.3.3 SS7 Network Interconnection shall provide:
- 11.3.3.1 Signaling Data Link functions, as specified in ANSI T1.111.2;
- 11.3.3.2 Signaling Link functions, as specified in ANSI T1.111.3; and
- 11.3.3.3 Signaling Network Management functions, as specified in ANSI T1.111.4.
- 11.3.4 SS7 Network Interconnection shall provide all functions of the SCCP necessary for Class 0 (basic connectionless) service as specified in ANSI T1.112. This includes GTT and SCCP Management procedures as specified in ANSI T1.112.4. Where the destination signaling point is a BellSouth switching system or DB, or is another third party local or tandem switching system directly connected to the BellSouth SS7 network, SS7 Network Interconnection shall include final GTT of messages to the destination and SCCP Subsystem Management of the destination. Where the destination signaling point is a Clearwave Communications local or tandem switching system, SS7 Network Interconnection shall include intermediate GTT of messages to a gateway pair of Clearwave Communications LSTPs and shall not include SCCP Subsystem Management of the destination.
- 11.3.5 SS7 Network Interconnection shall provide all functions of the ISUP as specified in ANSI T1.113.
- 11.3.6 SS7 Network Interconnection shall provide all functions of the TCAP as specified in ANSI T1.114.
- 11.3.7 If Internetwork MRVT and SRVT become approved ANSI standards and available capabilities of BellSouth STPs, SS7 Network Interconnection may provide these functions of the OMAP.
- 11.4 <u>Interface Requirements.</u> The following SS7 Network Interconnection interface options are available to connect Clearwave Communications or Clearwave Communications-designated local or tandem switching systems or signaling transfer point switches to the BellSouth SS7 network:
- 11.4.1 A-link interface from Clearwave Communications local or tandem switching systems; and
- 11.4.2 B-link interface from Clearwave Communications STPs.

Version: 4Q05 Standard ICA 11/30/05

- 11.4.3 The Signaling Point of Interconnection for each link shall be located at a crossconnect element in the central office where the BellSouth STP is located. There shall be a DS1 or higher rate transport interface at each of the signaling points of interconnection. Each signaling link shall appear as a DS0 channel within the DS1 or higher rate interface.
- 11.4.4 BellSouth shall provide intraoffice diversity between the Signaling Point of Interconnection and the BellSouth STP, so that no single failure of intraoffice facilities or equipment shall cause the failure of both B-links in a layer connecting to a BellSouth STP.
- 11.4.5 The protocol interface requirements for SS7 Network Interconnection include the MTP, ISUP, SCCP, and TCAP. These protocol interfaces shall conform to the applicable industry standard technical references.
- 11.4.6 BellSouth shall set message screening parameters to accept messages from Clearwave Communications local or tandem switching systems destined to any signaling point in the BellSouth SS7 network with which the Clearwave Communications switching system has a valid signaling relationship.
- 11.5 <u>Rates.</u> The Parties shall institute a "bill and keep" compensation plan under which neither Party will charge the other Party recurring and nonrecurring charges as set forth in Exhibit A for CCS7signaling messages associated with Local Traffic. The portion of CCS7 signaling messages utilized for Local Traffic, which are subject to bill and keep in accordance with this section, shall be determined based upon the application of the applicable signaling factors set forth in BellSouth's Jurisdictional Factors Reporting Guide. The remaining portion of the CCS7 signaling messages, signaling ports, and signaling links, i.e. the portion associated with interstate calls and with intrastate non-local calls, shall be billed in accordance with the applicable BellSouth intrastate Access Services Tariff and BellSouth's FCC No. 1 Tariff for switched access services.

Basic Architecture

Exhibit B

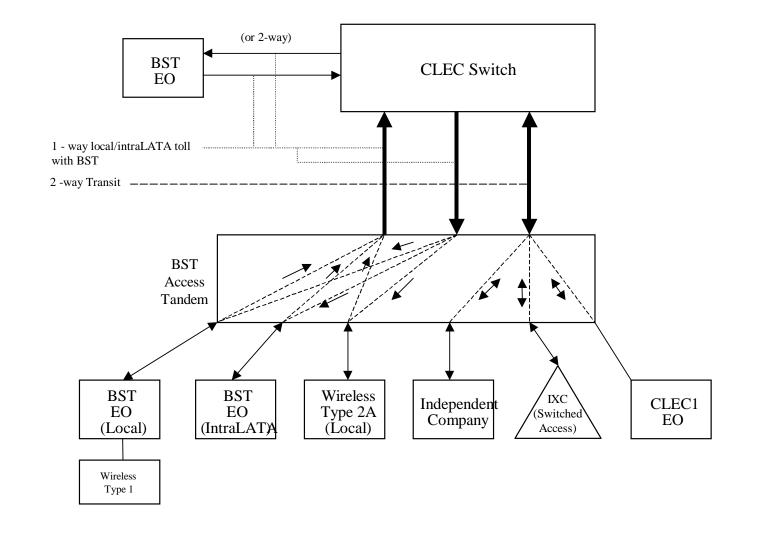


Version: 4Q0 11/30/05

Attachment 3 Page 29

Exhibit C

One-Way Architecture



Version: 4Q0 11/30/05 **Two-Way Architecture**

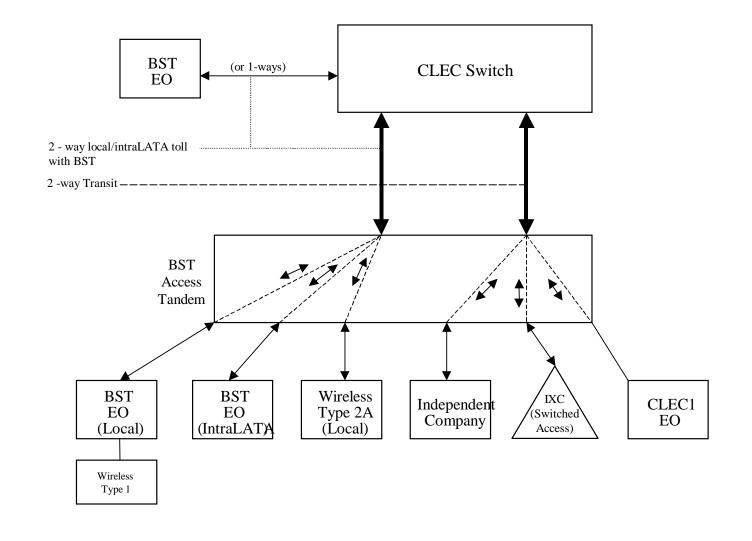
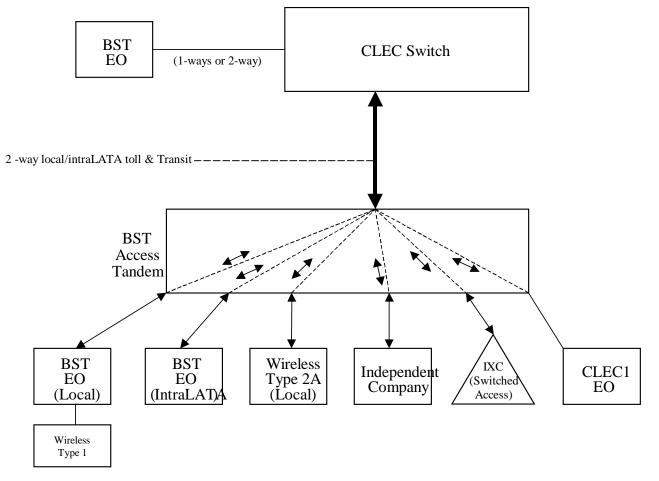


Exhibit D

Attachment 3 Page 31

Exhibit E

Supergroup Architecture



Version: 4Q05 Stanuaru ICA 11/30/05

| LOCAL INTE | RCONNECTION - Kentucky | | | | | | | | | | | | Attachment: | | | |
|---------------|--|-----------|---------|---------------------|----------------|-----------------|-----------------|-----------|----------------|--------|-----------|-----------|-------------|-------------|-------------------------|------------|
| | | | ľ | | | | | | | | Svc Order | Svc Order | Incremental | Incremental | Incremental | Incrementa |
| | | | | | | | | | | | Submitted | Submitted | Charge - | Charge - | Charge - | Charge - |
| | | Interi | | | USOC | | | | | | Elec | Manually | Manual Svc | Manual Svc | Manual Svc Order vs. | Manual Sv |
| CATEGORY | RATE ELEMENTS | m | Zone | BCS | | | | RATES(\$) | | | per LSR | | Order vs. | Order vs. | | Order vs. |
| | | m | | | | | | | | | P | | Electronic- | Electronic- | Electronic- | Electronic |
| | | | | | | | | | | | | | 1st | Add'l | Disc 1st | Disc Add'l |
| | | | | | | | | - | | | | | | | 2.00 101 | 210071441 |
| | | | | | | Rec | Nonrec | | Nonrecurring | | | | | Rates(\$) | | |
| | | | | | - | | First | Add'l | First | Add'l | SOMEC | SOMAN | SOMAN | SOMAN | SOMAN | SOMAN |
| | | | | | | | | | | | | | | | | <u> </u> |
| | CONNECTION (CALL TRANSPORT AND TERMINATION) "bk" beside a rate indicates that the Parties have agreed to bi | llandk | oon for | that alamant nursu | iont to the to | mo and conditi | ana in Attachn | ant 2 | | | | | | | | L |
| | M SWITCHING | | eep ioi | that element purst | | | | lent 5. | | | r | | | | | |
| TANDE | Tandem Switching Function Per MOU | | | | | 0.0006772bk | | | | | | | | | | - |
| | Multiple Tandem Switching, per MOU (applies to intial tandem | | 1 | | | 0.000077208 | | | | | | | | | | |
| | only) | | | | | 0.0006772 | | | | | | | | | | |
| | Tandem Intermediary Charge, per MOU* | | | | | 0.0025 | | | | | | | | | | |
| | harge is applicable only to transit traffic and is applied in add | dition to | o appli | cable switching and | d/or intercon | nection charges | | | | | | | | | | |
| | CHARGE | | 1 | | | | | | | | | | | | | |
| | Installation Trunk Side Service - per DS0 | | | OHD | TPP6X | | 21.58 | 8.13 | | | | | | | | |
| | Installation Trunk Side Service - per DS0 | | | OHD | TPP9X | | 21.58 | 8.13 | | | | | | | | 1 |
| | Dedicated End Office Trunk Port Service-per DS0** | | | OHD | TDEOP | 0.00 | | | | | | | | | | |
| | Dedicated End Office Trunk Port Service-per DS1** | | | OH1 OH1MS | TDE1P | 0.00 | | | | | | | | | | |
| | Dedicated Tandem Trunk Port Service-per DS0** | | | OHD | TDWOP | 0.00 | | | | | | | | | | |
| | Dedicated Tandem Trunk Port Service-per DS1** | | | OH1 OH1MS | TDW1P | 0.00 | | | | | | | | | | <u> </u> |
| | rate element is recovered on a per MOU basis and is included | l in the | End Of | fice Switching and | Tandem Swit | tching, per MOl | J rate elements | 5 | 1 | | | | 1 | 1 | 1 | T |
| | ON TRANSPORT (Shared) | | | | _ | 0.0000001.1 | | | | | | | | | | <u> </u> |
| | Common Transport - Per Mile, Per MOU | | - | | - | 0.0000030bk | | | | | | | | | | ł |
| | Common Transport - Facilities Termination Per MOU | | | | | 0.0007466bk | | | | | | | | | | |
| LOCAL INTERC | CONNECTION (DEDICATED TRANSPORT) DFFICE CHANNEL - DEDICATED TRANSPORT | | | | | | | | | | | | | | | <u> </u> |
| INTERC | Interoffice Channel - Dedicated Transport - 2-Wire Voice Grade - | | | | | | | | | | | | | | | |
| | Per Mile per month | | | онм | 1L5NF | 0.01 | | | | | | | | | | |
| | Interoffice Channel - Dedicated Transport- 2- Wire Voice Grade - | | - | | ILSINI | 0.01 | | | | | | | | | | - |
| | Facility Termination per month | | | ОНМ | 1L5NF | 29.11 | 47.34 | 31.78 | 22.77 | 8.75 | | | | | | |
| | Interoffice Channel - Dedicated Transport - 56 kbps - per mile | | | 0.111 | 120111 | 20.11 | | 01110 | | 0.10 | | | | | | |
| | per month | | | ОНМ | 1L5NK | 0.0115 | | | | | | | | | | |
| | Interoffice Channel - Dedicated Transport - 56 kbps - Facility | | 1 | - | - | | | | | | | | | | | |
| | Termination per month | | | OHM | 1L5NK | 20.97 | 47.35 | 31.78 | 22.77 | 8.75 | | | | | | |
| | Interoffice Channel - Dedicated Transport - 64 kbps - per mile | | | | | | | | | | | | | | | |
| | per month | | | OHM | 1L5NK | 0.0115 | | | | | | | | | | |
| | Interoffice Channel - Dedicated Transport - 64 kbps - Facility | | | | | | | | | | | | | | | |
| | Termination per month | | | OHM | 1L5NK | 20.97 | 47.35 | 31.78 | 22.77 | 8.75 | | | | | | |
| | Interoffice Channel - Dedicated Channel - DS1 - Per Mile per | | | | | | | | | | | | | | | |
| | month | | | OH1, OH1MS | 1L5NL | 0.23 | | | | | | | | | | |
| | Interoffice Channel - Dedicated Tranport - DS1 - Facility | | | | | | | | | | | | | | | |
| | Termination per month | | | OH1, OH1MS | 1L5NL | 96.04 | 105.52 | 98.46 | 23.09 | 20.49 | | | | | | |
| | Interoffice Channel - Dedicated Transport - DS3 - Per Mile per | | | | | | | | | | | | | | | |
| | month | | | OH3, OH3MS | 1L5NM | 4.97 | | | | | | | | | | <u> </u> |
| | Interoffice Channel - Dedicated Transport - DS3 - Facility | | | | 41 51 11 4 | 4 475 45 | 005 40 | 040.04 | 00.57 | 07.75 | | | | | | |
| | Termination per month CHANNEL - DEDICATED TRANSPORT | | - | OH3, OH3MS | 1L5NM | 1,175.15 | 335.40 | 219.24 | 89.57 | 87.75 | | | | | | ł |
| | Local Channel - Dedicated - 2-Wire Voice Grade per month | | | ОНМ | TEFV2 | 18.57 | 265.78 | 46.96 | 46.79 | 4.98 | | | | | | |
| | Local Channel - Dedicated - 2-Wile Voice Grade per month | | | OHM | TEFV2 TEFV4 | 19.86 | 265.78 | 40.90 | 46.79 | 4.90 | | | | | | |
| | Local Channel - Dedicated - 4-wire voice Grade per month | | | OHM OH1 | TEFV4 | 40.46 | 266.48 | 47.65 | 47.54 30.21 | 5.73 | | | ł | ł | ł | <u> </u> |
| ├──┼──┤ | | | 1 | 0.11 | 121110 | 40.40 | 203.00 | 170.31 | JU.21 | 21.07 | | | | | | |
| | Local Channel - Dedicated - DS3 Facility Termination per month | | 1 | ОНЗ | TEFHJ | 576.05 | 551.38 | 338.08 | 173.00 | 120.42 | | | | | | |
| | INTERCONNECTION MID-SPAN MEET | | 1 | | | 0.0.00 | 0000 | 000.00 | | .20.72 | t | | | | | <u> </u> |
| | Local Channel - Dedicated - DS1 per month | | 1 | OH1MS | TEFHG | 0.00 | 0.00 | | | | | | | | | |
| | Local Channel - Dedicated - DS3 per month | 1 | 1 | OH3MS | TEFHJ | 0.00 | 0.00 | | | | 1 | | ĺ | ĺ | ĺ | <u> </u> |
| MULTIF | PLEXERS | | | | | | | | | | | | | | | |
| | Channelization - DS1 to DS0 Channel System | | | OH1, OH1MS | SATN1 | 113.33 | 101.40 | 71.60 | 13.79 | 13.04 | | | | | | |
| | DS3 to DS1 Channel System per month | | | OH3, OH3MS | SATNS | 158.20 | 199.23 | 118.62 | 50.16 | 48.59 | | | | | | |
| | DS3 Interface Unit (DS1 COCI) per month | | | OH1, OH1MS | SATCO | 11.80 | 10.07 | 7.08 | | | | | | | | |
| SIGNALING (CO | | | | | | | | | | | | | | | | |
| NOTE:" | bk" beside a rate indicates that the parties have agreed to bill | and ke | ep for | | | | | | | | | | | | | |
| | CCS7 Signaling Connection, Per 56Kbps Facility A-Link DS1 | | | UDB | TPP6A | 20.71 | 43.56 | 43.56 | 22.45 | 22.45 | | | | | | |
| | CCS7 Signaling Connection, Per 56Kbps Facility A-Link DS3 | | | UDB | TPP9A | 20.71 | 43.56 | 43.56 | 22.45 | 22.45 | | | | | | 1 |

| LOCAL INTE | RCONNECTION - Kentucky | | | | | | | | | | | | Attachment: | 3 Exh: A | | |
|------------|---|-------------|------|-----|-------|-------------|--------------------------------------|-------|-------|-------|---------------|-----------|-------------|--|-------------------------------------|----------|
| CATEGORY | RATE ELEMENTS | Interi m | Zone | BCS | USOC | | RATES(\$) | | | | | Submitted | Charge - | Incremental Charge - Manual Svc Order vs. Electronic- Add'l | Charge - Manual Svc Order vs. | Charge - |
| | | | | | | _ | Nonrecurring Nonrecurring Disconnect | | | | OSS Rates(\$) | | | | | |
| | | | | | | Rec | First | Add'l | First | Add'l | SOMEC | SOMAN | SOMAN | SOMAN | SOMAN | SOMAN |
| | CCS7 Signaling Connection, Per 56Kbps Facility B-Link DS1 | | | UDB | TPP6B | 20.71 | 43.56 | 43.56 | 22.45 | 22.45 | | | | | | 1 |
| | CCS7 Signaling Connection, Per 56Kbps Facility B-Link DS3 | | | UDB | TPP9B | 20.71 | 43.56 | 43.56 | 22.45 | 22.45 | | | | | | |
| | CCS7 Signaling Termination, Per STP Port | | | UDB | PT8SX | 151.39 | | | | | | | | | | |
| | CCS7 Signaling Usage, Per Call Setup Message | | | | | 0.0000164bk | | | | | | | | | | |
| | CCS7 Signaling Usage, Per TCAP Message | | | | | 0.0000656bk | | | | | | | | | | |
| | CCS7 Signaling Usage, Per ISUP Message | | | | | 0.0000164bk | | | | | | | | | | |
| | CCS7 Signaling Usage Surrogate, per link per LATA | | | UDB | STU56 | 751.08bk | | | | | | | | | | |
| | CCS7 Signaling Point Code, per Originating Point Code Establishment or Change, per STP affected | | | UDB | CCAPO | | 46.02 | 46.02 | 56.43 | 56.43 | | | | | | |
| | CCS7 Signaling Point Code, per Destination Point Code Establishment or Change, Per Stp Affected | | | UDB | CCAPD | | 46.02 | 46.02 | 56.43 | 56.43 | | | | | | |
| | CCS7 Signaling Connection, Switched access service, interface groups, transmissiom paths 6 DS1 level path with bit stream signaling | | | UDB | TPP6X | 20.71 | 43.56 | 43.56 | 22.45 | 22.45 | | | | | | |
| | CCS7 Signaling Connection, Switched access service, interface groups, transmissiom paths 9 DS3 level path with bit stream signaling | | | UDB | TPP9X | 20.71 | 43.56 | 43.56 | 22.45 | 22.45 | | | | | | |

Attachment 4

BellSouth Collocation

Table of Contents

| 1. | Scope of Attachment |
|-----|---|
| 2 | Optional Reports |
| 3 | Collocation Options7 |
| 4 | Occupancy13 |
| 5 | Use of Collocation Space15 |
| 6 | Ordering and Preparation of Collocation Space23 |
| 7 | Construction and Provisioning |
| 8 | Rates and Charges |
| 9 | Insurance |
| 10 | Mechanics Lien45 |
| 11 | Inspections45 |
| 12 | Security and Safety Requirements45 |
| 13 | Destruction of Collocation Space |
| 14 | Eminent Domain49 |
| 15 | Nonexclusivity |
| Env | ironmental & Safety PrinciplesExhibit A |
| Rat | esExhibit B |
| Ten | nessee Regulatory Authority (TRA) Offered Language and RatesExhibit C |

BELLSOUTH COLLOCATION

1. Scope of Attachment

1.1 <u>BellSouth Premises</u>

- 1.1.1 The rates, terms and conditions contained within this Attachment shall only apply when Clearwave Communications is physically collocated as a sole occupant or as a Host within a BellSouth Premises pursuant to this Attachment. BellSouth Premises, as defined in this Attachment includes BellSouth Central Offices, and Remote Terminals (hereinafter "BellSouth Premises"). This Attachment is applicable to BellSouth Premises owned or leased by BellSouth. Where not specified, the language in this Attachment applies to both Central Office and Remote Site Collocation.
- 1.1.2 Third Party Property. If the BellSouth Premises, or the property on which it is located, is leased by BellSouth from a third party or otherwise controlled by a third party, special considerations and intervals may apply in addition to the terms and conditions of this Attachment. Additionally, where BellSouth notifies Clearwave Communications that BellSouth's agreement with a third party does not grant BellSouth the ability to provide access and use rights to others, upon Clearwave Communications's request, BellSouth will use commercially reasonable efforts to obtain the owner's consent and to otherwise secure such rights for Clearwave Communications. Clearwave Communications agrees to reimburse BellSouth for all costs incurred by BellSouth in obtaining such rights for Clearwave Communications. In cases where a third party agreement does not grant BellSouth the right to provide access and use rights to others as contemplated by this Attachment and BellSouth, is unable to secure such access and use rights for Clearwave Communications, Clearwave Communications shall be responsible for obtaining such permission to access and use such property. BellSouth shall cooperate with Clearwave Communications in obtaining such permission.

1.2 <u>Right to Occupy</u>

1.2.1 BellSouth shall offer to Clearwave Communications collocation on rates, terms and conditions that are just, reasonable, nondiscriminatory and consistent with the rules of the FCC. Subject to the rates, terms and conditions of this Attachment, where space is available and it is technically feasible, BellSouth will allow Clearwave Communications to occupy a certain area designated by BellSouth within a BellSouth Premises, or on BellSouth property upon which the BellSouth Premises is located, of a size which is specified by Clearwave Communications and agreed to by BellSouth (hereinafter "Collocation Space"). Except as otherwise specified, any references to Collocation Space shall be for physical collocation. The necessary rates, terms and conditions for a premises as defined by the FCC, other than BellSouth Premises, shall be negotiated upon reasonable request for collocation at such premises.

- 1.2.2 Neither BellSouth nor any of BellSouth's affiliates may reserve space for future use on more preferential terms than those set forth in this Attachment.
- 1.2.2.1 In all states other than Florida, the size specified by Clearwave Communications may contemplate a request for space sufficient to accommodate Clearwave Communications's growth within a twenty-four (24) month period.
- 1.2.2.2 In the state of Florida, the size specified by Clearwave Communications may contemplate a request for space sufficient to accommodate Clearwave Communications's growth within an eighteen (18) month period.
- 1.3 Space Allocation. BellSouth shall assign Clearwave Communications Collocation Space that utilizes existing infrastructure (e.g., heating, ventilation, air conditioning (HVAC), lighting and available power), if such space is available for collocation. Otherwise, BellSouth shall attempt to accommodate Clearwave Communications's requested space preferences, if any, including the provision of contiguous space for any subsequent request for collocation. In allocating Collocation Space, BellSouth shall not materially increase Clearwave Communications's cost or materially delay Clearwave Communications's occupation and use of the Collocation Space, assign Collocation Space that will impair the quality of service or otherwise limit the service Clearwave Communications wishes to offer, reduce unreasonably the total space available for physical collocation or preclude reasonable physical collocation within the BellSouth Premises. Space shall not be available for collocation if it is: (a) physically occupied by non-obsolete equipment; (b) assigned to another collocated telecommunications carrier; (c) used to provide physical access to occupied space; (d) used to enable technicians to work on equipment located within occupied space; (e) properly reserved for future use, either by BellSouth or another collocated telecommunications carrier; or (f) essential for the administration and proper functioning of the BellSouth Premises. BellSouth may segregate Collocation Space and require separate entrances for collocated telecommunications carriers to access their Collocation Space, pursuant to FCC Rules.
- 1.4 <u>Transfer of Collocation Space</u>
- 1.4.1 Clearwave Communications shall be allowed to transfer Collocation Space to another CLEC under the following conditions: (1) the BellSouth Premises is not at or near space exhaustion; (2) the transfer of space shall be contingent upon BellSouth's approval, which will not be unreasonably withheld; (3) Clearwave Communications has no unpaid, undisputed collocation charges; and (4) the transfer of the Collocation Space is in conjunction with Clearwave Communications's sale of all or substantially all, of the in-place collocation equipment to the same CLEC.
- 1.4.2 The responsibilities of Clearwave Communications shall include: (1) submitting a letter of authorization to BellSouth for the transfer; (2) entering into a transfer

agreement with BellSouth and the acquiring CLEC; and (3) returning all Security Access Devices to BellSouth. The responsibilities of the acquiring CLEC shall include: (1) submitting an application to BellSouth for the transfer of the Collocation Space; (2) satisfying all requirements of its interconnection agreement with BellSouth; (3) submitting a letter to BellSouth for the assumption of services; and (4) entering into a transfer agreement with BellSouth and Clearwave Communications.

- 1.4.3 In conjunction with a transfer of Collocation Space, any services associated with the Collocation Space shall be transferred pursuant to separately negotiated rates, terms and conditions.
- 1.5 <u>Space Reclamation</u>
- 1.5.1 In the event of space exhaust within a BellSouth Premises, BellSouth may include in its documentation for the Petition for Waiver filed with the Commission, any unutilized space in the BellSouth Premises. Clearwave Communications will be responsible for the justification of unutilized space within its Collocation Space, if the Commission requires such justification.
- 1.5.2 BellSouth may reclaim unused Collocation Space when a BellSouth Premises is at, or near, space exhaustion and Clearwave Communications cannot demonstrate that Clearwave Communications will utilize the Collocation Space in the time frames set forth below in Section 1.5.3. In the event of space exhaust or near exhaust within a BellSouth Premises, BellSouth will provide written notice to Clearwave Communications requesting that Clearwave Communications release non-utilized Collocation Space to BellSouth, when one hundred percent (100%) of the Collocation Space in Clearwave Communications's collocation arrangement is not being utilized.
- 1.5.3 Within twenty (20) days of receipt of written notification from BellSouth, Clearwave Communications shall either: (1) return the non-utilized Collocation Space to BellSouth in which case Clearwave Communications shall be relieved of all obligations for charges associated with that portion of the Collocation Space applicable from the date the Collocation Space is returned to BellSouth; or (2) for all states, with the exception of Florida, provide BellSouth with information demonstrating that the Collocation Space will be utilized within twenty-four (24) months from the date Clearwave Communications accepted the Collocation Space (Acceptance Date) from BellSouth. For Florida, Clearwave Communications shall provide information to BellSouth demonstrating that the Collocation Space will be utilized within eighteen (18) months from the Acceptance Date.
- 1.5.4 Disputes concerning BellSouth's claim of space exhaust, or near exhaust, or Clearwave Communications's refusal to return requested Collocation Space should be resolved by BellSouth and Clearwave Communications pursuant to the dispute resolution language contained in the General Terms and Conditions.

- 1.6 <u>Use of Space</u>. Clearwave Communications may only place in the Collocation Space equipment necessary for interconnection with BellSouth's services/facilities or for accessing BellSouth's unbundled network elements for the provision of Telecommunications Services, as specifically set forth in this Agreement. The Collocation Space assigned to Clearwave Communications may not be used for any purposes other than as specifically described herein, including, but not limited to office space or a place of reporting for Clearwave Communications's employees or certified suppliers.
- 1.7 <u>Rates and Charges.</u> Clearwave Communications agrees to pay the rates and charges identified in Exhibit B.
- 1.8 <u>Due Dates.</u> If any due date contained in this Attachment falls on a weekend or a national holiday, then the due date will be the next business day thereafter. For intervals of ten (10) days or less, national holidays will be excluded. For purposes of this Attachment, national holidays include the following: New Year's Day, Martin Luther King, Jr. Day, President's Day (Washington's Birthday), Memorial Day, Independence Day, Labor Day, Columbus Day, Veteran's Day, Thanksgiving Day and Christmas Day.
- 1.9 <u>Compliance.</u> Subject to Section 24 of the General Terms and Conditions of this Agreement, the Parties agree to comply with all applicable federal, state, county, local and administrative laws, rules, ordinances, regulations and codes in the performance of their obligations hereunder.

2 Optional Reports

- 2.1 <u>Space Availability Report.</u> Upon request from Clearwave Communications and at Clearwave Communications's expense, BellSouth will provide a written report (Space Availability Report) describing in detail the space that is currently available for collocation at a particular BellSouth Premises. This report will include the amount of Collocation Space available at the BellSouth Premises requested, the number of collocators present at the BellSouth Premises, any modifications in the use of the space since the last report on the BellSouth Premises requested and the measures BellSouth is taking to make additional space available for collocation arrangements. A Space Availability Report does not reserve space at the BellSouth Premises for which the Space Availability Report was requested by Clearwave Communications.
- 2.1.1 The request from Clearwave Communications for a Space Availability Report must be in writing and include the BellSouth Premises street address, as identified in the LERG, and the CLLI code for the BellSouth Premises requested. CLLI code information is located in the NECA Tariff FCC No. 4.
- 2.1.2 BellSouth will respond to a request for a Space Availability Report for a particular BellSouth Premises within ten (10) days of the receipt of such request.
- 2.1.3 BellSouth will use commercially reasonable efforts to respond in ten (10) days to a Space Availability Report request when the request includes from two (2) to five (5) BellSouth Premises within the same state. The response time for Space

Availability Report requests of more than five (5) BellSouth Premises, whether the request is for the same state or for two (2) or more states within the BellSouth Region, shall be negotiated between the Parties.

- 2.2 <u>Remote Terminal Information.</u> Upon request, BellSouth will provide Clearwave Communications with the following information concerning BellSouth's remote terminals: (i) the address of the remote terminal; (ii) the CLLI code of the remote terminal; (iii) the carrier serving area of the remote terminal; (iv) the designation of which remote terminals subtend a particular central office; and (v) the number and address of customers that are served by a particular remote terminal.
- 2.2.1 BellSouth will provide this information within thirty (30) days of a Clearwave Communications request subject to the following conditions: (i) the information will only be provided on a CD in the same format in which it appears in BellSouth's systems; and (ii) the information will only be provided for each serving wire center designated by Clearwave Communications, up to a maximum of thirty (30) wire centers per Clearwave Communications request per month per state. BellSouth will bill the nonrecurring charge pursuant to the rates in Exhibit B at the time BellSouth sends the CD.

3 Collocation Options

3.1 <u>Cageless Collocation.</u> BellSouth shall allow Clearwave Communications to collocate Clearwave Communications's equipment and facilities without requiring the construction of a cage or similar structure. BellSouth shall allow Clearwave Communications to have direct access to Clearwave Communications's equipment and facilities in accordance with Section 5.1.2 below. BellSouth shall make cageless collocation available in single bay increments. Except where Clearwave Communications's equipment requires special technical considerations (e.g., special cable racking or isolated ground plane), BellSouth shall assign cageless Collocation Space in conventional equipment rack lineups where feasible. For equipment requiring special technical considerations for such equipment pursuant to generic requirements contained in Telcordia GR-63-Core, and shall be responsible for compliance with all special technical requirements associated with such equipment.

3.2 <u>Caged Collocation</u>

3.2.1 BellSouth will make caged Collocation Space in Central Offices available in fifty (50) square foot increments. At Clearwave Communications's option and expense, Clearwave Communications will arrange with a Supplier certified by BellSouth (BellSouth Certified Supplier) to construct a collocation arrangement enclosure in accordance with BellSouth's specifications for a wire mesh enclosure prior to starting equipment installation. Where local building codes require enclosure specifications more stringent than BellSouth's wire mesh enclosure specifications, Clearwave Communications and Clearwave Communications's BellSouth Certified Supplier must comply with the more stringent local building code requirements. Clearwave Communications's BellSouth Certified Supplier

shall be responsible for filing and obtaining any and all necessary permits and/or licenses for such construction. BellSouth or BellSouth's designated agent or contractor shall provide, at Clearwave Communications's expense, documentation, which may include existing building architectural drawings, enclosure drawings, specifications, etc., necessary for Clearwave Communications's BellSouth Certified Supplier to obtain all necessary permits and/or other licenses. Clearwave Communications's BellSouth Certified Supplier shall bill Clearwave Communications directly for all work performed for Clearwave Communications. BellSouth shall have no liability for, nor responsibility to pay, such charges imposed by Clearwave Communications's BellSouth Certified Supplier. Clearwave Communications must provide the local BellSouth Central Office Building Contact with two (2) Access Keys that will allow entry into the locked enclosure. Except in the case of an emergency, BellSouth will not access Clearwave Communications's locked enclosure prior to notifying Clearwave Communications at least forty-eight (48) hours or two (2) business days, whichever is greater, before access to Clearwave Communications's Collocation Space is required. Upon request, BellSouth shall construct the enclosure for Clearwave Communications.

3.2.2 In the event Clearwave Communications's BellSouth Certified Supplier will construct the collocation arrangement enclosure, BellSouth may elect to review Clearwave Communications's plans and specifications, prior to allowing the construction to start, to ensure compliance with BellSouth's wire mesh enclosure specifications. BellSouth will notify Clearwave Communications of its desire to conduct this review in BellSouth's Application Response, as defined herein, to Clearwave Communications's Initial Application. If Clearwave Communications's Initial Application does not indicate its desire to construct its own enclosure and Clearwave Communications subsequently decides to construct its own enclosure prior to BellSouth's Application Response, then Clearwave Communications will resubmit its Initial Application, indicating its desire to construct its own enclosure. If Clearwave Communications subsequently decides construct its own enclosure after the bona fide firm order (hereinafter "BFFO") has been accepted by BellSouth, Clearwave Communications will submit a Subsequent Application, as defined in Section 6.2 below. If BellSouth elects to review Clearwave Communications's plans and specifications, then BellSouth will provide notification to Clearwave Communications within ten (10) days after the Initial Application BFFO date or, if a Subsequent Application is submitted as set forth in the preceding sentence, then the Subsequent Application BFFO date. BellSouth shall complete its review within fifteen (15) days after BellSouth's receipt of Clearwave Communications's plans and specifications. Regardless of whether or not BellSouth elects to review Clearwave Communications's plans and specifications, BellSouth reserves the right to inspect the enclosure after construction has been completed to ensure that it is constructed according to Clearwave Communications's submitted plans and specifications and/or BellSouth's wire mesh enclosure specifications, as applicable. If BellSouth decides to inspect the constructed Collocation Space, BellSouth will complete its

inspection within fifteen (15) days after receipt of Clearwave Communications's written notification that the enclosure has been completed. Within seven (7) days after BellSouth has completed its inspection of Clearwave Communications's caged Collocation Space, BellSouth shall require Clearwave Communications, at Clearwave Communications's expense, to remove or correct any structure that does not meet Clearwave Communications's plans and specifications or BellSouth's wire mesh enclosure specifications, as applicable.

- 3.3 Shared Caged Collocation
- 3.3.1 Clearwave Communications may allow other telecommunications carriers to share Clearwave Communications's caged Collocation Space, pursuant to the terms and conditions agreed to by Clearwave Communications (Host) and the other telecommunications carriers (Guests) contained in this Section, except where the BellSouth Premises is located within a leased space and BellSouth is prohibited by said lease from offering such an option to Clearwave Communications. BellSouth shall be notified in writing by Clearwave Communications upon the execution of any agreement between the Host and its Guest(s) prior to the submission of an application. Further, such notification shall include the name of the Guest(s), the term of the agreement, and a certification by Clearwave Communications that said agreement imposes upon the Guest(s) the same terms and conditions for Collocation Space as set forth in this Attachment between BellSouth and Clearwave Communications. The term of the agreement between the Host and its Guest(s) shall not exceed the term of this Agreement between BellSouth and Clearwave Communications.
- 3.3.2 Clearwave Communications, as the Host, shall be the sole interface and responsible Party to BellSouth for the assessment and billing of rates and charges contained within this Attachment and for the purposes of ensuring that the safety and security requirements of this Attachment are fully complied with by the Guest(s), its employees and agents. BellSouth shall provide Clearwave Communications with a pro-ration of the costs of the Collocation Space based on the number of collocators and the space used by each. There will be a minimum charge of one (1) bay/rack per Host/Guest. In addition to the above, for all states other than Florida, Clearwave Communications shall be the responsible Party to BellSouth for the purpose of submitting applications for initial and additional equipment placement for the Guest(s). In Florida, the Guest(s) may submit its own Initial Application and Subsequent Applications for equipment placement using the Host's ACNA. A separate Guest application shall result in the assessment of an Initial Application Fee or a Subsequent Application Fee, as set forth in Exhibit B, which will be billed to the Host on the date that BellSouth provides its written Application Response to the Guest(s) Bona Fide application.
- 3.3.3 Notwithstanding the foregoing, the Guest(s) may submit service orders directly to BellSouth to request the provisioning of interconnecting facilities between BellSouth and the Guest(s), the provisioning of services, and/or access to Network Elements. The bill for these interconnecting facilities, services and

Network Elements will be charged to the Guest(s) pursuant to the applicable BellSouth Tariff or the Guest's Interconnection Agreement with BellSouth.

3.3.4 Clearwave Communications shall indemnify and hold harmless BellSouth from any and all claims, actions, causes of action, of whatever kind or nature arising out of the presence of Clearwave Communications's Guest(s) in the Collocation Space, except to the extent caused by BellSouth's sole negligence, gross negligence, or willful misconduct.

3.4 <u>Adjacent Collocation</u>

- 3.4.1 Subject to technical feasibility and space availability, BellSouth will permit an adjacent collocation arrangement (Adjacent Arrangement) on BellSouth Premises' property only when space within the requested BellSouth Premises is legitimately exhausted and where the Adjacent Arrangement does not interfere with access to existing or planned structures or facilities on the BellSouth Premises' property. An Adjacent Arrangement shall be constructed or procured by Clearwave Communications or Clearwave Communications's BellSouth Certified Supplier and must be in conformance with the provisions of BellSouth's design and construction specifications. Further, Clearwave Communications shall construct, procure, maintain and operate said Adjacent Arrangement pursuant to all of the applicable rates, terms and conditions set forth in this Attachment.
- 3.4.2 If Clearwave Communications requests Adjacent Collocation, pursuant to the conditions stated in Section 3.4 above, Clearwave Communications must arrange with a BellSouth Certified Supplier to construct or procure the Adjacent Arrangement structure in accordance with BellSouth's specifications. BellSouth will provide the appropriate specifications upon request. Where local building codes require specifications more stringent than BellSouth's own specifications, Clearwave Communications and Clearwave Communications's BellSouth Certified Supplier shall comply with the more stringent local building code requirements. Clearwave Communications's BellSouth Certified Supplier shall be responsible for filing and obtaining any and all necessary zoning, permits and/or licenses for such construction. Clearwave Communications's BellSouth Certified Supplier shall bill Clearwave Communications directly for all work performed for Clearwave Communications to comply with this Attachment. BellSouth shall have no liability for, nor responsibility to pay such charges imposed by Clearwave Communications's BellSouth Certified Supplier. Clearwave Communications must provide the local BellSouth contact with two (2) cards, keys or other access devices used to gain entry into the locked enclosure. Except in the case of an emergency, BellSouth will not access Clearwave Communications's locked enclosure prior to notifying Clearwave Communications at least forty-eight (48) hours or two (2) business days, whichever is greater, before access to the Collocation Space is required.
- 3.4.3 Clearwave Communications must submit its Adjacent Arrangement construction plans and specifications to BellSouth when it places its Firm Order. BellSouth shall review Clearwave Communications's plans and specifications prior to the

construction of an Adjacent Arrangement to ensure Clearwave Communications's compliance with BellSouth's specifications. BellSouth shall complete its review within fifteen (15) days after receipt of the plans and specifications from Clearwave Communications for the Adjacent Arrangement. BellSouth may inspect the Adjacent Arrangement during and after construction is completed to ensure that it is constructed according to Clearwave Communications's submitted plans and specifications. If BellSouth decides to inspect the completed Adjacent Arrangement, BellSouth will complete its inspection within fifteen (15) days after receipt of Clearwave Communications's written notification that the Adjacent Arrangement has been completed. Within seven (7) days after BellSouth has completed its inspection of Clearwave Communications's Adjacent Arrangement, BellSouth shall require Clearwave Communications, at Clearwave Communications's expense, to remove or correct any structure that does not meet its submitted plans and specifications or BellSouth's specifications, as applicable.

3.4.4 Clearwave Communications shall provide a concrete pad, the structure housing the Adjacent Arrangement, HVAC, lighting and all of the facilities that are required to connect the structure (i.e., racking, conduits, etc.) to the BellSouth point of demarcation. At Clearwave Communications's option and where the local authority having jurisdiction permits, BellSouth shall provide an AC power source and access to physical Collocation services and facilities, subject to the same nondiscriminatory requirements as those applicable to any other physical Collocation arrangement. In Alabama and Louisiana, at Clearwave Communications's request and expense, BellSouth will provide Direct Current (DC) power to an Adjacent Collocation site where technically feasible, as that term has been defined by the FCC, and in accordance with applicable law. BellSouth will provide DC power in an Adjacent Arrangement provided that such provisioning can be done in compliance with the National Electric Code (NEC), all safety and building codes and any local codes, such as, but not limited to, local zoning codes, and upon completion of negotiations between the Parties on the applicable rates and provisioning intervals. Clearwave Communications will pay for any and all DC power construction and provisioning costs to an Adjacent Arrangement through individual case basis (ICB) pricing that must be paid as follows: fifty percent (50%) before the DC installation work begins and fifty percent (50%) at completion of the DC installation work to the Adjacent Arrangement. Clearwave Communications's BellSouth Certified Supplier shall be responsible, at Clearwave Communications's sole expense, for filing the required documentation to obtain any and all necessary permits and/or licenses for an Adjacent Arrangement. BellSouth shall allow Shared Caged Collocation within an Adjacent Arrangement, pursuant to the terms and conditions set forth in Section 3.3 above.

- 3.5 <u>Direct Connect</u>
- 3.5.1 BellSouth will permit Clearwave Communications to directly interconnect between its own physical/virtual Collocation Spaces within the same BellSouth Premises (Direct Connect). Clearwave Communications shall contract with a

BellSouth Certified Supplier to place the Direct Connect, which shall be provisioned using facilities owned by Clearwave Communications. A Direct Connect shall utilize BellSouth common cable support structure. There will be a recurring charge per linear foot, per cable, of the actual common cable support structure used by Clearwave Communications to provision the Direct Connect between its physical/virtual Collocation Spaces. In those instances where Clearwave Communications's physical/virtual Collocation Spaces are contiguous in the central office, Clearwave Communications will have the option of using Clearwave Communications's own technicians to deploy the Direct Connect using either electrical or optical facilities between its Collocation Spaces by constructing its own dedicated cable support structure. Clearwave Communications will deploy such electrical or optical connections directly between its own equipment without being routed through BellSouth's equipment or common cable support structure. Clearwave Communications may not selfprovision a Direct Connect on any BellSouth distribution frame, Point of Termination (POT) Bay, Digital System Cross-Connect (DSX) panel or Light Guide Cross-Connect (LGX) panel. Clearwave Communications is solely responsible for ensuring the integrity of the signal.

3.5.2 To place an order for a Direct Connect, Clearwave Communications must submit an Initial Application or Subsequent Application to BellSouth. If no modification to the Collocation Space is requested other than the placement of a Direct Connect, the Co-Carrier Cross Connect/Direct Connect Application Fee for Direct Connect, as defined in Exhibit B, will apply. If other modifications are requested, in addition to the placement of a Direct Connect, either an Initial Application Fee or a Subsequent Application Fee will apply, pursuant to Section 6.2 below. BellSouth will bill this nonrecurring charge on the date that BellSouth provides an Application Response to Clearwave Communications.

3.6 <u>Co-Carrier Cross Connect (CCXC)</u>

- 3.6.1 A CCXC is a cross connection between Clearwave Communications and another collocated telecommunications carrier, other than BellSouth, in the same BellSouth Premises. Where technically feasible, BellSouth will permit Clearwave Communications to interconnect between its Collocation Space(s) and the physical/virtual collocation space(s) of another collocated telecommunications carrier(s) within the same BellSouth Premises via a CCXC, pursuant to the FCC's Rules. The other collocated telecommunications carrier's agreement must also contain CCXC rates, terms and conditions before BellSouth will permit the provisioning of a CCXC between the two (2) collocated carriers. The applicable BellSouth charges will be assessed to Clearwave Communications upon Clearwave Communications's request for the CCXC. Clearwave Communications is prohibited from using the Collocated telecommunications carriers.
- 3.6.2 Clearwave Communications must contract with a BellSouth Certified Supplier to place the CCXC. The CCXC shall be provisioned using facilities owned by

Clearwave Communications. Such cross-connections to other collocated telecommunications carriers may be made using either electrical or optical facilities. Clearwave Communications shall be responsible for providing a LOA, with the application, to BellSouth from the other collocated telecommunications carrier to which it will be cross-connecting. The CCXC shall utilize BellSouth common cable support structure. There will be a recurring charge per linear foot, per cable, of the common cable support structure used by Clearwave Communications to provision the CCXC to the other collocated telecommunications carrier. In those instances where Clearwave Communications's equipment and the equipment of the other collocated telecommunications carrier are located in contiguous caged Collocation Space, Clearwave Communications may use its own technicians to install the CCXC using either electrical or optical facilities between the equipment of both collocated telecommunications carriers by constructing a dedicated cable support structure between the two (2) contiguous cages. Clearwave Communications shall deploy such electrical or optical cross-connections directly between its own equipment and the equipment of the other collocated telecommunications carrier without being routed through BellSouth's equipment or, in the case of a CCXC provisioned between contiguous collocation spaces, common cable support structure. Clearwave Communications shall not provision CCXC on any BellSouth distribution frame, POT Bay, DSX panel or LGX panel. Clearwave Communications is solely responsible for ensuring the integrity of the signal.

3.6.3 To place an order for a CCXC, Clearwave Communications must submit an application to BellSouth. If no modification to the Collocation Space is requested other than the placement of a CCXC, the Co-Carrier Cross Connect/Direct Connect Application Fee for a CCXC, as defined in Exhibit B, will apply. If other modifications are requested, in addition to the placement of a CCXC, either an Initial Application or a Subsequent Application Fee will apply, pursuant to Section 6.2 below. BellSouth will bill this nonrecurring charge on the date that it provides an Application Response to Clearwave Communications.

4 Occupancy

- 4.1 <u>Space Ready Notification.</u> BellSouth will notify Clearwave Communications in writing when the Collocation Space is ready for occupancy (Space Ready Date).
- 4.2 <u>Acceptance Walkthrough.</u> Clearwave Communications will schedule and complete an acceptance walkthrough of new or additional provisioned Collocation Space with BellSouth within fifteen (15) days after the Space Ready Date. BellSouth will correct any identified deviations from Clearwave Communications's original or jointly amended application within seven (7) days after the walkthrough, unless the Parties mutually agree upon a different time frame. BellSouth will then establish a new Space Ready Date. Another acceptance walkthrough will be scheduled and conducted within fifteen (15) days after the new Space Ready Date. This follow-up acceptance walkthrough will be limited to only those deviations identified in the initial walkthrough. If Clearwave Communications completes its acceptance walkthrough within the

fifteen (15) day interval associated with the applicable Space Ready Date, billing will begin upon the date of Clearwave Communications's acceptance of the Collocation Space (Space Acceptance Date). In the event Clearwave Communications fails to complete an acceptance walkthrough within the fifteen (15) day interval associated with the applicable Space Ready Date, the Collocation Space shall be deemed accepted by Clearwave Communications on the Space Ready Date and billing will commence from that date.

- 4.3 <u>Early Space Acceptance.</u> If Clearwave Communications decides to occupy the Collocation Space prior to the Space Ready Date, the date Clearwave Communications executes the Agreement for Customer Access and Acceptance to Unfinished Collocation Space is the date that will be deemed the Space Acceptance Date and billing will begin from that date.
- 4.4 <u>Equipment Installation.</u> Clearwave Communications shall notify BellSouth in writing that its collocation equipment installation is complete. Clearwave Communications's collocation equipment installation is complete when Clearwave Communications's equipment is connected to BellSouth's network for the purpose of provisioning Telecommunication Services to Clearwave Communications's customers. BellSouth may refuse to accept any orders for cross-connects until it has received such notice from Clearwave Communications.
- 4.5 <u>Termination of Occupancy.</u>
- 4.5.1 In addition to any other provisions addressing termination of occupancy in this Agreement, Clearwave Communications may terminate its occupancy of a particular Collocation Space by submitting a Subsequent Application requesting termination of occupancy for such Collocation Space. Such termination shall be effective upon BellSouth's acceptance of the Space Relinquishment Form. Billing for monthly recurring charges will cease on the date that Clearwave Communications and BellSouth conduct an inspection of the terminated space and jointly sign off on the Space Relinquishment Form or on the date that Clearwave Communications signs off on the Space Relinquishment Form and sends this form to BellSouth, provided no discrepancies are found during BellSouth's subsequent inspection of the terminated space. If the subsequent inspection by BellSouth reveals any discrepancies, billing will cease on the date that BellSouth and Clearwave Communications jointly conduct an inspection, confirming that Clearwave Communications has corrected all of the noted discrepancies identified by BellSouth. A Subsequent Application Fee will not apply for the termination of occupancy; however, specific disconnect fees may apply to the services terminating to such Collocation Space. The particular disconnect fees that would apply in each state are contained in Exhibit B.
- 4.5.2 Upon termination of occupancy, Clearwave Communications, at its sole expense, shall remove its equipment and any other property owned, leased or controlled by Clearwave Communications from the Collocation Space. Clearwave Communications shall have thirty (30) days from the Bona Fide Firm Order (BFFO) date (Termination Date) to complete such removal, including the removal

of all equipment and facilities of Clearwave Communications's Guest(s), unless Clearwave Communications's Guest(s) has assumed responsibility for the Collocation Space housing the Guest(s)'s equipment and executed the appropriate documentation required by BellSouth to transfer the Collocation Space to the Guest(s) prior to Clearwave Communications's Termination Date.

- 4.5.3 Clearwave Communications shall continue the payment of all monthly recurring charges to BellSouth until the date Clearwave Communications, and if applicable Clearwave Communications's Guest(s), has fully vacated the Collocation Space and the Space Relinquishment Form has been accepted by BellSouth. If Clearwave Communications or Clearwave Communications's Guest(s) fails to vacate the Collocation Space within thirty (30) days from the Termination Date, BellSouth shall have the right to remove and dispose of the equipment and any other property of Clearwave Communications or Clearwave Communications's Guest(s), in any manner that BellSouth deems fit, at Clearwave Communications's guest(s) property.
- 4.5.4 Upon termination of Clearwave Communications's right to occupy specific Collocation Space, the Collocation Space will revert back to BellSouth's central office space inventory. Clearwave Communications shall surrender the Collocation Space to BellSouth in the same condition as when it was first occupied by Clearwave Communications, with the exception of ordinary wear and tear, unless otherwise agreed to by the Parties. Clearwave Communications's BellSouth Certified Supplier shall be responsible for updating and making any necessary changes to BellSouth's records as required by BellSouth specifications including, but not limited to, BellSouth's Central Office Record Drawings and ERMA Records. Clearwave Communications shall be responsible for the cost of removing any Clearwave Communications constructed enclosure, as well as any supporting structures (e.g., racking, conduits, power cables, etc.), by the Termination Date and restoring the grounds to their original condition.

5 Use of Collocation Space

5.1 <u>Equipment Type</u>

5.1.1 BellSouth shall permit the collocation and use of any equipment necessary for interconnection to BellSouth's network and/or access to BellSouth's unbundled network elements in the provision of Telecommunications Services, as the term "necessary" is defined by FCC 47 C.F.R. § 51.323 (b). The primary purpose and function of any equipment collocated in a BellSouth Premises must be for interconnection to BellSouth's network or access to BellSouth's unbundled network elements in the provision of Telecommunications Services. Equipment is necessary for interconnection if an inability to deploy that equipment would, as a practical, economical, or operational matter, preclude the requesting carrier from obtaining interconnection with BellSouth at a level equal in quality to that which BellSouth obtains within its own network or what BellSouth provides to any affiliate, subsidiary, or other party.

- 5.1.2 Examples of equipment that would not be considered necessary include, but are not limited to: traditional circuit switching equipment, equipment used exclusively for call-related databases, computer servers used exclusively for providing information services, OSS equipment used to support collocated telecommunications carrier network operations, equipment that generates customer orders, manages trouble tickets or inventory, or stores customer records in centralized databases, etc. BellSouth will determine upon receipt of an application if the requested equipment is necessary based on the criteria established by the FCC. Multifunctional equipment placed on a BellSouth Premises must not place any greater relative burden on BellSouth's property than comparable single-function equipment. BellSouth reserves the right to allow the collocation of any equipment on a nondiscriminatory basis.
- 5.1.3 Such equipment must, at a minimum, meet the following Telcordia Network Equipment Building Systems (NEBS) General Equipment Requirements: for Central Offices Criteria Level 1 requirements as outlined in Telcordia Special Report SR-3580, Issue 1 and for Remote Sites Criteria Level 3 requirements as outlined in the Telcordia Special report SR-3580, Issue 1. Upon request by Clearwave Communications, BellSouth, at its discretion, may consent to the collocation of any equipment not meeting these standards. Except where otherwise required by a Commission, BellSouth shall comply with the applicable FCC rules relating to denial of collocation equipment based on Clearwave Communications's failure to comply with this Section.
- 5.1.4 At a Remote Site, all Clearwave Communications equipment installation shall comply with BellSouth TR 73503-11h, "Grounding - Engineering Procedures". Metallic cable sheaths and metallic strength members of optical fiber cables as well as the metallic cable sheaths of all copper conductor cables shall be bonded to the designated grounding bus for the Remote Site Location. All copper conductor pairs, working and non-working, shall be equipped with a solid-state protector unit (over-voltage protection only), which has been listed by a nationally recognized testing laboratory.
- 5.2 <u>Terminations.</u> Clearwave Communications shall not request more DS0, DS1, DS3 and/or optical terminations for a collocation arrangement than the total port or termination capacity of the equipment physically installed in the Collocation Space. The total capacity of the equipment collocated in the Collocation Space will include equipment contained in an application, as well as any equipment already placed in the Collocation Space. If full network termination capacity of the equipment being installed is not requested in the application submitted by Clearwave Communications, additional network terminations for the installed equipment will require the submission of a Subsequent Application. In the event Clearwave Communications submits an application for terminations that will exceed the total capacity of the collocated equipment, Clearwave Communications will be informed of the discrepancy by BellSouth and required to submit a revision to the application.

- 5.3 <u>Security Interest in Equipment.</u> Commencing with the most current calendar quarter after the Effective Date of this Agreement, and thereafter with respect to each subsequent calendar quarter during the term of this Agreement, Clearwave Communications will, no later than thirty (30) days after the close of such calendar quarter, provide a report to ICS Collocation Product Management, Room 34th Floor, 675 W. Peachtree Street, Atlanta, Georgia 30375, listing any equipment in the Collocation Space (i) that was added during the calendar quarter to which such report pertains, and (ii) for which there is a UCC-1 lien holder or to another entity that has a secured financial interest in such equipment (Secured Equipment). If no Secured Equipment has been installed within a given calendar quarter, no report shall be due hereunder in connection with such calendar quarter.
- 5.4 <u>No Marketing.</u> Clearwave Communications shall not use the Collocation Space for marketing purposes, nor shall it place any identifying signs or markings outside the Collocation Space or on the grounds of the BellSouth Premises.
- 5.5 <u>Equipment Identification.</u> Clearwave Communications shall place a plaque or affix other identification (e.g., stenciling or labeling) to each piece of Clearwave Communications's equipment, including the appropriate emergency contacts with their corresponding telephone numbers, in order for BellSouth to properly identify Clearwave Communications's equipment in the case of an emergency. For caged Collocation Space, such identification must be placed on a plaque affixed to the outside of the caged enclosure.
- 5.6 <u>Entrance Facilities.</u>
- 5.6.1 Clearwave Communications may elect to place Clearwave Communicationsowned or Clearwave Communications leased fiber entrance facilities into its Collocation Space. BellSouth will designate the point of interconnection in close proximity to the BellSouth Premises housing the Collocation Space, such as at an entrance manhole or a cable vault for Central Offices, which is physically accessible by both Parties. For Central Offices, Clearwave Communications will provide and place fiber cable in the entrance manhole of sufficient length to be pulled through conduit and into the splice location. Clearwave Communications will provide and install a sufficient length of fire retardant riser cable, to which BellSouth will splice the entrance cable. The fire retardant riser cable will extend from the splice location to Clearwave Communications's equipment in Clearwave Communications's Collocation Space. In the event Clearwave Communications utilizes a non-metallic, riser-type entrance facility, a splice will not be required. For Remote Terminals Clearwave Communications will provide and place copper cable through conduit from the Remote Site Collocation Space to the feeder distribution interface. Such copper cable must be of sufficient length to reach the splice location for splicing by BellSouth. Clearwave Communications must contact BellSouth for authorization and instruction prior to placing any entrance facility cable in an entrance manhole or cable vault. Clearwave Communications is responsible for the maintenance of the entrance facilities. Nonrecurring charges for cable installation will be assessed on a per cable basis as set forth in Exhibit B

upon receipt of Clearwave Communications's BFFO. Recurring charges for the cable support structure will be billed at the rates set forth in Exhibit B.

- 5.6.2 <u>Central Office Microwave Transmission Facilities.</u> At Clearwave Communications's request, BellSouth will accommodate, where technically feasible and space is available, a microwave entrance facility, pursuant to separately negotiated rates, terms and conditions.
- 5.6.3 <u>Central Office Copper and Coaxial Cable Entrance Facilities.</u> In Florida and Georgia, BellSouth shall permit Clearwave Communications to use copper or coaxial cable entrance facilities, if approved by the Commission, but only in those rare instances where Clearwave Communications demonstrates a necessity and entrance capacity is not at or near exhaust in a particular BellSouth Premises in which Clearwave Communications's Collocation Space is located. In Florida, Clearwave Communications must have approval by the Commission before it submits a request for copper entrance facilities. Notwithstanding the foregoing, in the case of adjacent collocation, copper facilities may be used between the adjacent collocation arrangement and the central office demarcation point, unless BellSouth determines that limited space is available for the placement of these entrance facilities.
- 5.7 Dual Entrance Facilities at a Central Office. BellSouth will provide at least two (2) interconnection points at each Central Office where at least two (2) such interconnection points are available and capacity exists. Upon receipt of a request by Clearwave Communications for dual entrance facilities to its physical Collocation Space, BellSouth shall provide Clearwave Communications with information regarding BellSouth's capacity to accommodate the requested dual entrance facilities. If conduit in the serving manhole(s) is available and is not reserved for another purpose or for utilization within twelve (12) months of the receipt of an application for collocation, BellSouth will make the requested conduit space available for the installation of a second entrance facility to Clearwave Communications's Collocation Space. The location of the serving manhole(s) will be determined at the sole discretion of BellSouth. Where dual entrance facilities are not available due to a lack of capacity, BellSouth will provide this information to Clearwave Communications in the Application Response.
- 5.8 Shared Use
- 5.8.1 Clearwave Communications may utilize spare capacity on an existing telecommunications carrier's entrance facility for the purpose of obtaining an entrance facility to Clearwave Communications's Collocation Space within the same BellSouth Premises.
- 5.8.2 BellSouth shall allow the splice, as long as the fiber is non-working dark fiber. Clearwave Communications must arrange with BellSouth in accordance with BellSouth's Special Construction Procedures, RL93-11-030BT, and provide a LOA from the other telecommunications carrier authorizing BellSouth to perform the splice of the Clearwave Communications-provided riser cable to the spare

capacity on the other telecommunications carrier's entrance facility. If Clearwave Communications desires to allow another telecommunications carrier to use its entrance facilities, the telecommunications carrier must arrange with BellSouth in accordance with BellSouth's Special Construction Procedures, RL93-11-030BT, and provide a LOA from Clearwave Communications authorizing BellSouth to perform the splice of the telecommunications carrier's provided riser cable to the spare capacity on Clearwave Communications's entrance facility.

- 5.9 <u>Demarcation Point</u>
- 5.9.1 In Tennessee, if Clearwave Communications elects the Tennessee Regulatory Authority (TRA) rates as set forth in Exhibit C, the additional language also set forth in Exhibit C for Demarcation Point, will be effective in conjunction with the remaining terms and conditions of this Attachment.
- 5.9.2 BellSouth will designate the point(s) of demarcation between Clearwave Communications's equipment and/or network facilities and BellSouth's network facilities. Each Party will be responsible for the maintenance and operation of all equipment/facilities on its side of the demarcation point. Clearwave Communications shall be responsible for providing the common block and cabling and Clearwave Communications's BellSouth Certified Supplier shall be responsible for installing and properly labeling/stenciling the common block and any necessary cabling identified in Section 7 below. Clearwave Communications or its agent must perform all required maintenance to the equipment/facilities on its side of the demarcation point, pursuant to Section 5.10 below and may self-provision cross-connects that may be required within its own Collocation Space to activate service requests.
- 5.10 Equipment and Facilities. Clearwave Communications, or if required by this Attachment, Clearwave Communications's BellSouth Certified Supplier, is solely responsible for the design, engineering, installation, testing, provisioning, performance, monitoring and maintenance/repair of the equipment and network facilities used by Clearwave Communications, which must be performed in compliance with all applicable BellSouth specifications. Such equipment and network facilities may include, but are not limited to, cable(s), equipment, and POT connections. Clearwave Communications and its designated BellSouth Certified Supplier must follow and comply with all BellSouth specifications outlined in the following BellSouth Technical Requirements: TR 73503, TR 73519, TR 73572 and TR 73564.
- 5.11 <u>BellSouth's Access to Collocation Space</u>
- 5.11.1 From time to time, BellSouth may require access to Clearwave Communications's Collocation Space. BellSouth retains the right to access Clearwave Communications's Collocation Space for the purpose of making BellSouth equipment and building modifications (e.g., installing, altering or removing racking, ducts, electrical wiring, HVAC, and cabling). In such cases, BellSouth will give notice to Clearwave Communications at least forty-eight (48) hours before access to Clearwave Communications's Collocation Space is required.

Clearwave Communications may elect to be present whenever BellSouth performs work in the Clearwave Communications's Collocation Space. The Parties agree that Clearwave Communications will not bear any of the expense associated with this type of work.

- 5.11.2 In the case of an emergency, BellSouth will provide oral notice of entry as soon as reasonably practicable after such entry.
- 5.11.3 Clearwave Communications must provide the local BellSouth Central Office Building Contact with two (2) Access Devices that will allow BellSouth entry into any enclosed and locked Collocation Space including, but not limited to, an Adjacent Arrangement, pursuant to the requirements contained in this Section.
- 5.12 <u>Clearwave Communications's Access</u>
- 5.12.1Pursuant to Section 12 below, Clearwave Communications shall have access to its Collocation Space twenty-four (24) hours a day, seven (7) days a week. Clearwave Communications agrees to provide the name, date of birth and either the social security number or driver's license number of each employee, supplier or agent of Clearwave Communications or Clearwave Communications's Guest(s) with Clearwave Communications's written request for access keys or cards (Access Devices) for specific BellSouth Premises, prior to the issuance of said Access Devices, using Form RF-2906-C, the "CLEC and CLEC Certified Supplier Access Request and Acknowledgement" form. The appropriate key acknowledgement forms (the "Collocation Acknowledgement Sheet" for access cards and the "Key Acknowledgement Form" for keys) must be signed by Clearwave Communications and returned to BellSouth Access Management within fifteen (15) days of Clearwave Communications's receipt of these forms. Failure to return these properly acknowledged forms will result in the subsequent access key or card requests being held by BellSouth until the proper acknowledgement documents have been received by BellSouth and reflect current information. Charges for Security Access System and for Security Access Devices will be billed at the rates set forth in Exhibit B. Access Devices may not be duplicated under any circumstances. Clearwave Communications agrees to be responsible for all Access Devices and for the return of all Access Devices in the possession of Clearwave Communications's employees, suppliers, agents or Guests after termination of the employment relationship, the contractual obligation with Clearwave Communications ends, upon the termination of this Agreement, or upon the termination of occupancy of Collocation Space in a specific BellSouth Premises. Clearwave Communications shall pay all applicable charges associated with lost or stolen Access Devices.
- 5.12.2 Clearwave Communications must submit to BellSouth the completed Access Control Request Form for all employees, suppliers, agents or Guests requiring access to a BellSouth Premises at least thirty (30) days prior to the date Clearwave Communications desires to gain access to the Collocation Space. In order to permit reasonable access during construction of the Collocation Space, Clearwave Communications may submit a request for its one (1) free accompanied site visit

to its designated Collocation Space at any time subsequent to BellSouth's receipt of the BFFO. In the event Clearwave Communications desires access to its designated Collocation Space after the first accompanied free visit and Clearwave Communications's access request form(s) has not been approved by BellSouth or Clearwave Communications has not yet submitted an access request form to BellSouth, Clearwave Communications shall be permitted to access the Collocation Space accompanied by a BellSouth security escort, at Clearwave Communications's expense, which will be assessed pursuant to the Security Escort fees contained in Exhibit B. Clearwave Communications must request that escorted access be provided by BellSouth to Clearwave Communications's designated Collocation Space at least three (3) business days prior to the date such access is desired. A BellSouth security escort will be required whenever Clearwave Communications or its approved agent or supplier requires access to the entrance manhole.

- 5.13 Lost or Stolen Access Devices. Clearwave Communications shall immediately notify BellSouth in writing when any of its Access Devices have been lost or stolen. If it becomes necessary for BellSouth to re-key buildings or deactivate an Access Device as a result of a lost or stolen Access Device(s) or for failure of Clearwave Communications's employees, suppliers, agents or Guest(s) to return an Access Device(s), Clearwave Communications shall pay for the costs of re-keying the building or deactivating the Access Device(s).
- 5.14 <u>Interference or Impairment</u>
- 5.14.1 Notwithstanding any other provisions of this Attachment, Clearwave Communications shall not use any product or service provided under this Agreement, any other service related thereto or used in combination therewith, or place or use any equipment or facilities in any manner that (1) significantly degrades, interferes with or impairs service provided by BellSouth or any other entity or any person's use of its telecommunications services; (2) endangers or damages the equipment, facilities or any other property of BellSouth or any other entity or person; (3) compromises the privacy of any communications routed through the BellSouth Premises; or (4) creates an unreasonable risk of injury or death to any individual or to the public. If BellSouth reasonably determines that any equipment or facilities of Clearwave Communications violates the provisions of this paragraph, BellSouth shall provide written notice to Clearwave Communications, which shall direct Clearwave Communications to cure the violation within forty-eight (48) hours of Clearwave Communications's receipt of written notice or, if such cure is not feasible, at a minimum, to commence curative measures within twenty-four (24) hours and exercise reasonable diligence to complete such measures as soon as possible thereafter. After receipt of the notice, the Parties agree to consult immediately and, if necessary, to conduct an inspection of the Collocation Space.
- 5.14.2 Except in the case of the deployment of an advanced service which significantly degrades the performance of other advanced services or traditional voice band services, if Clearwave Communications fails to cure the violation within

forty-eight (48) hours or, if such cure is not possible, to commence curative action within twenty-four (24) hours and exercise reasonable diligence to complete such action as soon as possible, or if the violation is of a character that poses an immediate and substantial threat of damage to property or injury or death to any person, or any other significant degradation, interference or impairment of BellSouth's or another entity's service, then and only in that event, BellSouth may take such action as it deems necessary to eliminate such threat including, without limitation, the interruption of electrical power to Clearwave Communications's equipment and/or facilities. BellSouth will endeavor, but is not required, to provide notice to Clearwave Communications prior to the taking of such action and BellSouth shall have no liability to Clearwave Communications for any damages arising from such action, except to the extent that such action by BellSouth constitutes willful misconduct.

- 5.14.3 For purposes of this Section, the term "significantly degrades" shall be defined as an action that noticeably impairs a service from a user's perspective. In the case of the deployment of an advanced service which significantly degrades the performance of other advanced services or traditional voice band services and Clearwave Communications fails to cure the violation within forty-eight (48) hours, or if such cure is not possible, to commence curative action within twenty-four (24) hours and exercise reasonable diligence to complete such action as soon as possible, BellSouth will establish before the appropriate Commission that the technology deployed is causing the significant degradation. Any claims of network harm presented to Clearwave Communications or, if subsequently necessary, the Commission must be provided by BellSouth with specific and verifiable information. When BellSouth demonstrates that a certain technology deployed by Clearwave Communications is significantly degrading the performance of other advanced services or traditional voice band services, Clearwave Communications shall discontinue deployment of that technology and migrate its customers to other technologies that will not significantly degrade the performance of such services. Where the only degraded service itself is a known disturber, and the newly deployed technology satisfies at least one of the criteria for a presumption that it is acceptable for deployment, pursuant to 47 C.F.R. § 51.230, the degraded service shall not prevail against the newly-deployed technology.
- 5.15 <u>Personalty and Its Removal.</u> Facilities and equipment placed by Clearwave Communications in the Collocation Space shall not become a part of the Collocation Space, even if nailed, screwed or otherwise fastened to the Collocation Space, but shall retain their status as personal property and may be removed by Clearwave Communications at any time. Any damage caused to the Collocation Space by Clearwave Communications's employees, suppliers, agents or Guests during the installation or removal of such property shall be promptly repaired by Clearwave Communications at its sole expense. If Clearwave Communications decides to remove equipment and/or facilities from its Collocation Space and the removal requires no physical work be performed by BellSouth and Clearwave Communications's physical work includes, but is not

limited to, power reduction, cross-connects, or tie pairs, BellSouth will bill Clearwave Communications the Administrative Only Application Fee associated with the type of removal activity performed by Clearwave Communications, as set forth in Exhibit B. This nonrecurring fee will be billed on the date that BellSouth provides an Application Response to Clearwave Communications.

- 5.16 <u>Alterations.</u> Under no condition shall Clearwave Communications or any person acting on behalf of Clearwave Communications make any rearrangement, modification, augment, improvement, addition, and/or other alteration which could affect in any way space, power, HVAC, and/or safety considerations to the Collocation Space or the BellSouth Premises, hereinafter referred to individually or collectively as "Alterations", without the express written consent of BellSouth, which shall not be unreasonably withheld. The cost of any such Alteration shall be paid by Clearwave Communications. An Alteration shall require the submission of a Subsequent Application and will result in the assessment of the applicable application fee associated with the type of alteration requested, as set forth in Sections 6.2.1 and 7.1.4 below, which will be billed by BellSouth on the date that BellSouth provides Clearwave Communications with an Application Response.
- 5.17 <u>Central Office Janitorial Service.</u> Clearwave Communications shall be responsible for the general upkeep of its Collocation Space. Clearwave Communications shall arrange directly with a BellSouth Certified Supplier for janitorial services applicable to caged Collocation Space. Upon request, BellSouth shall provide a list of such suppliers on a BellSouth Premises-specific basis.
- 5.18 <u>Upkeep of Remote Collocation Space.</u> Clearwave Communications shall be responsible for the general upkeep and cleaning of the Remote Collocation Space. Clearwave Communications shall be responsible for removing any of Clearwave Communications's debris from the Remote Collocation Space and from in and around the Remote Site Location on each visit.

6 Ordering and Preparation of Collocation Space

6.1 <u>Initial Application.</u> For Clearwave Communications's or Clearwave Communications's Guest's(s') initial equipment placement, Clearwave Communications shall input a physical Expanded Interconnection Application Document (Initial Application) for physical Collocation Space directly into BellSouth's electronic application (e.App) system for processing. The Initial Application is considered Bona Fide when it is complete and accurate, meaning that all of the required fields on the Initial Application Fee, as set forth in Exhibit B, will apply to each Initial Application submitted by Clearwave Communications for Central Office or Remote Site Collocation, as applicable, and will be billed by BellSouth on the date BellSouth provides Clearwave Communications with an Application Response.

- 6.1.1 For Remote Site Collocation, a request for additional space at a later date will require the submission of an Initial Application. The installation of additional shelves/equipment within an existing bay does not require an Initial Application.
- 6.2 Subsequent Application. In the event Clearwave Communications or Clearwave Communications's Guest(s) desires to modify its use of the Collocation Space in a Central Office after a BFFO, Clearwave Communications shall complete an application that contains all of the detailed information associated with a requested Alteration of the Collocation Space, as defined in Section 5.15 above (Subsequent Application). The Subsequent Application will be considered Bona Fide when it is complete and accurate, meaning that all of the required fields on the Subsequent Application have been completed with the appropriate type of information associated with the requested Alteration. BellSouth shall determine what modifications, if any, to the BellSouth Premises are required to accommodate the change(s) requested by Clearwave Communications in the Subsequent Application. Such modifications to the BellSouth Premises may include, but are not limited to, floor loading changes, changes necessary to meet HVAC requirements, changes to power plant requirements, equipment additions, etc.
- 6.2.1 Subsequent Application Fees. The application fee paid by Clearwave Communications for an Alteration in a Central Office shall be dependent upon the level of assessment needed to provide a complete Application Response for the Alteration requested. Where the Subsequent Application does not require provisioning or construction work, but requires BellSouth to perform an administrative activity, an Administrative Only Application Fee shall apply as set forth in Exhibit B. The Administrative Only Application Fee will apply to Subsequent Applications associated with a transfer of ownership of the Collocation Space, removal of equipment from the Collocation Space (where the removal requires no physical work to be performed by BellSouth), and a virtual-to-physical conversion (in place). The Co-Carrier Cross Connect/Direct Connect Application Fee will apply when Clearwave Communications submits a Subsequent Application for a direct connection between its own physical and virtual Collocation Space(s) in the same BellSouth Central Office or between its physical or virtual Collocation Space and that of another collocated telecommunications carrier within the same BellSouth Central Office. In Florida and Tennessee, the Power Reconfiguration Only Application Fee will apply when Clearwave Communications submits a Subsequent Application that reflects only an upgrade or reduction in the amount of power that BellSouth is currently providing to Clearwave Communications's physical Collocation Space in a Central Office. The fee for a Subsequent Application, for which the Alteration requested has limited effect (e.g., requires limited assessment and sufficient cable support structure, HVAC, power and terminations are available), shall be the Subsequent Application Fee, as set forth in Exhibit B. The appropriate nonrecurring application fee will be billed on the date that BellSouth provides Clearwave Communications with an Application Response.

6.3 <u>Space Preferences.</u> If Clearwave Communications has previously requested and received a Space Availability Report for the BellSouth Premises, Clearwave Communications may submit up to three (3) space preferences on its application by identifying the specific space identification numbers referenced on the Space Availability Report for the space it is requesting. In the event BellSouth cannot accommodate Clearwave Communications's space preference(s), Clearwave Communications may accept the space allocated by BellSouth or cancel its application and submit another application requesting additional space preferences for the same BellSouth Premises. This application will be treated as a new application and the appropriate application fee will apply. The application fee will be billed by BellSouth on the date that BellSouth provides Clearwave Communications with an Application Response.

6.4 Space Availability Notification

- 6.4.1 For all states except Florida and Tennessee, BellSouth will respond to an application within ten (10) days as to whether space is available or not available within the requested BellSouth Premises. In Florida and Tennessee, BellSouth will respond to an application within fifteen (15) days as to whether space is available or not available within a BellSouth Premises. BellSouth's e.App system will reflect when Clearwave Communications's application is Bona Fide. If the application cannot be Bona Fide, BellSouth will identify what revisions are necessary for the application to become Bona Fide.
- 6.4.2 If the amount of space requested is not available, BellSouth will notify Clearwave Communications of the amount of space that is available and no application fee will apply. When BellSouth's response includes an amount of space less than that requested by Clearwave Communications or space that is configured differently, no application fee will apply. If Clearwave Communications decides to accept the available space, Clearwave Communications must resubmit its application to reflect the actual space available, including the configuration of the space, prior to submitting a BFFO. When Clearwave Communications resubmits its application to accept the available space, BellSouth will bill Clearwave Communications the appropriate application fee.
- 6.5 <u>Denial of Application.</u> If BellSouth notifies Clearwave Communications that no space is available (Denial of Application), BellSouth will not assess an application fee to Clearwave Communications. After notifying Clearwave Communications that BellSouth has no available space in the requested BellSouth Premises, BellSouth will allow Clearwave Communications, upon request, to tour the entire BellSouth Premises within ten (10) days of such Denial of Application. In order to schedule this tour, BellSouth must receive the request for the tour of the BellSouth Premises within five (5) days of the Denial of Application.
- 6.6 <u>Petition for Waiver.</u> Upon Denial of Application, BellSouth will timely file a petition with the appropriate Commission pursuant to 47 U.S.C. § 251(c)(6). BellSouth shall provide to the Commission any information requested by that Commission. Such information shall include which space, if any, BellSouth or

any of BellSouth's affiliates have reserved for future use and a detailed description of the specific future uses for which the space has been reserved. Subject to an appropriate nondisclosure agreement or provision, BellSouth shall permit Clearwave Communications to inspect any floor plans or diagrams that BellSouth provides to the Commission.

6.7 <u>Waiting List</u>

- 6.7.1 On a first-come, first-serve basis, which is governed by the date of receipt of an application or Letter of Intent, BellSouth will maintain a waiting list of requesting telecommunications carriers that have either received a Denial of Application or, where it is publicly known that a BellSouth Premises is out of space, have submitted a Letter of Intent to collocate in that BellSouth Premises. BellSouth will notify each telecommunications carrier on the waiting list that can be accommodated by the amount of space that becomes available, according to the position of the telecommunications carrier on said waiting list.
- 6.7.2 In Florida, on a first-come, first-serve basis, which is governed by the date of receipt of an application or Letter of Intent, BellSouth will maintain a waiting list of requesting telecommunications carriers that have either received a Denial of Application or, where it is publicly known that a BellSouth Premises is out of space, have submitted a Letter of Intent to collocate in that BellSouth Premises. Sixty (60) days prior to space becoming available, if known, BellSouth will notify the Commission and the telecommunications carriers on the waiting list by mail when space will become available. If BellSouth does not know sixty (60) days in advance of when space will become available, BellSouth will notify the Commission and the telecommunications carriers on the waiting list within two (2) business days of the determination that space will become available. A telecommunications carrier that, upon denial of physical Collocation Space, requests virtual Collocation Space shall automatically be placed on the waiting list for physical Collocation Space that may become available in the future.
- 6.7.3 When physical Collocation Space becomes available, Clearwave Communications must submit an updated, complete and accurate application to BellSouth within thirty (30) days of notification by BellSouth that physical Collocation Space will be available in the requested BellSouth Premises previously out of space. If Clearwave Communications has originally requested caged Collocation Space and cageless Collocation Space becomes available, Clearwave Communications may refuse such space and notify BellSouth in writing, within the thirty (30) day timeframe referenced above, that Clearwave Communications wishes to maintain its place on the waiting list for caged physical Collocation Space, without accepting the available cageless Collocation Space.
- 6.7.4 Clearwave Communications may accept an amount of space less than what it originally requested by submitting an application as set forth above, and upon request, may maintain its position on the waiting list for the remaining space that was initially requested. If Clearwave Communications does not submit an application or notify BellSouth in writing within the thirty (30) day timeframe as

described in Section 6.7.2 above, BellSouth will offer the available space to the next telecommunications carrier on the waiting list and remove Clearwave Communications from the waiting list. Upon request, BellSouth will advise Clearwave Communications as to its position on the waiting list for a particular BellSouth Premises.

- 6.8 <u>Public Notification.</u> BellSouth will maintain on its Interconnection Web site, a notification document that will indicate all BellSouth Premises that are without available space. BellSouth shall update such document within ten (10) days of the date that BellSouth becomes aware that insufficient space is available to accommodate physical Collocation. BellSouth will also post a document on its Interconnection Web site that contains a general notice when space becomes available in a BellSouth Premises previously on the space exhaust list.
- 6.9 <u>Application Response</u>
- 6.9.1 In Alabama, Georgia, Kentucky, Louisiana, Mississippi, North Carolina and South Carolina, when space has been determined to be available for physical (caged or cageless) Collocation arrangements, BellSouth will provide an Application Response within twenty (20) days of receipt of a Bona Fide application. The Application Response will be a written response that includes sufficient information to enable Clearwave Communications to place a Firm Order, which, at a minimum, will include the configuration of the space, the Cable Installation Fee, the Cable Records Fee, and any other applicable space preparation fees, as described in Section 8 below.
- 6.9.2 In Florida and Tennessee, within fifteen (15) days of receipt of a Bona Fide application, when space has been determined to be available or when a lesser amount of space than that requested is available, then with respect to the space available, BellSouth will provide an Application Response including sufficient information to enable Clearwave Communications to place a Firm Order. The Application Response will include, at a minimum, the configuration of the space, the Cable Installation Fee, the Cable Records Fee and any other applicable space preparation fees, as described in Section 8 below. When Clearwave Communications submits ten (10) or more applications within ten (10) days, the initial fifteen (15) day response interval will increase by ten (10) days for every additional ten (10) applications or fraction thereof.
- 6.10 <u>Application Modifications.</u> If a modification or revision is made to any information in the Bona Fide application after BellSouth has provided the Application Response and prior to a BFFO, with the exception of modifications to (1) Customer Information, (2) Contact Information or (3) Billing Contact Information, whether at the request of Clearwave Communications or as necessitated by technical considerations, the application shall be considered a new application and handled as a new application with respect to the response and provisioning intervals. BellSouth will charge Clearwave Communications the appropriate application fee associated with the level of assessment performed by BellSouth, pursuant to Sections 6.1 and 6.2 above.

6.11 Bona Fide Firm Order

- 6.11.1 Clearwave Communications shall indicate its intent to proceed with a Collocation Space request in a BellSouth Premises by submitting a BFFO to BellSouth. The BFFO must be received by BellSouth no later than thirty (30) days after BellSouth's Application Response to Clearwave Communications's Bona Fide application or Clearwave Communications's application will expire.
- 6.11.2 BellSouth will establish a Firm Order date based upon the date BellSouth is in receipt of Clearwave Communications's BFFO. BellSouth will acknowledge the receipt of Clearwave Communications's BFFO within seven (7) days of receipt, so that Clearwave Communications will have positive confirmation that its BFFO has been received. BellSouth's response to a BFFO will include a Firm Order Confirmation, which contains the firm order date. No revisions may be made to a BFFO.

7 Construction and Provisioning

- 7.1 <u>Construction and Provisioning Intervals</u>
- 7.1.1 In Florida and Tennessee, BellSouth will complete construction of physical Collocation Space as soon as possible within a maximum of ninety (90) days from receipt of a BFFO or as agreed to by the Parties. For virtual Collocation Space, BellSouth will complete construction as soon as possible within a maximum of sixty (60) days from receipt of a BFFO or as agreed to by the Parties. For Alterations requested to Collocation Space after the initial space has been completed, BellSouth will complete construction for Collocation Space as soon as possible within a maximum of forty-five (45) days from receipt of a BFFO or as agreed to by the Parties, as long as no additional space has been requested by Clearwave Communications. If additional space has been requested by Clearwave Communications, BellSouth will complete construction for the requested Collocation Space as soon as possible within a maximum of ninety (90) days from receipt of a BFFO for physical Collocation Space and forty five (45) days from receipt of a BFFO for virtual Collocation Space. If BellSouth does not believe that construction will be completed within the relevant provisioning interval and BellSouth and Clearwave Communications cannot agree upon a completion date, within forty-five (45) days of receipt of the BFFO for an initial request, or within thirty (30) days of receipt of the BFFO for an Alteration, BellSouth may seek an extension from the Commission.
- 7.1.2 In Alabama, Georgia, Kentucky, Louisiana, Mississippi, North Carolina and South Carolina, BellSouth will complete construction for caged physical Collocation Space under ordinary conditions as soon as possible within a maximum of ninety (90) days from receipt of a BFFO or as agreed to by the Parties. BellSouth will complete construction for cageless physical Collocation Space under ordinary conditions as soon as possible within a maximum of sixty (60) days from receipt of a BFFO and ninety (90) days from receipt of a BFFO for extraordinary conditions, or as agreed to by the Parties. Ordinary conditions are defined as space available with only minor changes required to BellSouth's

support systems. (Examples include, but are not limited to: minor modifications to HVAC, cabling and BellSouth's power plant.) Extraordinary conditions include, but may not be limited to: major BellSouth equipment rearrangements or additions; power plant additions or upgrades; major mechanical additions or upgrades; major upgrades for ADA compliance; environmental hazards or hazardous materials abatement; and arrangements for which equipment shipping intervals are extraordinary in length. The Parties may mutually agree to renegotiate an alternative provisioning interval for the Collocation Space requested or BellSouth may seek a waiver from the ordered interval, as set forth above, from the appropriate Commission, if BellSouth does not believe that construction will be completed within the relevant provisioning interval.

- 7.1.3 <u>Records Only Change.</u> When Clearwave Communications adds equipment, that was originally included on Clearwave Communications's Initial Application or a Subsequent Application, and the installation of this equipment requires no additional space preparation work or cable terminations on the part of BellSouth, then BellSouth will impose no additional charges or intervals.
- 7.1.4 For Central Offices in the states of Alabama, Georgia, Kentucky, Louisiana, Mississippi, North Carolina, and South Carolina, BellSouth will provide the reduced intervals outlined below to Clearwave Communications, when Clearwave Communications requests an Alteration specifically identified in Sections 7.1.4.1 through 7.1.4.9 below as an "Augment". Except as otherwise set forth in Section 7.1.4.10 below, such Augment will require a Subsequent Application and will result in the assessment of the appropriate application fee associated with the type of Augment requested by Clearwave Communications. BellSouth will assess the appropriate nonrecurring application fee set forth in Exhibit B on the date that it provides an Application Response to Clearwave Communications.
- 7.1.4.1 Simple Augments will be completed within twenty (20) days after receipt of the BFFO for an:
 - Extension of Existing AC Circuit Capacity within Arrangement where Sufficient Circuit Capacity is Available
 - Fuse Change and/or Increase or Decrease -48 Volt (-48V) DC Power
- 7.1.4.2 Minor Augments will be completed within forty-five (45) days after receipt of the BFFO for:
 - 168 DS1 Terminations at the BellSouth Demarcation Frame (Databasing Only; Panels, Relay Racks and Overhead Racking Exist)
 - 96 DS3 Terminations at the BellSouth Demarcation Frame (Databasing Only; Panels, Relay Racks and Overhead Racking Exist)
 - 99 Fiber terminations at the BellSouth Demarcation Frame (Databasing Only; Panels, Relay Racks and Overhead Racking Exist)
 - Maximum of 2000 Service Ready DS0 Terminations at the BellSouth Demarcation Frame (Databasing Only; Panels, Relay Racks and Overhead Racking Exist)

- 7.1.4.3 Intermediate Augments will be completed within sixty (60) days after receipt of the BFFO for:
 - 168 DS1s (Databasing and Installation of Termination Panels, Relay Racks or Additional Structure, as Required)
 - 96 DS3s (Databasing and Installation of Termination Panels, Relay Racks or Additional Structure, as Required)
 - 99 Fiber Terminations (Databasing and Installation of Termination Panels, Relay Racks or Additional Structure, as Required)
 - 2000 DS0s (Databasing and Installation of Termination Panels, Relay Racks or Additional Structure, as Required)
 - Installation of Cable Racking or Other Support Structure, as Required, to Support CCXCs (Adequate Floor or Ceiling Structural Capacity Exists and Support/Protection structure for Fiber Patch Cord is Excluded)
- 7.1.4.4 Major Augments of physical Collocation Space will be completed within ninety (90) days after BFFO. All requests for additional Physical Collocation Space (caged or cageless) are included in this category.
- 7.1.4.5 Major Augments of virtual Collocation Space will be completed within seventy-five (75) days after BFFO. This category includes all requests for additional virtual Collocation Space.
- 7.1.4.6 If Clearwave Communications submits an Augment that includes two (2) Augment items from the same category in either Sections 7.1.4.1, 7.1.4.2 or 7.1.4.3 above, the provisioning interval associated with the next highest Augment category will apply (e.g., if two (2) items from the Minor Augment category are requested on the same request, then an interval of sixty (60) days from the receipt of the BFFO would apply, which is the interval associated with the Intermediate Augment category).
- 7.1.4.7 If Clearwave Communications submits an Augment that includes three (3) Augment items from the same category in either Sections 7.1.4.1, 7.1.4.2, or 7.1.4.3 above, the Major Augment interval of ninety (90) days from the receipt of the BFFO would apply (e.g., if three (3) items from the Simple Augment category are requested on the same request for a physical Collocation arrangement, then an interval of ninety (90) days from the receipt of the BFFO would apply, which is the Major physical Augment interval; likewise if three (3) items from the Simple Augment category are requested on the same request for a virtual Collocation arrangement, then an interval of seventy-five (75) days from the receipt of the BFFO would apply, which is the Major virtual Augment interval).
- 7.1.4.8 If Clearwave Communications submits an Augment that includes one (1) Augment item from two (2) separate categories in Sections 7.1.4.1, 7.1.4.2 and 7.1.4.3 above, the Augment interval associated with the highest Augment category will apply (e.g., if an item from the Minor Augment category and an item from the Intermediate Augment category are requested on the same request,

then an interval of sixty (60) days from the receipt of the BFFO would apply, which is the interval associated with the Intermediate Augment category).

- 7.1.4.9 All Augments not expressly included in the Simple, Minor, Intermediate or Major Augment categories, as outlined above, will be placed into the appropriate category as negotiated by Clearwave Communications and BellSouth. If Clearwave Communications and BellSouth are unable to determine the appropriate category through negotiation, then the appropriate Major Augment category, identified in Sections 7.1.4.4 and Section 7.1.4.5 above, would apply based on whether the Augment is for Clearwave Communications's physical or virtual Collocation Space.
- 7.1.4.10 Individual application fees associated with Simple, Minor and Intermediate Augments are contained in Exhibit B. If Clearwave Communications requests multiple items from different Augment categories, BellSouth will bill Clearwave Communications the Augment application fee, as identified in Exhibit B, associated with the higher Augment category only. The appropriate application fee will be assessed to Clearwave Communications at the time BellSouth provides Clearwave Communications with the Application Response. Clearwave Communications will be assessed a Subsequent Application Fee for all Major Augments (Major Augments are defined above in Sections 7.1.4.4 and 7.1.4.5 above for physical and virtual Collocation Space, respectively). The Subsequent Application Fee is also reflected in Exhibit B.
- 7.2 <u>Joint Planning.</u> Unless otherwise agreed to by the Parties, a joint planning meeting or other method of joint planning between BellSouth and Clearwave Communications will commence within a maximum of twenty (20) days from BellSouth's receipt of a BFFO. At such meeting, the Parties will agree to the preliminary design of the Collocation Space and the equipment configuration requirements, as reflected in the application and affirmed in the BFFO.
- 7.3 <u>Permits.</u> Each Party, its agent(s) or BellSouth Certified Supplier(s) will diligently pursue filing for the permits required for the scope of work to be performed by that Party, its agent(s) or BellSouth Certified Supplier(s) within ten (10) days of the completion of the finalized construction design and specifications.
- 7.4 <u>Central Office Circuit Facility Assignments</u>
- 7.4.1 Unless otherwise specified, BellSouth will provide Circuit Facility Assignments (CFAs) to Clearwave Communications prior to the applicable provisioning interval set forth herein (Provisioning Interval) for those BellSouth Premises in which Clearwave Communications has physical Collocation Space with no POT bay or with a grandfathered POT bay provided by BellSouth. BellSouth cannot provide CFAs to Clearwave Communications prior to the Provisioning Interval for those BellSouth Premises in which Clearwave Communications has physical Collocation Space with a POT bay provided by Clearwave Communications or virtual Collocation Space, until Clearwave Communications has provided BellSouth with the following information:

- 7.4.1.1 For physical Central Office Collocation Space with a Clearwave Communications-provided POT bay, Clearwave Communications shall provide BellSouth with a complete layout of the POT panels on an Equipment Inventory Update (EIU) form that shows the locations, speeds, etc.; or
- 7.4.1.2 For virtual Central Office Collocation Space, Clearwave Communications shall provide BellSouth with a complete layout of Clearwave Communications's equipment on an EIU form, that includes the locations of the low speed ports and the specific frame terminations to which the equipment will be wired by Clearwave Communications's BellSouth Certified Supplier.
- 7.4.2 BellSouth cannot begin work on the CFAs until the complete and accurate EIU form has been received from Clearwave Communications. If the EIU form is provided within ten (10) days prior to the ending date of the Provisioning Interval, then the CFAs will be made available by the ending date of the Provisioning Interval. If the EIU form is not received ten (10) days prior to the ending date of the Provisioning Interval, then the CFAs will be made available by the provided within ten (10) days of BellSouth's receipt of the EIU form.
- 7.4.3 BellSouth will bill Clearwave Communications a nonrecurring charge, as set forth in Exhibit B, each time Clearwave Communications requests a resend of its original CFA information for any reason other than a BellSouth error in the CFAs initially provided to Clearwave Communications.
- 7.5 Use of BellSouth Certified Supplier. Clearwave Communications shall select a supplier which has been approved as a BellSouth Certified Supplier to perform all engineering and installation work. Clearwave Communications, if a BellSouth Certified Supplier or Clearwave Communications's BellSouth Certified Supplier must follow and comply with all of BellSouth's specifications and the following BellSouth Technical Requirements: TR 73503, TR 73519, TR 73572 and TR 73564. Unless the BellSouth Certified Supplier has met the requirements for all of the required work activities, Clearwave Communications must use a different BellSouth Certified Supplier for the work activities associated with transmission equipment, switching equipment and power equipment. BellSouth shall provide Clearwave Communications with a list of BellSouth Certified Suppliers, upon request. Clearwave Communications, if a BellSouth Certified Supplier, or Clearwave Communications's BellSouth Certified Supplier(s) shall be responsible for installing Clearwave Communications's equipment and associated components, extending power cabling to the BellSouth power distribution frame, performing operational tests after installation is complete, and notifying BellSouth's equipment engineers and Clearwave Communications upon successful completion of the installation and any associated work. When a BellSouth Certified Supplier is used by Clearwave Communications, the BellSouth Certified Supplier shall bill Clearwave Communications directly for all work performed for Clearwave Communications pursuant to this Attachment. BellSouth shall have no liability for nor responsibility to pay, such charges imposed by Clearwave Communications's BellSouth Certified Supplier. BellSouth shall make available its supplier certification program to Clearwave

Communications or any supplier proposed by Clearwave Communications and will not unreasonably withhold certification. All work performed by or for Clearwave Communications shall conform to generally accepted industry standards.

- 7.6 <u>Alarms and Monitoring.</u> BellSouth shall place environmental alarms in the BellSouth Premises for the protection of BellSouth equipment and facilities. Clearwave Communications shall be responsible for the placement, monitoring and removal of environmental and equipment alarms used to service Clearwave Communications's Collocation Space. Upon request, BellSouth will provide Clearwave Communications with an applicable BellSouth tariffed service(s) to facilitate remote monitoring of collocated equipment by Clearwave Communications. Both Parties shall use best efforts to notify the other of any verified environmental condition (e.g., temperature extremes or excess humidity) known to that Party.
- 7.7 Virtual to Physical Relocation. In the event physical Collocation Space was previously denied at a BellSouth Central Office due to technical reasons or space limitations and physical Collocation Space has subsequently become available, Clearwave Communications may relocate its existing virtual Collocation arrangement(s) to a physical Collocation arrangement(s) and pay the appropriate fees associated with the rearrangement or reconfiguration of the services being terminated into the virtual Collocation arrangement, as set forth in Exhibit B. If BellSouth knows when additional physical Collocation Space may become available at the BellSouth Central Office requested by Clearwave Communications, such information will be provided to Clearwave Communications in BellSouth's written denial of physical Collocation Space. Clearwave Communications must arrange with a BellSouth Certified Supplier for the relocation of equipment from a virtual Collocation Space to a physical Collocation Space and will bear the cost of such relocation, including the costs associated with moving the services from the virtual Collocation Space to the new physical Collocation Space.
- 7.7.1 In Alabama, BellSouth will complete a relocation of a virtual collocation arrangement to a cageless physical collocation arrangement within sixty (60) days from BellSouth's receipt of a BFFO and from a virtual collocation arrangement to a caged physical collocation arrangement within ninety (90) days from BellSouth's receipt of a BFFO.
- 7.8 <u>Virtual to Physical Conversion (In-Place)</u>
- 7.8.1 Virtual collocation arrangements in Central Offices may be converted to "in-place" physical caged collocation arrangements if the potential conversion meets all of the following criteria: (1) there is no change in the amount of equipment or the configuration of the equipment that was in the virtual Collocation Space; (2) the conversion of the virtual collocation arrangement will not cause the equipment or the results of that conversion to be located in a space that BellSouth has reserved for its own future needs; and (3) any changes to the

arrangement can be accommodated by existing power, HVAC, and other requirements. Unless otherwise specified herein, BellSouth will complete virtual to physical Collocation Space conversions (in-place) within sixty (60) days from receipt of the BFFO. BellSouth will bill Clearwave Communications an Administrative Only Application Fee, as set forth in Exhibit B, on the date BellSouth provides an Application Response to Clearwave Communications.

- 7.8.2 In Alabama and Tennessee, BellSouth will complete virtual to physical conversions (in place) within thirty (30) days from receipt of the BFFO as long as the conversion meets all of the criteria specified in Section 7.8.1 above.
- 7.9 Cancellation. Unless otherwise specified in this Attachment, if at any time prior to Space Acceptance, Clearwave Communications cancels its order for Collocation Space (Cancellation), BellSouth will bill the applicable nonrecurring charge(s) for any and all work processes for which work has begun or been completed. In Florida, if Clearwave Communications cancels its order for Collocation Space at any time prior to the Space Ready Date, no cancellation fee shall be assessed by BellSouth; however, Clearwave Communications will be responsible for reimbursing BellSouth for any costs specifically incurred by BellSouth on behalf of Clearwave Communications up to the date that the written notice of cancellation was received by BellSouth. In Georgia, if Clearwave Communications cancels its order for Collocation Space at any time prior to space acceptance, BellSouth will bill Clearwave Communications for all costs incurred prior to the date of Cancellation and for any costs incurred as a direct result of the Cancellation, not to exceed the total amount that would have been due had the Firm Order not been canceled.
- 7.10 <u>Licenses.</u> Clearwave Communications, at its own expense, will be solely responsible for obtaining from governmental authorities, and any other appropriate agency, entity, or person, all rights, privileges, permits, licenses and certificates necessary or required to operate as a provider of telecommunications services to the public or to build-out, equip and/or occupy Collocation Space in a BellSouth Premises.
- 7.11 <u>Environmental Compliance.</u> The Parties agree to utilize and adhere to the Environmental Hazard Guidelines identified in Exhibit A attached hereto.

8 Rates and Charges

- 8.1 <u>Rates.</u> Clearwave Communications agrees to pay the rates and charges identified in Exhibit B attached hereto.
- 8.1.1 In Tennessee, if Clearwave Communications elects the TRA rates as set forth in Exhibit C, the additional language also set forth in Exhibit C for Application Fee, Space Preparation, Floor Space and Caged Collocation Power Usage metering, will be effective in conjunction with the remaining terms and conditions of this Attachment.

- 8.1.2 Should Clearwave Communications elect to transition to the TRA Option after the execution of this Agreement, Clearwave Communications shall notify BellSouth in writing sixty (60) days prior to the implementation of this election.
- 8.2 <u>Application Fees.</u> BellSouth shall assess any nonrecurring application fees within thirty (30) days of the date that BellSouth provides an Application Response to Clearwave Communications or on Clearwave Communications's next scheduled monthly billing statement.

8.3 <u>Recurring Charges</u>

- 8.3.1 If Clearwave Communications has met the applicable fifteen (15) day acceptance walk through interval specified in Section 4.2 above, billing for recurring charges will begin upon the Space Acceptance Date. In the event Clearwave Communications fails to complete an acceptance walk through within the applicable fifteen (15) day interval, billing for recurring charges will commence on the Space Ready Date. If Clearwave Communications occupies the space prior to the Space Ready Date, the date Clearwave Communications occupies the space is deemed the Space Acceptance Date and billing for recurring charges will begin on that date. The billing for all applicable monthly recurring charges will begin in Clearwave Communications's next billing cycle and will include any prorated charges for the period from Clearwave Communications's Space Acceptance Date or Space Ready Date, whichever is appropriate pursuant to Section 4.2 above, to the date the bill is issued by BellSouth.
- 8.3.2 Unless otherwise stated in Section 8.6 below, monthly recurring charges for -48V DC power will be assessed per fused ampere (amp), per month, based upon the total number of fused amps of power capacity requested by Clearwave Communications on Clearwave Communications's Initial Collocation Application and all Subsequent Collocation Applications, which may either increase or decrease the originally requested, and any subsequently augmented, number of fused amps of power capacity requested, consistent with Commission orders.
- 8.3.3 BellSouth shall have the right to inspect and inventory any DC power fuse installations at a BellSouth BDFB or DC power circuit installations at BellSouth's main power board for any Clearwave Communications collocation arrangement, to verify that the total number of fused amps of power capacity installed by Clearwave Communications's BellSouth Certified Supplier matches the number of fused amps of DC power capacity requested by Clearwave Communications on Clearwave Communications's Initial Application and all Subsequent Applications. If BellSouth determines that Clearwave Communications's BellSouth Certified Supplier has installed more DC capacity than Clearwave Communications requested on its Initial Application and all Subsequent Applications, BellSouth shall notify Clearwave Communications in writing of such discrepancy and shall assess Clearwave Communications for the additional DC power fuse/circuit capacity from the Space Acceptance Date or Space Ready Date, whichever is applicable pursuant to Section 8.3.1 above, for the most recent Initial Application or Subsequent Application, submitted for such collocation

arrangement. BellSouth shall also revise Clearwave Communications's recurring DC power charges, on a going-forward basis, to reflect the higher number of fused amps of power capacity available for the collocation arrangement.

- 8.4 <u>Nonrecurring Charges.</u> Unless specified otherwise herein, BellSouth shall assess nonrecurring charges, including all application fees, within thirty (30) days of the date that BellSouth provides an Application Response to Clearwave Communications or on Clearwave Communications's next scheduled monthly billing statement, if Clearwave Communications's current month's billing cycle has already closed. Nonrecurring charges associated with the processing of the Firm Order for collocation space preparation (Firm Order Processing Fee) shall be billed by BellSouth within thirty (30) days of BellSouth's confirmation of Clearwave Communications's BFFO or on Clearwave Communications's next scheduled monthly billing statement.
- 8.5 Central Office Space Preparation. Space preparation fees consist of a nonrecurring charge for Firm Order Processing and monthly recurring charges for Central Office Modifications and Common Systems Modifications. For all states except Florida, Clearwave Communications shall remit the payment of the nonrecurring Firm Order Processing Fee coincident with the submission of Clearwave Communications's BFFO. In Florida, the nonrecurring Firm Order Processing Fee will be billed by BellSouth, pursuant to Section 8.4 above. The monthly recurring charge for Central Office Modifications will be assessed per arrangement, per square foot, for both caged and cageless physical Collocation Space. The monthly recurring charge for Common Systems Modifications will be assessed per arrangement, per square foot for cageless physical Collocation Space and on a per cage basis for caged physical Collocation Space. These charges recover the costs associated with preparing the Collocation Space, which includes, but is not limited to, the following items: a survey, engineering of the Collocation Space, and design and modification costs for network, building and support systems.
- 8.6 Central Office Floor Space. The Floor Space Charge includes reasonable charges for lighting, HVAC, and other allocated expenses associated with maintenance of the BellSouth Premises; however, this charge does not include any expenses associated with AC or DC power supplied to Clearwave Communications's Collocation Space for the operation of Clearwave Communications's equipment. For caged physical Collocation Space, Clearwave Communications shall pay floor space charges based upon the number of square feet enclosed. The minimum size for caged Collocation Space is fifty (50) square feet. Additional caged Collocation Space may be requested in increments of fifty (50) square feet. For cageless Collocation Space, Clearwave Communications shall pay floor space charges based upon the following floor space calculation: [(depth of the equipment lineup in which the rack is placed) + (0.5 x maintenance aisle depth) +(0.5 x wiring aisle depth)] x (width of rack and spacers). For purposes of this calculation, the depth of the equipment lineup shall consider the footprint of equipment racks plus any equipment overhang. BellSouth will assign cageless

Collocation Space in conventional equipment rack lineups where feasible. In the event Clearwave Communications's collocated equipment requires special cable racking, an isolated ground plane, or any other considerations and treatment which prevents placement within conventional equipment rack lineups, Clearwave Communications shall be required to request an amount of floor space sufficient to accommodate the total equipment arrangement.

- 8.7 <u>Remote Site Bay Space.</u> In a Remote Site, the bay space charge recovers the costs associated with air conditioning, ventilation and other allocated expenses for the maintenance of the Remote Site Location, and includes the amperage necessary to power Clearwave Communications's equipment. Clearwave Communications shall remit bay space charges based upon the number of bays requested. BellSouth will assign Remote Site Collocation Space in conventional Remote Site bay lineups where feasible.
- 8.8 <u>Power</u>
- 8.8.1 In a Central Office BellSouth shall make available -48V DC power for Clearwave Communications's Collocation Space at a BellSouth BDFB. When obtaining DC power from a BellSouth BDFB, Clearwave Communications's fuses and power cables (for the A & B feeds) must be engineered (sized), and installed by Clearwave Communications's BellSouth Certified Supplier, in accordance with the number of fused amps of DC power requested by Clearwave Communications on Clearwave Communications's Initial Application and any Subsequent Applications. Clearwave Communications is also responsible for contracting with a BellSouth Certified Supplier to run the power distribution feeder cable from the BellSouth BDFB to the equipment in Clearwave Communications's Collocation Space. The BellSouth Certified Supplier contracted by Clearwave Communications must provide BellSouth with a copy of the engineering power specifications prior to the day on which Clearwave Communications's equipment becomes operational (hereinafter "Commencement Date"). BellSouth will provide the common power feeder cable support structure between the BellSouth BDFB and Clearwave Communications's Collocation Space. Clearwave Communications shall contract with a BellSouth Certified Supplier who shall be responsible for performing those power provisioning activities required to enable Clearwave Communications's equipment to become operational, which may include, but are not limited to, the installation, removal or replacement of the following: dedicated power cable support structure within Clearwave Communications's Collocation Space, power cable feeds and terminations of the power cabling. Clearwave Communications and Clearwave Communications's BellSouth Certified Supplier shall comply with all applicable NEC, BellSouth TR 73503, Telcordia and ANSI Standards that address power cabling, installation and maintenance.
- 8.8.1.1 At a Remote Site, BellSouth shall make available -48V DC power for Clearwave Communications's Remote Collocation Space at a BDFB within the Remote Site Location. The charge for power shall be assessed as part of the recurring charge for bay space, as referenced in Section 8.7 above. If the power requirements for

Clearwave Communications's equipment exceed the capacity available, then such additional power requirements shall be assessed on an individual case basis.

- 8.8.2 In Florida Central Offices only, subject to technical feasibility, commercial availability and safety limitations, BellSouth will permit Clearwave Communications to request DC power in five (5) amp increments from five (5) amps up to one hundred (100) amps from the BellSouth BDFB. However, in accordance with industry standard fuse sizing, Clearwave Communications may request that BellSouth provision DC power of seventy (70) amps or greater directly from BellSouth's main power board. The industry standard fuse size (which is a circuit breaker on the main power board) available at a BellSouth main power board in all BellSouth Premises is a two hundred twenty-five (225) amp circuit breaker.
- 8.8.3 BellSouth will revise Clearwave Communications's Central Office recurring power charges, in accordance with Section 8.3 above, to reflect a power upgrade when Clearwave Communications submits a Subsequent Application requesting an increase in the number of fused amps it is currently receiving from BellSouth for its Collocation Space. If Clearwave Communications's existing fuses and power cables (for the A&B power feed) are not sufficient to support the additional number of fused amps requested, Clearwave Communications's BellSouth Certified Supplier shall perform whatever activities are necessary, which may include the installation of new/additional fuses or power cables, to comply with the appropriate NEC, BellSouth TR 73503, Telcordia and ANSI Standards, as well as the requirements noted in Sections 8.7 and 8.7.1 above. Clearwave Communications's BellSouth Certified Supplier shall provide notification to BellSouth when these activities have been completed.
- 8.8.4 BellSouth will revise Clearwave Communications's Central Office recurring power charges, in accordance with Section 8.3 above, to reflect a power reduction upon BellSouth's receipt of the Power Reduction Form from Clearwave Communications, certifying the completion of the power reduction work, including the removal of any associated power cabling by Clearwave Communications's BellSouth Certified Supplier. Notwithstanding the foregoing, if Clearwave Communications's BellSouth Certified Supplier has not removed or, at BellSouth's discretion, cut the power cabling within thirty (30) days, the power reduction will not become effective until the cabling is removed or, at BellSouth's discretion, cut by Clearwave Communications's BellSouth Certified Supplier and Clearwave Communications shall pay for the amount of power that had been requested prior to the power reduction request for the period up to the date the power cabling is actually removed.
- 8.8.5 If Clearwave Communications requests an increase or a reduction in the amount of power that BellSouth is currently providing in a Central Office, Clearwave Communications must submit a Subsequent Application. In all states other than Florida and Tennessee if no modification to the Collocation Space is requested other than the increase or reduction in power, the Simple Augment fee will apply. In Florida and Tennessee the Power Reconfiguration Only Application Fee as set

forth in Exhibit B will apply. If modifications are requested in addition to the increase or reduction of power, the Subsequent Application Fee will apply. BellSouth will bill this nonrecurring fee on the date that BellSouth provides an Application Response to Clearwave Communications's Subsequent Application.

- 8.8.5.1 In Central Offices in Alabama and Louisiana, if Clearwave Communications has existing power configurations currently served from the BellSouth main power board and requests that its power be reconfigured to connect to a BellSouth BDFB, in a specific BellSouth Premises, Clearwave Communications must submit a Subsequent Application to BellSouth. BellSouth will provide a response to such application within seven (7) days and no Simple Augment Application Fee will be assessed by BellSouth for this one time only power reconfiguration to a BellSouth BDFB. For any power reconfigurations thereafter, Clearwave Communications will submit a Subsequent Application and the appropriate Simple Augment Application Fee will apply.
- 8.8.6 If Clearwave Communications elects to install its own DC Power Plant, BellSouth shall provide AC power to feed Clearwave Communications's DC Power Plant. Charges for AC power will be assessed on a per breaker ampere, per month basis, pursuant to the rates specified in Exhibit B. The AC power rates include recovery for the provision of commercial and standby AC power. When obtaining power from a BellSouth service panel, protection devices and power cables must be engineered (sized) and installed by Clearwave Communications's BellSouth Certified Supplier, with the exception that BellSouth shall engineer and install protection devices and power cables for Adjacent Collocation. Clearwave Communications's BellSouth Certified Supplier must provide a copy of the engineering power specifications prior to the Commencement Date. AC power voltage and phase ratings shall be determined on a per location basis. At Clearwave Communications's option, Clearwave Communications may arrange for AC power in an adjacent collocation arrangement from a retail provider of electrical power.
- 8.8.7 Clearwave Communications shall contract with a BellSouth Certified Supplier to perform the installation and removal of dedicated power cable support structure within Clearwave Communications's arrangement and terminations of cable within the Collocation Space.
- 8.8.8 <u>Fused Amp Billing.</u> In all states, except as otherwise set forth in this Agreement, BellSouth shall make available -48V DC power on a per fused amp, per month basis, pursuant to the following:

<u>For power provisioned from a BDFB.</u> The number of fused amps requested by Clearwave Communications on its collocation application for power that is being provisioned from a BellSouth BDFB will be multiplied by the DC power fused amp rate set forth in Exhibit B. A minimum of ten (10) fused amps is required.

For existing power configurations that are provisioned from BellSouth's main power board. The number of fused amps made available at the main

power board, in increments of two hundred and twenty-five (225) amps/main power board circuit, will be multiplied by the DC power fused amp rate set forth in Exhibit B.

8.8.9 Florida Power Usage Option

8.8.9.1 In Central Offices in Florida only, Clearwave Communications may request that -48 DC power provisioned by BellSouth to Clearwave Communications's Collocation Space be assessed per amp, per month based upon amps used, pursuant to the rates set forth in Exhibit B. Monthly recurring power charges will be assessed on the Space Acceptance Date or Space Ready Date, whichever is appropriate, pursuant to Section 8.3 above. If Clearwave Communications desires to convert existing physical collocation arrangements to the Florida Power Usage Option (hereinafter "FL Option"), then the monthly recurring power charges that are applicable to the FL Option, contained in Exhibit B, will be assessed on the Space Ready Date associated with the Subsequent Application submitted by Clearwave Communications to convert an existing collocation arrangement to the FL Option. The monthly recurring charges for DC power, under the FL Option, shall be calculated and applied based on the amount of power Clearwave Communications requests that it be allowed to draw at a given time to a specific physical collocation arrangement in a particular BellSouth Premises on Clearwave Communications's Initial Application or Subsequent Application. BellSouth shall allow Clearwave Communications at Clearwave Communications's option, to order a power feed that is capable of delivering a higher DC power level but to fuse this power feed so as to allow a power level less than the feed's maximum to be drawn by Clearwave Communications. BellSouth is not required to build its central office power infrastructure to meet Clearwave Communications's forecasted DC power demand. Clearwave Communications must specify on its Initial or Subsequent Application the power level it wishes to be able to draw from BellSouth's power plant for each existing collocation arrangement Clearwave Communications converts to the FL Option or for any new collocation arrangements Clearwave Communications establishes under the FL Option.

8.8.9.2 BellSouth, at any time and at its own expense, shall have the right to verify the accuracy of Clearwave Communications's power usage under the FL Option for a specific collocation arrangement in a particular BellSouth Premises, based on a meter reading(s) taken by BellSouth of the amount of power being consumed by Clearwave Communications's collocation arrangement. BellSouth may perform its own meter reading(s) via any method it chooses, such as, but not limited to, a clamp-on ammeter. If the meter reading(s) varies by more than ten percent (10%) or five (5) amps from the power usage that has been requested by Clearwave Communications for the collocation arrangement, under the FL Option, the Parties agree to work cooperatively to reconcile such discrepancy and establish the appropriate usage figure in a reasonable and expeditious manner. If the Parties substantiate BellSouth's reading, then BellSouth shall adjust Clearwave Communications's billing to reflect BellSouth's power reading beginning with the

first day of the month immediately following the date of the last metered reading taken by BellSouth.

- 8.8.9.3 BellSouth shall assess Clearwave Communications a monthly recurring charge for DC power under the FL Option, as set forth in Exhibit B. Clearwave Communications shall notify BellSouth of any change in its DC power usage by submitting a Subsequent Application, which reflects the new DC power level desired by Clearwave Communications. The requested change in DC power usage will be reflected in Clearwave Communications's next scheduled monthly billing cycle.
- 8.8.10 <u>Tennessee Caged Collocation Power Usage Metering Option.</u> In Central Offices in Tennessee only, Clearwave Communications may request that DC power provisioned by BellSouth to Clearwave Communications's caged Collocation Space be assessed pursuant to the orders entered by the Tennessee Regulatory Authority in Dockets 97-01262, 99-00430, and 00-00544 for Collocation for Tennessee. By electing the TRA Option, <customer short name> accepts the TRA rates, terms and conditions of Exhibit C in their entirety in conjunction with the other terms and conditions of Attachment 4.
- 8.8.11 In Alabama and Louisiana, Clearwave Communications has the option to purchase power directly from an electric utility company. Under such option, Clearwave Communications is responsible for contracting with the electric utility company for its own power feed and meter and is financially responsible for purchasing all equipment necessary to accomplish the arrangement, including inverters, batteries, power boards, bus bars, BDFBs, backup power supplies and cabling. The actual work to install this arrangement must be performed by a BellSouth Certified Supplier hired by Clearwave Communications. Clearwave Communications's BellSouth Certified Supplier must comply with all applicable safety codes, including the NEC and National Electric Safety Code (NESC) standards, in the installation of this power arrangement. If Clearwave Communications currently has power supplied by BellSouth, Clearwave Communications may request to change its Collocation Space to obtain power from an electric utility company by submitting a Subsequent Application. BellSouth will waive the application fee for this Subsequent Application if no other changes are requested therein. Any floor space, cable racking, etc., utilized by Clearwave Communications in provisioning said power will be billed by BellSouth on an ICB basis.
- 8.8.12 In South Carolina, Clearwave Communications has the option to purchase power directly from an electric utility company where technically feasible and where space is available in a requested BellSouth Premises. Under such option, Clearwave Communications is responsible for contracting with the electric utility company for its own power feed and meter, and is financially responsible for purchasing all equipment necessary to accomplish the conversion of the commercial AC power to DC power, including inverters, batteries, power boards, bus bars, BDFBs, backup power supplies and power cabling. The actual work to install this arrangement must be performed by a BellSouth Certified Supplier

hired by Clearwave Communications. Clearwave Communications's BellSouth Certified Supplier must comply with all applicable national, regional, state and local safety, electrical, fire and building codes, including the NESC standards, in the installing of this power arrangement, just as BellSouth is required to comply with these codes. Clearwave Communications must submit an application to BellSouth for the appropriate amount of Collocation Space that Clearwave Communications requires in order to install this type of power arrangement. BellSouth will evaluate the request and determine if the appropriate amount of space is available within the BellSouth Premises for the installation of Clearwave Communications's power equipment and facilities. This type of power arrangement must be located in an appropriate area in the BellSouth Premises that has been properly conditioned for the installation of power equipment and conforms to the applicable national, regional, state and local safety, electrical, fire and building codes. BellSouth shall waive the application fee or any other nonrecurring charge that would otherwise be due from a CLEC that decides to reconfigure an existing collocation power arrangement so as to purchase power directly from an electric utility company as provided herein. Clearwave Communications shall be responsible for the recurring charges associated with the additional space needed in the BellSouth Premises for this type of power arrangement, including space required to place associated power-related equipment and facilities (i.e., batteries, generator, fuse panel, power meter, etc.). If there is no space available for this type of power arrangement in the requested BellSouth Premises, BellSouth may seek a waiver of these requirements from the Commission for the BellSouth Premises requested. Clearwave Communications would have the option to order its power needs directly from BellSouth.

- 8.9 <u>Central Office Cable Installation.</u> Cable Installation fees will be assessed on a per entrance cable basis. This nonrecurring charge will be billed by BellSouth upon receipt of Clearwave Communications's BFFO. Charges for cable racking, cable support structure and entrance fiber structure are recurring fees and will also be assessed according to the rates set forth in Exhibit B.
- 8.10 <u>Central Office Cable Records.</u> Cable Records charges apply for work activities required to build or remove existing cable records assigned to Clearwave Communications in BellSouth's database systems. The VG/DS0 per cable record charge is for a maximum of thirty-six hundred (3,600) records per request. The fiber cable record charge is for a maximum of ninety-nine (99) records per request. Cable Record fees will be assessed as a nonrecurring charge, upon receipt of Clearwave Communications's BFFO, in all BellSouth states, except Louisiana. In Louisiana, Cable Record fees will be assessed on a monthly recurring charge basis, upon receipt of Clearwave Communications's BFFO. All charges will be assessed the rates set forth in Exhibit B.
- 8.11 <u>Security Escort.</u> After Clearwave Communications has used its one (1) accompanied site visit, pursuant to Section 5.12.1 above, and prior to Clearwave Communications's completion of the BellSouth Security Training requirements, contained in Section 12 below, a security escort will be required when Clearwave

Communications's employees, approved agent, supplier, or Guest(s) desire access to the entrance manhole or a BellSouth Premises. The rates for security escort service are assessed pursuant to the fee schedule contained in Exhibit B, beginning with the scheduled escort time agreed to by the Parties. BellSouth will wait for one-half (1/2) hour after the scheduled escort time to provide such requested escort service and Clearwave Communications shall pay for such halfhour charges in the event Clearwave Communications's employees, approved agent, supplier or Guest(s) fails to show up for the scheduled escort appointment.

8.12 <u>Other.</u> If no collocation rate element and associated rate is identified in Exhibit B, the Parties, upon request by either Party, will negotiate the rate for the specific collocation service or function identified in this Attachment.

9 Insurance

- 9.1 Clearwave Communications shall, at its sole cost and expense, procure, maintain, and keep in force insurance as specified in this Section and underwritten by insurance companies licensed to do business in the states applicable under this Agreement and having a Best's Insurance Rating of A-.
- 9.2 Clearwave Communications shall maintain the following specific coverage:
- 9.2.1 Commercial General Liability coverage in the amount of ten million dollars (\$10,000,000) or a combination of Commercial General Liability and Excess/Umbrella coverage totaling not less than ten million dollars (\$10,000,000). BellSouth shall be named as an Additional Insured on the Commercial General Liability policy as specified herein.
- 9.2.2 Statutory Workers Compensation coverage and Employers Liability coverage in the amount of one hundred thousand dollars (\$100,000) each accident, one hundred thousand dollars (\$100,000) each employee by disease, and five hundred thousand dollars (\$500,000) policy limit by disease.
- 9.2.3 All Risk Property coverage on a full replacement cost basis insuring all of Clearwave Communications's real and personal property situated on or within a BellSouth Premises.
- 9.2.4 Clearwave Communications may elect to purchase business interruption and contingent business interruption insurance, having been advised that BellSouth assumes no liability for loss of profit or revenues should an interruption of service occur.
- 9.3 The limits set forth in Section 9.2 above may be increased by BellSouth from time to time during the term of this Agreement, upon thirty (30) days notice to Clearwave Communications, to at least such minimum limits as shall then be customary with respect to comparable occupancy of BellSouth structures.
- 9.4 All policies purchased by Clearwave Communications shall be deemed to be primary and not contributing to or in excess of any similar coverage purchased by BellSouth. All insurance must be in effect on or before the date equipment is

delivered to BellSouth's Premises and shall remain in effect for the term of this Agreement or until all of Clearwave Communications's property has been removed from BellSouth's Premises, whichever period is longer. If Clearwave Communications fails to maintain required coverage, BellSouth may pay the premiums thereon and seek reimbursement of same from Clearwave Communications.

9.5 Clearwave Communications shall submit certificates of insurance reflecting the coverage required pursuant to this Section within a minimum of ten (10) business days prior to the commencement of any work in the Collocation Space. Failure to meet this interval may result in construction and equipment installation delays. Clearwave Communications shall arrange for BellSouth to receive thirty (30) business days' advance notice of cancellation or non-renewal from Clearwave Communications's insurance company. Clearwave Communications shall forward a certificate of insurance and notice of cancellation/non-renewal to BellSouth at the following address:

BellSouth Telecommunications, Inc. Attn: Rick Management Office – Finance 17F54 BellSouth Center 675 W. Peachtree Street Atlanta, GA 30375

- 9.6 Clearwave Communications must conform to recommendations made by BellSouth's fire insurance company to the extent BellSouth has agreed to, or shall hereafter agree to, such recommendations.
- 9.7 Self Insurance. If Clearwave Communications's net worth exceeds five hundred million dollars (\$500,000,000), Clearwave Communications may elect to request self-insurance status in lieu of obtaining any of the insurance required in Section 9.2 above. Clearwave Communications shall provide audited financial statements to BellSouth thirty (30) days prior to the commencement of any work in the Collocation Space. BellSouth shall then review such audited financial statements and respond in writing to Clearwave Communications in the event that self-insurance status is not granted to Clearwave Communications. If BellSouth approves Clearwave Communications for self-insurance, Clearwave Communications shall annually furnish to BellSouth, and keep current, evidence of such net worth that is attested to by one of Clearwave Communications's corporate officers. The ability to self-insure shall continue so long as Clearwave Communications meets all of the requirements of this Section. If Clearwave Communications subsequently no longer satisfies the requirements of this Section, Clearwave Communications is required to purchase insurance as indicated by Section 9.2 above.
- 9.8 The net worth requirements set forth in Section 9.7 above may be increased by BellSouth from time to time during the term of this Agreement upon thirty (30) days' notice to Clearwave Communications to at least such minimum limits as

shall then be customary with respect to comparable occupancy of a BellSouth Premises.

9.9 Failure to comply with the provisions of this Section will be deemed a material breach of this Attachment.

10 Mechanics Lien

10.1 If any mechanics lien or other liens are filed against property of either Party (BellSouth or Clearwave Communications), or any improvement thereon by reason of or arising out of any labor or materials furnished or alleged to have been furnished or to be furnished to or for the other Party or by reason of any changes, or additions to said property made at the request or under the direction of the other Party, the other Party directing or requesting those changes shall, within thirty (30) business days after receipt of written notice from the Party against whose property said lien has been filed, either pay such lien or cause the same to be bonded off the affected property in the manner provided by law. The Party causing said lien to be placed against the property of the other shall also defend at its sole cost and expense, on behalf of the other, any action, suit or proceeding which may be brought for the enforcement of such liens and shall pay any damage and discharge any judgment entered thereon.

11 Inspections

11.1 BellSouth may conduct an inspection of Clearwave Communications's equipment and facilities in Clearwave Communications's Collocation Space(s) prior to the activation of facilities and/or services between Clearwave Communications's equipment and equipment of BellSouth. BellSouth may conduct an inspection if Clearwave Communications adds equipment and may otherwise conduct routine inspections at reasonable intervals mutually agreed upon by the Parties. BellSouth shall provide Clearwave Communications with a minimum of forty-eight (48) hours or two (2) business days, whichever is greater, advance notice of all such inspections. All costs of such inspections shall be borne by BellSouth.

12 Security and Safety Requirements

12.1 Unless otherwise specified, Clearwave Communications will be required, at its own expense, to conduct a statewide investigation of criminal history records for each Clearwave Communications employee hired in the past five (5) years being considered for work on a BellSouth Premises, for the states/counties where the Clearwave Communications employee has worked and lived for the past five (5) years. Where state law does not permit statewide collection or reporting, an investigation of the applicable counties is acceptable. Clearwave Communications shall not be required to perform this investigation if an affiliated company of Clearwave Communications has performed an investigation meets the criteria set forth above. This requirement will not apply if Clearwave Communications has performed a pre-employment statewide investigation of criminal history records of the Clearwave Communications component statewide investigation of criminal history records of the Clearwave Communications employee for the

states/counties where the Clearwave Communications employee has worked and lived for the past five (5) years or, where state law does not permit a statewide investigation, an investigation of the applicable counties.

- 12.2 Clearwave Communications will be required to administer to its personnel assigned to the BellSouth Premises security training either provided by BellSouth, or meeting criteria defined by BellSouth at BellSouth's Interconnection Web site, www.interconnection.bellsouth.com/guides.
- 12.3 Clearwave Communications shall provide its employees and agents with picture identification, which must be worn and visible at all times while in Clearwave Communications's Collocation Space or other areas in or around the BellSouth Premises. The photo identification card shall bear, at a minimum, the employee's name and photo and Clearwave Communications's name. BellSouth reserves the right to remove from a BellSouth Premises any employee of Clearwave Communications or who has violated any of BellSouth's policies as outlined in the CLEC Security Training documents. Clearwave Communications shall hold BellSouth harmless for any damages resulting from such removal of Clearwave Communications shall be solely responsible for ensuring that any Guest(s) of Clearwave Communications is in compliance with all subsections of this Section.
- 12.4 Clearwave Communications shall not assign to the BellSouth Premises any personnel with records of felony criminal convictions. Clearwave Communications shall not assign to the BellSouth Premises any personnel with records of misdemeanor convictions, except for misdemeanor traffic violations, without advising BellSouth of the nature and gravity of the offense(s). BellSouth reserves the right to refuse building access to any of Clearwave Communications's personnel who have been identified to have misdemeanor criminal convictions. Notwithstanding the foregoing, in the event Clearwave Communications chooses not to advise BellSouth of the nature and gravity of any misdemeanor conviction, Clearwave Communications may, in the alternative, certify to BellSouth that it shall not assign to the BellSouth Premises any personnel with records of misdemeanor convictions (other than misdemeanor traffic violations).
- 12.4.1 Clearwave Communications shall not knowingly assign to the BellSouth Premises any individual who was a former employee of BellSouth and whose employment with BellSouth was terminated for a criminal offense, whether or not BellSouth sought prosecution of the individual for the criminal offense.
- 12.4.2 Clearwave Communications shall not knowingly assign to the BellSouth Premises any individual who was a former supplier of BellSouth and whose access to a BellSouth Premises was revoked due to the commission of a criminal offense, whether or not BellSouth sought prosecution of the individual for the criminal offense.

- 12.5 For each Clearwave Communications employee or agent hired by Clearwave Communications within the last five (5) years, who requires access to a BellSouth Premises to perform work in Clearwave Communications Collocation Space(s), Clearwave Communications shall furnish BellSouth certification that the aforementioned background check and security training were completed. This certification must be provided to and approved by BellSouth before an employee or agent will be granted such access to a BellSouth Premises. The certification will contain a statement that no felony convictions were found and certify that the employee completed the security training. If the employee's criminal history includes misdemeanor convictions, Clearwave Communications will disclose the nature of the convictions to BellSouth that it shall not assign to the BellSouth Premises any personnel with records of misdemeanor convictions, other than misdemeanor traffic violations.
- 12.5.1 For all other Clearwave Communications employees requiring access to a BellSouth Premises pursuant to this Attachment, Clearwave Communications shall furnish BellSouth, prior to an employee gaining such access, a certification that the employee is not subject to the requirements of Section 12.5 above and that security training was completed by the employee.
- 12.6 At BellSouth's request, Clearwave Communications shall promptly remove from the BellSouth Premises any employee of Clearwave Communications that BellSouth does not wish to grant access to a BellSouth Premises: 1) pursuant to any investigation conducted by BellSouth, or 2) prior to the initiation of an investigation if an employee of Clearwave Communications is found interfering with the property or personnel of BellSouth or another collocated telecommunications carrier, provided that an investigation shall be promptly commenced by BellSouth.
- 12.7 Security Violations. BellSouth reserves the right to interview Clearwave Communications's employees, agents, suppliers, or Guests in the event of wrongdoing in or around a BellSouth Premises or involving BellSouth's or another collocated telecommunications carrier's property or personnel, provided that BellSouth shall provide reasonable notice to Clearwave Communications's Security representative of such interview. Clearwave Communications and its employees, agents, suppliers, or Guests shall reasonably cooperate with BellSouth's investigation into allegations of wrongdoing or criminal conduct committed by, witnessed by, or involving Clearwave Communications's employees, agents, suppliers, or Guests. Additionally, BellSouth reserves the right to bill Clearwave Communications for all reasonable costs associated with investigations involving its employees, agents, suppliers, or Guests if it is established and mutually agreed in good faith that Clearwave Communications's employees, agents, suppliers, or Guests are responsible for the alleged act(s). BellSouth shall bill Clearwave Communications for BellSouth property, which is stolen or damaged, where an investigation determines the culpability of Clearwave Communications's employees, agents, suppliers, or Guests and where

Clearwave Communications agrees, in good faith, with the results of such investigation. Clearwave Communications shall notify BellSouth in writing immediately in the event that Clearwave Communications discovers one of its employees, agents, suppliers, or Guests already working on the BellSouth Premises is a possible security risk. Upon request of the other Party, the Party who is the employer shall discipline consistent with its employment practices, up to and including removal from BellSouth's Premises, any employee found to have violated the security and safety requirements of this Section. Clearwave Communications shall hold BellSouth harmless for any damages resulting from such removal of Clearwave Communications's personnel from a BellSouth Premises.

- 12.8 <u>Use of Supplies.</u> Unauthorized use of equipment, supplies or other property by either Party, whether or not used routinely to provide telephone service will be strictly prohibited and handled appropriately. Costs associated with such unauthorized use may be charged to the offending Party, as may be all associated investigative costs.
- 12.9 <u>Use of Official Lines.</u> Except for non-toll calls necessary in the performance of their work, neither Party shall use the telephone(s) of the other Party on BellSouth's Premises. Charges for unauthorized telephone calls may be charged to the offending Party, as may be all associated investigative costs.
- 12.10 <u>Accountability.</u> Full compliance with the Security requirements of this Section shall in no way limit the accountability of either Party to the other for the improper actions of its employees, agents, suppliers, or Guests.

13 Destruction of Collocation Space

13.1 In the event a Collocation Space is wholly or partially damaged by fire, windstorm, hurricane, tornado, flood or by similar force majeure circumstances to such an extent as to be rendered wholly unsuitable for Clearwave Communications's permitted use hereunder, then either Party may elect within ten (10) days after such damage, to terminate occupancy of the damaged Collocation Space, and if either Party shall so elect, by giving the other written notice of termination, both Parties shall stand released of and from further liability under the terms hereof. If the Collocation Space shall suffer only minor damage and shall not be rendered wholly unsuitable for Clearwave Communications's permitted use, or is damaged and the option to terminate is not exercised by either Party, BellSouth covenants and agrees to proceed promptly without expense to Clearwave Communications, except for improvements not to the property of BellSouth, to repair the damage. BellSouth shall have a reasonable time within which to rebuild or make any repairs, and such rebuilding and repairing shall be subject to delays caused by storms, shortages of labor and materials, government regulations, strikes, walkouts, and causes beyond the control of BellSouth, which causes shall not be construed as limiting factors, but as exemplary only. Clearwave Communications may, at its own expense, accelerate the rebuild of its Collocation Space and equipment provided, however, that a BellSouth Certified

Supplier is used and the necessary space preparation has been completed. If Clearwave Communications's acceleration of the project increases the cost of the project, then those additional charges will be incurred at Clearwave Communications's expense. Where allowed and where practical, Clearwave Communications may erect a temporary facility while BellSouth rebuilds or makes repairs. In all cases where the Collocation Space shall be rebuilt or repaired, Clearwave Communications shall be entitled to an equitable abatement of rent and other charges, depending upon the unsuitability of the Collocation Space for Clearwave Communications's permitted use, until such Collocation Space is fully repaired and restored and Clearwave Communications's equipment installed therein (but in no event later than thirty (30) days after the Collocation Space is fully repaired and restored). Where Clearwave Communications has placed an Adjacent Arrangement pursuant to Section 3.4 above, Clearwave Communications shall have the sole responsibility to repair or replace said Adjacent Arrangement provided herein. Pursuant to this Section, BellSouth will restore the associated services to the Adjacent Arrangement.

14 Eminent Domain

14.1 If the whole of a Collocation Space or Adjacent Arrangement shall be taken by any public authority under the power of eminent domain, then this Attachment shall terminate with respect to such Collocation Space or Adjacent Arrangement as of the date possession shall be taken by such public authority and rent and other charges for the Collocation Space or Adjacent Arrangement shall be paid up to that day with a proportionate refund by BellSouth of such rent and charges as may have been paid in advance for a period subsequent to the date of the taking. If any part of the Collocation Space or Adjacent Arrangement shall be taken under eminent domain, BellSouth and Clearwave Communications shall each have the right to terminate this Attachment with respect to such Collocation Space or Adjacent Arrangement and declare the same null and void, by written notice of such intention to the other Party within ten (10) days after such taking.

15 Nonexclusivity

15.1 Clearwave Communications understands that this Attachment is not exclusive and that BellSouth may enter into similar agreements with other Parties. Assignment of Collocation Space pursuant to all such agreements shall be determined by space availability and made on a first come, first serve basis.

ENVIRONMENTAL AND SAFETY PRINCIPLES

The following principles provide basic guidance on environmental and safety issues when applying for and establishing physical collocation arrangements.

1. General Principles

- 1.1 <u>Compliance with Applicable Law.</u> BellSouth and Clearwave Communications agree to comply with applicable federal, state, and local environmental and safety laws and regulations including U.S. Environmental Protection Agency (USEPA) regulations issued under the Clean Air Act (CAA), Clean Water Act (CWA), Resource Conservation and Recovery Act (RCRA), Comprehensive Environmental Response, Compensation and Liability Act (CERCLA), Superfund Amendments and Reauthorization Act (SARA), the Toxic Substances Control Act (TSCA), and Occupational Safety and Healthy Act (OSHA) regulations issued under the OSHA of 1970, as amended and National Fire Protection Association (NFPA), NEC and NESC (Applicable Laws) requirements. Each Party shall notify the other if compliance inspections are conducted by regulatory agencies and/or citations are issued that relate to any aspect of this Attachment.
- 1.2 <u>Notice.</u> BellSouth and Clearwave Communications shall provide notice to the other, including any Material Safety Data Sheets (MSDSs), of known and recognized physical hazards or Hazardous Chemicals existing on site or brought on site. A Hazardous Chemical inventory list is posted on an OSHA Poster and updated annually at each Central Office. This Poster is normally located near the front entrance of the building or in the lounge area. Each Party is required to provide specific notice for known potential Imminent Danger conditions. Clearwave Communications should contact 1-800-743-6737 for any BellSouth MSDS required.
- 1.3 <u>Practices/Procedures.</u> BellSouth may make available additional environmental control procedures for Clearwave Communications to follow when working at a BellSouth Premises (See Section 2, below). These practices/procedures will represent the regular work practices required to be followed by the employees and suppliers of BellSouth for environmental protection. Clearwave Communications will require its suppliers, agents, Guests, and others accessing the BellSouth Premises to comply with these practices. Section 2 below lists the Environmental categories where BellSouth practices should be followed by Clearwave Communications when operating in the BellSouth Premises.
- 1.4 <u>Environmental and Safety Inspections.</u> BellSouth reserves the right to inspect the Clearwave Communications space with proper notification. BellSouth reserves the right to stop any Clearwave Communications work operation that imposes Imminent Danger to the environment, employees or other persons in or around a BellSouth Premises.

- 1.5 <u>Hazardous Materials Brought On Site.</u> Any hazardous materials brought into, used, stored or abandoned at a BellSouth Premises by Clearwave Communications are owned by and considered the property of Clearwave Communications. Clearwave Communications will indemnify BellSouth for claims, lawsuits or damages to persons or property caused by these materials. Without prior written BellSouth approval, no substantial new safety or environmental hazards can be created by Clearwave Communications or different hazardous materials used by Clearwave Communications at a BellSouth Premises. Clearwave Communications must demonstrate adequate emergency response capabilities for the materials used by Clearwave Communications or remaining at a BellSouth Premises.
- 1.6 <u>Spills and Releases.</u> When contamination is discovered at a BellSouth Premises, either Party discovering the condition must notify the other Party. All Spills or Releases of regulated materials will immediately be reported by Clearwave Communications to BellSouth.
- 1.7 <u>Coordinated Environmental Plans and Permits.</u> BellSouth and Clearwave Communications will coordinate plans, permits or information required to be submitted to government agencies, such as emergency response plans, spill prevention control and countermeasures (SPCC) plans and community reporting. If fees are associated with filing, BellSouth and Clearwave Communications will develop a cost sharing procedure. If BellSouth's permit or EPA identification number must be used, Clearwave Communications must comply with all of BellSouth's permit conditions and environmental processes, including environmental "best management practices (BMP)" (see Section 2, below) and the selection of BST disposition vendors and disposal sites.
- 1.8 <u>Environmental and Safety Indemnification.</u> BellSouth and Clearwave Communications shall indemnify, defend and hold harmless the other Party from and against any claims (including, without limitation, third-party claims for personal injury or death or real or personal property damage), judgments, damages (including direct and indirect damages and punitive damages), penalties, fines, forfeitures, costs, liabilities, interest and losses arising in connection with the violation or alleged violation of any Applicable Law or contractual obligation or the presence or alleged presence of contamination arising out of the acts or omissions of the indemnifying Party, its employees, agents, suppliers, or Guests concerning its operations at a BellSouth Premises.

2. Categories for Consideration of Environmental Issues

2.1 When performing functions that fall under the following Environmental categories on BellSouth's Premises, Clearwave Communications agrees to comply with the applicable sections of the current issue of BellSouth's Environmental and Safety Methods and Procedures (M&Ps), incorporated herein by this reference. Clearwave Communications further agrees to cooperate with BellSouth to ensure that Clearwave Communications's employees, agents,

suppliers and/or Guests are knowledgeable of and satisfy those provisions of BellSouth's Environmental M&Ps, which apply to the specific Environmental function being performed by Clearwave Communications, its employees, agents, suppliers, and/or Guests.

2.2 The most current version of the reference documentation must be requested from Clearwave Communications's BellSouth Regional Contract Manager (RCM).

| Environmental Categories | Environmental Issues | Addressed By The Following Documentation |
|---|--|--|
| Disposal of hazardous | Compliance with all | Std T&C 450 |
| material or other regulated material (e.g., batteries, fluorescent tubes, solvents & | applicable local, state & federal laws and regulations | Fact Sheet Series 17000 |
| cleaning materials) | Pollution liability insurance | Std T&C 660-3 |
| | EVET approval of supplier | Approved Environmental Vendor List (Contact RCM Representative) |
| Emergency response | Hazmat/waste release/spill fire | Fact Sheet Series 17000 |
| | safety emergency | Building Emergency Operations Plan (EOP) (specific to and located on |
| | | BellSouth's Premises) |
| Contract labor/outsourcing for services with environmental implications to be performed | Compliance with all applicable local, state and federal laws and regulations | Std T&C 450 |
| on BellSouth Premises (e.g., | | Std T&C 450-B |
| disposition of hazardous | Performance of services in | (Contact RCM Representative |
| material/waste; maintenance | accordance with BST's | for copy of appropriate E/S |
| of storage tanks) | environmental M&Ps | M&Ps.) |
| | Insurance | Std T&C 660 |
| Transportation of hazardous | Compliance with all | Std T&C 450 |
| material | applicable local, state & federal laws and regulations | Fact Sheet Series 17000 |
| | Pollution liability insurance EVET approval of supplier | Std T&C 660-3 |
| | | Approved Environmental |
| | | Vendor List (Contact RCM |
| | | Representative) |
| Maintenance/operations work | Compliance with all | Std T&C 450 |

| which may produce a waste | applicable local, state & | |
|---|---|--|
| | federal laws and regulations | |
| Other maintenance work | Protection of BST employees and equipment | 29 C.F.R. § 1910.147 (OSHA Standard) 29 C.F.R. § 1910 Subpart O (OSHA Standard) |
| Janitorial service | All waste removal and disposal must conform to all applicable federal, state and local regulations | Procurement Manager (CRES Related Matters)-BST Supply Chain Services |
| | All Hazardous Material and Waste | Fact Sheet Series 17000 |
| | Asbestos notification and protection of employees and equipment | GU-BTEN-001BT, Chapter 3 BSP 010-170-001BS (Hazcom) |
| Manhole cleaning | Compliance with all | Std T&C 450 |
| | applicable local, state & | Fact Sheet 14050 |
| | federal laws and regulations | BSP 620-145-011PR |
| | | Issue A, August 1996 |
| | Pollution liability insurance | Std T&C 660-3 |
| | EVET approval of supplier | Approved Environmental Vendor List (Contact RCM |
| Domoving of disturbing | A chastes work prestiess | Representative) |
| Removing or disturbing building materials that may | Asbestos work practices | GU-BTEN-001BT, Chapter 3 for questions regarding |
| contain asbestos | | removing or disturbing |
| | | materials that contain |
| | | asbestos, call the BellSouth |
| | | Building Service Center: AL, |
| | | MS, TN, KY & LA (local area |
| | | code) 557-6194 |
| | | FL, GA, NC & SC (local area |
| | | code) 780-2740 |

3. Definitions

<u>Generator.</u> Under RCRA, the person whose act produces a Hazardous Waste, as defined in 40 C.F.R. § 261, or whose act first causes a Hazardous Waste to

become subject to regulation. The Generator is legally responsible for the proper management and disposal of Hazardous Wastes in accordance with regulations.

<u>Hazardous Chemical.</u> As defined in the U.S. OSHA hazard communications standard (29 C.F.R. § 1910.1200), any chemical which is a health hazard or physical hazard.

Hazardous Waste. As defined in Section 1004 of RCRA.

<u>Imminent Danger</u>. Any conditions or practices at a BellSouth Premises which are such that a danger exists which could reasonably be expected to cause immediate death or serious harm to people or immediate significant damage to the environment or natural resources.

Spill or Release. As defined in Section 101 of CERCLA.

4. Acronyms

<u>RCM</u> – Regional Collocation Manager (f/k/a Account Team Collocation Coordinator)

<u>BST</u> – BellSouth Telecommunications

<u>CRES</u> – Corporate Real Estate and Services (formerly PS&M)

<u>DEC/LDEC</u> – Department Environmental Coordinator/Local Department Environmental Coordinator

<u>E/S</u> – Environmental/Safety

EVET – Environmental Vendor Evaluation Team

<u>GU-BTEN-001BT</u> – BellSouth Environmental Methods and Procedures

<u>NESC</u> – National Electrical Safety Codes

<u>P&SM</u> – Property & Services Management

Std T&C – Standard Terms & Conditions

| COLLOCAT | ON - Kentucky | | | | | | | | | | | | Attachment: | 4 Exh B | | |
|-------------|--|-------------|------|--|--------|--------|----------|-----------|-------|--------------|-------|---|---|---|-------------------------------------|-------------------------------------|
| ATEGORY | RATE ELEMENTS | Interi m | Zone | BCS | USOC | | | RATES(\$) | | | | Svc Order Submitted Manually per LSR | H Charge - Manual Svc Order vs. Electronic- 1st | Charge - C Manual Svo Order vs. - Electronic- Add'l | Charge - Manual Svc Order vs. | Charge - Manual Svo Order vs. |
| | | | | | | Rec | Nonred | | | g Disconnect | | | | Rates(\$) | | |
| | | | | | | Rec | First | Add'l | First | Add'l | SOMEC | SOMAN | SOMAN | SOMAN | SOMAN | SOMAN |
| | | | | | | | | | | | | | | | | L |
| PHYSICAL CO | | | | | | | | | | | | | | | | ł |
| Applic | Physical Collocation - Initial Application Fee | | | CLO | PE1BA | | 3,773.54 | | 1.01 | | | | | | | <u> </u> |
| | Physical Collocation - Initial Application Fee | | | CLO | PE1CA | | 3,145.35 | | 1.01 | | | | | | | ł |
| | Physical Collocation - Co-Carrier Cross Connects/Direct | | | OLO | TETOA | | 3,143.33 | | 1.01 | | | | | | | |
| | Connect, Application Fee, per application | | | CLO | PE1DT | | 584.20 | | | | | | | | | |
| | Physical Collocation Administrative Only - Application Fee | | | CLO | PE1BL | | 742.12 | | | | 1 | | | | | |
| | Physical Collocation - Application Cost, Simple Augment | | | CLO | PE1KS | | 594.98 | | 1.21 | | 1 | | | | | |
| | Physical Collocation - Application Cost, Minor Augment | | | CLO | PE1KM | | 834.26 | | 1.21 | | | | | | | |
| | Physical Collocation - Application Cost, Intermediate Augment | | | CLO | PE1K1 | | 1,059.00 | | 1.21 | | | | | | | |
| | Physical Collocation - Application Cost - Major Augment | | | CLO | PE1KJ | ļ] | 2,412.00 | | 1.21 | | | | | | | L |
| Space | Preparation | | | 01.0 | 25121 | | | | | | | | | | | L |
| | Physical Collocation - Floor Space, per sq feet | | | CLO | PE1PJ | 7.99 | | | | | | | | | | ļ |
| | Physical Collocation - Space Enclosure, welded wire, first 50 square feet | | | CLO | PE1BX | 166.83 | | | | | | | | | | |
| | Physical Collocation - Space enclosure, welded wire, first 100 | | | CLU | FEIDA | 100.03 | | | | | | | | | | <u> </u> |
| | square feet | | | CLO | PE1BW | 184.97 | | | | | | | | | | |
| | Physical Collocation - Space enclosure, welded wire, each | | | 010 | I LIDW | 104.07 | | | | | | | | | | |
| | additional 50 square feet | | | CLO | PE1CW | 18.14 | | | | | | | | | | |
| | Physical Collocation - Space Preparation - C.O. Modification per | | | 020 | | 10.111 | | | | | | | | | | |
| | square ft. | | | CLO | PE1SK | 2.32 | | | | | | | | | | |
| | Physical Collocation - Space Preparation, Common Systems | | | | | | | | | | 1 | | | | | |
| | Modifications-Cageless, per square foot | | | CLO | PE1SL | 3.26 | | | | | | | | | | |
| | Physical Collocation - Space Preparation - Common Systems Modifications-Caged, per cage | | | CLO | PE1SM | 110.57 | | | | | | | | | | |
| | Physical Collocation - Space Preparation - Firm Order Processing | | | CLO | PE1SJ | | 1,206.07 | | | | | | | | | |
| | Physical Collocation - Space Availability Report, per Central Office Requested | | | CLO | PE1SR | | 2,158.67 | | | | | | | | | |
| Power | | | | | | | | | | | 1 | | | | | |
| | Physical Collocation - Power, -48V DC Power - per Fused Amp Requested | | | CLO | PE1PL | 8.06 | | | | | | | | | | |
| | Physical Collocation - Power, 120V AC Power, Single Phase, | | | | | | | | | | | | | | | |
| | per Breaker Amp | | | CLO | PE1FB | 5.44 | | | | | | | | | | |
| | Physical Collocation - Power, 240V AC Power, Single Phase, per Breaker Amp | | | CLO | PE1FD | 10.88 | | | | | | | | | | |
| | Physical Collocation - Power, 120V AC Power, Three Phase, per Breaker Amp | | | CLO | PE1FE | 16.32 | | | | | | | | | | |
| | Physical Collocation - Power, 277V AC Power, Three Phase, per Breaker Amp | | | CLO | PE1FG | 37.68 | | | | | | | | | | |
| Cross | Connects (Cross Connects, Co-Carrier Cross Connects, and P | orts) | | | | | | | | | | | | | | |
| | | | | UEANL,UEQ, UNCNX, UEA, UCL, | | | | | | | | | | | | |
| | Physical Collocation - 2-wire cross-connect, loop, provisioning | | | UAL, UHL, UDN, UNCVX | PE1P2 | 0.0333 | 24.68 | 23.68 | 12.14 | 10.95 | | | | | | 1 |
| | | | | UEA, UHL, UNCVX, | | | | | | | | | | | | |
| | Physical Collocation - 4-wire cross-connect, loop, provisioning | | | UNCDX, UCL, UDL WDS1L, WDS1S, | PE1P4 | 0.0665 | 24.88 | 23.82 | 12.77 | 11.46 | | | | | | ─── |
| | | | | UXTD1, ULDD1, USLEL, UNLD1, UTD1, UNC1X, UEPSR, UEPSB, UEPSE, UEPSP, | | | | | | | | | | | | |
| | Physical Collocation -DS1 Cross-Connect for Physical | | | USL, UEPEX, | | | | | | | | | | | | 1 |
| | Collocation, provisioning | | | UEPDX | PE1P1 | 1.48 | 44.23 | 31.98 | 12.81 | 11.57 | | | | | | |

| COLLOCAT | ΓION - Kentucky | | _ | | | | | | | | | | Attachment: | 4 Exh B | | |
|----------|--|-----------|---------|---------------|--------|------------------------|---------|-----------|--------------|------------|-----------|-----------|-------------|-------------|-------------|-----------|
| | | | | | | | | | | | Svc Order | Svc Order | Incremental | Incremental | Incremental | Increment |
| | | | | | | | | | | | | Submitted | Charge - | Charge - | Charge - | Charge |
| | | | | | | | | | | | Elec | Manually | Manual Svc | Manual Svc | Manual Svc | Manual S |
| TEGORY | RATE ELEMENTS | Interi | Zone | BCS | USOC | | | RATES(\$) | | | | | | | | |
| | | m | 20116 | 500 | 0000 | | | | | | per LSR | per LSR | Order vs. | Order vs. | Order vs. | Order v |
| | | | | | | | | | | | | | Electronic- | Electronic- | Electronic- | Electroni |
| | | | | | | | | | | | | | 1st | Add'l | Disc 1st | Disc Add |
| | | | | | ' | | Nonrec | urring | Nonrecurring | Disconnect | | | 220 | Rates(\$) | | |
| | | | | | | Rec | First | Add'l | First | Add'l | SOMEC | SOMAN | SOMAN | SOMAN | SOMAN | SOMAN |
| | | | | UE3, U1TD3, | | | FIISL | Add I | FIISL | Add I | SOWEC | SOWAN | SOWAN | SOMAN | SOWAN | SOWAN |
| | | | | UXTD3, UXTS1, | | | | | | | | | | | | |
| | | | | | | | | | | | | | | | | |
| | | | | UNC3X, UNCSX, | | | | | | | | | | | | |
| | | | | ULDD3, U1TS1, | | | | | | | | | | | | |
| | | | | ULDS1, UNLD3, | | | | | | | | | | | | |
| | | | | UEPEX, UEPDX, | | | | | | | | | | | | |
| | | | | UEPSR, UEPSB, | | | | | | | | | | | | |
| | Physical Collocation - DS3 Cross-Connect, provisioning | | | UEPSE, UEPSP | PE1P3 | 18.89 | 41.93 | 30.51 | 14.75 | 11.83 | | | | | | |
| | | | | CLO, ULDO3, | | | | | | | | | | | | |
| | | | | ULD12, ULD48, | | | | | | | | | | | | |
| | | | | U1TO3, U1T12, | | | | | | | | | | | | |
| | | | | U1T48, UDLO3, | | | | | | | | | | | | |
| | Physical Collocation - 2-Fiber Cross-Connect | | | UDL12, UDF | PE1F2 | 3.75 | 41.93 | 30.51 | 14.76 | 11.84 | | | | | | |
| | , | | | ULDO3, ULD12, | 1 | | | 22.01 | | | 1 | | 1 | 1 | 1 | |
| | | | | ULD48, U1TO3, | | | | | | | | | | | | |
| | | | | U1T12, U1T48, | | | | | | | | | | | | |
| | | | | UDLO3. UDL12. | | | | | | | | | | | | |
| | Physical Collocation - 4-Fiber Cross-Connect | | | UDF, UDFCX | PE1F4 | 6.65 | 51.29 | 39.87 | 19.41 | 16.49 | | | | | | |
| | | | | UDF, UDFCX | PE1F4 | C0.0 | 51.29 | 39.87 | 19.41 | 16.49 | | | | | | |
| | Physical Collocation - Co-Carrier Cross Connects/Direct | | | | | | | | | | | | | | | |
| | Connect - Fiber Cable Support Structure, per linear foot, per | | | | | | | | | | | | | | | |
| | cable. | | | CLO | PE1ES | 0.0012 | | | | | | | | | | |
| | Physical Collocation - Co-Carrier Cross Connect/Direct Connect - | | | | | | | | | | | | | | | |
| | Copper/Coax Cable Support Structure, per linear foot, per | | | | | | | | | | | | | | | |
| | cable. | | | CLO | PE1DS | 0.0018 | | | | | | | | | | |
| | | | | UEPSR, UEPSP, | | | | | | | | | | | | |
| | | | | UEPSE, UEPSB, | | | | | | | | | | | | |
| | Physical Collocation 2-Wire Cross Connect, Port | | | UEPSX, UEP2C | PE1R2 | 0.0333 | 24.68 | 23.68 | 12.14 | 10.95 | | | | | | |
| | Physical Collocation 4-Wire Cross Connect, Port | | | UEPEX, UEPDD | PE1R4 | 0.0665 | 24.88 | 23.82 | 12.77 | 11.46 | | | | 1 | | |
| Secur | rity | | | | | | | | | | | | | | | |
| | Physical Collocation - Security Escort for Basic Time - normally | | | | | | | | | | | | | | | |
| | scheduled work, per half hour | | | CLO | PE1BT | | 33.98 | 21.53 | | | | | | | | |
| | Physical Collocation - Security Escort for Overtime - outside of | | | | | | | | 1 | | 1 | | | | | |
| | normally scheduled working hours on a scheduled work day, | | | | | | | | | | | | | | | |
| | per half hour | | | CLO | PE1OT | | 44.26 | 27.81 | | | | | | | | |
| | Physical Collocation - Security Escort for Premium Time - | | | 020 | TEIOT | | 44.20 | 21.01 | | | | | | | | |
| | outside of scheduled work day, per half hour | | | CLO | PE1PT | | 54.54 | 34.09 | | | | | | | | |
| | | | | 010 | | | 04.04 | 34.09 | | | | | | | | <u> </u> |
| | Physical Collocation - Security Access System, Security System, | | | CLO | | 76.40 | | | | | | | | | | |
| | per Central Office | | | GLU | PE1AX | 76.10 | | | | | | | | | | |
| | Physical Collocation -Security Access System - New Card | | | | DEAN | 0.05- | | | | | | | | | | |
| | Activation, per Card Activation (First), per State | | | CLO | PE1A1 | 0.058 | 55.79 | | | | | | | | | <u> </u> |
| | | | | | | | | | | | | | | | | |
| | Physical Collocation-Security Access System-Administrative | | | | | | | | | | | | | | | |
| | Change, existing Access Card, per Request, per State, per Card | | | CLO | PE1AA | | 15.64 | | | | | | | | | |
| | Physical Collocation - Security Access System - Replace Lost or | | | | | | | | | | | | | | | |
| | Stolen Card, per Card | | | CLO | PE1AR | | 45.74 | | | | | | | | | |
| | Physical Collocation - Security Access - Initial Key, per Key | | | CLO | PE1AK | | 26.29 | | | | | | | | | |
| | Physical Collocation - Security Access - Key, Replace Lost or | | | | | | | | | | | | | | | |
| | Stolen Key, per Key | | | CLO | PE1AL | | 26.29 | | | | | | | | | |
| CFA | | | | | | | - | | | | 1 | | l | l | l | İ |
| | Physical Collocation - CFA Information Resend Request, per | | | | İ | | | | i ł | | 1 | | İ | i | İ | i |
| | premises, per arrangement, per request | | | CLO | PE1C9 | | 77.55 | | | | | | | | | |
| Cable | Records - Note: The rates in the First & Additional columns wi | II actual | ly be h | | | ent S" respectiv | | | | | | | | | | <u> </u> |
| Cable | Physical Collocation - Cable Records, per request | n actual | | CLO | PE1CR | in o respectiv | | S 980.01 | 267.02 | | | | | | | |
| | Physical Collocation, Cable Records, VG/DS0 Cable, per cable | | | 010 | I LIGK | | 1024.40 | 0 300.01 | 201.02 | | | | | | | <u> </u> |
| | | | | CLO | DE1CD | | 050.07 | | 070 70 | | | | | | | |
| | record (maximum 3600 records) | | | ULU | PE1CD | ├ ──── ↓ | 656.37 | | 379.70 | | ↓ | | | | | <u> </u> |
| | Physical Collocation, Cable Records, VG/DS0 Cable, per each | | | | | | | | | | | | | | | |
| | 100 pair | | | CLO | PE1CO | | 9.65 | | 11.84 | | ļ | | | | | L |
| | Physical Collocation, Cable Records, DS1, per T1 TIE | | | CLO | PE1C1 | | 4.52 | | 5.54 | | | | | | | |
| | Physical Collocation, Cable Records, DS3, per T3 TIE | - | | CLO | PE1C3 | | 15.81 | | 19.39 | | | | | | | 1 |

| COLLOCA | TION - Kentucky | | | | | | | | | | | | Attachment: | 4 Exh B | | |
|----------|--|--------|----------|------------------|---------|--------|--------------------------------|-----------|--------|-------|-----------|-----------|-------------|-------------|-------------|------------|
| | | | 1 | | 1 | | | | | | Svc Order | Svc Order | Incremental | Incremental | Incremental | Incrementa |
| | | | | | | | | | | | Submitted | Submitted | Charge - | Charge - | Charge - | Charge - |
| | | | | | | | | | | | Elec | | Manual Svc | Manual Svc | Manual Svc | Manual Sv |
| CATEGORY | RATE ELEMENTS | Interi | Zone | BCS | USOC | | | RATES(\$) | | | | Manually | | | | |
| CATEGORT | RATE ELEMENTS | m | Zone | BCS | 0500 | | | RAIES(\$) | | | per LSR | per LSR | Order vs. | Order vs. | Order vs. | Order vs. |
| | | | | | | | | | | | | | Electronic- | Electronic- | Electronic- | Electronic |
| | | | | | | | | | | | | | 1st | Add'l | Disc 1st | Disc Add'l |
| | | | | | | | | | | | | | | | | |
| | | | | | | Rec | Nonrecurring Nonrecurring Disc | | | | | | OSS | Rates(\$) | | |
| | | | | | | Rec | First | Add'l | First | Add'l | SOMEC | SOMAN | SOMAN | SOMAN | SOMAN | SOMAN |
| | Physical Collocation - Cable Records, Fiber Cable, per cable | | | | 1 | 1 1 | | | 1 1 | | 1 | | | | | |
| | record (maximum 99 records) | | | CLO | PE1CB | | 169.63 | | 154.85 | | | | | | | |
| | Physical Collocation, Cable Records, CAT5/RJ45 | | | CLO | PE1C5 | | 4.52 | | 5.54 | | | | | | | |
| Virtu | al to Physical | | | 020 | | | | | 0.01 | | | | | | | |
| • Inco | Physical Collocation - Virtual to Physical Collocation Relocation, | | - | | 1 | | | | | | 1 | | | | | |
| | | | | CLO | PE1BV | | 22.00 | | | | | | | | | |
| | per Voice Grade Circuit | | | CLU | PEIBV | | 33.00 | | | | - | | | | | |
| | Physical Collocation - Virtual to Physical Collocation Relocation, | | | | | | | | | | | | | | | |
| | per DSO Circuit | | | CLO | PE1BO | | 33.00 | | | | | | | | | |
| | Physical Collocation - Virtual to Physical Collocation Relocation, | | | | | | | | | | | | | | | |
| | per DS1 Circuit | | | CLO | PE1B1 | | 52.00 | | | | | | | | | |
| | Physical Collocation - Virtual to Physical Collocation Relocation, | | | | | | | | | | | | | | | |
| | per DS3 Circuit | | 1 | CLO | PE1B3 | | 52.00 | | | | | | | | | |
| | Physical Collocation - Virtual to Physical Collocation In-Place, | | 1 | | 1 | | 22.00 | | | | 1 | i | İ | İ | 1 | İ |
| | Per Voice Grade Circuit | | 1 | CLO | PE1BR | | 22,49 | | | | 1 | | | | | |
| | Physical Collocation Virtual to Physical Collocation In-Place, Per | | | 010 | | | 22.49 | | | | | | | | | |
| | | | | | 05400 | | 00.40 | | | | | | | | | |
| | DSO Circuit | | | CLO | PE1BP | | 22.49 | | | | | | | | | |
| | Physical Collocation - Virtual to Physical Collocation In-Place, | | | | | | | | | | | | | | | |
| | Per DS1 Circuit | | | CLO | PE1BS | | 32.71 | | | | | | | | | |
| | Physical Collocation - Virtual to Physical Collocation In-Place, | | | | | | | | | | | | | | | |
| | per DS3 Circuit | | | CLO | PE1BE | | 32.71 | | | | | | | | | |
| Entra | ance Cable | | | | 1 | | | | | | 1 | | | | 1 | |
| | Physical Collocation - Fiber Cable Installation, Pricing, non- | | | | 1 | | | | | | 1 | | | | | 1 |
| | recurring charge, per Entrance Cable | | | CLO | PE1BD | | 1,729.11 | | 45.16 | | | | | | | |
| | Physical Collocation - Fiber Cable Support Structure, per | | 1 | 020 | 1 2100 | | 1,720.11 | | 40.10 | | | | | | | |
| | | | | CLO | PE1PM | 19.86 | | | | | | | | | | |
| | Entrance Cable | | | CLO | PETPM | 19.86 | | | | | | | | | | |
| | Physical Collocation - Fiber Entrance Cable Installation, per | | | | | | | | | | | | | | | |
| | Fiber | | | CLO | PE1ED | | 7.75 | | | | | | | | | |
| | DLLOCATION | | | | | | | | | | | | | | | |
| Appl | lication | | | | | | | | | | | | | | | |
| | Virtual Collocation - Application Fee | | | AMTFS | EAF | | 2,419.86 | | 1.01 | | | | | | | |
| | Virtual Collocation - Co-Carrier Cross Connects/Direct Connect, | | 1 | | | | | | | | 1 | | | | | |
| | Application Fee, per application | | | AMTFS | VE1CA | | 584.20 | | | | | | | | | |
| | Virtual Collocation Administrative Only - Application Fee | | 1 | AMTES | VE1AF | | 742.12 | | | | 1 | | | | 1 | |
| Space | ce Preparation | | 1 | / 44111 0 | VE I/ d | | 142.12 | | | | | | | | | |
| Spac | | | | | ESPVX | 7.99 | | | | | | | | | | |
| <u> </u> | Virtual Collocation - Floor Space, per sq. ft. | | _ | AMTFS | ESPVX | 7.99 | | | | | | | | | | |
| Pow | | | | | | | | | | | | | | | | |
| | Virtual Collocation - Power, per fused amp | | | AMTFS | ESPAX | 8.06 | | | | | | | | | | |
| Cros | s Connects (Cross Connects, Co-Carrier Cross Connects, and P | orts) | | | | | | | | | | | | | | |
| | | | | UEANL, UEA, UDN, | | | | | | | | | | | | |
| | | | 1 | UAL, UHL, UCL, | 1 | | | | | | | | | | | |
| | | | 1 | UEQ, UNCVX, | 1 | | | | | | | | | | | |
| | Virtual Collocation - 2-wire cross-connect, loop, provisioning | | 1 | UNCDX, UNCNX | UEAC2 | 0.0309 | 24.68 | 23.68 | 12.14 | 10.95 | 1 | | | | | |
| | with the second atterning with the second se | | 1 | UEA, UHL, UCL, | 02/102 | 0.0003 | 2-7.00 | 20.00 | 12.17 | 10.30 | 1 | 1 | | | | |
| | | | 1 | UDL, UNCVX, | 1 | | | | | | 1 | | | | | |
| | Vistual Callegation A wire encoded and them was initialized | | 1 | | | 0.0010 | 04.00 | 00.00 | 40.77 | 44.40 | 1 | | | | | |
| ┝───┼─── | Virtual Collocation - 4-wire cross-connect, loop, provisioning | | <u> </u> | UNCDX | UEAC4 | 0.0619 | 24.88 | 23.82 | 12.77 | 11.46 | + | | | | ł | |
| | | | 1 | ULR, UXTD1, | 1 | | | | | | 1 | | | | | |
| | | | 1 | UNC1X, ULDD1, | 1 | | | | | | 1 | | | | | |
| | | | 1 | U1TD1, USLEL, | 1 | | | | | | 1 | | | | | |
| | Virtual collocation - Special Access & UNE, cross-connect per | | 1 | UNLD1, USL, | 1 | | | | | | 1 | | | | | |
| | DS1 | | 1 | UEPEX, UEPDX | CNC1X | 1.48 | 44.23 | 31.98 | 12.81 | 11.57 | | | | | | |
| | | | 1 | USL, UE3, U1TD3, | | | | | | | 1 | i | l | İ | | İ |
| | | | 1 | UXTS1, UXTD3, | 1 | | | | | | | | | | | |
| | | | 1 | UNC3X, UNCSX, | 1 | | | | | | 1 | | | | | |
| 1 | | | 1 | ULDD3, U1TS1, | 1 | | | | | | | | | | | |
| | | | 1 | | 1 | | | | | | 1 | | | | | |
| | Virtual collocation - Special Access & UNE, cross-connect per | | 1 | ULDS1, UDLSX, | 0.00 | | | | | | 1 | | | | | |
| | DS3 | 1 | 1 | UNLD3 | CND3X | 18.89 | 41.93 | 30.51 | 14.75 | 11.83 | 1 | | | 1 | | 1 |

| COLLOCAT | ION - Kentucky | | | | | | | | | | | | Attachment: | 4 Exh B | | |
|----------|--|-------------|----------|--|----------------|------------------|--------------------|--------|------------------|-------|-------|-------|--|--|---|---|
| CATEGORY | RATE ELEMENTS | Interi m | Zone | one BCS | USOC | | RATES(\$) | | | | | | Incremental Charge - Manual Svc Order vs. Electronic- 1st | Incremental Charge - Manual Svc Order vs. Electronic- Add'l | Incremental Charge - Manual Svc Order vs. Electronic- Disc 1st | Incremental Charge - Manual Svc Order vs. Electronic- Disc Add'l |
| | | | | | | Rec | Nonrec | | Nonrecurring | | | | | Rates(\$) | | |
| | | | | | | Rec | First | Add'l | First | Add'l | SOMEC | SOMAN | SOMAN | SOMAN | SOMAN | SOMAN |
| | Virtual Collocation - 2-Fiber Cross Connects | | | UDL12, UDLO3, U1T48, U1T12, U1TO3, ULDO3, ULD12, ULD48, UDF | CNC2F | 3.80 | 41.94 | 30.51 | 14.76 | 11.84 | | | | | | |
| | Virtual Collocation - 4-Fiber Cross Connects | | | UDL12, UDLO3, U1T48, U1T12, U1TO3, ULDO3, ULD12, ULD48, UDF | CNC4F | 7.59 | 51.29 | 39.87 | 19.41 | 16.49 | | | | | | |
| | Virtual Collocation - Co-Carrier Cross Connects/Direct Connect - Fiber Cable Support Structure, per linear foot, per cable | | | AMTFS | VE1CB | 0.0012 | | | | | | | | | | |
| | Virtual Collocation - Co-Carrier Cross Connects/Direct Connect - Copper/Coax Cable Support Structure, per linear foot, per cable | | | AMTFS | VE1CD | 0.0018 | | | | | | | | | | |
| | Virtual Collocation 2-Wire Cross Connect, Port | | | UEPSX, UEPSB, UEPSE, UEPSP, UEPSR, UEP2C | VE1R2 | 0.0309 | 24.68 | 23.68 | 12.14 | 10.95 | | | | | | |
| | Virtual Collocation 4-Wire Cross Connect, Port | | | UEPDD, UEPEX | VE1R4 | 0.0619 | 24.88 | 23.82 | 12.77 | 11.46 | | | | | İ | I |
| CFA | Virtual Collocation - CFA Information Resend Request, per Premises, per Arrangement, per request | | | AMTFS | VE1QR | | 77.55 | | | | | | | | | |
| Cable | Records - Note: The rates in the First & Additional columns wi | II actua | lly be b | | | t S" respectivel | | | | | | | | | | |
| | Virtual Collocation Cable Records - per request Virtual Collocation Cable Records - VG/DS0 Cable, per cable record | | | AMTFS AMTFS | VE1BA VE1BB | | 1,524.45 656.37 | 980.01 | 267.02 379.70 | | | | | | | |
| | Virtual Collocation Cable Records - VG/DS0 Cable, per each 100 pair | | | AMTES | VE1BC | | 9.65 | | 11.84 | | | | | | | |
| | Virtual Collocation Cable Records -DS1, per T1TIE | | | AMTFS | VE1BD | | 4.52 | | 5.54 | | | | | | | |
| | Virtual Collocation Cable Records - DS3, per T3TIE Virtual Collocation Cable Records - Fiber Cable, per 99 fiber records | | | AMTFS AMTFS | VE1BE VE1BF | | 15.81 169.63 | | 19.39 | | | | | | | |
| | Virtual Collocation Cable Records - CAT 5/RJ45 | | | AMTES | VE1BF | | 4.52 | | 154.85 5.54 | | | | | | | i |
| Securi | | | | AMINO | VLIDJ | | 4.52 | | 5.54 | | - | | | | | |
| | Virtual collocation - Security escort, basic time, normally | | | | | | | | | | | | | | | |
| | scheduled work hours Virtual collocation - Security escort, overtime, outside of | | | AMTFS | SPTBX | | 33.98 | 21.53 | | | | | | | | |
| | normally scheduled work hours on a normal working day Virtual collocation - Security escort, premium time, outside of a scheduled work day | | | AMTFS AMTFS | SPTOX SPTPX | | 44.26 54.54 | 27.81 | | | | | | | | |
| Mainte | enance | | | AMINO | OF IT X | | 34.34 | 34.03 | | | | | | | | |
| | Virtual collocation - Maintenance in CO - Basic, per half hour | | | AMTFS | CTRLX | | 56.07 | 21.53 | | | | | | | | |
| | Virtual collocation - Maintenance in CO - Overtime, per half hour | | | AMTFS | SPTOM | | 73.23 | 27.81 | | | | | | | | |
| Entrar | Virtual collocation - Maintenance in CO - Premium per half hour | | | AMTFS | SPTPM | | 90.39 | 34.09 | | | | | | | | |
| | Virtual Collocation - Cable Installation Charge, per cable | | | AMTFS | ESPCX | | 1,729.11 | | 45.16 | | | | | | | |
| | Virtual Collocation - Cable Support Structure, per cable | | | AMTFS | ESPSX | 17.38 | | | | | | | | | | |
| | N IN THE REMOTE SITE | | | | | | | | | | | | | | | |
| Physic | cal Remote Site Collocation | | | 01.0.70 | | | 0.13 | | | | | | | | | |
| └──┤─── | Physical Collocation in the Remote Site - Application Fee | | | CLORS | PE1RA | 210.07 | 617.78 | | 338.89 | | | | | | | I |
| | Cabinet Space in the Remote Site per Bay/ Rack Physical Collocation in the Remote Site - Security Access - Key | | | CLORS | PE1RB PE1RD | 219.67 | 26.29 | | | | | | | | | |
| | Physical Collocation in the Remote Site - Security Access - Rey Report per Premises Requested | | | CLORS | PE1SR | | 232.64 | | | | | | | | | |

| COLLOCATI | ON - Kentucky | | | | | | | | | | | | Attachment: | 4 Exh B | | |
|------------|--|-------------|--------------|--------------------------------------|----------------|------------------|----------------|--------------|--------------|-------|-------|---|--|--|---|---|
| ATEGORY | RATE ELEMENTS | Interi m | Zone | BCS | USOC | RATES(\$) | | | | | | Svc Order Submitted Manually per LSR | Incremental Charge - Manual Svc Order vs. Electronic- 1st | Incremental Charge - Manual Svc Order vs. Electronic- Add'l | Incremental Charge - Manual Svc Order vs. Electronic- Disc 1st | Increment Charge Manual S Order vs Electronic Disc Add |
| | | | | | | | Nonred | urring | Nonrecurring | | | OSS | Rates(\$) | | | |
| | | | | | | Rec | First | Add'l | First | Add'l | SOMEC | SOMAN | SOMAN | SOMAN | SOMAN | SOMAN |
| | Physical Collocation in the Remote Site - Remote Site CLLI | | | | | | | | | | | | | | | |
| | Code Request, per CLLI Code Requested | | | CLORS | PE1RE | | 75.40 | | | | | | | | | |
| | Remote Site DLEC Data (BRSDD), per Compact Disk, per CO | | | CLORS | PE1RR | | 233.42 | | | | 1 | | | | | |
| | Physical Collocation - Security Escort for Basic Time - normally | | | | | | | | | | 1 | | | | | |
| | scheduled work, per half hour | | | CLORS | PE1BT | | 33.98 | 21.53 | | | | | | | | |
| | Physical Collocation - Security Escort for Overtime - outside of | | | | | | | | | | | | | | | |
| | normally scheduled working hours on a scheduled work day, | | | | | | | | | | | | | | | |
| | per half hour | | | CLORS | PE1OT | | 44.26 | 27.81 | | | | | | | | |
| | Physical Collocation - Security Escort for Premium Time - | | | | | | | | | | | | | | | |
| | outside of scheduled work day, per half hour | | | CLORS | PE1PT | | 54.54 | 34.09 | | | | | | | | |
| Adjace | nt Remote Site Collocation | | | | | | | | | | | | | | | |
| | Remote Site-Adjacent Collocation-Application Fee | | | CLORS | PE1RU | | 755.62 | 755.62 | | | | | | | | |
| | | | | | | | | | | | | | | | | |
| | Remote Site-Adjacent Collocation - Real Estate, per square foot | | | CLORS | PE1RT | 0.134 | | | | | | | | | | |
| | | | | | | | | | | | | | | | | |
| | Remote Site-Adjacent Collocation - AC Power, per breaker amp | | | CLORS | PE1RS | 6.27 | | | | | | | | | | |
| | If Security Escort and/or Add'I Engineering Fees become nec | essary f | or adja | cent remote site col | location, the | Parties will neg | potiate approp | riate rates. | | | | | | | | |
| Virtual | Remote Site Collocation | | | | | | | | | | | | | | | |
| | Virtual Collocation in the Remote Site - Application Fee | | | VE1RS | VE1RB | | 617.78 | | 338.89 | | | | | | | |
| | | | | | | | | | | | | | | | | |
| | Virtual Collocation in the Remote Site - Per Bay/Rack of Space | | | VE1RS | VE1RC | 219.67 | | | | | | | | | | |
| | Virtual Collocation in the Remote Site - Space Availability Report | | | | | | | | | | | | | | | |
| | per Premises requested | | | VE1RS | VE1RR | | 232.64 | | | | | | | | | |
| | Virtual Collocation in the Remote Site - Remote Site CLLI Code | | | | | | | | | | | | | | | |
| | Request, per CLLI Code Requested | | | VE1RS | VE1RL | | 75.40 | | | | | | | | | |
| DJACENT CO | | | | 01.040 | DEALA | 0.0470 | | | | | | | | | | |
| | Adjacent Collocation - Space Charge per Sq. Ft. | | | CLOAC | PE1JA | 0.0173 | | | | | | | | | | |
| | Adjacent Collocation - Electrical Facility Charge per Linear Ft. | | | CLOAC | PE1JC | 5.35 | | | | | | | | | | |
| | | | | | | | | | | | | | | | | |
| | Adjacent Collocation - 2-Wire Cross-Connects | | | UEANL,UEQ,UEA,U CL. UAL. UHL. UDN | | 0.0258 | 24.68 | 23.68 | 12.14 | 10.95 | | | | | | |
| | Adjacent Collocation - 2-Wire Cross-Connects Adjacent Collocation - 4-Wire Cross-Connects | | | | PE1JE PE1JF | 0.0258 | 24.68 | 23.68 | 12.14 | 10.95 | | | | | | |
| | Adjacent Collocation - 4-Wire Cross-Connects | | | USL | PEIJF PEIJG | 1.37 | 44.23 | 23.82 | 12.77 | 11.46 | | | | | | |
| | Adjacent Collocation - DS1 Cross-Connects | | | USL UE3 | PE1JG PE1JH | 1.37 | 44.23 | 31.98 | 12.81 | 11.57 | | | | | | |
| | Adjacent Collocation - 2-Fiber Cross-Connect | | | CLOAC | PE1JH PE1JJ | 3.15 | 41.93 | 30.51 | 14.75 | 11.84 | | | | | | |
| | Adjacent Collocation - 2-Fiber Cross-Connect Adjacent Collocation - 4-Fiber Cross-Connect | | | CLOAC | PE1JJ PE1JK | 3.15 | 41.93 51.29 | 30.51 | 14.76 | 11.84 | | | 1 | | | |
| | Adjacent Collocation - Application Fee | | | CLOAC | PE1JK PE1JB | 0.02 | 3,165.50 | 33.07 | 15.41 | 10.49 | | | | | | |
| | Adjacent Collocation - Application Fee Adjacent Collocation - 120V, Single Phase Standby Power Rate | | | OLOAU | | | 3,105.50 | | | | | | | | | |
| | per AC Breaker Amp | | | CLOAC | PE1JL | 5.44 | | | | | | | | | | |
| | Adjacent Collocation - 240V, Single Phase Standby Power Rate | | | 02070 | 1 2 102 | 5.44 | | | | | | | | | | |
| | per AC Breaker Amp | | | CLOAC | PE1JM | 10.88 | | | | | | | | | | |
| | Adjacent Collocation - 120V, Three Phase Standby Power Rate | | - | OLOAU | | 10.00 | | | | | | | | | | |
| | per AC Breaker Amp | | | CLOAC | PE1JN | 16.32 | | | | | | | | | | |
| | Adjacent Collocation - 277V, Three Phase Standby Power Rate | | - | 02070 | | 10.32 | | | | | | | | | | |
| | per AC Breaker Amp | | | CLOAC | PE1JO | 37.68 | | | | | | | | | | |
| | Rates displaying an "I" in Interim column are interim as a resu | | | | . 2100 | 51.00 | | | | | | | | | | L |

Attachment 5 Page 1

Attachment 5

Access to Numbers and Number Portability

TABLE OF CONTENTS

| 1. | Non-Discriminatory Access to Telephone Numbers | 3 |
|----|--|---|
| 2. | Local Number Portability | 4 |
| 3. | Service Order Charges | 5 |
| 4. | LNP In Conjunction with Local Switching | 5 |

ACCESS TO NUMBERS AND NUMBER PORTABILITY

1. Non-Discriminatory Access to Telephone Numbers

- 1.1 During the term of this Agreement, where Clearwave Communications is utilizing its own switch, Clearwave Communications shall contact the North American Numbering Plan Administrator (NANPA), or, where applicable, the relevant Number Pool Administrator for the assignment of numbering resources.
- 1.2 Where BellSouth provides local switching or resold services to Clearwave Communications, BellSouth will provide Clearwave Communications with online access to available telephone numbers as defined by applicable FCC rules and regulations on a first come first served basis. Clearwave Communications acknowledges that such access to numbers shall be in accordance with the appropriate FCC rules and regulations. Clearwave Communications may designate up to a forecasted six (6) months supply of available numbers as intermediate (an available number provided to Clearwave Communications) telephone numbers per rate center if the following conditions are met:
- 1.2.1 Clearwave Communications must: (1) indicate that all of the intermediate numbers currently held by Clearwave Communications in each rate center where Clearwave Communications will be requesting intermediate telephone numbers have six (6) or less months to exhaust; (2) supply projected monthly telephone number demand on a rate center basis for the coming twelve (12) months for each rate center where Clearwave Communications will be requesting intermediate telephone numbers; and, (3) demonstrate that the utilization level on current intermediate numbers held by Clearwave Communications in the rate center where Clearwave Communications is requesting telephone numbers has reached at least seventy-five percent (75%).
- 1.2.2 The above information will be provided by Clearwave Communications by submitting to BellSouth a fully completed "CO Code Assignments Months To Exhaust Certification Worksheet – TN Level" (MTE Worksheet), Appendix B to the Central Office Code (NXX) Assignments Guidelines, INC 95-0407-008 for each rate center where Clearwave Communications will be requesting intermediate telephone numbers. The utilization level is calculated by dividing all intermediate numbers currently assigned by Clearwave Communications to customers by the total number of intermediate numbers held by Clearwave Communications in the rate center and multiplying the result by one hundred (100).
- 1.2.3 If fulfilling Clearwave Communications's request for intermediate numbers results in BellSouth having to submit a request for additional telephone numbers to a national numbering administrator (either NANPA CO Code Administration or

NeuStar Pooling Administration or their successors), BellSouth will submit the required numbering request to the national numbering administrator to satisfy Clearwave Communications's request for intermediate numbers. BellSouth will also pursue all appropriate steps (including submitting a safety valve request (petition) to the appropriate Commission if the numbering request is denied by the national administrator) to satisfy Clearwave Communications's request for intermediate numbers. In these cases, BellSouth is not obligated to fulfill the request by Clearwave Communications for intermediate numbers unless, and until, BellSouth's request for additional numbering resources is granted.

- 1.2.4 Clearwave Communications agrees to supply supporting information for any numbering request and/or safety valve request that BellSouth files pursuant to Section 1.2.3 above.
- 1.3 Clearwave Communications acknowledges that there may be instances where there is an industry shortage of available telephone numbers in a number plan area (NPA). These instances occur where a jeopardy status has been declared by NANPA and the industry has determined that limiting the assignment of new numbers is the appropriate method to employ until the jeopardy can be alleviated. In such NPA jeopardy situations where assignment of new numbers is restricted per the jeopardy guidelines developed by the industry, BellSouth may request that Clearwave Communications cancel all or a portion of its unassigned intermediate numbers. Clearwave Communications's consent to BellSouth's request shall not be unreasonably withheld.

2. Local Number Portability

- 2.1 The Parties will offer LNP in accordance with rules, regulations and guidelines adopted by the Commission, the FCC and industry fora.
- 2.2 <u>Service Management System (SMS) Administration.</u> The Parties will work cooperatively with other local service providers to establish and maintain contracts for the LNP SMS.
- 2.3 <u>Network Architecture.</u> The Parties agree to adhere to applicable FCC rules and orders governing LNP network architecture.
- 2.4 <u>Signaling.</u> In connection with LNP, each Party agrees to use SS7 signaling in accordance with applicable FCC rules and orders.
- 2.5 <u>N-1 Query.</u> The Parties agree to adhere to applicable FCC rules and orders governing LNP N-1 queries.
- 2.6 <u>Porting of Reserved Numbers and Suspended Lines.</u> Customers of each Party may port numbers, via LNP, that are in a denied state or that are on suspend status. In addition, customers of each Party may port reserved numbers that the customer has paid to reserve. Portable reserved numbers are identified on the Customer Service Record (CSR). In anticipation of porting from one Party to the other

Party, a Party's customer may reserve additional telephone numbers and include them with the numbers that are subsequently ported to the other Party. It is not necessary to restore a denied number before it is ported.

- 2.7 <u>Splitting of Number Groups.</u> The Parties shall permit blocks of subscriber numbers (including, but not limited to, Direct Inward Dial (DID) numbers and MultiServ groups) to be split in connection with an LNP request. BellSouth and Clearwave Communications shall permit customers who port a portion of DID numbers to retain DID service on the remaining portion of numbers. If a Party requests porting a range of DID numbers smaller than a whole block, that Party shall pay the applicable charges for doing so as set forth in Attachment 2. In the event no rate is set forth in Attachment 2, then the Parties shall negotiate a rate for such services.
- 2.8 The Parties will set Location Routing Number (LRN) unconditional or ten (10) digit triggers where applicable. Where triggers are set, the porting Party will remove the ported number at the same time the trigger is removed.
- 2.9 A trigger order is a service order issued in advance of the porting of a number. A trigger order 1) initiates call queries to the AIN SS7 network in advance of the number being ported; and 2) provides for the new service provider to be in control of when a number ports.
- 2.10 Where triggers are not set, the Parties shall coordinate the porting of the number between service providers so as to minimize service interruptions to the customer.
- 2.11 BellSouth and Clearwave Communications will work cooperatively to implement changes to LNP process flows ordered by the FCC or as recommended by standard industry foras addressing LNP.
- 2.12 Where Clearwave Communications utilizes BellSouth's LNP Query Service, BellSouth shall bill and Clearwave Communications shall pay the query charge associated with LNP Query Service as set forth in Attachment 2. To receive the LNP Query Service charge set forth in Attachment 2, Clearwave Communications shall fill out and submit the Interconnection data sheet for BellSouth LNP Query Service. The form can be obtained on BellSouth's Interconnection Web site under BellSouth LNP Query Service and click on forms. Once the form has been filled out and submitted the LNP Query charge will take effect on the approved date. This charge is not subject to the resale discount set forth in Attachment 1.

3. Service Order Charges

3.1 The terms, conditions and rates for OSS utilized in connection with LNP are as set forth in Attachment 6 and Exhibit A of Attachment 2.

4. LNP In Conjunction with Local Switching

4.1 Where Clearwave Communications purchases local switching from BellSouth, the Parties shall adhere to the following processes:

- 4.1.1 When Clearwave Communications submits an LSR for services, if the telephone number associated with the services requested resides in a switch other than BellSouth's, then BellSouth will submit an LNP LSR to the appropriate switch owner. Clearwave Communications shall be responsible for reimbursing BellSouth for any costs or charges imposed on BellSouth by the switch owner resulting from the submission of the LNP LSR. In addition, Clearwave Communications shall pay to BellSouth the manual service order charges or electronic service order charges as specified in Exhibit A of Attachment 2 for BellSouth's creation and submission of the LNP LSR to the appropriate switch owner.
- 4.1.2 Working telephone numbers, telephone numbers for which payment has been made to reserve and telephone numbers that are in a denied state (but not disconnected) or suspended status may be subject to porting.

Attachment 6 Page 1

Attachment 6

Pre-Ordering, Ordering, Provisioning, Maintenance and Repair

TABLE OF CONTENTS

| 1. | Quality of Pre-Ordering, Ordering, Provisioning, Maintenance and Repair |
|----|---|
| 2. | Access to Operations Support Systems |
| 3. | Miscellaneous |

PRE-ORDERING, ORDERING, PROVISIONING, MAINTENANCE AND REPAIR

1. Quality of Pre-Ordering, Ordering, Provisioning, Maintenance and Repair

1.1 BellSouth shall provide to Clearwave Communications nondiscriminatory access to its OSS and the necessary information contained therein in order that Clearwave Communications can perform the functions of pre-ordering, ordering, provisioning, maintenance and repair, and billing. BellSouth shall provide Clearwave Communications with all relevant documentation (manuals, user guides, specifications, etc.) regarding business rules and other formatting information as well as practices and procedures necessary to ensure requests are efficiently processed. All documentation will be readily accessible at BellSouth's Interconnection Web site. BellSouth shall ensure that its OSS are designed to accommodate requests for both current and projected demands of Clearwave Communications and other CLECs in the aggregate.

2. Access to Operations Support Systems

- 2.1 BellSouth shall provide to Clearwave Communications nondiscriminatory access to its OSS and the necessary information contained therein in order that Clearwave Communications can perform the functions of pre-ordering, ordering, provisioning, maintenance and repair, and billing. BellSouth shall provide nondiscriminatory access to the OSS through manual and/or electronic interfaces as described in this Attachment. It is the sole responsibility of Clearwave Communications to obtain the technical capability to access and utilize BellSouth's OSS interfaces. Specifications for Clearwave Communications's access and use of BellSouth's electronic interfaces are set forth at BellSouth's Interconnection Web site.
- 2.1.1 Clearwave Communications agrees to comply with the provisions of the OSS Interconnection Volume Guidelines as set forth at BellSouth's Interconnection Web site.

2.2 <u>Pre-Ordering</u>

2.2.1 BellSouth will provide electronic access to its OSS and the information contained therein in order that Clearwave Communications can perform the following pre-ordering functions: service address validation, telephone number selection, service and feature availability, due date information, customer record information and loop makeup information. Mechanized access is provided by electronic interfaces whose specifications for access and use are set forth at BellSouth's Interconnection Web site. The process by which the Parties will manage these electronic interfaces to include the development and introduction of new interfaces

will be governed by the change management process as described in Section 2.7 below.

- 2.2.2 BellSouth shall provide to Clearwave Communications electronic access to customer service record information in accordance with the applicable performance intervals referenced in Attachment 9. If electronic access is not available, BellSouth shall provide to Clearwave Communications such information within twenty-four (24) hours. Clearwave Communications shall provide to BellSouth access to customer record information, including circuit numbers associated with each telephone number where applicable. Clearwave Communications shall provide such information within four (4) hours after request via electronic access where available. If electronic access is not available, Clearwave Communications shall provide to BellSouth paper copies of customer record information, including circuit numbers associated with each telephone number where applicable. Clearwave Communications shall provide to BellSouth such customer service records within twenty-four (24) hours of a valid request, exclusive of Saturdays, Sundays and holidays.
- 2.2.3 The Parties agree not to view, copy, or otherwise obtain access to the customer record information of any customer without that customer's permission. Clearwave Communications will obtain access to customer record information only in strict compliance with applicable laws, rules, or regulations of the state in which the service is provided. BellSouth reserves the right to audit Clearwave Communications's access to customer record information. If BellSouth has reason to believe, through its audit or by any other means, that Clearwave Communications is accessing customer record information without having obtained the proper customer authorization, BellSouth upon reasonable notice to Clearwave Communications may take corrective action, including but not limited to suspending or terminating Clearwave Communications's access to BellSouth's pre-ordering and ordering OSS, and the provisioning of pending and existing services.

2.3 Ordering

- 2.3.1 BellSouth will make available to Clearwave Communications electronic interfaces for the purpose of exchanging order information, including order status and completion notification, for non-complex and certain complex resale requests and certain network elements. Specifications for access and use of BellSouth's electronic interfaces are set forth at BellSouth's Interconnection Web site. The process by which the Parties will manage these electronic interfaces to include the development and introduction of new interfaces will be governed by the change management process as described in Section 2.7 below.
- 2.3.2 Clearwave Communications shall place orders for services by submitting a LSR to BellSouth. BellSouth shall bill Clearwave Communications an electronic service

Version: 4Q05 Standard ICA 02/27/06

order charge at the rate set forth in the applicable Attachment to this Agreement for each LSR submitted by means of an electronic interface. BellSouth shall bill Clearwave Communications a manual service order charge at the rate set forth in the applicable Attachment to this Agreement for each LSR submitted by means other than the electronic Interfaces (e.g., mail, fax, courier, etc.). An individual LSR will be identified for billing purposes by its PON.

- 2.3.2.1 Clearwave Communications may submit an LSR to request that a customer's service be temporarily suspended, denied, or restored. Alternatively, Clearwave Communications may submit a list of such customers if Clearwave Communications provides a separate PON for each location on the list. BellSouth will bill an electronic or manual service order charge for each location.
- 2.3.2.2 BellSouth will bill the electronic or manual service order charge, as applicable, for an LSR, regardless of whether that LSR is later supplemented, clarified or cancelled.
- 2.3.2.3 Notwithstanding the foregoing, BellSouth will not bill an additional electronic or manual service order charge for supplements to any LSR submitted to clarify, correct, change or cancel a previously submitted LSR.
- 2.3.2.4 BellSouth shall return a Firm Order Confirmation (FOC) or LSR clarification in accordance with the applicable performance intervals referenced in Attachment 9. Clearwave Communications shall provide to BellSouth a FOC within twenty-four (24) hours of the receipt from BellSouth of a complete and accurate LSR, exclusive of Saturdays, Sundays and holidays. Clearwave Communications shall provide to BellSouth an LSR clarification within twenty-four (24) hours of the receipt from BellSouth an LSR clarification within twenty-four (24) hours of the receipt from BellSouth an LSR clarification within twenty-four (24) hours of the receipt from BellSouth of an incomplete and inaccurate LSR, exclusive of Saturdays, Sundays and holidays.
- 2.4 <u>Provisioning</u>
- 2.4.1 BellSouth shall provision services during its regular working hours. To the extent Clearwave Communications requests provisioning of service to be performed outside BellSouth's regular working hours, or the work so requested requires BellSouth's technicians or project managers to work outside of regular working hours, overtime charges set forth in BellSouth's intrastate Access Services Tariff, Section E13.2, shall apply. Notwithstanding the foregoing, if such work is performed outside of regular working hours by a BellSouth technician or project manager during his or her scheduled shift and BellSouth does not incur any overtime charges in performing the work on behalf of Clearwave Communications, BellSouth will not assess Clearwave Communications additional charges beyond the rates and charges specified in this Agreement.

- 2.4.2 In the event BellSouth must dispatch to the customer's location more than once due to incorrect or incomplete information provided by Clearwave Communications (e.g., incomplete address, incorrect contact name/number, etc.), BellSouth will bill Clearwave Communications for each additional dispatch required to provision the circuit due to the incorrect/incomplete information provided. BellSouth will assess the applicable Maintenance of Service rates from BellSouth's FCC No. 1 Tariff, Section 13.3.1.
- 2.4.3 <u>Cancellation Charges.</u> If Clearwave Communications cancels an LSR for network elements or resold services subsequent to BellSouth's generation of a service order, any costs incurred by BellSouth in conjunction with provisioning of Services as requested on the cancelled LSR will be recovered in accordance with the cancellation methodology set forth in the Cancellation Charge Percentage Chart found on BellSouth's Interconnection Web site. In addition, BellSouth reserves the right to assess cancellation charges if Clearwave Communications fails to respond within nine (9) business days to a Missed Appointment order notification.
- 2.4.3.1 Notwithstanding the foregoing, if Clearwave Communications places an LSR based upon BellSouth's loop makeup information, and such information is inaccurate resulting in the inability of BellSouth to provision the network elements requested and another spare compatible facility cannot be found with the transmission characteristics of the network elements originally requested, cancellation charges described in this Section shall not apply. Where Clearwave Communications places a single LSR for multiple network elements or services based upon loop makeup information, and information as to some, but not all, of the network elements or services is inaccurate, if BellSouth cannot provision the network elements or services that were the subject of the inaccurate loop makeup information, Clearwave Communications may cancel its request for those network elements or services without incurring cancellation charges as described in this Section. In such instance, should Clearwave Communications elect to cancel the entire LSR, cancellation charges as described in this Section shall apply to those elements and services that were not the subject of inaccurate loop makeup.
- 2.4.4 <u>Service Date Advancement Charges (Expedites).</u> For Service Date Advancement requests by Clearwave Communications, Service Date Advancement charges will apply for intervals less than the standard interval as outlined in the BellSouth Product and Services Interval Guide. The charges are as set forth in Exhibit A of Attachment 2.
- 2.4.5 <u>Order Modification Charges.</u> If Clearwave Communications modifies an order after being sent a FOC from BellSouth, the Order Modification Charge (OMC) or Order Modification Charge Additional Dispatch (OMCAD) will be paid by Clearwave Communications in accordance with Exhibit A of Attachment 2.

2.5 <u>Maintenance and Repair</u>

Version: 4Q05 Standard ICA 02/27/06

- 2.5.1 BellSouth will make available to Clearwave Communications electronic interfaces for the purpose of reporting and monitoring service troubles. Specifications for access and use of BellSouth's maintenance and repair electronic interfaces are set forth at BellSouth's Interconnection Web site. The process by which the Parties will manage these electronic interfaces to include the development and introduction of new interfaces will be governed by the change management process as described in Section 2.7 below. Requests for trouble repair are billed in accordance with the provisions of this Agreement. BellSouth and Clearwave Communications agree to adhere to BellSouth's Operational Understanding. The Operational Understanding may be accessed via BellSouth's Interconnection Web site.
- 2.5.2 If Clearwave Communications reports a trouble on a BellSouth Network Element or resold service and no trouble is found in BellSouth's network, BellSouth will charge Clearwave Communications a Maintenance of Service Charge, Trouble Determination Charge or Trouble Location Charge for any dispatching and testing (both inside and outside the CO) required by BellSouth in order to confirm the working status. BellSouth will assess the Maintenance of Service rates, Trouble Determination Charge or Trouble Location Charge from the applicable BellSouth tariff.
- 2.5.3 In the event BellSouth must dispatch to the customer's location more than once due to incorrect or incomplete information provided by Clearwave Communications (e.g., incomplete address, incorrect contact name/number, etc.), BellSouth will bill Clearwave Communications for each additional dispatch required to repair the circuit due to the incorrect/incomplete information provided. BellSouth will assess the Maintenance of Service rates, Trouble Determination Charge or Trouble Location Charge from the applicable BellSouth tariff.
- 2.6 <u>Billing.</u> BellSouth will provide Clearwave Communications nondiscriminatory access to billing information as specified in Attachment 7.
- 2.7 <u>Change Management.</u> The Parties agree that the collaborative change management process known as the Change Control Process (CCP) will be used to manage changes to existing interfaces, introduction of new interfaces and retirement of interfaces. The Parties agree to comply with the provisions of the documented CCP as may be amended from time to time and incorporated herein by reference. The change management process will cover changes to BellSouth's electronic interfaces, BellSouth's testing environment, associated manual process improvements, and relevant documentation. The process will define a procedure for resolution of change management disputes. Documentation of the CCP as well as related information and processes will be clearly organized and readily accessible to Clearwave Communications at BellSouth's Interconnection Web site.

- 2.8 <u>Rates.</u> Unless otherwise specified herein, charges for the use of BellSouth's OSS, and other charges applicable to pre-ordering, ordering, provisioning and maintenance and repair, shall be at the rates set forth in the applicable Attachment of this Agreement.
- 2.9 The Commissions in some states have ordered per element manual additive nonrecurring charges for Network Elements and Other Services ordered by means other than one of the interactive interfaces. These ordered Network Elements and Other Services manual additive nonrecurring charges will apply in these states, rather than the charge per LSR. The per element charges are listed in Exhibit A of Attachment 2.

3. Miscellaneous

- 3.1 <u>Pending Orders.</u> To the extent that Clearwave Communications submits an LSR with incomplete, incorrect or conflicting information, BellSouth will return the LSR to Clearwave Communications for clarification. Clearwave Communications shall respond to the request for clarification within thirty (30) days by submitting a supplemental LSR. If Clearwave Communications does not submit a supplement LSR within thirty (30) days, BellSouth will cancel the original LSR and Clearwave Communications shall be required to submit a new LSR, with a new PON.
- 3.2 Single Point of Contact. Clearwave Communications will be the single point of contact with BellSouth for ordering activity for network elements and other services used by Clearwave Communications to provide services to its customers, except that BellSouth may accept a request directly from another CLEC, or BellSouth, acting with authorization of the affected customer. Clearwave Communications and BellSouth shall each execute a blanket LOA with respect to customer requests so that prior proof of customer authorization will not be necessary with every request (except in the case of a local service freeze). The Parties shall each be entitled to adopt their own internal processes for verification of customer authorization for requests, provided, however, that such processes shall comply with applicable state and federal law and industry and regulatory guidelines. Pursuant to a request from another carrier, BellSouth may disconnect any network element being used by Clearwave Communications to provide service to that customer and may reuse such network elements or facilities to enable such other carrier to provide service to the customer. BellSouth will notify Clearwave Communications that such a request has been processed but will not be required to notify Clearwave Communications in advance of such processing.
- 3.2.1 Neither Party shall prevent or delay a customer from migrating to another carrier because of unpaid bills, denied service, or contract terms.
- 3.2.2 <u>Use of Facilities.</u> When a customer of Clearwave Communications elects to discontinue service and to transfer service to another local exchange carrier,

Version: 4Q05 Standard ICA 02/27/06

including BellSouth, BellSouth shall have the right to reuse the facilities provided to Clearwave Communications by BellSouth. In addition, where BellSouth provides local switching, BellSouth may disconnect and reuse facilities when the facility is in a denied state and BellSouth has received a request to establish new service or transfer service from a customer or from a CLEC. BellSouth will notify Clearwave Communications that such a request has been processed after the disconnect order has been completed.

- 3.3 <u>Contact Numbers.</u> The Parties agree to provide one another with toll-free nation-wide (50 states) contact numbers for the purpose of ordering, provisioning and maintenance of services. Contact numbers for maintenance/repair of services shall be staffed twenty-four (24) hours per day, seven (7) days per week. BellSouth will close trouble tickets after making a reasonable effort to contact Clearwave Communications for authorization to close a ticket. BellSouth will place trouble tickets in delayed maintenance status after making a reasonable effort to contact Clearwave Communications to request additional information or to request authorization for additional work deemed necessary by BellSouth.
- 3.4 <u>Subscription Functions.</u> In cases where BellSouth performs subscription functions for an IXC (i.e., PIC and LPIC changes via Customer Account Record Exchange (CARE)), BellSouth will in all possible instances provide the affected IXCs with the OCN of the local provider for the purpose of obtaining customer billing account and other customer information required under subscription requirements.
- 3.4.1 When Clearwave Communications's customer, served by resale or loop and port combinations, changes its PIC or LPIC, and per BellSouth's FCC or state tariff the interexchange carrier elects to charge the customer the PIC or LPIC change charge, BellSouth will bill the PIC or LPIC change charge to Clearwave Communications, which has the billing relationship with that customer, and Clearwave Communications may pass such charge to the customer.

Attachment 7 Page 1

Attachment 7

Billing

TABLE OF CONTENTS

| 1. | Payment and Billing Arrangements | 3 |
|-----|----------------------------------|------------|
| 2. | Billing Disputes | |
| 3. | RAO Hosting | |
| 4. | Optional Daily Usage File | 14 |
| 5 | Access Daily Usage File (ADUF) | 17 |
| 6. | Rates for ODUF and ADUF | |
| Rat | es | .Exhibit A |

BILLING

1. Payment and Billing Arrangements

The terms and conditions set forth in this Attachment shall apply to all services ordered and provisioned pursuant to this Agreement.

- 1.1 BellSouth will bill through the Carrier Access Billing System (CABS), Integrated Billing System (IBS) and/or the Customer Records Information Systems (CRIS) depending on the particular service(s) provided to Clearwave Communications under this Agreement. BellSouth will format all bills in CABS Billing Output Specification (CBOS) Standard or CLUB/EDI format, depending on the type of service provided. For those services where standards have not yet been developed, BellSouth's billing format may change in accordance with applicable industry standards.
- 1.1.1 For any service(s) BellSouth receives from Clearwave Communications, Clearwave Communications shall bill BellSouth in CBOS format.
- 1.1.2 Any switched access charges associated with interexchange carrier access to the resold local exchange lines will be billed by, and due to BellSouth.
- 1.1.3 BellSouth will render bills each month on established bill days for each of Clearwave Communications's accounts. If either Party requests multiple billing media or additional copies of the bills, the billing Party will provide these at the rates set forth in BellSouth's FCC No. 1 Tariff, Section 13.3.6.3, except for resold services which shall be at the rates set forth in BellSouth's Non-Regulated Services Pricing List N6.
- 1.1.4 BellSouth will bill Clearwave Communications in advance for all services to be provided during the ensuing billing period except charges associated with service usage and nonrecurring charges, which will be billed in arrears.
- 1.1.4.1 For resold services, charges for services will be calculated on an individual customer account level, including, if applicable, any charge for usage or usage allowances. BellSouth will also bill Clearwave Communications, and Clearwave Communications will be responsible for and remit to BellSouth, all charges applicable to said services including but not limited to 911 and E911 charges, EUCL charges, federal subscriber line charges, telecommunications relay charges, and franchise fees, unless otherwise ordered by a Commission.
- 1.1.5 BellSouth will not perform billing and collection services for Clearwave Communications as a result of the execution of this Agreement.
- 1.2 <u>Establishing Accounts.</u> After submitting a credit profile and deposit, if required, and after receiving certification as a local exchange carrier from the appropriate Commission, Clearwave Communications will provide the appropriate BellSouth

Local Contract Manager responsible for new CLEC activation, the necessary documentation to enable BellSouth to establish accounts for Local Interconnection, Network Elements and Other Services and/or resold services. Such documentation shall include the Application for Master Account, if applicable, proof of authority to provide Telecommunications Services, the appropriate OCN for each state as assigned by the NECA, CIC, if applicable, ACNA, if applicable, BellSouth's blanket form LOA, Misdirected Number form, and a tax exemption certificate, if applicable. Notwithstanding anything to the contrary in this Agreement, Clearwave Communications may not order services under a new account established in accordance with this Section until thirty (30) days after all information specified in this Section is received from Clearwave Communications.

- 1.2.1 <u>ACNAs.</u> Clearwave Communications shall provide BellSouth with documentation from Telcordia identifying the ACNA assigned to it by Telcordia (as applicable) in the same legal name as reflected in the preamble to this Agreement. Such ACNA will be used by Clearwave Communications to order services pursuant to this Agreement and will not be shared by Clearwave Communications with another entity.
- 1.2.2 <u>Company Identifiers.</u> If Clearwave Communications needs to change, add to, eliminate or convert its OCN(s), ACNAs and other identifying codes (collectively "Company Identifiers") under which it operates when Clearwave Communications has already been conducting business utilizing those Company Identifiers, Clearwave Communications shall pay all charges as a result of such change, addition, elimination or conversion to the new Company Identifiers. Such charges include, but are not limited to, all time required to make system updates to all of Clearwave Communications's customer records and any other changes to BellSouth systems or Clearwave Communications records, and will be handled in a separately negotiated agreement or as otherwise required by BellSouth.
- 1.2.3 Tax Exemption. It is the responsibility of Clearwave Communications to provide BellSouth with a properly completed tax exemption certificate at intervals required by the appropriate taxing authorities. A tax exemption certificate must be supplied for each individual Clearwave Communications entity purchasing Services under this Agreement. Upon BellSouth's receipt of a properly completed tax exemption certificate, subsequent billings to Clearwave Communications will not include those taxes or fees from which Clearwave Communications is exempt. Prior to receipt of a properly completed exemption certificate, BellSouth shall bill, and Clearwave Communications shall pay all applicable taxes and fees. In the event that Clearwave Communications believes that it is entitled to an exemption from and refund of taxes with respect to the amount billed prior to BellSouth's receipt of a properly completed exemption certificate, BellSouth shall assign to Clearwave Communications its rights to claim a refund of such taxes. If applicable law prohibits the assignment of tax refund rights or requires the claim for refund of such taxes to be filed by BellSouth, BellSouth shall, after receiving a written

request from Clearwave Communications and at Clearwave Communications's sole expense, pursue such refund claim on behalf of Clearwave Communications, provided that Clearwave Communications promptly reimburses BellSouth for any costs and expenses incurred by BellSouth in pursuing such refund claim, and provided further that BellSouth shall have the right to deduct any such outstanding costs and expenses from the amount of any refund obtained prior to remitting such refund to Clearwave Communications. Clearwave Communications shall be solely responsible for the computation, tracking, reporting and payment of all taxes and fees associated with the services provided by Clearwave Communications to its customers.

1.3 Deposit Policy. Prior to the inauguration of service or, thereafter, upon BellSouth's request, Clearwave Communications shall complete the BellSouth Credit Profile (BellSouth form) and provide information to BellSouth regarding Clearwave Communications's credit and financial condition. Based on BellSouth's analysis of the BellSouth Credit Profile and other relevant information regarding Clearwave Communications's credit and financial condition, BellSouth reserves the right to require Clearwave Communications to provide BellSouth with a suitable form of security deposit for Clearwave Communications's account(s). If, in BellSouth's sole discretion, circumstances so warrant and/or Clearwave Communications's gross monthly billing has increased, BellSouth reserves the right to request additional security (or to require a security deposit if none was previously requested) and/or file a Uniform Commercial Code (UCC-1) security interest in Clearwave Communications's "accounts receivables and proceeds".

- 1.3.1 Security deposit shall take the form of cash, an Irrevocable Letter of Credit (BellSouth form), Surety Bond (BellSouth form) or, in BellSouth's sole discretion, some other form of security proposed by Clearwave Communications. Any such security deposit shall in no way release Clearwave Communications from its obligation to make complete and timely payments of its bill(s). If BellSouth requires Clearwave Communications to provide a security deposit, Clearwave Communications shall provide such security deposit prior to the inauguration of service or within fifteen (15) days of BellSouth's request, as applicable. Deposit request notices will be sent to Clearwave Communications via certified mail or overnight delivery. Such notice period will start the day after the deposit request notice is rendered by certified mail or overnight delivery. Interest on a cash security deposit shall accrue and be applied or refunded in accordance with the terms in BellSouth's GSST.
- 1.3.2 Security deposits collected under this Section shall not exceed two (2) months' estimated billing. Estimated billings are calculated based upon the monthly average of the previous six (6) months current billings, if Clearwave Communications has received service from BellSouth during such period at a level comparable to that anticipated to occur over the next six (6) months. If either Clearwave Communications or BellSouth has reason to believe that the level of service to be received during the next six (6) months will be materially higher or

lower than received in the previous six (6) months, Clearwave Communications and BellSouth shall agree on a level of estimated billings based on all relevant information.

- 1.3.3 In the event Clearwave Communications fails to provide BellSouth with a suitable form of security deposit or additional security deposit as required herein, defaults on its account(s), or otherwise fails to make any payment or payments required under this Agreement in the manner and within the time required, service to Clearwave Communications may be Suspended, Discontinued or Terminated in accordance with the terms of Section 1.5 below. Upon Termination of services, BellSouth shall apply any security deposit to Clearwave Communications's final bill for its account(s).
- 1.3.3.1 At least seven (7) days prior to the expiration of any letter of credit provided by Clearwave Communications as security under this Agreement, Clearwave Communications shall renew such letter of credit or provide BellSouth with evidence that Clearwave Communications has obtained a suitable replacement for the letter of credit. If Clearwave Communications fails to comply with the foregoing, BellSouth shall thereafter be authorized to draw down the full amount of such letter of credit and utilize the cash proceeds as security for Clearwave Communications accounts(s). If Clearwave Communications provides a security deposit or additional security deposit in the form of a surety bond as required herein, Clearwave Communications shall renew the surety bond or provide BellSouth with evidence that Clearwave Communications has obtained a suitable replacement for the surety bond at least seven (7) days prior to the cancellation date of the surety bond. If Clearwave Communications fails to comply with the foregoing, BellSouth shall thereafter be authorized to take action on the surety bond and utilize the cash proceeds as security for Clearwave Communications's account(s). If the credit rating of any bonding company that has provided Clearwave Communications with a surety bond provided as security hereunder has fallen below B, BellSouth will provide written notice to Clearwave Communications that Clearwave Communications must provide a replacement bond or other suitable security within fifteen (15) days of BellSouth's written notice. If Clearwave Communications fails to comply with the foregoing, BellSouth shall thereafter be authorized to take action on the surety bond and utilize the cash proceeds as security for Clearwave Communications's account(s). Notwithstanding anything contained in this Agreement to the contrary, BellSouth shall be authorized to draw down the full amount of any letter of credit or take action on any surety bond provided by Clearwave Communications as security hereunder if Clearwave Communications defaults on its account(s) or otherwise fails to make any payment or payments required under this Agreement in the manner and within the time, as required herein.
- 1.4 <u>Payment Responsibility.</u> Payment of all charges will be the responsibility of Clearwave Communications. Clearwave Communications shall pay invoices by utilizing wire transfer services or automatic clearing house services. Clearwave

Communications shall make payment to BellSouth for all services billed including disputed amounts. BellSouth will not become involved in billing disputes that may arise between Clearwave Communications and Clearwave Communications's customer.

- 1.4.1 <u>Payment Due.</u> Payment for services provided by BellSouth, including disputed charges, is due on or before the next bill date. Information required to apply payments must accompany the payment. The information must notify BellSouth of Billing Account Numbers (BAN) paid; invoices paid and the amount to be applied to each BAN and invoice (Remittance Information). Payment is considered to have been made when the payment and Remittance Information are received by BellSouth. If the Remittance Information is not received with payment, BellSouth will be unable to apply amounts paid to Clearwave Communications's accounts. In such event, BellSouth shall hold such funds until the Remittance Information is received. If BellSouth does not receive the Remittance Information by the payment due date for any account(s), late payment charges shall apply.
- 1.4.1.1 <u>Due Dates.</u> If the payment due date falls on a Sunday or on a holiday that is observed on a Monday, the payment due date shall be the first non-holiday day following such Sunday or holiday. If the payment due date falls on a Saturday or on a holiday which is observed on Tuesday, Wednesday, Thursday, or Friday, the payment due date shall be the last non-holiday day preceding such Saturday or holiday. If payment is not received by the payment due date, a late payment charge, as set forth in Section 1.4.1.2, below, shall apply.
- 1.4.1.2 <u>Late Payment.</u> If any portion of the payment is not received by BellSouth on or before the payment due date as set forth above, or if any portion of the payment is received by BellSouth in funds that are not immediately available to BellSouth, then a late payment and/or interest charge shall be due to BellSouth. The late payment and/or interest charge shall apply to the portion of the payment not received and shall be assessed as set forth in Section A2 of BellSouth's GSST, Section B2 of the Private Line Service Tariff or Section E2 of the BellSouth intrastate Access Services Tariff, or pursuant to the applicable state law as determined by BellSouth. In addition to any applicable late payment and/or interest charges, Clearwave Communications may be charged a fee for all returned checks at the rate set forth in Section A2 of BellSouth's GSST or pursuant to the applicable state law.
- 1.5 <u>Discontinuing Service to Clearwave Communications.</u> The procedures for discontinuing service to Clearwave Communications are as follows:
- 1.5.1In order of severity, Suspend/Suspension, Discontinue/Discontinuance and
Terminate/Termination are defined as follows for the purposes of this Attachment:
- 1.5.1.1 Suspend/Suspension is the temporary restriction of the billed Party's access to the ordering systems and/or access to the billed Party's ability to initiate PIC-related

changes. In addition, during Suspension, pending orders may not be completed and orders for new service or changes to existing services may not be accepted.

- 1.5.1.2 Discontinue/Discontinuance is the denial of service by the billing Party to the billed Party that will result in the disruption and discontinuation of service to the billed Party's customers. Additionally, at the time of Discontinuance, BellSouth will remove any Local Service Freezes in place on the billed Party's customers.
- 1.5.1.3 Terminate/Termination is the disconnection of service by the billing Party to the billed Party.
- 1.5.2 BellSouth reserves the right to Suspend, Discontinue or Terminate service in the event of prohibited, unlawful or improper use of BellSouth facilities or service, abuse of BellSouth facilities, or any other violation or noncompliance by Clearwave Communications of the rules and regulations of BellSouth's tariffs.
- 1.5.3 <u>Suspension.</u> If payment of amounts due as described herein is not received by the bill date in the month after the original bill date, or fifteen (15) days from the date of a deposit request in the case of security deposits, BellSouth will provide written notice to Clearwave Communications that services will be Suspended if payment of such amounts, and all other amounts that become past due before Suspension, is not received by wire transfer, automatic clearing house or cashier's check in the manner set forth in Section 1.4.1 above, or in the case of a security deposit request, in the manner set forth in Section 1.3.1 above: (1) within seven (7) days following such notice for CABS billed services; (2) within fifteen (15) days following such notice for Security deposit requests.
- 1.5.3.1 The Suspension notice shall also provide that all past due charges for CRIS and IBS billed services, and all other amounts that become past due for such services before Discontinuance, must be paid within thirty (30) days from the date of the Suspension notice to avoid Discontinuance of CRIS and IBS billed services.
- 1.5.3.2 For CABS billed services, BellSouth will provide a Discontinuance notice that is separate from the Suspension notice, that all past due charges for CABS billed Services, and all other amounts that become past due for such services before Discontinuance, must be paid within thirty (30) days from the date of the Suspension notice to avoid Discontinuance of CABS billed services. This Discontinuance notice may be provided at the same time that BellSouth provides the Suspension notice.
- 1.5.4 <u>Discontinuance.</u> If payment of amounts due as described herein is not received by the bill date in the month after the original bill date, BellSouth will provide written notice that BellSouth may Discontinue the provision of existing services to Clearwave Communications if payment of such amounts, and all other amounts that become past due before Discontinuance, including requested security deposits,

is not received by wire transfer, automatic clearing house or cashier's check in the manner set forth in Section 1.4.1 above or in the case of a deposit in accordance with Section 1.3.1 above, within thirty (30) days following such written notice; provided, however, that BellSouth may provide written notice that such existing services may be Discontinued within fifteen (15) days following such notice, subject to the criteria described in Section 1.5.4.1 below.

- 1.5.4.1 BellSouth may take the action to Discontinue the provision of existing service upon fifteen (15) days from the day after BellSouth provides written notice of such Discontinuance if (a) such notice is sent by certified mail or overnight delivery; (b) Clearwave Communications has not paid all amounts due pursuant to a subject bill(s), or has not provided adequate security pursuant to a deposit request; and (c) either:
 - BellSouth has sent the subject bill(s) to Clearwave Communications within seven (7) business days of the bill date(s), verifiable by records maintained by BellSouth:

i. in paper or CDROM form via the United States Postal Service (USPS), orii. in magnetic tape form via overnight delivery, or

iii. via electronic transmission; or

- (2) BellSouth has sent the subject bill(s) to Clearwave Communications, using one of the media described in (1) above, more than thirty (30) days before notice to Discontinue service has been rendered.
- 1.5.4.2 In the case of Discontinuance of services, all billed charges, as well as applicable disconnect charges, shall become due.
- 1.5.4.3 Clearwave Communications is solely responsible for notifying the customer of the Discontinuance of service. If, within seven (7) days after Clearwave Communications's services have been Discontinued, Clearwave Communications pays, by wire transfer, automatic clearing house or cashier's check, all past due charges, including late payment charges, outstanding security deposit request amounts if applicable and any applicable restoral charges as set forth in Section A4 of BellSouth's GSST, then BellSouth will reestablish service for Clearwave Communications.
- 1.5.5 <u>Termination.</u> If within seven (7) days after Clearwave Communications's service has been Discontinued and Clearwave Communications has failed to pay all past due charges as described above, then Clearwave Communications's service will be Terminated.

2. Billing Disputes

- 2.1 Clearwave Communications shall electronically submit all billing disputes to BellSouth using the form specified by BellSouth. In the event of a billing dispute, the Parties will endeavor to resolve the dispute within sixty (60) days of the notification date. Within five (5) business days of BellSouth's denial, or partial denial, of the billing dispute, if Clearwave Communications is not satisfied with BellSouth's resolution of the billing dispute or if no response to the billing dispute has been received by Clearwave Communications by such sixtieth (60th) day, Clearwave Communications must pursue the escalation process as outlined in the Billing Dispute Escalation Matrix, set forth on BellSouth's Interconnection Services Web site, or the billing dispute shall be considered denied and closed. If, after escalation, the Parties are unable to reach resolution, then the aggrieved Party, if it elects to pursue the dispute shall pursue dispute resolution in accordance with General Terms and Conditions.
- 2.2 For purposes of this Section 2, a billing dispute means a reported dispute submitted pursuant to Section 2.1 above of a specific amount of money actually billed by BellSouth. The billing dispute must be clearly explained by Clearwave Communications and supported by written documentation, which clearly shows the basis for disputing charges. The determination as to whether the billing dispute is clearly explained or clearly shows the basis for disputing charges shall be within BellSouth's sole reasonable discretion. Disputes that are not clearly explained or those that do not provide complete information may be rejected by BellSouth. Claims by Clearwave Communications for damages of any kind will not be considered a billing dispute for purposes of this Section. If BellSouth resolves the billing dispute, in whole or in part, in favor of Clearwave Communications, any credits and interest due to Clearwave Communications as a result therof shall be applied to Clearwave Communications's account by BellSouth upon resolution of the billing dispute.

3. RAO Hosting

- 3.1 Centralized Message Distribution System (CMDS) is a national message exchange system administered by Telcordia Technologies (Telcordia) used to transmit alternately billed calls (e.g., credit card, third number and collect) from the Earning Company, as defined herein, to the Billing Company, as defined herein, to permit the Earning Company and the Billing Company to receive appropriate compensation. It is also used to transmit access records from one company to another.
- 3.2 Direct Participants are Telecommunications carriers that exchange data directly with other Direct Participants via the CMDS Data Center and may act as host companies (Host) for those Telecommunications carriers that do not exchange data directly via the CMDS Data Center (Indirect Participants).
- 3.3 RAO Hosting is a hosting relationship where an Indirect Participant sends and receives CMDS eligible messages to and from its Host, who then interfaces, on

behalf of the Indirect Participant, with other Direct Participants for distribution and collection of these messages. RAO Hosting also includes the Direct Participant's provision of revenue settlements functions (compensation) for alternately billed calls based upon reports generated by Credit Card and Third Number Settlement (CATS) and Non-InterCompany Settlement (NICS) as described herein. CATS and NICS are collectively referred to as Intercompany Settlements.

- 3.4 The CATS System is a national system administered by Telcordia, used to settle revenues for calls that are sent from one CMDS Direct Participant to another for billing. CATS applies to calls that originate within one Regional Bell Operating Company's (RBOC) territory, as defined at Divestiture, and bill in another RBOC's territory. CATS calculates the amounts due to Earning Companies (i.e., billed revenue less the billing and collection fee). For alternately billed calls, the originating company, whose facilities are used to place the call, is the Earning Company and the company that puts the charges on the customer's bill is the Billing Company
- 3.5 The NICS is the national system administered by Telcordia that is used in the settlement of revenues for calls that are originated and billed by two (2) different local exchange carriers (LEC) within a single Direct Participant's territory to another for billing. NICS applies to calls involving another LEC where the Earning Company and the Billing Company are located within BellSouth's territory.
- 3.6 RAO Hosting, CATS and NICS services provided to Clearwave Communications by BellSouth will be in accordance with the methods and practices regularly applied by BellSouth to its own operations during the term of this Agreement, including such revisions as may be made from time to time by BellSouth.
- 3.7 Clearwave Communications shall furnish all relevant information required by BellSouth for the provision of RAO Hosting, CATS and NICS.
- 3.8 Charges or credits, as applicable, will be applied by BellSouth to Clearwave Communications on a monthly basis in arrears. Amounts due (excluding adjustments) are due on or before the next bill date.
- 3.9 Clearwave Communications must have its own unique hosted RAO code. Where BellSouth is the selected CMDS interfacing host, Clearwave Communications must request that BellSouth establish a unique hosted RAO code for Clearwave Communications. Such request shall be in writing to the BellSouth RAO Hosting coordinator and must be submitted at least eight (8) weeks prior to provision of services pursuant to this Section. Services shall commence on a date mutually agreed by the Parties.
- 3.10 BellSouth will receive messages from Clearwave Communications that are to be processed by BellSouth, another Local Exchange Carrier (LEC) in the BellSouth

region or a LEC outside the BellSouth region. Clearwave Communications shall send all messages to BellSouth no later than sixty (60) days after the message date.

- 3.11 BellSouth will perform invoice sequence checking, standard EMI format editing, and balancing of message data with the EMI trailer record counts on all data received from Clearwave Communications.
- 3.12 All data received from Clearwave Communications that is to be processed or billed by another LEC within the BellSouth region will be distributed to that LEC in accordance with the Agreement(s) in effect between BellSouth and the involved LEC.
- 3.13 All data received from Clearwave Communications that is to be placed on the CMDS network for distribution outside the BellSouth region will be handled in accordance with the agreement(s) in effect between BellSouth and its connecting contractor.
- 3.14 BellSouth will receive messages from the CMDS network that are destined to be processed by Clearwave Communications and will forward them to Clearwave Communications on a daily basis for processing.
- 3.15 Transmission of message data between BellSouth and Clearwave Communications will be distributed via FTP mailbox. It will be created on a daily basis Monday through Friday, except holidays. Details such as dataset name and delivery schedule will be addressed during negotiations of the distribution medium. If BellSouth determines the Secure FTP Mailbox is nearing capacity levels, BellSouth may move Clearwave Communications to CONNECT:Direct file delivery.
- 3.15.1 If Clearwave Communications is moved to CONNECT: Direct, data circuits (private line or dial-up) may be required between BellSouth and Clearwave Communications for the purpose of data transmission. Where a dedicated line is required, Clearwave Communications will be responsible for ordering the circuit, overseeing its installation and coordinating the installation with BellSouth. Clearwave Communications will also be responsible for any charges associated with this line. Equipment required on the BellSouth end to attach the line to the mainframe computer and to transmit successfully ongoing will be negotiated on an individual case basis. Where a dial-up facility is required, dial circuits will be installed in the BellSouth data center by BellSouth and the associated charges assessed to Clearwave Communications. Additionally, all message toll charges associated with the use of the dial circuit by Clearwave Communications will be the responsibility of Clearwave Communications. Associated equipment on the BellSouth end, including a modem, will be negotiated on an individual case basis between the Parties. All equipment, including modems and software, that is required on the Clearwave Communications end for the purpose of data transmission will be the responsibility of Clearwave Communications.

- 3.15.2 If Clearwave Communications utilizes FTP for data file transmission, purchase of the FTP software will be the responsibility of Clearwave Communications.
- 3.16 All messages and related data exchanged between BellSouth and Clearwave Communications will be EMI formatted records and packed between appropriate EMI header and trailer records in accordance with accepted industry standards.
- 3.17 Clearwave Communications will maintain recorded message detail necessary to recreate files provided to BellSouth for a period of three (3) calendar months beyond the related message dates.
- 3.18 Should it become necessary for Clearwave Communications to send data to BellSouth more than sixty (60) days past the message date(s), Clearwave Communications will notify BellSouth in advance of the transmission of the data. BellSouth will work with its connecting contractor and/or Clearwave Communications, where necessary, to notify all affected LECs.
- 3.19 In the event that data to be exchanged between the two (2) Parties should become lost or destroyed, the Party responsible for creating the data will make every effort to restore and retransmit such data.
- 3.20 Should an error be detected by the EMI format edits performed by BellSouth on data received from Clearwave Communications, the entire pack containing the affected data will not be processed by BellSouth. BellSouth will notify Clearwave Communications of the error. Clearwave Communications will correct the error(s) and will resend the entire pack to BellSouth for processing. In the event that an out-of-sequence condition occurs on subsequent packs, Clearwave Communications will resend these packs to BellSouth after the pack containing the error has been successfully reprocessed by BellSouth.
- 3.21 In association with message distribution service, BellSouth will provide Clearwave Communications with associated intercompany settlements reports (CATS and NICS) as appropriate.
- 3.22 Notwithstanding anything in this Agreement to the contrary, in no case shall either Party be liable to the other for any direct or consequential damages incurred as a result of the obligations set out in this Section 3.
- 3.23 Intercompany Settlements Messages
- 3.23.1 Intercompany Settlements Messages facilitate the settlement of revenues associated with traffic originated from or billed by Clearwave Communications as a facilities based provider of local exchange Telecommunications Services.
- 3.23.2 BellSouth will receive the monthly NICS and CATS reports from Telcordia on behalf of Clearwave Communications and will distribute copies of these reports to Clearwave Communications on a monthly basis.

- 3.23.3 Through CATS, BellSouth will collect the revenue earned by Clearwave Communications from the RBOC in whose territory the messages are billed, less a per message billing and collection fee of five cents (\$0.05), or such other amount as may be approved by the Direct Participants and Telcordia, on behalf of Clearwave Communications. BellSouth will remit the revenue billed by Clearwave Communications to the RBOC in whose territory the messages originated, less a per message billing and collection fee of five cents (\$0.05), or such other amount as may be approved by the Direct Participants and Telcordia, on behalf of Clearwave Communications. These two (2) amounts will be netted together by BellSouth and the resulting charge or credit issued to Clearwave Communications via a CABS miscellaneous bill on a monthly basis in arrears.
- 3.23.4 Through NICS, BellSouth will collect the revenue earned by Clearwave Communications within the BellSouth territory from another LEC also within the BellSouth territory where the messages are billed, less a per message billing and collection fee of five cents (\$0.05), on behalf of Clearwave Communications. BellSouth will remit the revenue billed by Clearwave Communications within the BellSouth region to the LEC also within the BellSouth region, where the messages originated, less a per message billing and collection fee of five cents (\$0.05). These two (2) amounts will be netted together by BellSouth and the resulting charge or credit issued to Clearwave Communications via a CABS miscellaneous bill on a monthly basis in arrears.
- 3.23.5 BellSouth and Clearwave Communications agree that monthly netted amounts of less than fifty dollars (\$50.00) will not be settled.
- 3.24 <u>Rates.</u> Rates for CMDS are as set forth in Exhibit A. If no rate is identified in this Attachment, the rate for the specific service or function will be as set forth in the applicable BellSouth tariff or as negotiated by the Parties upon request by either Party.

4. Optional Daily Usage File

- 4.1 Upon written request from Clearwave Communications, BellSouth will provide the ODUF Services to Clearwave Communications pursuant to the terms and conditions set forth in this section.
- 4.2 Clearwave Communications shall furnish all relevant information required by BellSouth for the provision of the ODUF.
- 4.3 The ODUF feed provides Clearwave Communications messages that were carried over the BellSouth network and processed by BellSouth for Clearwave Communications.
- 4.4 Charges for the ODUF Service will appear on Clearwave Communications's monthly bills for the previous month's usage in arrears.

- 4.5 The ODUF feed will contain both rated and unrated messages. All messages will be in the standard ATIS EMI record format.
- 4.6 Messages that error in the billing system of Clearwave Communications will be the responsibility of Clearwave Communications. If, however, Clearwave Communications should encounter significant volumes of errored messages that prevent processing by Clearwave Communications within its systems, BellSouth will work with Clearwave Communications to determine the source of the errors and the appropriate resolution.
- 4.7 <u>ODUF Specifications</u>
- 4.7.1 ODUF Messages to be Transmitted.
- 4.7.2 The following messages recorded by BellSouth will be transmitted to Clearwave Communications:
- 4.7.2.1 Message recording for per use/per activation type services (examples: Three-Way Calling, Verify, Interrupt, Call Return, etc.)
- 4.7.2.2 Measured local calls;
- 4.7.2.3 Directory Assistance messages;
- 4.7.2.4 IntraLATA Toll;
- 4.7.2.5 WATS and 800 Service;
- 4.7.2.6 N11;
- 4.7.2.7 Information Service Provider Messages;
- 4.7.2.8 Operator Services Messages;
- 4.7.2.9 Operator Services Message Attempted Calls;
- 4.7.2.10 Credit/Cancel Records; and
- 4.7.2.11 Usage for Mail Message Service
- 4.7.3 Rated Incollects (messages BellSouth receives from other revenue accounting offices) also appear on ODUF. Rated Incollects will be intermingled with BellSouth recorded rated and unrated usage. Rated Incollects will not be packed separately.
- 4.7.4 BellSouth will perform duplicate record checks on records processed to ODUF. Any duplicate messages detected will be deleted and not sent to Clearwave Communications.

- 4.7.5 In the event that Clearwave Communications detects a duplicate on ODUF they receive from BellSouth, Clearwave Communications will drop the duplicate message and will not return the duplicate to BellSouth.
- 4.7.6 <u>ODUF Physical File Characteristics</u>
- 4.7.6.1 ODUF will be distributed to Clearwave Communications via FTP. The ODUF feed will be a variable block format. The data on the ODUF feed will be in a noncompacted EMI format (175 byte format plus modules). It will be created on a daily basis Monday through Friday except holidays. Details such as dataset name and delivery schedule will be addressed during negotiations of the distribution medium. There will be a maximum of one (1) dataset per workday per OCN. If BellSouth determines the Secure FTP Mailbox is nearing capacity levels, BellSouth may move the Clearwave Communications to CONNECT:Direct file delivery.
- 4.7.6.2 If the Clearwave Communications is moved to CONNECT: Direct, data circuits (private line or dial-up) will be required between BellSouth and Clearwave Communications for the purpose of data transmission. Where a dedicated line is required, Clearwave Communications will be responsible for ordering the circuit, overseeing its installation and coordinating the installation with BellSouth. Clearwave Communications will also be responsible for any charges associated with this line. Equipment required on the BellSouth end to attach the line to the mainframe computer and to transmit messages successfully on an ongoing basis will be negotiated on an individual case basis. Any costs incurred for such equipment will be Clearwave Communications's responsibility. Where a dial-up facility is required, dial circuits will be installed in the BellSouth data center by BellSouth and the associated charges assessed to Clearwave Communications. Additionally, all message toll charges associated with the use of the dial circuit by Clearwave Communications will be the responsibility of Clearwave Communications. Associated equipment on the BellSouth end, including a modem, will be negotiated on an individual case basis between the Parties. All equipment, including modems and software, that is required on Clearwave Communications's end for the purpose of data transmission will be the responsibility of Clearwave Communications.
- 4.7.6.3 If Clearwave Communications utilizes FTP for data file transmission, purchase of the FTP software will be the responsibility of Clearwave Communications.
- 4.7.7 <u>ODUF Packing Specifications</u>
- 4.7.7.1 The data will be packed using ATIS EMI records. A pack will contain a minimum of one (1) message record or a maximum of ninety-nine thousand nine hundred and ninety-nine (99,999) message records plus a pack header record and a pack trailer record. One transmission can contain a maximum of ninety nine (99) packs and a minimum of one (1) pack.

- 4.7.7.2 The OCN, From RAO, and Invoice Number will control the invoice sequencing. The From RAO will be used to identify to Clearwave Communications which BellSouth RAO is sending the message. BellSouth and Clearwave Communications will use the invoice sequencing to control data exchange. Clearwave Communications will notify BellSouth of sequence failures identified by Clearwave Communications and BellSouth will resend the data as appropriate.
- 4.7.8 <u>ODUF Pack Rejection.</u> Clearwave Communications will notify BellSouth within one business day of rejected packs (via the mutually agreed medium). Packs could be rejected because of pack sequencing discrepancies or a critical edit failure on the Pack Header or Pack Trailer records (e.g. out-of-balance condition on grand totals, invalid data populated). Standard ATIS EMI error codes will be used. Clearwave Communications will not be required to return the actual rejected data to BellSouth. Rejected packs will be corrected and retransmitted to Clearwave Communications by BellSouth.
- 4.7.9 <u>ODUF Control Data.</u> Clearwave Communications will send one confirmation record per pack that is received from BellSouth. This confirmation record will indicate Clearwave Communications's receipt of the pack and acceptance or rejection of the pack. Pack Status Code(s) will be populated using standard ATIS EMI error codes for packs that were rejected by Clearwave Communications for reasons stated in the above section.
- 4.7.10 <u>ODUF Testing.</u> Upon request from Clearwave Communications, BellSouth shall send ODUF test files to Clearwave Communications. The Parties agree to review and discuss the ODUF content and/or format. For testing of usage results, BellSouth shall request that Clearwave Communications set up a production (live) file. The live test may consist of Clearwave Communications's employees making test calls for the types of services Clearwave Communications requests on ODUF. These test calls are logged by Clearwave Communications, and the logs are provided to BellSouth. These logs will be used to verify the files. Testing will be completed within thirty (30) days from the date on which the initial test file was sent.

5 Access Daily Usage File (ADUF)

- 5.1 Upon written request from Clearwave Communications, BellSouth will provide the ADUF Services to Clearwave Communications pursuant to the terms and conditions set forth in this section.
- 5.2 Clearwave Communications shall furnish all relevant information required by BellSouth for the provision of ADUF Services.
- 5.3 The ADUF provides Clearwave Communications originating and terminating access and third party messages associated with a port that Clearwave Communications has purchased from BellSouth.

- 5.4 Charges for ADUF Services will appear on Clearwave Communications's monthly bills for the previous month's usage in arrears.
- 5.5 Messages that error in the billing system of Clearwave Communications will be the responsibility of Clearwave Communications. If, however, Clearwave Communications should encounter significant volumes of errored messages that prevent processing by Clearwave Communications within its systems, BellSouth will work with Clearwave Communications to determine the source of the errors and the appropriate resolution.
- 5.6 <u>ADUF Messages to be Transmitted</u>
- 5.6.1 The following messages recorded by BellSouth will be transmitted to Clearwave Communications:
- 5.6.2 Recorded originating and terminating interstate and intrastate access records associated with Wholesale Switch Port Services and Wholesale Local Platform Services.
- 5.6.3 Recorded terminating access records for undetermined jurisdiction access records associated with Wholesale Switch Port Services and Wholesale Local Platform Services.
- 5.6.4 BellSouth will perform duplicate record checks on records processed to ADUF. Any duplicate messages detected will be dropped and not sent to Clearwave Communications.
- 5.6.5 In the event that Clearwave Communications detects a duplicate on ADUF they receive from BellSouth, Clearwave Communications will drop the duplicate message and will not return the duplicate to BellSouth.
- 5.7 <u>ADUF Physical File Characteristics</u>
- 5.7.1 ADUF will be distributed to Clearwave Communications via Secure FTP Mailbox. The ADUF feed will be a fixed block format. The data on the ADUF feed will be in a non-compacted EMI format (210 bytes). It will be created on a daily basis Monday through Friday except holidays. Details such as dataset name and delivery schedule will be addressed during negotiations of the distribution medium. There will be a maximum of one (1) dataset per workday per OCN. If BellSouth determines the Secure FTP Mailbox is nearing capacity levels, BellSouth may move the Clearwave Communications to CONNECT:Direct file delivery.
- 5.7.2 If the Clearwave Communications is moved to CONNECT:Direct, data circuits (private line or dial-up) will be required between BellSouth and Clearwave Communications for the purpose of data transmission. Where a dedicated line is required, Clearwave Communications will be responsible for ordering the circuit, overseeing its installation and coordinating the installation with BellSouth.

Clearwave Communications will also be responsible for any charges associated with this line. Equipment required on the BellSouth end to attach the line to the mainframe computer and to transmit messages successfully on an ongoing basis will be negotiated on an individual case basis. Any costs incurred for such equipment will be Clearwave Communications's responsibility. Where a dial-up facility is required, dial circuits will be installed in the BellSouth data center by BellSouth and the associated charges assessed to Clearwave Communications. Additionally, all message toll charges associated with the use of the dial circuit by Clearwave Communications will be the responsibility of Clearwave Communications. Associated equipment on the BellSouth end, including a modem, will be negotiated on an individual case basis between the Parties. All equipment, including modems and software, that is required on Clearwave Communications's end for the purpose of data transmission will be the responsibility of Clearwave Communications.

- 5.7.2.1 If Clearwave Communications utilizes FTP for data file transmission, purchase of the FTP software will be the responsibility of Clearwave Communications.
- 5.7.3 ADUF Packing Specifications
- 5.7.3.1 The data will be packed using ATIS EMI records. A pack will contain a minimum of one (1) message record or a maximum of ninety-nine thousand nine hundred and ninety-nine (99,999) message records plus a pack header record and a pack trailer record. One transmission can contain a maximum of ninety-nine (99) packs and a minimum of one (1) pack.
- 5.7.3.2 The OCN, From RAO, and Invoice Number will control the invoice sequencing. The From RAO will be used to identify to Clearwave Communications which BellSouth RAO is sending the message. BellSouth and Clearwave Communications will use the invoice sequencing to control data exchange. Clearwave Communications will notify BellSouth of sequence failures identified by Clearwave Communications and BellSouth will resend the data as appropriate.
- 5.7.4 <u>ADUF Pack Rejection.</u> Clearwave Communications will notify BellSouth within one (1) business day of rejected packs (via the mutually agreed medium). Packs could be rejected because of pack sequencing discrepancies or a critical edit failure on the Pack Header or Pack Trailer records (e.g. out-of-balance condition on grand totals, invalid data populated). Standard ATIS EMI error codes will be used. Clearwave Communications will not be required to return the actual rejected data to BellSouth. Rejected packs will be corrected and retransmitted to Clearwave Communications by BellSouth.
- 5.7.5 <u>ADUF Control Data.</u> Clearwave Communications will send one (1) confirmation record per pack that is received from BellSouth. This confirmation record will indicate Clearwave Communications's receipt of the pack and acceptance or rejection of the pack. Pack Status Code(s) will be populated using standard ATIS

EMI error codes for packs that were rejected by Clearwave Communications for reasons stated in the above section.

5.7.6 <u>ADUF Testing.</u> Upon request from Clearwave Communications, BellSouth shall send a test file of generic data to Clearwave Communications via CONNECT:Direct or Text File via e-mail. The Parties agree to review and discuss the test file's content and/or format.

6. Rates for ODUF and ADUF

6.1 The rates for ODUF and ADUF are as set forth in Exhibit A.

| DUF & CMD | & CMDS - Kentucky Attachment: 7 Exh A | | | | | | | | | | | | | | | |
|-------------|---|-------------|------|-----|------|------------|--------------|-----------|-------------------------|-------|-------|------------------------------------|-------------------------|-------------------------|-------------------------------------|---|
| CATEGORY | RATE ELEMENTS | Interi m | Zone | BCS | USOC | | | RATES(\$) | | | | Svc Order Submitted Manually | Incremental Charge - | Incremental Charge - | Charge - Manual Svc Order vs. | Incremental Charge - Manual Svc Order vs. Electronic- Disc Add'I |
| | | | | | | Dee | Nonrecurring | | Nonrecurring Disconnect | | | | OSS | Rates(\$) | | |
| | | | | | | Rec | First | Add'l | First | Add'l | SOMEC | SOMAN | SOMAN | SOMAN | SOMAN | SOMAN |
| | | | | | | | | | | | | | | | | |
| ODUF/ADUF/C | | | | | | | | | | | | | | | | |
| | S DAILY USAGE FILE (ADUF) | | | | | | | | | | | | | | | |
| | ADUF: Message Processing, per message | | | | | 0.001857 | | | | | | | | | | |
| | ADUF: Data Transmission (CONNECT:DIRECT), per message | | | | | 0.00012447 | | | | | | | | | | |
| | OPTIONAL DAILY USAGE FILE (ODUF) | | | | | | | | | | | | | | | |
| | ODUF: Recording, per message | | | | | 0.0000136 | | | | | | | | | | |
| | ODUF: Message Processing, per message | | | | | 0.002506 | | | | | | | | | | |
| | ODUF: Message Processing, per Magnetic Tape provisioned | | | | | 35.90 | | | | | | | | | | |
| | ODUF: Data Transmission (CONNECT:DIRECT), per message | | | | | 0.00010372 | | | | | | | | | | |
| | ALIZED MESSAGE DISTRIBUTION SERVICE (CMDS) | | | | | 0.004 | | | | | | | | | | |
| | CMDS: Message Processing, per message | | | | | 0.004 | | | | | | | | | | |
| | CMDS: Data Transmission (CONNECT:DIRECT), per message | | | | | 0.001 | | | | | | | | | | |

Attachment 8

Rights-of-Way, Conduits and Pole Attachments

Rights-of-Way, Conduits and Pole Attachments

BellSouth will provide nondiscriminatory access to any pole, duct, conduit, or right-of-way owned or controlled by BellSouth pursuant to 47 U.S.C. § 224, as amended by the Act, pursuant to terms and conditions of a separate license agreement negotiated with BellSouth.

Attachment 9

Performance Measurements

Performance Measurements

Upon a particular Commission's issuance of an Order pertaining to Performance Measurements in a proceeding expressly applicable to all CLECs generally, BellSouth shall implement in that state such Performance Measurements as of the date specified by the Commission. Performance Measurements that have been Ordered in a particular state can currently be accessed via the internet at <u>http://pmap.bellsouth.com</u>.

Attachment 10

BellSouth Disaster Recovery Plan

CONTENTS

<u>PAGE</u>

| 1.0 | Purpo | ose | 2 | | | | | | | |
|-----|--|---|---|--|--|--|--|--|--|--|
| 2.0 | Single Point of Contact | | | | | | | | | |
| 3.0 | Identifying the Problem | | | | | | | | | |
| | 3.1 | Site Control | 3 | | | | | | | |
| | 3.2 | Environmental Concerns | 4 | | | | | | | |
| 4.0 | The E | The Emergency Control Center (ECC) | | | | | | | | |
| 5.0 | Recovery Procedures | | | | | | | | | |
| | 5.1 | CLEC Outage | 5 | | | | | | | |
| | 5.2 | BellSouth Outage | 5 | | | | | | | |
| | | 5.2.1 Loss of Central Office | 6 | | | | | | | |
| | | 5.2.2 Loss of a Central Office with Serving Wire Center Functions | 6 | | | | | | | |
| | | 5.2.3 Loss of a Central Office with Tandem Functions | 6 | | | | | | | |
| | | 5.2.4 Loss of a Facility Hub | 7 | | | | | | | |
| | 5.3 Combined Outage (CLEC and BellSouth Equipment) | | | | | | | | | |
| 6.0 | T1 Identification Procedures | | | | | | | | | |
| 7.0 | Acronyms | | | | | | | | | |
| | | | | | | | | | | |

1.0 PURPOSE

In the unlikely event of a disaster occurring that affects BellSouth's long-term ability to deliver traffic to a CLEC, general procedures have been developed by BellSouth to hasten the recovery process in accordance with the Telecommunications Service Priority (TSP) Program established by the FCC to identify and prioritize telecommunication services that support national security or emergency preparedness (NS/EP) missions. A description of the TSP Program as it may be amended from time to time is available at the following BellSouth Interconnection Services Web site: <u>http://interconnection.bellsouth.com/products/vertical/tsp.html</u>. Since each location is different and could be affected by an assortment of potential problems, a detailed recovery plan is impractical. However, in the process of reviewing recovery activities for specific locations, some basic procedures emerge that appear to be common in most cases.

These general procedures should apply to any disaster that affects the delivery of traffic for an extended time period. Each CLEC will be given the same consideration during an outage, and service will be restored as quickly as possible.

This document will cover the basic recovery procedures that would apply to every CLEC.

2.0 SINGLE POINT OF CONTACT

When a problem is experienced, regardless of the severity, the BellSouth Network Management Center (NMC) will observe traffic anomalies and begin monitoring the situation. Controls will be appropriately applied to insure the sanity of BellSouth's network; and, in the event that a switch or facility node is lost, the NMC will attempt to circumvent the failure using available reroutes.

BellSouth's NMC will remain in control of the restoration efforts until the problem has been identified as being a long-term outage. At that time, the NMC will contact BellSouth's ECC and relinquish control of the recovery efforts. Even though the ECC may take charge of the situation, the NMC will continue to monitor the circumstances and restore traffic as soon as damaged network elements are revitalized.

The telephone number for the BellSouth Network Management Center in Atlanta, as published in Telcordia's National Network Management Directory, is 404-321-2516.

3.0 IDENTIFYING THE PROBLEM

During the early stages of problem detection, the NMC will be able to tell which CLECs are affected by the catastrophe. Further analysis and/or first hand observation will determine if the disaster has affected CLEC equipment only, BellSouth equipment only or a combination. The initial restoration activity will be largely determined by the equipment that is affected.

Once the nature of the disaster is determined and after verifying the cause of the problem, the NMC will initiate reroutes and/or transfers that are jointly agreed upon by the affected CLECs' Network Management Center and the BellSouth NMC. The type and percentage of controls used will depend upon available network capacity. Controls necessary to stabilize the situation will be invoked and the NMC will attempt to re-establish as much traffic as possible.

For long-term outages, recovery efforts will be coordinated by the ECC. Traffic controls will continue to be applied by the NMC until facilities are re-established. As equipment is made available for service, the ECC will instruct the NMC to begin removing the controls and allow traffic to resume.

3.1 SITE CONTROL

In the total loss of building use scenario, what likely exists will be a smoking pile of rubble. This rubble will contain many components that could be dangerous. It could also contain any personnel on the premises at the time of the disaster. For these reasons, the local fire marshal with the assistance of the police will control the site until the building is no longer a threat to surrounding properties and the companies have secured the site from the general public.

During this time, the majority owner of the building should be arranging for a demolition contractor to mobilize to the site with the primary objective of reaching the cable entrance facility for a damage assessment. The results of this assessment would then dictate immediate plans for restoration, both short term and permanent.

In a less catastrophic event, i.e., the building is still standing and the cable entrance facility is usable, the situation is more complex. The site will initially be controlled by local authorities until the threat to adjacent property has diminished. Once the site is returned to the control of the companies, the following events should occur.

An initial assessment of the main building infrastructure systems (mechanical, electrical, fire and life safety, elevators, and others) will establish building needs. Once these needs are determined, the majority owner should lead the building restoration efforts. There may be situations where the site will not be totally restored within the confines of the building. The companies must individually determine their needs and jointly assess the cost of permanent restoration to determine the overall plan of action.

Multiple restoration trailers from each company will result in the need for designated space and installation order. This layout and control is required to maximize the amount of restoration equipment that can be placed at the site, and the priority of placements.

Care must be taken in this planning to ensure other restoration efforts have logistical access to the building. Major components of telephone and building equipment will need to be removed and replaced. A priority for this equipment must also be jointly established to facilitate overall site restoration. (Example: If the AC switchgear has sustained damage, this would be of the highest priority in order to regain power, lighting, and HVAC throughout the building.)

If the site will not accommodate the required restoration equipment, the companies would then need to quickly arrange with local authorities for street closures, rights of way or other possible options available.

3.2 ENVIRONMENTAL CONCERNS

In the worse case scenario, many environmental concerns must be addressed. Along with the police and fire marshal, the state environmental protection department will be on site to monitor the situation.

Items to be concerned with in a large central office building could include:

1. Emergency engine fuel supply. Damage to the standby equipment and the fuel handling equipment could have created "spill" conditions that have to be handled within state and federal regulations.

2. Asbestos-containing materials that may be spread throughout the wreckage. Asbestos could be in many components of building, electrical, mechanical, outside plant distribution, and telephone systems.

3. Lead and acid. These materials could be present in potentially large quantities depending upon the extent of damage to the power room.

4. Mercury and other regulated compounds resident in telephone equipment.

5. Other compounds produced by the fire or heat.

Once a total loss event occurs at a large site, local authorities will control immediate clean up (water placed on the wreckage by the fire department) and site access.

At some point, the companies will become involved with local authorities in the overall planning associated with site clean up and restoration. Depending on the clean up approach taken, delays in the restoration of several hours to several days may occur.

In a less severe disaster, items listed above are more defined and can be addressed individually depending on the damage.

In each case, the majority owner should coordinate building and environmental restoration as well as maintain proper planning and site control.

4.0 THE ECC

The ECC is located in the Midtown 1 Building in Atlanta, Georgia. During an emergency, the ECC staff will convene a group of pre-selected experts to inventory the damage and initiate corrective actions. These experts have regional access to BellSouth's personnel and equipment and will assume control of the restoration activity anywhere in the nine-state area.

In the past, the ECC has been involved with restoration activities resulting from hurricanes, ice storms and floods. They have demonstrated their capabilities during these calamities as well as

during outages caused by human error or equipment failures. This group has an excellent record of restoring service as quickly as possible.

During a major disaster, the ECC may move emergency equipment to the affected location, direct recovery efforts of local personnel and coordinate service restoration activities with the CLECs. The ECC will attempt to restore service as quickly as possible using whatever means is available, leaving permanent solutions, such as the replacement of damaged buildings or equipment, for local personnel to administer.

Part of the ECC's responsibility, after temporary equipment is in place, is to support the NMC efforts to return service to the CLECs. Once service has been restored, the ECC will return control of the network to normal operational organizations. Any long-term changes required after service is restored will be made in an orderly fashion and will be conducted as normal activity.

5.0 RECOVERY PROCEDURES

The nature and severity of any disaster will influence the recovery procedures. One crucial factor in determining how BellSouth will proceed with restoration is whether or not BellSouth's equipment is incapacitated. Regardless of whose equipment is out of service, BellSouth will move as quickly as possible to aid with service recovery; however, the approach that will be taken may differ depending upon the location of the problem.

5.1 CLEC OUTAGE

For a problem limited to one CLEC (or a building with multiple CLECs), BellSouth has several options available for restoring service quickly. For those CLECs that have agreements with other CLECs, BellSouth can immediately start directing traffic to a provisional CLEC for completion. This alternative is dependent upon BellSouth having concurrence from the affected CLECs.

Whether or not the affected CLECs have requested a traffic transfer to another CLEC will not impact BellSouth's resolve to re-establish traffic to the original destination as quickly as possible.

5.2 BELLSOUTH OUTAGE

Because BellSouth's equipment has varying degrees of impact on the service provided to the CLECs, restoring service from damaged BellSouth equipment is different. The outage will probably impact a number of Carriers simultaneously. However, the ECC will be able to initiate immediate actions to correct the problem.

A disaster involving any of BellSouth's equipment locations could impact the CLECs, some more than others. A disaster at a Central Office (CO) would only impact the delivery of traffic to and from that one location, but the incident could affect many Carriers. If the CO is a Serving Wire Center (SWC), then traffic from the entire area to those Carriers served from that switch would also be impacted. If the switch functions as an Access Tandem, or there is a tandem in the building, traffic from every CO to every CLEC could be interrupted. A disaster that destroys a facility hub could disrupt various traffic flows, even though the switching equipment may be unaffected.

The NMC would be the first group to observe a problem involving BellSouth's equipment. Shortly after a disaster, the NMC will begin applying controls and finding re-routes for the completion of as much traffic as possible. These reroutes may involve delivering traffic to alternate Carriers upon receiving approval from the CLECs involved. In some cases, changes in translations will be required. If the outage is caused by the destruction of equipment, then the ECC will assume control of the restoration.

5.2.1 Loss of a CO

When BellSouth loses a CO, the ECC will

a) Place specialists and emergency equipment on notice;

b) Inventory the damage to determine what equipment and/or functions are lost;

c) Move containerized emergency equipment and facility equipment to the stricken area, if necessary;

d) Begin reconnecting service on a parity basis for Hospitals, Police and other emergency agencies or customers served by BellSouth or CLEC in accordance with the TSP priority restoration coding scheme entered in the BellSouth Maintenance database immediately prior to the emergency.

5.2.2 Loss of a CO with SWC Functions

The loss of a CO that also serves as a SWC will be restored as described in Section 5.2.1.

5.2.3 Loss of a CO with Tandem Functions

When BellSouth loses a CO building that serves as an Access Tandem and as a SWC, the ECC will

a) Place specialists and emergency equipment on notice;

b) Inventory the damage to determine what equipment and/or functions are lost;

c) Move containerized emergency equipment and facility equipment to the stricken area, if necessary;

d) Begin reconnecting service on a parity basis for Hospitals, Police and other emergency agencies or customers served by BellSouth or CLEC in accordance with the TSP priority restoration coding scheme entered in the BellSouth Maintenance database immediately prior to the emergency;

e) Re-direct as much traffic as possible to the alternate access tandem (if available) for delivery to those CLECs utilizing a different location as a SWC;

f) Begin aggregating traffic to a location near the damaged building. From this location, begin re-establishing trunk groups to the CLECs for the delivery of traffic normally

found on the direct trunk groups. (This aggregation point may be the alternate access tandem location or another CO on a primary facility route.)

5.2.4 Loss of a Facility Hub

In the event that BellSouth loses a facility hub, the recovery process is much the same as above. Once the NMC has observed the problem and administered the appropriate controls, the ECC will assume authority for the repairs. The recovery effort will include

a) Placing specialists and emergency equipment on notice;

- b) Inventorying the damage to determine what equipment and/or functions are lost;
- c) Moving containerized emergency equipment to the stricken area, if necessary;

d) Reconnecting service on a parity basis for Hospitals, Police and other emergency agencies or customers served by BellSouth or CLEC in accordance with the TSP priority restoration coding scheme entered in the BellSouth Maintenance database immediately prior to the emergency; and

e) If necessary, BellSouth will aggregate the traffic at another location and build temporary facilities. This alternative would be viable for a location that is destroyed and building repairs are required.

5.3 COMBINED OUTAGE (CLEC AND BELLSOUTH EQUIPMENT)

In some instances, a disaster may impact BellSouth's equipment as well as the CLECs'. This situation will be handled in much the same way as described in Section 5.2.3. Since BellSouth and the CLECs will be utilizing temporary equipment, close coordination will be required.

6.0 T1 IDENTIFICATION PROCEDURES

During the restoration of service after a disaster, BellSouth may be forced to aggregate traffic for delivery to a CLEC. During this process, T1 traffic may be consolidated onto DS3s and may become unidentifiable to the Carrier. Because resources will be limited, BellSouth may be forced to "package" this traffic entirely differently than normally received by the CLECs. Therefore, a method for identifying the T1 traffic on the DS3s and providing the information to the Carriers is required.

7.0 ACRONYMS

| CLEC | - | Competitive Local Exchange Carrier |
|------|---|---|
| CO | - | Central Office (BellSouth) |
| DS3 | - | Facility that carries 28 T1s (672 circuits) |
| ECC | - | Emergency Control Center (BellSouth) |
| NMC | - | Network Management Center |
| SWC | - | Serving Wire Center (BellSouth switch) |
| T1 | - | Facility that carries 24 circuits |
| TSP | - | Telecommunications Service Priority |

Hurricane Information

During a hurricane, BellSouth will make every effort to keep CLECs updated on the status of our network. Information centers will be set up throughout BellSouth Telecommunications. These centers are not intended to be used for escalations, but rather to keep the CLEC informed of network related issues, area damages and dispatch conditions, etc.

Hurricane-related information can also be found on line at <u>http://www.interconnection.bellsouth.com/network/disaster/index.html</u>. Information concerning Mechanized Disaster Reports can also be found at this Web site by clicking on CURRENT MDR REPORTS or by going directly to http://www.interconnection.bellsouth.com/network/disaster/mdrdocs.html.

BST Disaster Management Plan

BellSouth maintenance centers have geographical and redundant communication capabilities. In the event of a disaster removing any maintenance center from service another geographical center would assume maintenance responsibilities. The contact numbers will not change and the transfer will be transparent to the CLEC.

Attachment 11

Bona Fide Request and New Business Request Process

BONA FIDE REQUEST AND NEW BUSINESS REQUEST PROCESS

1. Bona Fide Request

- 1.1 The Parties agree that Clearwave Communications is entitled to order any Network Element, interconnection option or service option required to be made available by FCC or Commission requirements pursuant to the Act. A Bona Fide Request (BFR) is to be used when Clearwave Communications makes a request of BellSouth to provide a new or modified Network Element, interconnection option or other service option pursuant to the Act that was not previously provided for in this Agreement.
- 1.2 A BFR shall be submitted in writing by Clearwave Communications and shall specifically identify the requested service date, technical requirements, space requirements and/or such other specifications that clearly define the request such that BellSouth has sufficient information to analyze and prepare a response. Such a request shall also include Clearwave Communications's designation of the request as being pursuant to the Telecommunications Act of 1996 (i.e., a BFR). The request shall be sent to Clearwave Communications's designated BellSouth Sales contact or Local Contract Manager (LCM).
- 1.3 Within two (2) business days of receipt of a BFR, BellSouth shall acknowledge in writing its receipt and identify a single point of contact responsible for responding to the BFR and shall request any additional information needed to process the request to the extent known at that time. Notwithstanding the foregoing, BellSouth may reasonably request additional information from Clearwave Communications at any time during the processing of the BFR.
- 1.4 Within thirty (30) business days of BellSouth's receipt of the BFR, if the preliminary analysis of the requested BFR is not of such complexity that it will cause BellSouth to expend extraordinary resources to evaluate the BFR, BellSouth shall respond to Clearwave Communications by providing a preliminary analysis of the new or modified Network Element or interconnection option not ordered by the FCC or Commission that is the subject of the BFR. The preliminary analysis shall either confirm that BellSouth will offer access to the new or modified Network Element, interconnection option or service option or confirm that BellSouth will not offer the new or modified Network Element, interconnection option or service option.
- 1.5 For any new or modified Network Element, interconnection option or service option not ordered by the FCC or Commission, if the preliminary analysis states that BellSouth will offer the new or modified Network

Element, interconnection option or service option, the preliminary analysis will include an estimate of the costs of utilizing existing resources, both personnel and systems, in the development including, but not limited to, request parameters analysis, determination of impacted BellSouth departments, determination of required resources, project management resources, etc. (Development Rate) including a general breakdown of such costs associated with the Network Element, interconnection option or service option and the date the request can be met. If the preliminary analysis states that BellSouth will not offer the new or modified Network Element, interconnection option or service option, BellSouth will provide an explanation of why the request is not technically feasible, does not qualify as a BFR for the new or modified Network Element, interconnection option or service option, should actually be submitted as a New Business Request (NBR) or is otherwise not required to be provided under the Act. If BellSouth cannot provide the Network Element, interconnection option or service option by the requested date, BellSouth shall provide an alternative proposed date together with a detailed explanation as to why BellSouth is not able to meet Clearwave Communications's requested date.

1.6

For any new or modified Network Element, interconnection option or service option not ordered by the FCC or Commission, if BellSouth determines that the preliminary analysis of the requested BFR is of such complexity that it will cause BellSouth to expend extraordinary resources to evaluate the BFR, BellSouth shall notify Clearwave Communications within ten (10) business days of BellSouth's receipt of BFR that a fee will be required prior to the preliminary evaluation of the BFR. Such fee shall be limited to BellSouth's extraordinary expenses directly related to the complex request that require the allocation and engagement of additional resources above the existing allocated resources used on BFR cost development which include, but are not limited to, expenditure of funds to develop feasibility studies, specific resources that are required to determine request requirements (such as operation support system analysts, technical managers, software developers), software impact analysis by specific software developers; software architecture development, hardware impact analysis by specific system analysts, etc. and the request for such fee shall be accompanied with a general breakdown of such costs. If Clearwave Communications accepts the complex request evaluation fee proposed by BellSouth, Clearwave Communications shall submit such fee within thirty (30) business days of BellSouth's notice that a complex request evaluation fee is required. Within thirty (30) business days of BellSouth's receipt of the complex request evaluation fee, BellSouth shall respond to Clearwave Communications by providing a preliminary analysis, consistent with Section 1.4 above.

- 1.7 Clearwave Communications may cancel a BFR at any time up until thirty (30) business days after receiving BellSouth's preliminary analysis. If Clearwave Communications cancels the BFR within thirty (30) business days after receipt of BellSouth's preliminary analysis, BellSouth shall be entitled to keep any complex request evaluation fee submitted in accordance with Section 1.6 above, minus those costs included in the fee that have not been incurred as of the date of cancellation.
- 1.8 Clearwave Communications will have thirty (30) business days from receipt of preliminary analysis to accept the preliminary analysis or cancel the BFR. If Clearwave Communications fails to respond within this thirty (30) business day period, the BFR will be deemed cancelled. Acceptance of the preliminary analysis must be in writing and accompanied by the estimated Development Rate for the new or modified Network Element, interconnection option or service option quoted in the preliminary analysis.
- 1.9 Notwithstanding any other provision of this Agreement, BellSouth shall propose a firm price quote, including the firm Development Rate, the firm nonrecurring rate and the firm recurring rate, and a detailed implementation plan within ten (10) business days of receipt of Clearwave Communications's accurate BFR application for a Network Element, interconnection option or service option that is operational at the time of the request; thirty (30) business days of receipt of Clearwave Communications's accurate BFR application for a new or modified Network Element, interconnection option or service option ordered by the FCC or Commission; and within sixty (60) business days of receipt of Clearwave Communications's accurate BFR application for a new or modified Network Element, interconnection option or service option not ordered by the FCC or Commission or not operational at the time of the request. The firm nonrecurring rate will not include any of the Development Rate or the complex request evaluation fee, if required, in the calculation of this rate. Such firm price quote shall not exceed the estimate provided with the preliminary analysis by more than twenty-five percent (25%).
- 1.10 Clearwave Communications shall have thirty (30) business days from receipt of firm price quote to accept or deny the firm price quote and submit any additional Development or nonrecurring rates quoted in the firm price quote.
- 1.11 Unless Clearwave Communications agrees otherwise, all prices shall be consistent with the applicable pricing principles and provisions of the Act.
- 1.12 If Clearwave Communications believes that BellSouth's firm price quote is not consistent with the requirements of the Act, either Party may seek

dispute resolution in accordance with the dispute resolution provisions set forth in General Terms and Conditions.

1.13 Upon agreement to the rates, terms and conditions of a BFR, the Parties shall negotiate in good faith an amendment to this Agreement.

2 New Business Request

- 2.1 Clearwave Communications also shall be permitted to request the development of new or modified facilities or service options which may not be required by the Act. Procedures applicable to requesting the addition of such elements, services and options are specified in this Attachment. A NBR is to be used by Clearwave Communications to make a request of BellSouth for a new or modified feature or capability of an existing product or service, a new product or service that is not deployed within the BellSouth network or operations and business support systems, or a new or modified service option that was not previously included in this Agreement (Requested NBR Services) and is not required by the Act.
- 2.2 An NBR shall be submitted in writing by Clearwave Communications and shall specifically identify the requested service date, technical requirements, space requirements and/or such specifications that clearly define the request such that BellSouth has sufficient information to analyze and prepare a response. The request shall be sent to Clearwave Communications's designated BellSouth Sales contact or LCM.
- 2.3 Within two (2) business days of receipt of an NBR, BellSouth shall acknowledge in writing its receipt and identify a single point of contact responsible for responding to the NBR and shall request any additional information needed to process the request to the extent known at that time. Notwithstanding the foregoing, BellSouth may reasonably request additional information from Clearwave Communications at any time during the processing of the NBR.
- 2.4 If the preliminary analysis of the requested NBR is not of such complexity that it will cause BellSouth to expend extraordinary resources to evaluate the NBR, within thirty (30) business days of its receipt of the NBR, BellSouth shall respond to Clearwave Communications by providing a preliminary analysis of such Requested NBR Services that are the subject of the NBR. The preliminary analysis shall either confirm that BellSouth will offer access to the Requested NBR Services or confirm that BellSouth will not offer the Requested NBR Services.
- 2.5 If the preliminary analysis states that BellSouth will offer the Requested NBR Services, the preliminary analysis will include an estimate of the Development Rate including a general breakdown of costs and the date the

request can be met. If BellSouth cannot provide the Requested NBR Service by the requested date, it shall provide an alternative proposed date together with a detailed explanation as to why BellSouth is not able to meet Clearwave Communications's requested date.

- 2.6 If BellSouth determines that the preliminary analysis of the requested NBR is of such complexity that it will cause BellSouth to expend extraordinary resources to evaluate the NBR, BellSouth shall notify Clearwave Communications within ten (10) business days of BellSouth's notice that a complex request evaluation fee is required prior to the evaluation of the NBR. Such fee shall be limited to BellSouth's extraordinary expenses directly related to the complex request. If Clearwave Communications accepts the complex request evaluation fee amount proposed by BellSouth, Clearwave Communications shall submit such complex request evaluation fee within thirty (30) business days of BellSouth's notice that a complex request evaluation fee is required.
- 2.7 Within thirty (30) business days of BellSouth's receipt of the complex request evaluation fee, BellSouth shall respond to Clearwave Communications by providing a preliminary analysis of such Requested NBR Services.
- 2.8 Clearwave Communications may cancel an NBR at any time. If Clearwave Communications cancels the request more than ten (10) business days after submitting it, Clearwave Communications shall pay BellSouth's reasonable and demonstrable costs of processing and/or implementing the NBR up to the date of cancellation in addition to any fee submitted in accordance with Section 1.6 above.
- 2.9 Clearwave Communications will have thirty (30) business days from receipt of the preliminary analysis to accept the preliminary analysis or cancel the NBR. If Clearwave Communications fails to respond within this thirty (30) business day period, the NBR will be deemed cancelled.
- 2.10 Acceptance of the preliminary analysis must be in writing and accompanied by the estimated Development Rate for the Requested NBR Services quoted in the preliminary analysis.
- 2.11 BellSouth shall propose a firm price quote including the firm Development Rate, the firm nonrecurring rate, and the firm recurring rate, and a detailed implementation plan within ten (10) business days of receipt of Clearwave Communications's accurate NBR application for a Requested NBR Service that is operational at the time of the request and within sixty (60) business days of receipt of Clearwave Communications's accurate NBR application for the Requested NBR Services not operational at the time of the request. The firm nonrecurring rate will not include any

of the Development Rate or the complex request evaluation fee, if required, in the calculation of this rate. Such firm price quote shall not exceed the estimate provided with the preliminary analysis by more than twenty-five percent (25%).

- 2.12 Clearwave Communications shall have thirty (30) business days from receipt of the firm price quote to accept or deny the firm price quote and submit any additional nonrecurring, non-refundable fees quoted in the firm price quote. If the firm price quote is less than the preliminary analysis' estimate of the Development Rate, BellSouth will credit Clearwave Communications's account for the difference.
- 2.13 Upon agreement to the rates, terms and conditions of a NBR, an amendment to this Agreement, or a separate agreement, may be required and the Parties shall negotiate such agreement or amendment in good faith.